



TABLE OF CONTENTS

TNSE Mission Statement	-	2	
Communications Staff + Media Guidelines	5	3-4	
Regular Season Schedule			
Manitoba Moose Staff			
Affiliations			þ
Road to the NHL		11.	
and the second of the second o			
DI AVEDO			
2019-20 Opening Night Roster		14	
Charles-David Beaudoin	15-	16	
Mikhail Berdin			
Adam Carlson			
Jacob Cederholm	21-	-55	
Andrei Chibisov	23-	24	
Graeme Craig			
Alexis D'Aoust			
Hunter Fejes	29-	30	
Leon Gawanke			
Luke Green			
Seth Griffith			
Jansen Harkins			
Derek Hulak	39-	40	
Johnathan Kovacevic			
JC Lipon			
Joona Luoto	. 45-	46	
Bobby Lynch			
Cole Maier	49-	50	
Skyler McKenzie			
Kamerin Nault			
Sami Niku			
Nelson Nogier			
Jimmy Oligny	. 59-	60	
Griffen Outhouse	61-	62	
Emile Poirier			
Kristian Reichel			
Cameron Schilling			
Hayden Shaw			
Logan Shaw	71	-72	
Michael Spacek	73	74	
Logan Stanley			
Peter Stoykewych	77-	78	
C.J. Suess			
Kristian Vesalainen	8]-	85	
Ryan White			

TEAM HISTORY	
All-Time Records	86-88
Single-Season Team Records	89
Single-Game Team Records	90
Single-Period Team Records	91
Individual Records	92
Season Summaries	93-115
Roster by Number	116-118
All-Time Roster	
All-Time Record by Opponent	122
All-Time Leaders - Skaters	
All-Time Leaders - Goalies	124
All-Time Leaders - Rookies	125
All-Time Leaders - Rookies Leaders by Season Scoring Records by Position	126-127
Scoring Records by Position	128
Player Streaks	128
Team Streaks	129
Multi-Point Games	129
Hat-Tricks	130
Shutouts	131-132
All-Time Overtime Results	133-134
All-Time Penalty Shots	134
Attendance	135
9 P. Carlotte & P. Carlotte & Ph.	
PLAYOFF HISTORY All-Time Playoff Records	
All-Time Playoff Records	137-141
Team Playoff Records	142-144
Individual Playoff Records	145
Goaltender Playoff Records	146
All-Time Series Results	147-151

LEAGUE INFORMATION AHL League DirectoryAHL Team Map	153-154
数 化二氯甲基甲基甲基甲基甲基甲基甲基甲基甲基甲基甲基甲基甲基甲基甲基甲基甲基甲基甲基	
COMMUNITY INVOLVEMENT	100
Commitment to the Community/Events	157
True North Youth Foundation	
Project 11Camp Manitou	150
Major Fundraisers	100
Winnipeg Jets Hockey Academy	
Learn to Play	160
Learn to Play	160
FACILITIES	
Bell MTS Place	162-163
Bell MTS Iceplex	
Durton Cummingo Thootes	100
Burton Cummings Theatre	100
True North Square	165

2019-20 MANITOBA MOOSE MEDIA GUIDE

Executive Editor: Scott Brown

Content & Layout: Daniel Fink, Jennifer Redenbach,
Scott Unger, Greger Buer, Jamie Thomas

Photography: Jonathan Kozub, Darcy Finley, Jason Scourse **Moose Team Photographer:** Jonathan Kozub, Darcy Finley

WE ARE TRUE NORTH.

WE ARE GUIDED IN OUR DAY TO DAY UNDER THE DIRECTION OF OUR VISION AND MISSION.

VISTON

True North endeavours to be recognized as a preeminent organization within the National Hockey League, the American Hockey League, and the North American entertainment industry. We further strive to establish ourselves as an integral asset to the City of Winnipeg and Province of Manitoba, and to be a consistent source of pride for our entire community.

MISSION

We are relentless in our pursuit of providing a superior patron experience in all of our facilities, developing championship caliber hockey teams, nurturing and providing opportunities for our colleagues, and collectively making a meaningful and consistent contribution to our community.

WE HOLD OUR VALUES AS INARGUABLE TRUTHS.





COMMUNICATIONS DEPARTMENT



DANIEL FINK
Manager,
Hockey Communications &
Broadcaster

Office: 204-926-5769 Cell: 204-599-9453 dfink@moosehockey.com



JENNIFER REDENBACH Coordinator, Hockey Communications Office: 204-926-5868

Cell: 403-818-2119 jredenbach@moosehockey.com



AUSTIN SIRAGUSA
Coordinator,
Video Content
Office: 204-926-5788
asiragusa@tnse.com

MEDIA GUIDELINES

TNSE MEDIA POLICY STATEMENT

True North Sports + Entertainment (TNSE) and the Winnipeg Jets Hockey Club endeavor to provide members of the media with appropriate access and proper resources for the effective performance of their services and to cultivate an environment of mutual cooperation and respect. TNSE expects all members of the media to act honestly and with integrity, to engage in factual and accurate reporting and to comply at all times with the policies and procedures set out in these guidelines or otherwise communicated by the Jets communications department. Members of the media should be aware they will be held to the same standards of conduct whether providing services for accredited organizations, acting individually, or on behalf of unaccredited organizations, performing services for traditional media outlets or emerging media outlets and social networks.

TNSE RESERVES THE RIGHT TO ENFORCE THESE MEDIA GUIDELINES BY REVOKING CREDENTIALS OR OTHERWISE RESTRICTING AND/OR DENYING ACCESS BY ANY PERSON TO BELL MTS PLACE EITHER TEMPORARILY OR PERMANENTLY.

MEDIA INQUIRIES

For all media inquiries, please contact Daniel Fink. (C: 204.599.9453, dfink@moosehockey.com)

CREDENTIAL PROCEDURE

Winnipeg Jets media season passes are valid for entry to 2018 Manitoba Moose playoff games. Notice of attendance 24 hours prior to the game is appreciated.

Single-game credentials can be requested by completing the form at moosehockey.com/media at least 24 hours prior to the game. Credentials are distributed two hours prior to game time at the Media Entrance, located at Gate 4 on Hargrave Street just south of Portage Ave. Parking passes are not available on an individual-game basis. Due to the professional working environment of the press box, all members of the media are requested to abide by a "working/business" dress code.

PHOTOGRAPHERS

Photographers on assignment from accredited newspapers, magazines and wire services may apply for single game photo passes by completing the form at moosehockey.com/media at least 24 hours prior to the game they are assigned to shoot.

GAME DAY INFORMATION

In recent seasons, the True North Sports + Entertainment communications department has endeavored to move toward a more environmentally friendly, or "green", press box and Matt Frost Media Centre. As a result, we will no longer be printing the following items for games or practices:

- Game notes packages
- League statistical packages
- · Game reports and intermission summaries

All of these materials are accessible through the Winnipeg Jets Media App, which is available on all iOS and Android devices through the App Store or Google Play. Moose related information is accessed through the 'Moose Media Site' option on the home screen menu. All materials are also available at moosehockey.com/media.

If you do not possess a tablet or device, the hockey club supplies a limited number of team-issued tablets to be signed out for your use. It is asked these tablets are returned to the communications team immediately upon completion of the game.



MEDIA GUIDELINES CONT.

MEDIA ENTRANCE

All media must access Bell MTS Place for Manitoba Moose games through Gate 4 located at the northwest corner of the building (corner of Portage & Hargrave). Please check in at the media credential station located inside Gate 4. After checking in for games, media can access the press box elevators at the northwest corner of Bell MTS Place.

DRESSING ROOMS

The dressing rooms for both the home and visiting teams are located at event level of Bell MTS Place. Both the Moose and visiting dressing rooms are located on the south end of the building. We ask media to avoid passing through the loading dock as much as possible to access the locker rooms due to an increase in vehicle traffic.

FOOD & DRINK SERVICE

A media meal is available for purchase on game nights in the media lounge located at the press box level at a cost of \$15/person. Media are asked to refrain from consuming these meals at their work stations in the press box area. Complimentary soft drinks, coffee, and water are available to everyone in the press box. Media are also invited to purchase food from the various concessions located on the public concourses at Bell MTS Place. Alcoholic beverages are prohibited in the press box for members of the media.

WWW.MOOSEHOCKEY.COM/MEDIA

The Manitoba Moose communications department maintains a media information section of their website that contains credential request forms, game notes, statistic packages, line charts, game recaps, practice schedules, team media quides, and other relevant details.

VIDEO AND AUDIO RECORDING POLICY

- Manitoba Moose video and audio related content is defined as, but not limited to; interviews, news conferences, practices, and community related events. Games fall under the NHL's broadcast policies.
- Content does not extend to the use of editorial text on the internet or text alerts sent to PDA's or cell phones.
- Up to 60 seconds maximum per day of video and audio may be used on the Internet by news organizations credentialed by the Jets.
- An additional 60 seconds of game highlights may also be used for up to 24 hours following the conclusion of a game.
- No video or audio may be streamed live without the expressed permission of the Manitoba Moose Hockey Club.
- All material must link back to the team website (example: "For more information, go to www. moosehockey.com"). www.moosehockey.com is permitted to link to such posted material.
- All video and audio content is restricted to use on media websites and may not be "pushed" to other platforms (including but not limited to cell phones).
- Video and audio content cannot be marketed or sold on a subscription basis.
- Video and audio content may be used only in editorial context (such as in links that illustrate stories or in multimedia news sections) and may not be featured in stand-alone multimedia entertainment sections of third-party websites.
- Video and audio content must adhere to the AHL's broadcast policies.
- There is to be no sponsorship or advertising associated with or connected to the content. Footage may appear with banners and contextual ads, but the ads may not be specifically related to Jets content.
- There is no limitation on "talking head" video or audio of reporters at Jets facilities that does not include team/interview/press conference content.
- Reporters and photographers using a still camera or mini-cam for video purposes must inform the player or coach and inform the Jets communications department beforehand.



REGULAR SEASON SCHEDULE

Date	Opponent	Time	4	Date	Opponent	Time
October			4	Friday, Jan. 10	@ Grand Rapids	6:00 PM
Friday, Oct. 4	@ San Antonio	7:00 PM		Saturday, Jan. 11	@ Grand Rapids	6:00 PM
Saturday, Oct. 5	@ Texas	7:00 PM	17	Monday, Jan. 13	Belleville	7:00 PM
Friday, Oct. 11	Toronto	7:00 PM		Wednesday, Jan. 15	Belleville	7:00 PM
Saturday, Oct. 12	Toronto	2:00 PM		Saturday, Jan. 18	Laval	2:00 PM
Friday, Oct. 18	Iowa	7:00 PM		Sunday, Jan. 19	Laval	2:00 PM
Saturday, Oct. 19	Iowa	6:00 PM		Friday, Jan. 24	@ Iowa	7:00 PM
Friday, Oct. 25	@ Grand Rapids	6:00 PM		Saturday, Jan. 25	@ Iowa	6:00 PM
Saturday, Oct. 26	@ Chicago	7:00 PM		Friday, Jan. 31	@ Rockford	7:00 PM
November				February		
Saturday, Nov. 2	Grand Rapids	2:00 PM		Saturday, Feb. 1	@ Chicago	7:00 PM
Sunday, Nov. 3	Grand Rapids	2:00 PM		Thursday, Feb. 6	Chicago	7:00 PM
Wednesday, Nov. 6	@ Milwaukee	10:30 AM		Friday, Feb. 7	Chicago	7:00 PM
Friday, Nov. 8	@ Rockford	7:00 PM		Wednesday, Feb. 12	Rockford	7:00 PM
Saturday, Nov. 9	@ Chicago	7:00 PM		Thursday, Feb. 13	Rockford	7:00 PM
Monday, Nov. 11	Texas	2:00 PM		Saturday, Feb. 15	Milwaukee	6:00 PM
Wednesday, Nov. 13	Texas	7:00 PM		Monday, Feb. 17	Milwaukee	2:00 PM
Friday, Nov. 15	San Antonio	7:00 PM		Wednesday, Feb. 19	@ Laval	6:00 PM
Sunday, Nov. 17	San Antonio	2:00 PM		Friday, Feb. 21	@ Laval	6:30 PM
Wednesday, Nov. 20	@ Belleville	6:00 PM		Saturday, Feb. 22	@ Belleville	6:00 PM
Saturday, Nov. 23	@ Toronto	3:00 PM		Saturday, Feb. 29	Chicago	2:00 PM
Sunday, Nov. 24	@ Toronto	3:00 PM	4	March		
Wednesday, Nov. 27	@ Milwaukee	7:00 PM		Sunday, March 1	Chicago	2:00 PM
Friday, Nov. 29	@ Grand Rapids	6:00 PM		Saturday, March 7	Iowa	6:00 PM
Saturday, Nov. 30	@ Chicago	7:00 PM		Sunday, March 8	Iowa	2:00 PM
December				Friday, March 13	@ Milwaukee	7:00 PM
Tuesday, Dec. 3	@ Rockford	7:00 PM	Ž.	Saturday, March 14	@ Milwaukee	6:00 PM
Friday, Dec. 6	Chicago	7:00 PM		Sunday, March 15	@ Chicago	3:00 PM
Saturday, Dec. 7	Chicago	6:00 PM		Wednesday, March 18	@ Texas	7:00 PM
Wednesday, Dec. 11	@ Texas	7:00 PM		Saturday, March 21	@ San Antonio	7:00 PM
Friday, Dec. 13	@ Texas	7:00 PM		Monday, March 23	@ San Antonio	7:00 PM
Saturday, Dec. 14	@ San Antonio	7:00 PM		Thursday, March 26	Texas	7:00 PM
Tuesday, Dec. 17	@ Colorado	8:05 PM		Saturday, March 28	Texas	6:00 PM
Wednesday, Dec. 18	@ Colorado	8:05 PM		Tuesday, March 31	Milwaukee	7:00 PM
Saturday, Dec. 21	San Antonio	6:00 PM	1	April		
Sunday, Dec. 22	San Antonio	2:00 PM		Wednesday, April 1	Milwaukee	7:00 PM
Sunday, Dec. 29	Rockford	2:00 PM		Saturday, April 4	Grand Rapids	6:00 PM
Tuesday, Dec. 31	Rockford	4:00 PM		Sunday, April 5	Grand Rapids	2:00 PM
January				Wednesday, April 8	@ Iowa	7:00 PM
Friday, Jan. 3	Colorado	7:00 PM		Friday, April 10	@ Iowa	7:00 PM
Saturday, Jan. 4	Colorado	6:00 PM	Į,	Saturday, April 11	@ Chicago	7:00 PM
Wednesday, Jan. 8	@ Rockford	7:00 PM	¥	All times Central		





TEAM INFORMATION

Home Ice Address Bell MTS Place 300 Portage Ave. Winnipeg, MB R3C 5S4

Office and Practice Facility
Address

Bell MTS Iceplex 3969 Portage Ave. Winnipeg, MB R3K 1W4

Telephone Fax Email Website

204-837-7539 204-926-5885 info@moosehockey.com moosehockey.com

HOCKEY OPERATIONS STAFF



CRAIG HEISINGER GENERAL MANAGER, MANITOBA MOOSE

Craig Heisinger began his tenure with the Moose as the team's equipment manager in 1996.

He transitioned to the role of assistant general manager of the team three years later. Heisinger took over as general manager of the club in 2002 and has remained in that position ever since, occupying the role through the team's move to St. John's in 2011 and return to Winnipeg in 2015.

With Heisinger at the helm, the Moose/IceCaps have qualified for the playoffs in 10 of 15 seasons, reaching the Calder Cup Final in 2009 (Moose) and 2014 (IceCaps).

In addition to his work with the Moose, Heisinger has served on the league's Competition Committee (including one season as chairman) and Player Development Committee. With the Jets' arrival in Winnipeg, Heisinger took on the role of Sr. Vice President and Director, Hockey Operations/ Assistant General Manager for the NHL club in 2011.

In 2009, the Winnipeg native was recognized by the AHL with the James C. Hendy Memorial Award as the league's outstanding executive. In 2017, Heisinger was honoured with the Thomas Ebright Award in recognition of career contributions to the AHL



BRAD ANDREWS SENIOR DIRECTOR, HOCKEY & BUSINESS OPERATIONS, MANITOBA MOOSE

Brad Andrews enters his fifth season with the Moose. This is his second season as the Senior Director, Hockey 6 Business Operations after three seasons as Director, Hockey Operations and spending four seasons with the Winnipeg Jets' AHL affiliate in St. John's in the same role.

In this role, Andrews oversees day-to-day operations for Moose in regards to ticketing, marketing, corporate partnerships, game production, community relations and hockey operations.

Prior to joining the IceCaps in 2011, Andrews, a native of Nova Scotia, previously worked with Reebok where he spent three years in their marketing department. He also spent time assisting the Washington Capitals hockey operations department with multiple salary arbitrations and interned with Comeast-Spectacor's legal department for two summers.

Andrews has worked at a number of AHL All-Star Games (2002, 2003, 2005 and 2014) and Hockey Canada events, including the 2002 Royal Bank Cup, the 2003 IIHF World Junior Championship and the 2004 Women's World Hockey Championship.

Andrews is a graduate of Western New England University Law School, where he received a concentration in Business Law and is presently a member of the Massachusetts bar. He also has a Bachelor of Commerce degree from Saint Mary's University.





PASCAL VINCENT HEAD COACH, MANITOBA MOOSE

Pascal Vincent enters his fourth season as the head coach of the Manitoba Moose. Vincent was honoured with the Louis A.R. Pieri Award as the AHL's Outstanding Coach in 2017-18. In his first three seasons at the helm, the Moose posted a 110-92-25 record in 228 games.

Prior to joining the Moose, Vincent spent five years as an assistant coach with the Winnipeg Jets.

Before his time with the Jets, Vincent was a Head Coach in the QMJHL for 12 seasons with the Montreal Juniors and Cape Breton Screaming Eagles. Vincent coached the Montreal Juniors to the second best record in the QMJHL at 46-12-10 in 2010-11.

Vincent has an all-time QMJHL head coaching record of 429-313-87 along with nine playoff series wins

and was the recipient of the Ron Lapointe Trophy as the top coach in the QMJHL following the 2007-08 season.

Vincent was also the general manager of teams in Montreal and Cape Breton and earned the Maurice Filion Trophy in 2007 as the top general manager following a season in which Cape Breton finished with a record of 46-22-2 and reached the third round of the playoffs.

In Vincent's playing career, he played centre for four seasons in the QMJHL with the St. Jean Beavers, St. Jean Lynx, Laval Titan, and Verdun College-Francais. Vincent won the Molson Cup as the QMJHL champion with Verdun in 1991-92, and also played one season in the ECHL with the Knoxville Cherokees in 1992-93.



ERIC DUBOIS ASSISTANT COACH, MANITOBA MOOSE

Eric Dubois enters his fourth campaign as an assistant coach for the Manitoba Moose. He will continue to work behind the bench with Pascal Vincent and Marty Johnston.

Prior to joining the Moose, Dubois spent the previous three seasons as an assistant coach with the Rimouski Oceanic of the QMJHL. Dubois, who calls Rimouski home, spent 11 years coaching in the OMJHL, including six seasons as a head coach with

Acadie-Bathurst from 2011-13, and four seasons with Baie-Comeau from 2005-09.

Dubois began coaching in the QMJHL after a 12-year professional playing career with stops in the AHL, IHL, CHL and professional leagues in Europe. Dubois was a defenceman with the Manitoba Moose in their inaugural 1996-97 season in the IHL, where he recorded 25 points (86, I7A) in 80 games.



MARTY JOHNSTON ASSISTANT COACH, MANITOBA MOOSE

Marty Johnston enters his third season as an assistant coach for the Manitoba Moose, continuing his work with Pascal Vincent and Eric Dubois behind the Moose bench.

Prior to signing on with the Moose, Johnston was head coach of Carleton University's men's hockey program for the past seven seasons. Over that time, Johnston coached the Ravens to a 129-49-12 record and led the program to two berths in the U Sports University Cup tournament. Following the 2014-15 season, Johnston was recognized as the Ontario University Athletics East Division Coach of the Year.

On the international stage, Johnston represented Canada as an assistant coach at the 2017 FISU Winter Universiade in Almaty, Kazakhstan. Canada captured a bronze medal at the event.

As a player, Johnston spent his junior hockey career with the QMJHL's Hull (Gatineau) Olympiques, hoisting the Memorial Cup in 1997. He moved on to Dalhousie University where he was named Atlantic University Sport MVP in 2001-02. Johnston's professional career spanned three seasons, including 17 AHL games and 155 ECHL appearances.





RICHARD BUE VIDEO COACH, MANITOBA MOOSE

Richard Bue returns to the Moose for his fourth season as Video Coach with the team.

Prior to joining the team, Bue worked three seasons as an assistant coach for the Carleton University Ravens with current Moose assistant coach, Marty Johnston. It was also his fourth season as the video coordinator for the team.

During Bue's time as video coordinator and assistant coach with Carleton University, the Ravens posted a record of 81-24-5, qualifying for the CIS National Championships in the 2013-14 and 2015-16 seasons.

A native of Ottawa, Ont., Bue was a member of the Carleton University men's hockey program since its modern inception in 2006 where he started out as the team's equipment manager.



RICK ST. CROIX DEVELOPMENTAL GOALTENDING COACH & SCOUT, MANITOBA MOOSE

Rick St. Croix returns to the Moose for a fifth straight season as a developmental goaltending coach after spending three campaigns (2012-15) as goaltending coach for the Toronto Maple Leafs.

Previous to his time with Toronto, the Kenora native was an assistant coach with Jets' AHL affiliate in St. John's (2011-12) and with the Moose from 2004-11 after serving as a goaltending consultant during the 2003-04 season. He was a goaltending coach with the Dallas Stars from 1997-2000 where he was

part of the Stanley Cup winning team during the 1999 season. He also was an assistant coach for two seasons with the Winnipeg Jets from 1987-89.

St. Croix's professional playing career spanned 11 seasons with time spent in the NHL (Philadelphia Flyers, Toronto Maple Leafs), the AHL (Springfield Indians, Maine Mariners, Philadelphia Firebirds, St. Catharines Saints) and in the IHL (Fort Wayne Comets).



ZACH SALMONSON
Athletic Therapist and
Massage Therapist



KYLE VOURIOT
Athletic Therapist & Strength and
Conditioning Trainer



GRAHAM WATT
Head Equipment Manager



ROBERT COOK
Assistant Equipment Manager



RYAN CALDWELL Scout



THOMAS STEEN
Scout



BOBBY FEASTER
Team Services Coordinator



TUCKER HEISINGER Assistant to the Head Coach

Darien Lynch Colin Sabourin Visiting Room Attendant Equipment Assistant

FRONT OFFICE STAFF



BRAD ANDREWS Senior Director, Business & Hockey Operations



JEFF MAGER Senior Director, Ticket Sales



COLIN PETERSON Manager, Game Presentation & Content



ANNIE CHIPMAN Manager, Marketing



RAOUEL PAYNE Coordinator, Community Relations



Manager, Hockey Communications & Broadcaster



Manager, Partnership Services

EMILY GILSON

Marc Harding Justin Augert Talia Gallant **Brett Wur** Mitchel Doell Jennifer Redenbach **Austin Siragusa**



HART JACOB Manager, Corporate Partnerships

Ticket Sales Representative Ticket Sales Representative Ticket Sales Representative Ticket Sales Representative Account Service Representative Coordinator, Hockey Communications Coordinator, Video Content



AFFILIATIONS



WINNIPEG JETS

The Manitoba Moose are the American Hockey League Affiliate of the National Hockey League's Winnipeg Jets.

The Winnipeg Jets franchise was founded in 1999 as the Atlanta Thrashers and was relocated to Winnipeg in May of 2011. The Jets have made the playoffs in consecutive seasons for the first time in franchise history and three times in the past five seasons. Since the NHL returned to Winnipeg, the Jets are 315-241-66, including 174-107-28 at Bell MTS Place, which has sold out all 309 games it has hosted.

The 2019-20 Winnipeg Jets Opening Day roster featured eight players who have logged at least one game with the Manitoba Moose since the club's return to Winnipeg including: Mason Appleton, Kyle Connor, Andrew Copp, Connor Hellebuyck, Adam Lowry, Josh Morrissey, Tucker Poolman and Jack Roslovic.

During the 2018-19 season, a total of 11 players appeared in at least 10 games with the Jets and played for Manitoba during the past four seasons.



JACKSONVILLE ICEMEN

The Jacksonville Icemen enter their third season of competition in the ECHL. The 2019-2020 season will mark the third consecutive season the Icemen will serve as the ECHL affiliate for the Winnipeg Jets and Manitoba Moose.

The 2018-19 season saw the Icemen reach the playoffs for the first time in team history, bringing playoff hockey back to North Florida for the first time in over 20 years. The franchise originally competed as the Evansville (Indiana) Icemen from 2012-2016 before relocating to Jacksonville in 2017. The Icemen rank third out of the 27 ECHL teams in attendance averaging over 6,000 per contest and posted a club record 11,288 fans on January 26, 2019. The Icemen are led by head coach Jason Christie who ranks as the winningest coach in ECHL history with 609 regular season victories.



THE ROAD TO THE NHL STARTS HERE

Over 87% of all National Hockey League Players have played games in the American Hockey League. These names represent the players who have been recalled from the Winnipeg Jets AHL affiliate (Manitoba/St.John's) since the club's relocation in 2011.

Mark Flood **Brett Festerling** Paul Postma Peter Mannino Arturs Kulda Jason Jaffray **Kenndal McArdle Carl Klimgberg Patrice Cormier** Derek Meech **Aaron Gagnon** Spencer Machacek **Ben Maxwell** Mark Scheifele Alexandre Burmistrov **Julian Melchiori Zach Redmond Adam Pardy Ben Chiarot** John Albert Eric O'Dell Michael Hutchinson **Adam Lowry** Julien Brouillette

Keaton Ellerby Nic Petan **Connor Hellebuyck Joel Armia Matt Halischuk** JC Lipon **Josh Morrissey** Scott Kosmachuk Chase De Leo **Ondrej Pavelec Marko Dano Andrew Copp Quinton Howden Kyle Connor Brandon Taney Brian Strait Nelson Nogier Jack Roslovic Eric Comrie Brendan Lemieux Tucker Poolman** Sami Niku **Cameron Schilling Mason Appleton**



PLAYERS





2019-20 OPENING DAY ROSTER

	A Company of the Comp	LOID LL		CIATIAO	DAI	ROSTER	
#	Name	Pos.	HT	WT	S	Born	Birth Place
- 4	Johnathan Kovacevic	D	6'5	219	R	July 12/97	Grimsby, Ont.
, 5	Cameron Schilling	D	6'2	199	L	Oct. 7/88	Carmel, Ind.
7 .	Logan Stanley	D	6'7	242	[May 26/98	Waterloo, Ont.
8	Sami Niku	D	6'0	194	L	Oct. 10/96	Haapavesi, Finland
9	Leon Gawanke	. D	6'1	197	* R. *	May 31/99	Berlin, Germany
10	Emile Poirier	F	. 6'2	196	L	Dec. 14/94	Montreal, Que.
13	Kristian Vesalainen	F	6'4	228	£,	Jun. 1/99	Helsinki, Finland
14.	Jimmy Oligny	D	5'11	206	L	April 30/93	St. Michel, Que.
17	Seth Griffith	. F `	5'9	193	R	Jan. 4/93	Wallaceburg, Ont.
18	Joona Luoto	, in Supplemental Control	6'4	201	t	Sept. 26/97	Tampere, Finland
19	Kamerin Nault	F	6,5	194	Ĺ	Sept. 7/95	Winnipeg, Man.
20	Kristian Reichel	* F *	6,5	188	R	June 11/98	Litvinov, Czech Rep.
23	Michael Spacek	F	5'11	183	R	April 9/97	Pardubice, Czech Rep.
24	Derek Hulak	a N F	. 5'11	181	e Ea	Sept. 2/89	Saskatoon, Sask.
25	C.J. Suess	Fr 1	6'0	199	L.	March 17/94	Forest Lake, Minn.
26 👶	Jansen Harkins	F	6'2	195	PE .	May 23/97	North Vancouver, B.C.
. 31	Adam Carlson	G	6'4	193	L	Feb. 13/94	Edina, Minn.
33	Jacob Cederholm	D	6'4	211	, R	Jan. 30/98	Helsingborg, Sweden
34	JC Lipon	7 F	6'0	190	R	July 10/93	Regina, Sask.
36	Nelson Nogier	D	6'3	208	R	May 27/96	Saskatoon, Sask.
_{34,} 38	Logan Shaw	F	6'3	214	R	Oct. 5/92	Glace Bay, N.S.
40	Mikhail Berdin	√ G.e	6,5	184	L	March 1/98	Ufa, Russia
41	Cole Majer	. F.	6'1	199	R	Jun. 24/95	Pequannock, N.J.
42	Peter Stoykewych	. D	6'3	500	L	July 14/92	Winnipeg, Man.
43	Skyler McKenzie	F 9	5'8	163	L .	Jan. 20/98	Sherwood Park, Alta.
45	Luke Green	D or	6'1	192	R	Jan. 12/98	Bedford, N.S.
47	Charles-David Beaudo	oin D	5'10	180	· R	Jan. 10/94	Drummondville, Que.
48	Andrei Chibisov	. [™] F ≥	6'4	235	į̇́	Feb. 26/93	Prokopyevsk, Russia
49	Hunter Fejes	χ F *	6'2	199	• L	May 31/94	Anchorage, Alaska
50	Ryan White	۶F	6'0	197	R	March 17/88	Brandon, Man.
•		5 A 3		100			and the second second

DEFENCE #47 PLAYER PROFILE

CHARLES-DAVID BEAUDOIN

WAW AWAW





NEW MARKS

Charles-David Beaudoin set new career highs in games played (57), penalty minutes (44) and shots on goal (58) in 2018-19... The Drummondville, Que. native posted big jumps in many categories with 21 more games, 19 more penalty minutes, and 27 more shots than the 2017-18 campaign... Beaudoin scored his first goal of the season April 3/19 against Bakersfield... It was also Beaudoin's second point of the campaign against the Condors, after his first point of the season came from an assist on a Logan Shaw tally Dec. 5/18 in California.

UNDERDOG

After being released by the Belleville Senators out of training camp in 2017, Beaudoin signed a professional tryout agreement with the Moose.... Beaudoin went on to extend his tryout, before earning a standard AHL contract on Feb. 12, 2018... His season led to a new AHL contracts with the Moose for the 2018-19 and 2019-20 seasons.

STRONG JUNIOR RESUME

A first round selection in the QMJHL Entry Draft by his hometown Drummondville Voltigeurs in 2010, Beaudoin went on to play 288 QMJHL games, 264 with the Voltigeurs... He captained the Voltigeurs from 2012-14 when he was traded to Rimouski where Beaudoin captured a QMJHL championship with the Oceanic... He tallied 92 points (306, 62A) in five QMJHL seasons... During his junior career, Beaudoin was awarded the QMJHL Scholastic Player of the Year (2013) and Humanitarian of the Year (2014).







BORN JANUARY 10, 1994 DRUMMONDVILLE, QUE, CAN

HT 5'10" WT 180 S R

DRAFTED UNDRAFTED

ACOUIRED

FREE AGENT, 2017 RE-SIGNED, 2019

AHL STATS

1		Regular Season						Playo	200			
Season	Team-	Lge	GP	G	Α	Pts PIM	+/- '	GP	G	- A	Pts	PIM
2016-17	Binghamton Senators	AHL .	6	. 0	5	2 4	1	7-5	1-1	-		
2017-18	Manitoba Moose	AHĒ:	36	1	7	8 * 25	6	- 2	0	0	0.	0
2018-19	Manitoba Moose	AHL	57	1 💉	6	7 44	-5	ر. د چي	-	-	**=	
1	and the group of					100	100					5 7
	AHL Totals	AHL	99 -	2	15	17 . 73	5	2	. 0	0	0	0

AHL CAREER

Games Played: 57 (2018-19) Goals: 1 (17-18, 18-19) **Assists:** 7 (2017-18) Points: 8 (2017-18)

Plus/Minus: +6 (2017-18) Shots: 58 (2018-19)

OTHER PRO / AMATEUR STATS

	100			Regu	lar Sea	son			100	Playo	offs			
	Season	Team	Lge	GP	G	Α	Pts	PIM	+/-	GP	G	Α	Pts	PIM
	2010-11	Drummondville Voltigeurs	QMJHL	54	2	6	8	46	8	9	- 1	0	1	2
	2011-12	Drummondville Voltigeurs	QMJHL	68	5	7	12	85	.0	4	. 0	0	0	4"-
ģ	2012-13	Drummondville Voltigeurs	QMJHL	68	2 '	12	14	107	-3	5	. 0	0	· 0	4.5
ľ	2013-14	Drummondville Voltigeurs	QMJHL	54	14	55	36	81	3	11	2 .	6	8	4
١	2014-15	Drummondville Voltigeurs	QMJHL	20	4.	. '9	13	- 21	4	_	=	1	-	
	2014-15	Rimouski Oceanic	QMJHL	. 24	3	6	.,9	55	-, 5	16	0	2	2	13
Ì.	2015-16	U. of Quebec Trois Rivieres	OUÂA	26	.7.	18	25	49		54				
	2016-17	U. of Quebec Trois Rivieres	OUAA	17	3 .	6	9	. 8 .						
ŀ	2016-17	Tulsa Oilers	ECHL	5	. 0	2.	2	12	0	* ±	-4	-	-	'

CAREER HIGHLIGHTS / TRIVIA Set new career highs in the 2018-19 season in games played (57), penalty minutes (44) and shots on goal (58)

- Tallied his first AHL goal with Manitoba, March 17/18 at Texas
- Made AHL debut March 29/17 with Binghamton at Syracuse
- Won 2017 Winter Universiade Bronze Medal with Team Canada
- Named to the OUA East All-Rookie Team in 2015-16
- Won 2015 OMJHL Championship with Rimouski
- Named the OMJHL Humanitarian of the Year in 2014
- Named OMJHL Scholastic Player of the Year in 2013
- Selected 17th overall in the 2010 QMJHL Entry Draft by hometown team Drummondville

GOALIE #40 PLAYER PROFILE



INTO THE RECORD BOOK

WAW AWA

Berdin's 2018-19 campaign saw the rookie netminder make 23 appearances for the Moose while posting a 12-8-3 record with a 2.34 goals-against average and a .927 save percentage... His save percentage set a new franchise record among rookie goaltenders, and the fifth-highest among all Moose goaltenders... His goals-against average ranked third among Moose rookies, and 11th on the overall leaderboard.

WORKHORSE

With the Moose fighting for a playoff spot in 2018-19, Berdin made eight consecutive starts from March 23 to April 7/19... Eight was the longest stretch of starts by any Moose goaltender in 2018-19... He posted a 5-2-1 record, including one shutout, while making 219 saves on 237 shots for a .924 save percentage.

SCORING TOUCH

Berdin showed his puck-handling ability when he led all USHL goalies with four assists in 2017-18, but the Sioux Falls Stampede goalie proved his prowess even more on Nov. 18/17... Late in a game against the Muskegon Lumberjacks, with Sioux Falls enjoying a two-goal lead, Berdin retrieved the puck and fired it all the way down the ice for an empty net goal.

REPPING RUSSIA

Berdin won a silver medal playing for Russia at the 2015 World Junior A Challenge where he was named to the tournament all-star team... He allowed just two goals in three appearances, posting a 0.79 GAA, .967 SV% and a shutout... Berdin was also on the roster for the Russians at the 2018 IIHF World Junior Championship and 2015 IIHF World U18 Championship, though he did not play a game in either tournament.









BORN MARCH 1, 1998 UFA. RUSSIA

HT 6'2" WT 184 C L

DRAFTED WINNIPEG **6TH ROUND** 157TH OVERALL 2016 NHL ENTRY DRAFT

> ACOUIRED DRAFTED

AHL STATS

			Regu	lar Seas	on							Play	offs	C 4
Season	Team	Lge	GP	Record	Min	GA	GAA	Svs	Pct	SO (GP	Record	GAA	Pct
2018-19	Manitoba Moose	AHL	. 53	12-8-3	1307	51	2.34	647	0.927	5	23		_	
	\$ 100 m			194				200	100				100	
	AHI Totals	AHI	23	12-8-3	1307	51	234	647	N 927	2				47

AHL CAREER HIGHS

Games Played: 23 (2018-19) Minutes Played: 1307 (2018-19) Wins: 12 (2018-19)

Saves: 647 (2018-19)

Save Percentage: 0.927 (2018-19) Shutouts: 2 (2018-19)

OTHER PRO / AMATEUR STATS

		- 4	kegui	ar seaso	п							Play	JIIS	
Season	Team	Lge ·	GP	Record	Min	GA	GAA	Svs	Pct	SO	GP.	Record	GAA	Pct
2016-17	Sioux Falls Stampede	USHL	31	14-12-4	1781	81	2.73	1075	0.925	.5	-	J. 2		-
2017-18	Sioux Falls Stampede	USHL	45	24-13-5	2531	112	2.65	1414	0.921	1	3	1-1-1	4.48	0.891
2018-19	Jacksonville Icemen	ECHL	28	16-8-2	1576	70	2.66	793	0.912	1 .	. 3	2-1-0	3.67	0.904

CAREER HIGHLIGHTS / TRIVIA Set the Moose franchise record for save percentage by a rookie goaltender (.927)

- Posted his first AHL shutout with Manitoba, Feb. 10/19 vs. Texas
- Won his AHL debut, stopping 35 of 36 shots for Manitoba, Oct. 28/18 at Rockford
- Won his professional debut, stopping 24 of 26 shots for Jacksonville (ECHL) vs. South Carolina
- Was a member of Team Russia at the 2018 IIHF World Junior Championship
- Scored a goal in a 7-4 win with the Sioux Falls Stampede, Nov. 18/17
- Named USHL Goaltender of the Week three times in 2016-17 (Oct. 31/16, Dec. 19/16, March 12/18)
- Won silver medal with Russia at the 2015 World Junior-A Challenge
- Named to the All-Star Team at the 2015 World Junior-A Challenge, with the tournament's best GAA (0.80) and best save percentage (.968)

GOALIE #31 PLAYER PROFILE



SIGNED

Despite Carlson originally going undrafted, the goaltender was not unsigned for long as he was picked up by the Washington Capitals as a free agent in 2016... Carlson made his professional debut in 2016-17, posting a 9-11-1 record with the South Carolina Stingrays... Carlson has appeared in six AHL games, all with the Hershey Bears in 2017-18, while posting a 2-3-0 record, 2.85 goals-against average and .903 save percentage.

LEAGUE RECOGNITION

WAW AWA

For the week of March 4 to March 10/19, Carlson was named the CCM/ECHL Goaltender of the Week... Carlson posted a 3-0-0 record for the week, supported by a 0.65 goals-against average, a .980 save percentage and two shutouts in the three games he appeared in, all of which were against the Utah Grizzlies.

COLLEGIATE YEARS

Carlson spent just one season playing collegiate hockey... He played the 2015-16 season at Mercyhurst College where he posted a record of 7-7-3... Carlson finished the season with a 2.85 goals-against average and ranked fifth in the Atlantic Hockey Association with a .919 save percentage.

ECHL

Carlson has played for four different ECHL teams during his professional career... In the 84 games Carlson appeared in with South Carolina, Indy, Kansas City and Rapid City, he posted a record of 36-31-11... In the 2018-19 season, Carlson posted a new ECHL high in games played (45), wins (21) and saves (1382) with the Rapid City Rush.







AHL STATS

				, Kegu	Playoffs										
Season	Team -	400	Lge	GP	Record	Min	GA	GAA	Svs	Pct	SO (GP 1	Record	GAA	Pct
2017-18	Hershey Bears		AHL	. 6	2-3-0	316	15	2.85	140	0.903	0	e = 1	-		1.4
	AHI Totals	100	АНІ	6	2-3-0	316	15	2.85	140	0.903	Π.		_	4_1	2.5

Games Played: 6 (2017-18) Minutes Played: 316 (2017-18)

Wins: 2 (2017-18) Saves: 140 (2017-18) AHL CAREER HIGHS Goals Against Average: 2.85 (2017-18)

Save Percentage: 0.903 (2017-18) Shutouts: 0 (2017-18)

OTHER PRO / AMATEUR STATS

	Regular Season											Playoffs				
Season	Team	Lge	GP	Record	Min	GA	GAA	Svs	Pct	SO	GP.	Record	GAA	Pct		
2013-14	Coulee Region Chill	NAHL	32	13-12-1	1616	72	2.67	814	0.919	.1	-	1-2-	-			
2014-15	Coulee Region Chill	NAHL	49	25-15-9	2947	120	2.44	1584	0.930	6						
2015-16	Mercyhurst College	AHA	17	.7-7-3	989	47	2.85	536	0.919	0	100					
2016-17	South Carolina Stingrays	ECHL	23	9-11-2	1315	65	2.97	555	0.895	1	-1	0-0-0	0.00	1.00		
2017-18	South Carolina Stingrays	ECHL	6	1-1-1	300	14	2.80	117	0.893	. 0		- 5	-	-,5		
2017-18	Indy Fuel	ECHL	1	0-1-0	40	5	7.50	20	0.800	0	-		- 1			
2017-18	Kansas City Mavericks	ECHL	9	5-1-3	. 551	19	2.07	224	0.922	1			-			
2018-19	Ranid City Rush	ECHI	45	21-17-6	2601	126	2 91	1382	0.916	-Δ			_			

CARFER HIGHLIGHTS / TRIVIA Co-led the ECHL in shutouts (4) and finished third in saves (1,382) in 2018-19

- Named the CCM/ECHL Goaltender of the week for the period ending March 10/19
- Won his AHL debut with Hershey, Oct. 21/17 at Grand Rapids
- Recorded first professional shutout with South Carolina (ECHL), Nov. 27/16 at Atlanta
- During the 2014-15 season led NAHL in games played (49), saves (1584) and finished tied for second in shutouts (6). and finished fourth in the league with a .930 save percentage

BORN FEBRUARY 13, 1994 EDINA. MINN. USA

HT 6'4" WT 193 C L

DRAFTED UNDRAFTED

ACOUIRED FREE AGENT, 2019 DEFENCE #33 PLAYER PROFILE



HANGING OUT IN NORTH AMERICA

WAW AWA

Cederholm played his first full season in North America in 2018-19... He appeared in 25 games with the ECHL's Jacksonville Icemen where he collected six points by posting five assists and one goal... The defenceman also appeared in six playoff games for the Icemen where he scored one goal in six games.

AHL DEBUT

Jacob Cederholm made his AHL debut with the Moose on April 8/18 against Bakersfield... It was Cederholm's first professional game in North America... He followed up his appearance during the 2017-18 season by playing nine games with the Moose in 2018-19 while recording four penalty minutes and a minus-one rating.

LIFTING THE CUP

Cederholm closed out his Swedish junior hockey career helping HV71 J20 to a championship in 2017-18... He posted two assists in six playoff games as HV71 knocked off Vaxjo for the organization's third championship in six seasons... Cederholm played 64 games during his SuperElit (U20) career, posting nine points (36, 6A).

INTERNATIONAL PLAY

Cederholm was no stranger to the international game in the early stages of his career... He represented Sweden at the 2014 World U17 Hockey Challenge, capturing a bronze medal at the event... In his draft year, Cederholm skated at both the Ivan Hlinka Memorial tournament and the captained Sweden at the IIHF World U18 Championship, picking up silver medals at both events.









Games Played: 25 (2018-19) Goals: 1 (2018-19)

Assists: 5 (2018-19)

Points: 6 (2018-19)

BORN

JANUARY 30, 1998 HELSINGBORG, SWEDEN

HT 6'4" WT 211 S R

DRAFTED WINNIPEG

4TH ROUND 97TH OVERALL 2016 NHL ENTRY DRAFT

> **ACOUIRED** DRAFTED

AHL STATS

				Regu	ılar Sea	son			Play		10 mg/s		
Season	Team-		Lge	GP	G	Α	Pts P	IM. +/	- GP	G	- A	Pts	PIM
2017-18	Manitoba Moose		AHL .	1	. 0	0	0 .	0 0	٠٥.	0.	0	0	0.
2018-19	Manitoba Moose		AHĒ:	9	0	0	0 *	4 -1		-	-	15.	1
			40		- 24	_	2.59		185		_		2.00
1.00	AHL Totals	 1 	AHL	10	. ()	0	0,.	4 -1	. 0	0	. 0	0	. 0

ECHL CAREER.

Plus/Minus: +9 (2018-19) Shots: 26

OTHER PRO / AMATEUR STATS

			100	45		Regu	ııdı bed	SUII				Piayu	115		S 180	
	Season	Team	100	45	Lge	GP.	G	Α	Pts	PIM	+/-	GP	G	Α	Pts	PIM
	2014-15	HV71 Jonkoping	140		SweHL	- 3	0	0	0,.	. O	. 0	-	-	-	= '	-
	2015-16	HV71 Jonkoping			SweHL	9	. 0	0	0	0	-5		-	_	$\beta'=\zeta$	-
	2016-17	HV71 Jonkoping			SweHL	. 5	0	0	0,,	0	-1		, -		-	· -1,
	2016-17	Pantern IK			Swe-1	3,4	1	5	6	16	7					
ĺ	2017-18	HV71 Jonkoping			SweHL	10	0	0	0	2	-1		-	-	- '	_
l	2017-18	Vasterviks IK			Swe-1	2	0,	. 0	0	. 5.	. 1	¥	10			
Į	2017-18	Oskarshamn IK	100		Swe-1	17	0 ,	1.	-1	8	" -1				100	
	2018-19.	lacksonville Tre	men		ECHI	25	-9.4	5	- 6	8	9	- 8	1	- N	1	Ц

CAREER HIGHLIGHTS / TRIVIA Scored his first North American professional goal with Jacksonville, Jan. 12/19 at Atlanta

- Made his AHL debut with Manitoba, April 8/18 vs. Bakersfield
- Won 2018 SuperElit league championship with HV71 J20
- Won a silver medal with Sweden at the 2015 Hlinka Memorial Tournament
- Captured a silver medal with Sweden at the 2016 IIHF World U18 Championship
- Claimed bronze with Sweden at the 2014 World U17 Hockey Challenge

FORWARD #48 PLAYER PROFILE

ANDREI CHIBISOV

WAW AWA





TRIO OF TEAMS

Chibisov spent the past five seasons in Russia's KHL, suiting up for Yugra before being moved to Kazan, and finally Magnitogorsk... The 26 year old enjoyed his best offensive campaign in 2018-19 when he recorded 20 points (76, 13A) in 50 games for Magnitogorsk.

MEAN SEASON

Chibisov has typically been a disciplined player, with four of his five seasons in the KHL ending with 23 penalty minutes or less... However in 2016-17, something about Kazan led to an 84 penalty minute season for Chibisov... He and Alexandr Svitov led Ak-Bars Kazan with 84 PIMs a piece.

TOP TIER

Chibisov played his most KHL regular season games in a season (50) in 2018-19... It was the first campaign when he didn't play a single game in Russia's second-level league (VHL)... Chibisov was also recognized when he suited up for Russia three times last season... He played three games at the Deutschland Cup in November 2018 and posted three points (1G, 2A)... He suited up in two games at the Lucern Cup, and another pair of tilts at the Kaufland Cup.







BORN FEBRUARY 26, 1993 PROKOPYEVSK. RUSSIA

HT 6'4" WT 235 S L

DRAFTED UNDRAFTED

ACQUIRED FREE AGENT, 2019

OTHER PRO / AMATEUR STATS

14	and professional		400	Regu	ılar Sea	son	8 8			Playof	fs			
Season	Team	- 1	Lge	GP	G	Α	Pts	PIM	+/-	GP	G	A	Pts	PIM
2014-15	Khanty-Mansiysk Yugra	100	KHL -	43	4	7	11 *	-23	:-14		-	-	11-11	-
2015-16	Khanty-Mansiysk Yugra		KHL	4	0-	0	0	0	-6	<u>_</u> = 0	-	-	** = -	±2
2015-16	Kazan Ak-Bars		KHL	37	0	6	6.	20	1.	6	0	. 1	1 .	4
2016-17	Kazan Ak-Bars		KHL	49.	5	6	11 ,	84	-3.	5	0	1	1	16
2017-18	Kazan Ak-Bars		KHL	6	1	1.3	2	4	. 0	1 ± 5	-	-	-	1
2017-18	Magnitogorsk Metallurg		KHL'	31	. e g 🔩	7	16	12	. 3 -	11	0	1	1	3
2018-19	Magnitogorsk Metallurg		KHL	50	. 7	13	.20	14	1	- ÷ .		-		

KHL CAREER HIGHS
Penalty Minutes: 84 (2016-17)

Plus/Minus: +3 (2017-18)

CAREER HIGHLIGHTS / TRIVIA Recorded new career highs in games played (50), assists (13) and points (20) in the 2018-19 campaign

- Appeared in the 2018 KHL Conference Semi-Finals with Magnitogorsk
- Named the KHL Rookie of the Week for the period ending Jan. 11/15

Games Played: 50 (2018-19) Goals: 9 (2017-18)

Assists: 13 (2018-19)

Points: 20 (2018-19)

Named the VHL Prospect of the Month three times during the 2013-14 season (Jan., March, April)

DEFENCE #6 PLAYER PROFILE

GRAEME CRAIG

WAW AWAW





RETURN TO THE PROS

Craig's 2019-20 season marks a return to professional hockey... Craig appeared in six games with the Oklahoma City Barons in the 2013-14 and 2014-15 seasons... The defenceman went on to spend the majority of the 2014-15 season in the ECHL with the Bakersfield Condors where he suited up for 60 games and collected 10 points (56, 5A)... Prior to his return to pro hockey, Craig spent three seasons with the University of Alberta where he totaled 41 points (186, 23A) in 83 games.

WELL TRAVELED

Craig's major junior career saw the defender log games with the Swift Current Broncos, Saskatoon Blades and Prince Albert Raiders... He played the first 200 games of his WHL career with the Broncos before being dealt to the Blades where he played 103 games... Craig completed his time in junior by playing 27 games with the Raiders... In 330 WHL games, Craig recorded 71 points (116, 60A).

CHAMPIONSHIP RECORD

Craig has plenty of championship experience throughout his career... He was a member of the host Saskatoon Blades for the 2013 Memorial Cup... During the 2015-16 season he captured the 108th Allan Cup with the Bentley Generals as the top senior hockey team in Canada... The Red Deer product posted three points (1G, 2A) in four games as he hoisted the 2018 USports University Cup with the University of Alberta Golden Bears... Craig and the Golden Bears captured Canada West titles each of the past three seasons and finished as runners up in the 2019 University Cup.







AHL STATS

				Regi	ılar Seas	on			Playo	ffs			
Season	Team-		Lge	GP	G	Α	Pts PIM	+/-	GP	G	· A	Pts	PIM
2013-14	Oklahoma City Barons		AHL .	1	. 0	0	0 0	0	, ·	125	Ξ.	-	
2014-15	Oklahoma City Barons		AHĒ:	5	0	0	0 5	-2	` `	-	-	1,5%	- "
en. Graffin	AHL Totals	4.3	AHL	6	0	0	0 2	-2.	* (*)	_ · .	5 -	-	, = ¹

USPORTS CAREER HIGH. Games Played: 28 (18-19, 16-17) Penalty Minutes: 45 (2017-18)

Goals: 9 (2017-18) Assists: 12 (2018-19) Points: 16 (2018-19)

Plus/Minus: +22 (2018-19

BORN MAY 3, 1993 RED DEER, ALTA, CAN

HT 6'5" WT 202 S L

DRAFTED UNDRAFTED

ACOUIRED FREE AGENT, 2019

OTHER PRO / AMATEUR STATS

		and the second of the second o		neyu	iai Je	asuli				riayu	115		S 180	
	Season	Team	Lge	GP.	G	Α	Pts	PIM	+/-	GP	G	Α	Pts	PIM
	2009-10	Swift Current Broncos	WHL	-61	0	8	8	. 31	-10	1	0	. 0	0	.0
	2010-11	Swift Current Broncos	WHL	72	. 1	5	6	122	-19		-	_	$f'=\chi$	
	2011-12	Swift Current Broncos	WHL	56	4	6	10	65	-8	_		-		-1,
	2012-13	Swift Current Broncos	WHL	- 11	0	1	1	13 .	2	-	-	-		-15
ĺ	2012-13	Saskatoon Blades	WHL	59	1	14	15	65	- 3	4	0	0	0	4
l	2013-14	Saskatoon Blades	WHL	44	4.	20	24	55	12	, -	==			- 1
Į	2013-14	Prince Albert Raiders	WHIL	27	1,	6	. 1.7	55	1-10	1	0	0	. 0	0
	2014-15	Bakersfield Condors	ECHL.	60	- 5	5	-, 10	58	-13	5 W.	-		-	
1	2016-17.	University of Alberta	CWUAA	28	5	7	12	30	-5	-6	1.	- 1	5	6
	2017-18	University of Alberta	CWUAA.	27	9	4'	13	45	17	4	1	2	3	- 0
	2018-19	University of Alberta	CWUAA	28	4-	12	16	18	22	5 、	0	:1	1	8

CAREER HIGHLIGHTS / TRIVIA Won the 2018 USports University Cup with the Alberta Golden Bears

- Won three Canada West Championships (2019, 2018, 2017) with the University of Alberta
- Made his AHL debut with Oklahoma City, April 19/14 vs. Iowa
- Recorded WHL career-high assists (26) and points (31) in 2013-14 with Saskatoon and Prince Albert
- Held the captaincy for the Saskatoon Blades in the 2013-14 season

FORWARD #32 PLAYER PROFILE



ON THE BOARD

WAW AWAW

D'Aoust tallied his first goal with the Moose on Nov. 10/18 against Grand Rapids... The Trois-Rivieres, Que. native was signed by the Moose following 2018 training camp and joined the club after being recalled from the Jacksonville Icemen on Nov. 2, 2019... He recorded 12 points (76, 5A) in 42 games with Manitoba in 2018-190... D'Aoust posted 21 points (10G, 11A) in 57 games during his rookie season in Iltica in 2017-18...

LEAGUE RECOGNITION

D'Aoust started his 2018-19 season with the Jacksonville Icemen, and dominated the ECHL for 12 points (66, 6A) in his first five games... He was named the ECHL Player of the Week for the period ending Oct. 28, 2018 after picking up seven points (36, 4A) in three games... D'Aoust finished the season with 15 points (76, 8A) in 11 ECHL games.

BREAKOUT SEASON


The 2015-16 campaign was D'Aoust's best on the major junior circuit, torching the QMJHL for 98 points (446, 54A) in just 68 games... That mark was good enough for fourth in league scoring, and his 44 goals also ranked fourth... D'Aoust led his team, the Shawinigan Cataractes, in points, outscoring future NHL'ers Anthony Beauvillier (NYI) and Samuel Girard (COL)... He was named to the DMJHL Second All-Star Team.

HITTING THE BOOKS

D'Aoust didn't just excel on the ice during that 98-point 2015-16 campaign... The Trois-Rivieres, Que. native was also a star in school, taking home the 2016 QMJHL Scholastic Player of the Year award... D'Aoust was also recognized nationally as the CHL Scholastic Player of the Year, beating out his fellow league winners from the WHL and OHL.







BORN APRIL 3, 1996 TROIS-RIVIERES, OUE, CAN

HT 6'0" WT 200 S R

DRAFTED UNDRAFTED

ACOUIRED FREE AGENT. 2018

AHL STATS

1				Regu	lar Sea	ason				Playo	ffs			
Season	Team		Lge	GP	G	Α	Pts	PIM	+/-	GP	G T	· A	Pts	PIM
2017-18	Utica Comets		AHL .	57	.10	11	21	.12	1	7-1	1-1	-	-	
2018-19	Manitoba Moose		AHĪ: ⁴ ₄	42	7	5	12 *	50	-8		-		15.	- 1
	AHL Totals	100		99	17	16	33	32	-7.	*	= 1,	, = 5 =	=	4 = 14

AHL CAREER

Plus/Minus: +1 (2017-18) Shots: 91 (2017-18)

OTHER PRO / AMATEUR STATS

				Reguia	ar sea	ISON .				Piayo	115		4 B	
	Season	Team	 Lge	GP.	Ġ	Α	Pts	PIM	+/-	GP	G	· · · A	Pts	PIM
	2012-13	Shawinigan Cataractes	QMJHL	- 57	3	5	8	. 8	-55	-		-		
	2013-14	Shawinigan Cataractes	QMJHL	61	13	5	18	28	-27	. 4	1	1	2 .	0
	2014-15	Shawinigan Cataractes	QMJHL	63	24	33	57	26	9	7	1	4	5	5
ļ	2015-16	Shawinigan Cataractes	QMJHL -	- 68	44	54	98	22 .	32	21	9	17	26	18
ĺ	2016-17	Shawinigan Cataractes .	QMJHL	50	29 -	31	60	36	44	6	5	2	7	6
	2018-19	Jacksonville Icemen	ECHL	11	75.	8	15	. 5.	4	1	1	. 0.	1	0

CAREER HIGHLIGHTS / TRIVIA Named CCM/ECHL Player of the Week for the period ending Oct. 28/18

- Scored his first professional goal in his second game with Utica (AHL), Oct. 8/17 at Toronto
- Made his professional debut with Utica, Oct. 7/17 at Toronto
- Recognized as the CHL Player of the Week for the period ending Jan. 22/17 with seven points (3G, 4A) in two games
- Finished fourth in QMJHL scoring in 2015-16, with 98 points (44G, 54A)
- Named the 2016 CHL and QMJHL Scholastic Player of the Year
- Named to the 2016 OMJHL Second All-Star Team

FORWARD #49 PLAYER PROFILE



WAW AWA





MOVING ABOUT

Fejes played for three different AHL teams during the 2018-19 season... His most productive stint with a team was with the Moose where he played 42 games and collected eight points (3G, 5A)... He appeared in seven games with the Rockford IceHogs and one postseason game with the Hershey Bears.

COLLEGIATE YEARS

Fejes spent his college years playing for Colorado College... His most impressive year came in his final season with the Tigers where he appeared in 36 games and posted 22 points by scoring 13 goals and adding nine assists... During his time at Colorado College, Fejes was a teammate of Moose captain Peter Stoykewych (2012-15).

POINT PER GAME PERFORMER

Fejes only played in the ECHL for 12 regular season games with the Orlando Solar Bears in 2018-19, but he racked up 15 points (8G, 7A) and a plus-five rating... He kept up that pace into the playoffs where the Anchorage, Alaska native notched seven goals and one assist in eight post-season outings.

USA

In the 2010-11 season, Fejes played in the Upper Midwest Elite League and later skated for Shattuck-St. Mary's... In the 49 games Fejes appeared in, he posted 28 points (146, 14A)... Shattuck went on to capture the USA Tier 1 U18 National Championship... The following season, Fejes continued to dominate for Shattuck by collecting 78 points (386, 40A) in just 55 games.







BORN March 31, 1994 Anchorage, Alaska, USA **Games Played:** 42 (2018-19) **Goals:** 3 (2018-19)

Assists: 5 (2018-19)

Points: 8 (2018-19)

HT 6'2" WT 199 S L

DRAFTED
PHOENIX
6TH ROUND
178TH OVERALL
2012 NHL ENTRY DRAFT

ACQUIRED
TRYOUT, 2019

AHL STATS

*				Reģula	ar Sea:	son			Playof	ffs			6 G
Season	Team-		Lge	GP	G	Α	Pts PIM	+/-	GP	G	· A	Pts	PIM
2015-16	Springfield Falcons		AHL .	10	. 0	0	,0 5	-0	7-0	1-1	-	-	
2016-17	Tuscon Roadrunners		AHĒ -	19	1	4	5 21	-2		-	-	150	"
2017-18	Toronto Marlies		AHL	4	0 💉	0	0 0	-1	G- 1	-	-	**=	→ *
2018-19	Rockford IceHogs	$e^{-\frac{2\pi i}{3}}$	AHL	7	0	0	0. 16.	-4-	7	- ' '	5 =	-	5 = 7
2018-19	Manitoba Moose		AHL,	42	3	5	8 . 8	5			_		-
2018-19	Hershey Bears		AHL	0	0	0	0 0	0	1	0 .	0	0 .	0
100					A James								
1.3	AHL Totals			82	4	9	13 -8	47	1.	. 0	0	0	. 0

AHL CAREER HIGHS Penalty Minutes: 5 (2018-19)

Penalty Minutes: 5 (2018-1 Plus/Minus: +5 (2018-19) Shots: 42 (2018-19)

OTHER PRO / AMATEUR STATS

•			negi	ııaı Jec	15011				riayu	1115			1.0
Season	Team	Lge	GP	G- d-	Α	Pts	PIM	+/-	GP	G	Α	Pts	PIM
2012-13	Colorado College	WCHA	41	8	. 6	14	- 8.	-3	_	7	.=1	-	7-7
2013-14	Colorado College	NCHC	- 26	0	1.	-,1	29	¬-11	1	-			-
2014-15	Colorado College	NCHC	35	.5	14	19	31	50	5. 4 , 7	-	, <u>12</u>	- '	-
2015-16	Colorado College	NCHC	36	13	. 9	55	27.	-11	-	. =	-	11-	
2016-17	Rapid City Rush	ECHL	48	18	20	38	50	-9	<u> </u>	-4	· -		. = '
2017-18	Wheeling Nailers	ECHL.	35	14	18	32	47	12	- ".	-	-	-	-
2017-18	Orlando Solar Bears	ECHL	32	. 16	11	27 .	. 38	3	9	3	6	9	. 7
2018-19	Orlando Solar Rears	FCHI	12	8 -	7	15	17	5	. 8	7	ì	8	è

CAREER HIGHLIGHTS / TRIVIA

- Played for three different AHI teams in the 2018-19 season (Manitoha Rockford Hershey)
- Scored his first AHL goal with Tucson, Jan. 18/17 vs. Ontario
- · Made his AHL debut with Springfield, March 20/16 vs. Hartford
- Fejes was named to the NCHC all-academic team in both the 2014 and 2015 seasons
- Led Colorado College rookies with 14 points in the 2012-13 season
- Won USA Hockey Tier 1 U18 National Championships in 2011 and 2012 with Shattuck St. Mary's

DEFENCE #9 PLAYER PROFILE

LEON GAWANKE SEASONS SEASONS

PLAYOFFS

Gawanke went to the post-season all three campaigns he played for the Cape Breton Screaming Eagles... His best post-season came in 2018-19 when he tallied seven points (26, 5A) in 11 games... In 27 career playoff games with Cape Breton, Gawanke racked up 13 points (46, 9A), and average of 0.48 points per game.

TEAM AWARDS

The Screaming Eagles awarded Gawanke as the club's Top Defenceman for the 2018-19 season... He was also recognized for Outstanding Community Involvement... Gawanke totaled 57 points (176, 40A) in 62 games while finishing the season with plus-nine... Gawanke's 17 goals ranked first in the QMJHL for most goals scored by a defenceman.

MEDAL COLLECTION

Gawanke won multiple medals with Team Germany... In the 2018-19 season the defenceman won gold with Germany at the U20 World Championship (D1A)... In 14 games Gawanke posted nine points (26, 7A)... He also captured silver medals at the 2016 U18 World Championship (D1A) and 2017 U20 World Championship (D1A), and a bronze medal at the 2018 U20 World Championship (D1A).

INTERNATIONAL PLAY

Gawanke spent of majority of his junior years developing with the Eisbären Juniors Berlin Team where he competed from levels U16 to U20... A standout season for Gawanke was his U16 season where he played 28 games and collected 53 points (146, 39)... Gawanke's dominance continued into the playoffs where he posted five points (16, 4A) in five games.







BORN May 31, 1999 Berlin, Germany **Games Played:** 42 (2018-19) **Goals:** 3 (2018-19)

Assists: 5 (2018-19)

Points: 8 (2018-19)

HT 6'1" WT 197 S R

DRAFTED
WINNIPEG
5TH ROUND
136TH OVERALL
2017 NHL ENTRY DRAFT

ACQUIRED DRAFTED

OTHER PRO / AMATEUR STATS

1			Regu	ılar S	eason				Playo	offs			100
Season	Team -	Lge	GP	J. G	A	Pts	PIM	+/-	GP	G .	Α	Pts	PIM
2014-15	Eisbaren Juniors Berlin U19	DNL _Q	6.	0	0	Ö.	5	- ,	5-1		-		
2014-15	Eisbaren Juniors Berlin U19	DNL	2	0	0	0 -	0	Ξ.,	- 1		-	100	- "
2015-16	Eisbaren Juniors Berlin U19	DNL	41	- 11	25	36	18	19	5	1	3	4	2
2015-16	Eisbaren Juniors Berlin U19	DNL Endrunde	4 -	1	3	. 4	. 0	- 4	-	'	-	_	4 = ¹⁵
2016-17	Cape Breton Screaming Eagles	QMJHL	.54	8	24	32	26	11	11	1	3	4	4
2017-18	Cape Breton Screaming Eagles	QMJHL	62	4	.28	35	39	-50	5	1	1	5	5
2018-19	Cape Breton Screaming Eagles	QMJHL ,	62	17,	40	57	26	14	11	5	5	7 .	4.

AHL CAREER HIGHS

Penalty Minutes: 5 (2018-19) Plus/Minus: +5 (2018-19) Shots: 42 (2018-19)

CAREER HIGHLIGHTS / TRIVIA

- Scored the most goals (17) by a defenceman in the OMJHL in the 2018-19 season
- Won won gold medal with Germany at the 2019 U20 World Championship (D1A)
- Won won bronze medal with Germany at the 2018 U20 World Championship (D1A)
- Achieved the highest plus/minus (plus-five) at the 2018 U20 World Championship (D1A)
- Won won silver medal with Germany at the 2017 U20 World Championship (D1A)
- Selected 96th overall in the 2016 CHL Import Draft by Cape Breton (QMJHL)
- Won won silver medal with Germany at the 2016 U18 World Championship (D1A)

DEFENCE #45 PLAYER PROFILE



GAME WINNER

WAW AWA

Rookie defenceman Luke Green made his season debut for the Moose against Milwaukee on Oct. 27/18... Green found the scoresheet in his third game of the season, Nov. 2/18 against the Chicago Wolves... The Bedford, N.S. product scored the game-winning goal and added an assist for his first professional goal and multi-point game... In 11 games with the Moose this season, Green recorded three points (16, 2A).

AHL FIRSTS

At the conclusion of his QMJHL season in 2016-17, Green signed an amateur try-out agreement with the Moose and made his AHL debut in San Jose on April 1/17... The defenceman played a pair of contests against the Grand Rapids Griffins before posting his first AHL point with an assist against the Tucson Roadrunners on April 9/17.

NUMBER ONE

The Saint John Sea Dogs selected Green with the first overall pick in the 2014 QMJHL Entry Draft... Prior to his selection by Saint John, Green posted 37 points (17G, 20A) in 34 regular season games for Newbridge Academy in the Nova Scotia Major Midget Hockey League and 18 points (7G, 11A) in 16 playoff games... Green was named the rookie defenceman of the year after the season.

TWINS

Green had the rare opportunity to play on the same junior team as his twin brother Matthew, a winger, as they spent two and a half seasons together for Saint John... The pair had played together throughout their careers, including bantam and midget... Luke was traded to the Sherbrooke Phoenix on Dec. 26/16 and had to watch as Matthew and the Sea Dogs won the President's Cup as QMJHL champions in 2017.







BORN JANUARY 12, 1998 BEDFORD, N.S., CAN Points: 3 (2018-19)

HT 6'1" WT 192 S R

DRAFTED WINNIPEG **3RD ROUND** 79TH OVERALL

2016 NHL ENTRY DRAFT

ACOUIRED DRAFTED

AHL STATS

7				Regu	lar Sea	son		Playo	ffs		
Season	Team		Lge	GP	G	Α	Pts PIM	+/- GP	G	A Pts	PIM
2016-17	Manitoba Moose		AHL .	4	. 0	1	1 0	1 -			
2018-19	Manitoba Moose		AHĒ -	11	1	5	3 10	-5	-	- 15.	1
			100		36°						+5
1.4	AHL Totals	1.3		15	1	3	4 10	-4 -	-1.0		A = 15

AHL CAREER

Plus/Minus: +1 (2016-17) Shots: 12 (2018-19)

OTHER PRO / AMATEUR STATS

	The second second			Regu	ılar Se	ason				Playo	ffs		100	
Seaso	n Team	-11	Lge	GP	G	Α	Pts	PIM	+/-	GP	G	. ·,A	Pts	PIM
2014-15	Saint John Sea Dogs	45	QMJHL	60	6	30	36	23	0	5	1	2	3 .	.2
2015-16	Saint John Sea Dogs		QMJHL	61	10	25	35	29	18	13 •	1	2	3	14
2016-17	Saint John Sea Dogs		QMJHL	27	. , 5	13	15	55	-3	-	4 ± 11		- '	
2016-17	Sherbrooke Phoenix		QMJHL	33	3 -	19	55	34	-4	-	-		S	-9
2017-18	Sherbrooke Phoenix		QMJHL	14	. 5	. 10	15	16	7	5	0 ,	0	0	4

CAREER HIGHLIGHTS / TRIVIA Scored his first AHL goal with Manitoba, Nov. 2/18 vs. Chicago

- Recorded a career high in games played (11), goals (1), assists (2), points (3), PIM (10) and shots (12)
- Tallied his first AHL point with Manitoba, an assist, April 9/17 vs. Tucson
- Made his professional debut with Manitoba (AHL), April 1/17 at San Jose
- Appeared in the 2016 CHL/NHL Top Prospects Game
- Represented Canada at the 2014 World U17 Hockey Challenge, posting four points (1G, 3A) in five games

FORWARD #17 PLAYER PROFILE

SETH GRIFFITH

WAW AWAW





HOT STREAK

Griffith recorded the longest point streak (11 games) by a Moose player in 2018-19... The 11-game run from Jan. 10 - Feb. 2/19 also tied the mark for sixth-longest point streak in the AHL in 2018-19... Griffith totalled 15 points (16, 14A) during the streak... With at least an assist in all eleven games, the skilled winger set the bar for the AHL's longest assist streak of the season... Griffith's streak also matched Brett Hauer's run during the 1998-99 season for the longest assist streak in franchise history.

AHL HONOURS

Griffith had a productive 2015-16 season with 77 points (246, 53A) in 57 games for Providence of the AHL... Those 53 assists led the league and Griffith was voted to the AHL First All-Star Team... Griffith was also named the player of month for December after he recorded 17 points (6G, 11A) in 11 contests... He also played for the Atlantic Division at the 2016 AHL All-Star Classic.

PLAYOFF PERFORMER

Griffith has appeared in the post-season consistently dating back to his time in minor hockey... In junior, he played for the London Knights in four straight OHL playoffs, including 2013 when the Knights won the J. Ross Robertson Cup as OHL champions and attended the Memorial Cup... Griffith has not yet played in the Stanley Cup playoffs, but has five post-seasons worth of Calder Cup experience... He recorded 62 points (266, 36A) in 56 OHL playoff games and totaled 32 points (96, 23A) in 34 Calder Cup Playoff matchups.

MAKING MOVES

Since making his NHL debut with Boston in the 2014-15 season, Griffith has played for four different NHL teams... Griffith has played in 79 games between those four clubs and he has 19 points (86, 11A) and 24 penalty minutes.







BORN JANUARY 4, 1993 WALLACEBURG, ONT, CAN

HT 5'9" WT 193 SR

DRAFTED BOSTON **5TH ROUND** 131ST OVERALL 2012 NHL ENTRY DRAFT

> ACOUIRED FREE AGENT, 2018 RE-SIGNED, 2019

AHL STATS

*				Reģu	ılar Sea	ason				Playo	ffs			6 4
Season	Team-		Lge	GP	G	Α	Pts	PIM	+/-	GP	G	· A	Pts	PIM
2013-14	Providence Bruins		AHL .	69	.20	30	50	.28	0	12	4.	7	11	8.
2014-15	Providence Bruins		AHĒ: -	39	12	19	31 *	12	<u>-</u> 1	- 5	5	3	5 .	0
2015-16	Providence Bruins		AHL	57	24>	53	77	32	20	. 3	1	5	3	6.
2016-17	Toronto Marlies	4.7	AHL	38	· 10	34	44	36	8	11	5 .	. 7	9	4
2017-18	Rochester Americans		AHL	46 .	15	26	41	. 26	. 4	3	. 0	4	4	4
2018-19	Manitoba Moose		AHĹ	69	16	41	57	30	-12	-14	-	-		= [
					A 10	g Till								
100	AHL Totals			318	97	503	300	164	19	34	. 9	23	32	22

ahl Carfei

Penalty Minutes: 36 (2016-17) Plus/Minus: +20 (2015-16) Shots: 139 (2015-16)

NHL STATS

	and the second		Regu	lar Season			Playoffs	S		100
Season Tea	m i eg	Lge	GP.	G, A	Pts	PIM +/-	GP -	G A	, Pts	PIM
2014-15 Bost	on Bruins	NHL	30	6 4	10	62	-		= 5	-
2015-16 Bost	on Bruins	NHL	4	0 1	1	4 🔨 -4	-	- '	-	
2016-17 Toroi	nto Maple Leafs	NHL	3	0, 0	0	0 0	Yu to		-	
2016-17 Florid	da Panthers	NHL	21	0 5	- 5	8 6				-
2017-18 Buffa	alo Sabres	NHL '	21	2 1	⁻ 3 .	6 -6	**	- 1,1-		. =
State of the state of		4								

OTHER PRO / AMATEUR STATS

er in				Regul	ar Se	ason			Playo	ffs			
Season	Team	- B	Lge '	GP	G	A	Pts	PIM +/-	GP.	G	A	Pts	PIM
2009-10	London Knights	300	OHL	17	2	. 1	. 3	2 -5	10	4	3	7	2
2010-11	London Knights	36	OHL	68	55	40	62	28 -1	6	.3	4	7	6
2011-12	London Knights	100	OHL	68	45	40	85	49 24	19	-10	131	23	12
2012-13	London Knights		OHL	54	33 .	48	81	52 18	21	9 -	16	25 ,	14

CAREER HIGHLIGHTS / TRIVIA Matched the Manitoba (AHL) franchise record by tallying an assist in 11 consecutive games in 2018-19

- Named to the 2016 AHL First All-Star Team while leading the league with 53 assists
- Participated in the 2016 AHL All-Star Classic

Games Played: 69 (13-14, 18-19)

NHL Totals

Goals: 24 (2015-16)

Assists: 53 (2015-16)

Points: 77 (2015-16)

- Selected in the second round, 58th overall, by Jokerit in the 2016 KHL Draft
- Named the AHL Player of the Month for December 2015
- Made his NHL debut with Boston, Oct. 13/14 vs. Colorado
- Won back to back OHL Championships with London in 2012 and 2013
- Named to the 2013 OHL First All-Star Team while leading all right wings in scoring with 81 points (336, 48A)
- Named to the 2012 OHL Second All-Star Team

FORWARD #26 PLAYER PROFILE

JANSEN HARKINS

WAW AWAW





CAREER HIGHS

The 2018-19 season saw Harkins set new career highs in goals (15), assists (16), and overall points (31), more than doubling his previous best... The two-year pro played 70 games and had the highest shooting percentage (18.1) among Moose players who appeared in 30 or more games... His best stretch came from Jan. 10-19/19 when Harkins recorded seven points (36, 4A) in a five-game span.

GAME WINNER

Harkins showed a flair for the dramatics in his second full season with the Moose... The native of North Vancouver, B.C. scored his first career overtime and shootout winners... He was the fifth shooter for Manitoba in their Jan. 5/19 shootout win over the Texas Stars... On Feb. 1/19, he ended a game in Milwaukee at 3:10 of the extra frame.

MAKING THE MEDAL RAINBOW

Harkins represented Canada three times during his junior career, and came home with a medal from each trip...
His first tournament was the 2014 World U-17 Hockey
Challenge where he recorded six points (16, 5A) for the silver medal-winning Canada Pacific... The following summer, Harkins played for Canada at the 2014 Ivan
Hlinka Memorial tournament and won gold after a six-point (26, 4A) performance... Finally, he had five points (36, 2A) in seven games, and completed his collection with a bronze medal at the 2015 IIHF World U18 Championships.

JUMP FROM JUNIOR

Harkins led Prince George in scoring in 2016-17 with 72 points (216, 51A) in 64 games... The 6'2" forward scored 242 points (756, 167A) in 275 games during his career with the Cougars and left Prince George as the franchise points leader... Harkins was twice selected to the WHL All-Star team for the Canada/Russia Series.







BORN MAY 23, 1997 NORTH VANCOUVER, B.C., CAN Goals: 15 (2018-19)

Assists: 16 (2018-19)

Points: 31 (2018-19)

HT 6'2" WT 195 S L

DRAFTED WINNIPEG **2ND ROUND 47TH OVERALL** 2015 NHL ENTRY DRAFT

> **ACOUIRED** DRAFTED

AHL STATS

*				Reģi	ılar Sea	son			Playo	ffs			
Season	Team-		Lge	GP	G	Α	Pts PIM	+/-	GP	ĠŤ	- A	Pts	PIM
2015-16	Manitoba Moose		AHL .	6	. 1	2	3 5	1		3-3	-	-	
2016-17	Manitoba Moose		AHĒ:	4	2	2	4 4	3	1 1	-		1 - 1	
2017-18	Manitoba Moose		AHL	46	2 🐷	11	13 17	6	2 .	0	0	. 0	0
2018-19	Manitoba Moose	1.1	AHL .	70	. 15	16	31 37	-2.	18 <u>.</u> 14.		5 ⁼	= -	4 = 15
	AHL Totals			126	20	31 .	51 60	8	2	0	0	0	0

AHL CAREER H

Plus/Minus: +6 (2017-18) Shots: 83 (2018-19)

OTHER PRO / AMATEUR STATS

					Regi	ılar Sea	ason				Playo	ffs			
	Season	Team	5.5	Lge	···GP	G	Α	Pts	PIM	+/-	GP ·	G	Α	Pts	PIM
	2012-13	Prince George Cougars		WHL	. 5	0	0	0	2	-3		· - '	-	-	
ģ	2013-14	Prince George Cougars		WHL	67	10 '	24	34	18	-9		-	- 3		-15
ĺ	2014-15	Prince George Cougars		WHL	70	. 20 🚣	59	79	45	7	5	0 -	4	4	2
	2015-16	Prince George Cougars		WHL*	69	24	33	57	51	-11	4	2	. 3 .	5	4
	2016-17	Prince George Cougars		WHL	. 64	21	51	-72	48	19	6.	2	5.	7	10
	2017-18	Jacksonville Icemen	1 , 1	ECHL	6	. 2.	4	6	4	. 0	5.67		, ji	- '	-

CAREER HIGHLIGHTS / TRIVIA Posted career highs in games played (70), goals (15), assists (16), points (31), PIM (37) and shots (83) in 2018-19

- Recorded an assist in his professional debut with Manitoba (AHL), April 5/16 against Milwaukee
- Claimed bronze at the IIHF U18 World Championship with Team Canada, tallying five points (36, 2A)
- Won gold at the 2014 Ivan Hlinka Memorial tournament with Canada, posting six points (26, 4A)
- Won 2013 World U17 Hockey Challenge silver medal with Team Canada Pacific
- All-time leading scorer for the WHL's Prince George Cougars with 242 points (75G, 167A) in 275 games
- Was drafted in the first round of the WHL Bantam Draft, second overall by the Prince George Cougars
- Brother Jonas Harkins ('00) plays junior hockey for the Regina Pats (WHL)

FORWARD #24 PLAYER PROFILE



PUSHING 40

WAW AWAW

Hulak's first two seasons in the AHL were very productive, reaching the 40-point mark in back-to-back seasons... He racked up 44 points (216, 23A) as a rookie in 2014-15, finishing the year tied for ninth in overall points and fifth in goals among the league's rookies... The following season Hulak posted 17 goals and 23 assists to reach the 40-point plateau again.

AHL DEBUT

Hulak made his pro debut with the Texas Stars on March 1, 2014 against the San Antonio Rampage. He scored his first AHL goal on his only shot of the game. Hulak has spent time with five AHL teams however his career high season came with the Stars when he posted 44 points (216, 23A) in 68 games.

TROPHY SEASON

The 2013-14 season was a standout year for Hulak not only in USports, but also in the AHL... Hulak represented the Univeristy of Saskatchewan as an alternate captain and went on to be named the Canada West Most Valuable Player, as well as the USports University Cup Most Valuable Player... Hulak posted a career high in goals (13), assists (35) and points (48)... To finish the year, Hulak won the Calder Cup with the Texas Stars... He appeared in five regular season games where he collected two points (16, 1A) and three playoff contests.

COLLEGIATE ALL-STAR

Hulak dominated in his collegiate career with the University of Saskatchewan... Hulak led Canada West skaters in points during the 2011-12 and 2013-14 seasons... He was named to USports All-Canadian First Team and USports (West) First All-Star Team in both those seasons... He tallied 123 points (346, 89A) in 87 total USports games.









Goals: 21 (2014-15)

Points: 44 (2014-15)

SASKATOON, SASK, CAN HT 5'11" WT 181 S L

SEPTEMBER 2, 1989

DRAFTED UNDRAFTED

ACQUIRED TRYOUT. 2019

AHL STATS

1				Regul	lar Sea	son				Playo	ffs			6.04
Season	Team-		Lge	GP	G	Α	Pts	PIM	+/- '	GP	G	- A	Pts	PIM
2013-14	Texas Stars		AHL .	5	.1	1	.5	. 0	5	-3-	. 0 .	0	0	0.
2014-15	Texas Stars		AHĪ: -	68	21	23	44 *:	26	1	- 3	0	0	0 .	0
2015-16	Texas Stars		AHL	69	17	23	40	16	15	4 .	1	0	. 1	0
2016-17	Utica Comets	C. 30	AHL	17	- 4	1	5	4.	5	75	- '	5 =		t = "
2018-19	Hershey Bears		AHL,	8 .	2	1	3 .	0	2		-	_		-
2018-19	Grand Rapids Griffins		AHL	35	1	3	4	6	0	4	1 .	1	2	0
					at gar									100
100	AHL Totals			505	46	52	98	52	55	14	. 5	1	3	. 0

ahl Career

Games Played: 69 (2015-16) Plus/Minus: +15 (2015-16) Assists: 23 (2014-15, 15-16) Shots: 132 (2014-15)

OTHER PRO / AMATEUR STATS

				100	Reg	ular S	eason				Play	offs			. 4
ċ	Season	Team	+7	Lge	GP	G	` A	Pts	PIM	+/-	GP	G	Α :	Pts	PIM
í	2005-06	Regina Pats		WHL	ì	0.	, O	0	0	-5	1	0 ,	0	0 .	0
ļ	2006-07	Regina Pats	4.0	-WHL-	19	6	4	10	- 12	1					'= ,
	2006-07	Saskatoon Blades		WHL	31	12	14	.26	14	-11	Y	_	-	-	
١	2007-08	Saskatoon Blades	130	WHL	72	16	30	46	36	-25		-	144		
ļ	2008-09	Saskatoon Blades	电量	WHL	72	30	. 46	76	50,	18	7	. 3	4	. 7	4
ŀ	2009-10	Saskatoon Blades		WHL	72	· 31	53	84	71	41	10	2:	7	9	4
ļ	2010-11	Tulsa Oilers		CHL	21	. 4	10	14	0	5.		2.1	-	_	-
	2010-11	U. of Saskatchewan		CWUAA	11	5.	4	6	. 0	<u>-</u> 5			3		
ľ	2011-12	U. of Saskatchewah		CWUAA	28	11,	. 33	- 44	14	22					1
ŀ	2012-13,	U. of Saskatchewan	100	CWUAA	- 50	8	17	25	8	6		100	- 1		*
•	2013-14	U. of Saskatchewan		CWUAA -	28	13	35	48	15 .	1			100		

CAREER HIGHLIGHTS / TI Recorded 40+ points in back-to-back AHL seasons with Texas in 2014-15 and 2015-16

- Won the 2014 Calder Cup with Texas
- Scored a goal on his first shot in his professional debut with Texas, March 1/14 at San Antonio
- Named the 2014 USports University Cup Most Valuable Player
- Led Canada West in scoring during the 2011-12 and 2013-14 seasons
- Selected for the USports All-Canadian First Team in both the 2011-12 and 2013-14 seasons
- Led all USports skaters with 33 assists during the 2011-12 season

DEFENCE #4 PLAYER PROFILE

JOHNATHAN KOVACEVIC

WAW AWAW





MOOSE DEBUT

Kovacevic joined the Moose in March after finishing his season at Merrimack College... Kovacevic made his professional debut with the Moose on April 12/19 against Chicago... The product of Grimsby, Ont. scored his first pro goal 7:53 into the game, and notched his first assist in the third period for a two-point and plus-two rating in his debut... Kovacevic was drafted in the third round, 74th overall in the 2017 entry draft by the Winnipeg Jets.

JACK OF ALL TRADES

Kovacevic was nominated for the Hobey Baker Memorial Award in 2019 after his junior season at Merrimack College... In 31 NCAA games, Kovacevic registered 18 points (4G, 14A)... While at college, he studied Civil Engineering and was awarded the Top Scholar-Athlete award his first two seasons.

LEADERSHIP ROLE

In his final year at Merrimack College, Kovacevic served as an alternate captain for the team... Kovacevic logged more minutes than any other player on the team... He also led the Merrimack in assists (14), and set a new career high in goals (4).

STANDOUT ROOKIE

Kovacevic impressed in his rookie season with Merrimack by recording 19 points, ranking him fourth on the team in scoring... Kovacevic ranked 12th nationally among all rookie defenceman in scoring average.







BORN JULY 12, 1997 GRIMSBY, ONT, CAN HT 6'5" W 219 S R DRAFTED WINNIPEG **3RD ROUND** 74TH OVERALL

2017 NHL ENTRY DRAFT **ACOUIRED**

DRAFTED

AHL STATS

Regular Season **Playoffs** GP GP Season Team 2018-19 Manitoba Moose

AHL Totals

NCAA CAREER H

Games Played: 36 (2016-17) Goals: 4 (2018-19) Assists: 16 (2016-17) Points: 19 (2016-17)

Penalty Minutes: 30 (2016-17) Plus/Minus: +7 (2016-17)

OTHER PRO / AMATEUR STATS

				. Kegu	ıar 5ea	ISON				riayo	TTS			
Season	Team		Lge	GP	G	Α	Pts	PIM	+/-	GP	G	À	Pts	PIM
2014-15	Ottawa Jr. Senators		CCHL	52	5	14	19	20	٠.,	10	0	3	3	6
2015-16	Ottawa Jr. Senators	195	CCHL	. 21	2	8	10	6.	_			-		
2015-16	Hawkesbury Hawks		CCHL	30	6	20	26	21	34 <u>-</u>	10	0	7	7	10
2016-17	Merrimack College		NCAA	. 36	3	16	19	30	7		1 = 1	_	-	. 4
2017-18	Merrimack College		NCAA	34	2 '	15	17	14	-2			-	95 <u>-</u> _	-3
2018-19	Merrimack College		NCAA	31	4	14	18	14	-10	-		-	- '	-

CAREER HIGHLIGHTS / TRIVIA Tallied a goal and an assist in his AHL debut with Manitoba, April 12/19 at Chicago

- Nominated for the 2019 Hobey Baker Award
- Scored 19 points as a rookie with Merrimack, ranking him fourth on the team in scoring
- Named to the 2016 CCHL Third All-Star Team
- Named to the 2015 CCHL All-Rookie Team

FORWARD #34 PLAYER PROFILE



CLIMBING THE RANKS

WAW AWA

JC Lipon moved into third place in Moose/IceCaps franchise history by finishing the 2018-19 season 739 career penalty minutes... He trails Mike Ruark (838) for second on the list, and has a long way to go to reach Jimmy Roy atop the leaderboard at 1,434... The Reginaborn winger has topped 100 penalty minutes in five out of his six pro seasons... Lipon also has the most assists by a right wing in Moose/IceCaps history, having racked up 124 helpers in 391 games... On the overall lists, Lipon ranks fourth in shots on goal (786), fifth in games played (391), sixth in assists (124) and tied for 10th in game-winning goals (10).

SHOOTER

Lipon has reached 100 shots on net in all six of his AHL seasons... With 142 shots during the 2018-19 campaign, Lipon finished fourth on the team with the second-highest single-season total of his career.

ALWAYS ON THE SCORESHEET

Lipon's 2018-19 campaign was his sixth professional season after being selected in the third round (91st overall) of the 2013 NHL Draft... The 26 year old is a constant in most statistical categories, whether it's goals, assists, or penalty minutes... Lipon has recorded at least 26 points in all six of his professional seasons, recording at least 10 goals and 15 assists in each of the past four campaigns... Lipon enters the 2019-20 season with 191 points (676, 124A) in 391 games.

SHORTIES

Lipon struck twice while on the penalty kill in 2018-19 to lead the Moose in shorthanded tallies... He hadn't scored a shorthanded goal since the 2015-16 season when he tallied three times when down a man.







BORN July 10, 1993

REGINA, SASK, CAN

HT 6'0" WT 190 S R

DRAFTED
WINNIPEG
3RD ROUND
91ST OVERALL
2013 NHL ENTRY DRAFT

ACQUIRED
DRAFTED
RE-SIGNED, 2019

AHL STATS

	*				Reģul	ar Sea	ason			Playo	ffs			6.0
	Season	Team-	•	Lge	GP	G	Α	Pts P	IM _. +/-	GP	G	- A	Pts	PIM
	2013-14	St. John's IceCaps	-	AHL .	72	. 9	32	41 1	36 0	14	0.	1	1	4.
	2014-15	St. John's IceCaps		AHĒ -	75	5	21	26 🐪 1	63 -26	·	-		15	"
	2015-16	Manitoba Moose		AHL	45	13 🛰	17	30 8	37 -13		_		**=	
	2016-17	Manitoba Moose	1.0	AHL	71	12	18	30, 1	29 11	77	- '	= ·		h = 12
۹	2017-18	Manitoba Moose		AHL	68 -	17	21	38 1	03 12	9	. 1	0	1	13
	2018-19	Manitoba Moose		AHL	60	11	15 🍜	26 1	21 10		-		-	- 1
						A D	g. Tr			-				
	100	AHL Totals			391	67	124	191 7	39 -6	23	- 1	1	2	17

AHL CAREER HIGHS

Penalty Minutes: 163 (2014-19)
Plus/Minus: +12 (2017-18)
Shots: 164 (2016-17)

NHL STATS

			100	Regul	ar Sea	son			31.	Playo	ffs			8 A.
Season	Team		, Lge	- GP	G '	Α	Pts	PIM	+/-	GP	G	A	Pts	PIM
2015-16	Winnipeg Jets	40	NHL	. 9	0	1	1	5	, O			-	- '	-
	A	1.4	120		Section 1						41			
	NHL Totals	100		. 9	0	1	$^{-1}$	5	3.0	0.	0	0	. 0,.	0

OTHER PRO / AMATEUR STATS

		2		20.	Regul	ar Sea	ason				Play	offs	1.0		
Season	Team		25	Lge	GP	G	A	Pts	PIM	+/-	. GP	G	Â	Pts	PIM
2009-10	Kamloops Blazers			WHL -	53	3	10	1,3	38	-7	3	.0	0	0	0
2010-11	Kamloops Blazers			WHL	65 •	3	18	21	.111	-26	-	-	$ \phi_{k} \triangleq 1$	-	
2011-12	Kamloops Blazers		3	WHL :	69	19	46	65,	.111	,23	10	. 5	7	9	20 .
2012-13	Kamloops Blazers	$\frac{1}{2}$		WHL	61	36	53	89	115	34	15	6	17	23	50

CAREER HIGHLIGHTS / TRIVIA

Franchise leader in career assists by right winger

Games Played: 75 (2014-15) Goals: 17 (2017-18)

Assists: 32 (2013-14)

Points: 41 (2013-14)

- Tallied two hat-tricks during the 2017-18 season (Nov. 28/17 at Rockford, April 6/18 vs. Bakersfield)
- Scored first professional goal with St. John's Oct. 4/14 vs. Providence
- · Made NHL debut with Winnipeg, Jan. 18/16 against Colorado
- · Scored a goal in his professional debut with St. John's (AHL), Oct. 4/13 vs. Providence
- Named to Canada's 2013 IIHF World Junior Championship roster
- · Passed through the NHL Draft twice before being selected by Winnipeg in 2013
- · Named CHL Player of the Week twice (Oct. 7/12, Oct. 14/12)
- · Final player remaining on the Moose roster to have played a full season in St. John's

FORWARD #18 PLAYER PROFILE







FAR FROM HOME

The 2019-20 campaign marks Luoto's first season playing in North America and outside Finland... He spent the past three seasons playing for his hometown club, Tappara Tampere in the SM-liiga... Luoto recorded 38 points (326, 17A) in 129 games with Tappara... During the 2018-19 season, he posted new career highs in games played (58) and PIMs (32) while matching his career highs of eight goals and eight assists for 16 points.

INTERNATIONAL STAGE

Luoto represented Finland at the 2017 World Junior Championships... Luoto posted one goal and one assist in the six games that he appeared in... He skated alongside fellow Winnipeg Jets prospect, Kristian Vesalainen during the tournament.

POST-SEASON EXPERIENCE

Tappara made the playoffs all three years with Luoto in the lineup... The club captured the SM-liiga championship in 2017 with Luoto contributing one goal in 10 playoff games... He tallied two assists in 13 games during the 2018 playoffs as Tappara reached the final, but fell short of its ultimate goal... Luoto's most productive post-season came in 2019 as he recorded four points (26, 2A) in eleven playoff games... Luoto has also recorded three points (26, 1A) in 16 Champions Hockey League games with Tappara.







BORN **SEPTEMBER 26, 1997** LEMPAALA, FINLAND

HT 6'4" WT 201 S L

DRAFTED UNDRAFTED

ACQUIRED FREE AGENT, 2019

OTHER PRO / AMATEUR STATS

*			Regu	lar Sea	son				Playo	ffs			6. 4
Season	Team-	Lge	GP	G	Α	Pts	PIM	+/-	GP	G	· A	Pts	PIM
2013-14	Tappara U18	Jr. B SM-sarja	48	. 8	14	55	26		3.	0.	0.	0	4 .
2014-15	Tappara U18	Jr. B SM-sarja	27	22	13	35 🐪	45	.5	-7	3	3	6.	0
2014-15	Tappara U20	Jr. A SM-liiga	17	5 🛩	4	9 .	10	3	, - ·	-	-		
2015-16	Tappara U20	Jr. A SM-liiga	36	. 50	15	35,.	26	4	75	- '	. <u> </u>		A = 15
2016-17	Tappara U20	Jr. A SM-liiga	4 .	2	4.	6	5	. 3	-			-	-
2016-17	Tappara	Liiga	24	5	1 .	6	6	3	10	. 1	. 0	1	4
2016-17	. LeKi	Mestis	24	, -5 .	. 3	8	65	-6	-	-		- '	
2017-18	Tappara	Liiga	47	8	8	16	14.	. 5	13	, 0	2.	5	5
2018-19	Tappara	Liiga	58	. 8.	8	16	32	6 🔭	11	2	2	4	0

SM-LIIGA CAREER HIGHS Games Played: 58 (2018-19)

Plus/Minus: +16 (2018-19)

CAREER HIGHLIGHTS / TRIVIA Reached the 2018 SM-liiga finals with Tappara

Goals: 8 ('17-'18, '18-'19)

Assists: 8 ('17-'18, '18-'19)

Points: 16 ('17-'18, '18-'19)

- Won the 2017 SM-liiga championship with Tappara
- Represented Finland at the 2017 World Junior Championships
- Captained Tappara U18 during the 2014-15 season.

FORWARD #46 PLAYER PROFILE



CAREER-HIGH

WAW AWAW

Lynch spent two seasons with the Drummondville Voltigeurs (16-17, 17-18)... In the 2017-18 season with Drummondville, Lynch posted a career-high 67 points in 67 games by scoring 28 goals and adding 39 assists... Lynch finished the season with an impressive plus-18 rating.

LUMBERJACKS

Lynch spent the 2018-19 season in the USHL with the Muskegon Lumberjacks where he posted 53 points (216, 32A)... Lynch impressed for the Lumberjacks in the postseason collecting 10 points (26, 8A) in the eight playoff games he appeared in... Lynch showed consistency on the Lumberjacks in recording a six-game point streak that lasted from Nov. 9-23/18. During this streak he posted nine points (26, 7A).

COACH TIES

During his junior career, Lynch spent two seasons in the QMJHL and one season in the USHL... His move to the Lumberjacks was motivated by a familiar face behind the bench... Lynch played for Lumberjacks head coach Mike Hamilton in his younger years... In the 2010-11 season Lynch played for the Detroit Honeybaked where Hamilton was the head coach.







OTHER PRO / AMATEUR STATS

l '			Regul	ar Season			Playo	ffs			T 4
Season	Team	Lge	• GP	G A	Pts PIM	+/-	GP	G	·A	Pts	PIM
2016-17	Drummondville Voltigeurs	-QMJHL	. 37	2 7	9 2	-4	5 .	0	Ö.	0	0 .
2017-18	Drummondville Voltigeurs	QMJHL	4 67	28 39	67 26	18	10	0	6	6 .	. 0
2018-19	Muskegon Lumberjacks	USHL	61	21 🥕 32	53 18	7	<u>_</u> B	. 5	8	10	12

JUNIOR CAREER HIG

Games Played: 67 (2017-18) Goals: 28 (2017-18) Assists: 39 (2017-18) Points: 67 (2017-18)

Plus/Minus: +18 (2017-18) Shots: 198 (2017-18)

BORN JUNE 16, 1998 GRAND BLANC, MICH, USA

HT 6'2" WT 172 S R

DRAFTED UNDRAFTED

ACOUIRED FREE AGENT, 2019

CAREER HIGHLIGHTS / TRIVIA Finished second on Muskegon (USHL) with 53 points (216, 32A) in 61 games

- Recorded a six-game point streak with nine points (2G, 7A) from Nov. 9-Nov. 23/18 with Muskegon
- Transferred from the QMJHL (Drummondville) to the USHL (Muskegon) prior to the 2018-19 season
- Posted a career-high 67 points (28G, 39A) in 67 games in the 2017-18 season with Drummondville (QMJHL)
- Tallied his first career hat trick with Drummondville, Sept. 30/17 vs. Baie-Comeau

DEFENCE #41 PLAYER PROFILE

COLE MAIER





EARLY YEARS

Maier spent his collegiate career with Union College where he served as the team captain for two seasons from 2017-19... The forward appeared in 133 games for the Union Dutchmen posting 95 points by scoring 38 goals and 57 assists... His most productive season came in 2017-18 when Maier recorded 34 points (116, 23A) in 38 games.

LASTING IMPRESSION

Maier was recognized by the ECAC for his 2018-19 campaign, during which he posted 32 points (96, 23A) in 39 games... The forward was a finalist for both the 2019 Best Defensive Forward and the conference's 2019 Men's Student-Athlete of the Year award... He was also selected for the ECAC's Third All-League Team.

QUICK WORK

The Pequannock, N.J. native made his professional debut in 2018-19 by appearing in three games with the Moose... Maier played his first pro game April 12/19, suiting up for the Moose against the Grand Rapids Griffins... After posting three shots on goal in his first two games, Maier scored his first AHL goal in Manitoba's 6-2 victory over the Chicago Wolves on April 14/19... Maier's first three professional games came on consecutive days.

ROOKIE SHOWCASE

Maier took part in the 2019 Rookie Showcase in Belleville, Ont. as a member of the Winnipeg Jets prospect group... He appeared in three games, recording a point in each outing... Maier finished the tournament with a goal and two assists, while posting six shots on goal.







AHL STATS

Regular Season **Playoffs** GP GP Season Team Manitoba Moose 2018-19 **AHL Totals** 3

NCAA CAREER H

Plus/Minus: 15 (2016-17)

Games Played: 39 (2018-19) Goals: 15 (2016-17) Assists: 23('17-'18, '18-'19) Points: 34 (2017-18)

BORN JUNE 24, 1995 PEQUANNOCK, N.J., USA

HT 6'1" WT 199 S R

DRAFTED UNDRAFTED

ACQUIRED FREE AGENT, 2019

OTHER PRO / AMATEUR STATS

	T			Kegu	ılar 5e	eason				Playo	ITTS			
Season	Team	 100	Lge	GP	G	Α	Pts	PIM	+/-	GP	G	Α	Pts	PIM
2014-15	Nanaimo Clippers	150	BCHL	58	25	29	54 .	40		53	4	8	12	26
2015-16	Union College		ECAC	18	3	1	4	21	-8	-	- '	-	. ₃ = 1	-
2016-17	Union College		ECAC	38	-15	10	25	10	15	<u>'-</u>	y = 00	-	1 - 1	
2017-18	Union College		ECAC	. 38	11	- 23	34	20	5	-		-	, -	- , ,
2018-19	Union College		'ECAC	. 39	9	23	32	24	10		· -	-	= 1	- "

CAREER HIGHLIGHTS / TRIVIA Scored his first professional goal with Manitoba (AHL), April 14/19 at Chicago

- Made his professional debut with Manitoba, April 12/19 at Grand Rapids
- Finalist for 2018-19 ECAC Best Defensive Forward of the Year and Student Athlete of the Year
- Named to the 2018-19 ECAC's Third All-League team
- Served as captain for Union College for two seasons from 2017-19

FORWARD #43 PLAYER PROFILE



OFFENSIVE TEAR

WAW AWA

McKenzie scored goals in consecutive games twice in February 2019, the first and second times he accomplished the feat in his pro career... With four goals and an assist, February was McKenzie's most productive month of the 2018-19 season... McKenzie finished the campaign with 16 points (8G, 8A) to lead rookie forwards in offensive production in 2018-19.

FIRSTS

Skyler McKenzie tallied his first professional assist Dec. 13/18 against the Belleville Senators... McKenzie recorded his first point months earlier in the 2018 Calder Cup Playoffs... Making his pro debut on April 25/18, in Game 3 of the Central Division Semi-Finals, the Sherwood Park, Alta. native scored his first professional goal, which turned out to be the game-winner in a 6-3 Moose win.

JUGGERNAUT JUNIOR

McKenzie played four seasons in the WHL with the Portland Winterhawks, and closed out his junior career with back-to-back 80-plus point seasons... He played all 72 games for the Winterhawks in 2017-18, posting 87 points (476, 40A) and a plus-38 rating... His 47 goals paced Portland and were tied for sixth in the WHL... He had three point streaks of at least eight games, including a season high 10-game point streak from Nov. 1-25 (86, 10A)...In 2016-17, he had 84 points (426, 42A) in 72 games.







AHL STATS

1				Reģi	ılar Sea	son			Playe	offs			
Season	Team-		Lge	GP	G	Α	Pts PIM	+/-	· GP	G	- A	Pts	PIM
2017-18	Manitoba Moose		AHL .		5	-	T- ,	-	-3.	1.	0	1	0.
2018-19	Manitoba Moose		AHĒ:	47	8	8	16 28	.6	` `	-	-	15.	1
			100		34				144				**
18	AHL Totals	× 2		47	8	8	16 28	6.	3	1	0	1	. 0

ahl career

Plus/Minus: +6 (2018-19) Shots: 60 (2018-19)

BORN JANUARY 20, 1998 SHERWOOD PARK, ALTA, CAN

HT 5'8" WT 163 S L

DRAFTED WINNIPEG 7TH ROUND 198TH OVERALL 2017 NHL ENTRY DRAFT

> ACOUIRED DRAFTED

OTHER PRO / AMATEUR STATS

100	and the second second	117		Regu	lar Se	ason				Play	offs		3.0	
Season	Team	145	Lge	GP	G	Α	Pts	PIM	+/-	GP	G 🔑	Α	Pts	PIM
2013-14	Portland Winterhawks		WHL	`5	0	0	0	• O °	.0	-		-	1,5-	-
2014-15	Portland Winterhawks		WHL	65	-4	12	16	48	0	17	. 0	3	, 3 ,	8.
2015-16	Portland Winterhawks		WHL	68	8 .	. 17	25.	48	3.	4	- 0	1	5. I	0
2016-17	Portland Winterhawks		WHL	72	42	42	84	60	29	9	4	2	6 -	0
2017-18	Portland Winterhawks	6	WHL	. 72	47	40	87	54	₹38	12	3	5	8	0

CAREER HIGHLIGHTS / TRIVIA Led Manitoba (AHL) rookie forwards with 16 points (8G, 8A) in 2018-19

- Scored three goals in two pre-season games with the Winnipeg (NHL) in 2018
- Scored the game-winning goal pro debut with Manitoba (AHL), April 25/18 in Game 3 of the Central Division Semi-Finals against Grand Rapids
- Finished tied for sixth in the WHL with 47 goals in 72 games in 2017-18 with Portland
- Finished tied for eighth in the WHL with 42 goals in 72 games in 2016-17 with Portland
- Posted a combined plus-67 rating his final two WHL seasons
- Was an eighth round pick of the Winterhawks in the 2013 WHL Bantam Draft

FORWARD #19 PLAYER PROFILE



WAW AWAW





PRO DEBUT

Nault spent the majority of the 2018-19 season in the ECHL with the Greenville Swamp Rabbits where he played in 20 games and collected 21 points (126, 9A)...The forward appeared in one game for the Moose on April 14/19... Nault collected one goal and one assist in the team's 6-2 victory against the Chicago Wolves.

WINNIPEGGER

Prior to turning pro, Nault spent his entire hockey career playing in Winnipeg... He played high school hockey with Garden City, before moving on to join the MJHL's Winnipeg Blues where he posted 203 points (986, 105A) in 208 career games... Nault then played at the Canadian USports level with the University of Manitoba where he appeared in 46 games and collected 26 points (166, 10A).

POST-SEASON PLAYER

Nault began his junior career in the MJHL with the Winnipeg Blues... He won the 2014 MJHL Championship with the Blues, recording a playoff career-high 11 points (7G, 4A) in 11 games... The Blues made an appearance in the post-season every year Nault held a spot on their roster.

RACKING UP NUMBERS

In the 2014-15 season with the Winnipeg Blues, Nault led the team in goals (33) and points (71)... Nault tied for the second ranked spot in the league amongst point leaders in the 2014-15 season (71)... Nault recorded a seven-game point and goal streak that lasted from Feb. 13-28/15 where he collected 12 points (76, 5A)... The Winnipeg product recorded a career-high 76 points (376, 39A) in the 2015-16 season, leading to a spot on the 2016 MJHL Second All-Star Team.







BORN September 7, 1995 Winnipeg, Man, Can

HT 6'2" WT 194 S L

DRAFTEDUNDRAFTED

ACQUIRED TRYOUT, 2019

AHL STATS

				Regu	lar Season			Playo	ffs			
Season	Team-		Lge	GP	G A	Pts PIM	+/-	GP	G	- A	Pts	PIM
2018-19	Manitoba Moose	- 4	AHL .	1	.1 1	,5 5	5	- 2	1-5	_	-	
			74.			10 Miles					100	
	AUI Totale			1	1 💞 1	9 9					- 2	

ECHL CAREER HIGHS

Games Played: 20 (2018-19 Goals: 12 (2018-19) Assists: 9 (2018-19) Points: 21 (2018-19) Penalty Minutes: 8 (2018-19)
Plus/Minus: +2 (2018-19)
Shots: 61 (2018-19)

OTHER PRO / AMATEUR STATS

				Kegui	ar Sea	son				Playo	rts '			
Season	Team		Lge	GP	G	A	Pts	PIM	+/-	GP	G	Α	Pts	PIM
2012-13	Winnipeg Blues	.65	MJHL	42	9	10	19	54	100	4	0	1	1	0
2013-14	Winnipeg Blues		MJHL	- 55	19	17	36	. 44	45	11	7	4	11 '	4
2014-15	Winnipeg Blues		MJHL	57	.33	38	71	76		.9	4	3	7.	14
2015-16	Winnipeg Blues		MJHL	. 54	37	39	76	43	E.	10	3	4	7	5
2016-17	University of Manitoba		CWUAA	· · · 11 `	1	0	1	4 .	-6					
2017-18	University of Manitoba		CWUAA	26	12	8	20	16	- î					
2018-19	University of Manitoba		CWUAA	9	3,	. 2	5	14	5	¥.	100			
2018-19	Greenville Swamp Rabbits		ECHL	<u> </u>	12	9	-21	8	7.2	11 200	-	-		

CAREER HIGHLIGHTS / TRIVIA

- icipated in the 2019 Rookie Showcase with Winnipeq (NHL), tallying two points (1G, 1A) in three games
- Posted a goal and an assist in his AHL debut with Manitoba, April 14/19 at Chicago
- · Made his professional debut with Greenville (ECHL, recording 21 points (12G, 9A) in his first 20 games
- · Named to the 2016 MJHL Second All-Star Team
- · Captured the 2014 MJHL Championship with Winnipeg

DEFENCE #8 PLAYER PROFILE



NHL DEBUT

After making his NHL debut during the 2017-18 season in Montreal, Niku enjoyed 30 games with the Jets last season and registered a goal and three assists... He had his first NHL multi-point night on Jan. 17/19 with two assists during a 5-1 win at Nashville... One of those helpers came on Mason Appleton's game-winning goal at 3:36 of the second period... Niku is only the second Finnish-born defenceman to play a game for the franchise, joining Anssi Salmela (2008-2010).

LATE BLOOMER

Selected in the seventh round, 198th overall, in the 2015 NHL Draft, Niku is the latest drafted player to suit up for the Jets since the franchise relocated to Winnipeg in 2011... He became the latest drafted player to play for the franchise since Paul Postma was drafted 205th overall in the 2007 NHL Draft.

DEFENCEMAN OF THE YEAR

In the 2017-18 sesaon Niku tallied 54 points (166, 38A) in 76 games as an AHL rookie to be selected as the Eddie Shore Award winner as the league's best defenceman... He was also named to the AHL First All-Star team and All-Rookie team... His 54 points set a record for the most by a Moose defenceman in franchise history and his plus-17 rating was tops among the top six scoring defenceman in the AHL.

WORLD JUNIOR GOLD

Niku helped Finland win gold at the 2016 World Junior Championship on home soil in Helsinki... He had two points (16, 1A) in the seven games and was a teammate of Patrik Laine on the team... Niku also played for Finland at the 2013 U17 World Hockey Challenge, 2014 U18 World Championship and 2015 World Junior Championship.







AHL STATS

				Regu	ılar Se	ason				Playo	ffs			6 a
Season	Team	•	Lge	GP	G	Α	Pts	PIM	+/-	· GP	G	- A	Pts	PIM
2017-18	Manitoba Moose		AHL .	76	.16	38	54	.30	17	.9.	1.	5	3	2.
2018-19	Manitoba Moose		AHĒ:	50	3	9	12	14	-6	` `	-	-	15.	"
			100		36					100				+*
1	AHL Totals	1.0		96	19	47	66	44	11.	9	1	. 2	3	. 2 *

AHL CAREER

Plus/Minus: +17 (2017-18) Shots: 139 (2017-18)

Games Played: 76 (2017-18)

Goals: 16 (2017-18) Assists: 38 (2017-18) Points: 54 (2017-18)

BORN OCTOBER 10, 1996 HAAPAVESI, FINLAND

HT 6'0" WT 194 S L

DRAFTED WINNIPEG 7TH ROUND 198TH OVERALL 2015 NHL ENTRY DRAFT

ACOUIRED DRAFTED

NHL STATS

	1 1 1 1 1 1 1 1 1 1 1 1 1 1 1 1 1 1 1		33		Regu	ılar Se	ason				Play	offs		5.4	
Season	Team	100		Lge	GP	G	Α	Pts	PIM	+/	GP	G	·Α	Pts	PIM
2017-18	Winnipeg Jets		187	. NHL	. 1	1	0	1	. O.	0			-		
2018-19	Winnipeg Jets			NHL	30	. 1	3	4	5	0		-	-	77 - 1	
				1		1				- ¥10					100
	NHL Totals				- 31	5.	3	5	2	.0	0	. 0	0	. 0	0

OTHER PRO / AMATEUR STATS

		- B.		Regu	ılar Se	eason				Play	offs			
Season	Team	18 B	Lge	GP	Ğ	. A	Pts	PIM	+/-	GP	· G	. A	Pts	PIM
2013-14	JYP-Akatemia		Mestis	30	. 0	3.	3	16	. 5	4	-4	'		
2014-15	JYP-Akatemia		Mestis	39	. 3	55	25	24	8	6'.	0	.5	- 5	4
2014-15	JyP HT Jyvaskyla		SM-liiga	12	4 0	. 1	1	6	11.			-		
2015-16	JyP HT Jyvaskyla		SM-liiga	. 38	4.	7	11	2	2 '		_	_ =	-	1
2015-16	JYP-Akatemia	200	Mestis	7	0 .	2.	. 2	4.	1			5 -		
2016-17	JyP HT Jyvaskyla		SM-liiga	59	5	22	27	26	3	15	. 1	5	6	5 .

CAREER HIGHLIGHTS / TRIVIA Set new NHL career highs in games played (30), assists (3) and points (4)

- Just the second rookie to ever win the Eddie Shore Award as the AHL's outstanding defenceman (2017-18)
- Named to the 2018 AHL First All-Star Team and All-Rookie Team
- Scored a goal in his NHL debut with Winnipeg, April 3/18 at Montreal
- Finished 7th in SM-Liiga for scoring by a defenceman in 2016-17
- Won SM-Liiga Bronze Medal with JYP ('17)
- Won U20 World Junior Gold in his home country with Team Finland ('16.)
- Won Gold Medal at EYOF with Team Finland in 2013-14
- Played on Finland's U17 and U18 national teams
 - One of five rookie defencemen named to the AHL First All-Star Team since 1975
 - With Mason Appleton, the first rookie teammates to be named AHL First Team All-Stars since 1988-89 (2018)
- Played his first professional game in SM-Liiga at age 17

NELSON NOGIER

WAW AWAW





BACK ON THE RINK

Nogier scored his first goal of the season on Feb. 20/19 in Toronto... It was Nogier's first tally since March 12/17, also against the Marlies, after the Saskatoon, Sask. native missed all but 13 games in 2017-18 due to injury... Nogier had a healthy season in 2018-19, appearing in all but two games with the Moose in 2018-19, missing the games while on recall with the Winnipeg Jets... He finished the season with nine points (1G, 8A).

RETURN TO THE SHOW

On Dec. 4/18, Nelson Nogier played his first NHL game since 2016-17 when he was with the Jets for 10 contests... Winnipeg's fourth round pick, 101st overall in 2014, Nogier has yet to record his first NHL point, but helped the club to a win over the Islanders when called upon in 2018-19.

WHL PRODUCT

In 235 career WHL games split between Saskatoon and Red Deer, Nogier had 50 points (86, 42A)... He was selected as the WHL's Scholastic Player of the Year in 2014, which is an award that has also been won by Jets Josh Morrissey (2013) and Adam Lowry (2010), along with general manager Kevin Cheveldayoff (1988). games, but did go plus-three in a 5-2 win at St. Louis on April 4/17.

MEMORIAL CUP

Nogier appeared in two Memorial Cup tournaments during his junior career... He played for Saskatoon in the 2013 Memorial Cup as a 16 year old rookie, and again with Red Deer to conclude his time in junior in 2016... He played in four games in each of the tournaments, recording one assist in 2016.









Games Played: 74 (2018-19) Goals: 2 (2016-17)

Assists: 11 (2016-17) Points: 13 (2016-17)

BORN MAY 27, 1996 SASKATOON, SASK, CAN

HT 6'3" WT 208 S L

DRAFTED
WINNIPEG
4TH ROUND
101ST OVERALL
2014 NHL ENTRY DRAFT

ACQUIRED

DRAFTED

RE-SIGNED, 2019

AHL STATS

				Regu	lar Sea	son			Playo	ffs			
Season	Team-	et s	Lge	GP	G	Α	Pts PIM	+/-	GP	G	- A	Pts	PIM
2016-17	Manitoba Moose		AHL .	60	. 2	11	13 .35	-5	, <u>.</u>		-		
2017-18	Manitoba Moose		AHĒ:	13	0	1	1 4	.1	5	0	0	, O .	2
2018-19	Manitoba Moose		AHL	74	1 🐃	8	9 48	-9	, E	-	-	**=	
1.4		100	100					100	77				无一篇
300	AHL Totals	Y S		147	3	20	23 87	,-13,	2	. 0	0	Ö	2

AHL CAREER HIGHS Penalty Minutes: 48 (2018-19)

Penalty Minutes: 48 (2018-19
Plus/Minus: +1 (2017-18)
Shots: 117 (2018-19)

NHL STATS

	10 miles	100			кеди	ııar 5e	ason				Playo	ITTS		年 東日	
Season	Team	100	.45	Lge	GP.	G	Α	Pts	PIM	+/-	GP	G	A	Pts	PIM
2016-17	Winnipeg Jets	195		NHL	- 10	0	0	0,.	. 5	-1	-	-	· -	_ = '	
2018-19	Winnipeg Jets			NHL	1	٠٠, ٥	0	0	0	0		, = .		€	-
	NHL Totals			1 N	11	0	. 0	0	5 -	-1	0	. 0	0	0	0

OTHER PRO / AMATEUR STATS

						πeyu	ומו ספ	asun				Piayu	1115			200
	Season	Team .	15.18		Lge	GP	G	· A .	Pts	PIM	+/-	GP	G	A	Pts	PIM
	2011-12	Saskatoon Blades			WHL	- 4	0	0	0	0	-4		=;			
	2012-13	Saskatoon Blades			WHL-	55	0	4	4	. 8	7	3 🤸	0	. 1	1	0
	2013-14	Saskatoon Blades		35	WHL	37	1	- 5	. 6	25	-5	-		7,		1,5
	2014-15	Saskatoon Blades			WHL	32	1	7	.8	42	-27			g = =		-
•	2014-15	Red Deer Rebels			WHE	38	2 -	9 "	11	42	-1	5	0	. 1	1	4
	2015-16	Red Deer Rebels		64	WHI .	69	4"	17	21	79	. 27	17	. 2	2	4	18

CAREER HIGHLIGHTS / TRIVIA

- Made his NHL debut with Winningg, March 21/17 vs. Philadelphi
- Scored a goal in his professional debut with Manitoba (AHL) on Oct. 14/16 at Iowa
- Won the Daryl K. Seaman Trophy as the WHL Scholastic Player of the Year in 2014.
- · Appeared in both the 2013 and 2016 Memorial Cup tournaments
- Played for Team Canada West at the 2012 World U17 Hockey Challenge tallying one assist in five games
- · Won a bronze medal at the Telus Cup (Canadian National Midget AAA Championship) with the Saskatoon Contacts
- His sister, Danielle, played in the 2018 Canadian USports Women's Hockey National Championship with the University of Saskatchewan Huskies

DEFENCE #14 PLAYER PROFILE



NO TIME WASTED

WAW AWA

Five-year defenceman Jimmy Oligny was traded to the Winnipeg Jets and assigned to the Moose on Jan. 3/19... Oligny, who had one assist in 16 games with his former club, the Chicago Wolves, got on the scoresheet in just his second game with Manitoba, registering an assist on Peter Stoykewych's third-period goal... Oligny went on to post 10 points (26, 8A) in 32 games with the Moose.

CAREER HIGH

Oligny set a new career-high for shooting percentage at 4.3 per cent in 2018-19... In his 30 games with the Moose, that number spiked to 7.1 per cent... Oligny scored twice last season... His first goal the result of a breakaway in Toronto, the second came against Texas in the midst of a three-game point streak (16, 3A) from March 13-17/19.

TRAVELING MAN

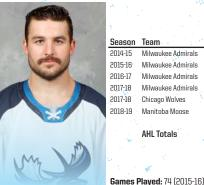
Oligny has played with three different teams in the AHL over the course of his career... He began his AHL career with Milwaukee Admirals where he spent four seasons... His AHL debut was on Oct. 10/2014 vs. the Charlotte Checkers... It was with the Admirals where he posted career highs in games played (74), goals (3), assists (11), points (14) and plus/minus (14)... Oligny's second stop was a brief one, spending 16 games with the Chicago Wolves, before arriving in Manitoba.

"A"

Oligny served as an alternate captain in his final two seasons of junior, one with the PEI Rocket and again with the Rimouski Oceanic... In the 65 games Oligny suited up for during his season wearing an "A" for the Rocket, he posted 42 points (136, 29A)... During his season with the Oceanic, Oligny posted 36 points (76, 29A).







BORN APRIL 30, 1993 ST. MICHEL. OUE. CAN Goals: 3 (2015-16)

Points: 14 (2015-16)

Assists: 11 ('15-'16, '16-'17)

HT 5'11" WT 206 S L

DRAFTED UNDRAFTED

ACQUIRED

TRADE, 2018 RE-SIGNED, 2019

AHL STATS

*				Reģu	lar Sea	son		4		Playo	ffs			6 4
Season	Team-		Lge	GP	G	Α	Pts	PIM	+/-	· GP	G	- A	Pts	PIM
2014-15	Milwaukee Admirals		AHL .	53	. 1	4	5	.46	-5	18.0	1-1	-		
2015-16	Milwaukee Admirals		AHĒ:	74	3	11	14	120	14	- 3	0	0	0 .	5
2016-17	Milwaukee Admirals		AHL	66	1 🐃	11	12	118	7	, - ·	-		112	-27
2017-18	Milwaukee Admirals	. 3	AHL	66	2	10	12, .	135	-20	7.	- '	, <u> </u>		4 = ¹⁵
2017-18	Chicago Wolves		AHL	16 -	0	1	1	28	.2	-		-	-	
2018-19	Manitoba Moose		AHL	32	2	8 🍜	10	35	4	1-19	-	-	-	= [
100					100	v.			5					
	AHL Totals			307	9	45	54	482	5	3	. 0	0	0	2

AHL CAREER I

Plus/Minus: +14 (2015-16) Shots: 95 (2017-18)

OTHER PRO / AMATEUR STATS

		- P	Regul	ar Sea	ason			100	Play	offs			
Season	Team	Lge	GP	G	Α	Pts	PIM	+/-	GP	· G	Α	Pts	PIM
2009-10	Prince Edward Island Rocket	QMJHL .	52	1	5	6	28	₹ -2	5	1	0	1	,2
2010-11	Prince Edward Island Rocket	QMJHL	66	21	13	15	77	9	5	O	0	0	10
2011-12	Prince Edward Island Rocket	QMJHL	58	6.	18	24	165	,-50			3		
2012-13	Prince Edward Island Rocket	QMJHL	65	13	29	- 42	142	. 3	6	1	- 1	. 2	. 4
2013-14- ,	Rimouski Oceanic	QMJHL	61	7	29 .	36	119	23	10	3,.	- 5	8	25 .
2015-16	Cincinnati Cyclonec	ECHI .	-1	'n	U,	Π	В	1	42		-	_	

CAREER HIGHLIGHTS / TRIVIA Set a new career-high for shooting percentage at 4.3 percent in 2018-19

- Ranked seventh in the AHL with 135 PIMs during the 2017-18 season
- Named Milwaukee's IOA/American Specialty AHL Man of the Year (community service) for 2015-16
- Made his AHL debut with Milwaukee, Oct. 10/14 vs. Charlotte
- Played in the 2012 Canada-Russia Super Series
- Selected seventh overall in the 2009 QMJHL Entry Draft by Prince Edward Island

GOALIE #35 PLAYER PROFILE



SIGNED

Outhouse joined the Winnipeg Jets prospects at the 2019 Rookie Showcase in Belleville, Ont... He appeared in all three games, posting a 1-0-1 record, supported by a 1.67 goals-against average and a 0.932 save percentage... Following the rookie tournament, Outhouse signed a one-year AHL contract with the Moose.

SHINING DEBUT

WAW AWAW

In his rookie season, Outhouse stood out among WHL goaltenders leading the league in both goals-against average (1.82) and save percentage (0.937)... Outhouse set the tone in an authoritative manor by recording a shutout in his first WHL start on Oct. 24/15... Outfaced faced 24 shots in the Royals 3-O victory over the Spokane Chiefs and went on to collect the first star of the game.

ROYALS RECORD

During the 2018-19 season, Outhouse broke the Victoria Royals all-time record for games played... With Outhouse playing in his 166th game for the Royals on November 23/18 he moved past the previous leader, Coleman Vollrath, to hold the first ranked spot... Outhouse finished his junior career as the franchise leader for games played at 196... He also ranked seventh on the WHL's all-time wins list with 114 career victories.

CONSISTENT POST-SEASON

Outhouse went to the post-season with the Royals all four of the seasons he played on the team... During the 2019 playoffs, Outhouse posted a 4-3-3 record with a 3.09 goals-against average and a 0.913 save percentage... In his final two seasons, the Royals reached the second round of the WHL playoffs.







OTHER PRO / AMATEUR STATS

l '				Reg	jular Sea	ison							Play	offs	100
Season	Team -	1000	Lge	GP	Record	Min	GA	GAA	Svs	Pct	SO .	GP	Record	GAA	Pct
2015-16	Victoria Royals		WHL.	27	18-3-4	1487	45	1.82	666	0.937	4	. 3	2-1-0	2.51	0.901_
2016-17	Victoria Royals		WHL	63	34-24-4	3358	169	2.85	1829	0.915	4 -	6	5-5-5	2.10	.0.923
2017-18	Victoria Royals		WHL	60	35-17-5	3296	169	3.08	1790	0.914	2	11	4-7-0	4.02	0.885
2018-19	Victoria Royals		WHL	46	27-16-2	2671	125	2.81	1310	0.913	. 0	10	4-3-3	3.09	0.913

WHL CAREER

Goals Against Average (+25 GP): 1.82 (2015-16) Save Percentage (+25 GP): 0.937 (2015-26) Shutouts: 4 ('15-'16, '16-'17)

Games Played: 63 (2016-17) Minutes Played: 3358 (2016-17) Wins: 35 (2017-18) Saves: 1829 (2016-17)

BORN MARCH 13, 1994 LIKELY, B.C., CAN

HT 6'0" WT 180 C L

DRAFTED UNDRAFTED

ACQUIRED FREE AGENT, 2019

CAREER HIGHLIGHTS / TRIVIA Left the WHL ranking seventh on the league's all-time wins list (114)

- Finished his WHL career as Victoria's all-time games played leader for goaltenders (196)
- Appeared in the longest playoff game in WHL/CHL history, making 72 saves in 151:36 minutes
- Posted the WHL's best GAA (1.82) and SV% (.937) during the 2015-16 season
- Recorded a shutout in his first WHL start with Victoria, Oct. 24/15 vs. Spokane
- Posted the BCMML's best GAA (2.04) during the 2014-15 season

FORWARD #10 PLAYER PROFILE

EMILE POIRIER

WAW AWAW





NEW MOOSE

Poirier recorded a two-point night, in his fourth game with the Moose, Oct. 21/18 in a 6-3 win over the San Antonio Rampage... He went on to record eight points (36, 5A) in 24 games with Manitoba last season... Poirier has recorded 131 points (496, 82A) in his 249 career games, split between Manitoba and Stockton... The forward's 2018-19 season was cut short with an injury on March 2/19.

ROAD WARRIOR

Poirier recorded 31 points (76, 24A) in 65 games with the Stockton Heat during the 2017-18 season... Out of those 31 points, Poirier tallied 20 points (66, 14A) on the road... That mark accounts for 65 percent of his total point production and 86 percent of his goals... Coincidentally, Poirier has played all eight of his NHL games with Calgary on the road.

ALL-STAR SEASON

Poirier played his first full AHL season in 2014-15 with the Adirondack Flames, posting 42 points (196, 23A) in 55 games, good for 12th among the league's rookies... With an average of 0.76 points per game, Poirier ranked in a tie for eighth among AHL rookies with 25 or more games played... The Heat forward was named to the 2015 AHL All-Star Classic and racked up three points (16, 2A) at the event... Poirier also earned his first NHL call-up during his first professional campaign, making his NHL debut on Feb. 24 in New York against the Rangers... He tallied his first NHL point, an assist, on March 3 in Philadelphia.









Games Played: 65 (2017-18) Goals: 19 (2014-15)

Assists: 24 (2017-18)

Points: 42 (2014-15)

BORN **DECEMBER 14. 1994** MONTREAL, OUE, CAN

HT 6'2" WT 196 S L

DRAFTED

CALGARY 1ST ROUND 22ND OVERALL 2013 NHL ENTRY DRAFT

> **ACOUIRED TRYOUT, 2019**

AHL STATS

	*				Reģu	lar Sea	son			Playo	ffs			6.4
	Season	Team-		Lge	GP	G	Α	Pts PIM	+/-	GP	G	· A	Pts	PIM
	2013-14	Abbotsford Heat		AHL .	5	. 2	2	4 0	4	-3.	1.	0	1	2.
	2014-15	Adirondack Flames		AHĒ -	55	19	23	42 🐪 50	7.		-		15.	
	2015-16	Stockton Heat		AHL	60	12	17	29 51	-14	, E			**=	
	2016-17	Stockton Heat	. 3	AHL	43	- 6	11	17 64	-7	72	- '	, <u> </u>	-	1, = 15
۱	2017-18	Stockton Heat		AHL	65 -	7	24	31 35	-2	-	_	_	-	
١	2018-19	Manitoba Moose		AHL	24	3	5 🍜	8 17	-6	1-14	-		-	- 1
						A j	ς T = 1							
		AHL Totals			249	49	82	131 217	-18	3	- 1	0	1	2

ahl career i

Plus/Minus: +7 (2014-15) Shots: 140 (2015-16)

NHL STATS

				3.0	Regul	ar Seaso	n 👵	4	 Playe 	offs			100
9	Season	Team	3	Lge	· · · GP	G A	Pts	PIM +/-	GP	· G	Α	Pts	PIM
î	2014-15	Calgary Flames		NHL	6	0 1	1	0 😽 1	-	- '	-		
í	2015-16	Calgary Flames	100	NHL	2	0 0	. 0	. 5, 1	¥ =	<u>==</u>			- '
Į			4.2					100				100	
		NUI Totale		ИШ	Ω	n 1	1	2 n	- *n	п	n	п	п

OTHER PRO / AMATEUR STATS

			Regul	ar Se	ason				Playot	ts	400		
Season	Team	Lge	GP	G .	Α.	Pts	PIM	+/-	GP	G	A٠	Pts	PIM
2011-12	Gatineau Olympiques	QMJHL	67	15	25	40	. 53	-17	4	1	0	1	8
2012-13	Gatineau Olympiques	QMJHL	65 .	32	. 38	70	101	0	10	6	4	10	14
2013-14	Gatineau Olympiques	QMJHL	63	43	- 44	87	129	30	- 9	7	3 .	. 10	26

GHTS / TRIVIA

- Notched his first NHL point, an assist, March 3/15 at Philadelphia
- Made his NHL debut with Calgary, Feb. 24/15 at New York Rangers
- Finished 12th among AHL rookies with 42 points (196, 23A) in 55 games during the 2014-15 season
- Participated in the 2015 AHL All-Star Classic, posting three points (1G, 2A) in the event
- Scored a goal in his professional debut with Abbotsford (AHL), April 18/14 at San Antonio
- Ranked eighth in the QMJHL in points (87) and seventh in goals (43) in 2013-14
- Led Gatineau (QMJHL) in scoring in both 2012-13 (70pts) and 2013-14 (87pts)

FORWARD #20 PLAYER PROFILE



YOUNG PRO

NYMYM

Reichel scored his first AHL goal in his first AHL game... He tipped home a Cameron Schilling slap-pass in the first period against Iowa on Oct. 7/18... Reichel went on to record 10 points (26, 8A) in 55 games during his rookie campaign... After re-signing with the Moose in the offseason, Reichel appeared in two pre-season games with the Winnipeg Jets in 2019.

DIVISION RIVALS

Reichel enjoyed the most productive stretch of his rookie season in a four-games from Jan. 16-25/19... Reichel tallied three points (16, 2A) as the Moose posted a 2-0-2-0 record against a run of Central Division opponents... Of Reichel's 10 points (26, 7A) on the campaign, eight (26, 6A) came from divisional matchups.

PRODUCT OF LITVINOV

Prior to the 2017-18 season when he came to North America, Reichel played all but three games of his club hockey for a Litvanov-based team since he was 14 and starting out with Litvinov HC's U16 program... Reichel appeared in 56 games for his hometown team in the top Czech league from 2015-17, tallying 12 points (56, 7A)... On the international stage, Reichel has represented the Czech Republic at the IIHF World U18 Championship, Ivan Hlinka Memorial tournament and two IIHF World Junior Championship tournaments.

FAMILY BUSINESS

Kristian is the son of former NHL player Robert Reichel, whose career spanned 630 NHL games and 504 Czech league games... During his time in the NHL, Robert racked up 630 points (2526, 378A) with the Calgary, New York Islanders, Arizona and Toronto... Kristian's uncle Martin played 654 DEL games, totaling 348 points (1216, 227A).







BORN JUNE 11, 1998 LITVINOV. CZECH REP.

HT 6'2" WT 188 S R

DRAFTED UNDRAFTED

ACQUIRED

FREE AGENT. 2018 RE-SIGNED, 2019

AHL STATS

			Regu	lar Season				Playo	IIIS			100
Season 1	Team-	Lge	GP	G A	Pts	PIM	+/-	· GP	G	- A	Pts	PIM
2018-19 N	Manitoba Moose	AHL	55	. 2 8	10	. 14	-3		1-1	-	-	
	VIII Totalo	g - 34			10		41				14.4	

OTHER PRO / AMATEUR STATS

100				Regu	lar Se	eason				Play	offs			4
Season	Team	100	Lge	GP	G	Α	Pts	PIM	+/-	GP	G	A	Pts	PIM
2014-15	Litvinov HC	- 2	Czech U20	4	- 1	0	1	0	-l		۲ -	40 F.	-	-
2015-16	Litvinov HC		Czech	15	3	- 1	4	4	-3 ,	-	å ÷	4	· .	6 E.
2015-16	Litvinov HC		Czech U20	28	17	- 7	24	16	-3			,	Ŧ.,	$\gamma = \beta$
2016-17	Litvinov HC		Czech	41	2	- 6	8	8	-11	5	0	. 0	.0	. 0
2016-17	Most HC		Czech2	3 *	2	-1	3 🕌	0 .	0		-			
2017-18	Red Deer Rebels		WHL	63	34	53	57	32	-1 '	5 -	3	. 2	5	5

CARFER HIGHLIGHTS / TRIVIA Appeared in two NHL preseason games with Winnipeg in 2019

- Scored a goal in his AHL debut with Manitoba, Oct. 7/18 at Iowa
- Finished third on Red Deer (WHL) in points (57), and second in goals (34) in 2017-18
- Named an alternate captain for the Czech Republic at the 2018 World Junior Championship, recording four points (3G, 1A) in seven games
- Represented the Czech Republic at the 2017 IIHF World Junior Championship
- Participated in the 2016 World Junior-A Challenge with the Czech Republic, earning tournament all-star honours with five points (2G, 3A) in five games
- Made his professional debut in 2015-16 with Litvinov HC, posting four points (3G, 1A) in 15 games
- Represented the Czech Republic at the Ivan Hlinka Memorial tournament and IIHF World U18 Championship during the 2015-16 season
- Won a silver medal with the Czech Republic at the 2015 European Youth Winter Festival
- Son of former NHL player Robert Reichel, who totaled 630 points (2526, 278A) in 830 games

DEFENCE #5 PLAYER PROFILE

CAMERON SCHILLING





TAKING FLIGHT

Schilling appeared in four games with the Winnipeg Jets in 2018-19... It was his first NHL action since the 2014-15 season... On Nov. 29/18, against the Chicago Blackhawks, the native of Carmel, Ind. recorded his first NHL point with an assist on Nikolay Ehlers' second-period goal.

WORKING IN THE O-ZONE

Defenceman Cameron Schilling notched his 150th AHL point on March 13/19 against Texas by tallying an assist on Marko Dano's second period goal... Schilling added a goal on that night which was his 475th AHL game... Schilling was tops amongst Moose defencemen for shots on net in 2018-19 with 159... That number was also the second-highest on the team among all skaters behind Logan Shaw (167)... Schilling's career-high for shots was recorded in 2017-18 with 168.

REACHING THE SHOW


Less than a year after signing with the Washington Capitals out of Miami University (Ohio), Schilling made his NHL debut with the Caps on Mar. 12, 2013 against the Carolina Hurricanes... He played in six games with Washington during three seasons before signing with the Chicago Blackhawks on July 2/15.

OUARTET OF ORGANIZATIONS

Aside from Washington and Chicago, Schilling also spent time in the Los Angeles Kings organization with the Ontario Reign...The Blackhawks traded him to the Kings on Jan. 22, 2017 in exchange for Michael Latta, who is a cousin of current teammate Logan Stanley... Schilling signed with the Winnipeg Jets on July 1/17 to join his fourth NHL organization.







BORN OCTOBER 7, 1988 CARMEL, IND. USA

Games Played: 73 (2015-16)

Goals: 7 (12-13, 16-17)

Assists: 26 (2017-18)

Points: 32 (2017-18)

HT 6'2" WT 199 S L

DRAFTED UNDRAFTED

ACOUIRED

FREE AGENT. 2017 RE-SIGNED, 2019

AHL STATS

	*				Reģu	lar Sea	ason				Playo	ffs			
	Season	Team-		Lge	GP	G	Α	Pts	PIM	+/- '	GP	G	- A	Pts	PIM
	2011-12	Hershey Bears	-	AHL .	7	. 0	0	.0	.14	-3	4.	. 5 .	0	5	4.
	2012-13	Hershey Bears		AHĒ -	70	7	9	16	61	5	- 5	0	1	1.	4
	2013-14	Hershey Bears		AHL	70	3 😕	13	16	89	14	<u></u>			**=	
	2014-15	Hershey Bears	4.7	AHL	63	3	15	18, .	63	14 -	10	3 .	. 5	8	. 2 **
Į	2015-16	Rockford IceHogs		AHL	73 -	5	17	55	38	10	3	. 0	1	1	0
ı	2016-17	Rockford IceHogs		AHL	40	7	10 🍜	17	18	-3	1-14		-	-	- 1
١	2016-17	Ontario Reign		AHL '	32 -	1	8	9	31	1	5	0	. 5	2	0
	2017-18	Manitoba Moose		AHL	71	- 6	26	32	27	25	9.	. 2	2	4	4
	2018-19	Manitoba Moose	8 1	AHL	64	. 6	23	29	30	5,		-	-	-	-
	58		. 4				100						90 <u>. </u>		
		AHI Totale	100		дап	38	121	159	371	65	36	7	11	18	1Д

Plus/Minus: +25 (2017-18) Shots: 168 (2017-18)

NHL STATS

	March 1997	450.4	Kegı	ular Sea	son			* Playo	ffs			
Season	Team	Lge	GP	G .	· A	Pts	PIM	+/- GP	G	Α	Pts	PIM
2012-13	Washington Capitals	NHL	1	0	0	. 0	0	· -l	-	150	1 -1	
2013-14	Washington Capitals	NHL .	1	0	0	- O .	. 0	-2		: ⁵ =	=	. = .
2014-15	Washington Capitals	• NHL	4	Ö	0	0	4	4 - 7		95	- '	
2018-19	Winnipeg Jets	NHL	-4	. 0	1	1,	Ó	0				
100										3.0		
-	NHL Totals		10	0	1	1	4	-2 0	0	O	0	0

OTHER PRO / AMATEUR STATS

100		No.	194	Regul	ar Se	ason		0.5		Playo	ffs			
Season	Team 🔪 🦟	140	Lge	GP	G	Α .	Pts	PIM	+/-	GP	G	A	Pts	PIM
2007-08	Indiana Ice	1	USHL	55	2	8	10	91	4	4	0 .	. 0	0 ,	2 1
2008-09	Miami University (Ohio)		CCHA	25	0	7	7	43	6		1	-1, 	· - '	0.0
2009-10	Miami University (Ohio)		CCHA	42	4	15 🕶	19	58	20			- '		
2010-11	Miami University (Ohio)		· CCHA	38	3	14	17	34	. 19) -	250	-	- '	' '
2011-12	Miami University (Ohio)		CCHA	39	ì	13	14	20	13	· -			-	g = 111

CAREER HIGHLIGHTS / TRIVIA Recorded his first NHL point with Winnipeg, Nov. 29/18 vs. Chicago

- Participated in the 2018 AHL All-Star Classic
- Posted a single-game career-high plus-five rating with Manitoba, Nov. 30/17 vs. Cleveland
- Made his NHL debut with Washington on March 12/13 vs. Carolina
- Tallied an assist in his 350th AHL game April 1/17 at Bakersfield
- Scored his first AHL goal with Hershey on Oct. 19/12 at Binghamton
- CCHA (NCAA) Champion (2010-11) and CCHA Regular Season Champion (2009-10) with Miami University (Ohio)
- Has appeared in 70 or more games in five of six full AHL seasons
- Traded from Chicago to Los Angeles for forward Michael Latta (cousin of teammate Logan Stanley) in 2016-17

DEFENCE #28 PLAYER PROFILE

HAYDEN SHAW





WHAT'S NEXT?

Upon completing his college career Shaw made his professional debut with the ECHL's Jacksonville Icemen... Shaw played his first game with Jacksonville on March 20/19 in Norfolk... He tallied one assist in nine regular season games for the Icemen and added a helper in six playoff games... Shaw signed an AHL contract with Manitoba in the off-season.

CHAMPIONSHIP SEASON

Hayden Shaw spent his collegiate career with the University of North Dakota... The Fighting Hawks won the 2016 NCAA National Championship in Shaw's freshman campaign... Shaw recorded six points (26, 4A) in 32 games during the 2015-16 campaign... He went on to total 37 points (106, 27A) in 137 career games at UND.

USHL STANDOUT

In the 2014-15 season, Shaw appeared in 32 games for the Waterloo Black Hawks and 14 games for the Dubuque Fighting Saints where he collected a careerhigh 36 assists and 42 points... In the 2014-15 playoffs Shaw suited up for eight games with Dubuque where he collected 12 points (36, 9A)... Shaw was named to the 2015 USHL First All-Star Team... The Minnesota native also appeared in four games for Team USA in the 2014-15 World Junior-A Challenge.

AN IMPRESSIVE START

In Hayden Shaw's junior debut for the Waterloo Black Hawks, the defenceman posted an impressive 29 points by scoring eight goals and adding 21 assists... Shaw was named to the 2014 USHL All-Rookie team.







OTHER PRO / AMATEUR STATS

50	1 1 1 1 1 1 1 1 1 1 1 1 1 1 1 1 1 1 1		100	Regi	ılar Sea	ason	4	500		Playof	fs			
Season	Team		Lge -	GP	G	A	Pts	PIM	+/-	GP	G	Α	Pts	PIM_
2013-14	Waterloo Black Hawks	1	USHL	53	8	, 21	29	51	8 .	12	5	3	5	. 2
2014-15	Waterloo Black Hawks		USHL 🨽	. 35	2 🐣	27	29	49	13	WE I	-		-	-1.
2014-15	Dubuque Fighting Saints		USHL .	14	' 4	9	13 -	8	7 -*	8	3	9	12	. 5
2015-16	University of North Dakota		NCHC _.	32	. 5	4	6	. 10	14	· -			-	-
2016-17	University of North Dakota		NCHC	28	2	6	8	24	_1	- 7.5	-		-	. = 1
2017-18	University of North Dakota		NCHC '	40	3	10	13	42	7		-	_	-	1 -2
2018-19	University of North Dakota		NCHC	37	- 3	7	10	20 -	11				-	
2018-19	Jacksonville Tcemen 👶		ECH)	9	-0 -	1	1	۰. م	-1 `	6.	Π	1	1	Π

NCAA CAREER

Plus/Minus: +14 (2015-16)

BORN JUNE 5, 1996 WOODBURY, MINN, USA

HT 5'10" WT 190 S L

DRAFTED UNDRAFTED

ACQUIRED FREE AGENT, 2019 CAREER HIGHLIGHTS / TRIVIA
Notched his first professional assist with Jacksonville (ECHL), April 7/19 at Orlando

- Made his professional debut with Jacksonville, March 20/19 at Norfolk
- Captured the 2016 NCAA National Championship with the University of North Dakota
- Represented Team USA at the 2015 World Junior-A Challenge
- Named to the 2015 USHL First All-Star Team

Games Played: 40 (2017-18)

Goals: 3 ('17'18, '18'19)

Assists: 10 (2017-18)

Points: 13 (2017-18)

Named to the 2014 USHL All-Rookie Team

FORWARD #38 PLAYER PROFILE

LOGAN SHAW

WAW AWA





AN IMPRESSIVE DEBUT

Shaw was signed by the Winnipeg Jets and assigned to the Manitoba Moose on Nov. 11/18 and made an immediate impact on the AHL club... In his first 10 games as a member of the Moose, Shaw scored nine goals and added four assists... In those 10 appearances, Shaw also recorded his first and second AHL hat tricks... The first hat trick came against the San Diego Gulls, who Shaw played seven games for ahead of joining the Moose

NEW HEIGHTS

Shaw's breakout season saw him set new career highs in goals (29), assists (22), and overall points (51)... His previous bests for a single season were all set in 2014-15 as a member of the San Antonio Rampage when he put up 25 points (136, 12A)... His 29 goals were tied for 14th in the AHL, and the 27 he scored with the Moose were the most by a Manitoba skater since 2013-13 (John Albert, 28 goals).

IN THE NHL

Originally drafted by the Florida Panthers in the third round of the 2011 NHL Entry Draft, Shaw has appeared in 180 games in the NHL with three teams, suiting up for Florida, Anaheim and Montreal... He has played 180 games, while recording 31 points (126, 19A)... His most productive campaign came during the 2016-17 season when he posted 10 points (36, 7A) in 55 games with Anaheim, and appeared in nine playoff games.

HIGH PICK

Shaw was selected 12th overall in the 2008 QMJHL Entry Draft by his hometown Cape Breton Screaming Eagles... He went on to play four seasons with Cape Breton, posting 104 points (546, 50A) in 222 games... Shaw's most success offensively came after he was traded to the Quebec Remparts, racking up 83 points (326, 51A) in just 89 outings.









Games Played: 69 (2014-15)

Goals: 27 (2018-19)

Assists: 19 (2018-19)

Points: 46 (2018-19)

BORN OCTOBER 5, 1992 GLACE BAY, N.S., CAN

HT 6'3" WT 214 S R

DRAFTED FLORIDA **3RD ROUND** 76TH OVERALL 2011 NHL ENTRY DRAFT

ACQUIRED

FREE AGENT, 2018 RE-SIGNED, 2019

AHL STATS

*				Reģu	ılar Se	ason				Playo	ffs			6.00
Season	Team-		Lge	GP	G	Α	Pts	PIM	+/-	GP	G	· A	Pts	PIM
2013-14	San Antonio Rampage		AHL .	46	. 1	7	.8	.24	-9	7-0	1-1		-	
2014-15	San Antonio Rampage		AHĪ: -	69	13	12	25	25	.3	- 5	0	0	0 .	0
2015-16	Portland Pirates		AHL	19	11 >	3	14	. 4	0	3 .	0	0	0	0.
2016-17	Springfield Thunderbirds	4.7	AHL	13	- 4	5	6,.	2.	-1.•	77	- ' .	, -	-	5 = 15
2016-17	San Diego Gulls		AHL	2 .	0	0	0	. 0	.0	-		-	-	-
2018-19	San Diego Gulls		AHĹ	7	2	3 🗼	5	6	.0	-1-1-1	-	-		= 1
2018-19	Manitoba Moose		AHL '	63	27	19	46	38	-25		-	_	-	,
1 2												40		. *
100	AHL Totals **		1.0	219	58	46	104	99 -	-32	5 .	0	0	0	0

ahl Careei

Penalty Minutes: 38 (2018-19) Plus/Minus: +3 (2014-15) Shots: 152 (2018-19)

NHL STATS

Season	Team	14	Lge	GP	G	, A	Pts	PIM	+/-	GP	G	. A -	Pts	PIM
2015-16	Florida Panthers		NHL	53	5	5	.7	13	-, -7	3	0	0.	0 .	0
2016-17	Anaheim Ducks	14.0	NHL	55	3	7	10	10	3	9	0	0	0	4
2017-18	Anaheim Ducks	医隐丛	NHL	42	5	. 6	8	4.	-1			- 1	**=	
2017-18	Montreal Canadiens		NHL .	30	. 5	4.	6	8 -	-5	÷ .	-4	-	-	'
1 A 1			4		200				100					
	MIII Takala			100	10	10	- 01	, OE	10	10		'n		/1

OTHER PRO / AMATEUR STATS

1	10 No. 3 Land St. 40		Regu	lar Se	ason			150	Playo	ffs	100		
Season	Team	Lge	GP	Ģ	Α.	Pts	PIM	+/-	GP	G	Ά	Pts	PIM
2008-09	Cape Breton Screaming Eagles	QMJHL	49	5	. 3	8 .	.55	-5	8	. 0	0,	0	0
2009-10	Cape Breton Screaming Eagles	QMJHL	67	9	15	24	31	11	5	0	0	0.	4
2010-11	Cape Breton Screaming Eagles	QMJHL ,	68	26	20	46	37	-18	. 4 .	0	-1	1	4
2011-12 -	Cape Breton Screaming Eagles	QMJHL	37	14	12	26	27	-18	- '		-		
2011-12	Quebec Remparts	QMJHL	.23	6	.9	15	19	-5	. 11	6	5	11	12
2012-13	Quebec Remparts	QMJHL	67	26	42	68	37	30	11	3	5	8	- 8
2013-14	Cincinnati Cyclones	ECHL	20	8	10	18.	8	5.	24	5	1	6	4

CAREER HIGHLIGHTS / TRIVIA Finished 14th in the AHL with 29 goals during the 2018-19 season

- Led Manitoba (AHL) with 13 power play goals in 2018-19
- Participated in the 2019 AHL All-Star Classic
- Tallied his first professional hat trick with Manitoba, Nov. 28/18 at San Diego
- Recorded three multi-point games with Montreal during the 2017-18 season
- Scored his first NHL goal with Florida, Dec. 8/15 vs. Ottawa
- Made his NHL debut with Florida, Oct. 30/15 vs. Boston

FORWARD #23 PLAYER PROFILE



WAW AWAW





CAREER HIGHS

In his second season with the Moose, Spacek set new career highs in assists (31) and points (41)... The native of Pardubice, Cze. finished second on the team with 31 assists and third on the club in overall points... Spacek tallied seven multi-point games last season.

PRODUCTIVE

Since joining the team full-time in 2018-19 Spacek has suited up for more games for the Moose than any other player... In 148 appearances over two seasons, he's notched 80 points (276, 53A) trailing only Mason Appleton's 98 points (376, 61A) in that time frame... Spacek tied with Nelson Nogier for the most games played for the Moose last season with 74.

ONCE A REBEL

Prior to turning pro, Spacek played two seasons in the WHL for the Red Deer Rebels... He average more than a point per game during his time in Red Deer with 139 points (486, 91A) in 120 games, including 85 points (306, 55A) in 59 games during his second season... He was seventh in the WHL that season with 1.44 points per game... He also participated in the 2016 Memorial Cup with the host Rebels, netting two assists in four games.

HOMEGROWN

Spacek has played numerous times internationally for his native Czech Republic, including in three consecutive World Junior Championships from 2015-2017... He had nine points (36, 6A) in 15 games during those three tournaments and was selected a top three player on his team in 2016 and 2017... He also played in two U18 World Championships, winning a silver medal in 2014 after netting seven points (26, 5A) in seven games.







BORN April 9, 1997 Pardubice. Czech Rep.

HT 5'11" WT 183 S R

DRAFTED
WINNIPEG
4TH ROUND
108TH OVERALL
2015 NHL ENTRY DRAFT

ACQUIRED DRAFTED

AHL STATS

*				Reģul	ar Sea	son	100		Playo	ffs			6 4
Season	Team-		Lge	GP	G	Α	Pts PIM	+/-	GP	G T	. A	Pts	PIM
2016-17	Manitoba Moose		AHL .	4	. 0	1	1 .8	-1	7-1	1-1	-		
2017-18	Manitoba Moose		AHĒ 🕌	70	17	21	38 * 24	-6	- 6	1	2	3 .	20
2018-19	Manitoba Moose		AHL	74	10	31	41 32	-7	₩.	-	-	** <u>=</u>	
18	AHL Totals	\$ 10°		148	27	53	80 64	-14	6	1	2	3	20

AHL CAREER HIGHS

Games Played: 74 (2018-19) Goals: 17 (2017-18)

Assists: 31 (2018-19) **Points:** 41 (2018-19)

Penalty Minutes: 32 (2018-19)
Plus/Minus: -1 (2016-17)

Shots: 111 (2017-18)

OTHER PRO / AMATEUR STATS

			100		кед	ular Sea	son			100	Playo	ITTS			
	Season	Team	- 195	Lge	GP	G	Α	Pts	PIM	+/-	GP	G	Α	Pts	PIM
	2013-14	Pardubice HC U20	- 5	Czech U20	- 31	15	13	28	56	3			-	7-1	-
	2013-14	Pardubice HC		Czech	4	0	0	0	0	0		- "	-	-	-1,
ŝ	2014-15	Pardubice HC U20		Czech U20	.· Ş.	5 ,	5	7	38	0			- '		_15
Ĭ	2014-15	Pardubice HC		Czech	40	5 -	7	12	12	-11	4	0 .	0	0	0
	2015-16	Red Deer Rebels		WHL*	61	18	36	54	18	5	. 17	3	10	13	2
	2016-17	Red Deer Rebels		WHL	59	30	55	85	34	1.3	7.	4	8.	. 12.	6

CAREER HIGHLIGHTS / TRIVIA

- Finished third on Manitoba (AHL) with 41 points (10G, 31A) in 2018-19
- Finished second on Manitoba with 31 assists in 2018-19
- Set a franchise record for power play goals scored by a rookie with 10 in 2017-18 (tied with Sami Niku)
- · Scored his first AHL goal, Nov. 19/17 vs. Laval
- Tallied his first AHL point, an assist, in his AHL debut, April 7, 2017
- · Claimed a silver medal at the IIHF World U18 Championship with the Czech Republic in 2014
- Named to the Czech World Junior roster three years in a row ('15, '16, '17)
- · Led the HC Pardubice U18 team in scoring (28G, 22A) in 39 games (2012-13)

DEFENCE #7 PLAYER PROFILE

LOGAN STANLEY





ROOKIE IMPACT

Stanley was named the 2018-19 Manitoba Moose Rookie of the Year... Appearing in all but three games during the season, Stanley led all Manitoba rookies with 22 points (6G, 16A)... That mark also placed him 16th among the league's first-year defenders... The Waterloo, Ont. native was third among the league's rookie defencemen with 150 shots on goal, and tied for the club lead for goals by a defenceman.

HELPING OUT

From March 1 to March 23/19, Stanley recorded eight assists in 10 games... He recorded two-assist games in matchups with Belleville (March 1) and Texas (March 13)... Those games represented his first and second career multi-point games... The eight helpers in the month were the most by any Moose player in March.

MEMORIAL CUP CHAMPION

As a member of the host Windsor Spitfires, Stanley was a part of the 2017 Memorial Cup Champions... He had two points (16, 1A) in four games to help the Spitfires capture the title after they were bounced in seven games in the first round of the OHL playoffs.

CANADIAN CONTENT

During his junior career, Stanley suited up for Canada on two occasions... He was a member of Canada Red at the 2015 U17 World Hockey Challenge and donned the Maple Leaf at the 2016 U18 World Championship in Grand Forks, North Dakota.











BORN MAY 26, 1998 WATERLOO, ONT. CAN

HT 6'7" WT 242 S L

DRAFTED WINNIPEG **1ST ROUND** 18TH OVERALL 2016 NHL ENTRY DRAFT

> **ACOUIRED** DRAFTED

AHL STATS

			Regu	lar Seasor	1			Playo	iffs			6.00	
Season	Team	Lge	GP	G A	Pts	PIM	+/-	GP	G	· A	Pts	PIM	
2018-19	Manitoba Moose	AHL .	73	6 16	55	.70	-9	Ţ.	1-5			,	
	AHL Totals	194	73	6 16	22	70	-9	-		_	12.		

OTHER PRO / AMATEUR STATS

100		200		Kegui	ar Sea	ason				Playo	itts			
Season	Team	A	Lge	GP.	· G	Α	Pts	PIM-	+/-	GP	G	Α	Pts	PIM
2014-15	Windsor Spitfires	5.4	OHL	59	Q.	4	4	60	-25	-		***=:	6 ±	
2015-16	Windsor Spitfires		· OHL	64	5	12	17	103	7	. 5	1	0	1	16
2016-17	Windsor Spitfires		OHL	35	4	13	17	62	2.					1
2017-18	Kitchener Rangers	- 19 - 19	OHL	61	15	.27	42	- 111	6	19	4	12	16	. 20

CAREER HIGHLIGHTS / TRIVIA Named the 2018-19 Manitoba Moose Rookie of the Year

- Co-led the Moose defence with six goals in 2018-19
- Named the Kitchener Rangers' 2017-18 Best Offensive Defenceman and 2018 Co-Playoff MVP
- Participated in Canada's selection camp for the 2018 IIHF World Junior Championship
- Won the 2017 Memorial Cup with Windsor (OHL), scoring two points (1G, 1A) in four games
- Was selected to play in the 2016 CHL Top Prospects Game
- Won OHL Gold Cup bronze medal in 2013-14 with Team Alliance
- Won AHMMPL Championship in 2013-14
- Was drafted in the first round, 12th overall by the Windsor Spitfires in the 2014 OHL Priority Selection Draft
- The Winnipeg Jets traded up from the 22nd overall to 18th overall to select Stanley in the 2016 NHL Entry Draft

DEFENCE #42 PLAYER PROFILE

PETER STOYKEWYCH

WAW AWAW





CAPTAINCY

Peter Stoykewych was named the eighth captain in franchise history on Oct. 11/18... The Winnipegger is the second local product, after Mike Keane, to be named the club's captain... In his first season serving as the team's captain, Peter Stoykewych was an integral part of the team on and off the ice... In addition to posting 16 points (5G, 11A) in 60 games, he was named Julian Klymkiw Community Service Award winner by the club for his work off the ice.

CLIMBING HIGHER

Peter Stoykewych played his 250th AHL game April 3/19 against the Bakersfield Condors... Stoykewych has played all of his games within the organization, making him the 10th defender to reach the mark with the Moose/ IceCaps... Just five defencemen have played 300 games with the franchise in the club's history... Through 255 career games, Stoykewych has 71 points (196, 52A).

HOMEGROWN

Hailing from Winnipeg, Stoykewych holds the distinction of being a homegrown talent on the Moose blueline... Stoykewych played his minor hockey locally with the Winnipeg Monarchs (Bantam AAA) and Winnipeg Wild (Midget AAA), before suiting up with the Winnipeg South Blues (MJHL), posting 47 points (10G, 37A) in 109 games with the local Junior-A outfit.

THRASHER PICK

Stoykewych is one of two players, along with Bryan Little, remaining in the Winnipeg Jets organization who were drafted by the Atlanta Thrashers... Stoykewych actually represents the club's last pick as the Thrashers, selected in the seventh round, 199th overall, of the 2010 NHL Entry Draft.









BORN July 14, 1992 Winnipeg, Man, Can

HT 6'3" WT 200 S L

DRAFTED
ATLANTA
7TH ROUND
199TH OVERALL
2010 NHL ENTRY DRAFT

ACQUIRED DRAFTED RE-SIGNED, 2018

AHL STATS

*				Reģi	ılar Sea	son	100		Playo	ffs			
Season	Team-	14	Lge	GP	G	Α	Pts PIM	+/-	GP	G	- A	Pts	PIM
2014-15	St. John's IceCaps		AHL ,	6	. 0	1	1 .11	-1	<u>-</u>	1-1	-		
2015-16	Manitoba Moose		AHĒ 🕌	47	0	7	7 🐪 38	-6	· '	-		15	_ = "
2016-17	Manitoba Moose		AHL	72	5 💉	15	20 47	6		-	-	112	
2017-18	Manitoba Moose		AHL	70	9	18	27 44	28 -	7	0 .	. 1	1	16
2018-19	Manitoba Moose		AHL	60	5	11	16 39	7				_	
100	AHL Totals			255	19	52	71 179	20	7.	0	1	1	16

AHL CAREER HIGHS

 Games Played:
 72 (2016-17)
 Penalty Minutes:
 47 (2016-17)

 Goals:
 9 (2017-18)
 Plus/Minus:
 +28 (2017-18)

 Assists:
 18 (2017-18)
 Shots:
 128 (2016-17)

OTHER PRO / AMATEUR STATS

			negu	ııaı Jea	ISUII		•	100	riayı	1115			
Season	Team	Lgé	GP	· · · G	Α	Pts	PIM	+/-	GP	∠ G	Α	Pts	PIM
2008-09	Winnipeg South Blues	MJHL	53 .	4 .	12	16	33	75	-		- :		-5
2009-10	Winnipeg South Blues	MJHL	56	6	25	31	63	-4	4	1	1	5 .	5
2010-11	Des Moines Buccaneers	UŞHL	- 58	- 5	10	15	. 77,	-4	-	= 1		-	
2011-12	Colorado College	WCHA	, 26	0	3.	3	14	<u>_</u>	٧. 🗐	-	-	-	_ '
2012-13	Colorado College	WCHA	42	2 }	9	11	20	· -		-	5	1 -11	-
2013-14	Colorado College	NCHC '	37	1	. 8	9	46	-	- 1	_ = 3	`-	24	6 ± 5
2014-15	Colorado College	NCHC	34	. 3	8	11	42-	-17	e (. 1	-4	-	-	- 1

CAREER HIGHLIGHTS / TRIVIA

- Named the 2019 Julian Klymkiw Community Service Award winner by Manitoba (AHL)
- · Played his 250th AHL game with Manitoba, April 3/19 vs. Bakersfield
- · Recorded second-highest single-season plus/minus (+28) in Moose franchise history in 2017-18
- · Scored his first AHL goal Nov. 3/16 with Manitoba vs. Cleveland
- · Made AHL debut with St. John's on March 25/15 at Portland
- · Named to the NCAA (WHCA) All-Academic and All-Tournament Teams in 2012-13 while playing with Colorado College
- Named Alternate Captain, with Colorado College in 2013-14, and then Captain in 2014-15
- · MJHL All-Rookie Team in 2008-09

Points: 27 (2017-18)

- · Was the final draft pick of the Atlanta Thrashers before the team re-located to Winnipeg
- · Brother, Paul, played NCAA hockey at the University of Western Michigan
- · Drafted third overall in the USHL Entry Draft in 2010 by the Des Moines Buccaneers

FORWARD #25 PLAYER PROFILE



ROOKIE IMPACT

C.J. Suess started off his rookie season in 2018-19 with five goals in the first six games... From Oct. 13 -21/18, Suess put together a three-game goal streak, totaling five points during the stretch (46, 1A)... He went on to post eight goals in 26 games during a season reduced due to injury... In those 26 games, Suess recorded a 21.1 shooting percentage... In 32 career AHL games, his percentage sits at 20.9 per cent.

MOOSE DEBUT

Following his season with Minnesota State, Suess appeared in six regular season games with the Moose, tallying two points (1G, 1A), and three playoff games, tallying one assist... He scored his first pro goal March 31/18 at Bell MTS Place against the Toronto Marlies.

DOMINANT JUNIOR

Suess played two seasons in the USHL for the Sioux Falls Stampede from 2012-14... In 116 games, he had 111 points (546, 57A).... He left Sioux Falls tied for fourth in franchise history in career points and fourth in career goals... Suess participated in the 2014 USHL All-Star Game.

WJAC GOLD

While playing in the USHL in 2013-14, Suess was selected to play for Team USA at the World Junior A Challenge... He was an alternate captain and helped the USA win gold after tallying three points (26, 1A) in four games... He was teammates on that team with fellow Jets forward Kyle Connor.







AHL STATS

1				Reģu	lar Sea	son				Playo	ffs			
Season	Team-		Lge	GP	G	Α	Pts	PIM	+/-	GP	G	· A	Pts	PIM
2017-18	Manitoba Moose	-	AHL .	6	. 1	1	,5	. 2	.5	-3.	.0.	1	1	0.
2018-19	Manitoba Moose		AHĒ: -	26	8	4	12	.6	-3	` `	-	-	15.	"
en Harris	AHL Totals	. 7	4	32	9	5	14	8.	-1.	3	0	, 1	1	. 0

AHL CAREER HIGHS

Penalty Minutes: 6 (2018-19)
Plus/Minus: +2 (2017-18)
Shots: 38 (2018-19)

BORN MARCH 17, 1994 FOREST LAKE, MINN, USA

Points: 12 (2018-19)

HT 6'0" WT 199 S L

DRAFTED
WINNIPEG
5TH ROUND
129TH OVERALL
2014 NHL ENTRY DRAFT

ACQUIRED DRAFTED

OTHER PRO / AMATEUR STATS

				Regu	ııaı əea	SUII				Playu	15		3、 数:	
	Season	Team	Lge	GP.	G	Α	Pts	PIM	+/-	GP	G	Α	Pts	PIM
	2012-13	Sioux Falls Stampede	USHL	-62	32	28	60,	. 60	30	10	1	. 3	4	7
	2013-14	Sioux Falls Stampede	USHL	53	.22	29	51	43	19	.3	2	. 1	∵3.	4
	2014-15	Minnesota State U - Mankato	WCHA	. 37	9	19	28	21	17	-	· -	-		
	2015-16	Minnesota State U - Mankato	WCHA	41	14	11	25	43 .	7	-	-	- '		2.15
Ì	2016-17	Minnesota State U - Mankato	WCHA	39	12	19	31	38	- 3	-	-	-	'	-
	2017-18	Minnesota State U - Mankato	WCHA	40	22	21	43	53	. 18		-		-	- '

CAREER HIGHLIGHTS / TRIVIA

- Started the 2018-19 season by scoring five goals in his first six games
- · Scored his first professional goal with Manitoba (AHL), March 31/18 vs. Toronto
- Made his professional debut with Manitoba (AHL), March 28/18 vs. Rockford
- Finalist for the Hobey Baker Award (NCAA Top Collegiate Player) in 2017-18
- Named the 2018 WCHA Player of the Year, selected for the WCHA First All-Star Team and named to the NCAA West First All-American Team
- · Named to the 2017 WCHA Second All-Star Team
- WCHA Champion in 2014-15 with Minnesota State Univ. (Mankato)
- Was named to the 2014-15 NCAA (WCHA) All-Rookie Team with 28 points (9G, 19A) in 28 games.
- · Was selected for the 2013-14 USHL All-Star Game after scoring 51 points (22G, 29A) in 51 games.
- · Won a gold medal at the 2013 World Junior A Challenge Gold Medal with Team USA as an alternate captain.
- · Was drafted in the fifth round, 61st overall, in the USHL Entry Draft by Sioux Falls

FORWARD #13 PLAYER PROFILE



NHL DEBUT

Vesalainen played his first NHL game on Oct. 4/18 in St. Louis against the Blues and ended up registering his first NHL point with an assist on Brandon Tanev's goal at the 11:05 mark of the 3rd period in the Jets 5-1 win... The Finnish forward became the eighth player selected in the first round by the Jets since relocation to play in the NHL.

WINNING THE 'SHIP

WAW AWAW

Vesalainen was loaned from HPK to Karpat during the 2017-2018 season, which gave him the opportunity to participate in the Finnish Liiga post-season... Winnipeg's first round pick (24th overall) in the 2017 NHL Draft - played all 18 playoff games for Karpat, recording eight points (46, 4A) to help them win the championship.

WEARING THE SUOMI SWEATER

Vesalainen was born in Helsinki, Finland and he has represented his birth country in multiple international tournaments, including Under-17, Under-18, and World Junior Championships... Vesalainen put up six points (26, 4A) to co-lead the Finns at the 2018 IIHF World Junior Championship in Buffalo, New York... Despite his impressive play, Finland lost out to the Czech Republic in the quarterfinals.

EARNING THE SPOTLIGHT

Vesalainen chose a great time to play an incredible tournament when he stole the show at the 2017 IIHF World Under-18 Championship in Slovakia... That tournament took place just two months before the 2017 NHL Draft and an MVP and tournament All-Star performance helped Vesalainen become a first round pick (24th overall) by the Jets... He led the tournament in goals (6) and points (13) as Finland took home the silver medal.







AHL STATS

Regular Season **Playoffs** GP Pts Season Team GP 2018-19 Manitoba Moose AHL AHL Totals 186 18 61 79 243

ahl Careek

Plus/Minus: -1 (2018-19) Shots: 31 (2018-19)

Games Played: 22 (2018-19) Goals: 4 (2018-19)

Assists: 9 (2018-19) Points: 13 (2018-19)

BORN JUNE 1, 1999

HELSINKI, FINLAND

HT 6'4" WT 228 C L

DRAFTED WINNIPEG **1ST ROUND** 24TH OVERALL 2017 NHL ENTRY DRAFT

ACOUIRED DRAFTED

NHL STATS

		100	ďς,		Regul	ar Se	ason				Playo	ffs		5.8	
Season	Team	1.1	45	Lge	GP.	G	Α	Pts	PIM	+/-	GP	G	Α	Pts	PIM
2018-19	Winnipeg Jets	1,4%	5	NHL	5	0	1	1 .	√ 0	0	-	-	-	₩.	-
e de la companya de l	NHL Totals			V	132	2 .	- 17	19	90	-10	14	- 0	0	. 0	6

OTHER PRO / AMATEUR STATS

	2.00	100		Regu	ılar Se	eason				Playo	ffs			, T
Season	Team		Lge	GP	G	Α.	Pts	PIM	+/-	GP	G	Α	Pts	PIM
2015-16	Frolunda, HC	3	SweHL	19	1	1	2	0	3*	5 ,	0	.0	- 0	5
2016-17	Frolunda HC		SweHL .	26	- 1	. 5	6	. 5	-1	1	. 0	Ö	0	0
2016-17	HPK Hameenlinna		SM-liiga	9	1.	. 0	1	0	-1		-			-
2017-18	HPK Hameenlinna	10 July 1	SM-liiga	44	19	20	39	6	0		- 4	7	-	
2017-18	Karpat		SM-liiga	5	3	1,.	- 4	· · 0	1	18	4	4	8	14
2018-19	Jokerit Helsinki		KHL	31	. 6	- 11	17	0	3	6 .	1	0 🐇	1	2 🦩

CAREER HIGHLIGHTS / TRIVIA Scored his first two AHL goals with Manitoba, Nov. 10/18 vs. Grand Rapids

- Tallied an assist in his NHL debut with Winnipeg, Oct. 4/18 at St. Louis
- Won 2018 SM-liiga Championship with Karpat, with eight points (4G, 4A) in 18 playoff games
- Led the SM-liiga in power play goals with 14 in 2017-18
- Participated in the 2017 and 2018 IIHF World Junior Championship with Finland
- Won a silver medal with Finland at the IIHF World U18 Championship, named tournament MVP, Best Forward, All-Star Team, while leading the tournament in goals (6) and points (13)
- Won 2017 Champions Hockey League Title with Frolunda HC
- Won 2016 IIHF World U18 Championship gold medal with Finland
- Won 2016 Swedish Hockey League Championship with Frolunda HC



VETERAN NHL'ER

WAW AWAW

White appeared in 313 NHL games during his career, reaching the 300-game plateau on March 9/17 as a member of the Minnesota Wild at Tampa Bay... In addition to suiting up for the Wild, White spent time with the Montreal Canadiens, Philadelphia Flyers and Arizona Coyotes... The former third round draft pick also has 234 AHL contests under his belt with the Hamilton Bulldogs, Lehigh Valley Phantoms, San Diego Gulls and Iowa Wild.

HITTING 250

Forward Ryan White played his 250th AHL game on March 15/19 against Texas... The veteran made his AHL debut Oct. 10/08 with the Hamilton Bulldogs against the Moose, scoring his first AHL goal the following evening against Manitoba... The Brandon, Man. product had 101 points (426, 59A) in his first 250 games, including a career high of 34 points (176, 17A) in 2009-10.

WELCOME BACK MR. WHITE

After missing more than three months due to injury during the 2018-19 season, Ryan White made sure his presence was felt upon return... In his first game back, on March 9/19, White's first goal as a member of the Moose turned out to be the game winner in a 3-1 victory against Rockford... Later in that same homestand, White scored in back-to-back matchups against San Diego while also adding an assist in the second game.

HARD TO PLAY AGAINST

Between the AHL and NHL, White has 996 regular season penalty minutes to his name, and 150 more in 57 playoff games... As a part of those nearly 1,000 penalty minutes are 62 fighting majors throughout his career.









Games Played: 80 (2008-09)

Goals: 17 (2009-10)

Assists: 18 (2008-09)

Points: 34 (2009-10)

BRANDON, MAN, CAN HT 6'0" WT 197 S R

DRAFTED MONTREAL **3RD ROUND** 66TH OVERALL 2006 NHL ENTRY DRAFT

> ACQUIRED **TRYOUT, 2019**

AHL STATS

*					Regu	ılar Se	ason				Playo	ffs			6.00
Season	Team			Lge	GP	G	Α	Pts	PIM	+/- "	GP	G	· A	Pts	PIM
2008-09	Hamilton Bulldogs			AHL .	80	. 11	18	29	.68	10	6	. 3 .	1	4	9.
2009-10	Hamilton Bulldogs			AHĒ -	62	17	17	34	173	9	-19	4	5	9 .	47
2010-11	Hamilton Bulldogs			AHL	33	3 😕	9	12	. 77	-5	. 13	2	6	8	37
2011-12	Hamilton Bulldogs			AHL	4	- 4	1	5,.	26	2	77	- '	·	-	h = 15
2014-15	Lehigh Valley Phantoms			AHL	11 -	1	5.	3	. 39	-3	-		· -	-	-
2017-18	San Diego Gulls			AHĹ	21	3	6 🖟	9	52	.4	-1-		-		= [
2017-18	Iowa Wild			AHL '	23 -	2	- 6	8	57	-9		-	-		,
2018-19	Manitoba Moose			AHL	27	- 5	2	,7	57	-4					
100		À		3						100					
	AHL Totals		¥		261	46	61	107	549	4	38	. 9	12	21	. 93

ahl Career i

Plus/Minus: +10 (2008-09) Shots: 110 (2009-10)

NHL STATS

A A	1000			кеди	ıar 5ea	ISON			100	Playo	TTS			
Season	Team		Lge	GP	G	Α	Pts	PIM	* +/-	GP	G	Α-,	Pts	PIM
2009-10	Montreal Canadiens		NHL	. 16	0 .	5	, 2	16	-6	V				-
2010-11	Montreal Canadiens	180	NHL	27	2	3	5	38	5	. 7	0	0	0	2
2011-12	Montreal Canadiens		NHL '	20	0	3	3	61	-7	-	_	172	. · = .	6 E .
2012-13	Montreal Canadiens		NHL	26	. 1	0, '	1	67	1	. 3	1:	0	1	23
2013-14	Montreal Canadiens	4	NHL	52	. 5	4	6	50	-8		21		-	-
2014-15	Philadelphia Flyers		NHL	34	. 6	.6	12 .	30	4 -	- 1		1		
2015-16	Philadelphia Flyers		NHL	73	11	5	16	101	-9	. 6	1	0	1	28
2016-17	Arizona Coyotes		NHL *	46	7	6, -	13	70 -	-8	'		5 40		
2016-17	Minnesota Wild		NHL	19 *	2	1,.	- 3	. 14	8	3.	0	0	0	4
	化二氯甲基甲基		*					45	100	100		14		
4.0	NHI Totale	100		313	21	30	61	11/17	-36	10	2	U,	2	57

OTHER PRO / AMATEUR STATS

	A			Regul	ar Se	ason			-	Playo	ffs				
Season	Team		🚣 Lge	GP	G	Α	Pts	PIM	+/-	GP	G. ·	Α	Pts	PIM	
2004-05	Calgary Hitmen		WHL	63	. 9	14	23	95	5	12	5	1	3	26	
2005-06	Calgary Hitmen	454	. WHL	72	20	33	53	121	10	13	3 -	4	. 7	18	
2006-07	Calgary Hitmen		WHL	.72	34	55	89	97	23	18.	6	8 -	14	36	
2007-08	Calgary Hitmen	100	WHL	68	28	44	72	98	24	16	6	11.	- 17	8	

CAREER HIGHLIGHTS / TRIVIA Played his 250th AHL game with Manitoba, March 15/19 vs. Texas

- Played his 300th NHL game with Minnesota, March 9/17 at Tampa Bay
- Recorded an assist in his NHL debut with Montreal, Nov. 5/09 at Boston
- Made his professional debut with Hamilton (AHL) against Manitoba, Oct. 10/08
- Named to the 2008 WHL Eastern Conference Second All-Star Team with 72 points (28G, 44A) in 68 games
- Won gold medal at the 2004 World U17 Hockey Challenge with Team Canada West





ALL TIME RECORDS

	- 1		100		100							9.12			
	-		. 3						REC	ORD BY	/ SEAS	ON	300	A	The second second
SEASON	GP		W		L		OTL	T/SOL	PTS	PCT	GF	GA	PIM	DIV. FINISH	PLAYOFF RESULT
1996-97	, 85		. 32		40		-,	10	74 -	0.451	262	300	1946	5th Midwest	DNQ
1997-98	. 82	à	.39		36	$\hat{\chi}^{(1)}$	-	. 7	85	0.518	269	254	2017	4th Midwest	Lost Conf QF
1998-99	82		47		51		-	14	108	0.659	269	236	1922	2nd Midwest	Lost Conf SF
1999-00	82	١,	37	4.4	-31		1 -,	. 14 .	88	0.537	227	237	2058	5th West	Lost Conf QF
2000-01 /	82		39		31		3	9	90	0.549	555	230	1771 .	3rd West	Lost Conf Final
2001-02	80		39		33		4 -	4	86	0.538	270	260	1921	4th Canadian	Lost Conf QF
2002-03	80		37		33		5	. 8	84	0.525	229	228	1405	2nd Canadian	Lost Conf SF
2003-04	. 80		32		35		2	. 11	. 77	0.481	214	232	1394	6th North	DNQ
2004-05	80		44		26		3	7	Å 98 °	0.613	243	210	1799	3rd North	Lost Conf Final
2005-06	80		. 44		24		7	5	100	0.625	243	217	1910	3rd North	Lost Conf SF
2006-07	80	÷	45		23	4	7	, 5	102	0.638	232	201	1489	1st North	Lost Conf SF
2007-08	80		46		27		3	4	99	0.619	236	197	1371	3rd North	Lost Conf QF
2008-09	80		50		23		1	6	107	0.669	239	188	1377	1st North	Lost Calder Cup
2009-10	80		40	Ÿ.	33	4	5	2	87	0.544	204	535	1509	4th North	Lost Conf QF
2010-11	80		. 43		30		1	6	93	0.581	220	210	1102	3rd North	Lost Conf SF
2011-12*	76		43		25	10	5	. 3 .	94	0.618	240	216	1047	1st Atlantic	Lost Conf Final
2012-13*	76		35		36		3	5	72	0.474	195	237	1241	5th Atlantic	DNQ
2013-14*	v 76		46		23		. 5	5	- 99	0.651	258	207	1318 🕯	2nd Atlantic	Lost Calder Cup
2014-15*	76		32		33		9	., 5	75	0.493	183	235	1215	5th Atlantic	DNQ
2015-16	76		26		41	ψ.	4	5	61	0.401	. 180	250	1077	7th Central	DNQ .
2016-17	76		29	Ä,	37		5	, 5	68	0.447	197	. 242	1113	7th Central	DNQ
2017-18	76		42		26	4	4	4	. 92	-0.605	253	198	1120	. 3rd Central	Lost Conf SF
2018-19	76 -		39		30		5	. 2	85	0.559	197	219	1050	5th Central	DNQ
AHL TOTAL	1408		709		538		72	89	1579	0.561	4033	3979	24458	1 Sec. 1	
TOTAL	1818	4	903		697		75	143	2024	0.557	5282	5236	34172		

HUME	BECUBU	RV SEASON

ROAD RECORD BY SEASON

	SEASON	GF)	W	L	. (DTL	T/SOL	PTS	PCT		SEASON		GP	W.	L	· OTL	T/SOL	PTS	PCT	
	1996-97	41	. 19	19	19		-, -	. 3	41.	0.500	200	1996-97		41	13	21		7 7	33	0.402	
	1997-98	. 41		21 -	16		-	. 4	46	0.561		1997-98		41	18	50		3	39	0.476	
	1998-99	41	4.	24	11		- "	6	54	0.659		1998-99	5	41	23	10		8	54	0.659	4
	1999-00	41		55 .	9.,		3	10	54	0.659	Sec. 188	1999-00	ų.	41	15	22		. 4	34	0.415	
	2000-01	41		55	16		0	.3	47	0.573		2000-01		41	17	15	3	6	43	0.524	
	2001-02	40		20	16		5	-2	44	0.550		~2001-02		40	19	.17	. 2	- 5	42	0.525	
	2002-03	40	ſ, j.	22	14.		0	4	48	0.600		5005-03		40	15	19	2	4	36	0.450	
	2003-04	40		18	15	٠,	0	7 .	43	0.538		2003-04		40	14	50	. 5	4	34	0.425	
	2004-05	40		55	. 14		1	3 .	48	0.600		2004-05		40	55	12	2	.4.	50	0.625	
	2005-06	40		24	12		2	. 2	52	0.650		2005-06		40	20	12	5	3	48	0.600	
	2006-07	40		25 .	10	4	3	2	55	0.688		2006-07		40	50	. 13	. 4	3	47	0.588	
	2007-08	40		-53	13		1	3 .	50	0.625		2007-08		40	23	14	2	1	49	0.613	
	2008-09	40	-	25 ·	13		0	2	52	0.650		2008-09		40	25	10	1	4	55.	0.688	
	2009-10	40		55	14		3	1	48	0.600		2009-10		40	18	19	2	i i ,	39	0.487	
	2010-11	40		23	15		-1	1	48	0.600		2010-11		40	50	15	0	5	45	0.563	
	2011-12*	38		50 .	15		3	. 0	43	0.566		2011-12*		38	23	10	2	3 .	51	0.671	
	2012-13*	38		13	19		3	3	32	0.421		2012-13*		38	19	. 17	. 0	5	40	0.526	
	2013-14*	38		23	10		5	3	51	0.671	4	2013-14*	5	38	. 23	. 13	0	2	48	0.632	
	2014-15*	.38		18	15		5	0	41	0.539	1.5	2014-15*		38	14.	18	4	5	34	0.566	
	2015-16	38		16	17		2	3	. 37	0.487		2015-16		38	10	.24	2	5	24	0.316	
	2016-17	38		15	17	**	3	3	36	0.474		2016-17		38	14	50	2	.2	32	0.421	
š	2017-18	38		17	17		5	- 2	38	0.500		2017-18		38	25	9 .	. 5	2	54	0.711	
	2018-19	38		25	11		1	1	52	0.684		2018-19	1.	38	14	19	4 .	1	.33	0.434	
	AHL TOTAL	66	6	356	242		29	39	780	0.586		AHL TOTAL	. 7	666	324	263	34	45	727	0.546	
1	TOTAL	87	1	464 .	313	100	29	65	1022	0.587		TOTAL -		871	410	351	37	73	930	0.534	

^{* -} Statistics accumulated while playing as the St. John's IceCaps

ALL TIME RECORDS

	4 1	WEE IT	VIL. IXI	LOUND	<u>J.</u>	-	5 1 1 1 1 1 1 1 1 1 1 1 1 1 1 1 1 1 1 1	2.0	A
at the second		RECORD BY	GENER/	AL MANAGI	R	100	1		
GENERAL MANAGER	SEASON		GP	. W	1	OTL	T/SOL	PTS	PCT
Jean Perron	1996-97		50	16	26 🐍	0	8	. 40	0.400
Randy Carlyle	1997-02		408	201	152	7	48	457	0.560
Craig Heisinger	2002-11, 2011-15*, 20	15-present	1328	670	504	68	85	1493	0.562
	Kalifornia (Kalifornia)				100				
	1. 878 But 1. 1. 1.	RECORD	BY HEA	D COACH				- S.	A 194
COACH	SEASON	<u> </u>	GP.	W	L	OTL	T/SOL •	PTS	PCT
Jean Perron	1996-97	1000	- 50	- 16	26	0,.	8	. 40	0.400
Stan Smyl	2001-04		240	108	101	8	4. 53	247	0.515
Randy Carlyle 🧀 🧍	1997-01, 2004-05	347 TA	440	555	159	. 6	53	503	0.572
Alain Vigneault	2005-06	100	- 80	44	24	7,	. 5	100	0.625
Scott Arniel	2006-10	500	320	181	106	16	17	395,	0.617
Claude Noel	2010-11		80	.43	30	· 1	6	93	0.581
Keith McCambridge	2011-15*, 2015-16		380	179	158	23	20	401	0.528
Pascal Vincent	2016-present		- 558	110	92	14	11.	245	0.537
Salar Salar				4.0	190				$x \in \mathcal{X}$
10	1.2	RECORD	BY TEAM	I CAPTAIN		- 5	100		
TEAM CAPTAIN	SEASON		GP	W	L	OTL	T/SOL	PTS	PCT
Brian Chapman	2001-03		160	76	66	6	12	170	0.531
Dallas Eakins	2003-04		80	32	35	2	. 11	. 77	0.481
Mike Keane	2005-10	100	400	. 225	130	23	55 📜	495	0.619
Nolan Baumgartner	2004-05, 2010-11	and Artist	160	87	56	4-	13	191	0.597
Jason Jaffray	2011-15*	100	304	153	117	. 19	15	340	0.559
John Albert	2015-16		76	26	41	4	. 5	61	0.401
Patrice Cormier	2016-18	and the	152	71	62	9	9 '	160	0.526
Peter Stoykewych	2018-present	and the	76	39	30 -	->5 🐰	. 2	85 😽	. 0.559

SPECIAL TEAMS RECORDS

_		2	-	42.4		4-74	. = / \ \ \ \ \ \ \ \ \ \ \ \ \ \ \ \ \ \					4.5	
		7 . 7	Н	OME	1 428	POWE		Y SEASON ROAD		Miles Alexandria	Ove	rall	7 1 7 2 %
SEASON		ADV	PPGF	PCT	% RANK	ADV	PPGF	PCT%	RANK.	ADV	PPGF	PCT%	RANK
1996-97		215	41	19.	1 9/19	184	- 29	15.8	9/19	. 399	70	17.5	8/19
1997-98		235	43	18.	3 8/18	211	. 30	14.2	14/18	446	73	16.4	13/18
1998-99	\mathcal{F}	217	. 45	20.	7 3/16	. 222	_ 39	17.6	6/16	439	84	19.1	3/16
1999-00		203	33	16.	3 5/13	. 234	32	13.7	8/13	437	65	14.9	7/13
2000-01		191	31-	16.	2 9/11	211	31	14.7	7/11	402	62	15.4	8/11
5001-05		217	41	. 18.	9 10/27	192	. 26	13.5	22/27	409	67	16.4	14/27
5005-03		555	37	16.	7 14/28	225	., 4 38	16.9	12/28	447	75	16.8	14/28
2003-04		225	28	12.4	4 24/28	204	33	16.2	7/28	429	61	14.2	18/28
2004-05		203	. 37	18.	2 7/28	505	36	17.8	3/28	405	73 -	18.0	5/28
2005-06		251	44	17.5	5 16/27	267	45	16.9	15/27	518	89	17.2	16/27
2006-07	14	558	40	17.5	5 13/27	245	36	14.7	21/27	473	76	16.1	18/27
2007-08	1,3	186	. 34	18.	3 9/29	505	* 35	17.3	13/29	388	69	17.8	11/29
2008-09		182	25	13.	7 26/29	201	38	18.9	9/29	383	63	16.4	15/29
2009-10		169	-21	12.4	4 28/29	181	29	16.0	17/29	350	50	14.3	27/29
2010-11		505	38 -	18.	8 13/30	. 172	17	9.9	30/30	374	55	14.7	26/30
2011-12*		186	-36	19.	4 10/30	169	37	21.9	3/30	355	73	20.6	3/30
2012-13*		183	29	15.8	8 21/30	199	34	17.1	12/30	382	63	16.5	18/30
2013-14*		180	29	16.	1 23/30	505	40	19.8	8/30 🤐	385	69	18.1	13/30
2014-15*		133	19	14.3	3 23/30	165	29	17.6	13/30	298	48	16.1	19/30
2015-16		142	31	21.5		151	. 19	12.6	26/30	293	50	17.1	12/30
2016-17		151	29	19.	2 13/30	157	29	-18.5	10/30	308	58 .	18.8	13/30
2017-18		163	34	20.	9 3/30	149	31	20.8	3/30	312	65	20.8	2/30
2018-19		148	27	18.	2 19/31	146	. 22	15.1	26/31	294	49	16.7	26/31

^{* -} Statistics accumulated while playing as the St. John's IceCaps



PENALTY KILL BY SEASON

			•		I EII/II	NATED DI	OLAGOIT				
		100	HON	ΛE	1.5	RC	DAD	4		Overall	
	SEASON	ADV	PPGA	PCT%	RANK AD	/ PPGA	PCT% R	ANK	ADV P	PGA PC1	% RANK
	1996-97	195	38 🐣	80.5	18/19 192	32	83.3	8/19	387	70 81.	9 12/19
	1997-98	215	34	84.2	8/18 210	36	82.9	8/18	425	70 83	5 8/18
	1998-99	190	36	81.1	13/16 199	34	82.9	5/16	389	70 82.	0 10/16
	1999-00	201	-26	87.1	5/13 234	41	82.5 1	.0/13	435	67 84	6 7/13
	2000-01	196	28	85.7	6/11 232	2 37	84.1	4/11	428	65 84	8 5/11
	2001-02	200	38	81.0	26/27 193	32	83.4 1	4/27	393	70 82	2 20/27
١	2002-03	180	31	82.8	51/58 508	3 , 41	80.3 2	3/28	388 -	72 81.	4 23/28
	2003-04	170	26	84.7	19/28 186	36	80.6	5/28	356	62 82.	6 23/28
	2004-05	171	27 😉	84.2	50/58 514	35	83.6 1	4/28	385	62 83.	9 18/28
	2005-06	555	38	82.9	14/27 260	38	85.4	2/27	482	76 84	.2 . 6/27
	2006-07	194	16	91.8	1/27 212		87.7	2/27	406	42 - 89	,
	2007-08	181	. 55	87.7	3/29 191	. 39		6/29	372	61 83	
	2008-09	177	. 24	86.4	6/29 198			6/29		54 85.	
	2009-10 🕌	169	58	83.4	18/29 198	34		2/29	361	62 82.	
	2010-11	158	25	84.2	11/30 175	23		2/30	333	48 85	and the second second
	2011-12*	143	. 32	77.6	29/30 171		The second secon	2/30		54 82.	1 4 4 1 1 1 1 1 1 1 1 1 1 1 1 1 1 1 1 1
	2012-13*	162	34		29/30 170			0/30		65 80	
	2013-14*	-160	26	83.8	15/30 174			8/30		55 83	
	2014-15*	110	21	85.5	10/30 141			0/30		60 79.	
	2015-16	146	32	78.1	30/30 159			8/30		61 80	
	2016-17	154	33		26/30 175	- A		9/30	5.6	75 77.	
è	2017-18	165	30	81.8	22/30 . 178			9/30		58 83	
	2018-19	150	26	82.7	11/31 163	29	82.2 1	12/31	313	55 82	4 8/31

SHORTHANDED GOALS FOR/AGAINST BY SEASON

	di ina ang tanggan ang tan		SHUKI HANDED OF	JALO FUK/AUAINO I	DI SEASUN		
	SEASON	GP	SHGF	RANK	SHGA	RANK	
	1996-97	82	10	11/19	10	6/19	
	1997-98	82	5	17/18	8	6/18	
١	1998-99	82	4	16/16	5.5	2/16	
	1999-00	82	4	13/13	. 5	1/13	
	2000-01	. 82	13	4/11	8.	4/11	
	2001-02	80	16 %	4/27	13	23/27	
	2002-03	, 80	s, s, 12,	12/28	11	11/28	
	2003-04	80	- 9	13/28	12	22/28	
	2004-05	80 -	*, * .4	26/28	8	13/28	
	2005-06	80	13	12/27	14	19/27	1.5
	2006-07	80	6	25/27	13	15/27	
	2007-08	80	. 8	20/29	. 10 .	16/29	
	2008-09	80	9	14/29	5	2/29	71
	2009-10	80	6	22/29		11/29	100
	2010-11	80	9 ;	13/30	6	4/30	5
ď	2011-12*	76	9	8/30	8	16/30	
	2012-13*	76	9	8/30	10	21/30	
	2013-14*	76	- 11	4/30	16	29/30	
	2014-15*	. 76	. 8	8/30	4	2/30	
	2015-16	76	6	23/30	8	11/30	
	2016-17	. 76,.	6	26/30	9	20/30	
	2017-18	76	10	9/30	12	28/30	
	2018-19	76	4	28/31	. 10	24/31	

^{* -} Statistics accumulated while playing as the St. John's IceCaps



SINGLE-SEASON TEAM RECORDS

	INGLE-SEASON II	EAW RECORDS	$\langle A_{ij} \rangle = \langle A_{ij} \rangle$
	TOTAL	НОМЕ	AWAY
Most wins:	50 (2008-09)	25 (2006-07 & 08-09)	25 (08-09 & 17-18)
Most points:	108 (1998-99)	55 (2006-07)	55 (2008-09)
Most losses:	41 (2015-16)	19 (1996-97 & 12-13)	24 (2015-16)
Most ties:	11 (2003-04)	7 (2003-04)	4 (02-03 & 03-04)
Most overtime losses:	9 (2014-15)*	,5 (2014-15)*	5 (2005-06)
Most shootout losses:	14 (1998-99 & 99-00)	10 (1999-00)	8 (1998-99)
Most shutouts:	8 (2005-06 & 06-07)		
Most goals:	270 (2001-02)	149 (1997-98)	133 (2017-18)
Most goals against:	300 (1996-97)	144 (1996-96)	156 (1996-96)
Most penalty minutes:	2058 (1999-00)	State of the state of	Salar Salar
Most power play goals:	89 (2005-06)	45 (1998-99)	45 (2005-06)
Most power play goals against:	76 (2005-06)	38 (three times)	42 (2016-17)
Most shorthanded goals:	16 (2001-02)		
Most shorthanded goals against:	16 (2014-15)*	and the second s	
Fewest wins:	26 (2015-16)	13 (2012-13)*	10 (2015-16)
Fewest points:	61 (2015-16)	32 (2012-13)*	24 (2015-16)
Fewest losses:	21 (1998-99)	9 (1999-00)	9 (2017-18)
Fewest overtime losses:	1 (2008-09 & 10-11)	O (five times)	O (three times)
Fewest shootout losses:	2 (2009-10 & 14-15*)	0 (2011-12 & 14-15)*	1 (2007-08 & 09-10)
Fewest shutouts:	1 (1996-97)		
Fewest goals:	180 (2015-16)	88 (2014-15)*	78 (2015-16)
Fewest goals against:	188 (2008-09)	90 (2008-09)	88 (2017-18)
Fewest penalty minutes:	1047 (2011-12)*		
Fewest power play goals:	48 (2014-15)*	19 (2014-15)*	17 (2010-11)
Fewest power play goals against:	42 (2006-07)	16 (2006-07)	22 (2011-12)*
Fewest shorthanded goals:	4 (four times)		
Fewest shorthanded goals against:	4 (2014-15)*	San All Control	
Best power play percentage:	20.8% (2017-18)	21.8% (2015-16)	21.9% (2011-12)
Best penalty kill percentage:	89.7% (2006-07)	91.8% (2006-07)	87.7% (2006-07)
* - Ctatistics assumulated while residence to	ha Ct. Jahria TagCana		

^{* -} Statistics accumulated while playing as the St. John's IceCaps



SINGLE-GAME TEAM RECORDS

Most decisive win:

Most decisive shutout win:

Most decisive loss:

Most decisive shutout loss:

Most goals:

Most goals at home:

Most goals on road:

Most goals, both teams:

Most goals against:

Most goals against at home:

Most goals against on road:

Most penalty minutes:

Most penalty minutes, opponent:

Most penalty minutes, both teams:

Most power play goals:

Most power play goals against:

Most shots on goal:

Most shots on goal at home:

Most shots on goal on road:

Most shots on goal, both teams:

Most shots against:

Most shots against at home:

Most shots against on road:

Fewest penalty minutes:

Fewest penalty, minutes, opponent:

Fewest penalty minutes, both teams:

Fewest shots on goal:

Fewest shots on goal at home:

Fewest shots on goal on road:

Fewest shots on goal, both teams:

Fewest shots against:

Fewest shots against at home:

Fewest shots against on road:

7 goals - seven times, last 11/28/2017 at Rockford, 8-1W

7 goals - twice, last 5/17/1999 vs. Las Vegas, 7-0W

9 goals - 12/6/2015 @ Toronto, 0-9L

9 goals - 12/6/2015 @ Toronto, 0-9L

10 - 12/27/2000 vs. Detroit. 10-3W

10 - 12/27/2000 vs. Detroit 10-3W

8 - twice, last 11/28/2017 at Rockford, 8-1W

15 - twice, last 4/4/2014 vs. Springfield, 7-8 OTL*

9 - twice, last 12/6/2015 @ Toronto, 0-9L

8 - twice, last 1/25/2003 vs. Hamilton, 5-8L

9 - twice, last 12/6/2015 @ Toronto, 0-9L

113 - 12/4/1996 vs. Orlando, 3-7L

109 - 12/20/1998 vs. Las Vegas, 4-2W

221 - 12/20/1998 vs. Las Vegas, 4-2W.

5 - 1/31/2014 vs. Portland, 7-4W*

5 - 12/14/2005 vs. Syracuse, 4-7L

52 - twice, last 12/29/2000 vs. Kansas City, 5-4W

52 - twice, last 12/29/2000 vs. Kansas City, 5-4W

50 - 2/2/2018 at Rockford, 4-30TW

92 - 11/27/1996 vs. Houston. 2-3L (HOU: 49 - MTB: 43)

54 - twice, last 4/4/2004 vs. St. John's, 5-5T

54 - twice, last 4/4/2004 vs. St. John's, 5-5T

53 - 11/15/2005 at Grand Rapids, 4-5 SOL

O - three times, last 3/6/2015 vs. Albany, 2-1 OTW*

0 - 12/12/2015 vs. Milwaukee 3-2 W

2 - three times, last 3/6/2015 vs. Albany, 2-1 OTW*

12 - five times, last 12/10/2006 vs. Peoria, 3-0W

12 - three times, last 12/10/2006 vs. Peoria, 3-0W

12 - twice, last 4/14/2001 at Kansas City, 5-4W

31 - 3/9/2008 at Hamilton, 3-1W (MTB: 17 - HAM: 14)

9 - 3/6/2004 vs. Syracuse, 0-1L

9 - 3/6/2004 vs. Syracuse, 0-1L

13 - 4/12/2018 at Cleveland, 4-0W

^{* -} Statistics accumulated while playing as the St. John's IceCaps

SINGLE-PERIOD TEAM RECORDS

Fastest opening goal for: 0:11 - Michael Grabner @ Toronto 2/17/2010

Fastest opening goal for at home: 0:12 - Eric O'Dell, vs. Toronto 1/12/13*

Fastest opening goal against: 0:10 - Tim Bergland @ Chicago 11/23/1996

Fastest opening goal against at home: 0:16 - AI Conroy vs. Houston 2/7/1999

Fastest two opening goals for: 1:22 - Doug Doull (0:38) & Corey Spring (1:22) @ Kansas City , 12/08/09

Fastest two opening goals against: 1:16 - Alan Letang (0:28) & Dave Roberts (1:16) vs. Michigan, 04/09/99

Fastest goal from start of period: 0:07 Curt Bowen in 2nd period vs. Utah 3/21/1999

Fastest goal against from start of period: 0:05 Nikita Filatov in 2nd period vs. Syracuse 11/8/2008

Fastest two goals for: 0:07 - Twice, most recently Jason Jaffray (0:43) & Lee Goren (0:50), 1st period vs. Omaha,

2/14/2007

Fastest two goals against: 0:03 Pontus Aberg (19:27) & Zac Larraza (19:30) in 3rd period @ Milwaukee 12/19/2015

Fastest two goals both teams: 0:07 Bob Nordella (5:59) & Pat Kavanaugh (6:06) in 1st period vs. Chicago 1/23/2002

Fastest three goals both teams: 0:41 Martin Lojek - Rochester (11:23); Greg Jacina - Rochester (11:35); Brad Moran - Manitoba

(12:04) in 3rd period 2/23/2007

Fastest overtime goal: 0.18 Scott Thomas @ Houston 11/3/2000

Fastest overtime goal against: 0:08 Mike Ribeiro vs. Milwaukee 3/4/17

Fastest two shorthanded goals for: 0:49 Russ Romaniuk (4:58) & Randy Gilhen (5:47) in 3rd period vs. Quebec 12/10/1996

Most goals: 6 - Four times, most recently 2nd period vs. Cleveland 4/15/2006, 8-1 W

Most goals against 6 - 3rd period @ Houston 3/13/2011, 6-3L

Most shots on goal: 25 - 1st period vs. Cleveland 12/31/2004, 5-2L

Most shots on goal at home: 25 - 1st period vs. Cleveland 12/31/2004, 5-2L

Most shots on goal on road: 25 - 3rd period @ Las Vegas 10/6/1996, 5-3L

Most shots against: 27 - 2nd period vs. Chicago 12/19/1999, 2-1W

Most shots against at home: 27 - 2nd period vs. Chicago 12/19/1999, 2-1W

Most shots against on road: 24 - 1st period @ Chicago 12/17/1999, 6-5 SOL

Most power play goals: 3 - Seven times, most recently 1st period @ Hartford 1/3/2015, 7-3W*

Most power play goals against; 3 - Twice, most recently 1st period @ Chicago 10/24/2006, 7-4W

Fewest shots on goal: 0 - Three times, most recently 3rd period @ Chicago 3/13/2005, 5-2L

Fewest shots on goal at home: 1 - five times, most recently 3rd period vs. Manchester 12/16/2008, 4-2 W

Fewest shots on goal on road: 0 - Three times, most recently 3rd period @ Chicago 3/13/2005, 5-2L

Fewest shots against: 1 - Twice, most recently 2nd period vs. St. John's 2/16/2002, 4-3W

Fewest shots against at home: 1 - Twice, most recently 2nd period vs. St. John's 2/16/2002, 4-3W

Fewest shots against on road: 2 - Seven times, most recently 1st period @ Toronto 3/8/2008, 3-0W

^{* -} Statistics accumulated while playing as the St. John's IceCaps



INDIVIDUAL RECORDS

Most games played (season): 82 - Nine players tied

Most goals (season): 45 - Scott Thomas (1998-99)

Most assists (season): 67 - Bill Bowler (1998-99)

Most points (season): 93 - Bill Bowler (1998-99)

Most penalty minutes (season): 285 - Wade Brookbank (2004-05)

Most power plays goals (season): 16 - Three players tied, most recently Jason Jaffray (2006-07)

Most shorthanded goals (season): 6 - John Albert (2013-14)*

Most game-winning goals (season): 9 - Jason Jaffray (2006-07)

Most shots on goal (season): 288 - Greg Pankewicz (1997-98)

Best plus/minus (season): +29 - Ben Chiarot (2013-14)*

Most multi-point games (season): 27 - Bill Bowler (1998-99)

Most goals (game): 4 - Four players tied, most recently Jason Jaffray @ Chicago 10/24/2006

Most goals against (game): 4 - two players tied, most recently Jack Skille vs. Springfield 4/4/14*

Most assists (game): 5 - Brett Hauer vs. Orlando 1/22/2000

Most points (game): 6 - Greg Pankewicz (4G, 2A) vs. Milwaukee 4/9/1997

Most power play goals (game): 3 - Logan Shaw @ San Diego 11/28/2018

Most shots on goal (game): 10 - ten times, most recently John Albert vs. Toronto 2/6/16

Most penalties (game): 8 - Jason Shmyr vs. Las Vegas (4 minors, 1 major, 3 misconducts) 12/20/1998

Most penalty minutes (game): 44- Jason MacDonald @ Kansas City (2 minors, 4 misconducts) 12/31/1998

Best plus/minus (game): +6 - Chris Kontos, Scott McCrory & Greg Pankewicz @ Milwaukee 4/9/1997

Most goals (period): 3 - Five times, most recently Jozef Balej in 2nd period vs. Rochester 12/2/2005

Most assists (period): 4 - Brian Chapman in 1st period vs. Kansas City 3/4/2000

Most points (period): 4-Three times, most recently Andrew Gordon (2G, 2A) in 2nd period @ Portland 2/18/2014*

^{* -} Statistics accumulated while playing as the St. John's IceCaps

1996-97 SEASON SUMMARY (IHL)

					4	SCH	EDULI	E AND	RESULT	S			100		
	#	DATE	OPPONENT	. SC	RES	RECORD	SOG	1	# DATE	10.75	OPPONENT	SC	RES	RECORD	SOG
	1	Oct. 4	@ Milwaukee	3-4	SOL	0-0-1	27-25		42 Jan. 12		San Antonio	· 3-5	L.	15-22-5	40-25
	2	Oct. 5	@ Las Vegas	- 3-5	L.	0-1-1	48-31	100	43 Jan. 17	,	@ Quebec	4-5	SOL	15-22-6	20-38
	3 -	Oct. 6	@ Long Beach	5-3	W	1-1-1	21-29	4.5	44 Jan. 18	1	@ Chicago	3-5	L · "	15-23-6	40-40
٠.	4	Oct. 8	@ Utah	1-4	£.	1-2-1 🤜	26-26		45 Jan. 24	ļ	Las Vegas	5-6	SOL'	15-23-7	37-31
	5.	Oct. 11	Las Vegas	. 0-1	L	1-3-1	24-33	7	46 Jan. 25	i	@ Milwaukee	2-3 .	SOL	15-23-8	35-39
	6	Oct. 12	Chicago	3-1	W · ·	2-3-1	26-31		47 Jan. 28	3 5	@ Las Vegas	3-2	W* .	16-23-8	30-31
	7	Oct. 18	Quebec	1-5	L	2-4-1	38-33		48 Jan. 29	1 1	@ Kansas City	1-6	· L	16-24-8	26-36
	- 8	Oct. 20	Quebec	3-6	L.	¿ 2-5-1	27-29		49 Jan. 31		@ Quebec	3-6	1.77	16-25-8	27-29
	9 -	Oct. 23	@ Milwaukee	3-4	SOL	2-5-2	.24-42		50 Feb. 1		@ Michigan	0-1	L**.	16-26-8	21-28
	10	Oct. 24	@ Indianapolis	2-4	L	2-6-2	25-41		51 Feb. 5		Houston	4-5	SOL	16-26-9	41-27
٠	11	Oct. 26	Kansas City	4-2	. W	3-6-2	27-30		52 Feb. 7		Houston	4-3	. M*	17-26-9	34-22
	12	Oct. 27	Chicago	·, 2-3	L	3-7-2	31-35		53 Feb. 9		Milwaükee	7-1-4	W ·	18-26-9	40-34
	13	Oct. 30	Milwaukee	4-5	* L	3-8-2	36-23		54 Feb. 11		@ Quebec	3-7	L.	18-27-9	29-32
	14	Nov. 2 -	Milwaukee	3-5	72 × L	3-9-2	46-25		55 Feb. 14	ļ	Kansas City	4-2	W	19-27-9	34-37
	15	Nov. 3	Phoenix	. , 5-1	W .	4-9-2	27-32		56 Feb. 21		Cleveland	. 6-4	W	20-27-9	39-40
	16	Nov. 9	@ Long Beach	4-3	W*	5-9-2	18-48		57 Feb. 22		Cleveland	5-4	W .	21-27-9	32-29
	17	Nov. 10	@ Long Beach	4-2	W	6-9-2	27-44		58 Feb. 25	i	@ Indianapolis	4-3-	W*	22-27-9	28-29
	18	Nev. 13	Quebec	3-2	. W* .	7-9-2	21-38		59 Feb. 28	3	@ Michigan	5-2	W.	- 23-27-9	33-42
	19 -	Nov. 15	Michigan	2-3	SOL	7-9-3	34-30		60 Mar. 1		@ Fort Wayne	4-1	. W .	24-27-9	18-35
	50	Nov. 16	Michigan -	1-2	L'	7-10-3	33-35	3.0	61 Mar. 4	2	Milwaukee	7-1	W	25-27-9	32-41
	21	Nov. 21	Chicago	7-2	W	8-10-3	35-31-		62 Mar. 5		Chicago	1-2	L	25-28-9	36-38
	22	Nov. 23	@ Chicago	4-6	1 L .	8-11-3	31-39		63 Mar. 8		Las Vegas	4-2	W .	26-28-9	37-33
	23	Nov. 27	Houston	2-3	L	8-12-3	43-49		64 Mar. 9		Las Vegas	4-6	L.	26-29-9	39-40
	24	Nov. 29	San Antonio	0-4	L	8-13-3	37-40		65 Mar. 13	} •	Cincinnati	5-4	. W* '	27-29-9	39-33
	25	Dec. 4	· Orlando	3-7	. L .	8-14-3	29-35		66 Mar. 15		@ Chicago	3-2	W*	28-29-9	45-29
	26	Dec. 5	 Milwaukee 	4-5	SOL	8-14-4	21-30		67 Mar. 18	3	@ San Antonio	5-6	Ĺ	28-30-9	28-29
	27	Dec. 6	Orlando	6-3	W	9-14-4	31-30		68 Mar. 19	3	@ San Antonio	1-3	Tra-	28-31-9	29-21
ř	28	Dec. 10	@ Quebec	5-4	W*	10-14-4	27-33		69 Mar. 21		Long Beach	. 4-1	W	29-31-9	23-29
	29	Dec. 11	@ Detroit	1-8	Ly	10-15-4	25-46	100	70 Mar. 22		Long Beach	2-4	L	29-32-9	26-29
	30	Dec. 13	@ Cincinnati	5-3	SOL	10-15-5	29-38	42.4	71 Mar. 25	5	@ Las Vegas	6-3	W:	30-32-9	38-40
	31 •	Dec. 14	@ Grand Rapids	*·2-3	t L	10-16-5	29-36		72 Mar. 28		@ Phoenix	1-3	. L	30-33-9	43-25
	32	Dec. 20	Quebec	3-4		10-17-5	34-33		73 Mar. 28		@ Long Beach	. 1-4	L	30-34-9	26-41
	33	Dec. 21	@ Chicago	. 3-4	* - F	10-18-5	31-26		74 Mar. 29	3	@ Utah	2-3	SOL	30-34-10	40-21
	34	Dec. 26	@ Kansas City	4-7	L	10-19-5	23-27		75 Apr. 1		Detroit	2-7	L,	- 30-35-10	39-24
	35	Dec. 27	* Utah	6-4	. W	11-19-5	32-40		76 Apr. 2	100	@ Cleveland	4-2	W	31-35-10	45-43
	36	Dec. 29	. Michigan	1-0	W	12-19-5	. 58-53		77 Apr. 4		Kansas City	3-6	L	31-36-10 🗼	33-38
	37 .	Dec. 31	Detroit	5-3	. W	13-19-5	27-33		78 Apr. 5		@ Kansas City	1-7	J. L. 7	31-37-10	33-35
	38	Jan. 3	a Long Beach	0-4	- L	13-20-5	24-35		79 * Apr. 9		@ Milwaukee	6-1	-W	32-37-10	36-23
	39	Jan. 4	@ Long Beach	1-4	. L	13-21-5	29-37		80 Apr. 11		Chicago	3-6	· L	32-38-10	31-26
	40	Jan. 5	@ Houston	4-1	. W	14-21-5	35-42	121	81 Apr. 12		@ Chicago 🖰	0-3	Γ.	32-39-10	34-24
	41	Jan. 10	Indianapolis	- 4-3	* W*	15-21-5	37-38		82 Apr. 13	1	Kansas City	4-6	L	32-40-10	38-30
									100						

^{*}Game decided in a shootout . When two figures are given, Moose total is first

INDIVIDUAL STATISTICS

•	PLAYER 🔄	POS	GP	G	Α	PTS	+/-	PIM	SH	PCT		PLAYER	1	POS	GP	G		Α	PTS	+/-	PIM	SH	PCT
	McCrory, Scott	С	82	- 24	47	71	-1	30	159	15.1		Kimble, Darin		, RW	39	3		4	.7_	-9	115	29	10.3
	Pankewicz, Greg	RW	79	32	34	66	-14	555	251	12.7	8	Brathwaite, Fred		G-	58	1	2	5	6	. 1	2	1 -	100
	Schneider, Andy	LW	79	14	37	51	-13	142	168	8.3		Evans, Shawn	9.	D	17	2		3	5 🤄	-8	. 4	24	8.3
	Arniel, Scott	LW -	73	23	27	50	-18	-67	185	-12.4		Fearns, Kent		D.	10	. 1		4	5	-3	6	9	11:1
	Tallaire, Sean	. RW	74	21	29	50	-15	67	215	9.8		Johnson, Craig		RW	. 16	. 5		2	4	. 3 😽	38	. 6	33.3
	Gilhen, Randy	· C -	79	21	24	.45	-23	101	172	12.2		Wilson, Carey	34	C	7 - 1	0		4	4 .	-8	2	8 .	0
	Korolyuk, Alex	C	42	- 20	16	. 36	0	71	140	14.3		Tok, Chris		, D	48	0	7	4	4	-7	74	.43	0
	Kontos, Chris	LW	40	.17	18	35	9**	12	119	14.3		Mueller, Brian		D	6	/ 1		1	. 2	0	2	19	5.3
	Romaniuk, Russ	LW	46	14	13	. 27	-1	43	74	18.9		Morris, Keith		. LW	4	0		2 .	. 2	-1	0	7 .	0
	Dubois, Eric	D	80	. 8	17	25	-23	60	-152	5.3		Selmser, Sean		LW	4	0		2	5	-2	12	5	0 .
	Ricciardi, Jeff	D	81	3	22	25 -	-4	271	131	2.3		Loder, Jeff		С	-7	0		2	2	2	4	3	. 0
	DeGray, Dale	-D	44	9 -	15	24	-5	42	128	7		Paek, Jim		D	9 .	0		2	- 2	1 -	12	15	0
	Christie, Jason	RW.	34	4	12	16	-8	29	46	8.7		Seher, Kurt	- 1	D	3	O		1:	1	-3	. 2	5	0 "
	Allison, Scott	LW	42	4	12	16	-6	140	62 .	6.5		Weingartner, Rob		RW	4	0		1	1	-5	11	1	0
	Wilson, Steve	D	81	4	10	14	-3	75	112	3.6		Roy, Martin		D	22.	0		1	1	* -3	48	14	0
	Sutton, Ken	Ď	20	3 😅	10	13	-4	48-	. 54	5.6		Downey, Aaron		ŔW	2.	0		0	0	0	17	1	0
	Strachan, Wayne	C	25	- 3	10	13	-4	24	.37 -	8.1		McQuat, Jason		RW	2	0		0	0	0	0	0	0
	Stevens, Mike	LW	55	8	4	12	5	54	72	11.1		Eberle, Derek		D	3	0		0	0 .	1	. 0	0	_ 0
	Jensen, Chris	RW	16	6	4	10	-4	23	26	23.1		Moore, Dean		F	3	0		0	. 0	0	7	0	0 .
	Morin, Stephane	. C	12	3	6	9 -	-4	4	33	9.1		Duthie, Ryan		C	: 4	0		0	ď	-5	2	7 4.	0,
	Anderson, Shawn	D	17	. 5	7	. 9	-1	5,	39	5.1		Beaulieu, Corey		D	6	0		0	.0	-5	14	1	÷ 0
	Thiessen, Travis	D	25	- 0	8	8	-1	28	33	0		Riendeau, Vincent		₹G	41	-0		0	0	0	2 .	- 0	0
												4.0						•	100				

	STAT	

GOALTENDER	100	GP	. MIN	GA	GAA	W	L	T	SVS	%	SO
Brathwaite, Fred		58	2945 🖑	167	3.4	- 55	. 22	5	1528	0.901	_1
Riendeau, Vincent	2.74	41	1941	113	3.49	10	18	5	907	0.889	0
TOTALS - "		82	4920	-300	3.66	32	40	10 4	2435	0.89	1



1997-98 SEASON SUMMARY (IHL)

			1							SC	CHE	DUL	E AN	D R	ESUL	S	100	¥						
	#	DATE		OPPONENT		SC		RES	i i	RECORD) [SOG		#	DAT	Ε.	OPPONENT		SC	RES	42	RECORD		SOG
Ţ.	1	Oct. 2	7	Chicago		0-3		L		0-1-0		29-38	- 1	42	Jan. 1	4. *	@ Long Beach		4-6	1 L,		17-21-4		27-37
	2	Oct. 4		@ Milwaukee		1-2		1105		0-2-0		23-29		43	Jan. 1	6	@ Long Beach		2-3	1 1 L		17-22-4		34-27
	3	Oct. 9		Kansas City		4-3		W		1-2-0		24-38	14.0	44	Jan. 1	7	@ Utah		1-6	* L		17-23-4		33-43
Sp.	4	Oct. 11		@ Milwaukee		4-1		W		2-2-0		18-32		45	Jan. 2	ľ	@ Detroit		3-6	L		17-24-4		29-33
	5	Oct. 15		@ Orlando		3-2		W*		3-2-0		23-34	4	46	Jan. 2	3	Kansas City		3-2	w W		18-24-4		25-44
	6	Oct. 18	- 4	@ Orlando		2-5		iL.		3-3-0		34-40		47	Jan. 2	5	Kansas City		1-2	' . L		18-25-4		32-35
	7 .	. Oct. 22		Long Beach	Ŋ.,	4-5		-1		3-4-0		27-35		48	Jan. 2	8	@ Cincinnati		3-2	. W		19-25-4		28-32
	8	Oct. 24		@ San Antonio		4-1		W		4-4-0		30-41		49	Jan. 3	0	@ Cleveland		2-6	. L		19-26-4		44-38
١.	-9	Oct. 24		@ Houston		1-3		E.		4-5-0		23-41		50	Jan. 3	1	a Indianapolis		. 2-1	W		20-26-4		17-27
	10	Oct. 29		@ Kansas City		7-2		W		5-5-0		29-31		51	. Feb.	L. *	@ Indianapolis		2-8	L		20-27-4		30-40
	11	Nov.1	45	Orlando		1-4		L		5-6-0		43-28		.52	Feb.	3	@ Las Vegas		2-3	*SOL		20-27-5		26-24
	12	Nov. 2		Orlando		5-2		W .		6-6-0		39-25		53	Feb.	3	@ Utah		2-3	· L		20-28-5		30-42
	13	Nov. 4		Milwaukee	194	4-5.		SOL		6-6-1		24-34		54	Feb.	7	@ Útah		2-0	W		21-28-5		25-39
	14	Nov. 7		Kansas City		5-4		W*		7-6-1		28-31		55	Feb.	3 .	@ Las Vegas		3-2	. M,		22-28-5		26-25
	15	Nov. 10	. 45	Kansas City		3-4		No.		7-7-1	-64	27-30		56	Feb. 1	3 .	Utah		3-2	W -		23-28-5		33-41
	16 -	Nov. 12		@ Detroit		1-4	e.	L		7-8-1	- 3	26-30		57	Feh. 1	4	Utah		9-2	. w .		24-28-5	1	41-30
	17	Nov. 14		@ Grand Rapids		2-3		ī		7-9-1		31-28		58	Feb. 1	8 -	@ Chicago		4-5	· . i		24-29-5		23-44
	18	Nov. 15		@ Indianapolis	4	4-2		W		8-9-1		33-41		59	Feb. 2		Ouebec		4-5	· i		24-30-5		40-26
	19	Nov. 18	٠.	(a) Grand Rapids		2-6		Ĺ		8-10-1		26-27		60	Feb. 2		Ouebec		4-1	W		25-30-5	-51	32-27
	20	Nov. 21		Grand Rapids		5-4		W		9-10-1		43-33		61	Feb. 2		(a) Las Vegas	100	6-3	. W		26-30-5		37-33
	21	Nov. 23		Grand Rapids		2-4	V.	ï		9-11-1		42-26	200	62	Feb. 2		@ Long Beach		0-3	a ii		26-31-5		24-32
	55	Nov. 26		@ Chicago		3-5		Ĺ		9-12-1		24-48		63	Feb. 2		@ Utah		- 2-0	W		27-31-5		29-34
	23	Nov. 28		@ Kansas City		4-5		- i	G.	9-13-1		25-27		64	Mar.		Las Vegas		4-1	W		28-31-5		38-22
	24	Nov. 29		@ Kansas City		0-6		٠į.,	٠.,	9-14-1	100	27-29		65	Mar.		@ Grand Rapids		4-3	W*		29-31-5	- 4	21-23
	25	Dec. 2		Ouebec		3-4		SOL		9-14-2		32-41		66	Mar.		@ Michigan		3-4	SNI		29-31-6		24-39
٣.	26	Dec. 5		Las Vegas		5-2		W		10-14-2	150	26-30		67	Mar.		@ Michigan		6-2	W		30-31-6		37-39
	27	Dec. 7	6	Las Vegas		0-1		ï.		10-15-2		30-28		68	Mar.		@ Milwaukee		5-1	W		31-31-6		28-23
	28	Dec. 9	٠.	Chicago		1-2		Ĩ.		10-16-2		33-22		69	Mar.		@ Ouebec		4-5	SOL		31-31-7		28-30
	29	Dec. 12		Detroit		1-4		Ĺ.		10-17-2		34-22		70	Mar. 1		@ Quebec		4-3	W		32-31-7		35-49
	30	Dec. 14		Detroit-		4-2		W		11-17-2		24-25		71	Mar: 1		@ Cincinnati		3-2	W*-		33-31-7		25-35
	31	Dec. 19		Chicaco		5-6		SOL	9	- 11-17-3		22-54	7.5	72	Mar. 1		Milwaukee		2-4	ï.		33-32-7		39-32
	35	Dec. 21		Chicago		4-5		L.		11-18-3		25-27		73	Mar.		Milwaukee		2-3	ī		33-33-7		26-28
	33	Dec. 26		Milwaukee		4-3		w		12-18-3		26-39		74	· Mar. a		Fort Wayne		2-3	ī		33-34-7		36-31
	-34	Dec. 28		Milwaukee		3-4	36	- SOL		12-18-4		27-34	•	75	Mar. a		Fort Wayne		4-5	e i	**	33-35-7		43-32
	35	Dec. 31		Las Vegas		4-0		W.		13-18-4		29-25		76	Mar. a		San Antonio		7-0	' w		34-35-7		45-22
	36	Jan. 2		Las Vegas		6-5		W*		14-18-4		41-31		77	Mar. 2		San Antonio		8-2	W		35-35-7		51-24
	37	Jan. 4		@ Chicago -		2-3		ï		14-19-4	Ç.	20-33		78	Apr.		Michigan		6-1	W		36-35-7		28-35
	38	Jan. 7	2	@ Chicago		4-1	1	W.		15-19-4	1	31-38		79	Apr. 3		Michigan		4-3	- · W		37-35-7		38-31
	39	Jan. 9	7	Kansas City		4-3		· W*		16-19-4		37-20		80	Apr.		San Antonio		6-3	- W	12	38-35-7		39-32
÷	40	Jan. 10		@ Kansas City		5-0		W		17-19-4		20-39		81	· Apr. !		Houston		2-1	. W*		39-35-7		32-30
	41	Jan. 13		@ Milwaukee		2-3		· ''		17-20-4		33-31	56	82	Apr. 1		Houston		1-4	E.		39-36-7		18-36
	-4T			@ IVIIIWauked		- 6 0		L		11 LU 4		10 01		UE	npl. 1	1	Hunarnii		14	L,		00,001		10 00

^{*} Game decided in a shootout • When two figures are given, Moose total is first

INDIVIDUAL STATISTICS

	PLAYER	恢	POS	GP	G	Α	PTS	+/-	PIM	SH	PCT	PLAYER -	POS	GP	G	. A	PTS	+/-	PIM	SH	PCT	¥
	Pankewicz, Greg		RW '	76 -	42	34 :	76	. 7	-246	288	14.6	DeGray, Dale	-D	15	0	7 -	7	2	16'	33	0	
	Purdie, Brad		С	- 81	29 7	43	72	9	73	215	13.5	Girard, Rick	С	18 -	. 4	2	6 .	-10	-5	. 58	14.3	
	Arniel, Scott		LW.	79	28	42	70	9	84	156	17.9	Gilhen, Randy	- C	22	- 4	2	6 .	8	14	35	11.4	
	Intranuovo, Ralph		ĹW	81	26	35	61	0 **	68	212	12.3	Thomlinson, Dave	LW .	28	1	. 4	5	-4	22 🦠	33	3	
	Hauer, Brett		. D	82 -	13	48	61	13	58 .	233	5.6	Ridley, Mike	С	- 4	2,	. 5	4	4	0	5	40	
	Mongeau, Michel		C .	43	12	22 .	34	7	24	74	16.2	Brathwaite, Fred	G	51	0	4	4	0	0	2	· 0	
	Bowler, Bill		C	. 30	9	25	34	15	30	45	. 20	Wilson, Steve	D	. 5	1	1	2.	1	- 8	6	16.7	
	Frederick, Joe		RW	45	20	13	33	12	55	128	15.6	Williams, Jack	 LW	4	1	1	2 .	2	0 '	4	25	
	Fearns, Kent		-D	65	10	23	33	0	32	123	8.1	Dumont, Louis	C	5	0 -	-2	5	-3	0	5	. "0	
	Chapman, Brian		D	- 77 🧺	3	25	28	17	159	152	5	Halverson, Trevor	LW	7, .	1	0	1	-2	50	8	12.5	
	Christie, Jason		RW	54	12	15 -	. 27	4	- 47	73	16.4	Johnson, Craig	 RW .	19	1	0	1	-1	57	7	14.3	
	Stewart, Michael		D	69	5	- 19 -	24	-11	133	141	3.5	Romaniuk, Russ	 LW	5	0	.1	1	0,	8	5,	. 0	
	Punchard, Brett	٠.	C	41	8	-14	55	-1	31	68	11.8	Tok, Chris	D,	10	0	1	1	5	21	- 4	0 .	
÷	Roy, Jimmy		RW	61	8	10	18	-3	133	95	8.4	Crowe, Calvin	LW	1	0	, O	0 .	. 0	17	0	0	
	Thomas, Scott		RW.	26.	12	4	16	4	. 8 .	61	19.7	Thompson, Scott	D	-1	0,	. 0	0	0	0	. 0	0	
	Parrott, Jeff		D	47	1	- 11	12	- 14	43	43	2.3	Elder, Brian	G	5	0	0	0	0	0 -	0	. 0	
	Kolesar, Mark		С	30	1	9	10	-2	29	40	2.5	Burkett, Michael	LW	3	0	. 0	. 0	-1	. 0	0	- 0	
	Secord, Brian		. С.	. 26	5	6 :	8	-6	54	34	5.9	LaForge, Marc	D	7 -	0	.0	0	-1	43 -	3	0	
	Bicanek, Radim		D	42.	1	*7	8	-2	52	53	1.9	Hedberg, Johan	G G	14 -	. 0	0	0	0	- 6	5	0	
	Ruark, Mike		D	71	1	7	.8	-16	204	60	1.7	Parent, Rich	. G	26	0	0	0	0.	4	0	0	
	Martin, Craig		RW	30	4	3 .	7	4	202	10	- 40										1.0	

	GOALTENDER	GP	MIN	GA	GAA	W		L	T	SVS	. %	. SO .
ç	Brathwaite, Fred	51	2736	138	3.03	23	1	18	- 4	1354	0.908	1
1	Parent, Rich	- 26 -	1334	69	3.1	8		.12	~5	654	0.905	3
	Hedberg, Johan	14.	745	32	2.58	8	100	4	. 1	379	0.922	-1
	Elder, Brian	. 2	85	3 ^.	2.12	0	1,5	2 .	0	41	0.932	. 0
٠,	TOTALS	82	4920	254	3.1	39		36	7 .	2428	0.905	5

1998-99 SEASON SUMMARY (IHL)

					English (SCH	EDUL	E AND	RI	ESULTS					100	100		
	#	DATE	OPPONENT	SC	RES	RECORD	SOG	100	#	DATE		OPPONENT		SC .	RES	RECORD	SOG	
	1	Oct. 9	(a) Orlando	6-4	W	1-0-0	21-25		42	Jan. 16		Orlando	٠.	3-4	L	23-13-6	43-28	٦,
	2	Oct. 10	@ Orlando	4-3	· W	2-0-0	18-34		_43	Jan. 22		@ Utah		3-2	. W	24-13-6	24-35	
	3	Oct. 16	Long Beach	- 2-6	- L	2-1-0	22-23	100	44	Jan. 23		@ Utah	79	2-5	L . *	24-14-6	20-31	
	4	Oct. 17	Long Beach	3-1	W	3-1-0	30-44		45	Jan. 24		@ Long Beach		3-2	W .: 21	25-14-6	23-32	
	5	Oct. 23	@ Cincinnati 🧦	4-5	SOL	3-1-1	33-35	100	46	Jan. 26		@ Las Vegas		4-5	SOL	25-14-7	25-33	
	6	Oct. 24	(a) Indianapolis	*- 3-2	W	4-1-1	32-21		47	Jan. 29		Cincinnati		5-4	W	26-14-7	39-24	
	7	Oct. 29	Indianapolis	.5-7	L	4-2-1	34-33		48	Jan. 30	4	Cincinnati		4-5	SOL	26-14-8	- 31-28	
	8	Oct. 31	Indianapolis	7-4	·W	5-2-1	27-30		- 49	Feb. 5		Houston		5-3	W	27-14-8	29-25	
	9 .	Nov. 5	@ Indianapolis	2-3	L	5-3-1	36-23		50	Feb. 7		Houston		4-3	W*	28-14-8	33-24	
	10	Nov. 6	@ Cincinnati	6-3	W	6-3-1-	32-32		51	Feb. 9		@ Detroit		3-1	W	29-14-8	14-32	
٠	11	Nov. 7	@ Fort Wayne	4-3	W*	7-3-1	31-21		52	Feb. 10		@ Cleveland		5-4	W .	30-14-8	22-35	
	12	Nov. 10	Michigan	3-2	". W	8-3-1	31-32		53	Feb. 12		Cleveland		2-3	SOL	30-14-9	24-28	
	13	Nov. 13	Chicago	3-4	- SOL	8-3-2	. 26-33		-54	Feb. 14		Cleveland		6-0	W	31-14-9	32-17	
	14	Nov. 14	Chicago	5-3	. W	9-3-2	22-41		55-	Feb. 16		@ Milwaukee		1-6	Τ.	-31-15-9	> 24-43	
	15	Nov. 18	- Kansas City	3-4	SNI	9-3-3	29-18		56	Feb. 17		@ Houston		1-2	SEL CO	31-16-9	31-25	
	16	Nov. 20	Kansas City	5-2	W	10-3-3	17-37		57	Feb. 19		Detroit	Spirit	1-4	1	31-17-9	37-28	
	17	Nov. 21	@ Chicago	4-3	W*	11-3-3	23-38		58	Feb. 21		Detroit		3-2	W* .	32-17-9	27-31	
	18	Nov. 22	@ Cleveland	5-2	. W .	12-3-3 -	41-35		59	Feb. 24		@ Grand Rapids		3-2	W*	33-17-9	28-19	
	19	Nov. 27	Utah	2-1	. W	13-3-3	22-33		BΠ	Feb. 26		@ Cleveland		3-2	W*	34-17-9	31-40	
	20	Nov. 29	Utah _	3-1	w .'	14-3-3	. 26-32		61	Feb. 27		@ Orlando		6-2	W	35-17-9	31-36	
	21	Dec. 2	Michigan	4-3	W	15-3-3	35-33		62	Feb. 28		@ Orlando	4	5-2	W	36-17-9	26-29	
	.55	Dec. 4	Long Beach	4-2	. W	16-3-3	19-33		63	Mar. 5		Kansas City		3-4	- L	36-18-9	34-35	
	23	Dec. 6	Long Beach	1-2	L '	16-4-3	18-25		64	Mar. 6		Kansas City		2-5	1.16	36-19-9	27-29	
	24	Dec. 9	Chicago	2-6	L	16-5-3	33-32		65	Mar. 12		@ Kansas City		5-3	. L .	36-20-9	38-22	
	25	Dec. 11	@ Utah	3-0	W	17-5-3	18-22		66	Mar. 13		@ Chicago		3-2	W*	37-20-9	26-41	
	26	Dec. 12	a Utah	2-3	- SOL	17-5-4	26-34		67	Mar. 17		Las Vegas		7-0	-W	38-20-9	34-31	
	27	Dec. 15	@ Detroit	2-3	SOL	17-5-5	27-35		68	Mar. 19		Utah		3-4	SOL	38-20-10	28-18	
	28	Dec. 16	@ Milwaukee	2-4	L	17-6-5	28-23		69	Mar. 21		Utah		5-4	Ŵ	39-20-10	30-33	
f.	29	Dec. 18	Las Vegas	3-4	SOL	17-6-6	33-29		70	Mar. 23		Grand Rapids		5-2	W	40-20-10	21-33	
	30	Dec.20	Las Vegas	4-2	W .	18-6-6	34-25		71	Mar. 26		@ Houston		2-3	SOL	40-20-11	27-31	
	31 .	Dec. 22	Kansas City	· 1-2	/ L	18-7-6	28-33		72	Mar. 27		@ Houston		4-3	W*	41-20-11	23-33	
	32	Dec. 26	@ Detroit	1-5	L	18-8-6	30-38		73	Mar. 28		@ Detroit		5-3	SOL	41-20-12	12-29	
	33	Dec. 27	@ Detroit	2-3	L	18-9-6	31-43	100	74-	Apr. 2		@ Utah	20	2-3	SOL	41-20-13	33-30	
	34	Dec. 29	@ Grand Rapids	4-3	W	19-9-6	29-25		75	Apr. 3		@ Utah		2-3	SOL	41-20-14	19-24	
	35	Dec. 31	(a) Kansas City	2-6	- L - P	19-10-6	29-26		76	Apr. 6		@ Las Vegas		6-4	W	42-20-14	24-41	
	36	Jan. 2	a Long Beach	5-2	W	20-10-6	23-33		77	Apr. 7		@ Long Beach		3-0	W	43-20-14	23-26	
	37	Jan. 3	@ Long Beach	2-3	.L	20-11-6	25-31		78	Apr. 9		Michigan		1-3	5 L 3	43-21-14	36-34	
	38	Jan. 5	a Las Vegas	2-1	W	21-11-6	27-33		79	. Apr. 11		Michigan		2-1	. W	44-21-14	24-25	
	39	Jan. 8	Utah	3-2	. W	22-11-6	30-35		80	Apr. 14		Milwaukee		3-1	W	45-21-14	45-21	
	40	Jan. 10	Utah	3-1	W .	23-11-6	19-40		81	Apr. 16		Chicago		3-1	W -	46-21-14	32-22	1
	41	Jan. 15	Orlando	2-3	Ta E	23-12-6	34-22	- 15	82	Apr. 17		Chicago		4-1.	W	47-21-14	30-35	
										26 1								

^{*}Game decided in a shootout • When two figures are given, Moose total is first

INDIVIDUAL STATISTICS

PLAYER 👙	PU5	ĢΡ	6	A	PIS	+/-	LTIN	5H	PUI	PLAYER	PU5	GP	b	Α	PIS	+/-	-PTIM	· 5H	PUI
Bowler, Bill	С	82	. 58	. 67	- 93	· -1	59	141	18.4	Kurtz, Justin	, D,	38.	4	6	10	-5	40-	43	9.3
Hauer, Brett	D	81	15	. 56	71 .	17	66	261	5.7	Brady, Neil	C	13	1.1	5	6.	. 4	8	- 30	3.3
Thomas, Scott	RW' *-	78	45	25	. 70	- 9	32	227	19.8	Coles, Bruce	LW	, 11	1	3	4 -	- 4	. 6	17	5.9
Intranuovo, Ralph	LW -	71	29	. 31	60	12	.70	173	16.8	Winnes, Chris	C.	11	. 2	0	2	-3	0	24	8.3
Tardif, Patrice	C	63	21	₹ 35	56	. 14	88	125	16.8	Shmyr, Jason	. LW	. 57	. 1	1	, 5	0 🛴	227	. 16	6.3 🔩
MacDonald, Jason	• RW	82	25	. 27	52	-7	583	167	15-	Bronsard, Christian 🛫	G	33.	0	2	5 .	0	6	0	0
Arniel, Scott	LW	· 70	16	35	51	-7	82	132	12.1	Shulmistra, Richard	G	. 44	0 🐈	2	2.	.0	0	0.4	.0 -
Fearns, Kent	D	66	14	27	41	17 -	66	156	9	DuBois, Jonathan	C	2	./i -	0	. 1	2	0	1	100
Gordon, Rhett	- RW	76	. 14	23	. 37	17.	61	130	10.8	Rosati, Mike	G	8	0	1	. 1	0-	0	0	0
Roy, Jimmy	RW	78	10	16	26	14	185	. 137	7.3	Landmesser, Derek	D	1	0	. 0	* O	0	0	1 *	0 .
Bowen, Curt	LW	45	10	12	. 55	11	54	72	13.9	Majic, Xavier	С	4-1 ×	0	0	0	0	. 0	.0	0
Parrott, Jeff	- D	82	2	18	20	13	82	65	3.1	Parsons, Don	RW	2 .	0.	0	. 0	0.	0	2 .	0
Cyrenne, Cory	С.	46	4	14	18	5 -	18	60	6.7	Obsut, Jaroslav	D	5	0	0.	0	0 .	, O	5	0 -
Chapman, Brian	D	76	3.	15	18	4	127	84	3.6	Brown, Bobby	C	5	, 0	0	0	0	0	0	0 -
Stewart, Michael	D	77	5	10	. 15	-4	136	108	4.6	Stauber, Robb	G	5	0	.0	. 0	- 0	. 0	0	0
Kennedy, Sheldon	RW "	24	7 .	. 7	14	-7	14.	. 44	15.9	Perrault, Kelly	D	17	0	0	0	4	23	21 "	0
Ruark, Mike	. 0	53	. 5	6	11	6	179	47	10.6										

GOALTENDER STATI	

GOALTENDER		 GP -	MIN .	GA -	GAA	. W -	E .	T	SVS	%	SO 🦽
Rosati, Mike		. 8	479	16	. 2	5	1 1	· 2	236	0.937	1 :
Bronsard, Christian		33	1746	71	2.44	. 15	8	4.	800	0.918	' 1
Shulmistra, Richard		44	2469	117	2.84	25 •	11	7 7	1153	0.908	. 2
Stauber, Robb		. 5	213	17	4.78	2	1	1	73 📜	0.811	0 .
TOTALS		82	4920	236	2.88	47	21	14	2262	0.906	4



1999-00 SEASON SUMMARY (IHL)

			1 × 1			SC	HEDULE ANI	D RE	SULTS	A 18 18			
	#	DATE	OPPONENT	SC	RES	RECORD	SOG	#	DATE	OPPONENT	SC RES	RECORD	SOG
	1	Oct. 1	Chicago	5-1	. w .	1-0-0	27-28	42	Jan. 2	Grand Rapids	3-4 SOL .	- 21-14-7	24-29
	2	Oct. 3	Kansas City	6-3	W	5-0-0	33-40	43	Jan. 7	Detroit	1-2 ' 'SOL	21-14-8	30-28
	3	Oct. 8 -	@ Detroit	2-5	L	2-1-0	25-34	44	Jan. 8	Detroit	5-3 - W	22-14-8	43-24
Φħ.	4	Oct. 9	@ Orlando	2-3	SOL	2-1-1	18-37	45	Jan. 14	a Milwaukee	3-1 W	23-14-8	25-45
	5	Oct. 13	@ Cincinnati	4-2	W	3-1-1	29-31	46	Jan. 15	@ Chicago	4-6 🗻 L	23-15-5	29-30
	6	Oct. 15	Cincinnati	2-3	SOL	3-1-2	35-41	47	Jan. 19	Milwaukee	4-1 W	24-15-8	28-26
	7 .	Oct. 17	Chicago	3-5	· L	3-2-2	44-21	48	Jan. 22	Orlando	6-5 W	25-15-8	21-32
	8	Oct. 20	@ Utah	3-2	W	4-2-2	22-39	49	Jan. 23	Orlando	3-2 W	26-15-8	21-32
٠.	-9	Oct. 22	Cleveland	3-4	SOL	4-2-3	33-44	50	Jan. 27	@ Detroit	.3-1 W	27-15-8	23-18
	10	Oct. 23	Cleveland	5-3	W.	5-2-3	- 32-29	51	Jan. 28	@ Cleveland	2-3 L	27-16-8	28-32
	11	Oct. 28	@ Grand Rapids	1-4	L	5-3-3	27-29	52	Jan. 29	@ Michigan	· 1-4 * L	27-17-8	27-38
	12	Oct. 29	@ Grand Rapids	1-2	L. '	5-4-3	34-30	53	Feb. 2	Kansas City	4-2 W	28-17-8	34-30
	13	Oct. 30	@ Michigan	1-4	L	5-5-3	38-27	54	Feb. 5	Long Beach	1-4 L	28-18-8	39-29
	14	Nov. 3	Utah	2-4	, L	5-6-3	34-29	55	Feb. 6	Long Beach	1-2 SOL	28-18-9	23-31
	15 -	Nov. 5	@ Cleveland	4-6	N.L	5-7-3	· 34-27	56	Feb. 9	@ Chicago	. 0-2 L -	28-19-9	22-28
	16	Nov. 6	@ Cleveland	2-1 🚜	W	6-7-3	38-27	57	Feb. 11	@ Orlando	4-5 SOL	28-19-10	23-33
	17	Nov. 10	- Michigan	7-5	w ·	7-7-3	46-26	58	Feb. 12	@ Orlando	3-4 SOL	28-19-11	25-23
	18 .	Nov. 12	Michigan	2-1	W	8-7-3	25-30	59	Feb. 18	@ Houston	1-4 L	28-20-11	25-34
	19	Nov. 14	Milwaukee	7-1	W	9-7-3	32-35	60	Feb. 19	@ Houston	2-0 W	29-20-11	21-25
	20	Nov. 17	Detroit	5-3	W	10-7-3	35-18	61	Feb. 22	@ Cincinnati	4-1 W	30-20-11	23-36
	21	Nov. 19	@ Kansas City	4-7	Ĺ	10-8-3	25-43	62	Feb. 25	Chicago	2-0 L	30-21-11	19-18
	22	Nov. 20	@ Kansas City	. 1-4	L.	10-9-3	26-36	63	Mar. 1	@ Utah	2-4 L	30-22-11	35-33
	23	Nov. 23	@ Detroit	5-4	W	11-9-3	30-28	64	Mar. 3	Kansas City	0-1 L	30-23-11	37-16
	24	Nov. 24	@ Cleveland	3-4	` L .	11-10-3	38-35	65	Mar. 4	Kansas City	6-2 W	31-23-11	29-27
8	25	Nov. 26	@ Kansas City	1-2	SOL .	11-10-4	32-32	66	Mar. 7	@ Utah	5-4 W	32-23-11	33-36
	26	Nov. 27	@ Chicago	3-2	W*	12-10-4	24-31	67	Mar. 8	@ Utah	2-3 L	32-24-11	27-25
	27	Dec. 1 \	Houston	5-4	. W*	13-10-4	26-39	68	Mar. 10	@ Utah	1-0 W	33-24-11	21-45
	28	Dec. 3	Detroit	4-2	W	14-10-4	30-28	69	.Mar. 17	Houston	2-3 SOL	. 33-24-12	28-30
	29	Dec. 5	Kansas City	4-3	W.	15-10-4	26-46	70	Mar. 18	Houston	2-3 SOL	33-24-13	32-26
	30	Dec. 8	@ Kansas City	5-4	W*	16-10-4	12-48	71	Mar. 22	Chicago	2-3 SOL	33-24-14 -	19-33
	31	Dec. 10	@ Houston	1-3	L	- 16-11-4	22-41	-72	Mar. 24	@ Chicago	. 5-6 L	33-25-14	24-33
	35	Dec. 11	Grand Rapids **-	1-4 -	or LN	16-12-4	19-38	73 -	Mar. 26	Kansas City	_ 3-1 W	34-25-14	24-36
	33	Dec. 12	Grand Rapids	1-2	. F	16-13-4	31-24	74	Mar. 29	* a Long Beach	1-2 L	34-26-14	34-21
	34 .	Dec. 15	@ Kansas City	3-2	- W* ·	17-13-4	32-36	75	Mar. 31	 a Long Beach 	0-3 L	34-27-14	15-21
	35	Dec. 17	@ Chicago	. 2-1	W ·	18-13-4	16-46	76	Apr. 1	@ Kansas City	2-4 L	34-28-14	32-31
	36	Dec. 18	@ Utah	3-2	W	19-13-4	19-28	77	Apr. 4	@ Utah	0-2 L	34-29-14	27-29
	37	Dec. 19	 a Long Beach 	1-3	L	19-14-4	24-31	78	Apr. 7	Michigan	3-0 W	35-29-14	29-27
	38	Dec. 22	Michigan	. 3-2	. W .	20-14-4	32-24	79	Apr. 8	Michigan	3-2 W	36-29-14	23-39
	39	Dec. 27	Chicago	2-3	SOL	20-14-5	21-28	. 80	Apr. 12	. Utah .	1-4 L	36-30-14	40-30
	40	Dec. 29	Utah	3-4	. SOL	20-14-6	35-34	81	Apr. 14	Long Beach	6-1 W	37-30-14	25-37
	41.	Dec. 31	Utah	3-2	'W* .	21-14-6	31-29	82	Apr. 15	Long Beach	1-5 L	37-31-14	29-29

Game decided in a shootout . When two figures are given, Moose total is first

INDIVIDUAL STATISTICS

	PLAYER	ň,	POS	GP	G	Α.	PTS	+/-	PIM	SH	PCT	PLAYER -		POS	GP	G	Α	PTS	+/-	PIM	SH	PCT	÷
i,	Bowler, Bill		C .	75 -	20	42 :	62 -	. 0	-,59	119	16.8	Doull, Doug		LW	45	4	4 -	8	-5	184	19	21.1	
	Hauer, Brett		D	- 77	13	47	60	5	92	533	5.6.	Pronger, Sean		C	14	. 3	5	8	-3	-21	. 56	11.5	
	Bohonos, Lonny		С.,	63	18	33	51	0	45	179	10.1	Hancock, Quinn		-RW	55	. 2	6	8 .	. 5	6	30	6.7	
	Montgomery, Jim		C	67	18	28	46	11	111-	121	14.9	Parrott, Jeff		D ,	68	1	. 5	6	7	48 🦠	55	1.8	
	Prokopec, Mike		. RW	68 -	53.	21	44	1	100.	175	13.1	Burr, Shawn		LW	18	3	. 5	5	5	6	29	10.3	
	Chapman, Brian		ΠD:	. 80	7	30 .	37	-4.	153	109	6.4	Spring, Corey		RW	. 8	-5	2	4 _	-1	. 8	- 16	12.5	
	Fitzgerald, Rusty		C	. 53	18	15	33	8	31	116	. 15.5	Campbell, Jim		C	10	1	3.	4.	-5	10	23	4.3	
	Tardif, Patrice		С	50	12	18	30	1	70	92	13	Rochon, Patrick		D	I	0	1	1 .	1	0 '	1	0	
	Veilleux, Eric		- C	73	14	13	27	-3	102	86	16.3	MacIntyre, Andy		LW	2	0 -	-1 ,	1	1.	0	6	. "0	
	Roy, Jimmy		RW	74	12	9	21	-8	. 187	141	8.5	McCambridge, Keith		D	3	0	1	1	-2	4	0	0	
	Serov, Vlad		RW	51	11	9 .	.20	14	16	145	7.6	Wallace, Buddy		C	8 .	0	1	1	-2	2	50	0.	
	Rodgers, Marc		RW	34	8	10 -	18	-7	77	76	10.5	Calder, Shane	.*	RW	1	. 0	0	0	0	0	0.	. 0	
	Kurtz, Justin	٠.	. D	66	3	15	18	4	94	92	3.3	Rezansoff, Jessie		RW .	1	0	. 0	0	. 0	0	1	0 .	
÷	Stewart, Michael		D	76	6	11	17	2 .	156	130	4.6	Kesa, Dan		RW	1	0	, O	.0 .	. 0	0 '	0	0	
	MacDonald, Jason		RW.	30.	5	10	15	-7	. 77 .	47	10.6	Salajko, Jeff		G	3	0	. 0	0	0	0	0	0	
	Cyrenne, Cory		С	30	5	- 9	14	· 1	13	49	10.2	Landmesser, Derek		D	10	0	0	0 -	-1	4 -	8	. 0	
	Hollinger, Terry		D	18	3	10	13	-1	4	35	8.6	Shapley, Larry		RW	18	0	• 0	. 0	-1	. 83	3	- 0	
	Ruark, Mike		. D .	. 75	5	7:	12	3	. 581	73	6.8	Legace, Manny		G	42 -	0	.0	0	0	6 -	1	0	
	Richter, Barry		D	19.	5	- 4	9	1	6	50	10	Elliott, Jason		G	43 -	٠. ٥	0	0	0	- 8	0	0 '	

GUALIENDER	₹ (*)	GP	MITM	ĿΑ	GAA	. W	L	100	575	%	- 50
Legace, Manny	The state of the s	42 -	- 2409.	104	2.59	17	18	5'	1095	0.913	2
Elliott, Jason	200	43	2349	108	2.76	. 19	- 12	- 9	1187	0.917	1
Arsenault, Dave		0	0 -	0	0	0	. 0	. 0	0	. 0	0
Salajko, Jeff	and the first of the second	3	139	5	2.16	1	1	. 0	69	0.932	. 0
TOTALS	Sealer Section 1	- 82 -	4920	237	2.89	37	31	-14	2351	0.908	3

2000-01 SEASON SUMMARY (IHL)

					400	SCH	EDULI	AND	RESU	LTS				1		
	#	DATE	OPPONENT	SC	RES	RECORD.	SOG		# D	ATE .	OPPONE	IT	SC .	RES	RECORD	SOG
_	1	Oct. 6	@ Orlando	3-4	SOL	0-0-1	29-27			n. 23	@ Houstor		4-5	SOL	25-11-6	31-41
	5	Oct. 7	@ Cleveland	3-4	L.	0-1-1	37-24	100	43 Jai	1. 24	@ Kansas C	ty	3-0	. W	26-11-6	32-34
	3 .	Oct. 12	Houston	5-3	SOL	0-1-2	32-30	4.67	44 Jai	ı. 25	@ Orlando	(TV	0-4	T 1 L 2 W	26-12-6	29-33
	4	Oct. 14	Orlando	0-3	Lr.	0-2-2	25-23			1. 27	Milwaukee		1-3	Ly20	26-13-6	38-24
	5	Oct. 18	@ Kansas City 💝	5-3	W	1-2-2	25-21	70		n. 31	Chicago		0-3	1 L 1	26-14-6	30-20
	6	Oct. 20	@ Grand Rapids	3-1	W · ·	2-2-2	28-33		47 Fe	b. 2	Chicago		2-4	er L	26-15-6	26-33
	7	Oct. 21	@ Detroit	.2-1	W	3-2-2	20-33			b. 4	Utah -		0-2	L	26-16-6	38-20
	8	Oct. 27	Cleveland	4-3	W*	. 4-2-2	28-33		49 Fe	b. 9	@ Orlando		0-1	TL pr	26-17-6	30-22
	9 .	Nov. 3	@ Houston	3-2	OTW	5-2-2	23-24			o. 10	@ Orlando		1-2	L.c.	26-18-6	24-31
	10 ·	Nov. 4	@ Houston	2-1	OTW	6-2-2	17-19		51 Fe	o. 11	@ Clevelan	d	3-4	, L	26-19-6	33-27
٠	11	Nov. 11	Orlando	6-4	W	7-2-2	21-32		52 Fe	o. 14	Cleveland		4-1	. W .	27-19-6	35-28
	12	Nov. 12	Orlando	. 4-2	. W .	8-2-2	33-30			. 16	Cleveland		3-4	SOL	27-19-7	27-22
	13	Nov. 15	Kansas City	4-2	W	9-2-2	. 25-36			o. 17	Detroit		2-1	., W.,	28-19-7	31-20
	14	Nov. 17 -	@ Grand Rapids	2-1	· W*	10-2-2	37-23		55. Fe	. 19	@ Cincinna	ti	4-1	"W	29-19-7	> 32-26
	15	Nov. 18	@ Chicago	2-3	of the	10-3-2	31-26		56 Fe	o. 21	@ Milwauke	е	1-7	15 L 1	29-20-7	26-32
	16	Nov. 19	Grand Rapids	3-1	W	11-3-2	20-36		57 • Fel	. 24	@ Kansas C	ty 🦩	3-0	· W	30-20-7	32-35
	17	Nov. 24	@ Kansas City	3-5	L	11-4-2	32-36		58 Fel	. 25	@ Chicago		1-3	L,	30-21-7	22-29
	18	Nov. 25	@ Kansas City	6-4	. W .	12-4-2 -	41-24		59 Fel	. 28	Cincinnati		5-4	W*	31-21-7	33-31
	19	Dec. 1	Grand Rapids	3-1	· W	13-4-2	27-21		60. M	ar. 2	Cincinnati		7-6	. W*	32-21-7	38-37
	20	Dec. 2	Grand Rapids	2-3	* L/	13-5-2	,33-37		61 M	ar. 4	Houston		4-6	14 L	32-22-7	28-29
	21	Dec. 6	Detroit	5-4	W*	14-5-2	38-27		62 M	ar. 7	@ Grand Rap	ids "	3-2	. W	33-22-7	26-35
	55	Dec. 8	Utah 🦯	1-2	. L'	14-6-2	52-20		63 M	ar. 9	@ Houston	1 .	1-2	SOL	33-22-8	25-19
	23	Dec. 9	· Utah	2-1	W	15-6-2	39-26		64 Ma	r. 10	@ Milwauke	e	2-3	OTL	33-22-9	33-25 💰
	24	Dec. 12	@ Cincinnati	2-5	L	15-7-2	38-31		65 Ma	r. 11	a Cincinna	ti	2-9	L	33-23-9	36-46
	25	Dec. 14	@ Detroit	3-4	SOL	15-7-3	43-20		66 Ma	r. 14	Kansas Cit	V	0-3	L	33-24-9	32-23
	26	Dec. 16	@ Utah	2-1	- W	16-7-3	32-37		67 Ma	r. 16	Kansas Cit	v .	1-2	SOL	33-24-10	40-31
	27	Dec. 19	@ Utah	4-2	w	17-7-3	31-36		68 Ma	r. 17	@ Utah		1-2.	The Land	33-25-10	25-40
	28	Dec. 21	Houston	5-1	W	18-7-3	. 34-27	111	69 Ma	r. 18	Utah		2-1	W*	34-25-10	32-32
	29	Dec. 22	Houston	3-5	L.	18-8-3	36-30		70 Ma	r. 21	Utah		3-4	. L	34-26-10	32-25
	30	Dec. 27	Detroit	10-3	W	19-8-3	33-24		71 Ma	r. 24	Houston		4-2	W-	35-26-10	32-38
	31 .	Dec. 29	Kansas City	£5-4	· . · W	20-8-3	52-24		72 . Ma	r. 25	'- Houston		7-1	. W	36-26-10	30-26
	32	Dec. 31	Cincinnati	2-4	L	20-9-3	32-30		73 Ma	r. 28	@ Kansas C	ty	3-4	fr L	36-27-10	29-35
	33	Jan. 2 📑	 @ Milwaukee 	1-2	- OTL	20-9-4	39-27	1.0	74 - Ma	r. 31 . ·	@ Houston	i z	1-2	SOL	36-27-11	33-29
	34	Jan. 3	@ Chicago 🔻	7-5	W	21-9-4	30-41		75 A	r. 1	@ Houston	r i	0-2	L	36-28-11	24-22
	35	Jan. 5	@ Cleveland	4-2	· W	22-9-4	35-35		76 Ap	r. 4	Cincinnati		3-1	W	37-28-11	28-19
	36	Jan. 10	Chicago	1-3	L	22-10-4	33-24		77 A	r. 7	Cincinnati		4-2	W	38-28-11	40-14
	37	Jan. 12	Chicago	2-1	W	23-10-4	28-29			r. 8	 Kansas Cit 	V	2-5	5 L 2	38-29-11	33-27
	38	Jan. 13	Milwaukee	2-4	L	23-11-4	39-15			r. 10	@ Cincinna		2-3	OTL	38-29-12	39-35
	39	Jan. 17	@ Grand Rapids	0-1	SOL	23-11-5	36-33			r. 11	@ Chicago		1-6	te iii	38-30-12	32-31
	40	Jan. 19	@ Utah	3-2	W -	24-11-5	34-30			r. 14	Chicago		3-1	2. W	39-30-12	33-32
	41	Jan. 20	@ Utah	2-1	. W*	25-11-5	26-39			r. 15	Chicago		0-3	L	39-31-12	31-22
*	Game i	decided in a sho	otout • When two figures ar	e aiven. M	Innse total is first				1. 18							

^{*} Game decided in a shootout • When two figures are given, Moose total is first

INDIVIDUAL STATISTICS

PLAYER 🤹	PU5	ĢΡ	6	A	PIS	+/-	LTIN	SH-	PUI	PLAYER		PU5	- GP	b	A	PIS	+/-	PINI.	· 5H	PUI	
Brule, Steve	С	78	. 51	. 48	69	5	55	583	7.4	Cyrenne, Cory		C,	15	5	5	1,7	. 0	8 -	11	18.2	
Hauer, Brett	D	. 85	17	. 42	59 .	-15	52	233	7.3	Darling, Dion		, D	72	0 .	7	7	-l	188	- 71	0	
Kesa, Dan	RW -	79	16	31	47	-10	48	102	15.7	Angelstad, Mel	-	LW	67	1	5	6 :	2	. 232	- 21	4.8	
Fitzgerald, Rusty	С -	77	30	. 15	45	-2	35	161	18.6	Olivier, Simon		D.	17	. 1	3	4	3	18	42	2.4	
Pronger, Sean	_ C	82	18	₹ 21	39	. 7	85	505	8.9	Dollas, Bobby		. D	. 8	1	. 5	3	-3	5	. 11	9.1 🔩	
Ast, Doug	. C	- 82	15	- 23	38	-6	77	117	12.8	Morrow, Scott	42	'LW	. 8	1	5	3 .	-4	6	21	4.8	
Boucher, Philippe	D	45	- 10	22	32	1	39	201	5 -	Benazic, Cal		D	. 22	0 .	. 5	2.	.1	40	38	.0 -	
Roy, Jimmy	LW	. 77	18	13	31	6**	150	174	10.3	Copley, Randy		LW	3	70 -	1	1	0	2	5	0 -	
Kurtz, Justin	· . D.	69	. 8	. 55	. 30	1.	62	126	6.3	Rempel; Nathan		RW	12	0	1	. 1	-4	19	11	0	
Chapman, Brian	D	82	5 5	21	26	17	126	.113	4.4	Hedberg, Johan		G	46	0	. 1	1	0	10	0	0 .	
Goneau, Daniel	LW	58	10	14	24	0 '	26	107	9.3	Miller, Aren	•	G	44.	0	Ō	. 0	0	. 0	.01	0	
Thomas, Scott	RW	22	9	. 14	23	4	21	63	14.3	Briere, Steve		G	1 7	0.	0	. 0	0.	0	0 .	0	
MacLean, John	RW .	32	6	12	18	-12	28	93	6.5	Tropper, Marc		RW	1	0	0 -	0	-1	, O	0	0 -	
Richardson, Bruce	C	51	8:	9	17	7	131	57	14	Moore, Barrie		LW	2	, 0	0	0	0	0	3	.0	٩
Young, B.J.	RW	33	8	7	15	0	47	89	9	Demmans, Trevor		D	4	0	.0	- 0	2	. 0	5	0	
Leonov, Dmitri	LW *	57	6	. 8	14	-8	67.	<u> </u>	7.8	Blanchard, Sean		D	7	0	0	0	0	4'.	10	0	
Ruark, Mike	ř. D	81	. 0	8	8	0	194	92	0	Salajko, Jeff		G	11	0	0	0	0	5	0	0	
Podollan, Jason	RW .	16	5	5 -	7	-1	10	37	13.5	Wregget, Ken		G	30	. 0	0	0 .	. 0	. 6	0	0	
						254														*	

GOA	ITEN	INFR	STAT	TET	פחו

GUALIENDEK	- 29	67	IVI IN .	GA ·	GAA	. VV -	E 1		575	70	50 🚜
Salajko, Jeff		. 11	621	26	2.51	4	4 5 ° 3	1	286	0.917	0 ;
Hedberg, Johan		46	2697	115	2.56	. 23	13 🐣	7	1193	0.912	1
Wregget, Ken		30	1602	72	2.7	11 .	13	<i>7</i> 4	648	0.9	. 2
Miller, Aren	F 40	1 '	60	1	*-2 · 1	1	. 0	0	35 📜	0.972	0 .
Briere, Steve		Ť.,	. 10	0	0	0 .	Ö	0 ' ."	0	0	0
TOTALS .		82"	5006	230	2.76	39 🔭	. 31	· 12	2162	0.904	3



2001-02 SEASON SUMMARY (AHL)

SCHEDULE AND RESULTS # DATE OPPONENT SC RES RECORD SOG # DATE OPPONENT SC RES RECORD SOG Som Som														
	# 🐈	DATE	OPPONENT	SC	RES	RECORD	SOG	#	DATE	OPPONENT	SC ·	RES	RECORD	SOG
	1	Oct. 5	@ Saint John	1-3	· [,	0-1-0-0	18-30	41	Jan. 6	@ Chicago	6-3	` W	- 21-17-1-2	34-31
	2	Oct. 6	@ Saint John	2-4	1 L 7 W	0-2-0-0	38-28	42	Jan. 9	Milwaukee	4-3	, . W	22-17-1-2	31-37
	3	Oct. 12 -	St. John's	3-4*	OTL	0-2-0-1	40-21	43	Jan. 11	@ Grand Rapids	1-3	- L	22-18-1-2	25-26
1	4	Oct. 13	St. John's	5-1	. W	1-2-0-1	39-33	44	Jan.12	@ Milwaukee	3-5	L	22-19-1-2	43-36
	5 1	Oct. 19	@ St. John's	4-0	W	2-2-0-1	39-38 🥣	45	Jan.13	@ Chicago	5-4	w W	23-19-1-2	. 44-30
	6 (Oct. 20	a St. John's	0-4	1 L	2-3-0-1	29-22	46	Jan. 16	@ Grand Rapids	4-0"	. W	24-19-1-2	29-37
	7	Oct. 24	Milwaukee	5-8	- L	2-4-0-1	40-23	47	Jan.18	@ Utah	4-3	W	25-19-1-2	40-27
	8 1	Oct. 26	Saint John	2-3	OTL	2-4-0-2	20-32	48	Jan. 19	@ Utah	0-2	, L	25-20-1-2	25-32
	9 1	Oct. 27	Saint John	3-0	W`	3-4-0-2	32-24	49	Jan. 22	Chicago	4-4	T)	25-20-2-2	29-37
	10	Nov. 2	Milwaukee	5-2	W	4-4-0-2	- 35-28	50	. Jan. 23	Chicago	4-4	T	25-20-3-2	40-35
	11	Nov. 3	@ Grand Rapids	1-7	45	4-5-0-2	33-33	.51	Jan. 25	Milwaukee	2-4	* L	25-21-3-2	31-21
		Nov. 7	Ouebec	5-4	W.	5-5-0-2	37-20	52	- Jan.26	Milwaukee	3-1	·W·	26-21-3-2	27-36
	13	Nov. 8.	Quebec	6-4	W	6-5-0-2	40-25	53	Feb. 1	Hartford	6-2	W	27-21-3-2	31-24
		Nov. 11	Utah	2-1	ntw	7-5-0-2	36-32	54	Feb. 2	Hartford	1-3	1.15	27-22-3-2	22-40
		Nov. 13	@ Houston	4-2	W	8-5-0-2	· 24-28	55	Feb. 5	@ Ouebec	2-3	Ī.	27-23-3-2	36-26
		Nov. 14	@ Houston	3-5 🚜	Ĺ	8-6-0-2	28-26	56	Feb. 8	@ St. John's	2-6	į,	27-24-3-2	36-34
		Nov. 16	- Hamilton	4-5	i .	8-7-0-2	35-29	57	Feb.10	@ St. John's	4-7	· [27-25-3-2	48-21
		Nov. 17	Hamilton	2-7	ī	8-8-0-2	26-27	58	Feb.16	St. John's	4-3	· w	28-25-3-2	42-24
		Nov. 23	Utah	7-1	W	9-8-0-2	38-28	59	Feb.17	St. John's	5-4	W	29-25-3-2	33-33
		Nov. 24	Utah	5-3	W	10-8-0-2	30-32	60	Feb.22	(a) Hamilton	5-6	. UTI	29-25-3-3	36-33
		Nov. 3fl	@ Saint John	5-1	W	11-8-0-2	22-42	61	Feb. 23	@ Hamilton	7-5	- W	30-25-3-3	35-24
		Dec. 1	@ Saint John	. 3-2 -	W	12-8-0-2	28-28	- 62	Feb. 27	Grand Rapids	1-2	es II	30-26-3-3	25-31
		Dec. 3	a Ouebec	1-2	. i ' 6.	12-9-0-2	32-24	63	Mar. 1	Duebec	1-5	137	30-27-3-3	40-26
		Dec. 5	@ Quebec	5-4	. W	13-9-0-2	43-17	64	Mar.3	Ouebec	3-5	ĩ	30-28-3-3	32-24
		Dec. 7	@ Utah	3-3	Τ .	13-9-1-2	40-33	65	Mar. 8	Hamilton	4-3	w	31-28-3-3	26-22
		Dec. 8	@ Utah:	3-2	W	14-9-1-2	24-24	66	Mar. 10	Hamilton	1-3	ï	31-29-3-3	27-25
		Dec. 9 😮	@ Houston	2-4	· ï	14-10-1-2	42-25	67	Mar. 13	@ Grand Rapids	1-2	Ĺ	31-30-3-3	28-23
		Dec. 12	Chicago	1-5	i a	14-11-1-2	46-18	68	Mar. 15	Grand Rapids	5-0	· w	32-30-3-3	28-31
		Dec. 14	Hamilton	7-3	W.	15-11-1-2	47-24	69	Mar. 17	Saint John	5-2	w ·	33-30-3-3	24-28
		Dec. 15	Hamilton	6-3	W	16-11-1-2	45-20	70	Mar. 20	Saint John	6-0	w -	34-30-3-3	28-43
		Dec. 19	Grand Rapids	2-3	W -	16-12-1-2	24-33	- 71	Mar. 22	Houston	3:4	ï.	34-31-3-3	23-24
		Dec. 21	Houston	4-6 -	a is	16-13-1-2	25-34	72	Mar. 24	Houston	5-2	w	35-31-3-3	28-27
		Dec. 22	Houston	3-5	1	16-14-1-2	27-32	73	Mar. 27	(a) Milwaukee	2-1	w	36-31-3-3	28-28
		Dec. 27	Chicago	4-0	- W -	17-14-1-2	27-36	74	Mar. 29	@ Hartford	1-0	w	37-31-3-3	20-27
		Dec. 28	@ Houston	2-1	. W	18-14-1-2	25-26	75	Mar. 30	@ Hartford	3-4	w	37-31-3-4	30-27
		Dec. 29	@ Chicago	6-3	W	19-14-1-2	29-33	76	Apr. 1	@ Ouebec	5-3	W	38-31-3-4	21-33
		Dec. 31	. Utah -	2-3	L	19-15-1-2	25-32	77	Apr. 3	@ Quenec @ Chicago	5-4	OTW	39-31-3-4	26-37
		Jan. 2	a Hamilton	4-3	. W	20-15-1-2	33-37	78	Apr. 5	@ Unicago @ Hamilton	2-2	- T	39-31-3-4	34-35
				1-7	. I	20-15-1-2		79			3-4	5.1	39-31-4-4	25-29
		Jan. 4 Jan. 5	@ Hamilton @ Milwaukee	1-7 3-6	. F	20-16-1-2	36-28 34-37	. 79 80	Apr. 6 Apr. 7	@ Hamilton Grand Rapids	3-4 2-5	1	39-32-4-4	33-22
	40	Jan. D	@ www.wankee	3"0	e p	CO-11-1-C	34"31	dU	wht. (orand Rapids	ç:0	. L	33-33-4-4	33-66

Game decided in a shootout · When two figures are given, Moose total is first

	TSTICS

	PLAYER	- 7	PU5	GP	b	A	115	*/-	PTIVI	эн	PLI		PLAYER .		PUS	GP	6	A	P)5	+/-	PTIVI	эн	PLI	٠
	Kariya, Steve		LW '-	67 -	25	37 :	62 4	0	-,48	179	14	_	Hay, Darrell		·D	53	5	8 -	13	1	29	77	6.5	
	Savage, Andre		С	- 76	35 🦩	26	61	14	115	182	19.2		Tezikov, Alexei		D	28 -	. 5	6	11	-4	16	50	10	
	Ready, Ryan		LW.	. 72	23	32	55	0	73	182	12.6		Druken, Harold		- C	11	. 2	9	11 .	5	4	16	12.5	
	Kurtz, Justin		D	52	10	29	39	-10	64-	122	8.2		Bouck, Tyler		RW .	20	4	. 4	8	3	25 🦠	32	12.5	
	Roy, Jimmy		. LW	73	16	22	38 .	22	167	122	13.1		Fedorov, Fedor		С	. 8	2	1	3	3	6	8	25	
	Reid, Brandon		C .	- 60	18	19 .	37	2	6	125	14.4		Martynyuk, Denis		LW	15	-1	2	3 .	3	. 0	8	12.5	
	Holden, Josh		C	. 68	16	17	33	-1	187	165	. 9.7		Cabana, Paul		RW	-4	0	1	1.	1	- 4	4	0	
	Cipolla, Jason		С	67	12	21	33	-1	58	115	10.4		Bonni, Ryan		D	11	0	1	1.	-6	33	12	O O	
	Leeb, Brad		LW	60	17	15	32	-6	45	155	11		Auld, Alex		G	21	0 -	-1.	1	0.	0	0	. "0	
	Kavanagh, Pat		RW	70.	13	19	32	4	. 100	117	11.1		Brochu, Martin		G	29	0	1	1	0	2	0	.0	
	Chapman, Brian		D	72	5	30 -	. 32	7	95	96	2.1		Michaud, Alfie		G .	32	0	1	1	0	7	0	0.	
	Vasiljevs, Herbert		RW	31	12	14	26	6	10	81	14.8		Darby, Regan	10	D	39	. 0	1	1	-2	196	26	. 0	
	Allen, Bryan		. D	68	7	18	25	1	121	112	6.3		Swanson, Kevin		G	1	0	. 0	0	. 0	0	. 0	0 .	
è	Komarniski, Zenith		D	77	5	20	25	0 .	153	150	3.3		Salajko, Jeff		G	1	0	. · · 0	.0 .	. 0	0 '	0	0	
	Helmer, Bryan		D -	34.	6	18	24	18	. 69 .	76	7.9		Luciük, Andrew		LW	-1	0	. 0	0	0	0	. 0	0	
	Warriner, Todd		LW	30	7	- 13	50	6	32	101	6.9		Greenough, Nick		RW	2	0	0	0 -	0	5 -	1	. 0	
	Morrison, Justin		RW	64	10	9	19	-7	37	85	11.8		Fichaud, Eric		G	5	0	· 0	. 0	0	, O	0	- 0	
	Chubarov, Artem		С.	. 19	7	12.	19	8	- 4	55	12.7		Scissons, Jeff		С	7 -	0	.0	0	-1	2	3	0	
	Brown, Mike		LW	31.	7	19	16	1 .	155	47	14.9		Norrie, Jason		RW -	7 -	. 0	0	0	-1	· 55	1	0 '	
	Widorony Dono		n	£1	2	11	1/1	10	15	50	5.0													

	GOALTENDER	()	GP	MIN	GA	GAA	. W	3.5	L	. T 📆	SVS	%	- SO	_
	Michaud, Alfie	No. 14	32	1749	78	2.68	16		10	1	760	0.907	4	ē
	Fichaud, Eric	100	. 5 😘	279 .	13	2.8	. 5		-3	. 0	121	0.903	1	
	Swanson, Kevin		1	20 -	1	3	0		0	. 0	10	0.909	0	
š	Brochu, Martin	and the first of the second	29	1625	91	3.36	10		14	. 3	683	0.882	. 1	
	Auld, Alex	Sealer Section 1	- 21 -	1104	65	3.53	11		-9	. 0	. 483	0.881	1	
	Salajko, Jeff	4.4	1	40	6	9	0	1.4	1	0	16 · ·	0.727	-0	
	TOTALS		. 80	4838	260	3.22	39	-	37	4	2073	0.889	. 7	

2002-03 SEASON SUMMARY (AHL)

						SCH	EDULI	AND R	ESULTS					1				
	#	DATE	OPPONENT	SC	RES	RECORD	SOG	#	DATE		OPPONENT		SC.	R	ES	RECORD	SOG	
_	1	Oct. 11	Worcester	4-1	W '	1-0-0-0	42-35	41			Hartford	-	4-0		W	19-18-4-0	26-33	Ξ,
	2	Oct. 12	Worcester	6-4	W	2-0-0-0	55-59	42			@ San Antonio		1-2		ĽĖ,	19-19-4-0	24-32	
	3	Oct. 14	@ Lowell *	-3-2	- W	3-0-0-0	33-32	- 43			@ Houston	17	1-4		L . "	19-20-4-0	18-26	
4	4	Oct. 18	@ Saint John	2-4	,Li,	3-1-0-0	30-24	. 44			@ Houston		1-6		L / //	19-21-4-0	25-42	
	5	· Oct. 19	@ Saint John न	2-4	Ĺ	3-2-0-0	34-25	· 45			Saint John		2-1		W 🤟	20-21-4-0	14-36	
	6	Oct. 20	@ Portland	. 5-5	T	3-2-1-0	42-36	. 46			Saint John		3-5	9.00	L '	20-22-4-0	36-31	
	7	Oct. 22	@ St. John's	.4-5	L	3-3-1-0	44-38	47	Jan. 24	30	Hamilton.		5-3		W	21-22-4-0	28-17	
	8	Oct. 23	@ St. John's	1-4	AL 1	3-4-1-0	41-35	. 48	Jan. 25		Hamilton		5-8		Lyr	21-23-4-0	26-26	
	9 .	Oct. 25	Springfield	6-4	W	4-4-1-0	31-26	49	Jan. 28		Chicago		4-3		W.	22-23-4-0	40-26	
	10	Oct. 26	Springfield	1-3	L	4-5-1-0	49-29	50			Chicago		5-4		W	23-23-4-0	24-23	
+	11	Oct. 30	@ Hartford	4-3	OTW	5-5-1-0	40-21	51	Jan. 31		@ Hamilton		2-3		L 7.	23-24-4-0	42-26	
	12	Nov. 1	@ Portland	. 2-5	Lit	5-6-1-0	'44-28	52	Feb. 1		@ Hamilton		3-2	. 0	TW.	24-24-4-0	30-28	
	13	Nov. 2	@ Worcester	6-7	L	5-7-1-0	. 25-37	-53	Feb. 5		@ Manchester		5-5		Τ.	24-24-5-0	26-38	
	14	Nov. 3 -	@ Lowell	5-3	. , W	6-7-1-0	44-32	- 54	Feb. 7		@ Manchester		1-5		L	24-25-5-0	> 37-31	
	15	Nov. 8	Lowell	3-1	W -	7-7-1-0	30-32	55	Feb. 8		@ Springfield		3-3	100	Τ .	24-25-6-0	39-32	
	16	Nov. 9	Lowell	2-1	W	8-7-1-0	24-31	56	 Feb. 9 		@ Providence	36	2-4		L	24-26-6-0	35-17	
	17	Nov. 12	@ Grand Rapids	0-4	L	8-8-1-0	15-37	57	Feb. 13		Hamilton		2-4		Ĺ.	24-27-6-0	23-32	
	18	Nov. 15	San Antonio	5-5	T	8-8-2-0 -	35-30	58	Feb. 14		Hamilton		1-4		L	24-28-6-0	39-28	
	19	Nov. 16	San Antonio	5-5	-T	8-8-3-0	33-26	59	Feb. 19		Houston		5-2		W .	25-28-6-0	27-29	
	50	Nov. 22	Saint John	5-3	W ·	9-8-3-0	30-29	. 60	Feb. 21		Houston		3-3		T	25-28-7-0	30-35	
	21	Nov. 23	Saint John	4-3	W	10-8-3-0	19-32	61	- Feb. 23		St. John's		5-2		W.	26-28-7-0	21-33	
	55	Nov. 29	Utah 🦯	2-5	L.	10-9-3-0	27-27	. 62	Feb. 25		St. John's		2-1		W	27-28-7-0	24-22	
	23	Nov. 30	· Utah	2-4	L	10-10-3-0	48-29	63	Feb. 28		@ Saint John		4-2		W .	28-28-7-0	28-36	ě.
	24	Dec. 4	@ Hartford	1-3	L	10-11-3-0	32-34	64	Mar. 2		@ Hamilton	50	0-1		L '	28-29-7-0	24-32	
	25	Dec. 6	@ Bridgeport	4-0	W	11-11-3-0	29-30	65	Mar. 5		@ Bridgeport		4-2		W	29-29-7-0	23-38	
	26	Dec. 7	@ Springfield	3-2	- W	12-11-3-0	25-31	. 66	. Mar. 7		@ Providence		5-1		W	30-29-7-0	32-30	
	27	Dec. 8	@ Worcester	5-2	W	13-11-3-0	32-37	. 67	Mar. 8		@ Saint John		3-0.		W.	31-29-7-0	17-41	
	28	Dec. 11	Manchester	1-2	L	13-12-3-0	29-20	68	Mar. 11		Milwaukee		6-3		Ŵ	32-29-7-0	36-26	
	29	Dec. 13	Manchester .	4-3	OTW.	14-12-3-0	24-32	. 69	Mar. 12		Milwaukee		2-3		L	32-30-7-0	31-30	
	30	Dec. 14	Grand Rapids	2-3	L°	14-13-3-0	28-19	70			Portland		2-1		W.	33-30-7-0	33-35	
	31 .	Dec. 17	Grand Rapids	.2-4	L	14-14-3-0	25-22	. 71			Portland		5-5		I	33-30-8-0	27-41	
	32	Dec. 20	St. John's	1-3	L	14-15-3-0	29-26	72			@ Milwaukee	100	2-0		W	34-30-8-0	25-29	
	33	Dec. 21	St. John's	4-2	- W	15-15-3-0	44-26	* 73	Mar. 20		@ Grand Rapids		3-4	(ITL	34-30-8-1	28-31	
	34	Dec. 28	Bridgeport 7	4-0	W	16-15-3-0	23-23	. 74	Mar. 22		@ Chicago		2-3	(ITL	. 34-30-8-2	26-34	
	35	Dec. 31	Bridgeport	4-2	. w	17-15-3-0	39-33	. 75	Mar. 23		@ Milwaukee		3-1		W.	35-30-8-2	19-44	
	36	Jan. 2	@ Utah	4-0	W	18-15-3-0	. 38-20	76	Mar. 2B		Providence		2-5		L	35-31-8-2	39-32	
	37	Jan. 4	@ Utah	2-6	.L	18-16-3-0	28-36	77	Mar. 30		Providence		4-3	- 0	TW :	36-31-8-2	35-20	
	38	Jan. 5	@ San Antonio	1-1	T	18-16-4-0	32-24	78	Apr. 2		@ St. John's		2-4	100	L	36-32-8-2	37-34	
	39	Jan. 8	@ Chicago	2-4	· L	18-17-4-0	27-37	79	Apr. 4		@ St. John's		3-2	0	TW	37-32-8-2	48-27	
	40	Jan. 10	Hartford'	·.1-2	L /	18-18-4-0	26-20	. 80	Apr. 5		@ Hamilton · .		2-5		L .	37-33-8-2	32-29	
			of a management					19										

^{*} Game decided in a shootout · When two figures are given, Moose total is first

INDIVIDUAL STATISTICS

•	PLAYER 4	POS	GP	G	Α	PTS	+/-	PIM	SH	PCT	PLAYER		POS	· GP	G	Α	PTS	+/-	PIM	SH	PCT
	Reid, Brandon	С	73	18	. 36	54	. 1	18	145	12.4	Nielsen, Chris		C,	33.	3	10	13	. 5	13-	-	= /4/
	Ready, Ryan	LW	68	24	. 26	50 .	1.	52	199	12.1	- Hay, Darrell		D.	43	. 3	. 10	13	. 3	29	- 66	4.5
	King, Jason	RW'	67	50	20	. 40	- 3	15	151	13.2	Herperger, Chris	-	C	, 15	[*] 6	6	12 🐪	-8	. 12	144-	A =
	Kurtz, Justin	D -	71	11.	. 29	40	-3	.65	150	_7.3	Jokela, Mikko		D	35	. 3	7	10	0	17		Ψ,
	Vasiljevs, Herbert	RW	69	10	₹ 29	39	8	30	168	5.9	Vydareny, Rene		. D	. 71	. 5	8	10	-15	46	. 69	2.9 🔩
	Baumgartner, Nolan	• D	59	8	- 31	- 39	15	85 .	109	7.3	Goulet, Jason	42	C	23.	. 1	. 2	3 .	1	5	14	7.1
	Bouck, Tyler	RW	- 76	10	28	38	8	103	113	8.8	Lindgren, Mats		LW	. 4	0 '	. 1	1.	-1	6	5	.0 -
	Helmer, Bryan	D	60	7	24	31	-10 -	82	147	4.8	Allen, Bryan		D	7	. 7 0	- 1	1	3	4	16	0
	Kavanagh, Pat	- RW	63	. 15	15	. 30	7.	96	127	11.8	Moss, Tyler		G	42	0	1	. 1	0-	20	0	D
	Kariya, Steve	LW	38	14	. 14	- 28	-5	18	. 103	13.6	Skudra, Peter		G	1	0	. 0	* O	0	0	0	0 .
	Farkas, Jeff	C	39	11	14	25 .	-4	28	113	9.7	Minard, Mike		G	45 A	- 0	0	0	0	. 0	.01	0
	Komarniski, Zenith	LW	53	15	8	23	-6	94	127	11.8	Smith, Tim		F	3 -	. 0.	0	. 0	-2 .	0	0 .	0
	Fedorov, Fedor	С.	50	10	13	23	4	61	98	10.2	Shmyr, Jason		LW	4	.0	0 -	0	0 .	, 2	2	0 -
	Obsut, Jaroslav	D	60	6.	13	19	5	-59	93	6.5	Payette, Andre		LW	8	0	0	0	-1	67	1	0
	Smith, Nathan	C	53	9	. 8	. 17	6	30	47	19.1	Martynyuk, Denis		LW	8	0	.0	. 0	· -1	. 4	8	0
	Chapman, Brian	Ď.	60	3.	14	17	6	65.	<u>.</u> 65	4.6	Darby, Regan		D	10	0	0	0	-7	30	1 .	0
	Morrison, Justin	RW	30	- 10	6	16	-3	13	54	18.5	St. Croix, Chris		D	10	. 0	0	0	0	12	10	0
	Roy, Jimmy	LW '	50	-5	10 *	15	0	95	91	5.5	Auld, Alex		G	37	- 0	0	0 -	. 0	. 4	0	0
	Projehood John	DIM	/17		10 "	15		100	///	10 //		100									*

			-		
12117	1 I L N	HED	STAT	1611	1.6

DUALIENDER	-	UF "	INITIA	UM ·	UAA				343	/0	30 //*
Auld, Alex		. 37	2208	97 .	2.64	15	19	· 3	955_	0.908	3 .
Moss, Tyler		42	2502	117	2.81	. 21	. 15	5.	1166	0.909	3
Skudra, Peter		1	60	3	3	1	. 0	⁷ 0	29	0.906	. 0
Minard, Mike	1	- 1 '	59	5 .	5.06	0	1 *	0	24	0.828	0 .
TOTALS		80 -	4853	228	2.82	37	35	8	2174	0.905	6



2003-04 SEASON SUMMARY (AHL)

			*			SCHE	DULE AND	RE	SULTS	3 B				
	#	DATE	OPPONENT	SC RE	S RE	CORD	SOG	#	DATE	OPPONENT	SC	RES C	RECORD :	SOG
	1	Oct. 11	St. John's	4-5 L	, 0	1-1-0-0	26-32	41	Jan. 9	@ Rochester	-3-2	W	16-18-6-1	25-32
	2	Oct. 13	St. John's	6-2 W	N 1	-1-0-0	33-24	42	Jan. 10	@ Hamilton	0-6	11.	16-19-6-1	25-46
	3	Oct. 15 -	@ Milwaukee	1-1- T	· 1	1-1-1-0	24-37	43	Jan. 11	@ Rochester	1-2	L	16-20-6-1	26-30
Φħ.	4	Oct. 16	@ Chicago	3-4 OT		1-1-1-1	26-41	44	Jan. 14	@ Grand Rapids	3-3	T	16-20-7-1	27-32
	5	Oct. 18	@ St. John's	1-3 L	, 1	1-2-1-1	35-27	45	Jan. 16	@ Cincinnati	3-4 🛬	OTL	16-20-7-2	31-36
	6	Oct. 19	@ St. John's	4-1 ' W	. 6	2-2-1-1	41-35	46	Jan. 17	@ Chicago	1-5	. L	16-21-7-2	20-41
	7 .	Oct. 22	Hamilton	- 1-2 · L		3-1-1	26-27	47	Jan. 23	Toronto	0-4	L	16-22-7-2	24-27
	8 .	Oct. 24	Hamilton -	0-5 L	. 5	-4-1-1	23-34	48	Jan. 24	Toronto	4-2	W	17-22-7-2	34-23
٠,	-9	Oct. 26	Binghamton	1-3 E	í	2-5-1-1	23-24	49	Jan. 30	** Houston	2-5	(b)	17-23-7-2	34-26
	10	Oct. 28	Binghamton	2-2 T	â	-5-2-1	40-19	50	Jan. 31	Houston	7-2	W	18-23-7-2	36-30
	11	Oct. 31	@ San Antonio .	2-3 L	2	-6-2-1	33-27	51	Feb. 5	@ Cleveland	- 5-2	* W	19-23-7-2	31-28
	15	Nov. 2	a Houston	1-2 L		2-7-2-1	14-30	52	Feb. 6	@ Rochester	4-1	· W ·	20-23-7-2	24-29
	13	Nov.4	@ Houston	3-1, W	3	3-7-2-1	38-28	53	Feb. 7	@ Cleveland	1-5	L	20-24-7-2	26-34
	14	, Nov. 5	@ San Antonio	1-4 L	3	1-8-2-1	41-21	54	Feb. 11	@ Milwaukee	1-5	. F.	20-25-7-2	19-41
	15	Nov. 7	Chicago	1-2 L	3	1-9-2-1	34-20	55	Feb.13	@ Grand Rapids	. 0-4	L -	20-26-7-2	22-23
	16	Nov. 8	Chicago	'3-3 🎻 T	3	1-9-3-1	29-28	56	Feb. 14	@ Cincinnati	1-3	L' '	20-27-7-2	32-27
	17	Nov. 12	@ Utah	2-5 L		-10-3-1	21-28	57 '	Feb. 15 🕝	@ Hamilton	2-4	L	20-28-7-2	22-37
	18	Nov. 15	@ Utah	3-1 W	4	-10-3-1	30-26	58	Feb. 20	San Antonio	5-0	W	21-28-7-2	27-37
	19	Nov. 21	Cincinnati	4-2 W	5	10-3-1	36-29	59	Feb. 21	San Antonio	3-2	W	22-28-7-2	23-38
	50	Nov. 22	Cincinnati	2-1 W		-10-3-1	27-31	60	Feb. 24	Albany	5-5	T	22-28-8-2	29-32
•	21	Nov. 29	Toronto	2-4 L		-11-3-1	33-27	61	Feb. 25	Albany	3-2	OTW	23-28-8-2	.42-18
	55	Nov. 30	Toronto	. 3-1 - W		-11-3-1	29-24	62	Feb. 29	Milwaukee	3-6	₹ L	53-59-8-5	38-29
14	23	Dec. 5	Rochester	4-3 OT\		-11-3-1	43-39	63	Mar. 2	Milwaukee	3-0	W	24-29-8-2	45-26
	24	Dec. 6	Rochester	1-3 L		-12-3-1	22-26	64	Mar. 5	Syracuse	4-4	T	24-29-9-2	34-36
5	25	Dec. 10	@ Binghamton	3-0 W		-12-3-1	29-34	65	Mar. 6	Syracuse	0-1	L	24-30-9-2	50-9
	26	Dec. 12	 a Syracuse 	5-4 OTV)-12-3-1	59-55	66	Mar. 10	Cleveland	0-0	Τ	24-30-10-2	20-21
	27	Dec. 13	@ Cleveland	2-7 L		1-13-3-1	39-44-	67	Mar. 12	Cleveland	5-1	W	25-30-10-2	39-32
	28	Dec. 14	@ Hamilton		.* 10)-14-3-1	25-31	68	Mar. 13	@ Toronto	0-3	L	25-31-10-2	29-38
	29	Dec. 16	@ Cleveland , .	6-1' W		-14-3-1	34-31	69	Mar. 15	@ Hamilton	2-5	L	25-32-10-2	30-35
	30	Dec. 17	@ Albany	5-0 M		-14-3-1	23-26	70	Mar. 16	@ Albany	3-0	W -	26-32-10-2	22-26
	31	Dec. 19	Grand Rapids	3-0 W		1-14-3-1	19-27	71	Mar. 18	@ Toronto	3-2	W	27-32-10-2	38-38
	32	Dec. 21	Grand Rapids 🔭	3-4 · . · L		3-15-3-1	26-24	72 -	Mar. 19	@ Syracuse	5-4	OTW	28-32-10-2	32-40
	33	Dec. 26	@ Toronto	3-4 L		1-16-3-1	31-25	73	Mar. 21	@ Rochester	2-5	L .	28-33-10-2	26-42
	34 .	Dec. 28	@ Toronto	4-4 - T		1-16-4-1	26-29	74	Mar. 24	 @ Binghamton 	4-1	W	29-33-10-2	48-26
	35	Dec. 29	Cleveland	. 4-2 W		1-16-4-1	44-24	75	Mar. 26	Rochester	3-1	W	30-33-10-2	39-34
	36	Dec. 31	Cleveland	2-5 L		1-17-4-1	50-24	76	Mar. 28	Rochester	1-6	L	30-34-10-2	26-44
	37	Jan. 2	. Utah -	3-3 T		I-17-5-I	38-24	77	Apr. 2	St. John's	7-4	W	31-34-10-2	34-38
	38	Jan. 3	Utah	. 4-2 W		5-17-5-1	38-19	78	Apr. 4	St. John's	5-5	1 T	31-34-11-2	33-54
	39	Jan. 6	@ St. John's	2-4 L		i-18-5-1	33-29	79	Apr. 8	. Hamilton .	1-6	· L ·	31-35-11-2	18-37
	40	Jan. 7	@ St. John's	3-3 T	15	-18-6-1	38-36	80	Apr. 10	Hamilton	6-3	· W	32-35-11-2	37-33

Game decided in a shootout . When two figures are given, Moose total is first

INDIVIDUAL STATISTICS

	PLAYER	ň,	POS	GP	(3	Α.	PTS	+/-	PIM	SH	PCT	PLAYER -		POS	GP	G	Α	PŢS	+/-	PIM	SH	PCT	
	Reid, Brandon	_	C	73 -	1	9	39 :	58	. 2	-,20	172	11	Kesler, Ryan	_	٠F	33	3	8	11	-4	29	77	3.9	
	Kavanagh, Pat		RW	- 73	5	3 -	55	45	3	69	173	13.3	Grenier, Martin		D	38 -	.5	4	9 '	6	145	. 38	13.2	
	Fedorov, Fedor		C	. 58	5	3	16	39	-8	52	135	17	Eakins, Dallas		- D	64	-1	7	8 .	. 0	68	49	. 2	
	Obsut, Jaroslav		D	65	1	1	26	37	9	42	152	7.2	Varlamov, Sergei		LW	. 12	4	. 2	6	3	10 🦠	-	-	
	Morrison, Justin		. RW	66 -	1	8	18	36	3	27 .	134	13.4	St. Croix, Chris		D	12	1.	1	2	-1	8	8	12.5	
	Pronger, Sean		C:	- 68	1	7	15 .	32	0	68	-	-	Bieksa, Kevin		D	. 4	0	2	2 .	1	. 5	- '. 3	0	
	Koltsov, Kirill		D.	. 74	- 7	7	25	35	-15	62	96	. 7.3	Moss, Tyler		G	35	0	2.	2.	0	- 9	0	0	
	Roy, Jimmy		LW	78	1	3 .	16	29	-9	186	159	8.2	Blouin, Sylvain		LW	11	1	0	1 .	4	55	-	-	
	Baumgartner, Nolan		-D	55	6	3	21	27	-5	101	100	6	Schultz, Jesse		D	2	0 -	-1	1	-1	. 0	1	. "0	
	Bouck, Tyler		RW	49	1	1	14	25	-3	. 100	108	10.2	Lehoux, Jason		C	1.	Ō	0	0	-1	5	0	0	
	Ready, Ryan.		LW	64		7	18 -	25	-16	- 55	151	4.6	Smith, Tim		F	1 '	0	0	0	0	0	0	0-	
	King, Jason		LW	29	1	2	11 .	23	-5	6	103	11.7	Cabana, Paul	10	RW	1	0	.0	0	0.	0	0,	. 0	
	Smith, Nathan	٠.	C	. 76		ļ	16	20	-13	71	97	4.1	Hedberg, Johan		G	2	0	. 0	0	. 0	5	. 0	0 .	
è	Mojzis, Tomas		D	63		5	13	18	-11	50	127	3.9	Burrows, Alexandre		LW	. 5	0	O	.0	. 0	0 '	0	0	
	Nolan, Brandon		C -	48-	1	7"	10	17	-6	. 18 .	55	12.7	Komarniski, Zenith		LW	10	0 ,	0	0	-2	35	.29	0	
	Jokela, Mikko		D	78	Ę	5	10	15	11	52	123	4.1	McVicar, Rob		G	10	0 -	0	0	0	0 -	0	. 0	
	Sarno, Peter		С	23	Ę	5	9	14	-8	6	- 1	-	Brookbank, Wade		D	4	0	0	.0	0	. 12	-	0	
	Vydareny, Rene		. D .	. 50	í	2	10:	12	-6	16	41	4.9	Auld, Alex		G	40 -	0	0	0	. 0	4 -	0	0	

CONTENDED STATISTICS

GUALIENDER	 Control of the control of the control	GP	MIN	ĿΑ	GAA	. W	5 L	100	575	%	- 50
Auld, Alex	No. 14	40 -	- 2329	99	2.55	18	16	4.	1071	0.915	4
Moss, Tyler		32 😼	1882	91	2.9	. 10	- 16	- 5	789	0.897	3
McVicar, Rob		10	513	25	2.92	4	. 3	. 5	264	0.913	0
Hedberg, Johan	and the first of the second	2	124	9	4.32	0	. 5	. 0	68	0.883	. 0
TOTALS	Sealer Section 1	- 80 -	4875	232	2.85	32	37	-11	2192	0.904	7

2004-05 SEASON SUMMARY (AHL)

				4 9	SCI	HEDULE	AND RE	SULTS		1	-
	,#	DATE	OPPONENT	SC RES	RECORD	SOG	#	DATE CONTRACT	OPPONENT	SC RES	RECORD SOG
-	1	Oct. 13	@ Wilkes-Barre	6-3 W	1-0-0-0	25-19	41	Jan. 18	Wilkes-Barre	4-5 SOL	27-10-1-3 22-26
	2	Oct. 15	@ Rochester	7-2 W	2-0-0-0	27-30	42	Jan. 20	Wilkes-Barre	3-2 SOW	28-10-1-3 28-34
	3	Oct. 16	@ Cleveland *	6-4 · W	3-0-0-0	36-26	43	Jan. 21	@ Edmonton	1-3 L	28-11-1-3 26-39
4	4	Oct. 17	@ Hamilton	3-4 L	3-1-0-0 🚤	36-29	. 44	Jan. 23	@ Edmonton	3-1 W	29-11-1-3 34-27
	5	· Oct. 22	Edmonton 😤	0-3 L	3-2-0-0	26-25	7- 45	Jan. 28	@ Utah	3-4 SOL	29-11-1-4 33-26
	6	Oct. 23	Edmonton	4-5 L	3-3-0-0	21-37	. 46	Jan. 29	@ Utah	3-2 SOL	29-11-1-5 38-36
	7	Oct. 25	@ St. Johns	.3-1 W	4-3-0-0	30-26	47	Jan. 31	Grand Rapids	2-0 W	30-11-1-5 27-18
	8	Oct. 26	@ St. John's	2-4 L	4-4-0-0	35-31	48	Feb. 1	Grand Rapids	1-5 L //	30-12-1-5 36-17
	9 .	Oct. 29	@ Rochester	3-2 OTW		30-40	49	Feb. 4	San Antonio	2-3 SOL	30-12-1-6 28-27
	10	Oct. 30	@ Binghamton	5-3 W	6-4-0-0	28-46	50	Feb. 5	San Antonio	.5-1 W	31-12-1-6 28-23
•	11	Oct. 31	@ Hamilton	2-1 W	7-4-0-0	33-33	51 .	Feb. 11	@ St. John's	4-3 SOW	32-12-1-6 38-30
	12	Nov. 4	Utah	., 2-1 ` W	8-4-0-0	45-30	52	Feb. 12	@ St. John's	1-6 L ,	32-13-1-6 30-40
	13	Nov. 6	Utah	1-2 SOL	8-4-0-1	37-27	- 53	Feb. 18	Edmonton	3-2 . OTW	33-13-1-6 29-20
	14	Nov. 11 -	@ Cleveland	2-3 · SOL	8-4-0-2	30-37	54	Feb. 19	Edmonton	2-1 W	34-13-1-6 25-30
	15	Nov. 12	@ Cincinnati	4-2 · . W	9-4-0-2	26-27	55	Feb. 23	@ Wilkes-Barre	1-2 L	34-14-1-6 31-30
	16	Nov. 13	@ Cincinnati	2-1 W	10-4-0-2	27-37	56	 Feb. 24 	@ Syracuse	3-5 L	34-15-1-6 42-24
	17	Nov. 17	St.John's	4-2 W	11-4-0-2	42-38	57	Feb. 26	@ Hamilton	2-4 L	34-16-1-6 45-34
	18	Nov. 19	St. John's	3-5 L	11-5-0-2	35-25	58	Mar. 5	Rochester	4-5 L	34-17-1-6 41-24
	19	Nov. 27	Milwaukee	* 2-1 OTW	12-5-0-2	30-41	59	Mar. 6	Rochester	4-5 . OTL .	34-17-2-6 19-26
	50	Nov. 28	Milwaukee _	3-4 L	12-6-0-2	. 26-25	. 60	Mar. 9,	@ Grand Rapids	4-2 W	35-17-2-6 26-32
	21	Nov. 30	Cincinnati	4-2" W	13-6-0-2	33-21	-61	Mar. 11	@ Grand Rapids	2-3 OTL	35-17-3-6 28-33
	.55	Dec. 2	Cincinnati	4-1 W	14-6-0-2	26-20	. 65	Mar. 12	@ Chicago	0-1 L	35-18-3-6 21-25
	53	Dec. 4	Binghamton	1-4 L	14-7-0-2	- 24-21	63	Mar. 13	@ Chicago	2-5 L	35-19-3-6 39-25
	24	Dec. 5	Binghamton	5-4 W	15-7-0-2	29-28	64	Mar. 15	@ Milwaukee	1-2 SOL	35-19-3-7 27-51
	25	Dec. 10	@ Edmonton	3-2 W	16-7-0-2	30-40	65	Mar. 17	a Milwaukee	5-2 W	36-19-3-7 23-32
	56	Dec. 12	@ Edmonton	3-2 W	17-7-0-2	24-35	66	Mar. 19	Houston	8-1 W	37-19-3-7 26-26
	27	Dec. 17	Hamilton	3-4 L	17-8-0-2	30-33	. 67	Mar. 20	Houston	2-0 W.	38-19-3-7 37-21
	58	Dec. 18	Hamilton	4-2 W	18-8-0-2	22-25	. 68	Mar. 24	St. John's	6-4 W	39-19-3-7 32-25
	59	Dec. 27	@ Cleveland	4-0 W	19-8-0-2	33-30	· •69	Mar. 26	St. John's	2-7 L	39-20-3-7 27-37
	30	Dec. 28	@ Cleveland	2-3 OTL	19-8-1-2	21-45	. 70	Mar. 30	@ Hamilton	1-2 L	39-21-3-7 26-33
	31	Dec. 31	Chicago	3-4 · ∴ L	19-9-1-2	27-29	71	Apr. 1	@ Syracuse	3-2 OTW	40-21-3-7 38-30
	32	Jan. 1	Chicago	6-0 W	20-9-1-2	32-25	. 72	Apr. 2	@ Binghamton	3-4 L	40-22-3-7 26-39
	33	Jan. 4	Cleveland	3-2 - W	21-9-1-2	31-19	* 73*	Apr. 5 .	Syracuse	3-1 W	41-22-3-7 32-25
	34	Jan. 5	Cleveland 7	3-0 W	22-9-1-2	24-23	. 74	Apr. 6	Syracuse -	3-4 L	. 41-23-3-7 38-19
	35 :	Jan. 8	Edmonton	2-3 L	22-10-1-2	36-27	. 75	Apr. 9	Hamilton	1-4 L	41-24-3-7 32-14
	36	Jan. 9	Edmonton	2-1 SOW	23-10-1-2	34-18	. 76	Apr. 10	Hamilton	1-4 L	41-25-3-7 22-15
	37	Jan. 11	@ San Antonio	6-3 W	24-10-1-2	30-24	-77	Apr. 12	@ Edmonton	3-2 . W .	42-25-3-7 30-21
	38	Jan. 13	@ San Antonio	3-0 W	25-10-1-2	25-21 21-40	78	Apr. 13	@ Edmonton	2-3 L 7-2 W	42-26-3-7 35-30 43-26-3-7 29-19
	39 40	Jan. 14	@ Houston @ Houston	3-2 W	26-10-1-2 27-10-1-2	39-22	· 79	Apr. 15 Apr. 16	Cleveland Cleveland	7-2 W	43-26-3-7 29-19 44-26-3-7 39-13
	40	Jan. 16	@ Houston	** 0-1 W	51-10-1-5	39-66	80	Apr. 10	Pieneiaud	arc W	44-50-3-7 39-13

^{*} Game decided in a shootout • When two figures are given, Moose total is first

INDIVIDUAL STATISTICS

ŕ	PLAYER 👙	F	POS	GP	G	Α	PTS	+/-	PIM	SH	PCT	PLAYER	POS	GP	G	Α	PTS	+/-	PIM	SH	PCT
	Sarno, Peter		С	80	16	. 66	. 85	. 11	53	114	0.14	Nolan, Brandon	, C	48.	4	8	12	. 8	16	47	0.85
	Goren, Lee		RW	79	32	. 30	62 .	24.	117	241	0.133	DiPenta, Joe	D	73	. 5	. 10	12	. 18	48	- 59	0.34
	Kesler, Ryan		F 134	78	30	27	. 57	- 55	105	. 505	0.149	Brookbank, Wade	Β,	68	. 0	10	10	. 5	. 285	. 35	∴ 0
	King, Jason 🦸		LW -	59	26	. 27	53	1	. 22	212	0.123	Jaffray, Jason	LW "	14	. 4	4	8	7	6		Ψ,
	Heerema, Jeff		RW	80	14	₹ 31	45	. 9	67	187	0.75	Groulx, Danny	. D	16	. 5	5	7	5 💸	16		- 4,
	Green, Josh	. 7	LW -	67	21	- 19	40	6	72	180	0.117	Aitken, Johnathan 🚬	D	46.	1	. 6	7 '	. 4	101	58	0.17
	Bieksa, Kevin		D	80	12	27	39	21	192	189	0.63	Smith, Tim	F	. 29	4	. 0	4-	1	6	15 *	0.267
	Baumgartner, Nolan		D	78	9	30	39	-5 -	51	150	0.6	Pecker, Cory	RW	12	71	- 1	. 2	-2	8	1 -	-, 1
	Mojzis, Tomas		D.	80	. 7	23	. 30	1.	62	153	0.46	Rypien, Rick	C	8	1	1	. 2	0-	5	8	0.125
	Burrows, Alexandre		LW	72	9	17	- 26	3	107	. 83	0.108	Auld, Alex	G	50	0	. 2	5	0	2	0	0 .
	Schultz, Jesse		D	70	9	15	24 .	-1 🦩	33	69	0.13	Flaherty, Wade	G	36	0	. 5	5	0	. 0	.0	0
	Morrison, Justin		RW	71	11	. 10	21	1	33	102	0.108	Amadio, Greg	D	1 .	D.	0	. 0	0.	4	0 .	0
	Roy, Jimmy		LW _.	50	10	7	17	5	187	60	0.167	Zultek, Matt	LW	1	.0	0	. 0	0	· 5	0	0 -
	Koltsov, Kirill		D	28	3.	14	17	3	-42	34	0.88	Lehoux, Jason .	LW	3	0	0	. 0	0	15	0	.0
	Smith, Nathan		C	72	7	. 9	16	-11	67	71	0.99	Fitzpatrick, Chanse	F	6	. 0	0	. 0	- 0	. 15	5	0
	Huskins, Kent	,	b.	65	5,	11	16	-4	41.	61	0.82	McVicar, Rob	G	1	-0	0	0	0	0.	0	0

HILALI	ΓENDER	STAT	15111:5	

GOALTENDER	-	. ● GP	MIN	GA	∖ GA <i>P</i>	A : W	-	E.	T	SVS	%	SO 🦽
Flaherty, Wade		. 36	2009	78	2.33	19	19	10	3	873	0.918	4 .
Auld, Alex		50	2763	118	2.56	. 25		18	4.	1178	0.909	2
McVicar, Rob		1	61	. 3	2.92	. 0		1	⁷ 0	42	0.933	. 0
TOTALS	100	80	4861	210	2.59	44		36	7	2093	0.909	6 .



2005-06 SEASON SUMMARY (AHL)

			1 × 1		S	CHEDULE	AND I	RESULT	5	4			
	#	DATE	OPPONENT	SC RE	S RECORI	SOG S		DATE	OPPONENT	SC ·	RES "	RECORD	SOG
	1	Oct. 7	a Peoria	3-4 L	. 0-1-0-0	32-37	4	Jan. 8	@ Cleveland	4-5	OTL	23-13-3-2	34-36
	2	Oct. 8	@ Peoria	1-2 L	.5 0-2-0-0	26-28	. 4	2 Jan. 13	Philadelphia	3-1	. W	24-13-3-2	27-15
	3	Oct. 12 -	@ Omaha	- 2-1:- W	1-2-0-0	27-27	4:	3 Jan. 14	Philadelphia .	2-0	W	25-13-3-2	21-42
54.	4	Oct. 14	@ Milwaukee	1-0 W	2-2-0-0	18-39	4	Jan. 20	Hamilton	4-2	W	26-13-3-2	28-19
	5	Oct. 15	@ Chicago	3-1 W	3-2-0-0	20-28	. 4	i Jan. 21	Hamilton	4-1	W	27-13-3-2	38-25
	6	Oct. 20	Peoria	- 6-1 W	4-2-0-0	29-24	. 4	3 Jan. 25	@ Rochester	. 3-1	· W	28-13-3-2	29-25
	7	Oct. 21	Peoria	. 0-4 L	4-3-0-0	16-32	. 4	7 Jan. 27	@ Philadelphia	2-1	OTW	29-13-3-2	31-29
	8	Oct. 27	Cleveland	5-4 W	5-3-0-0	35-25	- 4	Jan. 28	@ Syracuse	3-5	L.	29-14-3-2	39-34
	-9	Oct. 29	Cleveland	4-0 W	6-3-0-0	24-27	4	3 Jan. 29	@ Hamilton	. 4-5	SOL	29-14-3-3	40-35
	10	Nov. 2	@ San Antonio	2-0 W	7-3-0-0	- 29-15	. 51		Iowa	3-2	W	30-14-3-3	27-30
	11	Nov. 4	@ Houston	3-2 SOV	V 8-3-0-0	30-26	.5	Feb. 4	Iowa	- 5-2	* W	31-14-3-3	32-25
	12	Nov. 5	@ San Antonio	: 5-1 W	9-3-0-0	26-21	5		Omaha	1-4	- i -	31-15-3-3	34-20
	13	Nov. 6	@ Houston	2-3. L	9-4-0-0	22-39	5	Feb. 11	Omaha	. 1-5	L	31-16-3-3	21-18
	14	Nov. 11	@ Rochester	6-5 OTI	9-4-1-0	25-42	. 5	Feb. 14	 Grand Rapids 	5-3	. M	.32-16-3-3	18-31
	15 -	Nov. 12	(a) Cleveland	2-3 L	9-5-1-0	· 29-29	5	Feb. 17	(a) Milwaukee	4-7	L-	32-17-3-3	37-25
	16	Nov. 15	@ Grand Rapids	4-5 💰 SOI	. 9-5-1-1	22-54	5	Feb. 18	@ Grand Rapids	3-2	SOW	33-17-3-3	39-44
	17	Nov. 17	- Houston	. 5-4 W	10-5-1-1	36-34	. 5	7 Feb. 24		3-1	W	34-17-3-3	29-22
	18 -	Nov. 18	Houston	2-3 L	10-6-1-1	. 25-34	5	Feb. 25	Wilkes-Barre	2-3	OTL	34-17-4-3	40-31
	19	Nov. 22	Grand Rapids	2-4 L	10-7-1-1	25-35	5	9 Mar. 1	@ Chicago	5-2	W	35-17-4-3	27-41
	20	Nov. 23	Grand Rapids	2-3 SOI		33-31	6	Mar. 3	@ Omaha	2-3	OTL	35-17-5-3	23-33
	21	Nov. 25	@ Toronto	4-3 W	11-7-1-2	36-40	* 6	Mar. 4	@ Iowa	4-3	SOW	36-17-5-3	. 37-25
	22	Nov. 26	@ Cleveland	.3-0 - W	12-7-1-2	27-15	. 6	Mar. 5	@ Iowa	1-3	æ L	36-18-5-3	34-36
14	23	Nov. 27	(a) Cleveland	3-1 W	13-7-1-2	19-25	6	Mar. 10	@ Hamilton	1-2	OTL	36-18-6-3	34-36
	24	Nov. 29	Hamilton	7-2 · W	14-7-1-2	28-18	6	Mar. 11	@ Rochester	2-6	L	36-19-6-3	* 40-27
ς.	25	Nov. 30	Hamilton	4-3 W	15-7-1-2	29-21	6	Mar. 12	@ Toronto	5-2	W	37-19-6-3	23-33
	26	Dec. 2	Rochester	5-6 L	15-8-1-2	38-32	. 6	6 Mar. 15	@ Grand Rapids	2-3	SOL	37-19-6-4	35-37
	27	Dec. 3	Rochester	2-1 - W	16-8-1-2	27-24	6	7 Mar. 17	Chicago	3-2	W	38-19-6-4	24-31
	28	Dec. 7	@ Philadelphia	3-1 W	17-8-1-2	24-33	6	Mar. 18	Chicago	2-4	L	38-20-6-4	27-26
	29	Dec. 9	@ Wilkes-Barre	3-1 W	18-8-1-2	21-28	6	Mar. 24		1-4	L '	38-21-6-4	25-13
	30	Dec. 10	@ Wilkes-Barre	1-7 L	18-9-1-2	20-34	. 71	Mar. 25	Milwaukee	4-1	W -	39-21-6-4	26-22
	31	Dec. 13	Syracuse	5-2 W	19-9-1-2	21-20	-7	Mar. 28	Toronto	3-4	SOL	39-21-6-5	33-29
	32	Dec. 14	Syracuse	4-7 - L'	19-10-1-2	26-39	. 7	Mar. 29	Toronto	4-3	OTW	40-21-6-5	30-26
	33	Dec. 16	San Antonio	2-9 L	19-11-1-2	22-21	. 7	Mar. 31	" Grand Rapids	4-5	OTL	40-21-7-5	32-45
	34 .	Dec. 17	San Antonio	1-0 W	20-11-1-2	34-20	74	Apr. 1	Grand Rapids	4-2	W	41-21-7-5	16-29
	35	Dec. 29	Toronto	. 3-2 OTV	V 21-11-1-2	34-31	. 7	Apr. 4	@ Syracuse	4-6	1	41-22-7-5	.32-28
	36	Dec. 31	Toronto	1-0 W	22-11-1-2	42-16	. 71	Apr. 7	@ Rochester	3-1	W	42-22-7-5	25-32
	37	Jan. 2	Rochester -	1-0 W	23-11-1-2	17-28	. 7		@ Toronto	3-2	SOW	43-22-7-5	37-40
	38	Jan. 3	Rochester	. 1-3 .c. L	23-12-1-2	25-22	78	Apr. 9	(a) Hamilton	3-4	* L *	43-23-7-5	30-29
	39	Jan. 6	@ Toronto	4-5 OTI	23-12-2-2	38-27	79	Apr. 13	Cleveland	1-3	S L S	43-24-7-5	25-16
	40	Jan. 7	@ Hamilton	2-3 , L	23-13-2-2	34-31	. 8) · · Apr. 15	Cleveland	8-1	W	44-24-7-5	33-21

^{*}Game decided in a shootout · When two figures are given, Moose total is first

INDIVIDUAL STATISTICS

PLAYER	A.	POS	GP	G	Α	PTS	+/-	PIM	SH	PCT	PLAYER		POS	GP	G	Α	PTS	+/-	PIM	SH	PCT	4
Schultz, Jesse		RW '-	80 -	37	30 :	67	. 4	-,65	172	21.5	DeMone, James		·D	55-	1	8 -	9	-6	121	34	2.9	•
Darby, Craig		С	- 80	16	36	52	3	44	119	12.6	McIver, Nathan		D	66	. 1	6	7 .	18	155	. 58	3.6	
Jaffray, Jason		LW.	. 73	12	35	47	4	58	126	9.5	Keefe, Adam		- F	31	3	2	5 .	. 1	158	20	15	
Goren, Lee		ŔW	42	22	19	41	. 2 -1	84	141	15.6	Doig, Jason		D ,	18	0	. 4	4	. 1	24 🐧	17	0	
Bayda, Ryan		J. F	59 -	13	25	38	. 6	52 .	159	- 8.2	Flaherty, Wade		G	49	0	3	3	0	6	0	0	
Butenschon, Sven		ŰD∵.	60	15	22 .	37	5.	30	116	12.9	Craig, Matt		C ,	6	-1	1	2 .	-l	. 5	- 11	9.1	
King, Jason		LW	. 36	19	- 14	34	3 1	34	108	. 18.5	Kelman, Scott		C	.3	0	2.	2.	-1	. 5	3	0-	
Green, Josh		F	35	7	24	31	0	33	95	7.4	Gherson, Robert		G	Γ	0	1	1 .	0	5 .	0	0	
Burrows, Alexandre		RW	33	12	18	30	1	57	78	15.4	Kelly, Matt		С	3	0 -	-1.	1	0.	0	1	0	
Balej, Jozef		RW	39 💝	14	15	29	3	. 20	109	12.8	Engman, Gustav		D	5.	0	1	1	2	4	3	.0	
Skinner, Brett		D	65	4	21 -	. 25	-5	33	100	4	McVicar, Rob		G ·	6 .	0	1	1	0	2	0	0.	
Ryan, Prestin		D	64	11	- 12 -	23	0	63	145	7.6	Bouck, Tyler	8	RW	8	. 0	. 1	1	0	8	10.	. 0	
Bieksa, Kevin		. D	23	3	-17	50	3	71	51	5.9	Centomo, Sebastien		G	12	0	. 1	1	. 0	0	. 0	0 .	
Mojzis, Tomas		D	37	5	13	18	0 .	52	80	6.3	Lutz, Nathan		D '	1	0	et. 0	.0 .	. 0	0 '	0	0.	
Roy, Jimmy		LW-	62-	9	8	17	5	. 144	117	7.7	Smith, Jeff		LW	.1	0.	. 0	0	0	12	. 0	. 0	
Rypien, Rick		С	49	9	6	15	· -1'	122	79	11.4	Chartier, Christian		D	1	0	0	0 .	0	2 -	0	. 0	
Brown, Mike		RW	73	7	8	15	3	139	89	7.9	Czuy, Kelly		RW	3	0	• 0	. 0	0	. 0	2	- 0	
Keane, Mike		RW .	. 69	3	11:-	14	-8	- 66	72	4.2	Lysak, Brett		С	4 -	0	:0	0	. 0	o ·	4	0	
Fortunus, Maxime		D	76.	3	10	13	6	- 36	58	5.2	Sloan, Tyler		D	4 -	. 0	0	0	-5	5 O	2	0	
Nolan, Brandon		С	18	3	8	11	1	10	25	12	Moscevsky, Yuri		LW	12	0	0	0	-4	76	4	0	
Bolduc, Alexandre		Ċ	29	3 .	7 .	10	1	35	56	- 5.4	Bernier, Marc-Andre	- 6	RW	16 -	0	0.	0	0	7	11	0 .	
Smith, Nathan		r.	. 50	5	4	9	4	57	36	13.9	Quellet, Maxime		G ·	16	n	Π	Π	Π	Π	n '	Π	

GOALTENDER	GP .	MIN ·	GA	GAA	W	, L	T	SVS	%	SO
Flaherty, Wade	49	2822	113	2.4	26	17	4	1275	0.919	. 6
Ouellet, Maxime	16	945	46	- 2.92	9	. 7	. 0	386	0.894	0
Centomo, Sebastien	12	682	30.	2.64	5	. 4	1	263	0.898	2
McVicar, Rob	- 6	336	17	3.03	3	3	0	- 155	0.901	0
Gherson, Robert	5 1	60	1	1	1.	0	0 .	-20	0.952	0
TOTALS -	80	4868	217	2.67	44	36 *	5	2099	. 0.906	8

2006-07 SEASON SUMMARY (AHL)

						4		1	SC	HE	DUL	E AN	D R	ESU	LTS	3					£		4.		
	#	DATE	OPPONENT		SC		RES	- 2	RECORD		SOG		#	D	ATE		OPPONENT		SC		RES		RECORD	SI	OG
_	1	Oct. 4	 @ Wilkes-Barre		2-3		OTL		0-0-1-0		22-33		41	Ja	ın. 5		Rochester		3-2		W		19-13-5-4	29	3-42
	2	Oct. 6	@ Hamilton		3-5		L.		0-1-1-0		32-29		_42	Ja	n. 11		Hamilton		4-2		W		20-13-5-4	25	5-25
	3	Oct. 7	@ Toronto		5-2		W		1-1-1-0		30-32		43	Ja	n. 12		Hamilton		3-0		W .	6	21-13-5-4	19	3-17
	4	Oct. 8	@ Rochester		3-6		Li.		1-2-1-0		20-37		44	Ja	n. 17		San Antonio		4-1		W.		22-13-5-4	29	3-23
	5	Oct. 13	Philadelphia 🐬		0-3		L		1-3-1-0		30-24	17	45	Ja	n.19		San Antonio		2-5		L	4.	22-14-5-4	34	4-31
	6	Oct. 14	Philadelphia .		2-1		W ·		2-3-1-0		29-13		46	Ja	n. 24		@ Wilkes-Barre		2-4	5.4	L	- 6	22-15-5-4	. 55	2-22
	7	Oct. 20	@ Milwaukee		0-2		L		2-4-1-0		24-33		47	- Ja	n. 26	14	@ Syracuse		0-1	0	OTL		22-15-6-4	-32	2-31
	8	Oct. 24	@ Chicago	15	7-4		W		3-4-1-0		32-28		.48	Ja	n. 27		@ Hamilton		0-3		ďΈ,		22-16-6-4	30	3-39
	9	Oct. 26	Wilkes-Barre		2-3		SOL		3-4-1-1		19-32		49	Fe	b. 2		Chicago		2-3		OTL-		22-16-7-4	36	3-25
. 1	10	Oct. 27	Wilkes-Barre		3-4		L		3-5-1-1		26-25		50	"Fe	b. 3		Chicago		4-3		W		23-16-7-4	28	3-32
+	11	Nov. 3	@ Grand Rapids		0-4		L.		3-6-1-1		23-28		51-	. Fe	b. 9		Syracuse		3-2		SOW		24-16-7-4	25	5-32
	12	Nov. 4	@ Grand Rapids		4-5		SNI		3-6-1-2		44-34		52	Fe	b. 10		Syracuse		5-2		W		25-16-7-4	26	3-27
	13	Nov. 7	Grand Rapids		2-1		W		4-6-1-2		18-28		-53		b. 12		Omaha		4-2		W		26-16-7-4		0-31
	14	Nov. 8	Grand Rapids		2-1		W		5-6-1-2		18-23		54.		b. 14		Omaha .		4-1		W		27-16-7-4		3-20
	15	Nov. 10	Hershey		2-4		110		5-7-2-1		24-30		55		b. 16		@ Syracuse		3-2		'OTW		28-16-7-4		7-43
	16	Nov. 11	Hershey		3-7		ī		5-8-2-1	•	21-33		56		b. 18		@ Rochester	36	3-0		W		29-16-7-4		3-28
	17	Nov. 17	@ Rochester		3-4		OTL		5-8-2-2		25-23		57		b. 21		@ Toronto		4-1		W		30:16-7-4		3-32
	18	Nov. 18	@ Syracuse		1-0		W		6-8-2-2		35-27		58		b. 23		@ Rochester		8-3		W		31-16-7-4		3-43
	19	Nov. 21	@ Hamilton	4	5-4		W		7-8-2-2		30-28		59		b. 24		@ Syracuse		0-3		Ľ.		31-17-7-4)-29
	20	Nov. 24	Milwaukee		6-4		w ·		8-8-2-2		36-21		60		b. 25.		@ Toronto		3-1		W		32-17-7-4)-32
	21	Nov. 25	Milwaukee		1-2		OTL		8-8-3-2		25-23	100	61		ar. 2		Toronto	4	3-0		W		33-17-7-4		5-31
	55	Nov. 29	@ Hershey		5-4		OTW		9-8-3-2		28-27		62		ar. 3		Toronto		6-2		- W		34-17-7-4		5-34
	23	Dec. 1	@ Philadelphia		3-1		W		10-8-3-2	74	34-29		63		ar. 9		Iowa		4-1		W		35-17-7-4		3-22
	24	Dec. 2	@ Hershev		2-5		ï		10-9-3-2	. '	35-25		64		ar. 10		Iowa		3-1		W		36-17-7-4		5-22
	25	Dec. 2	@ Philadelphia		2-5		i		10-10-3-2		35-29		65		ar. 16	- 1	(a) Grand Rapids		3-2		SOW		37-17-7-4		1-25
	26	Dec. 5	Rochester		2-3		· i ·		10-11-3-2		14-27		66		ar. 17		@ Grand Rapids		3-2		·W		38-17-7-4		3-26
	27	Dec. 6	Rochester		2-3		4		10-12-3-2		17-27		67		er. 18		@ Peoria		4-0.		· W		39-17-7-4		1-28
	28	Dec. 8	Peoria		4-1		W		11-12-3-2		25-30		68		ir. 20		Houston		1-3		L		39-18-7-4		5-17
	29	Dec. 10	Peoria		3-0		W		12-12-3-2		12-33		69		ar. 21		Houston		0-2		Ĺ		39-19-7-4		2-18
	30	Dec. 13	@ Houston		4-1		w.		13-12-3-2		28-36		70		ir. 23		Grand Rapids		3-2		SOW		40-19-7-4		3-26
	31 .	Dec. 15	@ San Antonio		6-1		W		14-12-3-2		28-19		71		ir. 24		Grand Rapids		4-3		SOW		41-19-7-4		5-24
	32	Dec. 16	@ Houston		1-3		L		14-13-3-2		39-24		72		ar. 27		a Milwaukee		1-2		SOL		41-19-7-5		1-45
	33	Dec. 17	@ San Antonio		3-4		-OTI		14-13-4-2		27-30		• 73		ir. 28		@ Chicago		2-5		L		41-20-7-5		3-36
	34	Dec. 20	Hamilton	Ų.	2-1		OTW		15-13-4-2		29-28		74		ii. co ir. 31		@ Omaha	1	3-2		W		. 42-20-7-5		2-25 °
	34 35 .	Dec. 21	Hamilton	•	3-4		SOL		15-13-4-2		33-30		75		or. 1		@ Umana @ Iowa		0-1		L		42-20-7-5		7-20
	36	Dec. 27	@ Hamilton • .:		2-3		SOL		15-13-4-3		30-30		76		pr. 1 or. 4	•	@ Omaha		2-3		L		42-22-7-5		1-20 3-27
	36 37	Dec. 28	@ Hamilton		5-3		W.		16-13-4-4	10	32-30		77		or. 4 or. 6		@ Umana @ Iowa		3-0		- W		43-22-7-5		3-23
	38	Dec. 30			4-5		OTL		16-13-4-4		32-30		78		or. 7		@ Peoria		2-0		W	4	44-22-7-5		3-34 .
	38 39-	Dec. 31	Syracuse Syracuse		4-3		W		17-13-5-4		28-32		78		or. 1 r. 13		Toronto		3-2	4.0	W		45-22-7-5		s-34 . 3-20
	40 39				4-3 -6-4		W				40-22		80						2-4		.vv		45-23-7-5		s-20 1-20
L	40	Jan. 4	Rochester When two figures						18-13-5-4		40-22		. 80	Ap	r. 14		Toronto		2-4		L		40-23-7-5	31	cu

^{*} Game decided in a shootout • When two figures are given, Moose total is first

INDIVIDUAL STATISTICS

PLAYER 🤚	PU5	GΡ	G,	, A	PIS	+/-	HIM	5H.	PUI		PLAYER .	PU5	. GP	G	Α	PIS	+/-	- PTIM	· 5H	PUI	
Jaffray, Jason	LW	77	35	. 46	- 81	. 15	75	558	15.3		Chouinard, Marc · *	, C	13,	3	1	* 4	. 1	5.	15	20 👍	
Moran, Brad	C	69	25	47	72 .	6 .	52	173	14.5	27	Raymond, Mason	LW	11	5	. 5	4-	2	6	- 25	8	
Goren, Lee	RW -	72	26	42	. 68	- 8	86	* 241	10.8		McIver, Nathan	D	, 63	' 1	2	3 🕌	-1	. 139	- 34	2.9	
Smith, Nathan 🦸	С -	72	19	. 21	40	-15	.76	120	_15.8		Brown, Mike	RW	62	. 3	0	3	-2	194	73	4.1	
Schultz, Jesse	_RW	67	18	₹ 21	39	6	35	123	14.6		Flaherty, Wade	G	32	. 0	3	3	0 💸	6"-	. 0	0 🔩	
Hansen, Jannik	• RW	- 72	12	.55	- 34	3	38	125	10.4		Santala, Tommi	LW	6.	0	. 3	3	0	8	9	0	
Tremblay, Yannick	D	45	12	21	33	5	40	123	9.8		Bernier, Marc-Andre	RW	. 23	1 '	: 1	2	-6	16	53 🖥	4.3	
Reid, Brandon	C	53	15	17	32	-11 -	19	114	13.2		Grabner, Michael	C	2 .	/ 1	- 1	. 2	5	0	. 3	33.3	
Edler, Alex	· . "D.	49	. 5	21	. 26	9. 1	28	74	6.8		Rome, Reagan	D	7	0	1	. 1	-3	2	4	D	
Keane, Mike	LW	74	- 8	. 17	25	5	46	84	9.5		Yetman, Patrick	LW	4	0	. 1	1	-2	0	2	0 .	
Ryan, Prestin	D	58	5	16	21	-7 🐤	125	116	4.3		David, J.F.	D	40 d 😁	0	1	1	0	. 2	.1	. 0	
Fortunus, Maxime	- D	72	2	18	50	-1	64	69	2.9		MacIntyre, Drew	G	41 ."	0.	0	_ 0	0.	6	0 .	0	
Wood, Dustin	D .	62	4	12	16	-1 ·	36	59	6.8		Ellis, Julien	G	8	.0	0 -	0	0	_{>} 5	0	0 -	
Hunter, J.J.	C	48	11.	5	16	-3	49	109	9.2		Brooks, Brendan	RW	7 .	, 0	0	. 0	-3	0	4	.0	
Genoway, Colby	RW	32	1	11	. 15	8	12	52	1.9		Craig, Matt	C	5	0	.0	. 0	• -l	. 5	0	0	
Coulombe, Patrick	Ď.	44	3	6	9	-9	22.	× 55	5.5		Beechey, Tyler	F	5	0	0	0	-1	2.	5	0	
Bolduc, Alexandre	C	35	. 4	5	9	3	35	43	9.3		Grumet-Morris, Dov	G	4	0	0	0	0	0	0	0	
Rullier, Joe	D .	24	5	6	- 8	1	62	37	5.4		Kuiper, Nick	D	5 -	0	0	0 -	· -1	2	0	0	
Heshka, Shaun	D	57	2	4	6	1	14	36	5.6		Sabourin, Dany	G	2	O	0	- 0	0	0	0	0	
Rypien, Rick	· C	14	3	3	6.	-4	35	. 50	15		Cole, Phil	D	, 1	0	, O	0	1	0	0,	0.	
Gajic, Milan	RW	6	. 5	3	5	1	0	9	22.2		Rahimi, Daniel	RW	1 ·	0	· . 0	.0	-1	0 😁	0	<u>.</u> 0	
Bouck, Tyler	RW	24	- 1	3	4	<i>,-</i> 7	36	33	3		Tardif, Jamie	RW	1	- D	0	0	0	0.	. 0	0	
Voofo Adom	г	วา	2	- n	11.17	1	01	1/1	1/1.9												

GNALTENNER STATISTICS			

GOALTENDER	400	GP	MIN .	GA	GAA	W	L	. I	SVS :	%	-50
MacIntyre, Drew		41	2290	83	2.17	24 .	12	5	981	0.922	3 .
Flaherty, Wade		32	1735	70	2.42	17	. 9	5	696	0.909	. 2
Ellis, Julien		8	463 🐇	26	3.37	- 1	7	. 0	198	0.884	_0
Grumet-Morris, Dov	2.7%	4	245	5	1.22	. 5	1	1 -	121	0.96	2
Sabourin, Dany		. 5	119	- 4	2.02	1.	1	0 🐇	46	0.92	1
TEAM TOTALS		80	4875	196	2.41	45	30	5	2042	0.912	8



2007-08 SEASON SUMMARY (AHL)

					SCH	EDULE ANI	D RES	ULTS	100	¥			
	# -	DATE	OPPONENT	SC RES	RECORD	SOG	# "	DATE	OPPONENT	SC ·	RES "	RECORD :	SOG
ď	1	Oct. 11	Grand Rapids	2-4 L	0-1-0-0	31-23	41	Jan. 17	Peoria	2-4	` L	21-17-2-1	26-55
	2	Oct. 13	Grand Rapids	3-4 OTL	0-1-1-0	28-24	42	Jan. 18	Peoria	1-2	16	21-18-2-1	32-23
	3	Oct. 16 -	Rochester	1-0 W	1-1-1-0	19-32	43	Jan. 24	Syracuse	3-1	W	22-18-2-1	29-18
Ŋ,	4	Oct. 17	Rochester	7-1 W	2-1-1-0	32-22	44	Jan. 25	Syracuse	3-1	W	23-18-2-1	29-28
	5	Oct. 19	@ Rochester	6-5 SOW	3-1-1-0	33-37 😽	45	Feb. 1	Hamilton	1-2 🦦	SOL	23-18-2-2	21-32
	6	Oct. 20	@ Toronto	- 3-5 L	3-2-1-0	26-31	46	Feb. 2	Hamilton	0-2	e L	23-19-2-2	25-27
	7 .	Oct. 21	@ Hamilton	5-1 W	4-2-1-0	29-34	47	Feb. 5	@ Peoria	4-1	W	24-19-2-2	23-25
	8	Oct. 25	Rockford -	2-4 L	4-3-1-0	23-33	48	Feb. 7	@ Rockford	3-2	OTW	25-19-2-2	24-31
	-9	Oct. 26	Rockford	3-2 W	5-3-1-0	35-31	49	Feb. 8	a Milwaukee	.3-2	· W	26-19-2-2	14-29
	10	Oct. 31	@ Quad City	3-2 SOW	6-3-1-0	- 30-32	50 ,	Feb. 10	@ Chicago	0-2	L	26-20-2-2	21-26
	11	Nov. 2	@ Milwaukee .	6-3 W	7-3-1-0	28-35	51	Feb. 12	Iowa	6-3	* W	27-20-2-2	27-28
	.12	Nov. 3	@ Rockford	1-2 L.	7-4-1-0	42-25	52	Feb. 13	Iowa	1-4	- L -	27-21-2-2	31-34
	13	Nov. 9	Milwaukee	1-2. L	7-5-1-0	23-19	53	Feb. 16	Toronto	. 3-5	L	27-22-2-2	18-24
	14	Nov. 10	Milwaukee	4-3 W	8-5-1-0	36-26	54	Feb. 17	Toronto	. 5-2	. W-	58-55-5-5	25-24
	15 -	Nov. 15	Grand Rapids	2-1 W	9-5-1-0	22-34	55	Feb. 20	@ Chicago	2-1	OTW-	59-55-5-5	23-30
	16	Nov. 16	Grand Rapids	4-2 🚜 W	10-5-1-0	34-36	56	Feb. 22	@ Grand Rapids	4-1	W	30-22-2-2	33-42
	17	Nov. 18	@ Lake Erie	4-2 W	11-5-1-0	38-18	57	Feb. 23 🕶	@ Grand Rapids	0-1	L	30-23-2-2	18-29
	18 .	Nov. 21	@ Rochester	5-3 W	12-5-1-0	. 37-25	58	Feb. 24	@ Peoria	4-2	W	31-23-2-2	21-32
	19	Nov. 23	@ Syracuse	4-6 L	12-6-1-0	35-33	59	Feb. 27	Hershey	3-4	L	31-24-2-2	27-32
	20	Nov. 24	(a) Lake Erie	4-5 OTL	12-6-2-0	46-29	60	Feb. 28	Hershey	4-2	W	32-24-2-2	27-26
•	21	Nov. 30	@ Iowa	0-4 L	12-7-2-0	21-41	61	Mar. 1	Quad City	2-3	SOL	32-24-2-3	35-31
	55	Dec. 1	@ Quad City	. 3-2 - W .	13-7-2-0	28-34	62	Mar. 2	Quad City	2-1	, W	33-24-2-3	20-27
	23	Dec. 4	@ Iowa	4-3 W	14-7-2-0	25-42	63	Mar. 7	@ Hamilton	. 5-0	W	34-24-2-3	32-24
	24	Dec. 7	Houston	1-2 SOL .	14-7-2-1	29-30	64	Mar. 8	@ Toronto	3-0	W	35-24-2-3	* 21-21
5	25	Dec. 8	Houston	3-4 L .	14-8-2-1	24-29	65	Mar. 9	@ Hamilton	3-1	W	36-24-2-3	17-14
	26	Dec. 14	Lake Erie	1-4 L	14-9-2-1	34-19	66	Mar. 15	@ Hershey	5-0	W	37-24-2-3	33-33
	27	Dec. 15 😲	Lake Erie	2-1 SOW	15-9-2-1	28-15	67	Mar. 16	@ Hershey	3-1	W	38-24-2-3	34-31
	28	Dec. 21	Hamilton	2-4 L.	15-10-2-1	23-25	68	Mar. 19	San Antonio	3-2	W	39-24-2-3	18-19
	29	Dec. 22	. Hamilton	3-2 OTW	16-10-2-1	22-32	69 1	Mar. 20	San Antonio	4-2	w	40-24-2-3	21-34
	30	Dec. 27	@ Hamilton	1-3 L	16-11-2-1	33-20	70 1	Mar. 25	@ Lake Erie	7-2	W -	41-24-2-3	39-28
	31	Dec. 28	a Lake Erie	3-1 W	-17-11-2-1	37-28	-71 1	Mar. 26	@ Rochester	4-1	W .	42-24-2-3	36-24
	35	Dec. 29	@ Syracuse **-	2-3 · . L1	17-12-2-1	31-35	72 · 1	Mar. 28	@ Rochester	4-5	SOL	42-24-2-4	33-33
	33	Dec. 31	Lake Erie	3-1 W	18-12-2-1	22-21	73 - 1	Mar. 29 📩	@ Toronto	1-6	L .	42-25-2-4	32-30
	34 .	Jan. 1	Lake Erie	4-2 · · · W	19-12-2-1	29-30	74	Apr. 1	Chicago	4-5	L	42-26-2-4	28-26
	35	Jan. 4	Rochester	. 5-1 W	20-12-2-1	21-27	75	Apr. 2	Chicago .	4-1	W	43-26-2-4	.16-22
	36	Jan. 5	Rochester	_3-2 W	21-12-2-1	15-32	76	Apr. 4	Toronto	2-1	W	44-26-2-4	30-30
	37	Jan. 10	@ Houston-	0-3 L	21-13-2-1	21-29	77	Apr. 5	Toronto	6-0	. W	45-26-2-4	25-29
	38	Jan. 12 🍃	@ Houston	. 1-4 L .	21-14-2-1	39-20	78	Apr. 11	@ Grand Rapids	3-6	1 L	45-27-2-4	23-33
	39	Jan. 13	@ San Antonio	3-4 L	21-15-2-1	31-51		Apr. 12	@ Grand Rapids	5-3	OTL	45-27-3-4	25-31
	40	Jan. 15	@ San Antonio 🙏	2-3 , L	21-16-2-1	20-31	80	Apr. 13	@ Toronto	4-3	. M	46-27-3-4	25-32

Game decided in a shootout · When two figures are given, Moose total is first

INDIVIDUAL STATISTICS

1 1 1 1 1 1 1 1 1 1 1 1 1 1 1 1 1 1 1											41.0												
PLAYER	١.	POS"	GP.	G	A		PTS	+/-	PIM	SH	PCT	PLAYER		POS	GP	G.	A	PTS	+/-	PIM	SH	PCT	_
Brad Moran		С	74	55	55		77	.19	44	185	11.9	Mark Derlago		LW	4	2,	3	5	4	2	9	22.2	ì,
Colby Genoway		RW.	67	15	34		49	10	37	131	11.5	Daniel Rahimi		D	41	3	. 2	5	6	37	31	9.7	
Jason Jaffray		LW	43	21 _	27		48	21	51	121	17.4	Drew MacIntyre		G	46	1.	2 .	3 .	0	4	. 1	100	
Michael Grabner		RW	74	55 ,	55		44 -	5	8	185	11.9	Scott May	100	C ·	6	0	2	2	0	0	4	0	
Jannik Hansen		RW :	50	21	55		43	23.	22	114	- 18.4	Kevin Estrada		LW	9 -	* 1	1	5 .	5	9	15	- 6.7	
Alexandre Bolduc		С	70	18	19		37 4	13	93	159	11.3	Bylan Yeo		D '	. 9	0 -	2	2	- 0	2 1	8	0	
Shaun Heshka	19	D.	77	9	21		30	18	59	76	11.8	Chris Blight		RW	11	ď	.5	2	-1	4	15	. 0	
Greg Classen		- C-	.77	11 .	15		-26	-10	67	131 .	8.4	Kevin Bieksa		D	- 1	D	1	1 .	1 *	. 2	. 3	-0	
Danny Groulx		D °	58	4	- 20		24	11	32	104	3.8	Alex Edler		D	2	0	1	1	0	0 -	9	0	
Jimmy Sharrow		D	44	5	17		22	0	26 -	82	6.1	Mitch Ganzak		D	2	0.	1	1	-1	0	2	. 0	
Maxime Fortunus		D	65.	8	13		21	15	28	77	10.4	Josh Prudden		С	. 7	1	0	1	11.1	0	7	14.3	
Pierre-Cedric Labrie		LW	67	.7	11		18	-4	108	78	9	Travis Ramsey		D .	7.	0	1	1	3	4	5	0	
Mason Raymond		LW	20	7	. 10		17	4	6	64	10.9	Mathieu Melanson	30	RW ·	8	1	0	1	-2	4	6	-16.7	
Juraj Simek		RW	66 -	7	10		17	-4 .	30	-77	9.1	Julien Ellis		G	1	0	. 0	0	0	0	. 0"	0 -	
Mike Keane	Ų,	RW ·	73 .	8	8		16	0.	36	68	11.8	Brandon Benedict		C	1	0	0	.0.	. 0	0 -	2	0	
Rick Rypien		С	34	3	11		14	-14	81	59	5.1	David Schulz		D	. 1	0	0	0	0	2	- 0	. 0	
Luc Bourdon		D	41	6	8		14	-3	68	52	11.5	Patrick Coulombe		D	.5	0 '	0	0	-0	0 .	. 5	0	
Jozef Balej		RW	16	4	- 9	.00	13	-1	10	36 -	11.1	Chris Durand * .		С	3	0 3	. 0	. 0	Ö.	0	1	> 0	
Mike Brown		RW	54	10	3.		13	-3	- 201	86	11.6	Lou Dickenson		С	3	0	.0 -	0	-1	0	3	0	
Greg Rallo		С .	13	4	- 5		9	6	. 2	.23	17.4	Mike Vigilante		RW	3	. 0	0	0	1	0	1	0	
Ryan Shannon		С	13	1	7		8	7	10	23	4.3	Aaron Slattengren		LW	5	. 0	0	0	-1	0	7.	0	
Milan Gajic		RW	16	3	5		8	-1	4	19	15.8	Matt Kelly		. D .	7	0	0	. 0	1 '	2	4	0.	
Zack FitzGerald		D	48	5	3		8	6	158	58	8.6	Jim Jackson		D	.7	. 0	0	0	5	0	4 -	0 .	
Nolan Baumgartner		D	18	.0-	- 6		6	8	10	23	0 .	Cory Schneider *-		G	36	. 0	0	0	0	0	0	0	
Nathan McIver		D	43	3	3.		6 - 1	12	108	31	9.7							20					

	GOALTENDER	15	GP	MIN .	GA	GAA	W	L		T	SVS	%	50
×	Drew MacIntyre	10 To	46	2736	106	2.32	25	18	3	2	1232	0.921	5
	Cory Schneider	earth of the	36	2054	78	- 2.28	21	. 18	2	5	848	0.916	3
	Julien Ellis	A 40 (1)	1 .	40	1 .	1.5	0	· 🏃 🕒 0		0	10	0.909	Ō
	TEAM TOTALS		- 80	4830	185	2.3	46	30		4	- 2090	0.919	. 5

2008-09 SEASON SUMMARY (AHL)

DATE OPPONENT SC RES RECORD SO6 # DATE OPPONENT SC RES RECORD SO6							SCH	EDUL	E AND	RE	SULTS					1					
2 Oct. 11 Hamilton 35 L 0-2-0-0 37-25 42 Jan. 14 Milwaukee 4-0 W 27-13-0-2 20-34 3 Oct. 17 Rochester 3-1 W 1-2-0-0 31-27 43 Jan. 18	#	DAT	Ε .	OPPONENT	SC	RES	RECORD	SOG		#	DATE		OPPONENT		SC		RES	-	RECORD		SOG
3 Oct. 17 Rochester 91 W 1-20-0 31-27 43 Jan. 16 © frank Repids 6-4 W 2813-0-2 282-0 5 Oct. 24 Houston 31 W 3-20-0 31-18 45 Jan. 21 @ Hamilton 43 W 30-30-2 29-36 6 Oct. 29 @ Quad City A-2-0 20-26-8 46 Jan. 24 W 5-20-0 26-35 47 Jan. 24 Moval City 3-1 W 6-20-0 27-20 48 Jan. 29 Rockford 1-2 W 6-20-0 27-20 48 Jan. 28 Rockford 1-2 S01. 32-13-03 25-28 10 Nov. 1 @ Pearie 4-0 W 8-20-0 28-27 50 Feb. 2 Lake Erie 50 W 33-14-03 32-13-03 25-21 11 Nov. 2 @ Pearie 4-0 W 8-20-0 28-27 50 Feb. 2 Lake Erie 50 W	1	Oct. 1	0	Hamilton	1-3	L	0-1-0-0	31-19		41	Jan. 13		Milwaukee		1-2		L		26-13-0-2		58-55
4 Oct. 18 Rochester 4-1 W 2-0-0 41-21 44 Jan. 21 ® Lake Erle 1-0 W 291-30-2 29-36 6 Oct. 24 Houston 5-3 W 42-00 26-24 46 Jan. 21 ® Hamilton 43 W 30;30-2 29-36 6 Oct. 28 Bound City 4-2 W 52-00 26-35 47 Jan. 24 ® Syracuse 3-2 OTW 321-30-2 28-26 8 Oct. 31 ® Quad City 4-2 W 52-00 26-35 47 Jan. 24 ® Syracuse 3-2 OTW 321-90-2 28-26 9 Nov. 1 @ Quad City 3-1 W 7-20-0 21-39 49 Jan. 30 Rockford 1-4 L 324-10-3 29-24 10 Nov. 2 @ Peoria 4-0 W 9-2-0 28-27 51 Feb. 3 Lake Erle 5-0 W 34-10-3 29-21	2	Oct.	1	Hamilton	3-5	· 1L	0-2-0-0	37-25		42	Jan. 14		Milwaukee		4-0		W .		27-13-0-2		20-34
5	3	Oct.	7	Rochester	3-1	·- W	1-2-0-0	31-27	100	43	Jan. 16		@ Grand Rapids	79	6-4		W . *		28-13-0-2		28-30
6	. 4	Oct. 1	8	Rochester	4-1	W	2-2-0-0	41-21		44	Jan. 17		(a) Lake Erie		1-0		W.S.		29-13-0-2		28-26
7 Oct. 28	5	Oct. a	4	Houston 🧦	3-1	W	3-2-0-0	31-18	70.	45	Jan. 21		@ Hamilton		4-3		w ·	4	30-13-0-2		29-36
7 Oct. 28	6	Oct. a	5 .	Houston -	5-3	W · ·	4-2-0-0	26-24		46	Jan. 23		@ Rochester		3-2	4.4	OW	ć.,	31-13-0-2		38-34
8 Oct. 31 ® Rockford 21 W 62-00 27-20 48 Jan. 28 Rockford 1-2 501 32-13-03 26-29-0 9 Nov. 1 @ Quad City 3-1 W 72-00 23-39 48 Jan. 28 Rockford 1-4 L 32-14-03 32-17 11 Nov. 2 @ Peoria 4-0 W 82-00 26-27 51 Feb. 3 Lake Erie 5-0 W 39-14-03 32-11 12 Nov. 8 @ Syracuse 3-6 L 93-00 26-27 52 Feb. 8 De Monchester 2-2 W 35-14-04 25-21 13 Nov. 10 Brockford 4-2 W 11-30-0 25-27 53 Feb. 8 Menchester 2-2 W 35-14-04 25-21 14 Nov. 15 Toronto 4-2 W 12-30-0 30-35 55 Feb. 13 @ Menchester 2-3 SOL 36-14-05 19-40	7	Oct. a	9		4-2	W	5-2-0-0	26-35		47	Jan. 24	d	@ Syracuse		3-2		TW		32-13-0-2		22-26
9 Nov. 1 @ Duad City 33 W 72-00 21-39 49 Jan. 30 Rockford 1-4 L 32-14-03 29-24-1 10 Nov. 2 @ Peoria 4-0 W 92-00 28-27 50 Feb. 3 Lake Erie 3-2 W 34-14-0-3 25-21 11 Nov. 7 @ Syracuse 3-6 L 93-00 28-27 50 Feb. 3 Lake Erie 3-2 W 34-14-0-4 25-21 12 Nov. 10 @ Syracuse 3-6 L 93-00 26-35 52 Feb. 8 @ Manchester 3-2 W 351-40-4 25-21 14 Nov. 15 Toronto 2-1 W 11-90-0 28-32 54 Feb. 11 @ Hartford 4-2 W 361-40-4 31-26 15 Nov. 20 San Antonio 5-2 W 13-90-0 24-24 56 Feb. 14 @ Hartford 4-1 W 371-05 26-27	8	Oct. 3	1 .		2-1	W	6-2-0-0	27-20		48	Jan. 29				1-2		SOL . :		32-13-0-3	1	25-29
Nov. 2	. 9	Nov.	1	@ Ouad City	3-1	W	7-2-0-0			49	Jan. 30		Rockford		1-4		La		32-14-0-3		29-24
11 Nov. 7																					
Nov. 10	• 1					W															
18																					
14 Nov. 14 Toronto 2-1 W 11-30-0 28-32 54 Feb. 11 B Hartford 4-2 W 36-14-0-5 19-80-1 15 Nov. 15 Toronto 4-2 W 12-30-0 30-35 55 Feb. 13 @ Manchester 2-3 SOL 36-140-5 19-40 16 Nov. 20 San Antonio 5-2 W 13-30-0 24-24 56 Feb. 15 @ Frovidence 4-0 W 38-140-5 26-23 18 Nov. 28 Iowa 4-3 SOW 15-30-0 20-31 59 Feb. 15 @ Frovidence 4-0 W 38-140-5 26-23 19 Nov. 28 Iowa 4-3 SOW 15-90-0 20-31 59 Feb. 20 @ Grand Rapids 1-5 L 13-160-5 20-37 19 Nov. 28 Iowa 3-4 L 15-40-0 24-21 59 Feb. 21 @ Milwaukee 1-2 L 38-160-5 29-27 <																					
15 Nov. 15																					
16 Nov. 20 San Antonio 52 W 13-30-0 24-24 56 Feb. 14 Blatford 4-1 W 37-14-05 26-27 17 Nov. 21 San Antonio 4-1 W 13-30-0 20-31 57 Feb. 15 @ Providence 4-0 W 38-14-0-5 22-23 18 Nov. 28 Lowa 4-3 SDW 15-30-0 20-31 58 Feb. 20 @ Frank Rapids 1-5 L 38-15-0-5 20-37 19 Nov. 28 Lowa 3-4 L 15-40-0 24-21 59 Feb. 21 @ Milwaukee 1-2 L 38-15-0-5 20-37 20 Dec. 2 @ Houston 3-2 SDW 17-40-0 26-16 61 Feb. 24 @ Milwaukee 4-2 W 391-0-5 27-18 21 Dec. 2 @ San Antonio 3-1 L 17-60-0 23-30 63 Feb. 28 Peoria 5-2 W 41/17-05 20-23 <																49					
17 Nov. 2 San Antonio														36							
18																					
19																					
00 Dec. 2 @ Houston 53 W 16-4-Do 37-29 60 Feb. 27 @ Chicago 1-2 L 39-17-05 46-20 21 Dec. 4 @ Houston 3-2 SDW 17-40-0 26-16 61 Feb. 27 @ Minwalee 4-2 W 39-17-05 27-18 22 Dec. 5 @ San Antonio 3-4 L 17-50-0 22-38 62 Feb. 28 Peoria 4-0 W 40-17-05 32-18 24 Dec. 12 Grand Repids 6-6 L 17-70-0 28-30 63 Feb. 28 Peoria 5-2 W 41/17-05 20-23 25 Dec. 13 Grand Repids 4-2 W 19-70-0 18-24 66 Mar. 7 Providence 2-0 W 49/17-05 29-28 26 Dec. 13 Grand Repids 4-2 W 19-70-0 18-32 66 Mar. 7 Providence 2-0 W 49/17-05 29-33 <td></td>																					
21 Dec. 4 @ Houston 3-2 SOW 17-44-0 26-16 61 Feb. 24 @ Milwauke 4-2 W 39-17-05 27-18 22 Dec. 5 @ San Antonio 0-1 L 17-50-0 22-38 62 Feb. 28 Peoria 4-0 W 40-17-05 31-18 23 Dec. 7 @ San Antonio 0-1 L 17-50-0 23-30 63 Feb. 28 Peoria 5-2 W 41-17-05 20-23 24 Dec. 12 Grand Rapids 5-6 L 17-70-0 28-30 68 Mar. 7 Providence 2-2 SDW 42-17-05 20-28 26 Dec. 13 Grand Rapids 4-2 W 19-70-0 18-24 66 Mar. 13 @ Hamilton 4-3 W 441-17-05 29-28 26 Dec. 17 Manchester 4-2 W 19-70-0 18-24 66 Mar. 13 @ Hamilton 4-3 W 441-10-5 29-34																	-				
22 Dec. 5 ® San Antonio 3-4 L I7-5-0 22-98 62 Feb. 27 Peorla 4-0 W 40-17-0-5 31-18 23 Dec. 12 GSan Antonio 0-1 L 17-5-0-0 23-30 63 Feb. 28 Peorla 5-2 W 41-17-0-5 20-23 24 Dec. 12 Grand Rapids 5-6 L 177-0-0 36-33 65 Mar. 7 Providence 2-0 W 49-17-0-5 29-28 26 Dec. 16 Manchester 4-2 W 197-0-0 36-33 65 Mar. 7 Providence 2-0 W 4917-0-5 29-28 26 Dec. 16 Manchester 3-2 W 20-7-0 22-90 67 Mar. 14 @ Hamilton 1-5 L 44-19-0 39-3 31-3 1 W 44-19-0 28-33 88 Mar. 15 @ Toronto 1-3 L 44-19-0 29-20 20 Dec. 27 Quad City									- F					4							
23 Dec. 7																					
24 Dec. 12 Grand Rapids 56 L 177-00 26-31 64 Mar. 6 Providence 3-2 SOW 42-17-05 27-33 25 Dec. 16 Manchester 4-2 W 187-70-0 18-24 66 Mar. 7 Providence 2-0 W 43-17-05 29-29 26 Dec. 16 Manchester 4-2 W 197-00 18-24 66 Mar. 18 @ Hamilton 4-3 W 44-17-05 29-34 27 Dec. 17 Manchester 3-2 W 207-70-0 22-30 67 Mar. 14 @ Hamilton 1-5 L 441-19-05 22-32 28 Dec. 19 Quad City 1-2 L 21-8-0-0 25-26 69 Mar. 18 @ Rochester 4-3 SOW 451-90-5 22-32 29 Dec. 20 Quad City 1-2 L 21-80-0 25-26 69 Mar. 18 @ Rochester 4-3 SOW 451-90-5 22-35<																					
65 Dec. 13 Grand Rapids 4.2 W 18-70-0 38-33 65 Mer. 7 Providence 2-0 W 43-17-05 29-29 26 Dec. 16 Manchester 4-2 W 19-70-0 18-24 66 Mar. 13 @ Hamilton 4-3 W 441-70-5 29-39 27 Dec. 17 Manchester 4-2 W 20-70-0 22-30 66 Mar. 14 @ Hamilton 1-5 L 441-80-5 31-31 28 Dec. 19 Quad City 1-2 L 21-90-0 26-33 68 Mar. 15 @ Foronto 1-3 L 441-80-5 32-23 30 Dec. 27 Quad City 1-2 L 21-80-1 27-25 70 Mar. 20 @ Chicago 6-3 W 491-90-5 32-23 31 Dec. 28 @ Toronto 2-3 S0L 21-80-1 27-90 71 Mar. 20 @ Chicago 6-3 W 491-90-5 22-32 <						-															
26 Dec. 16 Manchester 42 W 19-70-0 18-24 66 Mer. 13 ® Hemilton 43 W 44-17-05 28-34 27 Dec. 17 Quad City 3-1 W 207-00 22-30 67 Mer. 14 ® Hemilton 1-5 L 44-18-0-5 28-24 28 Dec. 19 Quad City 3-1 W 217-00 26-33 68 Mer. 18 ® Forento 1-3 L 44-19-0-5 22-23 29 Dec. 27 @ Toronto 2-3 SOL 21-8-0-1 25-26 68 Mer. 18 @ Forento 4-3 SOW 45-19-0-5 22-23 31 Dec. 27 @ Toronto 2-3 SOL 21-8-0-1 29-30 7.7 Mer. 20 @ Chicago 6-3 W 46-19-0-5 22-43 31 Dec. 28 @ Toronto 1-4 L 21-90-1 29-30 7.7 Mer. 20 @ Forento 2-3 SOL 46-19-0-6 27-37 <td></td> <td></td> <td></td> <td></td> <td></td> <td>-</td> <td></td> <td></td> <td></td> <td></td> <td></td> <td>1</td> <td></td> <td></td> <td></td> <td></td> <td></td> <td></td> <td></td> <td></td> <td></td>						-						1									
27 Dec. 17 Manchester 32 W 20-70-0 22-30 67 Mer. 14 ® Hamilton 1-5 L 44-18-0-5 31-21 28 bec. 19 Quad City 1-2 L 21-0-0 28-33 68 Mar. 18 ® Formton 1-3 L 44-19-0-5 22-23 30 Dec. 27 @ Foronto 2-3 SDL 21-80-0 25-26 88 Mar. 18 @ Chicago 6-3 W 46-19-0-5 21-32-3 31 Dec. 28 @ Foronto 1-4 L 21-90-1 27-25 70 Mar. 20 @ Chicago 6-3 W 46-19-0-5 21-35 31 Dec. 28 @ Foronto 1-4 L 21-90-1 27-25 70 Mar. 24 Syracuse 1-2 L 46-20-6 30-36 32 Dec. 30 Chicago 2-6 L 21-90-1 19-39 72 Mar. 24 Syracuse 1-2 L 46-20-6 30-36																					
28 Dec. 19 Quad City 3-1 W 21-7-00 26-33 68 Mar. 15 ® Toronto 1-3 L 44-19-05 22-23 29 Dec. 27 (Quad City) 1-2 L 21-00-0 25-26 68 Mar. 18 (Quad City) 4-3 SOL 45-19-05 31-32 30 Dec. 27 (Quad City) 1-2 1-20-01 27-25 70 Mar. 20 (Quad City) 4-3 SOL 46-19-05 24-35 31-32 W 46-19-05 24-35 31-32 W 46-19-05 24-35 31-32 W 46-19-05 24-35 31-32 W 46-19-06 24-35 31-32 W 46-19-06 24-36 31-32 W 46-19-06 30-36 33-32 W 46-19-06 30-36 33-32 W 46-19-06 30-36 33-32 W 47-20-06 39-36 39-24 Jan. 2 Rochester 1-2 L 22-11-01 24-19 Y Mar. 25 Sys																					
29 Dec. 20 Quad City 1/2 L 21-00-0 25-26 69 Mar. 18 @ Rochester 4-3 SOW 45-19-0 31-32 30 Dec. 27 @ Foronto 2-3 SOL 21-80-1 27-25 70 Mar. 20 @ Chicago 2-3 SOL 46-19-0-6 27-37 31 Dec. 30 Chicago 2-6 L 21-90-1 19-38 72 Mar. 24 Syracise 1-2 L 46-19-0-6 27-37 32 Dec. 31 Chicago 2-1 OTW 22-19-0-1 19-38 72 Mar. 24 Syracise 1-2 L 46-20-0-6 30-36 33 Dec. 31 Chicago 2-1 OTW 22-10-01 29-26 73 Mar. 25 Syracise 1-2 L 48-20-06 30-36 34 Jan. 2 Rochester 1-2 L 22-11-01 24-19 74 Mar. 27 Hamilton 2-1 OTW 49-20-0-6 25-46																					
30 Dec. 27 ® Toronto 2.3 SDL 21-80-1 27-25 70 Mar. 20 ® Chicago 6-3 W 48-19-05 24-35 31 Dec. 28 ® Toronto 1.4 L 21-90-1 29-90 71 Mar. 24 ® Rockford 2-3 SDL 46-19-0-6 27-37 32 Dec. 30 Chicago 2-6 L 21-10-1 19-39 72 Mar. 24 Syracuse 1-2 L 46-20-0-6 30-36 33 Dec. 31 Rochester 1-2 L 22-11-0-1 22-26-6 73 Mar. 25 Syracuse 5-3 W 47-20-0-6 20-36-8 34 Jan. 2 Rochester 1-2 L 22-11-0-1 24-19 74 Mar. 25 Syracuse 5-3 W 47-20-0-6 20-36 35 Jan. 3 Rochester 1-2 L 22-11-0-1 24-19 74 Mar. 29 Hamilton 3-2 W 49-20-6 20-36																					
31 Dec. 28														25							
32 Dec. 30 Chicago 2-6 L 21-00-1 19-39 72 Mar. 24 Syracuse 1-2 L 46-20-6 30-26 33 Dec. 31 Chicago 2-1 OTW 22-10-01 22-26 73 Mar. 25 Syracuse 5-3 W 47-20-06 39-26 34 Jan. 2 Rochester 1-2 L 22-11-01 24-19 74 Mar. 29 Hamilton 2-1 OTW 49-20-06 29-36 35 Jan. 3 Rochester 2-3 S0L 22-11-02 18-17 75 Mar. 29 Hamilton 3-2 W 49-20-06 25-46 36 Jan. 6 Hartford 3-6 L 22-12-02 28-21 76 Apr. 3 Hamilton 2-2 W 49-20-06 25-46 37 Jan. 7 Hartford 3-2 OTW 23-12-02 22-35 77 Apr. 4 Toronto 2-3 L 49-22-06 36-28																					
33 Dec. 31 Chicago 21 OTW 22:10-01 22:26 73 Mar. 25 Syracuse 5-3 W 47:20-06 38:24 34 Jan. 2 Rochester 12 L 22:11-01 24:19 74 Mar. 27 Hamilton 2.1 0TW 48:20-06 62:54 35 Jan. 3 Rochester 2.3 SDL 22:11-02 18:17 75 Mar. 28 Hamilton 3.2 W 49:20-06 25:48 36 Jan. 6 Hartford 3-6 L 22:12-02 28:21 76 Apr. 3 Toronto 1-3 L 49:20-06 27:26 37 Jan. 7 Hartford 3-2 0TW 23:12-02 28:25 77 Apr. 4 Toronto 2-3 L 49:20-06 25:43 38 Jan. 9 Jowa 6-1 W 24:12-02 24:33 78 Apr. 18 Mamilton 2-4 L 49:20-06 25:43																					
34 Jan. 2 Rochester 1:2 L 22:11-0-1 24:19 74 Mar. 27 Hamilton 2:1 0TW 48-20-6 20-36 35 Jan. 3 Rochester 2:3 SSL 22:11-0-2 18:17 75 Mar. 29 Hamilton 3:2 W 49:20-0-6 25:48 65 Jan. 6 Hartford 3:6 L 22:12-0-2 88:21 76 Apr. 8 Toronto 1:3 L 49:22-0-6 27:26 37 Jan. 7 Hartford 3:2 0TW 23:12-0-2 22:35 77 Apr. 4 Toronto 2:3 L 49:22-0-6 36:28 38 Jan. 9 @Town 8:1 W 24:12-0-2 23:37 Apr. 8 Apr. 8 @Hamilton 2:6 L 49:23-0-6 25:43 39 Jan. 10 @Town 8:1 SSW 24:12-0-2 23:12-4 79 Apr. 10 @Toronto 3:4 0TL 49:23-6 25:43																					
35 Jan. 3 Rochester 2-3 SOL 22-11-0-2 18-17 75 Mar. 29 Hamilton 3-2 W 49-20-6 25-46 36 Jan. 6 Hartford 3-6 L 22-12-0-2 28-21 76 Apr. 3 Toronto 1-3 L 49-21-0-6 27-26 37 Jan. 7 Hartford 3-2 OTW 23-12-0-2 22-35 77 Apr. 4 Toronto 2-3 L 49-22-0-6 36-28 38 Jan. 9 glowa 6-1 W 24-12-0-2 24-33 78 Apr. 8 @ Hamilton 2-6 L 49-22-0-6 36-34 39 Jan. 10 @ Iowa 2-1 SOW 25-12-0-2 31-24 79 Apr. 10 @ Foronto 3-4 U 49-22-0-6 36-2-3									•					4							
36 Jan. 6 Hartford 3-6 L 22-12-0-2 28-21 76 Apr. 3 Toronto 1-3 L 49-21-0-6 27-26 37 Jan. 7 Hartford 3-2 0TW 23-12-0-2 22-35 77 Apr. 4 Toronto 2-3 L 49-22-0-6 36-28 38 Jan. 9 Jan																-					
37 Jan. 7 Hartford 3-2 0TW 23-12-0-2 22-35 77 Apr. 4 Toronto 2-3 L 49-22-0-6 36-28 38 Jan. 9 @Towa 6-1 W 24-12-0-2 23-3 78 Apr. 8 @Hamilton 2-6 L 49-22-0-6 25-43 99 Jan. 10 @Towa 2-1 50W 25-12-0-2 31-24 79 Apr. 10 @Toronto 3-4 0TL 49-23-1-6 25-38																					
38 Jan. 9 @ Iowa 6-1 W 2412-0-2 24-33 78 Apr. 8 @ Hamilton 2-6 L 49-29-0-6 25-43 39 Jan. 10 @ Iowa 2-1 SOW 2512-0-2 31-24 79 Apr. 10 @ Toronto 3-4 OTL 49-23-1-6 25-38																	-				
39 Jan.10 @ Toronto 3-4 OTL 49-23-1-6 25-38																	-				
														100							
40 Jan.11 @ Peoria 4-3 W 26-12-0-2 29-27 80 Apr.11 @ Lake Erie 4-1 W 50-23-1-5 28-26																4					
	41] Jan.]	1	@ Peoria	4-3	w ·	26-12-0-2	29-27		80	Apr. 11		@ Lake Erie		4-1		W		50-23-1-5		58-56

^{*} Game decided in a shootout • When two figures are given, Moose total is first

INDIVIDUAL STATISTICS

	PLAYER	POS	GP	G	• . А	PTS	+/-	PIM	. SH *	PCT		PLAYER		POS	GP	G	: 1	A -I	PTS	+/-	PIM	SH	PCT,
è	Jason Krog	С	. 74	30	56	_ 86 .	25	30	199	15.1		Tommy Maxwell		, RW	. 36	1	-	7	5	-3	- 72	28	3.6
	Jason Jaffray	LW	56	. 23	26	49	. 17	52	136	16.9		Andrew Martens		D.	11	. 0		5 .	5	· -1	6	20	0
	Michael Grabner	RW	- 66	- 30	18	. 48	22	20	238	12.6		Matt Pope"		, RW	8 '	. 2	9.3	3	5 -	1	6 1	20	10
	Guillaume Desbiens	RW.	78	21	. 56	47	11	158	. 134	15.7	٠,	Dirk Southern 🏋		C-	17	, 3	7	1	4	٠. 0	12	15	. 20
	Michel Ouellet	RW	46	13	27	- 40	12	30	118	11		Derek Nesbitt	94	RW -	5	0	- 1	4	4	2	. 0	7	0
	Mark Cullen	C .	56	14	25	39	17	. 55	93	15.1		Matt Pettinger		LW	2	. 3	. [) (3	-1	0.	10	30
	Alexandre Bolduc	· .* C	63	12	.21	33	. 3 -	116 .	123	9.8		Lawrence Nycholat		- D	. 3	0	- 3	3	3.	-5	4	- 4	0
	Nolan Baumgartner	D	72	11	. 55	-33	16	50	109	10.1		Eric Walsky	7	RW	-5	. 0	2. 1	2	2	0	0	4.	. 0
	Mike Keane	RW	74	. 8	20	- 28	10	47	73	11		Olivier Labelle		RW	' 6	, 0	1	2	5	0	11	- 4	0 ,
	Shaun Heshka	D	77	-3	. 23	26	17	25	102	2.9		Nathan McIver		D	28	. 0		2 .	2	1	59	15	0
	Raymond Sawada	RW	52	6	. 15	-21	12	. 31	52	11.5		Taylor Ellington		D	1	1	(٠	1.	1	0	2	. 5
	Maxime Fortunus	D	58	- 7	. 15	. 19	9	18	. 75	9.3		Jannik Hansen		LW	. 2	1	1.0) 🤔	1	0	2	3	33.3
	Mario Bliznak	C	64	7	9	16	4	24	79	8.9		Dan Gendur		RW	10	. 1.	()	1	-4	. 5	-12	8.3
	Pierre-Cedric Labrie	LW	63	6	. 9	15.	-4	79	62	9.7		Jordan Fox	42	F	5	0		1 -	1	-1	0	3 .	0
	Darryl Bootland	RW.	. 14	5	4	9	6	42	10	5		Curtis Sanford		G	16	0		1	1	0	. 0	0	.0 -
	Mark Derlago	LW	21	4	. 5	. 9	-3	6	26 -	15.4		Jonathan Boutin		G	1	0	[) .	0	_ 0	. 0	Ö	0
	Greg Rallo	E -	55	4	. 5	. 9	-8	17	66	6.1		Fabian Brunnstrom		LW	1.	0			0	0	0	3 -	0
	Travis Ramsev	. D	36	2 '	÷ 7	9	6	40	39	5.1		Julien Ellis		G	2	. 0)	0	0	0.	0	0
	Mark Fistric	р.	35	. 0	8	. 8	12	26	42	- 10		Travis Ehrhardt		D	3	. 0)	0	0	0	3	0
	Zack FitzGerald	D	56	0	8	- 8	. 13	209	49	0		Tim Spencer		LW	4	0	()	0	-5	. 5	1'	- 0
	Dusty Collins	С	34	7	1	8	6	34	41	17.1		Scott Howes		LW	5	0	(0	-1	2	2	0.
	Josh Soares	F	15	. 1	6	- 7	0	10	26	3.8		Oren Eizenman		С	6	0	. 1)	0	-3	2 .	5.5	0
	Jimmy Sharrow	D	17	1	5	- 6.	4	4-	19	5.3		Chris St. Croix		· . D	6	0)	.0	-4	2 .	7	• 0
	Daniel Rahimi	D	58	1	-5	6.,	7	49	34	2.9 -		Trevor Ludwig		D	16	0	774)	. 0	0	18	15	0
	James Neal	LW	5	4	. 1	5	- 4	2	15	26.7		Karl Goehring		- 6	26	. 0)	0	0	0 .	0	0.
	Dylan Yeo	D	14	- 17	4	- 5	2	10	24	4.2		Cory Schneider		G	. 40	0)	0	. 0	. 4	0	0

GOALTENDER			· GP	MIN	GA	GAA	W	r y⊾	T	SVS	%	SO ·	
Cory Schneider	100		40	2324	79	2.04	28 -	10	1	1014	0.928	. 5	•
Karl Goehring			26	1522	64	2.52	* 15	9	2	679	0.906	-0	
Curtis Sanford		4.75	16	865	25	1.73	. 7	. 3	3	364	0.936	2	
Julien Ellis -			2	80	- 6	4.50	0	1 '	0 🔩	41	0.872	. 0	
Jonathan Boutin			1	59	4	4.05	. 0	1	0	- 34	0.895	. 0	
TEAM TOTALS			85	4850	178	2.96	. 50	24	6	2132	0.907	7 . 1	



2009-10 SEASON SUMMARY (AHL)

			1.			SCH	EDULE ANI	D RE	SULTS	100	4			
	# '	DATE	OPPONENT	SC	RES	RECORD	SOG	#	DATE	OPPONENT	SC	RES 1	RECORD	SOG
Ţ.	1	Oct. 2	Houston	4-3	. W .	1-0-0-0	25-24	41	Jan. 9	Hershey	2-3	` L, .	21-15-4-1	35-26
	5	Oct. 3	Houston	2-4	1 L 75	1-1-0-0	27-27	42	Jan. 12	@ Abbotsford	4-3	OTW	22-15-4-1	35-32
	3	Oct. 9 -	Chicago	4-1	W	2-1-0-0	39-24	43	Jan. 13	@ Abbotsford	3-0	W	23-15-4-1	25-35
Φħ.	4	Oct. 10	Chicago	2-1	W	3-1-0-0	37-31	44	Jan. 15	Milwaukee	2-7	L	23-16-4-1	32-28
	5	Oct. 13	Abbotsford	2-4	Ε,	3-2-0-0	30-19 🥣	45	Jan. 16	Milwaukee	2-6 🧽	L	23-17-4-1	23-29
	6	Oct. 14	Abbotsford	5-4	SOW	4-2-0-0	44-38	46	Jan. 22	@ Hershey	3-8	· L	23-18-4-1	25-35
	7 .	Oct. 16	a Lake Erie	3-2	W	5-2-0-0	32-28	47	Jan. 23	@ Hershey	2-8	L.	23-19-4-1	33-41
	8	Oct. 17	(a) Lake Erie	2-5	L	5-3-0-0	21-22	48	Jan. 27	@ Worcester	1-3	L.	23-20-4-1	30-32
٠.	-9	Oct. 19	@ Hamilton	2-1	OTW	6-3-0-0	18-32	49	Jan. 28	a Worcester	. 3-5	(b)	23-21-4-1	32-33
	10	Oct. 20	@ Hamilton	1-4	.F	6-4-0-0	- 15-29	50	Jan. 30	a Wilkes-Barre	6-4	W	24-21-4-1	28-26
	11	Oct. 23	@ Chicago .	1-0	SOW	7-4-0-0	31-24	51	Jan. 31	@ Wilkes-Barre	1-3	* L	24-22-4-1	32-28
	12	Oct. 24	 Milwaukee 	5-3	OTL	7-4-1-0	27-38	52	Feb. 5	San Antonio	4-5	OTL ·	24-22-5-1	30-32
	13	Oct. 29	Wilkes-Barre	0-1	OTL	7-4-2-0	23-22	53	Feb. 6	San Antonio	4-3	SOW	25-22-5-1	29-26
	14	Oct. 30	. Wilkes-Barre	2-1	SOW	8-4-2-0	27-27	54	Feb. 12	Toronto	5-1	. M	26-22-5-1	33-26
	15 .	Nov. 2	Norfolk	1-3	7 L	8-5-2-0	26-23	55	Feb. 13	Toronto	. 1-2	L -	26-23-5-1	34-40
	16	Nov. 3	Norfolk	1-3 📢	L	8-6-2-0	20-29	56	Feb. 16	@ Rochester	6-3	W.	27-23-5-1	30-33
	17	Nov. 5	a Houston	1-4	L ·	8-7-2-0	15-34	57	Feb. 17	@ Toronto	3-4	L	27-24-5-1	25-33
	18 . *	Nov. 6	@ Texas	0-4	L	8-8-2-0	. 24-26	58	Feb. 19	@ Rochester	4-3	W	28-24-5-1	20-35
	19	Nov. 7	a Texas	1-3	. F	8-9-2-0	34-23	59	Feb. 20	@ Toronto	0-2	L	28-25-5-1	31-32
	20	Nov. 13	Toronto	5-1	W	9-9-2-0	32-19	60	Feb. 25	@ Houston	3-2	. W	29-25-5-1	29-28
	21	Nov. 14	Toronto	2-1	sow	10-9-2-0	36-21	61	Feb. 26	@ San Antonio	0-4	, L	29-26-5-1	24-31
	22	Nov. 20	Hamilton -	. 5-3	W .	11-9-2-0	20-38	62	Feb. 27	@ San Antonio	. 3-1	W	30-26-5-1	33-36
	23	Nov. 21	Hamilton	4-5	OTL	11-9-3-0	24-36	63	Mar. 2	Worcester	3-1	W	31-26-5-1	19-35
	24	Nov. 25	@ Rockford	2-1	. W .	12-9-3-0	21-40	64	Mar. 3	Worcester	2-5	L	31-27-5-1	29-43
ă.	25	Nov. 27	@ Peoria	1-2	OTL .	12-9-4-0	22-33	65	Mar. 5	@ Grand Rapids	1-4	L	31-28-5-1	22-36
	26	Nov. 28	 a Chicago 	. 4-2	W	13-9-4-0	21-30	66	Mar. 6	@ Grand Rapids	2-1	OTW	32-28-5-1	26-43
	27	Dec.1	Rochester	1-4	. F	13-10-4-0	25-32	67	Mar. 12	Rockford	6-1	W	33-28-5-1	29-29
	28	Dec. 2	Rochester	2-1	W .4	14-10-4-0	24-27	68	Mar. 13	Rockford	3-6	L	33-29-5-1	26-34
	29	Dec. 4	. @ Peoria	1-7	L. 1	14-11-4-0	19-34	69	Mar. 19	Grand Rapids	3-4	L '	33-30-5-1	31-26
	30	Dec. 5	@ Milwaukee	2-4	L 55	14-12-4-1	24-30	70	Mar: 20	Grand Rapids	4-0	W -	34-30-5-1	28-38
	31	Dec. 6	@ Rockford	4-3	W	15-12-4-0	30-26	-71	Mar. 23	Hamilton	3:2	W .	35-30-5-1	25-26
	35	Dec. 11	@ Norfolk	- 4-1 -	. · W	16-12-4-0	32-29	72 -	Mar. 24	Hamilton	1-7	L	35-31-5-1	18-27
	33	Dec. 12	@ Norfolk	4-5	· L	16-13-4-0	28-49	73	Mar. 29	a Abbotsford	5-2	W	36-31-5-1	25-19
	34 .	Dec. 18	Lake Erie	1-0	w	17-13-4-0	17-27	74	Mar. 30	@ Abbotsford	1-2	L	36-32-5-1	20-43
	35	Dec. 19	Lake Erie	. 2-3	L	17-14-4-0	31-42	75	Apr. 2	@ Toronto	3-1	W	37-32-5-1	30-34
	36	Dec. 27	Abbotsford	4-1	W	18-14-4-0	32-25	76	Apr. 3	@ Toronto	1-2	SOL	37-32-5-2	24-32
	37	Dec. 28	. Abbotsford-	2-1	SOW	19-14-4-0	32-34	77	Apr. 4	(a) Hamilton	2-6	. L	37-33-5-2	27-27
	38	Dec. 31	Texas	. 3-2	· W -	20-14-4-0	29-36	78	Apr. 6	@ Hamilton	2-1	. w	38-33-5-2	24-35
	39	Jan. 2	Texas	5-4	SOW	21-14-4-0	29-40	79	Apr. 9	. Peoria .	3-2	· w	39-33-5-2	23-44
2	40	Jan. 8	Hershey	1-2	SOL	21-14-4-1	31-35	80	Apr. 10	Peoria	2-1	SOW	40-33-5-2	35-29
									-					

Game decided in a shootout · When two figures are given, Moose total is first

INDIVIDUAL STATISTICS

	PLAYER	POS *	GP -	G	Α	PTS	· +/-	PIM	SH	PCT	PLAYER	F	POS	GP	G,	· A	PTS	+/-	PIM	SH	PCT	
	Marco Rosa	С	80	55	33	. 55	5,5	32	198	11.1	Nick Boynton		D	9	0 :	- 4	4 -	-5	4 .	50	0	١.
	Sergei Shirokov	RW .	76	55	23	45	-1	32	158	13.9	Peter Olvecky		LW	8	1.	4 3	4	-2	0	11	9.1	
	Guillaume Desbiens	RW	67.	19	15	34	-5	144	126	15.1	Kevin Clark		ŔW	9	5 .	1	3 .	1	6	. 13	15.4	
	Mike Keane	RW	75	9 '	55	31	l	49	106	8.5	Alexandre Bolduc	45	C ·	13	- 2	1	3	-5	20	55	9.1	
	Matt Pettinger	LW	54	14	16	30	-1,		104	13.5	Nikita Kashirsky		LW	16 -	5	1	3	-8	8	17	11.8	
	Marty Murray	С	59	10 .	20	30	1	26	101	9.9	Cory Schneider		G .	60	0	. 3	3	- 0	0 1	0	0	
	Mario Bliznak	∵C.	76	13	15	28	. 7	40 -	97	13.4	Erik Christensen		C	. 6	5	Ō	2	2 .	. 0	14	.14.3	
	Michael Grabner	LW.	38	15	11	- 26	-2	- 6	129	11.6	Aaron Volpatti		F '	8	1	1	2	1	17	8	12.5	
	Evan Oberg .	D.	70	3	-23	26	-13	64	104	2.9	Darryl Bootland		RW	12	1	1	5 .	-1	49 -	10	10	
	Lawrence Nycholat	D	37 -	5	17	55	-2	49	74	6.8	Neil Petruic		D	13	1.	1	5	1	8	12	8.3	
	Brian Salcido	D	68 🚐	8	10	18	-11	50	108	7.4	Jannik Hansen		LW	.5	0	2	. 2	-1	5	6	-0	
	Travis Ramsey	D	80	5	14	16	0	- 87	96	2.1	Evan Rankin		F.	4	1	0	1	1	4	9	11.1	
	Dan Sexton	RW	13	5	. 7	12	7	2	38	13.2	Ryan McGinnis	1	D .	8	0	1	1	2	4	14	- 0	
	Nolan Baumgartner	: D	37 -	3	9	12	-9	22	62	4.8	Matt McCue		LW .	10	1	0	1	-1	24	.7 %	14.3	
	Eric Walsky	RW	37 .	5	9	11	4	6	46	4.3	Derek LeBlanc		LW .	11	0	. 1	1.	-1	2 .	10	0 -	
٩	Tommy Maxwell	RW	67	2	9, -	11	-10	256	45	4.4	Geoff Waugh		D	29	0	- 1	1	0	41	- 10	.0	
	Jordan Schroeder	C	11	4	5	. 9	-1,	. 0	17	23.5	Mat Clark		D	1	0	0	0	. 0	0 .	. 5	0	
	Matt Pope	RW	40	3	- 5	. 8	-12	23	66	4.5	Jimmy Sharrow .		D	1	0	Ç: 0	.0	1	. 0 .	1	<i>≥</i> 0	
	Tom Galvin	D	30	0	8 .	8	13	- 24	66	0	Darryl Smith		C	1 .	0	0	- 0	l	0.	5	0	
	Aaron Rome	. D .	7	6	.1	7	-1	. 15	24	25	Rejean Beauchemin		.G	2	. 0	0	0	0	. 0	0	0	
	Michael Funk	D.	19	1	6	7	-4	14	25	4	Jordan Hill	65	D	5	0	0	0	-3	5	1.	0	
	Yan Stastny	С	16	2	4	6	-6	18	25	8.0	Chad Painchaud		RW :	2 .	0	0	* O	-1	. 0	0	0 .	
	Pierre-Cedric Labrie	LW	45	5	1	6	-13	69	57	10.3	Olivier Latendresse		LW .	3-	. 0	0	0	-3	2	6	0 "	
	Mathieu Schneider	D	8	3-	. 5	5	1-5	8	24	12.5	Andy Brandt *		F	3	0	0	0	0	0	3	. 0	
	Nathan McIver	D	44	1	4.	5	- 3 -7	109	. 17	5.9	John Lammers		LW	11	0	. 0	-0	-7	5	23	0	
	Dusty Collins	C .	70	2	5	4	-15	93 -	55	3.6	Mark McCutcheon		C	12-	0	· 0	- 0	-6	13	12	0	
	Taylor Ellington	. D	19	1	3	- 4	3	. 9	10	10	Daren Machesney		G	21	.0	0	0	0	. 5	0	. 0	

GOALTENDER	· GP	MIN	GA	GAA	W	4	, T	SVS	%	SO
Cory Schneider	60	3557	148	2.51	35	J 23	. 5	1687	0.919	-4
Daren Machesney	- 21	1186	66	3.34	5	14	0	558	0.894	. 0
* Rejean Beauchemin	2	96	-7	4.39	0	1	0 .	31	0.816	2
TEAM TOTALS		4839	. 555	2.75	40	38	2	2276	0.911	4

2010-11 SEASON SUMMARY (AHL)

				1		SCH									
	#	DATE	OPPONENT	SC	RES	RECORD	SOG		DATE	e 25.	OPPONENT	SC	RES	RECORD	SOG
	1	Oct. 8	@ Peoria	4-3	. W	1-0-0-0	33-33	41	Jan. 19		Toronto	- 5-2	W ,	24-12-1-4	33-55
	5	Oct. 9	@ Rockford _	5-2	W	2-0-0-0	31-25	-42	Jan. 21		Abbotsford	2-3	SOL	24-12-1-5	26-31
	3 . •	Oct. 15	Grand Rapids	0-1	, E	2-1-0-0	25-28	* * 43	Jan. 23		Abbotsford	5-3	W	25-12-1-5	25-32
*	4	Oct. 16	Grand Rapids	2-3	"Ļ"	5-5-0-0 🦟	21-26	. 44	Jan. 26		@ Hamilton	0-3	_ L720	25-13-1-5	31-32
	5	Oct. 21	Hamilton 🐬	4-3	SOW	3-2-0-0	33-34	7 45	Jan. 28		@ Rochester	1-2	, 'L'',	25-14-1-5	34-28
	6	Oct. 22	Hamilton	4-3	SOW	4-2-0-0	28-30	. 46	Jan. 29	12	@ Toronto	3-1	W	26-14-1-5	18-29
	7	Oct. 29	@ Lake Erie	6-3	W	5-2-0-0	21-27	47	Feb. 4	10	@ WB/Scranton	3-2	W	27-14-1-5	26-42
	8	Oct. 30	@ Grand Rapids	2-4	T.	5-3-0-0	30-18	48	Feb. 5		@ Hershey	5-4	SOW	28-14-1-5	28-34
	9 .	Oct. 31	a Lake Erie	0-2	L	5-4-0-0	19-25	49	Feb. 6		@ Hershey	1-5	L∗€.	28-15-1-5	17-29
	10	Nov. 2	@ Hamilton	1-3	L	5-5-0-0	20-29	50	Feb. 8		@ WB/Scranton	1-4	, L	28-16-1-5	.19-32
	11	Nov. 3	@ Hamilton	4-5	SOL	5-5-0-1	29-36	51	- Feb. 11		San Antonio	- 1-2	10 L 7 s	28-17-1-5	26-29
	12	Nov. 5	@ Grand Rapids -	6-5	W . '	6-5-0-1	22-34	52	Feb. 12		San Antonio	5-0		29-17-1-5	41-22
	13	Nov. 6	@ Rockford	3-1	W	7-5-0-1	21-29	-53	Feb. 15		Toronto	1-2	L.	29-18-1-5	35-20
	14	Nov. 12 -	Rochester	3-2	. W	8-5-0-1	45-23	54	Feb. 16		Toronto -	3-5	L	29-19-1-5	34-41
	15	Nov. 13	Rochester	6-2	W.	9-5-0-1	43-19	55	Feb. 18		Lake Erie	1-5	, "L -	29-20-1-5	30-29
	16	Nov. 18	Rockford	0-1	L	9-6-0-1	29-30	56	* Feb. 19		Lake Erie	4-3	. W .	30-20-1-5	37-29
	17	Nov. 19	Rockford	3-1	W	10-6-0-1	41-23	' 57	Feb. 23		@ Rochester	1-0	SOW	31-20-1-5	33-28
	18	Nov. 26	@ Abbotsford	1-2	SOL	10-6-0-2	41-26	58	Feb. 25		@ Rochester .	3-5	L,	31-21-1-5	30-32
	19	Nov. 27	@ Abbotsford	3-1	W	11-6-0-2	35-29	59.	Feb. 26		@ Toronto	1-3	Section 1	31-22-1-5	24-17
	20	Nov. 30	@ Chicago _	1-2	SOL	11-6-0-3	26-19	. 60	Feb. 27		@ Toronto	1-0	- W	32-22-1-5	30-35
	21	Dec. 1	@ Milwaukee	3-6	L	11-7-0-3	30-50	61	- Mar. 4		@ Peoria	4-3	SOW	33-22-1-5	40-42
	22	Dec. 3	Oklahoma City	3-2	SOW ,	. 12-7-0-3	32-33	. 65	Mar. 5		@ Milwaukee	- 4-2	W	34-22-1-5	30-32
	23	Dec. 4	Okľáhoma City	0-4	L .	12-8-0-3	37-34	63	Mar. 6		@ Chicago	5-3	, F	34-23-1-5	31-43
	24	Dec. 7	a Texas	, 2-5	L	12-9-0-3	28-23	64	Mar. 8		@ Oklahoma City	4-1	. W	35-23-1-5	28-29
	25	Dec. 10	@ Oklahoma City	2-4	. L .	12-10-0-3	27-34	65	Mar. 11		@ Houston	2-1	SOW	36-23-1-5 😲	39-33
	26	Dec. 11	@ San Antonio	4-5 -	SOL	12-10-0-4	40-38	66	 Mar. 12 		@ San Antonio	, 7-2	W	37-23-1-5	28-29
	27	Dec. 14	@ Texas	3-1	W	13-10-0-4	33-40	67	Mar. 13		@ Houston	3-6	and the Lower Con-	37-24-1-5	28-45
	28 *	Dec. 17	Houston	5-3	W	14-10-0-4	: 30-29	- 68	Mar. 15		WB/Scranton	0-2	L	37-25-1-5	23-38
	29	Dec. 18	Houston .	1-0	W	15-10-0-4	50-50	69	Mar. 16		WB/Scranton	1-4	5 L	37-26-1-5	29-43
	30	Dec. 27	Peoria	5-2	W .	16-10-0-4	34-30	70	Mar. 18		Texas	.4-3	W-	38-26-1-5	30-35
	31 •	Dec. 28	Peoria	A4-1	W	17-10-0-4	45-34	. 71	Mar. 20		Texas	1-5	. L	38-27-1-5	32-36
	32	Dec. 31	Chicago	4-1	W	18-10-0-4	27-25	72	Mar. 25		Abbotsford	3-2	SOW	39-27-1-5	24-47
	33	Jan. 1	Chicago	2-3	. F	18-11-0-4	16-29	* 73	Mar. 27		Abbotsford	2-1	W	40-27-1-5	26-45
	34	Jan. 3	@ Abbotsford	4-0	W	19-11-0-4	26-27		Mar. 29		Rochester	3-2	W	. 41-27-1-5	46-24
	35 -	Jan: 4	a Abbotsford	2-1	OTW .	. 20-11-0-4	27-35	75	Mar. 30		Rochester	5-4	SOW	42-27-1-5	42-26
	36	Jan. 7	- Hershey .*-	3-4	L.	20-12-0-4	28-21	. 76	Apr. 1		@ Rochester	1-4	L	42-28-1-5 🧘	37-28
	37	Jan. 8	Hershey	4-3	W	21-12-0-4	34-24	77	Apr. 2		@ Hamilton	2-3	SOL	42-28-1-6	25-33
	38	Jan. 13	Milwaukee	3-0	W	22-12-0-4	21-27	78	 Apr. 3 		@ Toronto	∴ 3-2	W	43-28-1-6	26-41
	39-	Jan. 15	Milwaukee	5-3	OTL	22-12-1-4	32-26	. 79	Apr. 8		Hamilton	3-6	Service of	43-29-1-6	31-42
	40	Jan. 18	Toronto	•.4-1	W	23-12-1-4	27-30	. 80	Apr. 9		Hamilton, '	1-3	A L	43-30-1-6	33-23
								2.87							

^{*} Game decided in a shootout • When two figures are given, Moose total is firs

INDIVIDUAL STATISTICS

INDIATORESISTICS															2.500						
	PLAYER	POS	GP	G	. A	PTS	+/-	PIM	. SH *	PCT	PLAYER		POS	GP	G	. A	PTS	+/-	PIM	SH	PCT,
è	Sergei Shirokov	RW	76	55	36	<u>.</u> 58 .	7	51	181	12.2	Chris Tanev		, D 1	39	1	8	9	5	- 16	. 21	4.8
	Bill Sweatt	LW	80	. 19	27	46	9	28	173	11	Jeff Tambellini		LW	7 .	5	2	, 7	- 4	0	29	17.2
	Mark Flood	D	63	- 11	29 .	40	0	29	119	9.2	Josh Aspenlind		. RW	55	. 0	- 5	- 5 -	0	26	- 11	0
	Marco Rosa	С.	51	13	21	34	3	20	. 116	11.2	Tom Maxwell		RW	39	. 4	0	4	12	60	25	. 16
	Cody Hodgson	C	52	17	13	30	-12	14	166	10.2	Ryan Cruthers	95	F 4	12	3	1	4	-1	' 11	10	30
	Nolan Baumgartner	D	66	4 .	. 25	29	-3	36	69	5.8	Stefan Schneider		P.	47	. 5	. 5	. 4	-2	9.	32	6.3
	Jordan Schroeder	· * C	61	10	18	28	· -7 ·	10 .	87	11.5	Keith Seabrook		- D	15	1	2	3 .	-5	8	31	3.2
	Guillaume Desbiens	RW	53	11	16	27	2	104	93	11.8	Sami Salo	7	D	-3	2.	. 0	2	5	2	4.2	-50
	Mario Bliznak	C	. 74	11	16	- 27	14	22	110	10	Jason Jaffray		- LW	6	. 1	1	5	-1	2	10	10 .
	Shawn Weller	LW	67	-12	. 11	23	7 .	50	113	10.6	Ryan McGinnis		D	19	1	1	. 5	4	14	34	2.9
	Kevin Connauton	Ď	73	11	. 12	- 23	-11	. 51	146	7.5	Ryan Parent		D	39	1	1 .	٠ 2 😀	0	56	23	4.3
	Joel Perrault	С	37	5	18	23	2	43	81	6.2	Andy Brandt		F	. 5	0	. 5	. 5	1	0	1,	. 0 .
	Alexandre Bolduc	С	26	6	9	15	4	- 28	64	9.4	Rick Rypien		С	11	0.	2	2	-4	. 9	- 17	. 0
	Kevin Clark	RW	43	6	8	14.	5	55	76	7.9	Eddie Lack		G	53	0	2	- 2	0 :	4	0 .	0
	Lee Sweatt	D	- 41	5	9	14	15	18	117	4.3	Dusty Collins		С	3	1	0 -	1 -	1	12	3	33.3
	Yann Sauve	D	39	3	11	.14	5	24	55 -	5.5	Jason Pitton		LW	1	٠.٠٠	0	. 0	l	. 2	Ö	0
	Victor Oreskovich	RW -	40	4	8	12	-8	38	71	5.6	Francis Lemieux		0.	5.	0	0	0	0	0.	0 -	0
	Travis Ramsey	D	57	0 🐤	12	12	1	63	62	0	Andrew Peters		LW	2**	O	0	0	-1	4	1	0
	Evan Oberg	D .	38	- 6	5.	11	-7	28	61 *	9.8	Geoff Waugh		D	2	. 0	0	0	0	4	1	0
	Garth Murray	С	55	6	5 -	11	10	90	60	10	, Kyle Bushee		D	2	0	0	0	1	. 0	5,-	- 0
	Jonas Andersson	LW	20	5	6	11	5	16	. 39	12.8	Tyler Weiman		G	29	0	0	. 0	0	2	0	0.
	Aaron Volpatti	F	53	. 2	9 -	11	-7	74	71	2.8											

CONTENDED STATISTICS

GOALTENDER		GP.	MIN	GA	GAA	. W ·	L 4	T.	SVS	%	SO
Eddie Lack	* .	53	3135	118	2.26	28	21	- 4	1474	0.926	• 5
Tyler Weiman	10 mg/s	- 29	1717	75	2.62	15	. 10	2	745	0.909	1
TEAM TOTALS		82	4852	193	2.39	43	31	6	2219	0.92	6



2011-12 SEASON SUMMARY (AHL - ST. JOHN'S)

		•	1 × 1		SCH	EDULE AN	D RES	ULTS	100			
	# -	DATE	OPPONENT	SC RES	RECORD	SOG	# "	DATE .	OPPONENT	SC R	ES " RECO	RD SOG
Ţ,	1	Oct. 7	@ Providence	4-1 W	1-0-0-0	31-22	39	Jan. 20	@ Connecticut	2-1 (TW 23-10	5-1 37-27
	2	Oct. 8	@ Manchester	1-0 W	2-0-0-0	25-23	40	Jan. 21	@ Portland	2-5	L 23-11-	5-1 27-26
	3	Oct. 14 -	Hamilton	0-4 L	2-1-0-0	40-22	41	Jan. 22	@ Worcester.	3-2 9	OW 24-11-	5-1 39-24
54.	4	Oct. 15	Hamilton	6-2 W	3-1-0-0	41-22	42	Jan. 25	@ Bridgeport	4-3 9	OW 25-11-	5-1 30-32
	5	Oct. 21	Bridgeport	3-4 OTL	3-1-1-0	33-30 🨽	43	Jan. 27	@ Manchester	3-2 🛰	W 26-11-	5-1 39-37
	6	Oct. 22 🔭	Bridgeport	4-3 W	4-1-1-0	34-31	44	Jan. 28	@ Portland	3-0	W 27-11-	5-1 19-22
	7 .	Oct. 25	Portland	5-1 W	5-1-1-0	41-29	45	Feb. 3	Worcester	3-2	W 28-11-	5-1 31-25
	8	Oct. 26	Portland -	2-5 L	5-2-1-0	42-28	46	Feb. 4	Worcester	2-4	L 28-15	5-1 29-23
٠,	-9	Oct. 29	@ Springfield	3-4 OTL	5-2-2-0	41-25	47	Feb. 7	Providence	.2-0	W 29-12	5-1 30-29
	10	Oct. 30	@ Providence	: 3-4 OTL	5-2-3-0	43-34	48	Feb. 8	Providence	2-1 - 0	TW 30-12	·5-1 30-37
	11	Nov. 1	@ Worcester	6-3 W	6-2-3-0	34-33	.49	Feb. 11	Binghamton	4-3	W 31-12-	5-1 48-21
	15	Nov. 4	@ Connecticut	6-3 W.	7-2-3-0	28-19	50 -	Feb. 12	Binghamton		W 32-12	
	13	Nov. 5.	@ Worcester	3-1, W	8-2-3-0	20-31	51	Feb. 17	@ Hamilton	3-4	L 32-13	5-1 26-25
	14	Nov. 6	@ Bridgeport	4-3 W	9-2-3-0	27-25		Feb. 18	@ Toronto .		W 33-13	-5-1 25-25
	15 .	Nov. 12	Connecticut	8-4 W	10-2-3-0	41-30	53	Feb. 24	@ Hamilton	. 2-3	GOL 33-13	5-2 19-25
	16	Nov. 13	Connecticut	4-3 💞 W	11-2-3-0	27-38	54	Feb. 28	@ Binghamton	1-5	L 33-14	5-2 42-39
	17	Nov. 18 -	Norfolk	2-6 L	11-3-3-0	28-31	55	Mar. 3 🕶	@ Syracuse	4-6	L 33-15	5-2 42-31
	18 .	Nov. 19	Norfolk	3-1 W	12-3-3-0	25-36	56	Mar. 4	@ Binghamton	5-2	W 34-15	5-2 41-23
	19	Nov. 25	Toronto	3-4 OTL	12-3-4-0	32-33	57	Mar. 6	@ WB/Scranton	5-2	W 35-15	5-2 19-30
	20	Nov. 26	Toronto	3-6 L	12-4-4-0	28-26	58	Mar. 9 '	Hershey	6-1	W 36-15	5-2 33-20
•	21	Dec. 2	@ Hamilton *	4-0 W	13-4-4-0	39-21		Mar. 10	Hershey	3-2	OW 37-15-	
	55	Dec. 4	@ Toronto	. 4-2 - W .	14-4-4-0	39-22	60	Mar. 13	Hamilton	. 2-4	L 37-16	
	23	Dec. 6	Syracuse	4-3 W	15-4-4-0	39-28	61	Mar. 14	Hamilton	6-0	W 38-16	
	24	Dec. 7	Syracuse	3-5 L .	15-5-4-0	26-35	65	Mar. 17	Manchester	1-3	L 38-17-	
5	25	Dec. 9	Worcester	4-3 L .	15-6-4-0	27-32		Mar. 18	Manchester	0-3	L 38-18	
	26	Dec. 11	Worcester	3-5 L	15-7-4-0	27-41	64	Mar. 21	@ Hershey	2-3	L 38-19	5-2 27-21
	27	Dec. 16 😲	@ Manchester	4-2 W	16-7-4-0	29-28-		Mar. 23	@ Syracuse		GOL 38-19	5-3 : 29-42
	28	Dec. 17	@ Portland	3-4 SOL.	16-7-4-1	33-33		Mar. 24	@ WB/Scranton	2-0	W39-19	
	29	Dec. 18	@ Portland	5-2 W	17-7-4-1	37-31	67	Mar. 28	@ Norfolk	0-2	L 39-20	-5-3 32-27
	30	Dec. 28	@ Hamilton	3-1 W	18-7-4-1	26-40		Mar: 30	@ Norfolk	1-2	L - 39-21	
	31	Dec. 31	@ Toronto	4-3 SOW	-19-7-4-1	29-35	69	Mar. 31	@ Hershey		W 40-21	5-3 25-26
	32	Jan. 1	@ Toronto 🔭	1-3 · L*	19-8-4-1	37-21	70 ·	Apr. 3	Portland	5-2	W 41-21-	5-3 48-33
	33	Jan. 6	Manchester	4-2 W	20-8-4-1	47-25	71 ·	Apr. 4	Portland.	1-5	L 41-22-	
	34 -	Jan. 7	Manchester	3-2 W	21-8-4-1	36-16	72	Apr. 7	Springfield	3-6	L 41-23	
	35	Jan. 10	Toronto	. 2-4 L	21-9-4-1	30-30	73	Apr. 8	Springfield	4-3	W 42-23	5-3 36-29
	36	Jan. 11	Toronto	_3-2 W	22-9-4-1	38-25	74	Apr. 13	@ Worcester	3-1	W 43-23	-5-3 28-29
	37	Jan. 14	WB/Scranton	4-6 L	22-10-4-1	27-24	75	Apr. 14	@ Springfield	1-3	L 43-24	5-3 33-29
	38	lan 15	WR/Scranton	3-44	22-10-5-1	ДП-35	76	Anr 15"	@ Manchecter	5-11	1 43-25	5-3 3/1-26

Game decided in a shootout · When two figures are given, Moose total is first

TNDTVTDIIAI	CTATICITI	20

PLAYER	POS	GP.	G	Α	PTS	+/-	PIM	SH	PCT	PLAYER		POS	GP	G.	Α	PTS	+/-	PIM	SH	PCT	
Spencer Machacek -	RW	61	18	32 .	50	.11	48	166	10.8	Raymond Sawada		RW	17	1,5	2	3-:	0	14.	18	5.6	ĺ.
Paul Postma	10 .	56	13	31	44	-14	32	151	8.6	Will O'Neill		D	7.	1.	. 2	3	1	9	8	12.5	
Jason DeSantis	D	66	11.	32	43	-2	58	126	8.7	Kyle Bushee		D	8	1.	2 .	3 .	1	6	. 5	20	
Jason King	RW.	70	22	19	41 -	-14	34	147	15	Danny Dries	40	LW ·	9	. 1	2	3	-1	'4	10	10	
Jason Jaffray	LW	47	17	21	38.	-2,*	30 .	102	- 16.7	Jake Marto		D	12-	* 0	3	3 .	0	2	8	- 0	
Carl Klingberg	LW	66	15.	22	37	2	39	157	9.6	John Negrin		D '-	. 14	0 -	3	3	· -1	6 1	14	0	
"Aaron Gagnon	🐪 C.	63	14	20	34	:-11	14	125	11.2	Ben Chiarot		·D	18	1	1	2	-6-	. 19	15	6.7	
Patrice Cormier	- C -	56	18	15	.33	0	75	99 .	18.2	Derek Meech		D '	- 6	D	2	2 -	0	- 0	. 8	0	
Kevin Clark	RW	72	12	- 19	31	-3	54	119	10.1	Maxime Macenauer		С	9	0	1	1	-2	2 •	4	0	
Zach Redmond	D	72	8	23	31	9	33 -	132	6.1	Josh Lunden	. **	LW	11	0	1	1	1	7	11	. 0	
John Albert	C	64.	9	18	27	10	28, -	134	6.7	Brock Trotter		C	. 2	0	.0	0	.0.	4	2	- 0	
Marco Rosa	С	31	-6	21	27	4	12	83	7.2	Julian Melchiori		D .	Í.	0	0	0	-1	0	0	0 .	
Ben Maxwell	С	43	8	17	25	-7	35	96	8.3	Zach O'Brien	1	RW ·	1	0	0	0	0	0	0	• O	
Shawn Weller	: LW	41 -	10	14	24	0 -	28	91	11	Chris Carrozzi		G .	2	0	. 0	0	0	0	. 0%	0 -	
Eric O'Dell	C	. 39 .	12	10	22	6	27	64	18.8	Trent Daavettila		LW	2	0	0	٠0.	. 0	2 -	0	0	
Arturs Kulda	D	63	6	14	20	18	62	102	5.9	Kyle Rogers		RW	. 2	0	0	0	0	0	- 1	. 0	
Brett Festerling	D	52	3	15 .	18	8	50	70	4.3	Michael Forney		LW	3	0 '	0	0 .	-1	0 .	. 1	0	
Riley Holzapfel	С	29	8	7 7	15	7	8	34 -	23.5	Daniel Koger		RW	3	0 1	. 0	. 0	Ö	. 0	0	<i>≥</i> 0	
Jason Gregoire	LW	44	6	8.	14	4	- 13	80	7.5	Tom Maxwell		RW	4	0	.0 -	0	. 0	10	0	0	
Travis Ramsey	. D	75	4	-10	14	-4	. 59	105	3.8	Scott Zurevinski		LW	8 .	. 0	0	0	-1	. 11	8	0 .	
Garth Murray	С	62	3	10	13	0	112	49	6.1	Peter Mannino		G	10	. 0	0	0	0	4	0.	0	
Kenndal McArdle	LW	35	7	5	12	2	64	67	10.4	David Aebischer		G .	31 .	0	0,	· 0	0	5	0	0	
Mark Flood	D	11	1	5	6	. 4	4.	34	2.9	Eddie Pasquale		G	38	. 0	0	0	0	4	0	0 .	
Shavne Wiebe	LW	12	.0-"	4	4	, 0	2	17	0 .	100				*							

GOALTENDER	.GP 🎐	MIN .	GA	GAA	. W	100	L .	·T	SVS	%	SO
Eddie Pasquale	38	2163	87	2.41	23	, 1	2	1	894	0.911	- 4
Peter Mannino	10	585	27	2.77	4		5	0	271	0.909	1
David Aebischer	31	1722	82	- 2.86	15	. 1	2	. 2	696	0.895	1
Chris Carrozzi	2 .	120	7 _	3.5	1	3	l '	0	50	0.877	0
TEAM TOTALS	- 81	4590	203 ·	2.65	43	. 3	. 0	3	1911	0.891	. 6

2012-13 SEASON SUMMARY (AHL - ST. JOHN'S)

					Annah San	SCHE	DUL	E AND	RE	SULTS					100	4.		
	#	DATE	OPPONENT	SC	RES	RECORD	SOG		#	DATE		OPPONENT		SC	RES	RECORD	SOG	
-	1	Oct. 12	@ Springfield	2-4	L	0-1-0-0	25-33		39	Jan. 18		@ Norfolk	-	2-3	SOL	16-20-1-2	22-35	Ξ,
	2	Oct. 14	@ Connecticut	3-2	W	1-1-0-0	25-37		_40	Jan. 19		@ Norfolk		1-0	W	17-20-1-2	50-58	
	3	Oct. 19	Adirondack *	- 2-1	·- W	2-1-0-0	26-33	100	41	Jan. 21		@ Binghamton	17	3-2	W . **	18-20-1-2	39-34	
	4	Oct. 20	Adirondack	3-4	,Lr.	5-5-0-0	34-32		42	Jan. 23		@ WB/Scranton		0-3	L 721	18-21-1-2	26-18	4
	5	Oct. 23	Portland 🐬	8-7	OTW	3-2-0-0	30-46	7	43	Jan. 25		@ Hershey		3-1	W	19-21-1-2	28-27	
	6	Oct. 24	Portland	0-4	Sec. Line	3-3-0-0	27-19		44	Jan. 26		@ Syracuse		3-6	gar La Ó	21-22-1-2	33-42	
	7	Oct. 27	Norfolk	3-2	W	4-3-0-0	43-30		45	Feb. 1	36	Binghamton		4-2	W	20-22-1-2	34-23	
	8	Oct. 28	Norfolk	0-5	AL 1	4-4-0-0	38-27		-46	Feb. 2		Binghamton		1-0	W	21-22-1-2	30-24	
	9 .	Nov. 2	@ Portland	0-3	L	4-5-0-0	31-25		47	Feb. 5		Worcester		5-3	L.	21-23-1-2	32-32	
	10 ·	Nov. 3	@ Worcester	3-2	OTW	5-5-0-0	32-18		48	Feb. 6		Worcester		0-4	L	21-24-1-2	21-34	
٠	11	Nov. 4	@ Providence	0-3	F.	5-6-0-0	18-38		49	Feb. 9		Connecticut		1-4	The Later	21-25-1-2	38-20	
	12	Nov. 7	@ Manchester .	1-4	" L . 1	5-7-0-0	27-32		50	Feb. 10		Connecticut		3-7	. L ,	21-26-1-2	28-25	
	13	Nov. 10	@ Hershey	2-1	W	6-7-0-0	. 27-19		-51	Feb. 15		@ Manchester		2-5	., L.	21-27-1-2	24-33	
	14	Nov. 16 -	Albany	4-3	SOW	7-7-0-0	30-31		52	Feb. 16		@ Manchester		5-3	W	22-27-1-2	> 38-21	
	15	Nov. 17	Albany	3-5	V Liv	7-8-0-0	45-33		53	Feb. 17		@ Portland		1-6	18 L -	22-28-1-2	32-36	
	16	Nov. 20	Hamilton	3-1	W	8-8-0-0	19-46		54	 Feb. 20 		@ Connnecticut	36	5-1	W	23-28-1-2	37-26	
	17	Nov. 21	Hamilton	1-2	L	8-9-0-0	30-25		55	Feb. 24		@ Toronto		4-5	L,	23-29-1-2	40-22	
	18	Nav. 24	Providence	2-3	SOL	8-9-0-1	33-41		56	Feb. 26		@ Hamilton		3-4	L	. 23-30-1-2	42-29	
	19	Nov. 25	Providence	6-0	· W	9-9-0-1	37-40		57.	Mar. 1		Manchester		4-5	SOL	23-30-1-3	37-27	
	50	Nov. 28	a Adriondack	3-2	W	10-9-0-1	.26-33		58	Mar. 2.		Manchester		1-4	14. L	23-31-1-3	38-22	
	21	Nov. 30	. a Albany	1-0	W	11-9-0-1	23-24_		59	Mar. 8		Syracuse		2-3	SOL	23-31-1-4	35-32	
	55	Dec. 1	@ WB/Scranton	3-5	· Ľ,	11-10-0-1	16-29		60	Mar. 9		Syracuse		2-4	- L	23-32-1-4	25-35	
	23	Dec. 7	Springfield	3-5	L .	11-11-0-1	36-28		61	Mar. 15		Hamilton		5-0	W	24-32-1-4	32-23	40
	24	Dec. 8	Springfield	2-4	L	11-12-0-1	48-32		62	Mar. 16		Hamilton		4-3	. W .	25-32-1-4	36-19	
	25	Dec. 11	Hershey	1-2	, L ,	11-13-0-1	33-55		63	Mar. 22		@ Portland		2-5	L	25-33-1-4 🗼	33-29	
	26	Dec. 12	Hershey	0-4	- ,L	11-14-0-1	30-25		64	Mar. 23		@ Portland		4-1	· W	26-33-1-4	35-21	
	27	Dec. 15	@ Springfield	3-5	OTW	12-14-0-1	24-23		65	Mar. 24		@ Manchester		4-3.	W.	27-33-1-4	33-35	
	58 ,	Dec. 16	@ Providence	4-0	W	13-14-0-1	28-40		66	Mar. 27		@ Albany		4-2	W	28-33-1-4	21-23	
	59	Dec. 19	@ Adirondack .	2-3	L ,	13-15-0-1	20-33		67	Mar. 30		@ Worcester		5-4	· OTW	29-33-1-4	27-34	
	30	Dec. 21	@ Hamilton	2-1	W .	14-15-0-1	25-27		68	Apr. 5		Toronto		2-3	OTL	28-33-2-4	25-43	
	31	Dec. 22	@ Toronto	.2-4	. L	14-16-0-1	32-27		69	Apr. 6		Toronto		2-4	, L	28-34-2-4	25-34	
	32	Dec. 28	@ Hamilton	3-6	L	14-17-0-1	29-37		70	Apr. 9		Portland		3-2	W	30-34-2-4	53-35	
	33	Dec. 29	@ Syracuse	5-4	• OTW	15-17-0-1	33-33		71 -	Apr. 10 .		Portland	4	4-3	W	31-34-2-4	27-31	
	34	Dec. 31	@ Binghamton . 7	2-4	L	15-18-0-1	31-27		72	Apr. 13		WB/Scranton		0-3	L	31-35-2-4	18-19	
	35 :	Jan. 4	Manchester	2-3	· L ·	15-19-0-1	34-29		.73	Apr. 14		WB/Scranton		4-5	OTL	31-35-3-4	23-34	
	36	Jan. 5	Manchester •	2-3	OTL	15-19-1-1	27-32		74	Apr. 19		@ Hamilton		1-4	L	31-36-3-4	31-26	
	37	Jan. 12	Toronto	5-6	.L.	15-20-1-1	21-24		75	Apr. 20		@ Toronto		4-3	SOW	32-36-3-4	59-55	
	38	Jan. 13	Toronto	4-2	W	16-20-1-1	35-23		76	* Apr. 21		@ Toronto		3-4	SOL	32-36-3-5	23-29	

^{*} Game decided in a shootout • When two figures are given, Moose total is first

	IDUAL		

	PLAYER	POS	GP	G	. А	PTS	+/	PIM	SH	PCT	PLAYER		POS	GP	G	1. 1	Α .	PTS	+/-	PIM	SH	PCT	ř
÷	Eric O'Dell	С	. 59	29	. 58	. 55 .	9	26	144	20.1	Travis Ramsey	_	, D -	- 50	1		5	6	4	- 28	. 48	2.1	
	Jason Jaffray	LW	65	. 15	33	48	8	55	150	10	John Albert		C.	24	3		2,	5	ď	10	37	8.1	
	Kael Mouillierat	С .	50	- 11	31 .	42	-4	32	141	7.8	Derek Whitmore		. LW	7 '	. 1	3	3	· 4 -	-2	2 1	21	4.8	
	Ben Maxwell	С.	74	11	. 59	40	-17	52	. 173	6.4	Jason King 😁		RW	9	, 1		3	4	· -1	6	. 12 -	. 8.3	
	Raymond Sawada	RW	65	13	16	- 29	-24	88	96	13.5	Cody Sol	794	D 4	26	. 1		3	4	0	63	30	3.3	
	Spencer Machacek	RW	57	11	. 14	25	-23	45	134	8.2	Richard Petiot		D.	24	1		2 .	3	-2	22.	27	3.7	
	Aaron Gagnon	· .* C	43	11	.13	24	5 ·	18 .	63	17,5	Tomas Kubalik		- RW	10	0		3	3 .	. 3 "	10	6	0	
	Carl Klingberg	LW	66	11	12	-23	-6	40	135	8.1	Joey Sides	76	LW	- 6	0	4.0	2	2	1.1	2	6 🛫	. 0	
	Derek Meech	D	46	3	50	- 23	-11	38	98	3.1	Vinny Saponari		· RW	7	, 1		1	5	0	0	. 6	16.7	
	Maxime Macenauer	C	68	-11	. 11	55	-29	57	94	. 11.7	Patrick Cullity		D	14	0		2	. 5	-3	12	13	0	
	Will O'Neill	D.	59	3	. 18	. 21	-21	. 32	84	3.6	Eddie Pasquale		G	43	0		2 🍕	2	0	31	0	. 0	
	Zach Redmond	D	38	8	11	19	-3	34	101	7.9	Matthew Kirzinger		С	. 2	0		1 .	1	1	0	1.	. 0 .	
	Jason Gregoire	LW	60	10	.8	18	-8	6	90	11.1	Mathieu Tousignant		С	5	0-		1	1	-1	17	8	' 0	
	Josh Lunden	LW	31	8	10	18	-2 .	33.	46	17.4	Chris Carrozzi		G	3	0		1	1	0 :	. 0	0	0,	
	Paul Postma	D .	27	7.	11	18	-3	.16	79	8.9	Adam Lowry		LW	9	0		1 .	1	-1	4 .	14	-0	÷,
	Ben Chiarot	D	61	1*.	. 11	12	-5	81	64 -	1.6	Ray Kaunisto		LW	1	0		D	. 0	<u>,</u> -1	. 0	0	0	
	Patrice Cormier	E -	35	7	. 4	11	-6	69	50	14	Jussi Olkinuora		G	1.	0.		D	0	0	0	0 -	0	
	Alex Burmistrov	C	55	5 .	9	11	-2	24	52	3.8	Jake Marto		D	2.	0		D	0	0	0	5	0	
	Dean Arsene	D .	69	1	10	. 11	-8	98	42	2.4	Shawn Weller		LW	3	. 0		D	0 .	1	0	1	0	
	Ivan Telegin	LW	34	3	7	- 10*-	.~1.	8	57	5.3	Josh Godfrey	9	D	4	10		D	. 0	-1	0	1	- 0	
	Kevin Clark	RW	36	6	2	8	1	35	- 64	9.4	Norm Ezekiel		RW	, 9	0		D	0	-3	23	4	0.	
	Julian Melchiori	D	52	. 1	7 -	8	-9	39	45	2.2	Ryan Schnell		LW	55	0	12	0	0	0	57.	12	_ 0	
	Hunter Tremblay	LW	17	. 1	5	- 6	-5	12	20	5	Mark Dekanich		∴, G	35	0		D	0	0	0 .	0	0	

GOALTENDER		GP	MIN	GA	GAA	- W ·	L	_T-	SVS	%	<u> </u>
Eddie Pasquale	* .	43	2453	114	2.79	15	23	. 4	1109	0.907	- 4
Chris Carrozzi		** <u>3</u>	150	7	2.8	1		0	51	0.879	0
Mark Dekanich		35	1914	95	2.98	16	. 14	1	814	0.895	2
Jussi Olkinuora		1	59 🙏	3	3.03	- 0	5 1	. 0	22 .	0.88	_0
TEAM TOTALS	o West of the other	. 82	4576	219	2.87	35	39	5 -	. 1196	0.901	6



2013-14 SEASON SUMMARY (AHL - ST. JOHN'S)

			٠.						SC	HE	DULI	ANI	D RE	SULTS		100	١,							
	#	DATE		OPPONENT		SC	RES		RECORD		SOG		#	DATE		OPPONENT		SC	600	RES	\mathcal{C}	RECORD	S	SOG
Ţ	1	Oct. 4		Providence		3-4	OTL		0-0-1-0		43-30		39	Jan. 18	4	Manchester		-0-6	-	L, ,		20-16-1-2	2	8-35
	2	Oct. 5		Providence ·		5-1	W	V.	1-0-1-0		41-37		40	Jan. 20		Manchester		2-0		· W		21-16-1-2	5	7-26
	3	Oct. 11		@ Hamilton		2-3	L		1-1-1-0		34-35	44	41	Jan. 24		@ Providence.		5-4		SOW		22-16-1-2	. 3	6-32
54.	4	Oct. 12		@ Toronto		3-6	, L		1-2-1-0		33-24		42	Jan. 25		@ Hartford		6-2		W		23-16-1-2	. 2	6-27
	5	Oct. 18		Hershey		5-1	W		2-2-1-0		40-25	48	43	Jan. 26		@ Providence		3-1	146	W		24-16-1-2	. 3	5-20
	6	Oct. 19	1	Hershey		0-4	1 . L		2-3-1-0		25-30		44	Jan. 31		@ Portland		7-4*		W		25-16-1-2	3	7-33
	7 .	Oct. 25		@ Manchester		3-2	·_W		3-3-1-0		27-31		45	Feb. 1		@ Manchester		3-1		W		26-16-1-2	. 5	9-21
	8	Oct. 26		@ Manchester		3-5	. L		3-4-1-0		31-24		46	Feb. 4		Providence		2-3		Γ.		26-17-1-2	2	9-31
٠,	-9	Oct. 27		@ Providence		2-5	L,		3-5-1-0		38-34		47	Feb. 5		Providence		.4-3		W		27-17-1-2	3	3-33
	10	Oct. 30		@ Portland		5-1	"W		4-5-1-0		33-39		48	Feb. 8.		Worcester		5-2		W		28-17-1-2	2	7-33
	11	Nov. 1		@ Portland .		4-2	W		5-5-1-0		41-28		49	Feb. 9		Worcester		2-4		* L		28-18-1-2		1-28
	12	Nov. 2		@ Worcester		0-3	L.		5-6-1-0		32-27		50	Feb. 14		@ Providence		2-3		. L .		28-19-1-2	2	5-28
	-13	Nov. 8,-		Manchester		5-2	W		6-6-1-0		32-30		51	Feb. 16		@ Manchester		3-4		SOL		28-19-1-3	2	5-43
	14	Nov. 9		Manchester		2-3	, L		6-7-1-0		33-34		52	Feb. 18		Portland		7-5		W		29-19-1-3	2	9-49
	15 -	Nov. 13	1.3	Worcester		3-2	OTW		7-7-1-0	4	30-25		53	Feb. 21		@ Worcester		5-1		W -		30-19-1-3	. 3	4-31
	16 .	Nov. 15		Worcester		.5-3 🔩	SOL		7-7-1-1	.*	29-23		54	Feb. 12		@ Worcester		3-1		W.		31-19-1-3	5	1-50
	17	Nov. 16		Worcester		1-2	SOL		7-7-1-2		25-34		55 '	Feb. 23		@ Portland		6-5		W		32-19-1-3	. 3	6-42
	18 .	Nov. 22		@ WB/Scranton	ī.	2-1	W		8-7-1-2		32-16		56	Feb. 28		Binghamton		6-2		W		33-19-1-3	. 3	4-28
	19	Nov. 23		@ WB/Scranton		2-5	. L		8-8-1-2		19-31		57	Mar. 1		Binghamton		1-0		W		34-19-1-3	. 5	5-42
	20	Nov. 24		@ Bridgeport		4-3	W		9-8-1-2		22-29		58	Mar. 7		Bridgeport	47	3-2		W		35-19-1-3	3	9-24
•	21	Nov. 27		@ Hershey		4-2	W		10-8-1-2		25-32		59	Mar. 8		Bridgeport		3-2	J. P.	OTW		36-19-1-3	. 3	37-17
	55	Nov. 29		@ Syracuse		. 2-4	L		10-9-1-2		37-28		60	Mar. 12		Portland		5-1		, W		37-19-1-3		17-28
'n	23	Nov. 30		@ Binghamton		4-3	OTW	160	11-9-1-2		39-41		61	Mar. 14	20	Portland		4-7		Ĺ		37-20-1-3		0-32
	24	Dec. 6		WB/Scranton •		5-0 .*	· W		12-9-1-2		29-20		62	· Mar. 15	20	Portland		3-2		W		38-20-1-3		4-31
8	25	Dec. 7		WB/Scranton		0-3	L		12-10-1-2	45	30-16		63	Mar. 21		@ Hartford		6-1		W		39-20-1-3	5.	7-26
	26	Dec. 10		Syracuse .		6-2	W		13-10-1-2	-	47-15		64	Mar. 22		@ Bridgeport		2-1		SOW		40-20-1-3		17-22
	27	Dec. 11	Ů.	Syracuse		5-1	· W		14-10-1-2		36-26		65	Mar. 23		@ Springfield		5-4		SOW		41-20-1-3	. 3	17-24
	28	Dec. 14		@ Hamilton		3-0	W	4	15-10-1-2		30-39		66	Mar. 26		@ Syracuse		2-3		L		. 41-21-1-3		4-28
	29	Dec. 15		_@ Toronto		5-3	L.		15-11-1-2		20-33		67	Mar. 28		@ Binghamton		1-2		L		41-22-1-3		0-41
	30	Dec. 27		@ Worcester		2-5	L	54	15-12-1-2		33-38		68	Mar. 29		@ Hershey		1-2		SOL-		41-22-1-4-	2	8-33
	31	Dec. 28		@ Manchester		3-1	W		16-12-1-2		36-25		69	Apr. 4		Springfield		7-8		OTL		41-22-2-4	3	6-48
	32	Dec. 31		@ Springfield **-		2-4 -	10 LN		16-13-1-2		33-33		70	Apr. 5		Springfield		3-1		W		42-22-2-4	3	11-24
	33	Jan. 5		Portland		3-1	·W		17-13-1-2		40-31		71	Apr. 8	1	Hamilton.	. `	3-1		W		43-22-2-4		9-36
	34 .	Jan. 6		Portland		4-5	5 5 1		17-14-1-2		34-32		72	Apr. 9		Hamilton		3-4	٧	SOL		43-22-2-5	2	8-41
	35	. Jan. 7		Portland		. 4-2	W		18-14-1-2		35-30		73	Apr. 12		Hartford .		2-7		'L		43-23-2-5	.3	3-30
	36	Jan. 10		Toronto		2-3	L		18-15-1-2		29-37		74	Apr. 13		Hartford		6-2	54	W		44-23-2-5	3	4-30
	37	Jan. 11		Toronto -		5-4	SOW		19-15-1-2		27-39.		75	Apr. 18		@ Worcester		6-0		W		45-23-2-5	. 2	3-28
	38	Ian 17	ŭ.	Manchester		4-1	. W		20-15-1-2		31-37		76	Anr 19		@ Portland		5-4		· w ·		46-23-2-5	3	7-28

^{*}Game decided in a shootout • When two figures are given, Moose total is first

THRTVIRLLA	I STATISTICS

	PLAYER		POS	GP.	G	Α	PTS	+/-	PIM	SH	PCT	PLAYER		POS	GP	G.	Α	PTS	+/-	PIM	SH	PCT	
	Jason Jaffray	4	LW	76	18	41	. 59	.13	48	149	12.1	Josh Lunden		LW	23	6,5	4	10.	5	20	43	14	١.
	Andrew Gordon	- 1	RW .	76	23	34	57	3	43	183	12.6	Paul Postma		D	4	1.55	5	Б	0	4	7	14.3	
3	Jerome Samson		RW	. 68	27 _	29	56	-6	49	1214	12.6	Austen Brassard		RW	29	3.	2 -	5 .	0	26	. 24	12.5	
	Kael Mouillierat		LW.	60	50 ,	33	53 -	1	48	155	12.9	Kris Fredheim	15	D ·	48	1	4	5	8	46	51	5	
	Brenden Kichton		D .	76	10	38	48	8.4	14	113	- 8.8	Travis Ehrhardt		D	8 -	1	0	1 .	-3	4	7	-14.3	
	John Albert		C	63	28.	17	45	6	50	145	19.3	Ryan Schnell		LW :	.39	1	.0	1	-3	120	27	3.7	
	Carl Klingberg		LW.	65	55	50	42	15	42 .	178	12.4	Ian O'Connor		LW.	3	0	1	1	-1 -	. 0	. 3	. 0	
	Eric O'Dell		· C·	42	17	25 -	.42	9 -	35	124 .	13.7	Jamie MacQueen		LW.	-5	0	1	1	5 ,	- 2	. 5	-0	
	JC Lipon -		RW	72	9	- 32	41	0	136	112	. 8	Josh Morrissey		D	8	0	1	1	1	2 -	13	0	
	Kyle MacKinnon		С	71	12	27	39	17	32 -	106	11.3	Tyler Beskorowany		G	12	0.	.1	1	0	0	0	. 0	
	Will O'Neill		D	68	9	26	35	6	80, -	107	8.4	Michael Hutchinson		G	24	Ö	1	1	. 0	0	0	- 0	
	Adam Lowry		С	64	17	16	33	-1	49	108	15.7	Eddie Pasquale		G.	31.	0	1	1	0	4	0	0 .	
	Patrice Cormier		С	61	9	. 17	26	2	98	106	8.5	Cody Sol	S.	D .	1	0	0	0	0	0	0	. 0	
	Zach Redmond		; D	40 -	6	19	25	18 -	26	155 -	4.9	Eric Comrie		G ,	5	0 .	.0	0	0	0	. 0	0 -	
	Blair Riley	1	RW	71 .	7	14	21	14.	133	68	10.3	Colton Beck		LW	3	0	. 0	٠0.	. 0	0 -	3	0	
	Ben Chiarot		D	65	6	14	50	29	96	93	6.5	Adam Pardy		D	,3	0 -	. 0	0	-4	9	- 4 .	. 0	
	Jordan Hill		D	68	0	12	. 12	. 1	54	76	0	Jussi Olkinuora		G	10	0 ,	0	0.	0	4	. 0	0	
	Julian Melchiori		D	50	1	10	11	19	32	54 -	1.9	Cody Lampl		D	38	0 💝	0	. 0	-1	35	24	ž 0	

	GOALTENDER	, GP	19	MIN .	GA	GAA	- W		AL .	. T	SVS	%	SO
	Tyler Beskorowany	12		683	25	2.20	7		2	5	345 .	0.932	0
š	Michael Hutchinson	24		1383	53	2.30	17		5	1 .	634	0.923	3
	Eddie Pasquale	· 31		1851	75	- 2.43	17		13	1	863	0.92	1
	Jussi Olkinuora	10		554	30_	3.25	5	13	3	1	250	0.893	1
	Eric Comrie	- 2		113	12 ·	6.35	0		2	0	58	0.829	٠, ٥
4	TEAM TOTALS	. 79		4584	195	2.55	46		25.	5 .	2150	0.917	5

2014-15 SEASON SUMMARY (AHL - ST. JOHN'S)

									SC	HE	DUL	E AN	ID	RE	SULTS						f				
	#	DATE	OPPONENT	4	SC		RES	2	RECORD		SOG	10		#	DATE		OPPONENT		SC .		RES		RECORD	SOG	
-	1	Oct. 10	 @ Providence		1-2		OTL	1	0-0-1-0		29-37	_	-	39	Jan. 11		Lehigh Valley		2-6		L		15-18-5-1	23-34	٦,
	2	Oct. 11	@ Bridgeport		3-2		W		1-0-1-0		34-32			40	Jan. 14		Portland		2-1		OTW		16-18-5-1	25-33	
	3 . •	Oct. 12	@ Bridgeport		3-6		L		1-1-1-0		24-34		4	41	Jan. 16		Portland	177	0-3		L·		16-19-5-1	32-38	
	4	Oct. 17	WB/Scranton		1-2		OTL		1-1-2-0		22-30			42	Jan. 17		Portland		3-5		OTW /		17-19-5-1	38-33	
	5	Oct. 18	WB/Scranton 🐬		1-4		Ĺ		1-2-2-0		29-28		p.	43	Jan. 21		@ WB/Scranton		1-5		L	٧,	17-20-5-2	26-35	
	6	Oct. 21	Binghamton		6-5		. W .		2-2-2-0		34-34			44	Jan. 23		@ Binghamton		5-2	100	W		18-20-5-1	38-39	
	7	Oct. 22	Binghamton		5-3		OTL		2-2-3-0		43-36			45	Jan. 24	м.	@ Lehigh Valley		3-4		, L		18-21-5-1	26-30	
	8	Oct. 25	Bridgeport	- 11	2-1		SOW		3-2-3-0		40-38			46	Jan. 30		a Albany		4-1		W		19-21-5-1	15-23	
	9 .	Oct. 26	Bridgeport		3-5		L		3-3-3-0		29-33			47	Jan. 31		a Albany		1-2		SOL.		19-21-5-2	24-26	
	10	Oct. 31	@ Portland		3-7		L		3-4-3-0		32-43			48	Feb. 6		Portland		1-8		L		19-22-5-2	24-33	
+	11	Nov. 1	@ Manchester		2-6		Ľ.		3-5-3-0		23-36			49 -	Feb. 7		Portland		1-0		W ?		20-22-5-2	26,35	
	12	Nov. 2	@ Providence		2-3		SOL .		3-5-3-1		36-42			50	Feb. 10		Hartford		3-0/		W -		21-22-5-2	23-21	
	13	Nov. 5	@ Springfield		3-5	100	L		3-6-3-1		19-38			51	Feb. 11.		Hartford		5-4		SOW		22-22-5-2	36-29	
	14	Nov. 7 -	@ Springfield		4-6		. L		3-7-3-1		36-27			52	Feb. 14		Worcester.		1-3		L		22-23-5-2	25-31	
	15	Nov. 9	@ Providence		1-4	4	L.		3-8-3-1	7	38-32			53	Feb. 15		Worcester		5-4		DTW		23-23-5-2	28-40	
	16	Nov. 13	Hamilton		3-2		W		4-8-3-1		28-27			54	Feb. 20		@ Manchester	34	4-3		OTW		24-23-5-2	32-46	
	17	Nov. 14	Hamilton .		1-2		OTL		4-8-4-1		28-42			55 .	Feb. 21		@ Manchester		2-3		OTL		24-23-6-2	26-44	
	18	Nev. 18	Toronto		5-0		W		5-8-4-1		55-53			56	Feb. 22		@ Portland .		5-2		W		25-23-6-2	35-26	
	19	Nov. 19	Toronto .	- 4	3-2		W		6-8-4-1		23-30			57.	Feb. 25		@ Portland		3-5		SOW		26-23-6-2	27-43	
	50	Nov. 22	@ Lehigh Valley _		2-1		OTW		7-8-4-1		26-33	100		58	Feb. 27		@ Worcester		3-6		L		26-24-6-2	32-29	
	21	Nov. 23	@ Hershey		5-0		W		8-8-4-1		28-33			59 -	Feb. 28		@ Worcester		5-0		W		27-24-6-2	22-50	
	22 .	Nov. 26	@ Binghamton		4-3		SOW		9-8-4-1	ч.	33-45			60	Mar. 6		Albany		2-1		OTW		28-24-6-2	23-29	
	23	Nov. 29	@ WB/Scranton		0-1		L		9-9-4-1		22-25			61	Mar. 7		Albany		0-5		Ŀ		28-25-6-2	28-32	0
	24	Nov. 30	@ Hershey		0-1		L		9-10-4-1	•	33-21			62	Mar. 11		Manchester	200	1-4		L		28-26-6-2	20-31	
	25	Dec. 5	Worcester		0-1		. L .		9-11-4-1		20-42			63	Mar. 13		Manchester		5-4		OTW		29-26-6-2	37-33	- 7
	56	Dec. 6	Worcester		3-2		W		10-11-4-1		22-43			64	Mar. 14		Manchester .		1-4		L		29-27-6-2	25-36	
	27	Dec. 9	Providence		4-5		DTL		10-11-5-1		28-35			65	Mar. 20		@ Worcester		1-3		· L.		29-28-6-2	25-21	
	28 '	Dec. 10	Providence		1-4		L		10-12-5-1		27-29			66	Mar. 21		@ Manchester		1-2		OTL		29-28-7-2	17-35	
	59.	Dec. 13	@ Toronto		6-5		OTW.		11-12-5-1		34-36			67	Mar. 22		@ Providence		3-5		W		30-28-7-2	32-34	
	30	Dec. 14	@ Toronto		0-4		L		11-13-5-1		21-24			68	Mar. 25		@ Portland		.0-6		1.		30-29-7-2	16-26	
	31 -	Dec. 17	@ Hamilton		2-5		L		11-14-5-1		39-31			69	Mar. 27		@ Portland		4-6		L		30-30-7-2	58-58	
	32	Dec. 19	@ Hamilton		4-2		W		12-14-5-1		32-19			70	Mar. 28		@ Worcester	100	2-3		OTL		30-30-8-2	20-36	
	33	Dec. 31	@ Manchester		0-4		. L		12-15-5-1	7	33-27		٠	71	Apr. 3 -		Providence	36	0-3		L		30-31-8-2	37-31	
	34	Jan. 2	@ Hartford · ·	7	2-4		L		12-16-5-1		20-31			. 72	Apr. 4		Providence		4-5		L.		30-32-8-2	36-20	
	35	Jan. 3	@ Hartford		7-3		W		13-16-5-1		32-42			73	Apr. 10	•	Hershey		2-3		L		30-33-8-2	35-31	
	36	Jan. 6	Manchester		1-0		OTW		14-16-5-1	6/6	21-33			74	Apr. 11		Hershey		5-1		W		31-33-8-2	34-22	
	37	Jan. 7	Manchester		3-2		W		15-16-5-1		25-37			75	Apr. 17		Springfield		4-3		SOW	4	32-33-8-2	26-35	
	38	Jan. 10	Lehigh Valley		2-4		L		15-17-5-1		31-28			76	Apr. 18		Springfield		3-4		OTL		32-33-9-2	20-34	

^{*} Game decided in a shootout • When two figures are given, Moose total is first

INDIVIDUAL STATISTICS

	PLAYER	POS	GP	G	· A	PTS	+/	PIM.	SH	PCT ·	PLAYER	PO	S GP	G	: A	PTS	+/-	PIM	SH	PCT,
è	Will O'Neill	D	72	10	38	_ 48 .	-16	74	194	5.2	Kris Fredheim	, D	60	2	5	7	-6	45	63	3.2
	Chase Balisy .	LW	73	. 21	53	44	9	30	104	20.2	Julian Melchiori		. 70	. 1	5	, 6	-16	54	51	2
	John Albert	С	- 66 -	16	. 58	42	-1	26	143	11.2	Mike Cornell .	, i	15	. 2	. 5	· 4 -	-4	49	26	7.7
	Carl Klingberg	LW.	51	15	15	30	0	41	. 152	9.9	Jordan Hill		36	, 1	. 3	4	15	27	. 25 -	. 4
	Eric O'Dell	С	37	14	15	- 29	-4	34	106	13.2	Ben Walker	- R\	N 🛂 36	. 1	3	4	-14	16	45	2.2
	Brenden Kichton	D	65	.8	. 21	29	-11	32	102	7.8	Ralfs Freibergs	0	5	. 0	. 5	. 2	-1	2.	2	Ò, ·
	Scott Kosmachuk	- RW	70	14	.14	28	-58	62 .	129	10.9	Patrick Holland	- R\	N . 51	0	5	2 .	-1"	6	. 8	0
	Kyle MacKinnon	C	47	6	21	- 27	3	55	76	7.9	Ryan Parent		55_	0	. 5	2	1.1	16	17 🥊	. 0
	JC Lipon	RW	, 75	5	21	- 26	-26	163	128	3.9	Brandon MacLean	· LV	V '40	, 0	, 5	5	-6	10	54	0 .
	Jason Jaffray	LW	36	-12	. 10	55	-2	20	71	16.9	Yann Sauve		4	1	0	. 1	0_	0	6	16.7
	Patrice Cormier	C	47	12	. 9	. 21	-13	. 74	80	15	Jussi Olkinuora	. 6	4	0	1	4. 1.	0	0	0 •	. 0
	Blair Riley	RW	70	8	10	- 18	-10	116	68	11.8	Peter Stoykewych		. 6	_ 0	-1	1	-1	11	3	. 0 .
	Julien Brouillette	D	49	7	11	18	-4	16	85	8.2	Connor Hellebuyck	G	58	. 0.	1	1	0	. 0	. 0	. 0
	Austen Brassard	RW	75	6	.15	18	-12	60	73	8.2	Jimmy Lodge	R\	N 1	0	0	. 0	0 :	0	0 .	0 _
	Keaton Ellerby	D .	41	3	13	16	-10	32	68	4.4	Brodie Reid	. R\	N 1	0	0	. 0	-2	0 .	1	.0 -
	Nicolas Blanchard	LW	63	3*.	11	. 14	-8	81	78 -	3.8	Andrew Panzarella	R\	N 5	0	- .0	. 0	. 0	. 0	1	0
	Ben Chiarot	Д.	24	4	5	9	0	21	64	6.3	Eric Comrie	G	3	0	0	0	0	0	0 -	0
	Ryan Olsen	С	60	4 😪	5	9	-19	47	56	7.1	Aaron Harstad		5"	Ö	0	0	0	0	4	0
	Joel Armia	RW ·	21	. 5	6	. 8	0	55	50 *	4	Peter Budaj	G	19	· 0	0	0	. 0	0	0	0

GOALTENDER	GP M	IN GA	GAA	· W	L 🥞	Ţ.	SVS	%	SO
Eric Comrie	3 18	5 7	2.27	5	1	. 0	81	0.92	• 0
Connor Hellebuyck	58 33	32 143	2.58	28	55	5	1666	0.921	6 .
Peter Budaj	19 91	3 . 54	3.55	0 -	9 .	6	429	0.888	Ó
Jussi Olkinuora	4 18	6 🐫 13	4.2	- 2	1	0	77 .	0.856	_0
TEAM TOTALS	84 46	16 217	2.82	32	33	11	2253	0.912	6



2015-16 SEASON SUMMARY (AHL)

				¥				S	CHE	EDULI	E AN	D RE	SULTS	1	100	4					
	#	DATE	OPPO	NENT	SC	RES	١.	RECORD)	SOG		#	DATE		OPPONENT	SC	1.	RES	\mathcal{C}	RECORD	SOG
J	1	Oct. 9	, @ To	onto	3-5	, r		0-1-0-0		24-34		39	Jan. 22	4	@ Stockton	1-2		SOL		11-22-2-4	31-51
	2	Oct. 10	a.To	onto	2-3	SOL	5	0-1-0-1		29-42		40	Jan. 23		@ Stockton	2-9	1	OTL		11-22-3-4	26-47
	3	Oct. 15 -	Ont	ario -	1-4	. F.		0-2-0-1		17-25	4.0	41	Jan. 26		@ Bakersfield.	3-6	٠,	L		11-23-3-4	27-51
ijς.	4	Oct. 17	Ont	ario '	0-1	OTL		0-2-1-1		20-45		42	Jan. 29		@ Bakersfield	5-6	i	L		11-24-3-4	31-37
	5	Oct. 22	Lake	Erie	1-3	L		0-3-1-1		18-36	4	43	Jan. 30		@ Ontario	0-4	1 %	, L		11-25-3-4	. 19-28
	6	Oct. 24	* Lake	Erie	- 0-2	' , L		0-4-1-1		29-32		44	Feb. 4		Toronto	5-6	i"	i, L		11-26-3-4	25-30
	7 .	Oct. 29	@ Milv	aukee	3-2	·W		1-4-1-1		33-41		45	Feb. 6		Toronto	6-5		OTW		12-26-3-4	44-43
	8	Oct. 30	e Ch	cago	1-3	. L		1-5-1-1		18-31		46	Feb. 9		Texas."	5-5	r .	. L'		12-27-3-4	29-33
٠,	9	Nov. 1	@ Ch	cago	0-2	E,		1-6-1-1		26-30		47	Feb. 10		Texas	6-7	,	SOL		12-27-3-5	34-35
	10	Nov. 7	@ Cha	rlotte	3-0	W		2-6-1-1		- 21-30		48	Feb. 13		Chicago	.5-8		OTL		12-27-4-5	37-38
	11	Nov. 8	@ Cha	rlotte .	2-3	5 L		2-7-1-1		18-40		49	Feb. 14		Chicago	- 5-6		* W		13-27-4-5	24-41
	12	Nov. 12	_ Chic	ago	3-5	. L.		2-8-1-1		36-19		50	Feb. 17		@ Rockford	5-6		· W ·		14-27-4-5	27-32
	13	Nov. 13	Chic		3-2	OTW		3-8-1-1		31-24		51	Feb. 19		@ Rockford	. 3-2		W		15-27-4-5	25-39
	14	Nov. 20	Baker		1-2	, L		3-9-1-1		33-30		52	Feb. 20		@ Milwaukee	. 4-1		W		16-27-4-5	25-35
	15 .	Nov. 22	*** Baker	sfield	3-1	W		4-9-1-1	146	28-33		53	Feb. 22		@ Iowa	2-8		L-		16-28-4-5	35-33
	16 .:	Nov. 25	@ Lak	e Erie	2-4 📢	€ L		4-10-1-1		25-43		54	Feb. 24		@ Iowa	1-6	100	L 5		16-29-4-5	22-29
	17	Nov. 27	@ Lak	e Erie	1-4	L		4-11-1-1		25-31		55 '	Feb. 27	4	Charlotte	7-2	, T.	W		17-29-4-5	28-33
	18	Dec. 1	a Milv	aukee	3-2	W		5-11-1-1		23-32		56	Feb. 28		Charlotte	1-6		L		17-30-4-5	. 28-28
	19	Dec. 2	@ Ch	cago	2-8	, F		5-12-1-1		37-28		57	Mar. 4		@ San Antonio	. 3-0	k,	W		18-30-4-5	36-26
	50	Dec. 5	@ To	onto	1-3	L		5-13-1-1		24-36		58	Mar. 5		@ Texas	* 1-E		L		18-31-4-5	26-36
•	21	Dec. 6	@ To	onto	0-9	L		5-14-1-1		21-34		59	Mar. 7		Iowa	1-6		,L		18-32-4-5	33-29
	55	Dec. 12	Milwa	ukee	. 3-2	- W		6-14-1-1		21-32		60	Mar. 9		Iowa	· 5-r	1	og L		18-33-4-5	20-41
	23	Dec. 13	Milwa		3-4	SOL	186	6-14-1-2		28-38		61	Mar. 11	20	@ Grand Rapids	2-7		Ĺ	14%	18-34-4-5	22-35
	24	Dec. 16	San A		5-1	. W		7-14-1-2		36-23		62	Mar. 12	20	@ Grand Rapids	1-5		L		18-35-4-5	33-31
5	25	Dec. 17	San A	itonio	3-2	W		8-14-1-2	30	26-32		63	Mar. 18		a Lake Erie	4-6		W		19-35-4-5	23-36
	26	Dec. 19	@ Milv		5-7	L		8-15-1-2	- 7	27-31		64	Mar. 19		@ Lake Erie	0-5		L		19-36-4-5	19-40
	27	Dec. 21			1-4	. T		8-16-1-2		24-29		65	Mar. 21		Stockton	3-0		W.		20-36-4-5	31-23
	58	Dec. 31	Io		4-3	W	100	9-16-1-2		33-44		66	Mar. 23		Stockton	3-2		· W		21-36-4-5	25-21
	29	Jan. 1	. Io		3-4	SOL		9-16-1-3		28-39		67	Mar. 26		Charlotte	5-6		L		21-37-4-5	26-27
	30	Jan. 3	Grand		1-4	L	5.4	9-17-1-3		26-37		68	Mar. 28		Charlotte	2-1		W -		22-37-4-5	22-27
	31	Jan. 5	Grand		2-1	W		10-17-1-3		26-38		69	Mar. 30		@ Iowa	3-2		W		23-37-4-5	27-33
	35	Jan. 8		nto 🔭	0-3 -	10 L		10-18-1-3		26-26		70 ·	Apr. 1		@ Iowa	5-1		L		23-38-4-5	23-39
	33	Jan. 9	Tord		1-4	, L		10-19-1-3		22-45	• 1	71	Apr. 5		Milwaukee	5-1		L		23-39-4-5	59-58
	34	Jan. 11	Lake		3-7	1 to 1		10-20-1-3		27-35		72	Apr. 6		Milwaukee	. 5-6		L		23-40-4-5	29-37
	35	Jan. 13	Lake		. 4-0	W		11-20-1-3		32-24		73	Apr. 9		Rockford .	· 5-1		W		24-40-4-5	33-33
	36	Jan. 16	@ Cha	rlotte	2-3	OTL		11-20-2-3		29-28		74	Apr. 10		Rockford	5-4		W		25-40-4-5	30-43
	37	Jan. 17	. a Cha	rlotte-	1-4	L		11-21-2-3	3	18-28.		75	Apr. 15		@ San Antonio	5-6		W		26-40-4-5	34-20
	38	Jan. 20	🥏 📵 Or	tario	1-4	$\mathcal{A}^{*} \subseteq L$		11-22-2-3		24-31		76	Apr. 16		@ Texas	1-4		L "		26-41-4-5	33-23

^{*}Game decided in a shootout • When two figures are given, Moose total is first

TMDT	ITDIIA1	CTAT	POTTPS

	PLAYER		POS	•	GP.	G	1	A	PTS	+/-	PIN	1	SH	PCT	PLAYER		POS	GF)	G.	Α	PTS	+/-	PIM	SH	PCT	
	Brenden Kichton	ξ.	D		68	11	3	0 .	41	-23	36		107	10.3	Sean Escobedo		D	10		1,	4	5:	1	9	8	12.5	٦,
	Chase De Leo	1	τ.		73	19	á	21 .	40	-27	34		191	9.9	Axel Blomqvist		LW	33		1. **	4	5	-3	8	50	5	
3	Scott Kosmachuk		RW		67	19.]	7	36	-19	41		162	11.7	Brandon Denham		RW	9		1.	3	4 .	3	2	. 13	7.7	
	Austen Brassard		RW.		75	15	í	21	36 -	-11	48		85	17.6	Adam Lowry		C .	4	94	0	4	4	-2	.5	11	0	
	John Albert		·C		66	12	2	4	36	-10	50		158	7.6	Aaron Harstad		D	26	+"	0	4	4 .	-1	28	11	- 0	
	Patrice Cormier		С		65	15.]	7	32 1	-16	73		115	13	Brendan Lemieux		LW	· 5		2	. 1	3	1	6 3	15	13.3	
	Nic Petan		🧀 C.		47	9	2	3	35	-18	56		89	10.1	Jansen Harkins		·C	. 6		1	2	3	1 -	. 2	. 7	14.3	
	JC Lipon		RW		45	13	. 1	7 -	.30	-13	. 87		102.	12.7	Paul Postma		D	7		1	2	3 -	-5	. 2	16	6.3	
	Josh Morrissey		D		57	3	- 1	9	55	-9	47		107	2.8	Darik Angeli		RW	10		1	5.	3	-1	2 -	13	7.7	
	Matt Halischuk		LW		39	6]	2	18	0	6		71	8.5	Ben Walker		С	16		1.	.2	3	-5	8	50	. 5	
	Andrew MacWilliam		D		72	1	1	4	15	-17	86		43	2.3	Jake Baker		D	. 9		1	1	2	-5	29	12	8.3	
	Dan DeSalvo		С		17	-5		9	14	3	- 4		28	17.9	Brant Harris		RW	. 11		0	1	1	-3	0	55	0	
	Matt Fraser		LW		44	5	!	9	14	-5	4		77	6.5	Kelly Zajac	30	C.	14		0	1	1	-2	2	6	- 0	
	Ryan Olsen		: C		65 -	6		7 '	13	-18	90		88	6.8	Justin Breton		LW	5		0 .	. 0	0	-1	0	. 2	0 .	
	Darren Kramer	4	LW		61 .	7		5	12	-13	138		61	11.5	Jordon Southorn		D	. 5		0	. 0	٠0.	. 0	2 .	2	0	
÷	Thomas Raffl		LW		31	5	1	5	10	-6	42		57	8.8	Tyson Wilson		D	, 3		0 -	. 0	0	-3	0	- 5	0	
	Jan Kostalek		D		52	1	1	В.	9	-12	. 50		59	1.7	Kevin Lynch		C	5		0	0	0.	-1	5	. 5	0	
	Jiri Fronk		RW		33	6	31	2	8	1	8		42 -	14.3	Jon Jutzi 🦂 🔭 .		D	6		0 🙀	0	. 0	-2	. 5.	4	<u>></u> 0	
	Joel Armia		RW		18	3		5.	8	3	- 16		31	9.7	Jussi Olkinuora		G	6		0	.0 -	0	0	. 0	0	0	
	Julian Melchiori		D .		62	3		4	7	-17	. 46		. 71	4.2	Jordan Hill		, D ,	. 8		0	0	0	0	. 6	5	0	
	Peter Stoykewych		D		47	0		7	7	-6	. 38		47	-0	Brennan Serville		D	15		0	0	0	-6	10	10	D	
	Jimmy Lodge		RW		44	3		3	6	-12	10		30	10	Connor Hellebuyck		G	30		0	0	· 0	0	0	0	0	
	Jay Harrison		D		18	3	1	5 .	5	6	17		32	9.4	Eric Comrie		G	46		0	0	0	0	0	0	. 0	

GOALTENDER	.GP 🤒	MIN	GA	GAA	' . W	TL	. • T	SVS	%	SO
Connor Hellebuyck	30	1735	72	2.49	13	, 15	1	850	0.922	4
Eric Comrie	46	2600	135	3.12	13	25	7	1323	0.907	1
Jussi Olkinuora	. 6	555	. 19	- 5.13	0	1	- 1	121	0.864	0
TEAM TOTALS	82	4557	226	2.98	26	41	9	2294	0.91	5

2016-17 SEASON SUMMARY (AHL)

				1	100	SCH	EDULE	AND RE	SULTS			100	4.	
	#	DATE	OPPONENT	SC	RES	RECORD.	SOG	#	DATE C	OPPONENT	SC	RES	RECORD	SOG
	1	Oct. 14	at Iowa	3-1	W ·	1-0-0-0	23-29	39	Jan. 20	at San Antonio	. 2-0	W	16-18-3-2	39-25
	2	Oct. 15	at Iowa	2-3	SDL	1-0-0-1	34-38	40	Jan. 21	at San Antonio	2-4	1 E 3	16-19-3-2	29-28
	3 .	Oct. 18	Bakersfield *	.1-4	- L	1-1-0-1	31-33	41	Jan. 24	at Texas	2-1	W - "	17-19-3-2	25-28
	4	Oct. 20	Bakersfield	5-4	W.	2-1-0-1	31-33	. 42	Jan. 27	at Charlotte	1-4	L // 21	17-20-3-2	29-27
	5	· Oct. 22	at Toronto 🗦	2-4	Ĺ	2-2-0-1	30-25	· 43	Jan. 28	at Charlotte	2-1	W -	18-20-3-2	33-36
	6	Oct. 23	at Toronto	0-4	C. Lo	2-3-0-1	22-34	. 44	Feb. 3	San Jose	1-4	s L f	18-21-3-2	26-40
	7	Oct. 28	San Diego	3-2	OTW	3-3-0-1	30-29	45	Feb. 4	San Jose	4-5	, L	18-22-3-2	40-39
	8	Oct. 29	San Diego	5-4	·W	4-3-0-1	27-41	. 46	Feb. 8	at Grand Rapids	1-4	TIL 37	18-23-3-2	23-37
	9 .	Nov. 3	Cleveland	7-3	W	5-3-0-1	26-35	47	Feb. 10	at Cleveland	2-3	SOL	18-23-3-3	41-32
	10	Nov. 5	Cleveland	5-2	W	6-3-0-1	40-36	48	Feb. 12	at Cleveland	2-1	SOW	19-23-3-3	22-32
٠	11	Nov. 11	at San Diego	2-3	L.	6-4-0-1	23-37	49 _	Feb. 15	at Grand Rapids	5-7	Contract	19-24-3-3	39-36
	12	Nov. 12	at San Diego	. 3-6	L . '	6-5-0-1	'42-34	50	Feb. 17 .	at Toronto	2-5	L,	19-25-3-3	37-24
	13	Nov. 16	at Bakersfield	4-1	W	7-5-0-1	. 23-30	- 51	Feb. 18	at Toronto	0-1	L.	19-26-3-3	37-31
	14	Nov. 18 -	at Tucson	2-5	, L	7-6-0-1	42-24	52-	Feb. 21	Rockford_	3-4	, F	19-27-3-3	> 30-31
	15	Nov. 22	Iowa	0-1	OTL	7-6-1-1	28-35	53	Feb. 22	Rockford	0-1	SOL	19-27-3-4	35-27
	16	Nov. 23	Iowa	1-3	L	7-7-1-1	28-34	54 -	Feb. 25	San Antonio	4-2	W	20-27-3-4	31-39
	17	Nov. 26	at Milwaukee	4-3	OTW	8-7-1-1	30-33	55	Feb. 26	San Antonio	4-2	W	21-27-3-4	40-35
	18	Nov. 27	 at Chicago 	2-1	W ·	9-7-1-1	28-27	56	Feb. 28	at Rockford	5-3	W	22-27-3-4	32-35
	19	Nov. 30	at Rockford	5-4	SOW	10-7-1-1	25-36	57.	Mar. 3	at Rockford	5-3	, W .,	23-27-3-4	36-41
	50	Dec. 3	Texas _	1-6	L.	10-8-1-1	. 27-33	. 58	Mar. 4	at Milwaukee	. 2-3	- OTL	23-27-4-4	29-27
	21	Dec. 4	Texas	5-4	W	11-8-1-1	31-35_	-59	Mar. 5	at Chicago	4-5	L.	23-28-4-4	41-39
	.55	Dec. 9	Cleveland	1-5	L'	. 11-9-1-1	35-36	. 60	Mar. 9	Charlotte	3-4	- L	23-29-4-4	38-27
	23	Dec. 10	Cleveland	1-2	SOL	11-9-1-2	32-31	61	Mar. 10	Charlotte	1-4	- L	23-30-4-4	50-29 🔭
	24	Dec. 13	at Charlotte	2-4	L	11-10-1-2	25-32	62	Mar. 12 * .	Toronto	4-5	, L '	23-31-4-4	27-28
	25	Dec. 14	at Charlotte	2-3	OTL	11-10-2-2	35-30	63	Mar. 14	Toronto	3-6	L	23-32-4-4	23-35
	-26	Dec. 17	at Rockford	2-4	, L	11-11-2-2	31-37	. 64 .	Mar. 17	Rockford	, 1-2 SO ·	SOL	23-32-4-5	38-33
	27	Dec. 18	at Iowa	1-3	A.F.	11-12-2-2	25-26	. 65	Mar. 18	Rockford	5-3	W.	24-32-4-5	37-27
÷	58	Dec. 19	at Iowa	2-1	W	12-12-2-2	23-22	- 66	Mar. 23	Milwaukee	2-6	L	24-33-4-5	28-32
	59	Dec. 30	Charlotte .	2-3	OTL .	12-12-3-2	39-31	- 467	Mar. 24	Milwaukee	1-3	L	24-34-4-5	33-15
	30	Jan. 1	Charlotte	4-1	W .	13-12-3-2	31-27	. 68	Mar. 28	at Bakersfield	5-2	W.	25-34-4-5	27-28
	31	Jan. 3	Toronto	A-2-1 · ·	W	14-12-3-2	16-35	. 69	Mar. 31	at San Jose	0-3	L	25-35-4-5	26-30
	32	Jan. 4	Toronto	3-4	L	14-13-3-2	33-35	70	Apr. 1	at San Jose	3-6	L	25-36-4-5	35-42
	33	Jan. 7	. Iowa	2-4	- L	14-14-3-2	30-38	71	Apr. 4	Grand Rapids	3-1	W	26-36-4-5	27-36
	34	Jan. 8	Iowa	1-3	L	14-15-3-2	33-23	, 72	Apr. 5	Grand Rapids	1-2	OTL	26-36-5-5	21-42
	35	Jan. 10	at Tucson	2-5	· L ·	14-16-3-2	38-30	. 73	Apr. 7	Tucson	5-4	OTW	27-36-5-5 🏅	23-27
	36	Jan. 13	Chicago 💌	2-4	L.	14-17-3-2	37-36	74	Apr. 9	Tucson	4-3	W	28-36-5-5	37-31
	37	Jan. 15	Chicago	4-1	W	15-17-3-2	20-44	75	Apr. 13	at Cleveland	4-5	7 L 7	28-37-5-5	36-29
	38	Jan. 18	at Texas	3-4	L	15-18-3-2	30-27	76 🗈	Apr. 14	at Cleveland	∴ 1-0	W	29-37-5-5	30-30
			The state of the s								100			

^{*} Game decided in a shootout • When two figures are given, Moose total is first

	LSTATIST	

	PLAYER	POS	GP	-	G ·	Α	PTS	+/	PIM	. SH	PCT		PLAYER		POS	GP	G		Α	PTS	+/-	PIM	SH	PCT,
è	Jack Roslovic	С	65]	3	35	_ 48 .	-17	55	136	9.6	1	Darren Kramer		LW	- 42	3		1	4	-9	- 89	35	8.6
	Kyle Connor .	LW	52	. 6	25 🔭	19	44	8	14	151	16.6		Jansen Harkins		C.	4.	5		2	. 4	. 3	4	6	33.3
	Dan DeSalvo	С	- 66	-]	.8	55	40	-18	30	126	14.3		Bryan Moore		. LW	5 .	. 0		0	. 0 -	1	0 '	2	0
	Chase De Leo	С.	69]	4	18	35 .	-55	12	. 161	.8.7		Darcy Murphy 7		LW	8	, 1		1	2	3	4	. 12	. 8.3
	Kevin Czuczman	D	76		9	23	32	-23	48	190	4.7		Marko Dano	9.	LW -	6	0		2	2	-6	. 4	12	0
	JC Lipon	RW	71		5,	. 18	30	11 -	129	164	7.3		Jake Kulevich		D	11	. 0		2	. 2	-2	4.	6	Ò.
	Patrice Cormier	. C	69]	3	.16	29	10	101.	112	11.6		Anthony Peluso		- RW	. 55	0		2	2.	. 5	6	. 56	0
	Scott Kosmachuk	RW	58	1	11	17	28	-3	47	124	8.9		Nolan Zajac	1	D	-1	1	4.	0	1	. 5	0	1.2	100
	Quinton Howden	LW	58	. 1	13	11	- 24	-1	10	97	13.4		Danick Gauthier		· LW	, 5	, 1		0	I	-1	2	. 3	33.3
	Brenden Kichton	D	63	1.5	1 .	55	23	-19	52	93	1.1		Rob Flick		LW	5	1		0	. 1	-1	7	6	16.7
	Scott Glennie	RW	45	4.0	7	. 13	-20	-9	. 34	61	11.5		Elgin Pearce		- LW	3	0		1 -	4 1.	1	0	2 •	. 10
	Peter Stoykewych	D	72	4	5	15	20	6	47	128	3.9		Luke Green	200	D	. 4	0		1	24 1	1	0	0	0
	Brendan Lemieux	LW	61]	15	.7	19	-16	130	120	10		Michael Spacek		С	4	0		1	1	-1	. 8	- 5	. 0
	Jimmy Lodge	RW	63		8.	10	18	-10	34	66	12.1		Jake Baker	35.7	D	15	0		1	1	4.	30	11	0
	Brian Strait	D .	- 58		2	12	14	-4	36	84	2.4		Kale Kessy		LW	16	0		1	1	-2	16	5	.0 .
	Nelson Nogier	D	60		2	11	. 13	-5	35	87 -	2.3		Eric Comrie		G	51	٠. ٥		. 1	. 1	. 0	. 0	0	0
	Ryan Olsen	.0.	56		7	4	11	-9	54	67	10.4		Jiri Fronk		RW	1.	0		0	0	0	0	2 -	0
	Brandon Tanev ;	LW	53		5 🔥	7	9	-1	13	. 49	4.1		Adam Pleskach		RW	1"	0		0	0	0	5.	0	0
	Julian Melchiori	D .	40	7.3	2	6	. 8	8	18	89	2.2		Phil Brewer		RW	5	. 0		0	0	. 0	0	4	0
	Jan Kostalek ,	D	60		2	5	- 7*-	.~4	50	71	2.8		Tim Daly		D	5	-0		0	. 0	0	. 5	4'-	- 0
	Francis Beauvillier	LW	9		4	1	5	3	13	. , 11 .	36.4		* Jordan Hill		D	6	0		0	0	-5	0	4	0.
	Nic Petan	C	9		4	1	- 5	4.	4	50	50		Jamie Phillips		G	11	0		0	0	0	0.	01:	0
	Andrew Conn	r	ρ		n	5	- 5	-1	Д-	12	Π		Andrei Pavalec		G	18	Π		Π	-n ·	Π	2	Π	• Ո

CONTENDED STATISTICS

GOALTENDER		GP	MIN	GA .	GAA	. W .	L	T.	SVS	%	SO
Ondrej Pavelec	* .	18	1059	49	2.78	8	7	. 5	538	0.917	0 .
Eric Comrie	and the second	- 51	2920	144	2.96	19 -	- 26	6	1389	0.906	3 .
Jamie Phillips		11	585	29	2.97	2	4 .	5	278	0.906	Ö
Totals		80	4564 🐇	555	2.92	- 29	37	10	2205	0.909	3



2017-18 SEASON SUMMARY (AHL)

			1 No. 1			SCH	IEDULE AN	D RI	ESULTS	7	•		
	# ".	DATE	OPPONENT	SC	RES	RECORD	SOG	#	DATE	OPPONENT	SC RES	RECORD	SOG
Ţ.	1	Oct. 6	at Grand Rapids	2-5	- L	0-1-0-0	29-22	39	Jan. 14	Iowa	3-2 W	: 26-8-3-2	36-20
	2	Oct. 7	at Grand Rapids	7-2	W	1-1-0-0	38-38	40	Jan. 19	Texas	0-4 L	26-9-3-2	27-33
	3	Oct. 13	Cleveland	3-4	, L ,	1-2-0-0	29-33	41	Jan. 20	Texas	1-5 L	26-10-3-2	39-32
4	4	Oct. 15	Cleveland	4-1	. W .	5-5-0-0	35-29	42	Jan. 24	at Belleville	'4-1 W	27-10-3-2	29-24
	5	Oct. 20	at Iowa	2-3	L '	2-3-0-0	28-30 💉	43	Jan. 26	at Laval	4-1 💘 W	28-10-3-2	. 30-40
	6	Oct. 21	at Iowa	4-2	W	3-3-0-0	27-26	44	Jan. 27	at Laval	5-2 W	29-10-3-2	26-34
	7	Oct. 25	at Chicago	3-1	·W	4-3-0-0	26-37	45	Feb. 2	at Rockford	4-3 OTW	30-10-3-2	50-40
	8	Oct. 27	Belleville	3-4	SOL	4-3-0-1	38-28	46	Feb. 3	at Milwaukee	5-1 W	31-10-3-2	42-40
٠.	-9	Oct. 28	Belleville	2-3	OTL	4-3-1-1	39-37	47	Feb. 6	at Milwaukee	2-3 SOL	31-10-3-3	33-33
	10	Nov. 1	at Bakersfield	2-5	, r	4-4-1-1	35-30	.48	Feb. 7-	at Grand Rapids	2-4 L	31-11-3-3	27-39
	11	Nov. 3	at Stockton	4-1	W	5-4-1-1	29-41	.49	Feb. 9	at Cleveland	· 4-2 * W	32-11-3-3	20-33
	12	Nov. 4	 at Bakersfield 	2-1	OTW	6-4-1-1	35-32	50	Feb. 11	at Cleveland	2-3. OTL	32-11-4-3	26-45
	13	Nov. 8	at Stockton	4-1	W	7-4-1-1	32-36	51	Feb. 15	Grand Rapids	. 0-1 L	32-12-4-3	28-38
	14	Nov. 11	at San Jose	5-2	. W	8-4-1-1	21-38	52	Feb. 17	Grand Rapids	. 0-5 L	-32-13-4-3	38-42
	15	Nov. 12	at San Jose	1-4	, L	8-5-1-1	18-25	53	Feb. 19	Milwaukee	2-3 L	32-14-4-3	32-26
	16	Nov. 15	Chicago	3-2 📢	W	9-5-1-1	31-44	54	Feb. 21	Milwaukee	6-3 W	33-14-4-3	32-31
	17	Nov. 17	Chicago	6-4	w	10-5-1-1	31-41	55 '	Feb. 24	Chicago	2-0 W	34-14-4-3	39-33
	18	Nov. 19	- Laval	5-2	W	11-5-1-1	37-29	56	Feb. 25	Chicago	2-5 L	34-15-4-3	38-33
	19	Nov. 21	Laval	3-2	SOW	12-5-1-1	37-28	57	Mar. 3	Iowa -	5-4" OTW	35-15-4-3	33-22
	20	Nov. 24	at Grand Rapids	3-1	W	13-5-1-1	30-38	58	Mar. 4	Iowa	3-4 L	35-16-4-3	38-28
•	21	Nov. 25	at Milwaukee	3-0	W	14-5-1-1	23-30	59	Mar. 7	at Milwaukee	2-3 SOL	35-16-4-4	26-23
	22	Nov. 28	at Rockford	8-1	W -	15-5-1-1	36-48	60	Mar. 10	at Chicago	2-1 W	36-16-4-4	22-23
	23	Nov. 30	Cleveland	7-1	W		25-35	61	Mar. 11	at Iowa	3-4 L	36-17-4-4	27-28
	24	Dec. 2	Cleveland	4-0	W -	17-5-1-1	30-27	62	Mar. 14	at Texas	6-3 W	37-17-4-4	31-25
	25	Dec. 9	Milwaukee	3-4	SOL -	17-5-1-2		63	Mar. 16	at San Antonio	3-2 OTW	38-17-4-4	21-34
	26 :	Dec. 10	Milwaukee	6-1	W	18-5-1-2	43-33	64	Mar. 17	at Texas	4-6 L	38-18-4-4	30-26
	27	Dec. 15		7-3	· W	19-5-1-2	33-27	65	Mar. 20	at San Antonio	2-4 L	38-19-4-4	34-16
	28	Dec. 16	at Toronto	2-1	W	20-5-1-2	27-40	66	Mar. 22	Stockton	4-1 W	39-19-4-4	30-22
	29	Dec. 17	at Toronto	5-1	W-	21-5-1-2	27-28	67	Mar. 24	Stockton	1-3 L	39-20-4-4	30-34
	30	Dec. 21	San Antonio	7-2	w -	22-5-1-2	40-35	68	Mar: 26	Rockford	2-4 L	39-21-4-4	34-29
	31	Dec. 22	San Antonio	3-1	W	23-5-1-2	31-37	69	Mar. 28	Rockford	3-4 L	39-22-4-4	24-28
	35	Dec. 30	San Inse	2-3	a 15	23-6-1-2	26-26	70	Mar. 30	Toronto	- 2-3 L	39-23-4-4	27-28
	33	Dec. 31	San Jose	5-2	w	24-6-1-2	38-23	71	Mar. 31	Toronto -	4-5 L .	39-24-4-4	32-36
	34	Jan. 5	. at Chicago	3-4	- OTL	24-6-2-2	24-34	72	April 6	Bakersfield	4-1 W	40-24-4-4	31-24
	35	Jan. 6	at Iowa	4-3	W	25-6-2-2	26-32	73	April 8	Bakersfield	3-4 L	40-25-4-4	23-27
	36	Jan. 8	Grand Rapids	2-3	OTL	25-6-3-2	35-33	74	April 12	at Cleveland	4-0 . W	41-25-4-4	35-13
	37	Jan. 10	Grand Rapids	1-5	I	25-7-3-2	33-31	75	April 13	at Cleveland	1-3 L	41-26-4-4	26-22
	38	Jan. 13	Iowa	- 4-5	e i .	25-8-3-2	48-34	76	April 15	at Chicago	3-1 W	42-26-4-4	30-24
	JU	Jan. 10	TUMA	- 470	L .	F9 0-9-E	40 94	10	whill 19	at cilicago	ar W	4E E0-4-4	JU"E4

Game decided in a shootout • When two figures are given, Moose total is first

INDIVIDUAL STATISTICS

	PLAYER		POS	GP -	G	Α	PT	S	+/-	PIM	SH	PCT	PLAYER		POS	GP	G.	Α	PTS	+/-	PIM	SH	PCT	
	Mason Appleton	4	RW	76	55	44	• 66	3 -	14	57	190	11.6	Jan Kostalek -		D .	37	6	1	7:	- 5	16	53	11.3	٠,
	Sami Niku		Ď,	76 .	16	38	. 54	١.	17	. 30	139	11.5	Kyle Connor		LW	4	3	2	5	1	0	19	15.8	
	Buddy Robinson		RW	- 74	25 -	28	53	3	17	64	1 204	12.3	Darren Kramer		LW	26 .	3.	0 -	3 -	2	47	. 20	15	
	Nic Petan		C · ·	52	15	37	58	-	15	24	113	13.3	Jake Kulevich		D .	33	0	3	3	. 9	15	29	0	
	Patrice Cormier		C	69	22	21	43	31	25.**	126	112	- 19.6	C.J. Suess		LW	6 -	1	1	5 .	2	2	5	. 50	
	Brendan Lemieux		LW	51 .	19	24	43	3 -	10	170	152	. 12.5	Elgin Pearce		C '	. 7	1 '	1	2	5	6	3	33.3	
	Mike Sgarbossa		C ·	. 68	16	24	40)	8	88	100	16	Brett Welychka		RW	8	.1	1	2	-1 "	. 2	. 3	33.3	
	JC Lipon		RW	68	17 .	21	- 38	3	12	103	138	12.3	Jimmy Lodge		RW	6	0	1	1	-1	2	. 5	.0	
	Michael Spacek		C	70	17	- 21	38		-6	24	111	15.3	Nelson Nogier		D	13	0	1	1 ,	1	4 -	10	0	
	Jack Roslovic		C	35	15	20	35	5	16	8 .	78	19.2	Eric Comrie		G	34	0.	-1	1	0	0	0	. • 0	
	Chase De Leo		LW	69 🐝	12	23	35	5	7	31	166	7.2	Jacob Cederholm		D	· I .	0	0	0	.0	0	1	0	
	Cameron Schilling		D	71	6	26	32	2	25	27	168	3.6	Chris Dienes		D -	1 -	Ò	0 "	0	0	0	0	0 .	
	Peter Stoykewych		D	70	9	18	5.	7	28	44	119	7.6	Mark Flood	è.	D .	1	,0	0	0	-3	2	1	- 0	
	Brody Sutter		. C	58 -	8	.10	18	3	4 .	. 55	92	8.7	Kale Kessy		LW ,	1	0	. 0	0	0	5	- 0 '	0 .	
ı,	Julian Melchiori	- 1	D	49	4	10	14		14 .	15	65	6.2	Steve Mason		G	1	0	. 0	·0 ·	. 0	0 -	0	0.	
	Cam Maclise		RW_	67	7	6	13	3	3	24	77	9.1	Colton Phinney		G	.1	0 .	0	0	0	0	. 0	. 0	
	Jansen Harkins		C	46	2	. 11	13	3	. 6	17	37	5.4	Matt Ustaski		LW	1	0	0	0 .	-1	0	. 0	0	
	Kirill Gotovets		D	57	1	12 .	13	3	10	47	49	2	Justin Woods		D	1	0 %	. 0	· 0	0	. 0	0	~ O	
	Tucker Poolman		D	17	1	9.	10)	-5	- 4	38	2.6	- Garrett Meurs		RW	3 .	0	.0	0	. 1	0 .	6	0	
	Francis Beauvillier		LW	43	2	- 6	8		1.	. 24	.40	5	Jamie Phillips		G	16 -	. 0	0	0	0	. 17	0	0	
	Charles-David Beaudoin		D	36	1	7	8		6	25	31	3.2	Michael Hutchinson		G	26	0	0	0	0	2	0 -	,D	

CONTENDED STATISTICS

GOALTENDER	GP	MIN	GA	GAA	· W	1 11L	T	SVS	%	SO
Michael Hutchinson	26	1561	54	. 2.08	17	. 5	4	777 -	0.935	. 5
Eric Comrie	34	2025	. 87	2.58	18	13	3	947	0.916	. 5
Jamie Phillips	16	871	40	2.76	6	. 7	- 1	415	0.912	0
Steve Mason	1 '	64	4 -	3.73	1	, , 0	. 0	55	0.818	Ō
Colton Phinney	- 1	34	3 1	5.29	0	1	0	- 14	0.824	.0
Totals	. 78	4600	194	2.53	42	26	4 .	2171	0.918	4

2018-19 SEASON SUMMARY (AHL)

					4		SCH	EDUL	E AND	RI	SULTS					1				
	,#	DATE	OPPONENT	SC		RES	RECORD	SOG	100	#	DATE		OPPONENT		SC.		RES	RECORD	SO	G
-	1	Oct. 5	 a Iowa	1-4		L '	0-1-0-0	22-27		39	Jan. 19		San Antonio		4-1		W	18-18-2-1	29-3	38 -
	2	Oct. 7	@ Iowa	1-8		1	0-2-0-0	27-42		40	Jan. 20		San Antonio		4-2		W .	19-18-2-1	17-3	31
	3 .	Oct. 12	Belleville *	2-1		W	1-2-0-0	30-31	4.67	41	Jan. 23		@ Grand Rapids	179	1-2		OTL. "	19-18-3-1	30-3	36
4	4	Oct. 13	Belleville	2-6		Li.	1-3-0-0	35-34		42	Jan. 25		@ Rockford		3-4		SOL	19-18-3-2	28-3	35 👬
	5	Oct. 19	San Antonio 😤	4-1		W	2-3-0-0	30-35	70	43	Jan. 26		@ Milwaukee		2-8		L 79	19-19-3-2	27-3	31
	6	Oct. 21	San Antonio	6-3		W · ·	3-3-0-0	32-36		44	Feb. 1		@ Milwaukee		3-2		OTW .	20-19-3-2	29-2	29
	7	Oct. 27	@ Milwaukee	.1-4		L	3-4-0-0	24-41		45	Feb. 2	4	@ Chicago		2-5		L	20-20-3-2	26-2	29
	8	Oct. 28	@ Rockford	2-1		SOW	4-4-0-0	38-36		46	Feb. 6		@ Grand Rapids		1-2		Lyr	20-21-3-2	21-9	32
	9 .	Oct. 30	@ Milwaukee	2-1		OTW	5-4-0-0	40-30		47	Feb. 9		Texas		3-2		W.	21-21-3-2	26-3	32
	10	Nov. 2	Chicago	5-4		W	6-4-0-0	20-36		48	Feb. 10		Texas		2-0		W	22-21-3-2	33-3	34
٠	11	Nov. 3	Chicago	1-4		L.	6-5-0-0	30-28		49 .	Feb. 13		Chicago		4-2		W 2.	23-21-3-2	29-2	35
	12	Nov. 8	Grand Rapids	1-4		L . 1	6-6-0-0	27-39		50	Feb. 15		Chicago		3-2		W ,	24-21-3-2	53-1	10
	13	Nov. 10	Grand Rapids	6-2	4.0	W	7-6-0-0	. 31-40		-51	Feb. 17		Milwaukee		5-6		L.	24-22-3-2	32-3	35
	14	Nov. 13 -	a San Antonio	0-5		, L	7-7-0-0	16-29		52-	Feb. 18		Milwaukee		3-2		W	25-22-3-2	· 27-8	31
	15	Nov. 14	@ Texas	5-4	12	W -	8-7-0-0	20-30		53	Feb. 20		@ Toronto		3-4		L	25-23-3-2	30-2	
	16	Nov. 17	@ Grand Rapids	2-3		OTL	8-7-1-0	16-25		54	Feb. 22		@ Laval	36	0-3		L .	25-24-3-2	24-2	
	17	Nov. 18	@ Chicago :	2-4		L	8-8-1-0	19-43		55	Feb. 23		@ Laval		1-3		L .	25-25-3-2	32-2	
	18	Nov. 23	Iowa	4-3		OTW -	9-8-1-0 -	33-40		56	Feb. 27		@ Toronto		3-2-		W	. 26-25-3-2	33-2	
	19	Nov. 24	Iowa	2-3		-L	9-9-1-0	36-28		57.	Mar. 1		@ Belleville		3-2		OTŴ .	27-25-3-2	28-3	
	50	Nov. 28	@ San Diego _	5-1		W ·	10-9-1-0	, 24-32		58	Mar. 2,		@ Belleville		0-4		L	27-26-3-2	27-8	
	21	Nov. 30	@ San Diego	1-2		L	10-10-1-0	14-34		59	Mar. 9		Rockford		3-1		W	28-26-3-2	25-3	
	.55	Dec. 1	@ Bakersfield	0-4		L'	. 10-11-1-0	25-41		60	Mar. 10		Rockford		2-1		OTW	29-26-3-2	28-9	
	23	Dec. 5	@ Bakersfield	3-4		L	10-12-1-0	32-31		61	Mar. 13		Texas		4-3		W	30-26-3-2	24-8	
	24	Dec. 7	@ Stockton	, 2-1		W	11-12-1-0	16-42		62	Mar. 15		Texas		4-5		OTL '	30-26-4-2	42-3	
	25	Dec. 8	@ Stockton	2-3		OTL	11-12-2-0	29-46		63	Mar. 17		San Diego		1-4		L	30-27-4-2 🔉	39-3	
	-56	Dec. 14	Toronto	2-7		, L	11-13-2-0	28-45		64	Mar. 19		San Diego		4-3		OTW	31-27-4-2	29-3	
	27	Dec. 15	Toronto	1-5		L.	11-14-2-0	27-27		65	Mar. 22		@ Colorado		2-0		W.	32-27-4-2	24-3	
9	28	Dec. 21	Grand Rapids	1-4		L	11-15-2-0	. 28-28		66	Mar. 23		@ Colorado		3-2		OTW	33-27-4-2	31-3	
	59	Dec. 22	Grand Rapids	1-3		L	11-16-2-0	26-27		-6 7	Mar. 27		@ Texas		5-3		L	33-28-4-2	27-3	
	30	Dec. 30	Colorado	4-0		W .	12-16-2-0 "	30-38	42.4	68	Mar. 29		@ San Antonio		,2-1		W.	34-28-4-2	28-	
	31	Dec. 31	Colorado	·4-1		W	13-16-2-0	27-32		69	Mar. 30		@ San Antonio		3-4		OTL	34-28-5-2	35-8	
	32	Jan. 2	@ San Antonio	1-3		L	13-17-2-0	32-35		70	Apr. 2		Bakersfield '	10	3-1		W	35-28-5-2	51-4	
	33	Jan. 4	@ Texas	1-3		- L	13-18-2-0	35-31		71	Apr. 3		Bakersfield	. 4	3-5		W	36-28-5-2	27-3	
	34	Jan. 5	@ Texas	3-5		SOW	14-18-2-0	34-28		72	Apr. 6		Stockton -		1-0		W	. 37-28-5-2	31-2	
	35	Jan. 10	Laval	4-0		W	15-18-2-0	27-35		73	Apr. 7	•	Stockton		2-6		L	37-29-5-2	38-3	
	36	Jan. 12	Laval ,	5-6		SOL	15-18-2-1	34-37		74	Apr. 12		@ Grand Rapids		4-1		W	38-29-5-2	. 28-2	
	37	Jan. 14	Milwaukee	3-2		OTW	16-18-2-1	42-36		75	Apr. 13		@ Chicago		2-4		L ,	38-30-5-2	41-2	
	38	Jan. 16	Milwaukee	4-2		W	17-18-2-1	27-33		76	Apr. 14		@ Chicago	100	6-2		W	39-30-5-2	35-1	.6

Game decided in a shootout • When two figures are given, Moose total is first

INDIVIDUAL STATISTICS

	PLAYER	POS	GP	G	• . А	PTS	+/	PIM	. SH *	PCT	PI	LAYER	POS	GP	G	A	PTS	+/-	PIM	SH	PCT,
è	Seth Griffith	RW	69	16	41	. 57 .	-12	30	119	13.4	Rya	an White	, RW	. 27	5	5	7	-4	- 57	36	13.9
	Logan Shaw .	С	63	. 27	19	46	25	38	152	17.8	Car	m Maclise . '	C.	38 -	2	5	, 7	. 7	12	30	6.7
	Michael Spacek	C	. 74	- 10	31	- 41	-7	32	104	9.6	. Ch	arles-David Beaudoir	ı 👌 🗓	57	. 1	- 6	. 7 -	-5	44	58	1.7
	Mason Appleton	RW.	40	15	17	35	-5	24	. 107	.14	Tye	e McGinn 😁	LW	26	. 2	4	6	· -3	38	. 25	. 8
	Jansen Harkins	LW	70	15	16	31	-2	37	83	18.1	Bre	ent Pedersen 📑	- LW	29	4	1	5	-8	15	28	14.3
	Marko Dano	LW	51	12	18	30	-6	75	125	9.6	Luk	ke Green	D	11	1	. 5	. 3	-5	10.	12	8.3
	Cameron Schilling	- D	64	6	23	29	. 5 -	30 .	159	3.8	Chi	ris Collins	-, C	. 9	5	0	2 .	. 3 "	6	7	28.6
	JC Lipon :-	RW	60	11	15	- 26	10	121	142	7.7	Joh	nnathan Kovacevic 🦈	D	-1	1 .	. 1	2	. 5.	2	1.2	100
	Tucker Poolman*	D	43	5	20	- 25	4_	10	72	6.9	Kai	merin Nault	· LW	' 1	,1	1	5	2	2	5	20 .
	Logan Stanley	D	73	- 6	. 16	55	-9	70	150	4	Col	le Maier	C	3	1	0	. 1	0_	0	6	16.7
	Felix Girard	C	70	5	. 13	18	-3 .	. 85	89	5.6	Aus	stin Carroll	· RW	7	1	0	1.	0	21	6 •	16.7
	Skyler McKenzie	LW	47	8	8	- 16	6 .	28	. 60	13.3	Nic	: Kerdiles	LW	. 3	0	-1	1	1	4	4	. 0 .
	Peter Stoykewych	D	60	5	11	16	-7 🐪	39	127	3.9	Jus	stin Woods	D	9	0.	1	1	-4	. 5	4	. 0
	Kristian Vesalainen	LW	55	4.	. 9	13	-1	10	31	12.9	Kei	n Appleby	G	10	0	1	1	0 :	6	0 .	0
	C.J. Suess	C ·	- 26	8.	4	12	-3	6	38	21.1		nnis Everberg	RW	11	0	1	1	-3	4	11	.0 -
	Alexis D'Aoust	RW	42	7*	. 5	. 12	-8	20	57 📑	12.3	Jac	ck Glover	D	1	. 0	- . ()	. 0	_ 0	. 0	1	0 -
	Sami Niku	₽ .	50	3	, 9	12	-6	14	38	7.9		le Kessy	- LW	1.	0	0	0	0	0	0 -	0
	Jimmy Oligny	D	35	5 .	• 8	10	4	35	28	7.1		gan Roe	D	1.	0	0	0	0	0	0	0
	Kristian Reichel	С .	55	. 5	8	. 10	-3	14	58	3.4	Daj	jon Mingo	D	3	. 0	0	0	. 3	0	4	0
	Nelson Nogier ,	D	74	1	8	- 9	9	48	117	0.9		cob Cederholm 🕠	D	9	0	0	. 0	-1	4	5, .	· 0
	Emile Poirier	LW	24	3	5	8	-6	17	. , 27	11.1		khail Berdin	G	53	0	. 0	0	0	8	0	0.
	Hunter Fejes	LW	42	. 3	5	- 8	5	8	42	7.1	Eri	c Comrie	G	47	0	. 0	0	0	2.	0.1	0

CHAITENNER STATISTICS

GOALTENDER		GP	MIN	GA	GAA	. w ·	L	% T	SVS	%	SO
Eric Comrie	* .	47	2739	123	2.69	25	16	- 4	1358	0.917	. 5
Mikhail Berdin	and the second	23	1307	51	2.34	12 -	. 8	3	647	0.927	5 .•
Ken Appleby		10	520	34	3.92 .	2	6 .	0	259	0.884	. 1
Totals		76	4613 🐇	217	2.82	- 39	30	5	2264 .	0.913	_5



ROSTER BY NUMBER

						NUJ	IENDI	HOMBEK						
		-		- 1	COMMUTON Vania	100	2010-11	10	4 5		HODGSON, Cody			2008-09
		1		7	CONNAUTON, Kevin			13						
	BRISEBOIS,Bob			1997-98	DESANTIS, Jason		2011-12	INTRANUOVO, Ralph	1997-99		NEAL, James			2008-09
	STAUBER, Robb			1998-99	MORRISSEY, Josh		2013-14	GONEAU, Daniel	2000-01		PETTINGER, Matt			2008-10
	SALAJKO, Jeff.			1999-00	BAKER, Jake		2015-17	CHUBAROV, Artem	2001-02		ASPENLIND, Josh			2010-11
	VALLEY, Mike			2000-01	POOLMAN, Tucker		2017-18	SMITH, Nathan	2002-04		CHIAROT, Ben			2011-15
			- 3		GLOVER, Jack		2018-19				COPP, Andrew			2016-17
	SKUDRA, Peter			2002-03	OLO VENI, SUON	• .		BROWN, Mike	2005-08	30	SUTTER, Brody			2017-18
	VOGEL, Ron			2003-04		7		EZEKIEL, Norm 🎾	2012-13					
м,	ZELENEWICH, Brent		4.80	2003-04	WILSON, Steve	1	1996-98	BALISY, Chase	2014-15		EVERBERG, Dennis			2018-19
	MACINTYRE, Drew	200	- 5	2006-08		100		PETAN, Nic	2015-17		-ROE, Logan			2018-19
	GOEHRING, Karl			2008-09	GIRARD, Rick	3.0	1997-98	USTASKI, Matt	2017-18			10		
	MACHESNEY, Daren	-		2009-10	SECORD, Brian		1997-98	VESALAINEN, Kristian	2018-19	w.		19		
÷				2011-12	BROWN, Bobby		1998-99	VEGNENTINEN, KITSCIGII	L010 13		ROMANIUK, Russ			1996-98
	AEBISCHER, David				. SEROV, Vlad		1999-00	. 14		80	BURKETT, Michael			1997-98
	BESKOROWANY, Tyler			2013-14	TEZIKOV, Alexei		2001-02		1000.07		HALVERSON, Trevor			1997-98
	COMRIE, Eric			2014-19	DRUKEN, Harold		2001-02	McCRORY, Scott	1996-97		MONGEAU, Michel			1997-98
				100		an .	2002-05	THOMLINSON, Dave	1997-98		- TARDIF, Patrice			1998-00
	4	- 2			RULLIER, Joe	dii .		GORDON, Rhett	1998-99	1.0	DOUNCED Coop			
	PAEK, Jim			1996-97			2006-07	LEONOV, Dmitri	2000-01		PRONGER, Sean			1999-01
	HAUER, Brett	345		1997-01	RAYMOND, Mason		5006-08	READY, Ryan	2001-04		SAVAGE, Andre	A00		2001-02
	DARBY, Regan			2001-03	OUELLET, Michel		2008-09	JAFFRAY, Jason	2004-05		FARKAS, Jeff		100	2002-03
	EDLER, Alex			2006-08	BOOTLAND, Darryl		2009-10	GREEN, Josh	2005-06		PRONGER, Sean			2003-04
	RAMSEY, Travis			2007-13	SHARROW, Jimmy		2009-10	CHOUINARD, Marc	. 2006-07		SMITH, Nathan			2004-07
					CLARK, Matt		2009-10				CLASSEN, Greg			2007-08
	PARDY, Adam			2013-14	PARENT, Ryan		2010-11	SANTALA, Tommi	2006-07		CULLEN, Mark		50	2008-09
	STOYKEWYCH, Peter	100		2014-15				YEO, Dylan	2007-09					
	MACWILLIAM, Andrew			2015-16	MEECH, Derek	544	2011-13	FUNK, Mike	2009-10		ROSA, Marco			2009-12
	KULEVICH, Jake			2016-17	FREDHEIM, Kris		2013-15	HODGSON, Cody	2010-11		SIDES, JOEY			2012-13
	GOTOVETS, Kirill			2017-18	MORRISSEY, Josh		2015-16	O'DELL, Eric	2011-15		KUBALIK, Tomas			2012-13
	00101210,111111			2021 20	FLOOD, Mark		2017-18	PELUSO, Anthony	2016-17		MACKINNON, Kyle.			2013-15
	•	3		100	STANLEY, Logan	Tarlor and	.2018-19		2017-18		DE LEO, Chase		S 🛊	2015-17
	McCAMBRIDGE, Keith	_		1999-00				KULEVICH, Jake			PETAN, Nic			2017-18
77	ROCHON, Patrick			. 1999-00		. 8	49	OLIGNY, Jimmy	2018-19		NAULT, Kamerin			2018-19
					RODGERS, Marc		1999-00	15			MOLI, Namerin			F010 10
	OLIVIER, Simon			2000-01	KOMARNISKI, Zenit	h	2001-04		31	4.0		20		
	TEZIKOV, Alexei			5001-05		"		GILHEN, Randy	1996-98	72	MORIN, Stephane	LU		1000 07
	BIEKSA, Kevin		50	03-06/07-08	CRAIG, Matt		2005-06	KENNEDY, Sheldon	1998-99					1996-97
ŧ.	KELLY, Matt		•	2007-08	MCIVER, Nathan		2006-10	WINNES, Chris	1998-99	5	PURDIE, Brad			1997-98
	MARTENS, Andrew			2008-09	FLOOD, Mark		2010-12	MacLEAN, John	2000-01		PERRAULT, Kelly			1998-99
	EHRHARDT, Travis			2008-09	MELCHIORI, Julian		2011-12	KAVANAGH, Pat	2001-04	100	OBSUT, Jaroslav			1998-99
¥	BOYNTON, Nick			2009-10	BURMISTROV, Alex	41	2012-13	MORRISON, Justin	2004-05		CALDER, Shane			1999-00
					" KICHTON, Brenden		2013-17				CAMPBELL, Jim			1999-00
	SWEATT, Lee			2010-11	NIKU, Sami		2017-19	JAFFRAY, Jason	2005-15		RICHARDSON, Bruce			2000-01
	FESTERLING, Brett			2011-12	MINU, Jailli		LU11 13	HALISCHUK, Matt	2015-16	1	VYDARENY, Rene			2001-04
	CULLITY, Patrick			2012-13		9 1 4		GLENNIE, Scott	2016-17		LEHOUX, Jason			
	HARSTAD, Aaron			2014-15	CLARK, Kevin	- B	2011-13	10.00						2004-05
	KOSTALEK, Jan		1.5	2015-18				16			KEEFE, Adam			2005-06
	POOLMAN, Tucker			2018-19	KIRZINGER, Matthe	w	2012-13	DUTHIE, Ryan	1996-97		MORAN, Brad			2006-08
					OLSEN, Ryan		2014-17	MORRIS, Keith	1996-97		SOUTHERN, Dirk			2008-09
		4			DE LEO, Chase		2017-18	STEVENS, Mike	1996-97		ORESKOVICH, Victor			2010-11
	EBERLE, Derek			1996-97	MINGO, Dajon		2018-19	WEINGARTNER, Rob	1996-97		MAXWELL, Tommy			2011-12
4	SUTTON, Ken			1996-97		10		DUMONT, Louis	1997-98		WELLER, Shawn			2012-13
						10	20 To 10 To				PETIOT, Richard			2012-13
	STEWART, Michael			1997-00	KONTOS, Chris		1996-97	COLES, Bruce	1998-99					
	DOLLAS, Bobby .		100	2000-01	FREDERICK, Joe		1997-98	MAJIC, Xavier	1998-99		HARRISON, Jay	5		2015-16
	BONNI, Ryan			2001-02	CYRENNE, Cory		1998-01	BOHONOS, Lonny	1999-00		SOUTHORN, Jordon	100		2015-16
	TEZIKOV, Alexei			2001-02	CMITH Tim			BLANCHARD, Sean	. 2000-01		FLICK, Rob			2016-17
	HAY, Darrell			- 2002-03	SMITH, Tim		2002-03	REMPEL, Nathan	2000-01		MEURS, Garrett			2017-18
	MOJZIS, Tomas	30		2003-06	NIELSEN, Chris		2003-04	GOULET, Jason	2002-03		WELYCHKA, Brett	45		2017-18
	ROME, Reagan			2006-07	SMITH, Tim		2004-05	SCHULTZ, Jesse	2003-04	155	SUESS, C.J.	- 4		2018-19
					REID, Brandon	4 E	01-02/06-07				00100, 0.3.			2010 10
	CRAIG, Matt			2006-07	BALEJ, Jozef	36	2007-08	HEEREMA, Jeff	2004-05			21		
	DAVID, J.F.			2006-07	KROG, Jason		2008-09	SMITH, Jeff	2005-06		CHRISTIE, Jason			1996-97
	BOURDON, Luc-			2007-08	POPE, Matt	100	2009-10	GRABNER, Michael	2006-07			100		1997-06
	POSTMA, Paul			2011-14	TAMBELLINI, Jeff		2010-11	SLATTENGREN, Aaron	2007-08		ROY, Jimmy			1991,00
	ELLERBY, Keaton		100	2014-15	MACHACEL Casasa	Barrell Co.	2011-13	BRUNNSTROM, Fabian	2008-09		DAAVETTILA, Trent			2011-12
	POSTMA, Paul			2015-16	MACHACEK, Spence	45		NESBITT, Derek	2008-09		O'BRIEN, Zach			2011-12
	DALY, Tim			2016-17	SAPONARI, Vinny		2012-13	MURRAY, Marty	2009-10		WHITMORE, Derek			2012-13
	SGARBOSSA, Mike			2017-18	GORDON, Andrew		2013-14	OLVECKY, Peter	2009-10		MOUILLIERAT, Kael			2012-14
	KOVACEVIC, Johnathan			2018-19	ARMIA, Joel		-,2015-16	CRUTHERS, Ryan	2010-11		WALKER, Ben			2014-16
	NUVAGEVIG, JUIIIIduidii			E010-13	ROBINSON, Buddy		2017-18				HOWDEN, Quinton			2016-17
	5.89	.5						ALBERT, John	2011-16		BEAUVILLIER, Francis			2017-18
	TOV OL. 1	-0		1000.00	and the second	11		BREWER, Phil	2016-17		POIRIER, Emile			2018-19
	TOK, Chris			1996-98	ARNIEL, Scott	4.47	1996-99	GIRARD, Felix	2018-19		OTHIER, CHINE		3.0	5010.19
	LANDMESSER, Derek	- 5		1998-00	RYPIEN, Rick		2004-08	17				55 -		
4	ALLEN, Bryan			2001-03	- VOLPATTI, Aaron		2009-10	17	1000 00	- 3	CHAPMAN, Brian			1997-03
	JOKELA, Mikko		-	2003-04	SCHROEDER, Jordan	200	2010-11	TALLAIRE, Sean	1996-97		SCHULTZ, Jesse		100	2004-07
	DiPENTA, Joe			2004-05	WIEBE, Shayne		2011-12	RIDLEY, Mike	1997-98					
	SKINNER, Brett			2005-06	ROGERS, Kyle		2011-12	KURTZ, Justin	1998-03		SHANNON, Ryan	300		2007-08
¥.	KUIPER, Nick			2006-07	RUBERD, NYIE			KESLER, Ryan	2003-05		LUDWIG, Trevor	1.0		2008-09
	RAHIMI, Daniel			2006-07	GAGNON, Aaron	400	, 2012-13	DARBY, Craig	2005-06		SALCIDO, Brian			2009-10
	COULOMBE, Patrick			- 2007-08		12		HANSEN, Jannik	2006-09		PITTON, Jason			2010-11
	BAUMGARTNER, Nolan			2007-11	OUTPLEADED 4	TE	1000.07	CHRISTENSEN, Erik	2009-10		SALO, Sami			2010-11
					SCHNEIDER, Andy		1996-97				SEABROOK, Keith			2010-11
	KING, Jason			2011-13	CHRISTIE, Jason 1		1997-98	KASHIRSKY, Nikita	2009-10		TÉLEGIN, Ivan			2012-13
	RAFFL, Thomas			2015-16	- BURR, Shawn		1999-00	VOLPATTI, Aaron	2010-11		KRAMER; Darren			2015-18
	GREEN, Luke	20		2016-17	MacINTYRE, Andy		1999-00	MURRAY, Garth	2011-12					
	SCHILLING, Cameron			2017-19	BRULE, Steve		2000-01	GREGOIRE, Jason	2012-13	**	REICHEL, Kristian			2018-19
		6			LUCIUK, Andrew		2001-02	SAMSON, Jerome	2013-14			23		
		6			BOUCK, Tyler		2001-02	MACLEAN, Brandon	2014-15		OUDTOTTE :	Eð		1000
	EVANS, Shawn			1996-97		1		LODGE, Jimmy	2015-18		CHRISTIE, Jason		14.5	1996-97
	McQUAT, Jason			1996-97	PECKER, Cory		2004-05	KERDILES, Nic	2018-19		NOLAN, Brandon			2005-06
ð,	SEHER, Kurt			1996-97	KEANE, Mike	et in the	2005-10	nenottea, Mic	E010,19		WOOD, Dustin			2006-07
	THIESSEN, Travis	197		1996-97				18	- J.		SIMEK, Juraj			2007-08
		4	1			10 pt 19			1000.07		GENDUR, Dan			2008-09
	FEARNS, Kent			1996-97				DUBOIS, Eric	. 1996-97		HANSEN, Jannik	a de la companya della companya della companya de la companya della companya dell		. 2009-10
	WILLIAMS, Jack			1997-98	100			FEARNS, Kent	1997-00		SCHROEDER, Jordan	100		2009-10
	PARSONS, Don			1998-99	1.00 miles		100	PROKOPEC, Mike	1999-00					
	HAY, Darrell			2001-02	Section		300	AST, Doug	2000-01		- WELLER, Shawn	160		2010-11
	JOKELA, Mikko			2002-03	-			KARIYA, Steve	2001-03		O'NEILL, Will	25		2011-13
	HUSKINS, Kent	3	٠.	2004-05			可能 こうだい	SARNO, Peter	. 2003-05		FREIBERGS, Ralfs			2014-15
	RYAN, Prestin			2005-07	Control of the Control	W	. B	BALEJ, Jozef	2005-06		PANZARELLA, Andrew			2014-15
	RAHIMI, Daniel			2007-09	to the second second			HUNTER, J.J.	2006-07	80	BLOMQVIST, Axel		175	2015-16
	PETRUIC, Neil			2009-10		4.0	Section 1	FITZGERALD, Zack	2007-08		SPACEK, Michael			2016-19
	L F LUOTP! MGII			5009.10		A17	No. of the last	IIIZUERALU, ZAUK	בחחנהחם					- V
					e e	A STATE OF THE PARTY.			CA CO					

		24					29	Ť				*	ar.					41		
	LODER, Jeff	24		1996-97		RICCIARDI, Jeff	29			1996-97		ELDER, Brian	35		1997-98		SALAJKO, Jeff	41		2000-01
	CHAPMAN, Brian			1997-98		LaFORGE, Marc				1997-98		PARENT, Rich			1997-98		ST. CROIX, Chris	٠.		2002-04
è	PARROTT, Jeff			1997-98		ROSATI, Mike LEGACE, Manny				1998-99		SHULMISTRA, Richard			1998-99		LUTZ, Nathan COULOMBE, Patrick			2005-06
	MacDONALD, Jason HOLLINGER, Terry			1998-00 1999-00		HEDBERG, Johan				1999-00 2000-01	4	ARSENAULT, Dave GENIK, Jason			1999-00 1999-00		MAY, Scott		- 3	2006-07 2007-08
	BOUCHER, Philippe		200	2000-01		VASILJEVS, Herbert				2001-03		BRIERE, Steve		190	2000-01		DESBIENS, Guillaume			2008-11
٠.	BOUCK, Tyler . LINDGREN, Mats			2002-03		MOSS, Tyler BAYDA: Rvan				2003-04 2005-06		MILLER, Aren BROCHU, Martin		19	2000-01		ZUREVINSKI, Scott SOL, Cody			2011-12 2012-14
	MORRISON, Justin			2003-04		YETMAN, Patrick		14		2006-07		FICHAUD, Eric			2001-05		HOLLAND, Patrick			2014-15
ž,	DOIG, Jason			2005-06		GENOWAY, Colby				2006-08	7	AULD, Alex			2002-05		DENHAM, Brandon	- 4		2015-16
	KEEFE, Adam BLIGHT, Chris			2006-07 2007-08		SAWADA, Raymond ROME, Aaron				2008-09		OUELLET, Maxime SCHNEIDER, Cory	3		2005-06 2007-10		CONNOR, Kyle CARROLL, Austin	-		2016-18
	DURAND, Chris			2007-08	. 99	LAMMERS, John				2009-10		MASON, Steve			2017-18		MAIER, Cole	50	140	2018-19
	LABELLE, Olivier			2008-09	4	GALVIN, Tom	٠.			2009-10		APPLEBY, Ken			2018-19		1	42		
	SCHNEIDER, Mathieu McGINNIS, Ryan			2009-10		ARSENE, Dean HILL, Jordan			ď	2012-13 2013-17			36				SPRING, Corev	71.		1999-00
	REDMOND, Zach			2011-14		WOODS, Justin				2017-19		THOMAS, Scott			1997-01		MORROW, Scott		97.	2000-01
	KOSMACHUK, Scott			2014-17	1	4.0	30					CRAIGHEAD, John GREEN, Josh			2002-03 2004-05		BROOKBANK, Wade DEMONE, James		5	2004-05 2005-06
	MACLISE, Cam	0.0		2017-19		ROCHE, Scott				1997-98		CHARTIER, Christian			2005-06		JACKSON, Jim	94		2007-08
	WEDA D	25		1000 01		BRONSARD, Christian			7	1998-99		CZUY, Kelly			2005-06		EIZENMAN, Oren			2008-09
	KESA, Dan STASTNY, Yan			1999-01 2009-10		AULD, Alex MOSS, Tyler				2002-03		BOUCK, Tyler GAJIC, Milan			2005-07 2007-08		POPE, Matt LATENDRESSE, Olivier			2008-09
	GAGNON, Aaron			2011-12		CENTOMO, Sebastien				2005-07		SDARES, Josh			2008-09		SWEATT, Bill			2010-11
	RILEY, Blair			2013-15		GRUMET-MORRIS, Dov				2006-07		ELLINGTON, Taylor			2008-10		LUNDEN, Josh	. e 1		2011-14
	FRASER, Matt JUTZI, Jon			2015-16 2015-16		FORD, Todd BEAUCHEMIN, Rejean				2008-09	4	TREMBLAY, Hunter BRETON, Justin			2012-13		STOYKEWYCH, Peter		7	2015-19
	SUESS, C.J.			2017-18		WEIMAN, Tyler				2010-11		NOGIER, Nelson			2016-19			43		
	DANO, Marko		1	6-17, 18-19		CARROZZI, Chris COMRIE, Eric	13			2011-13 2013-14		500	37	24.			BURROWS, Alexandre SHARROW, Jimmy			2003-06
		-26			2	BUDAJ, Peter				2013-14		RIENDEAU, Vincent	۲.,		1996-97		SPENCER, Tim			2008-09
	JENSEN, Chris			1996-97		CALIGIURI, Joe				2015-16		DUBOIS, Jonathan			1998-99		COLLINS, Dusty			2009-10
	CROWE, Calvin THOMPSON, Scott			1997-98 1997-98	9	PHILLIPS, Jamie				2016-18		ROSATI, Mike MOORE, Barrie			1998-99 2000-01		TANEV, Chris NEGRIN, John	1		2010-11 2011-12
	MONTGOMERY, Jim			1999-00			31					PODOLLAN, Jason		100	2000-01		KESSY, Kale			2016-18
	REZANSOFF, Jesse			1999-00 2000-01	å,	BRATHWAITE, Fred HEDBERG, Johan				1996-98 1998-99		TROPPER, Marc COPLEY, Randy		10	2000-01,	9	McKENZIE, Skyler			2018-19
	COPLEY, Randy WARRINER, Todd			2001-02	ž.	ELLIOTT, Jason		3		1999-00		MORRISON, Justin			2001-03			44		
	LEEB, Brad			2001-02		WREGGET, Ken	4.			2000-01		EAKINS, Dallas			2003-04		BEAULIEU, Corey			1996-97
	MARTYNYUK, Denis PRONGER, Sean			2001-03 2003-04		SALAJKO, Jeff MINARD, Mike		10		2002-03		GOREN, Lee BENEDICT, Brandon			2004-07 2007-08		MOORE, Dean MUELLER, Brian			1996-97 1996-97
	FITZPATRICK, Chanse.			2004-05		HEDBERG, Johan				2003-04		BOOTLAND, Darryl			2008-09		JOHNSON, Craig			1996-98
	KELLY, Matt			2005-06		VALLEY, Mike			10	2003-04		FOX, Jordan			2008-09		SHMYR, Jason DOULL, Doug		1	1998-99 1999-00
	KELMAN, Scott SLOAN, Tyler			2005-06 2005-06		GHERSON, Robert SABOURIN, Dany				2005-06 2006-07		WALSKY, Eric LEMIEUX, Francis			2008-10 2010-11		DEMMANS, Trevor	- 2		2000-01
	BROOKS, Brendan		2	2006-07		TOEWS, Krister				2007-08		RYPIEN, Rick			2010-11		SHMYR, Jason			2002-03
	HESHKA, Shaun			2007-09	4	SANFORD, Curtis				2008-09		HELLEBUYCK, Connor			2014-16		BROOKBANK, Wade AITKEN, Johnathan			2003-04 - 2004-05
	McCUE, Matt PERRAULT, Joel			2010-11		LACK, Eddie DEKANICH, Mark				2010-11 2012-13		1 1 1 1 1 1 1 1 1 1 1 1 1 1 1 1 1 1 1	38				COLE, Phil			2006-07
	MACENAUER, Maxime			2011-13		OLKINUORA, Jussi				2013-16		RICHTER, Barry			1999-00		GROULX, Danny			2007-08
	BLANCHARD, Nicolas SERVILLE, Brennan		900	2014-15 2015-16		PAVELEC, Ondrej PHINNEY, Colton	4.0			2016-17 2017-18		PAYETTE, Andre LEEB, Brad		25	2002-03		MAXWELL, Tommy KULDA, Arturs			2008-11
	FRONK, Jiri			2016-17		FRINNET, GUILUII		36		£011.10	Ť,	BLOUIN, Sylvain			2003-04		MELCHIORI, Julian			-2012-18
÷	TANEV, Brandon			2016-17		DADDOTT 1.66	32			1007.00		AMADIO, Craig		, Ž.	2004-05		PEDERSEN, Brent	1		2018-19
	HARKINS, Jansen 📑			2018-19	750	PARROTT, Jeff BRADY, Neil				1997-98 1998-99		McIVER, Nathan TREMBLAY, Yannick			2005-06 2006-07		100	45		16
		-27				WALLACE, Buddy		6		1999-00	1	RALLO, Greg			2007-08	3	NOLAN, Brandon			2003-04
	ANDERSON, Shawn BOWLER, Bill			1996-97 1997-00		DARLING, Dion KING, Jason				2000-01		MELANSON, Mathieu RALLO, Greg	9.	2	2007-08 2008-09		HESHKA, Shaun DICKENSON, Lou		197	2006-07 2007-08
	PUNCHARD, Brett			1997-98	80	LABRIE, Pierre-Cedric				2007-09		SMITH, Darryl			2009-10		FISTRIC, Mark		4. Ť	2008-09
	ANGELSTAD, Mel -	17		2000-01		CLARK, Kevin				2009-11		SEXTON, Dan	22		2009-10		LeBLANC, Derek SAUVE, Yann			2009-10
	BROWN, Mike HERPERGER, Chris			2002-03		GODFREY, Josh MARTO, Jake				2012-13		COLLINS, Dusty BUSHEE, Kyle			2010-11	77	MARTO, Jake			2011-12
	GRENIER, Martin			2003-04		LAMPL, Cody				2013-14		SCHNELL, Ryan			2012-14		TOUSIGNANT, Mathieu			2012-13
	GROULX, Danny			2004-05 2004-05		ZAJAC, Kelly				2015-16		ANGELI, Darik MOORE, Bryan			2015-16		BECK, Colton LODGE, Jimmy			2013-14 2014-15
	ZULTEK, Matt JAFFRAY, Jason			2004-05		HARKINS, Jansen D'AOUST, Alexis	2.			2015-18 2018-19		BEAUVILLIER, Francis			2016-17		ESCOBEDO, Sean		12	2015-16
	FORTUNUS, Maxime			2005-09		7	33					SHAW, Logan			2018-19		MURPHY, Darcy			2016-17
	OBERG, Evan - SAWADA, Raymond			2009-11		WILSON, Carey	JJ .			1996-97		97 ×	39				GAUTHIER, Danick GREEN, Luke	7		2016-17 2018-19
	O'NEILL, Will		10	2013-15		RUARK, Mike				1997-01		STRACHAN, Wayne	Ξ,		1996-97		,	46		
	HARSTAD, Aaron	4	4.5	2015-16	$\phi^{\prime\prime}$	SWANSON, Kevin MICHAUD, Alfie			ġ,	2001-02		STONIER, Troy YOUNG, B.J.			1999-00 2000-01		SCHULZ, David	40		2007-08
	CZUCZMAN, Kevin APPLETON, Mason			2016-17 2017-19		REDDICK, Stan				5005-03		CIPOLLA, Jason			2001-02		HOWES, Scott			2008-09
	All I ELION, MUSOII	าก		L011 10		McVICAR, Robert **.				2003-04		PRUDDEN, Josh	9		2007-08		MURRAY, Garth			2010-11
	ROY, Martin	28		1996-97		FLAHERTY, Wade OLKINUORA, Jussi	t i			2004-07 2012-13		DERLAGO, Mark BRANDT, Andy			2007-09 2009-10		HARRIS, Brant ZAJAC, Nolan			2015-16 2016-17
	FEARNS, Kent			1997-98		HUTCHINSON, Michael				2013-14		RANKIN, Evan		a i	2009-10		PEARCE, Elgin		7	2016-18
	MARTIN, Craig			1997-98		ARMIA, Joel				2014-15	1	McCUTCHEON, Mark		100	2009-10		McGINN, Tye COLLINS, Chris			2018-19 2018-19
	BOWEN, Curtis HANCOCK, Quinn			1998-99 1999-00	+8	PLESKACH, Adam CEDERHOLM, Jacob				2016-17 2017-19		TROTTER, Brock DESALVO, Dan		Alteria	2011-12 2015-17		OULLING, OIII IS	07		C010-13
	SHAPLEY, Larry			1999-00			34			. 2		HUTCHINSON, Michael		100	2017-18		FITZGERALD, Rusty	47		1999-01
	RICHARDSON, Bruce HELMER, Bryan			2000-01 2001-02		SHAPLEY, Larry	34		٠	1999-00		GRIFFITH, Seth		4	2018-19		OBSUT, Jaroslav			2002-04
	CABANA, Paul			2001-05		GREENOUGH, Nick				2001-02			40				TARDIF, Jamie			2006-07
	HELMER, Bryan			2002-03		NORRIE, Jason NIELSEN, Chris				2001-02		ENGMAN, Gustav GAJIC, Milan		٠	2005-06 2006-07		GANZAK, Mitch VIGILANTE, Mike	G_{k+1}		2007-08 2007-08
	CABANA, Paul BERNIER, Marc-Andre	2		2003-04		SMITH, Tim	40			2002-03 2003-04		GRABNER, Michael			2006-07		FITZGERALD, Zack	9.		2008-09
	ST. CROIX, Chris	. 7		2008-09		McVICAR, Robert -				2004-06		BRANDT, Andy			2010-11		WAUGH, Geoff KAUNISTO, Ray			2009-11
	NYCHOLAT, Lawrence		4	2009-10		ELLIS, Julien BOUTIN, Jonathan				2006-08		PASQUALE, Eddie LYNCH, Kevin			2011-14 2015-16		LOWRY, Adam		2012-1	2012-13 4, 2015-16
	CORMIER, Patrice	10		2011-18		LIPON, JC				2013-19		WILSON, Tyson			2015-16	- 67	STRAIT, Brian		40	2016-17
						1.9					g'	BERDIN, Mikhail			5018-19		BEAUDOIN, Charles-Da	vid 🕺		2017-19
	176				- 6	76.76					1	100								

2019-20 MEDIA GUIDE



DEGRAY, Dale ESTRADA, Kevin OBERG, Evan PAINCHAUD, Chad HILL, Jordan SCHNEIDER, Stefan	48	1996-98 2007-08 2008-09 2009-10 2009-10 2010-11	KESSY, Kale FEJES, Hunter MOSCEVSKY, Yuri GREGOIRE, Jason BRASSARD, Austen ROSLOVIC, Jack	50	3	2018-19 2018-19 2005-06 2011-13 2013-16 2016-18	ALLISON, Scott BICANEK, Radim VEILLEUX, Eric REID, Brandon BLIZNAK, Mario	55	\$ \$	1996-97 1997-98 1999-00 2002-04 2008-11		NKEWICZ, Greg IROLYUK, Alex	89 94	1996-98 1996-97
KLINGBERG, Carl LEMIEUX, Brendan KOLTSOV, Kirill LYSAK, Brett BOLDUC, Alexandre	49	2011-15 2015-18 2003-05 2005-06 2005-11	WHITE, Ryan KESA, Dan BUTENSCHON, Sven SHIROKOV, Sergei	52 34		2018-19 1999-00 2005-06 2009-11	HOLDEN, Josh ANDERSSON, Jonas	71 75.		2001-02 2010-11	er Lie ser is	*		
BUSHEE, Kyle MAXWELL, Ben EHRHARDT, Travis BROUILLETTE, Julien FRONK, Jiri DIENES, Chris		2011-12 2011-13 2013-14 2014-15 2015-16 2017-18	RIVARD, J.F.	53		1997-98	BENAZIC, Cal FEDOROV, Fedor	81		2000-01	till.	7 W	90 L	

ALL-TIME ROSTER

11	POS	GP	G	A	PTS	+/-	PIM		Years		B Cont.	POS	GP	G	Α	PTS	+/-	PIM	Years
EBISCHER, David	G	31	. 0	0	0	0	5		2011-12		BROOKBANK, Wade	RW .	72	* 0	10	10	5	297	2003-0
ITKEN, Johnathan	D	46	1	6	7	4	101	+*	2004-05 🛂	- 5	BROOKS, Brendan	RW	7	0	0.	0	-3	0.	2006-0
LBERT, John	C	283	68.	87-	155	. 5	104		2011-16		BROUILLETTE, Julien	D .	49	.7	11	18	-4	16	2014-19
LLEN, Bryan	Π.	. 75	7	19	26	4	125		2001-03		BROWN, Bobby	C.	2	Π,	Π	ď	0.	U,	1998-9
LLISON, Scott	I-W	42	-4	12	16	-6	140		1996-97		BROWN, Mike	- IW	31	7	9	16	1	155	2001-0
MADIO, Greg	D	1	Ö	0	0	. 0	4		2004-05		BROWN, Mike S.	RW	189	50	-11	31	-2	534	2005-0
IDERSON, Shawn	n	:17	. 2	7	9	-1	5		1996-97		BRULE, Steve	C.	78	21	48	69	-5	- 22	2000-0
		20				-1 5					,		1				0		
IDERSSON, Jonas	LW		5 .	6	11		16		2010-11		BRUNNSTROM, Fabian	LW		0	. 0	0 .		0	2008-0
IGELI, Darik	RW	10	1	2	3	· '-1 ,	5		2015-16		BUDAJ, Peter	G	19	0	. 0	. 0	. 0	. 0	2014-19
GELSTAD, Mel	· LW	67	.1	5	6	2	232		2000-01		BURKETT, Michael	LW.	3	0	. 0	0	l	0	1997-98
PLEBY, Ken	G	10	0	> i	1	0	6		2018-19	٠.	BURMISTROV, Alex	C	55	5	9	11	-2	24	2012-13
PLETON, Mason	RW	116	37	61	98	9	81		2017-19		BURR, Shawn	LW	18	3	٠. 5	5	2	. 6	1999-0
MIA, Joel	RW	39	5	- 11	16	3	38	10	2014-16		BURROWS, Alexandre	RW	107	21	35	56	4	164	2004-0
NIEL, Scott	LW	222	67	104	. 171	-16	233		1996-99		BUSHEE, Kyle	П	10	1	2	3	5.	6	2010-1
SENE, Dean	. D.	69	1	10	İl	8	98		2012-13		BUTENSCHON, Sven	-N	60	15	55	37	5	30	2005-0
PENLIND, Josh	RW	22	Ů.	5	5	0	26		2010-11		C .	POS	GP	G	A	PTS	+/-	PIM	Years
				23	38						CABANA, Paul	RW	5	0	1	1	1	- 4	01 02/03
T, Doug 🐴 .	C	82	15			-6	77.		2000-01										
ILD, Alex	Ğ	148	0 .	. 3	. 3	.0	10		2001-05		CALDER, Shane	, RW	1	0	. 0	- 0	. 0	.0	1999-0
	POS	ĞP	G	A	PTS	+/-	PIM		Years		CAMPBELL, Jim	С	10 .	1	3	- 4	-5	10	1999-0
KER, Jake	.D	24	. 1	2	, . 3	5	59		2015-17		CARROLL, Austin	RW	7	1	0	1	0.	21	2018-1
LEJ, Jozef	RW	55	18	24	42	2	30		5-06/07-08		CARROZZI, Chris	G	5	0	1	1 %	0	0.	2011-13
LISY, Chase	LW	73	- 21	23	44	-9	.30		2014-15		CEDERHOLM, Jacob	D.	10	0	0	0	1	4-	2017-19
UMGARTNER, Nolan		385	41	144	185	20	352	ſ	2-05/07-11		CENTOMO, Sebastien	G	12	ō	1"	1	ō	0	2005-0
YDA, Ryan	RW-	59	13	25	38	6	52		2005-06		CHAPMAN, Brian	D	447	. 23	135	158	47	725	1997-0
AUCHEMIN, Rejean	G	5	0.	0	.0	0.	0 .		2009-10		CHARTIER, Christian	, <u>p</u>	1		0	0	0	. 2	2005-0
		93	5	13	15	. 4	69		2017-19			. D	168	12	31	43	18	217	2011-1
AUDOIN, Charles-Davi	a D	6	0	13	.0 .	-5	14		1996-97		CHIAROT, Ben	C ·	13	3		43	18		
AULIEU, Corey											CHOUINARD, Marc				1				
UVILLIER, Francis	LW	52	6	7	13	4	37 -		2016-18		CHRISTENSEN, Erik	·C	6 -	2	0	5	5	0	2009-1
CK, Colton	LW	- 3	0	. 0	0	0	0	V.	2013-14		CHRISTIE, Jason	RW.	88 -	16	27	43	-4	76	1996-9
ECHEY, Tyler	, F -	5	0	0.	0	-1	2	7	2006-07		CHUBAROV, Artem	- C	19.	-7	12	19	. 8	4	2001-0
NAZIC, Cal	D	22	0	2 :	2	-1	40		2000-01		CIPOLLA, Jason	С	67	12	. 21	33	-1	58	2001-0
NEDICT, Brandon	<a td="" €<=""><td>1 '</td><td>0</td><td>0.</td><td>0 .</td><td>0 .</td><td>0</td><td></td><td>2007-08</td><td></td><td>CLARK, Kevin</td><td>RW</td><td>160</td><td>26</td><td>30</td><td>56</td><td>4</td><td>_ 117</td><td>2009-1</td>	1 '	0	0.	0 .	0 .	0		2007-08		CLARK, Kevin	RW	160	26	30	56	4	_ 117	2009-1
RDIN, Mikhail	G	. 53	Ö	. 0	0 .	0 '	-8		2018-19		CLARK, Mat	D	1	Ó	0	0	- 0	0	2009-1
RNIER, Marc-Andre	ŔW	39	1	1	2	-6	23		2005-07		CLASSEN, Greg	C	77.	11	15	- 56	-10	67	2007-0
	G	12	0	1	- 1	0	. co N		2013-14		COLE, Phil	. D	1	0	10	0 .	1	0 .	
SKOROWANY, Tyler																	4		2006-0
CANEK, Radim	D	42	- 1	7	8	-2	- 52	1	1997-98		COLES, Bruce	LW	11	1.	3	4		6	1998-9
EKSA, Kevin	D	108	15	47	62	26	267	0	13-06/07-08		COLLINS, Chris	C	9	2	0	5	3	6	2018-1
ANCHARD, Nicolas	LW	63	3	.11	. 14	-8	81		2014-15		COLLINS, Dusty 🌛	С.	107	10	3	13	-8	139	2008-1
ANCHARD, Sean	; D	7 -	0	0-	. 0	0	-4		2000-01		COMRIE, Eric	G .	183	0	. 5	5	0	2	2013-1
IGHT, Chris	RW	11	. 0	2	2	-1	. 4		2007-08		CONNAUTON, Kevin	D	73	11	.12	23	-11	51	2010-1
IZNAK, Mario	C	214	31	40	71	25	86		2008-11		CONNOR, Kyle	LW	56	28	21	49	-7	14	2016-1
OMQVIST, Axel	LW	33	1	- 4	-5	-3	4 8		2015-16		COPLEY, Randy	· LW	3	0	1	1	.0	2 -	5000-0
OUIN, Sylvain	LW	11	1	0	- 1	4	55		2003-04		COPP, Andrew	C	8	0	÷ 5	5	-1	.4	2016-1
				33			45						8 402 •			. 5 195			
HONOS, Lonny	. C.	63	18		51	0			1999-00		CORMIER, Patrice	C		96	99		. 5	616	2011-1
LDUC, Alexandre	С	533	45	62	107	55	327		2005-11		CORNELL, Mike	D	15	. 5	5	4	-4	49	2014-1
NNI, Ryan	D	.11	0,	1	1 ;	-6	33		2001-02		COULOMBE, Patrick	. D .	46	3	6	9	-9	. 55	5008-0
OTLAND, Darryl	RW	. 26	6 -	5	· 11	5	91		2008-10		CRAIG, Matt	С	11	- 1	1	5	-2	4	2005-0
UCHER, Philippe	. П	45	10.	55	32	11	39		2000-01		CRAIGHEAD, John	- RW	47	- 5	10	15	3	109	2002-0
UCK, Tyler	RW	177	26	-50	76	5	272		2001-07	4	CROWE, Calvin	LW ":	1	Ō	0	.0	ō	-17	1997-9
URDON, Luc	D	41	6	8	14	-3	68		2007-08		CRUTHERS, Ryan	F	12-	3	· 1	4	-1	11	2010-1
UTIN, Jonathan	G	1	0	n	.0	- 0	.0		2008-09		CULLEN, Mark	Ċ	56	14	25	39	17	55	2008-0
	· IW	45	10	12	25	11	54 .					-: n	14 .	0	5	28	-3	12	
WEN, Curt									1998-99		CULLITY, Patrick								2012-1
NLER, Bill	C.	187	55	134	189	14	148 -		1997-00		CYRENNE, Cory	С	91	11	28	39.	6	39	1998-0
NTON, Nick	. D .	9	0	4	4	2	. 4.		2009-10		CZUCZMAN, Kevin	D	76	9.	-53	32	-53	48	2016-1
ADY, Neil	C	. 13	1	- 5	6 -	4	8 .		1998-99		CZUY, Kelly	RW,	- 3	0	0	. 0	0	0	2005-0
ANDT, Andy	- F	. 8	0	2	. 5 -	1	0	1	2009-11		D.	POS	GP	G	Α	PTS	+/-	PIM	Years
RASSARD, Austen	RW	179	24	35	59	-23	134		2013-16		DAAVETTILA, Trent	LW	. 5	0	0.	0	Ó	<u></u>	2011-1
RATHWAITE, Fred	G	109	1	9	10	1	5		1996-98		DALY, TIM	D .	5	0 .	0	÷ 0	0	2 -	2016-1
RETON, Justin	LW	5 -	Ů.	0	0	-1	0		2015-16		DANO, Marko	. LW	57	12	50	32	-12	. 79	16-17/18
				- U								RW	57 42	- 7			-15		
REWER, Phil	.: RW	2	0		0	0	0		2016-17		D'AOUST, Alexis				5	12		50	2018-19
RIERE, Steve	G	1	0.	0	. 0	0	0		2000-01	ij.,	DARBY, Craig	, C	80	16	36	52 -	.3	44	2005-0
	G	- 29	0	1	1	- 0	. 2		2001-02	1	DARBY, Regan	·D	49	0	1	1	-9	226	2001-0
ROCHU, Martin RONSARD, Christian	G	33		۰ و	. 2	Π	6		1998-99		DARLING, Dion	П	72	Π	7	7	-1	188	2000-0

	Page 1			•														250
D Cont.	POS	GP	G	A	PTS	+/-	PIM	Years		G Cont.	POS	GP	G.	A	PTS	+/-	PIM	Years
DAVID, J.F.	D	1	0	. 1	1	0	5	2006-07		GOREN, Lee	· RW	193	80 -	91	171	34	287	2004-07
DE LEO, Chase DEGRAY, Dale	C	211 59	45 9	55 65:	107 31	-42 -3	77 58	2015-18 1996-98		GOTOVETS, Kirill GOULET, Jason	D C	57. 23	. 1	12 2	13 3	10 1	47 ° 2	2017-18 2002-03
DEKANICH, Mark	G	35	. 0	0	0:-	0	0	2012-13		GRABNER, Michael	. C	180	68	52	120	27	34	2006-10
DEMMANS, Trevor	. D.	. 4	0	. 0	0	-2	0 -	2000-01		GREEN, Josh	C	102	28	43	71	6	105	2004-06
DEMONE, James	D	55	. 1	8	9	-6	121	2005-06		GREEN, Luke	D	15	1	3	· 4	-4	10	2018-19
DENHAM, Brandon	RW	9	1	. 3	- 4	3	5	2015-16		GREENOUGH, Nick	_RW	2.	O'	0	0	0	5 -	2001-02
DERLAGO, Mark	LW	25	6	8	14	1	8	2007-09	194	GREGOIRE, Jason	· LW	104	16	16	32	-4	19	2011-13
DeSALVO, Dan DESANTIS, Jason	. · C	83 66	23 11	31	54 - 43	-15 -2	34 58	2015-17 2011-12		GRENIER, Martin GRIFFITH, Seth	D RW:	38 69	5 16	41	9 57	6 - -12	145 30	2003-04 2018-19
DESBIENS, Guillaume	RW	198	51	57	108	8	406	2008-11		GROULX, Danny	D	74	6	25	31	16	48	04-05/07-08
DICKENSON, Lou	С	3	0	0	0	-1	·. 0	2007-08		GRUMET-MORRIS, Dov	G	_ 4	0	. 0	0	0	0	2006-07
DIENES, Chris	. D	1	_0	7 0	0	0	0	2017-18		<u>H</u>	POS	<u>GP</u>	G	. A	PTS	+/-	PIM	Years
DIPENTA, Joe	D	73	5	.10	12	18	48	2004-05		HALISCHUK, Matt	LW	39	6 .	15	. 18 1	-5	6 ~ 20	2015-16
DOIG, Jason DOLLAS, Bobby	D - D	18 8	0	2	3	1-3	24 2	2005-06 2000-01		HALVERSON, Trevor HANCOCK, Quinn	· LW RW	7 22	-1	6	8	. 5	6.	1997-98 1999-00
DOULL, Doug	. LW	45	4	4	8	-5	. 184	1999-00		HANSEN, Jannik	RW	129	34	46	. 80	25	67	2006-10
DOWNEY, Aaron	RW -	2	0	o.	. 0 -	. 0	17	1996-97		HARKINS, Jansen	С	126	20	31	51	8	60	2015-19
DRIES, Danny	LW	9	· 1	5 .	3	-1	4	2011-12		HARRIS, Brant	RW	11	* 0	1	1	-3	0	2015-16
DRUKEN, Harold	С	11	. 5	9	11	-5	4 -	2001-02		HARRISON, Jay	D	18	3	5	5.,	-6	17	2015-16
DUBOIS, Eric	. D	80	8	17	25	-23	60	- 1996-97		HARSTAD, Aaron	D	31	0	4	4	-1	. 28	2014-15
DUBOIS, Jonathan	C	2.	1°	5	1 · . 2	3	0	1998-99 1997-98		HAUER, Brett	D D	322 96	58 8	193 18	251 26	17 4	. 268 58	1997-01 2001-03
DUMONT, Louis DURAND, Chris	C	3	- 0		0	-3	0	2007-08	7	HAY, Darrell								1997-98/
DUTHIE, Ryan	C	4	0	, 0	0	-5	2	1996-97		HEDBERG, Johan .	G	62	- 0	, 1	1	0	18.	00-01/03-04
E. 🚣 .	POS	GP	Ğ	Ā	PTS	+/-	PIM	Years	_	HEEREMA, Jeff	RW	80	14	31	45	9	67	2004-05
EAKINS, Dallas	D	64	,1,	. 7	8	0	68	2003-04		HELLEBUYCK, Connor	G"	88	0	1.	· 1	0	0	2014-16
EBERLE, Derek	· - D	3	0	0	0	· 1	0	1996-97		HELMER, Bryan	D .	94	13	42	55	8	151	2001-03
EDLER, Alex	D	. 51	5	55	27	. 9	28	2006-08	1	HERPERGER, Chris	С	15	- 6	6	12	-8	12 /	5005-03
EHRHARDT, Travis EIZENMAN, Oren	D	11 .	1	0	1 0	-3 -3	4 2	08-09/13-14 2008-09		HESHKA, Shaun HILL, Jordan	. D	211 120	14 1	48 15	62 · ·	36 -19	98 89	2006-09 09-10/13-17
ELDER, Brian	G ·	. 2	0	. 0	0	0	0	1997-98		HODGSON, Cody	C	52	17	13	30	-12	. 14	2010-11/2
ELLERBY, Keaton	D	41	3	13	16	-10	32	2014-15	1. 5	HOLDEN, Josh	C	68	16	17	33	-1	187	2001-02
ELLINGTON, Taylor	· D	20	5	.3	5	-5	9	2008-10		HOLLAND, Patrick	RW	21.	0	2	5	-1	6	2014-15
ELLIOTT, Jason	G	43	0	O	. 0	0	8"	1999-00		HOLLINGER, Terry	D	18	-3	10	13	-1	4	1999-00
ELLIS, Julien	G	11	.0	0	0	0	5	2006-09		HOLZAPFEL, Riley	C	29	8	7	15	7	. 8	2011-12
ENGMAN, Gustav	D	5	0	1 4	- 1	5.	. 4	2005-06		HOWDEN, Quinton	LW	58	13	· 11	24	-l	10	2016-17
ESCOBEDO, Sean ESTRADA, Kevin	D LW	10 9	1	. 1	5 2. ·	5	9	2015-16 2007-08		HOWES, Scott HUNTER, J.J.	D C	5 48	0 11	. 0 5	0 · 16	-1 -3	2 49	2008-09 2006-07
EVANS, Shawn	. D	17.	- 5	3	. 5	-8	. 4	1996-97		HUSKINS, Kent	D-	65	5	- 11	16	-4	41	2004-05
EVERBERG, Dennis	RW	11	0	1	1	-3	4	2018-19		HUTCHINSON, Michael	G	50	0	1	1	0.	5	2013-14/17-18
EZEKIEL, Norm	RW	9	0	• 0	.0	-3	23	2012-13		<u>I</u>	POS	GP ·	G	A *	PTS	+/-	PIM	Years
EZEKIEL, Norm F	RW POS	9 GP	0 G .	0 - A	.0 PTS	-3 +/-	PIM	2012-13 Years		I INTRANUOVO, Ralph	POS	GP 152	G 55	A 66	PTS 121	+/-	138	1997-99
EZEKIEL, Norm F FARKAS, Jeff	RW POS C	9 GP 39	0 G	0 - A 14	.0 PTS 25	-3 + /- -4	PIM	2012-13 Years 2002-03		I INTRANUOVO, Ralph J	LW POS	152 GP	55 G	66 A	121 PTS	+/- 12 +/-	138 PIM	1997-99 Years
EZEKIEL, Norm FARKAS, Jeff FEARNS, Kent	RW POS C D	9 GP 39 141	0 G .11 25	0 A 14 54	.0 PTS 25 .79	-3 + /- -4 14	PIM 28 104	2012-13 Years 2002-03 1996-99		I INTRANUOVO, Ralph J JACKSON, Jim	POS LW POS	152 GP	55 G	66 A	121 PTS . 0	+/- 12 +/- 2	138 PIM	1997-99 Years 2007-08
EZEKIEL, Norm F FARKAS, Jeff	RW POS C	9 GP 39	0 G	0 - A 14	.0 PTS 25	-3 + /- -4	PIM	2012-13 Years 2002-03		I INTRANUOVO, Ralph J	LW POS	152 GP	55 G	66 A	121 PTS	+/- 12 +/-	138 PIM	1997-99 Years
EZEKIEL, Norm F FARKAS, Jeff FEARNS, Kent FEDOROV, Fedor	RW POS C D	9 GP 39 141 116	0 G .11 25 35	0 A 14 54 30	.0 PTS .25 .79 .65	-3 +/- -4 14 -9	PIM 28 104 119	2012-13 Years 2002-03 1996-99 2001-04		I INTRANUOVO, Ralph J JACKSON, Jim JAFFRAY, Jason	POS LW POS D	152 GP 7 493	55 G 0 158	66 A 0 244	PTS 121 PTS 0 402	12 +/- 2 61	138 PIM 0 397	1997-99 Years 2007-08 04-09/10-15
EZEKIEL, Norm FARKAS, Jeff FEARNS, Kent FEDDROV, Fedor FEJES, Hunter	RW POS C D C LW D G	9 GP 39 141 116 42 52 5	0 G 11 25 35 3 3	0 A 14 54 30 5 15	.0 PTS 25 79 65 8 18	3 +/- 4 14 -9 5 8 0	28 104 119 8 50 0	2012-13 Years 2002-03 1996-99 2001-04 2018-19 2011-12 2001-02		I INTRANUOVO, Ralph J JACKSON, Jim JAFFRAY, Jason JENSEN, Chris JOHNSON, Craig JOKELA, Mikko	POS LW POS D LW RW RW	GP 152 GP 7 493 16 35 110	55 G 0 158 6 3 8	66 A 0 244 4 2 17	PTS 121 PTS 0 402 10 5 25	+/- 12 +/- 2 61 -4 2 -11	138 PIM 0 397 23 95 69	1997-99 Years 2007-08 04-09/10-15 1996-97 1996-98 2002-04
EZEKIEL, Norm F FARKAS, Jeff FEARNS, Kent FEDOROV, Fedor FEJES, Hunter FESTERLING, Brett FICHAUD, Eric FISTRIC, Mark	RW POS C C LW D G	9 GP 39 141 116 42 52 5 35	0 6 11 25 35 3 3 0	0 A 14 54 30 5 15 0 8	.0 PTS .25 .79 .65 .8 .18 .0	-3 +/- -4 14 -9 5 8 0	28 104 119 8 50 0 26	2012-13 Years 2002-03 1996-99 2001-04 2018-19 2011-12 2001-02 2008-09		I INTRANUOVO, Ralph J JACKSON, Jim JAFFRAY, Jason JENSEN, Chris JOHNSON, Craig JOKELA, Mikko JUTZI, Jon	POS LW POS D LW RW RW	GP 152 GP 7 493 16 35 110 6	55 G 0 158 6 3 8	A 66 A 0 244 4 2 17 0	PTS 121 PTS 0 402 .10 5 .25	+/- 12 +/- 2 61 -4 2 -11 -2	138 PIM 0 397 23 95 69 2	1997-99 Years 2007-08 04-09/10-15 1996-97 1996-98 2002-04 2015-16
EZEKIEL, Norm F FARKAS, Jeff FEARNS, Kent FEDOROV, Fedor FEJES, Hunter FESTERLING, Brett FICHAUD, Eric FISTRIC, Mark FITZGERALD, Rusty	RW POS C C C LW C G C	9 39 141 116 42 52 5 35 130	0 G 11 25 35 3 0 0 48	0 A 14 54 30 5 15 0 8 30	0 PTS 25 79 65 8 18 0 8 78	4 14 -9 5 8 0 12 6	28 104 119 8 50 0 26 66	2012-13 Years 2002-03 1996-99 2001-04 2018-19 2011-12 2001-02 2008-09 1999-01		I INTRANUOVO, Ralph J JACKSON, Jim JAFFRAY, Jason JENSEN, Chris JOHNSON, Craig JOKELA, Mikko JUTZI, Jon K	POS LW POS D LW RW RW D D POS	GP 152 GP 7 493 16 35 110 6 GP	55 G 0 158 6 3 8 0 G	A 66 A 0 244 4 2 17 0 A	PTS 121 PTS 0 402 10 5 25 0 PTS	*/- 12 */- 2 61 -4 2 -11 -2 */-	138 PIM 0 397 23 95 69 2 PIM	1997-99 Years 2007-08 04-09/10-15 1996-97 1996-98 2002-04 2015-16 Years
EZEKIEL, Norm F FARKAS, Jeff FEARNS, Kent FEDOROV, Fedor FEJES, Hunter FESTERLING, Brett FICHAUD, Eric FISTRIC, Mark FITZGERALD, Rusty FITZGERALD, Zack	RW POS C D C LW D G D C	9 GP 39 141 116 42 52 5 35 130 104	0 G 11 25 35 3 0 0 48 5	0 A 14 54 30 5 15 0 8 30 11	0 PTS 25 79 65 8 18 0 8 78	3 +/- 4 14 -9 5 8 0 12 6 7	28 104 119 8 50 0 26 66 367	2012-13 Years 2002-03 1996-99 2001-04 2018-19 2011-12 2001-02 2008-09 1999-01 2007-09		I INTRANUOVO, Ralph J JAFRAY, Jason JENSEN, Chris JOHNSON, Craig JOKELA, Mikko JUTZI, Jon K K KARIYA, Steve	POS LW POS D LW RW RW D D D LW RW	GP 152 GP 7 493 16 35 110 6 GP	55 G 0 158 6 3 8 0 G	A 66 A 0 2444 4 2 17 0 A 51	PTS 121 PTS 0 402 10 5 25 0 PTS	*/- 12 */- 2 61 -4 2 -11 -2 */5	138 PIM 0 397 23 95 69 2 PIM 66	1997-99 Years 2007-08 04-09/10-15 1996-97 1996-98 2002-04 2015-16 Years 2001-03
EZEKIEL, Norm FARKAS, Jeff FEARNS, Kent FEDOROV, Fedor FEJES, Hunter FESTERLING, Brett FICHAUD, Eric FISTRIC, Mark FITZGERALD, Rusty FITZGERALD, Zack FITZPGERALD, Acak FITZPGERALD, Chanse	RW POS C D C LW D G D C RW	9 GP 39 141 116 42 52 5 35 130 104 6	0 6 11 25 35 3 0 0 48 5	0 A 14 54 30 5 15 0 8 30 11	0 PTS 25 79 65 8 18 0 8 78 16	+/- 4 14 9 5 8 0 12 6 7	28 104 119 8 50 0 26 66 367 12	2012-13 Years 2002-03 1996-99 2001-04 2018-19 2011-12 2001-02 2008-09 1999-01 2007-09 2004-05		I INTRANUOVO, Ralph J JACKSON, Jim JAFFRAY, Jason JENSEN, Chris JOHNSON, Craig JOKELA, Mikko JUTZI, Jon K	POS LW POS D LW RW RW D D POS	GP 152 GP 7 493 16 35 110 6 GP	55 G 0 158 6 3 8 0 G	A 66 A 0 244 4 2 17 0 A	PTS 121 PTS 0 402 10 5 25 0 PTS	*/- 12 */- 2 61 -4 2 -11 -2 */-	138 PIM 0 397 23 95 69 2 PIM	1997-99 Years 2007-08 04-09/10-15 1996-97 1996-98 2002-04 2015-16 Years
EZEKIEL, Norm F FARKAS, Jeff FEARNS, Kent FEDOROV, Fedor FEJES, Hunter FESTERLING, Brett FICHAUD, Eric FISTRIC, Mark FITZGERALD, Rusty FITZGERALD, Zack	RW POS C D C LW D G D C	9 GP 39 141 116 42 52 5 35 130 104	0 G 11 25 35 3 0 0 48 5	0 A 14 54 30 5 15 0 8 30 11	0 PTS 25 79 65 8 18 0 8 78	3 +/- 4 14 -9 5 8 0 12 6 7	28 104 119 8 50 0 26 66 367	2012-13 Years 2002-03 1996-99 2001-04 2018-19 2011-12 2001-02 2008-09 1999-01 2007-09		INTRANUOVD, Ralph JACKSON, Jim JACKSON, Jim JAFFRAY, Jason JENSEN, Chris JUHNSON, Craig JOKELA, Mikko JUTZI, Jon K KARIYA, Steve KASHIYA, Steve KASHIYA, Steve KAUNISTO, Ray KAUNISTO, Ray KAUNANABH, Pat	POS LW POS LW RW D D LW LW LW RW RW RW RW RW RW RW RW RW	GP 152 GP 7 493 16 35 110 6 GP 105 16 1 206	55 G 0 158 6 3 8 0 G 39 2 0 51	A 66 A 0 244 4 2 17 0 A 51 1 0 56	PTS 121 PTS 0 402 10 5 25 0 PTS 90 3 0 107	*/- 12 */- 2 61 -4 2 -11 -2 */5 -8 -1 14	138 PIM 0 397 23 95 69 2 PIM 66 8 0 265	1997-99 Years 2007-08 04-09/10-15 1996-97 1996-97 1996-98 2002-04 2015-16 Years 2001-03 2009-10 2012-13 2001-04
EZEKIEL, Norm F FARKAS, Jeff FEARNS, Kent FEDDROV, Fedor FEJES, Hunter FESTERLING, Brett FIGHAUD, Eric FISTRIC, Mark FITZGERALD, Zack FITZGERALD, Zack FITZGERALD, Zack FITZGERALD, Tack FITZGERALD, Tack FITZGERALD, Tack	RW POS C D C LW D G D C LW D C LW D C D RW G LW D	9 GP 39 141 116 42 52 5 35 130 104 6 117 5 75	0 6 11 25 35 3 0 0 48 5 0 0 1 12	0 A 14 54 30 5 15 0 8 30 11 0 8 0 34	0 PTS 25 79 65 8 18 0 8 78 16 0 8 1 46	-3 +/- -4 14 -9 5 8 0 12 6 7 0 0 -1 1	28 104 119 8 50 0 26 66 367 12 12 7 35	2012-13 Years 2002-03 1996-99 2001-04 2018-19 2011-12 2001-02 2008-09 1999-01 2007-09 2004-05 2004-07 2016-17 2010-12/17-18		I INTRANUOVO, Ralph J JACKSON, Jim JAFKAY, Jason JENSEN, Chris JOHNSON, Craig JOKELA, Mikko JUTZI, Jon K KARIYA, Steve KASHIRSKY, Nikita KAUNISTO, Ray KAVANAGH, Pat KEANE, Mike	POS LW POS LW RW RW D D POS LW LW LW RW RW	GP 152 GP 7 493 16 35 110 6 GP 105 16 1 206 365	55 G 0 158 6 3 8 0 G 39 2 0 51 36	A 66 A 0 2444 4 2 17 0 A 51 1 0 56 78	PTS 121 PTS 0 402 10 5 25 0 PTS 90 3 0 107 114	*/- 12 */- 2 61 -4 2 -11 -2 */5 -8 -1 14 6	138 PIM 0 397 23 95 69 2 PIM 66 8 0 265 244	1997-99 Years 2007-08 04-09/10-15 1996-97 1996-98 2002-04 2015-16 Years 2001-03 2009-10 2012-13 2001-04 2005-10
EZEKIEL, Norm F FARKAS, Jeff FEARNS, Kent FEDDROV, Fedor FEJES, Hunter FESTERLING, Brett FICHAUD, Eric FISTRIC, Mark FITZSERALO, Rusty FITZSERALO, Zack FITZPATRICK, Chanse FLAHERTY, Wade FLICK, ROB FLOOD, Mark FORNEY, Michael	RW POS C D C LW D G D C LW D LW D LW	9 GP 39 141 116 42 52 5 35 130 104 6 117 5 75 3	0 G 11 25 35 3 0 48 5 0 1 12	0 A 14 54 30 5 15 0 8 30 11 0 8 0 34	0 PTS 25 79 65 8 18 0 8 78 16 0 8 1 46 0	-3 +/- -4 14 -9 5 8 0 12 6 7 0 0 -1 1 -1	28 104 119 8 50 0 26 66 367 12 12 7 35 0	2012-13 Years 2002-03 1996-99 2001-04 2018-19 2011-12 2001-02 2008-09 1999-01 2007-09 2004-05 2004-07 2016-17 2010-12/17-18 2011-12		INTRANUOVD, Ralph JACKSON, Jim JACKSON, Jim JAFFRAY, Jason JENSEN, Chris JUTZI, Jon K KARIYA, Steve KASHIRSKY, Nikita KAUNISTO, Ray KAWANAGH, Pat KEANE, Mike KEETE, Adam	POS LW POS D LW RW RW D D LW RW	GP 152 GP 7 493 16 35 110 6 GP 105 16 1 206 365 53	55 G 0 158 6 3 8 0 G 51 36 5	A 66 A 0 2444 4 2 17 0 A 51 1 0 56 78 4	PTS 121 PTS 0 402 10 5 25 0 PTS 90 3 0 107 114 9	+/- 12 +/- 2 61 -4 2 -11 -2 +/5 -8 -1 14 6 2	138 PIM 0 397 23 95 69 2 PIM 66 8 0 265 244 249	1997-99 Years 2007-08 04-09/10-15 1996-97 1996-98 2002-04 2015-16 Years 2001-03 2009-10 2012-13 2001-04 2005-10 2005-07
EZEKIEL, Norm F FARKAS, Jeff FEARNS, Kent FEDOROV, Fedor FEJES, Hunter FESTERLINS, Brett FICHAUD, Eric FISTRIC, Mark FITZEBRALD, Rusty FITZEBRALD, Azak FITZPATRICK, Chanse FLAHERTY, Wade FLICK, ROB FLOOD, Mark FORNEY, Michael FORTUNUS, Maxime	RW POS C D C LW D G C C D RW G LW D LW D	9 GP 39 141 116 42 5 35 130 104 6 117 5 75 3 271	0 G G 111 255 35 3 3 3 0 0 488 5 0 0 1 1 12 0 20	0 A 14 54 30 5 15 0 8 30 11 0 8 0 34 0 53	0 PTS 25 79 65 8 18 0 8 78 16 0 8 1 46 0 73	-3 +/- -4 14 -9 5 8 0 12 6 7 0 0 -1 1 -1 29	28 104 119 8 50 0 26 66 367 12 12 7 35 0 146	2012-13 Years 2002-03 1996-99 2001-04 2018-19 2011-12 2001-02 2008-09 1999-01 2007-09 2004-05 2004-07 2016-17 2010-12/17-18 2005-09		INTRANUOVO, Ralph JACKSON, Jim JAFFRAY, Jason JENSEN, Chris JOHNSON, Craig JOKELA, Mikko JUTZI, Jon K KARIYA, Steve KASHIRSKY, Nikita KAUNISTO, Ray KAUNASH, Pat KEANE, Mike KEEFE, Adam KELLY, Matt	POS LW POS D LW RW RW D D POS LW LW LW RW RW RW RW RW D	GP 152 GP 7 493 16 35 110 6 GP 105 16 1 206 365 53 10	55 6 0 158 6 3 8 0 G 39 2 0 51 36 5 0	A 66 A 0 244 4 2 17 0 A 51 1 0 56 78 4 1	PTS 121 PTS 0 402 10 5 25 0 PTS 90 3 0 107 114 9	*/- 12 */- 2 61 -4 2 -11 -2 */5 -8 -1 14 6 2 1	138 PIM 0 397 23 95 69 2 PIM 66 8 0 265 244 249 2	1997-99 Years 2007-08 04-09/10-15 1996-97 1996-98 2002-04 2015-16 Years 2001-03 2009-10 2012-13 2001-04 2005-107 2005-07
EZEKIEL, Norm F FARKAS, Jeff FEARNS, Kent FEDDROY, Fedor FEJES, Hunter FESTERLING, Brett FICHAUD, Eric FISTRIC, Mark FITZSERALD, Rusty FITZSERALD, Zack FITZPATRICK, Chanse FLAHERTY, Wade FLICK, ROB FLOOD, Mark FORNEY, Michael FORTUNUS, Maxime FOX, Jordan	RW POS C D C LW D G C C D C LW D C C D RW D LW D C C	9 GP 39 141 116 42 52 5 35 130 104 6 117 5 75 3 271 5	0 G 111 255 35 3 3 0 0 488 5 0 0 1 12 0 20 0 0	0 A 14 54 30 5 15 0 8 30 11 0 8 0 34 0 53 1	0 PTS 25 79 65 8 18 0 8 78 16 0 8 1 46 0 73 1	**************************************	28 104 119 8 50 0 26 66 66 367 12 12 7 35 0 146 0	2012-13 Years 2002-03 1996-99 2001-04 2018-19 2011-12 2001-02 2008-09 1999-01 2004-05 2004-07 2016-17 2010-12/17-18 2011-12 2005-09 2008-09		INTRANUOVD, Ralph JACKSON, Jim JACKSON, Jim JAFRRAY, Jason JENSEN, Chris JOHNSON, Craig JOKELA, Mikko JUTZI, Jon K KARIYA, Steve KASHIRSKY, Nikita KAUNISTO, Ray KAVANABH, Pat KEANE, Mike KEEFE, Adam KELLY, Matt KELLY, Matt	POS LW POS D LW RW D D POS LW LW LW RW RW C C	GP 152 GP 7 493 16 35 110 6 GP 105 16 1 206 365 53 10 3	55 G 0 158 6 3 8 0 G 39 2 0 51 36 5 0	A 66 A 0 2444 4 2 17 0 A 51 1 0 56 78 4 1 2	PTS 121 PTS 0 402 10 5 25 0 PTS 90 3 0 107 114 9 1 2	*/- 12 */- 2 61 -4 2 -11 -2 */- 5 -8 -1 14 6 2 1 -1	138 PIM 0 397 23 95 69 2 PIM 66 8 0 265 244 249 2	1997-99 Vears 2007-08 04-09/10-15 1996-97 1996-98 2002-04 2015-16 Vears 2001-03 2009-10 2012-13 2001-04 2005-07 2005-08
EZEKIEL, Norm F FARKAS, Jeff FEARNS, Kent FEDDROV, Fedor FEJES, Hunter FESTERLINS, Brett FICHAUD, Eric FISTRIC, Mark FITZGERALD, Rusty FITZGERALD, Zack FITZFATRICK, Chanse FLAHERTY, Wade FLICK, ROB FLOOD, Mark FORNEY, Michael FORTUNUS, Maxime FOX, Jordan FRASER, Matt	RW POS C D C LW D G D RW G LW D LW D C LW	9 GP 39 141 116 42 52 5 35 130 104 6 117 5 75 3 271 5 44	0 G 111 255 35 3 3 0 0 488 5 0 0 1 122 0 0 5 5	0 A 14 54 30 5 15 0 8 30 11 0 8 0 34 0 53 1	0 PTS 25 79 65 8 18 0 8 78 16 0 8 1 46 0 73 1 14	3 +/- 4 14 9 5 8 0 12 6 7 0 0 -1 1 -1 29 -1 -5	28 104 119 8 50 0 26 66 66 367 12 12 7 35 0 146 0 4	2012-13 Years 2002-03 1996-99 2001-04 2018-19 2011-12 2001-02 2008-09 1999-01 2007-09 2004-07 2016-17 2010-12/17-18 2011-12 2005-09 2008-09 2015-16		INTRANUOVD, Ralph J JACKSON, Jim JAFFRAY, Jason JENSEN, Chris JOHNSON, Craig JOKELA, Mikko JUTZI, Jon K KARIYA, Steve KASHIRSKY, Nikita KANINISTO, Ray KAVANAGH, Pat KEANE, Mike KELIY, Matt KELIY, Matt KELIMA, Scott KENNEDY, Sheldon	POS LW POS D LW RW D D POS LW LW RW RW RW C RW	GP 152 GP 7 493 16 35 110 6 GP 105 16 206 365 53 10 3	55 6 0 158 6 3 8 0 G 39 2 0 51 36 5 0	A 66 A 0 244 4 2 17 0 A 51 1 0 56 78 4 1	PTS 121 PTS 0 402 10 5 25 0 PTS 90 3 0 107 114 9 1 2 14	*/- 12 */- 2 61 -4 2 -11 -2 */5 -8 -1 14 6 2 1 -1 -7	138 PIM 0 397 23 95 69 2 PIM 66 8 0 265 244 249 2	1997-99 Years 2007-08 04-09/10-15 1996-97 1996-98 2002-04 2015-16 Years 2001-03 2009-10 2012-13 2001-04 2005-107 2005-07
EZEKIEL, Norm F FARKAS, Jeff FEARNS, Kent FEDDROY, Fedor FEJES, Hunter FESTERLING, Brett FICHAUD, Eric FISTRIC, Mark FITZSERALD, Rusty FITZSERALD, Zack FITZPATRICK, Chanse FLAHERTY, Wade FLICK, ROB FLOOD, Mark FORNEY, Michael FORTUNUS, Maxime FOX, Jordan	RW POS C D C LW D G C C D C LW D C C D RW D LW D C C	9 GP 39 141 116 42 52 5 35 130 104 6 117 5 75 3 271 5	0 G 111 255 35 3 3 0 0 488 5 0 0 1 12 0 20 0 0	0 A 14 54 30 5 15 0 8 30 11 0 8 0 34 0 53 1 9 13	0 PTS 25 79 65 8 18 0 8 78 16 0 8 1 46 0 73 1	**************************************	28 104 119 8 50 0 26 66 367 12 12 7 35 0 146 0	2012-13 Years 2002-03 1996-99 2001-04 2018-19 2011-12 2001-02 2008-09 1999-01 2004-05 2004-07 2016-17 2010-12/17-18 2011-12 2005-09 2008-09		INTRANUOVD, Ralph JACKSON, Jim JACKSON, Jim JAFRRAY, Jason JENSEN, Chris JOHNSON, Craig JOKELA, Mikko JUTZI, Jon K KARIYA, Steve KASHIRSKY, Nikita KAUNISTO, Ray KAVANABH, Pat KEANE, Mike KEEFE, Adam KELLY, Matt KELLY, Matt	POS LW POS D LW RW D D POS LW LW LW RW RW C C	GP 152 GP 7 493 16 35 110 6 GP 105 16 1 206 365 53 10 3	55 G 0 158 6 3 8 0 G 39 2 0 51 36 5 0 7	A 66 A 0 2444 4 2 17 0 A 51 1 0 556 78 4 1 2 7	PTS 121 PTS 0 402 10 5 25 0 PTS 90 3 0 107 114 9 1 2	*/- 12 */- 2 61 -4 2 -11 -2 */- 5 -8 -1 14 6 2 1 -1	138 PIM 0 397 23 95 69 2 PIM 66 8 0 265 244 249 2 2 14	1997-99 Years 2007-08 04-09/10-15 1996-97 1996-98 2002-04 2015-16 Years 2001-03 2009-10 2012-13 2001-04 2005-07 2005-07 2005-06 1998-99
EZEKIEL, Norm F FARKAS, Jeff FEARNS, Kent FEDOROV, Fedor FEJES, Hunter FESTERLINS, Brett FICHAUD, Fric FISTRIC, Mark FITZEGRALD, Rusty FITZEGRALD, Zeck FITZPATRICK, Chanse FLAHERTY, Wade FLICK, ROB FLOOD, Mark FORNEY, Michael FORTUNUS, Maxime FOX, Jordan FRASER, Matt FREDERICK, Joe	RW POS C D C LW D C D RW G LW D LW D C LW RW	9 GP 39 141 116 42 52 5 35 130 104 6 117 5 75 3 271 5 44 45	0 G 111 255 35 3 3 3 0 0 0 488 5 0 0 1 12 0 0 5 5 20	0 A 14 54 30 5 15 0 8 30 11 0 8 0 34 0 53 1 9 13	0 PTS 25 79 65 8 18 0 8 78 16 0 8 1 46 0 73 1 14 33	3 +/- 4 14 -9 5 8 0 12 6 7 0 0 -1 1 -1 29 -1 -5 12	28 104 119 8 50 0 26 66 367 12 12 7 35 0 146 0 4	2012-13		INTRANUOVD, Ralph J JACKSON, Jim JAFFRAY, Jason JENSEN, Chris JOHNSON, Craig JOKELA, Mikko JUTZI, Jon K KARIYA, Steve KASHIRSKY, Nikita KANIYSTO, Ray KAVANAGH, Pat KEANE, Mike KELM, Soott KENDEDY, Sheldon KERDILES, Nic KESA, Dan KESJ, Dan	POS LW POS D LW RW RW D D POS LW LW RW RW C RW RW RW RW RW RW RW LW RW RW RW RW RW LW RW RW LW RW RW RW RW RW LW RW RW RW RW RW LW RW RW RW LW RW RW RW RW LW RW RW RW RW RW RW RW LW RW RW RW RW LW LW RW RW RW LW LW RW RW RW LW LW RW RW RW RW LW LW LW RW RW RW RW RW RW LW LW LW RW RW RW RW LW LW LW RW RW RW RW RW RW RW LW LW LW RW RW RW RW RW RW LW LW LW RW RW RW RW RW RW RW LW LW LW RW RW RW RW RW RW LW LW LW RW RW RW RW RW LW LW LW RW LW LW RW RW RW RW RW RW LW LW RW	7 493 16 35 110 6 GP 105 53 10 365 53 10 3 24 3	55 6 0 158 6 3 8 0 6 3 9 2 0 51 36 5 0 0 7	A 66 A 0 2444 4 2 17 0 A A 51 1 0 566 78 4 1 2 7 1	PTS 121 PTS 0 402 10 5 25 0 PTS 90 3 0 107 114 9 1 2 14 1	+/- 12 +/- 2 61 -4 2 11 -2 +/- 5 -8 -1 14 6 2 1 -1 -7 1	138 PIM 0 397 23 95 69 2 PIM 66 8 0 265 244 249 2 2 14 4	1987-99 Years 2007-08 04-09/10-15 1996-97 1996-97 1996-98 2002-04 2015-16 Years 2001-03 2009-10 2012-13 2001-04 2005-07 2005-08 2005-08 2005-08 2005-08 2005-08 2005-08 2005-08 2005-08 2005-08 2005-08 2005-08 2005-08
EZEKIEL, Norm F FARKAS, Jeff FEARNS, Kent FEDDROY, Fedor FEJDES, Hunter FESTERLING, Brett FICHAUD, Eric FISTRIC, Mark FITZEFRALD, Rusty FITZEFRALD, Zack FITZPATRICK, Chanse FLAHERTY, Wade FLICK, ROB FLOOD, Mark FORNEY, Michael FORTUNUS, Maxime FOX, Jordan FRASER, Matt FREDREICK, Joe FREDHEICK, Joe FREDHEIM, Krie FREIBERGS, Ralfs FRADNK, Jiri	RW POS C D C C LW D G C C C C C C C C C C C C C C C C C C	9 GP 39 141 116 42 5 5 5 35 100 6 117 5 75 3 271 5 44 45 108 5 34	0 G 11 25 35 35 3 0 0 488 5 0 0 1 12 20 0 5 20 3 0 6	0 A 144 544 300 5 5 15 0 0 8 8 300 111 0 0 8 8 0 344 0 13 13 9 9 13 2 2 2	0 PTS 25 79 65 8 18 0 8 16 0 8 1 46 0 73 1 144 33 12 8	3 +/- 44 14 9 5 8 0 12 6 6 7 0 0 -1 1 -1 29 -1 5 12 2 -1 1	28 104 119 8 50 0 266 666 367 12 12 7 35 0 146 0 4 555 91 2 8	2012-13		INTRANUOVD, Ralph JACKSON, Jim JAFKRAY, Jason JENSEN, Chris JONNSON, Craig JONNSON, Craig JOKELA, Mikko JUTZI, Jon K KANIRSKY, Nikita KASHIRSKY, Nikita KENELE, Adam KELIY, Matt KENLED, Sheldon KENDLES, Nic KERDLES, Nic KERDLES, Nic KERDLES, Nic KESLER, Byan KESSEY, Kale	POS LW POS D LW RW RW D D POS LW LW RW RW RW RW C C LW C LW C LW C LW	152 GP 152 GP 152 GP 493 16 35 110 6 GP 105 16 365 53 10 3 24 3 80 111 18 18	55 G 0 158 6 3 8 0 G G 5 1 36 5 0 0 0 7 7 0 16 33 0 0 0 0 0 0 0 0 0 0 0 0 0 0 0 0 0 0	66 A 0 2444 4 2 17 0 A 51 1 0 566 78 4 1 2 7 1 31 355 1	PTS 121 0 402 10 5 25 0 PTS 90 3 0 107 1114 9 1 2 14 47 68 1	+/- 12 +/- 2 61 -4 2 -11 -2 +/5 -8 -1 14 6 2 1 -1 -7 1 -10 18 -2	138 PIM 0 397 23 395 69 2 PIM 666 8 0 265 2444 249 2 2 14 4 48 134 21	1987-99 Vears 2007-08 04-09/10-15 1996-97 1996-98 2002-04 2015-16 Vears 2001-03 2009-10 2012-13 2001-04 2005-07 2005-06 1998-99 2018-19 1999-01 2003-05 2018-19
EZEKIEL, Norm F FARKAS, Jeff FEARNS, Kent FEDDROV, Fedor FEJES, Hunter FESTERLING, Brett FICHAUD, Eric FISTRIC, Mark FITZGERALD, Rusty FITZGERALD, Azak FITZFATRICK, Chanse FLAHERTY, Wade FLICK, ROB FLODD, Mark FORNEY, Michael FORTUNUS, Maxime FOX, Jordan FRASER, Matt FREDERICK, Joe FREDHEIM, Krie FREDEEIM, Krie FREDEEIM, Krie	RW POS C LW C C LW C C C C LW C C C C C C C C	9 GP 39 141 116 42 52 5 35 130 104 6 117 5 75 3 271 5 444 45 5 108 108 109 109 109 109 109 109 109 109	0 G 111 255 353 3 3 0 0 488 5 0 0 1 122 0 0 5 200 3 0 6 6 1	0 A 14 54 30 5 5 15 0 0 8 8 30 11 0 0 53 1 9 13 9 2	0 PTS 25 79 65 8 18 0 8 78 16 0 73 1 14 33 12 2 8 7	3 +/- 4 14 9 5 8 0 12 6 7 0 0 1 1 1 29 1 5 12 2 1 1 4	28 104 119 8 50 0 26 66 66 367 12 12 7 35 0 146 0 4 55 91 2 8 14	2012-13 Vears 2002-03 1996-99 2001-04 2018-18 2011-12 2000-09 2000-09 2000-05 2000-07 2016-17-18 2010-12/17-12 2005-09 2005-16 1997-98 2019-16 2019-15 2011-15 2011-15 2010-10		INTRANUOVD, Ralph JACKSDN, Jim JACKSDN, Jim JAFFRAY, Jason JENSEN, Chris JJOHEN, Chris JJOHEN, Chris JUTZI, Jon K KARIYA, Steve KASHIRSKY, Nikita KAUNISTO, Ray KAVANABH, Pat KEANE, Mike KEENE, Made KEELY, Matt KELMAN, Scott KENNEDY, Sheldon KERDLES, Nic KESA, Dan KESLER, Ryan KESLER, Ryan KESLER, Ryan KESLER, Ryan	POS LW POS D LW RW RW D D D LW RW RW C LW LW LW RW RW RW C LW	52 6P 152 6P 7 493 16 35 110 6 6P 105 16 1 206 365 53 10 3 24 3 80 111 18 272	55 G 0 158 6 3 8 0 G G 5 1 36 5 0 0 1 16 3 3 3 0 3 3 0 3 3 0	66 A 0 0 2444 4 2 17 0 A 51 1 0 566 78 4 1 2 2 7 1 31 35 1 1111	PTS 121 PTS 0 402 10 5 25 0 PTS 90 3 0 107 114 9 1 2 14 1 47 68 1 141	+/- 12 +/- 2 61 -4 2 -11 -2 -5 -8 -1 14 6 2 1 -1 -7 1 -10 18 -2 -45	138 PIM 0 397 23 95 69 2 PIM 66 8 0 265 2444 249 2 2 14 4 48 134 21 134	1897-99 Years 2007-08 04-09/10-15 1996-97 1996-97 1996-98 2002-04 2015-16 Years 2001-03 2009-10 2012-13 2001-04 2005-10 2005-06 1988-99 2018-19 1999-01 2003-05 2018-19 2003-05 2018-19
EZEKIEL, Norm F FARKAS, Jeff FEARNS, Kent FEDOROV, Fedor FEJES, Hunter FESTERLINS, Brett FICHAUD, Eric FISTRIC, Mark FITZEBRALD, 7ack FORNEY, Michael FORTUNUS, Maxime FOX, Jordan FRASER, Matt FREDERICK, Joe FREDHEIM, Kris FREDERICS, Raifs FRONK, Jiri FUNK, Michael G G	RW POS C	9 GP 39 141 116 42 52 5 5 130 104 6 117 5 75 3 271 5 444 45 108 5 9 9 9 9 9 9 9 9 9 9 9 9 9	0 G 111 25 35 3 3 3 0 0 488 5 0 0 1 12 20 0 5 20 6 6 1 G	0 A 144 544 300 5 15 15 15 10 0 8 8 0 11 1 1 1 1 1 1 1 1 1 1 1 1 1	0 PTS 25 79 65 8 18 0 8 78 16 0 73 1 14 33 12 2 8 7 PTS	3 +/- 4 14 9 5 8 0 12 6 7 0 0 1 1 1 29 1 5 12 2 1 1 4 4-4/-	28 104 119 8 50 0 26 66 367 12 12 12 7 7 35 0 146 0 4 55 91 2 8 14 PIM	2012-13		INTRANUOVD, Ralph JACKSON, Jim JACKSON, Jim JAFFRAY, Jason JENSEN, Chris JUHNSON, Craig JOKELA, Mikko JUTZI, Jon K KARIYA, Steve KASHIRSKY, Nikita KAUNISTO, Ray KAVANAGH, Pat KEANE, Mike KEEME, Mike KEEME, Mike KEHEM, Soott KEEME, Mike KELIY, Matt KELMAN, Soott KENNEOV, Sheldon KERDILES, Nic KESA, Dan KESSK, Kale KICHTON, Brenden KIMBLE, Darin	POS LW POS D LW RW RW D D POS LW LW LW LW LW LW C C C RW LW C LW RW RW RW C LW RW	152 162 163 164 165 165 165 166	55 G O O O O O O O O O O O O O O O O O O	66 A 0 2444 4 2 17 0 A 51 1 0 566 78 4 1 2 7 1 31 355 1 111 4	PTS 121 PTS 0 402 10 5 25 0 PTS 90 3 0 107 114 9 1 1 47 68 1 141 7	+/- 12 +/- 2 61 -4 2 -11 -2 -5 -8 -1 -14 -6 2 1 -1 -7 -1 -10 18 -2 -45 -9	138 PIM 0 397 23 955 69 2 PIM 666 8 0 0565 2444 249 2 2 14 48 134 21 134 115	1987-99 Years 2007-08 04-09/10-15 1996-97 1996-98 2002-04 2015-16 Years 2001-03 2009-10 2012-13 2001-04 2005-10 2005-07 2005-08 2005-08 2018-19 1999-01 2003-05 2018-19 2013-17 1998-97
EZEKIEL, Norm F FARKAS, Jeff FEARNS, Kent FEDDROV, Fedor FEJES, Hunter FESTERLING, Brett FICHAUD, Eric FISTRIC, Mark FITZSFRALD, Rusty FITZGERALD, Zack FITZFATRICK, Chanse FLAHERTY, Wade FLOOD, Mark FORNEY, Michael FORTUNUS, Maxime FOX, Jordan FRASER, Matt FREDERICK, Joe FREDHEIM, Kris FREDERICK, Joe FREDNEL, Jir FRONK, JIR FRO	RW POS C LW D C C LW D C C LW D C C LW C C LW C C C LW C C C LW RW D C C LW RW D C C LW RW D C C C C C C C C C C C C C C C C C C	9 39 141 116 42 52 5 35 130 104 6 117 5 75 3 271 15 44 45 108 5 344 45 108 5 109 109 109 109 109 109 109 109	0 G 111 255 355 3 3 0 0 0 488 5 5 0 0 0 1 12 0 0 5 200 3 3 0 6 1 G 255 255 255 255 255 255 255 255 255 255	0 A A 144 544 30 5 5 15 5 15 0 0 8 8 30 11 0 0 344 0 13 3 2 2 6 A A 33 3 3 1	0 PTS 255 8 18 0 8 78 16 60 8 1 46 0 0 73 73 1 144 33 12 2 8 7 PTS 58	3 +/- 44 149 5 8 0 0 12 6 6 7 0 0 0 1 1 1 2 9 1 1 5 12 2 1 1 4 4 -/- 13	28 104 119 8 50 0 26 66 367 12 12 12 7 35 0 146 0 4 4 555 91 2 8 14 PIM 32	2012-13 Years Years 2002-03 1986-99 2001-19 2011-19 2011-19 2007-09 2004-07 2016-17 2011-12 2005-09 2015-16 1997-98 2015-16 1997-98 2015-17 2009-10 Years 2011-17 Years		INTRANUOVD, Ralph JACKSON, Jim JACKSON, Jim JAFFRAY, Jason JENSEN, Chris JOHNSON, Craig JOHNSON, Craig JOKELA, Mikko JUTZI, Jon K KARIYA, Steve KASHIRSKY, Nikita KAONISTO, Ray KAYANABH, Pat KEANE, Mike KEEFE, Adam KELIY, Matt KENNE, Soott KENNEOV, Sheldon KEENED, Sheldon KESSEN, Rale KICHTON, Brenden KIMBLE, Darin	POS LW POS D LW RW RW D D POS LW LW LW LW LW LW LW C C RW LW C LW RW RW C LW	152 GP 152 GP 152 GP 7 493 16 35 110 6 GP 105 16 365 53 10 3 24 3 80 111 18 272 39 270 270 152 1	55 6 0 158 6 3 8 8 0 6 5 5 0 0 158 5 0 0 158 6 5 0 0 158 6 5 0 0 16 6 33 0 0 16 6 33 100 100 100 100 100 100 100 100 100	A 666 A 0 2444 4 2 17 0 A 51 1 0 566 78 4 1 2 7 1 31 35 1 1111 4 94	PTS 121 PTS 0 402 10 5 25 0 PTS 90 107 114 9 1 1 47 68 1 141 7 194	+/- 12 +/- 2 61 -4 2 -11 -2 -5 -8 -1 -14 -6 2 1 -1 -7 -7 -1 -10 -18 -2 -45 -9 -10	138 PIM 0 397 23 95 69 2 PIM 0 0 265 244 249 2 14 48 134 21 134 115 117	1987-99 Vears 2007-08 04-09/10-15 1996-97 1996-98 2002-04 2015-16 Vears 2001-03 2009-10 2012-13 2001-04 2005-06 2005-06 1998-99 2018-19 1999-01 2003-05 2016-19 2013-17 1996-97 19-06/11-13
EZEKIEL, Norm F FARKAS, Jeff FEARNS, Kent FEDDROV, Fedor FEJES, Hunter FESTERLINS, Brett FICHAUD, Eric FISTRIC, Mark FITZGERALD, Rusty FITZGERALD, Zack FITZFATRICK, Chanse FLAHERTY, Wade FLICK, ROB FLOOD, Mark FORNEY, Michael FORTUNUS, Mexime FOX, Jordan FRASER, Matt FREDERICK, Joe FREDHEIM, Kris FREIBERGS, Ralfs FRONK, Jiri FUNK, Michael G GAGNON, Jaron GAJIC, Milan	RW POS C C LW D C C LW C C C C C C C C C C C C C C C C	9 39 141 116 42 52 5 35 130 104 6 117 5 75 3 271 15 44 45 108 5 344 45 108 5 109 109 109 109 109 109 109 109	0 G 11 255 35 3 3 3 0 0 48 5 5 0 0 1 12 0 0 5 20 3 3 0 6 1 G 5 5 5 5	0 A A 144 544 30 55 155 0 0 8 8 30 11 0 0 344 0 0 53 1 9 2 2 6 A A 333 8 8	0 PTS 255 80 180 0 88 788 160 0 0 88 1 446 0 0 73 1 144 33 12 2 88 7 PTS 588 13	3 +/- 44 149 5 8 0 0 12 6 6 7 0 0 0 -1 1 -1 29 -1 -5 12 2 -1 1 4 +/- 13 0 0	28 104 119 8 50 0 26 666 367 12 7 35 0 146 0 4 551 91 2 8 8 14 PIM	2012-13 Years 2002-03 1996-99 2001-04 2018-18 2011-12 2008-09 1398-01 2007-09 2004-05 2004-07 2016-17 2010-12/17-18 2005-09 2004-05 2015-16 1997-98 2014-15 2015-17 2008-19 2008-08		I INTRANUOVD, Ralph J JACKSON, Jim JAFFRAY, Jason JENSEN, Chris JOHNSON, Craig JOKELA, Mikko JUTZI, Jon K KARIYA, Steve KASHIRSKY, Nikta KAUNISTO, Ray KAVANABH, Pat KEANE, Mike KEHEA, Mike KEETE, Adam KELIY, Matt KELMAN, Scott KENNEDY, Sheldon KERDILES, Nic KESA, Dan KESGER, Ryan KESSK, Kale KICHTON, Brenden KIMBLE, Darin	POS LW RW RW D D D POS LW RW RW RW C C RW C LW C C RW C C C RW C C C C C C C C C C C	152 162 163 164 165 165 165 166	55 6 0 158 6 3 8 8 0 6 5 5 0 0 16 33 0 30 30 0 0 0 0 0 0 0 0 0 0 0 0 0 0	A 666 A 0 2444 4 2 17 0 A 51 1 0 566 78 4 1 2 2 7 1 31 355 1 1111 4 94 1	PTS 121 PTS 0 402 10 5 25 0 PTS 90 3 0 107 114 9 1 1 47 68 1 141 7	+/- 12 +/- 2 61 -4 2 -11 -2 -5 -8 -1 -14 -6 2 1 -1 -7 -1 -10 18 -2 -45 -9	138 PIM 0 397 23 95 69 2 PIM 666 8 0 265 2444 249 2 2 14 4 48 134 21 134 115	1987-99 Years 2007-08 04-09/10-15 1996-97 1996-98 2002-04 2015-16 Years 2001-03 2009-10 2012-13 2001-04 2005-10 2005-07 2005-08 2005-08 2018-19 1999-01 2003-05 2018-19 2013-17 1998-97
EZEKIEL, Norm F FARKAS, Jeff FEARNS, Kent FEDDROV, Fedor FEJES, Hunter FESTERLING, Brett FICHAUD, Eric FISTRIC, Mark FITZSFRALD, Rusty FITZGERALD, Zack FITZFATRICK, Chanse FLAHERTY, Wade FLOOD, Mark FORNEY, Michael FORTUNUS, Maxime FOX, Jordan FRASER, Matt FREDERICK, Joe FREDHEIM, Kris FREDERICK, Joe FREDNEL, Jir FRONK, JIR FRO	RW POS C LW D C C LW D C C LW D C C LW C C LW C C C LW C C C LW RW D C C LW RW D C C LW RW D C C C C C C C C C C C C C C C C C C	9 39 141 116 42 52 5 35 130 104 6 117 5 75 3 271 15 44 45 108 5 344 45 108 5 109 109 109 109 109 109 109 109	0 G 111 255 355 3 3 0 0 0 488 5 5 0 0 0 1 12 0 0 5 200 3 3 0 6 1 G 255 255 255 255 255 255 255 255 255 255	0 A A 144 544 30 5 5 15 5 15 0 0 8 8 30 11 0 0 344 0 13 3 2 2 6 A A 33 3 3 1	0 PTS 255 8 18 0 8 78 16 60 8 1 46 0 0 73 73 1 144 33 12 2 8 7 PTS 58	3 +/- 44 149 5 8 0 0 12 6 6 7 0 0 0 1 1 1 2 9 1 1 5 12 2 1 1 4 4 -/- 13	28 104 119 8 50 0 26 66 367 12 12 12 7 35 0 146 0 4 4 555 91 2 8 14 PIM 32	2012-13 Years Years 2002-03 1986-99 2001-19 2011-19 2011-19 2007-09 2004-07 2016-17 2011-12 2005-09 2015-16 1997-98 2015-16 1997-98 2015-17 2009-10 Years 2011-17 Years		INTRANUOVD, Ralph JACKSON, Jim JACKSON, Jim JAFFRAY, Jason JENSEN, Chris JOHNSON, Craig JOHNSON, Craig JOKELA, Mikko JUTZI, Jon K KARIYA, Steve KASHIRSKY, Nikita KAONISTO, Ray KAYANABH, Pat KEANE, Mike KEEFE, Adam KELIY, Matt KENNE, Soott KENNEOV, Sheldon KEENED, Sheldon KESSEN, Rale KICHTON, Brenden KIMBLE, Darin	POS LW POS D LW RW RW D D POS LW LW LW LW LW LW LW C C RW LW C LW RW RW C LW	Section 152 152 16 16 16 16 16 16 16 1	55 6 0 158 6 3 8 8 0 6 5 5 0 0 158 5 0 0 158 6 5 0 0 158 6 5 0 0 16 6 33 0 0 16 6 33 100 100 100 100 100 100 100 100 100	A 666 A 0 2444 4 2 17 0 A 51 1 0 566 78 4 1 2 7 1 31 35 1 1111 4 94	PTS 121 0 402 10 5 25 0 90 3 0 107 114 9 1 1 47 68 1 1441 7 194 1 194 1	+/- 12 -12 -12 -13 -14 -2 -11 -2 -17 -5 -8 -1 -1 -1 -1 -1 -1 -1 -1 -1 -1 -1 -1 -1	138 PIM 0 397 23 95 69 2 PIM 0 0 265 244 249 2 14 48 134 21 134 115 117	1987-99 Years 2007-08 04-09/10-15 1996-97 1996-97 1996-98 2002-04 2015-16 Years 2001-03 2009-10 2012-13 2001-04 2005-07 2005-06 1998-99 2018-19 1999-01 2003-05 2016-19 2013-17 1996-97 02-06/11-13 2012-13
EZEKIEL, Norm FARKAS, Jeff FEARNS, Kent FEDOROV, Fedor FEJES, Hunter FESTERLING, Brett FICHAUD, Eric FISTRIC, Mark FITZERALD, Rusty FITZERALD, Zack FITZERALD, Zack FITZERALD, Agak FITZERALD, Sack FITZERALD, Mark FORNEY, Made FLOKE, ROB FLOOD, Mark FORNEY, Michael FORTUNUS, Maxime FOX, Jordan FRASER, Matt FREDERICK, Joe FREDHEIM, Kris FREDBERS, Ralfs FROMK, Jiri FUNK, Michael G GAGNON, Aaron GAJIC, Milan GAJIVIN, Tom GAJIVIN, Tom GAJIVIN, Tom GAJIVIN, Michael GAJIVIN, Tom GAJIVIN, Tom GAJIVIN, Tom GAJIVIN, Michael GAJIVIN, Tom GAJIVIN, Tom GAJIVIN, Tom GAJIVIN, Michael GAJIVIN, Tom	RW POS C C D C C D C C D C C D C C D C C D C C D C C D C C D C C D C C D C C D C C D C C D C C C D C C C D C C C D C C C D C	9 GP 39 141 116 42 52 55 35 5 130 104 6 117 5 75 3 271 5 108 5 344 19 GP 106 22 30 2 2	0 G 111 255 35 3 3 0 0 0 488 5 0 0 1 12 20 3 3 0 0 6 1 G 25 5 0 0 1	0 A 3 4 30 5 5 15 0 0 8 8 300 11 1 1 3 4 0 5 5 3 1 1 9 1 2 2 6 6 A 3 3 3 8 8 1 0 0	0 PTS 255 8 18 0 8 8 78 16 0 0 73 1 14 333 12 2 8 7 PTS 58 13 8 1 1	3 +/- 4 14 14 9 5 8 8 0 12 6 6 7 7 0 0 0 1 1 1 5 12 2 1 1 1 4 4 -/- 13 0 13 1 1 1	28	2012-13 Vears 2002-03 1986-92 2001-04 2018-18 2011-12 2001-02 2008-09 1989-91 2004-07 2010-12/7-18 2011-12 2005-09 2008-09 2018-16 1997-98 2011-15 2015-17 2008-10 Vears 2011-13 2008-10 2008-10 2008-10 2008-10 2008-10		INTRANUOVD, Ralph J JACKSON, Jim JAFFRAY, Jason JENSEN, Chris JOHNSON, Craig JOKELA, Mikko JUTZI, Jon K KARIYA, Steve KASHIRSKY, Nikita KANIYSTO, Ray KAVANAGH, Pat KEANE, Mike KEMEN, Scott KEEME, Mike KEEME, Mohe KEHLMAN, Scott KEENE, Mohe KEENE, Mohe KENBEUS, Sheldon KERDILES, Nic KESSA, Dan KESSU, Kale KICHTON, Brenden KIMBLE, Darin KING, Jason KIRZINGER, Matthew KLINBERG, Carl KOGER, Daniel KOLESAR, Mark	POS LW POS D LW RW RW D D D LW LW LW LW LW LW LW LW RW RW C LW LW C LW C	GP 152 GP 7 493 16 55 110 6 GP 105 53 10 3 24 3 80 111 18. 272 248 3 30	55 6 0 158 6 3 8 0 6 3 9 2 0 5 1 36 5 0 0 1 1 1 1 1 1 1 1 1 1 1 1 1	66 A 0 2444 4 2 17 0 A 51 1 1 2 2 7 1 31 35 1 1111 4 944 1 99 0 9	PTS 121 0 402 10 5 25 0 PTS 90 3 0 107 114 9 1 1 47 68 1 141 7 1194 1 132 0 10	+/- 12 +/- 2 61 -4 2 -11 -2 -5 -8 -1 14 6 2 1 -1 -7 1 -10 18 -2 -45 -9 -10 1 11 0 -2	138 PIM 0 0 397 23 95 69 2 PIM 0 66 8 0 265 5 244 4 4 4 113 134 115 117 0 162 29	1987-99 Years 2007-08 04-09/10-15 1996-97 1996-98 2002-04 2015-16 Years 2001-03 2009-10 2012-13 2001-04 2005-107 2005-08 2005-07 2005-08 2018-19 1998-99 2018-19 1998-91 2013-17 1996-97 0-06/11-13 2012-13 2011-15 2011-15 2011-15
EZEKIEL, Norm FARKAS, Jeff FEARNS, Kent FEDDROY, Fedor FEJES, Hunter FESTERLING, Brett FICHAUD, Eric FISTRIC, Mark FITZSERALD, Zack FITZSERALD, Zack FITZSERALD, Wasty FITZGERALD, Jack FITZSERALD, Wasty FITZGERALD, Wasty FITZGER	RW POS C D C C D C C D D C C D D C C D D C C D D C C D D C C D D C C D D C C D D D D C D	9 GP 39 39 141 116 42 52 5 5 35 130 104 6 117 5 75 3 44 4 45 5 34 19 GP GP 106 22 30 2 10	0 G 111 255 355 35 3 3 0 0 0 0 488 5 0 0 1 12 20 0 5 5 20 6 6 1 G G 5 5 0 0 1 1 1	0 A A 30 5 15 0 0 8 8 0 11 0 0 344 0 0 5 33 8 8 8 1 0 0 0	0 PTS 25 79 65 8 18 0 0 8 78 16 0 0 8 1 146 2 8 7 PTS 58 13 8 1 1 1 1	*/- 414 9 5 8 0 12 6 7 0 0 1 1 1 29 1 -5 12 2 1 4 +/- 13 0 13 1 1 4	28 104 119 8 50 0 266 666 367 12 12 7 35 0 0 146 0 4 555 91 2 8 114 PIM 32 4 24 0 0 2 2 2	2012-13 Years Years 2002-03 1986-99 2001-104 2011-12 2008-09 2009-09 2009-09 2009-09 2009-09 2015-16 1997-98 2015-16 2019-17 2009-19 2015-16 2019-17 2019-17 2019-17 2019-18 2019-18 2019-18 2019-18 2019-18 2019-18 2019-18 2019-19 Years 2019-18 2019-18 2019-19 Years 2019-18 2019-19 2019-19 Years 2019-19 201		INTRANUOVD, Ralph JACKSDN, Jim JACKSDN, Jim JAFFRAY, Jason JENSEN, Chris JOHNSON, Craig JOHNSON, Craig JOKELA, Mikko JUTZI, Jon K K KARIYA, Steve KARIYA, Steve KASHIRSKY, Nikita KERSE, Adam KELIMA, Matt KENEE, Adam KELIMA, Soott KENEDILES, Nic KESSI, Kale KICHTON, Brenden KIMBLE, Darin KIMBLE, Darin KIMBLE, Darin KIMBLE, Darin KIMBLE, Darin KING, Jason KINSERG, Carl KOGER, Daniel KOLESAR, Mark KOLISOV, Kirill	POS LW POS D LW RW RW D D D LW LW LW LW LW LW LW RW C C LW LW RW C C LW LW C C LW C C LW C C LW C C C C	GP 152 GP 7 493 16 35 110 6 GP 105 16 1 206 365 53 10 3 80 24 3 80 270 2 248 3 3 0 1111 18 270 270 2 248 3 10 270 270 270 270 270 270 270 270 270 27	6555	A 66 A 0 2444 4 2 17 0 A 51 1 0 566 78 4 1 2 2 7 1 31 35 1 1111 4 94 1 69 0 9 39	PTS 121 0 402 10 10 5 25 0 PTS 90 3 0 107 114 47 68 1 141 7 194 1 132 0 10 49	+/- 12	138 PIM 0 397 23 955 69 2 PIM 66 8 8 0 5655 2444 249 2 2 2 14 4 48 134 115 0 162 0 29 104	1987-99 Vears 2007-08 04-09/10-15 1996-97 1996-98 2002-04 2015-16 Vears 2001-03 2009-10 2012-13 2001-04 2005-07 2005-08 2005-06 1998-99 2018-19 1999-01 2003-05 2018-19 2013-17 1996-97 02-06/11-13 2011-15 2011-15 2011-15 2011-15 2007-08
EZEKIEL, Norm F FARKAS, Jeff FEARNS, Kent FEDDROV, Fedor FEJES, Hunter FESTERLINS, Brett FICHAUD, Eric FISTRIC, Mark FITZGERALD, Rusty FITZGERALD, Zack FITZFATRICK, Chanse FLAHERTY, Wade FLICK, ROB FLOOD, Mark FORNEY, Michael FORTUNUS, Maxime FOX, Jordan FRASER, Matt FREDERICK, Joe FREDHEIM, Kris FREIBERGS, Ralfs FRONK, Jiri FUNK, Michael G GAGNON, Jaron GAJIC, Milan GALVIN, Tom GANZAK, Mitch GANZAK, Mitch GANTHIER, Danick GENDUR, Danick GENDUR, Danick GENDUR, Danick GENDUR, EDGORDER GENDWAY, Colby	RW POS C LW D C C LW D C C LW D C C LW D C C C D C C C C C C C C C C C C C C	9 GP 39 141 116 42 52 5 5 35 130 104 6 117 5 75 3 271 5 44 445 19 GP 1006 22 30 2 10 99	0 G 111 255 355 35 3 3 0 0 0 488 5 0 0 0 1 12 0 200 6 6 1 G 25 5 5 0 0 1 1 16	0 A A 14 54 30 0 5 5 5 15 0 0 0 8 30 11 1 0 0 34 4 0 0 0 53 1 3 9 13 8 8 8 8 1 0 0 45 45 6 6 45 45 6 6 6 6 6 6 6 6 6 6 6 6	0 PTS 255 79 655 8 18 10 0 8 8 78 16 0 0 73 1 14 33 12 2 8 8 7 PTS 58 13 8 8 1 1 1 61 61	-3- -44- -44- -9-5-8-8-0-12-6-7-7-0-0-1-1-1-29-1-5-12-2-1-1-4-4-13-0-13-1-1-4-18	28	2012-13 Years 2002-03 1996-93 2001-04 2018-18 2011-12 2008-09 1398-01 2007-09 2004-05 2004-07 2016-17 2010-12/17-18 2005-09 2004-05 2015-16 1997-98 2014-15 2015-16 2015-10 2008-08 2016-17 2008-08 2016-17 2008-08 2016-17 2008-08 2016-17 2008-08 2016-17 2008-08 2016-17 2008-08 2016-17 2008-08		INTRANUOVD, Ralph JACKSON, Jim JACKSON, Jim JACKSON, Jim JAFFRAY, Jason JENSEN, Chris JOHSEN, Chris JOHSEN, Chris JOHSEN, Chris JOHSEN, Chris JOHSEN, Chris JOHSEN, Mikko JUTZI, Jon K KARIYA, Steve KASHIRSKY, Nikita KANINISTO, Ray KANANABH, Pat KEANE, Mike KEEME, Mike KEEME, Math KELMAN, Scott KENNEDY, Sheldon KERDLLES, Nic KESA, Dan KESIER, Ryan KESSY, Kale KILHTUN, Brenden KIMBLE, Darin KIMBLE, Darin KIMS, Jason KIRZINGER, Matthew KLING, Jason KIRZINGER, Matthew KLINGSER, Daniel KOLESAR, Mark KOLTSON, Kirill KOLTSON, Kirill KOMARNISKI, Zenith-	POS LW POS D D LW RW LW C LW LW C LW C LW LW LW C D D D D D D D D D D D D D D D D D D	6P 152 6P 7 493 16 35 110 6 6 6P 105 16 1 206 365 53 24 3 80 111 18 272 2 2 2 248 3 3 3 3 10 10 10 10 10 10 10 10 10 10 10 10 10	6555 6 0 1588 6 3 8 8 0 6 5 5 0 0 5 158 6 5 0 0 0 166 3 3 0 0 0 6 3 0 0 0 0 6 3 0 0 0 0 0 0	A 66 A 0 0 2444 4 2 17 0 A 51 1 0 56 78 4 1 2 2 7 1 31 35 1 1111 4 94 1 69 0 9 9 28	PTS 121 0 402 10 5 25 0 PTS 90 107 114 9 11 2 14 1 47 68 1 141 7 7 194 1 132 0 10 49 48	+/- 12 61 -4 2 -11 -2 -5 -8 -1 14 6 2 1 -1 -7 1 -10 18 -2 -45 -9 -10 1 11 0 -2 -12 -8	138 PIM 0 0 397 23 95 69 2 PIM 0 0 265 2444 249 2 144 48 134 21 135 117 0 162 0 29 104 282	1987-99 Years 2007-08 04-09/10-15 1996-97 1996-97 1996-98 2002-04 2015-16 Years 2001-03 2009-10 2012-13 2001-04 2005-07 2005-08 2005-06 1998-99 2018-19 1999-01 2003-05 2016-19 2013-17 1996-97 2013-17 1996-97 2013-17 1997-98 2003-05 2011-15 2011-15 2011-12 1997-98 2003-05 2001-04
EZEKIEL, Norm F FARKAS, Jeff FEARNS, Kent FEDDROY, Fedor FELDES, Hunter FESTERLING, Brett FICHAUD, Eric FISTRIC, Mark FITZSERALD, Rusty FITZSERALD, Rusty FITZSERALD, Agack FITZPATRICK, Chanse FLAHERTY, Wade FLICK, ROB FLOOD, Mark FORNEY, Michael FORTUNUS, Maxime FOX, Jordan FRASER, Matt FREDREICK, Joe FREDHEICK, JOE FR	RW POS C LW D C C LW D C C LW D C C D C C D C C D C C D C C D C C D C C D C C C D C	9 GP 39 39 1 141 116 42 52 35 130 1044 6 6 117 5 75 3 271 5 444 45 19 GP 106 22 2 10 99 91	0 G 111 255 35 3 3 3 0 0 0 0 0 0 1 12 0 0 0 5 5 0 0 6 6 1 G 255 5 0 0 1 1 16 0 0	0 A A 3 3 8 8 1 0 0 45 1	0 PTS 25 79 65 8 8 18 0 0 8 8 1 46 0 0 73 1 1 43 33 12 2 8 8 7 PTS 58 13 8 8 1 1 1 1 1 1 1 1 1 1 1 1 1 1 1 1	3-+/- 41 14 9 5 8 8 0 12 6 6 7 0 0 0 1 1 1 29 1 5 12 2 1 1 4 4/- 13 0 13 1 1 4 18 0	28	2012-13 Years 2002-03 1996-98 2001-04 2018-19 2011-19 2011-19 2001-02 2008-09 2004-07 2018-17 2018-17 2018-19 2011-12 2005-09 2015-16 1997-08 2011-16 2011-17 2008-09 2015-16 2011-18		INTRANUOVD, Ralph JACKSON, Jim JAFFRAY, Jason JENSEN, Chris JONNSON, Craig JONNSON, Craig JOKELA, Mikko JUTZI, Jon K KANIRSKY, Nikikta KASHIRSKY, Nikita KENLED, Shaldon KENLES, Mic KENLES, Nic KESLER, Ryan KESSEY, Kale KICHTON, Brenden KINGLE, Darin KING, Jason KINGLE, Darin KING, Jason KINGLER, Matthew KLINSBERG, Cari KOLESAR, Mark KOLESAR, Mark KOLESAR, Mark KOLESON, Kirill KOMARNISKI, Zenith-	POS LW POS C C C C C C C C C C C C C C C C C C C	6P 152 6P 7 483 16 6 6P 105 16 1 105 16 365 53 10 3 24 3 80 111 18, 272 248 3 30 102 40 40	65 55 0 158 6 3 8 0 6 39 2 0 51 36 5 0 0 7 0 16 33 0 30 30 0 63 0 1 100 20 17	A 66 A 0 0 2444 4 2 2 17 0 A 51 1 0 0 566 78 4 1 1 2 7 7 1 31 35 5 1 111 1 4 94 1 69 0 9 9 39 9 28 18	PTS 121 PTS 0 402 402 10 5 25 0 PTS 90 107 114 9 1 1 47 68 1 141 7 7 194 1 132 0 0 49 48 35	+/- 12	138 PIM 0 0 397 23 569 2 2 PIM 0 66 8 0 265 244 4 48 134 115 0 162 2 104 21 12 12 12 12 12 12 12 12 12 12 12 12	1987-99 Years 2007-08 04-09/10-15 1996-87 1996-88 2002-04 2015-16 Years 2001-03 2009-10 2012-13 2001-04 2005-10 2005-07 2005-08 2005-06 1998-99 2018-19 1999-01 2003-05 2016-19 2013-17 1996-97 02-06/11-13 2012-13 2011-15 2011-15 2001-04 1996-97
EZEKIEL, Norm F FARKAS, Jeff FEARNS, Kent FEDDROV, Fedor FEJES, Hunter FESTERLING, Brett FICHAUD, Eric FISTRIC, Mark FITZSERALO, Zack FITZPATRICK, Chanse FLAHERTY, Wade FLOCK, ROB FLOOD, Mark FORNEY, Michael FORTUNUS, Maxime FOX, Jordan FRASER, Matt FREDERICK, Joe FREDHEIM, Kris FREIDERICK, Joe FREDHEIM, Kris FREIDERICK, Joe REDHEIM, Kris FREIDERICK, Joe REDHEIM, Kris FREIDERICK, Joe REDHEIM, Kris FREIDERICK, Joe FREDNEL, Jir FUNK, Michael G GAGNON, Aaron GAJIC, Milan GAVIN, Tom GANZAK, Mitch GAUTHIER, Danick GENDUR, Dan GENDURA Colby GHERSON, Robert GLIHEN, Randy	RW POS C C LW D C C D C C D C C D C C D C C D C C D C C D C C D C C D C C D C C D C	9 GP 39 39 1 101 116 42 52 55 1300 104 6 6 117 5 5 34 44 45 19 99 1 100 99 1	0 G 111 255 33 3 0 0 48 5 0 0 0 20 0 6 1 12 6 6 1 16 0 25 25	0 A 14 54 30 0 5 15 15 0 0 8 8 0 0 11 0 0 34 4 5 1 3 3 3 8 8 1 0 0 4 5 1 2 6 A 1 2 6 6 1 2 6 6 1 2 6 6 1 2 6 6 1 2 6 6 1 2 6 6 6 6	0 PTS 25 79 65 8 18 8 0 8 8 78 16 6 0 73 1 14 33 12 2 8 8 7 PTS 58 1 1 1 1 61 1 51 51	3-+/-4 14-9 5 8 0 0 12 6 6 7 0 0 0 1 1 1 29 1 5 12 2 1 1 4 4 -/-13 0 13 1 1 1 4 18 0 31	28	2012-13 Vears Vears 2002-03 1996-99 2001-10 2010-12 2006-09 2004-05 2004-07 2016-17 2016-17 2016-17 2016-18 2017-18		INTRANUOVD, Ralph JACKSDN, Jim JACKSDN, Jim JACKSDN, Jim JAFFRAY, Jason JENSEN, Chris JOHNSDN, Craig JOHNSDN, Craig JOKELA, Mikko JUTZI, Jon K KARIYA, Steve KASHIRSKY, Nikita KAUNISTO, Ray KAVANADH, Pat KEANE, Mike KEEFE, Adam KELIY, Matt KENEDY, Sheldon KEENE, Sio KESNE, Kaie KEIMAN, Soott KENNEDY, Sheldon KESSIK, Kale KICHTON, Brenden KIMBLE, Darin KIMBLE, Darin KIMBLE, Darin KIMBLE, Darin KIMBLE, Darin KIMSLE, Banel KICHSSN, Kale KILNISSER, Mathew KILNISBERG, Carl KOLTSDV, KITILII KOMARNISKI, Zenith KONTOS, Chris KORDLYUK, Alex	POS LW POS C RW RW RW C C LW RW C LW LW LW LW LW C LW LW C LW C	6P 152 6P 7 493 16 6 6 6 6 6 P 105 16 1 206 365 53 10 3 24 3 80 111 18 272 39 270 2 248 3 3 102 140 40 40 40 40 40 40 40 40 40 40 40 40 4	6555 6 0 1588 6 3 8 8 0 6 5 5 0 0 5 158 6 5 0 0 0 166 3 3 0 0 0 6 3 0 0 0 0 6 3 0 0 0 0 0 0	A 66 A 0 0 2444 4 2 17 0 A 51 1 0 0 566 78 4 4 1 2 7 7 1 335 35 1 1111 4 994 1 699 399 28 18 16	PTS 121 PTS 0 402 402 10 5 25 0 PTS 90 107 114 9 114 1 7 68 1 117 1191 1 112 0 10 49 48 35 36	+/- 12 61 4 2 11 -5 -8 -14 6 2 1 -7 1 -10 18 -2 -45 -9 -10 1 11 0 -2 -12 -8 9 0	138 PIM 0 937 23 95 69 2 PIM 66 8 0 055 2444 249 2 14 48 134 21 134 115 117 0 162 0 29 104 282 12 12 17	1987-99 Vears 2007-08 04-09/10-15 1996-97 1996-97 1996-98 2002-04 2015-16 Years 2001-03 2009-10 2012-13 2001-04 2005-07 2005-07 2005-06 1998-99 2018-19 1999-01 2003-05 2018-19 2013-17 1996-97 1998-97 1998-97
EZEKIEL, Norm F FARKAS, Jeff FEARNS, Kent FEDDROY, Fedor FELDES, Hunter FESTERLING, Brett FICHAUD, Eric FISTRIC, Mark FITZSERALD, Rusty FITZSERALD, Rusty FITZSERALD, Agack FITZPATRICK, Chanse FLAHERTY, Wade FLICK, ROB FLOOD, Mark FORNEY, Michael FORTUNUS, Maxime FOX, Jordan FRASER, Matt FREDREICK, Joe FREDHEICK, JOE FR	RW POS C LW D C C LW D C C LW D C C D C C D C C D C C D C C D C C D C C D C C C D C	9 GP 39 39 1 141 116 42 52 35 130 1044 6 6 117 5 75 3 271 5 444 45 19 GP 106 22 2 10 99 91	0 G 111 255 35 3 3 3 0 0 0 0 0 0 1 12 0 0 0 5 5 0 0 6 6 1 G 255 5 0 0 1 1 16 0 0	0 A A 3 3 8 8 1 0 0 45 1	0 PTS 25 79 65 8 8 18 0 0 8 8 1 46 0 0 73 1 1 43 33 12 2 8 8 7 PTS 58 13 8 8 1 1 1 1 1 1 1 1 1 1 1 1 1 1 1 1	3-+/- 41 14 9 5 8 8 0 12 6 6 7 0 0 0 1 1 1 29 1 5 12 2 1 1 4 4/- 13 0 13 1 1 4 18 0	28	2012-13 Years 2002-03 1996-98 2001-04 2018-19 2011-19 2011-19 2001-02 2008-09 2004-07 2018-17 2018-17 2018-19 2011-12 2005-09 2015-16 1997-08 2011-16 2011-17 2008-09 2015-16 2011-18		INTRANUOVD, Ralph JACKSON, Jim JACKSON, Jim JACKSON, Jim JAFFRAY, Jason JENSEN, Chris JOHNSON, Craig JOKELA, Mikko JUTZI, Jon K KARIYA, Steve KASHIRSKY, Nikita KANINISTO, Ray KAVANABH, Pat KEANE, Mikke KEEFE, Adam KELIY, Matt KENEOV, Sheldon KENEOV, Sheldon KENEOV, Sheldon KESNER, Ryan KESSIK, Kale KICHTON, Brenden KINGLE, Darin KINGLE, Darin KINGLE, Barin KINGLE, Barin KINGLE, Garin KINGLE, Garin KINGLE, Garin KINGLESON, Matthew KINGLINGER, Mark KOLISON, Kirill KOMARNISKI, Zenith KONTOS, Chris KOROLYUK, Alex KOSTALEK, Jan	POS LW POS C C C C C C C C C C C C C C C C C C C	6P 152 6P 7 483 16 6 6P 105 16 1 105 16 365 53 10 3 24 3 80 111 18, 272 248 3 30 102 40 40	55 6 0 158 6 3 8 0 6 3 9 2 0 51 36 5 0 0 16 3 3 0 0 16 3 0 0 16 16 16 16 16 16 16 16 16 16	A 66 A 0 0 2444 4 2 2 17 0 A 51 1 0 0 566 78 4 1 1 2 7 7 1 31 35 5 1 111 1 4 94 1 69 0 9 9 39 9 28 18	PTS 121 PTS 0 402 402 10 5 25 0 PTS 90 107 114 9 1 1 47 68 1 141 7 7 194 1 132 0 0 49 48 35	+/- 12 61 4 2 11 -2 -5 -8 -1 14 6 2 1 -7 1 -10 18 -2 -45 -9 -10 1 11 0 -2 -12 -8 9 0 -50 -11	138 PIM 0 397 23 95 69 2 PIM 0 66 66 8 0 565 56 144 249 2 14 4 115 117 0 162 0 162 71 150 56 56 56 56	1987-99 Vears 2007-08 04-09/10-15 1996-97 1996-98 2002-04 2015-16 Vears 2001-03 2009-10 2012-13 2001-04 2005-06 2005-06 1998-99 2018-19 1999-01 2003-05 2018-19 1999-01 2003-05 2018-19 1999-01 2003-05 2018-19 1999-01 2003-05 2018-19 1999-01 2003-05 2018-19 2013-17 1996-97 02-06/11-13 2011-15 2011-15 2011-15 2011-15 2011-15 2011-17 2015-18
EZEKIEL, Norm F FARKAS, Jeff FEARNS, Kent FEDDROV, Fedor FEJES, Hunter FESTERLINS, Brett FICHAUD, Eric FISTRIC, Mark FITZSERALD, Rusty FITZSERALD, Azak FITZSERALD, Mark FREDERICK, Joe FREDHEIM, Kris FRE	RW POS C LW D C C LW D C C C RW RW C C C C	9 GPP 39 39 39 39 39 39 39 39 39 39 39 39 39	0 G 11 25 35 3 3 3 3 0 0 0 0 48 5 5 0 0 0 1 12 0 0 5 5 5 0 0 0 1 16 16 0 0 25 5 7 4 7	0 A 14 54 30 5 515 15 15 15 15 15 15 15 15 15 15 15	0 PTS 25 79 65 8 8 18 0 0 8 78 16 0 0 8 1 146 0 73 73 12 2 8 8 7 7 PTS 58 13 8 1 1 1 1 1 1 1 1 1 1 1 1 1 1 1 1 1	3++1-4 4 14 9 5 8 0 12 6 7 7 0 0 1 1 1 29 1 5 12 2 1 1 4 4-1 13 1 1 1 4 4 1 18 0 0 31 3 1 0 9	28 8 50 0 0 26 666 367 12 12 7 35 5 5 91 12 2 8 8 14 PIM 24 0 0 2 2 49 2 115 85 2 34	2012-13 Years 2002-03 1996-94 2018-19 2010-12 2008-03 1999-91 2007-09 2004-05 2004-07 2016-17 2010-12/17-18 2015-19 2015-17 2008-08 2015-16 1997-98 2011-12 2008-09 2018-16 1997-98 2018-17 2008-08 2018-17 2008-08 2018-17 2008-08 2018-18		I Intranuovo, Raiph Jackson, Jim Jackson, Jim Jackson, Jim Jackson, Jim Japerray, Jason Jensen, Chris Johnson, Craig Kerly, Steve Kashersky, Nikita Kaunistor, Ray Kanahagh, Pat Keane, Mike Keene, Mike Keene, Mike Keene, Mike Keene, Make Keene, John Kerdulles, Nic Kesa, Dan Kessen, Kesa, Dan Kesser, Kala Kessen, Kala Kessen, Mark Kung, Jason Kithole, Darin Kunger, Daniel Koltson, Kirill Konton, Chris Konduyuk, Alex Kosmachuk, Scott Kostalek, Jan Koyacett, Johnathan	POS LW D D RW RW D D POS LW LW RW LW RW D C C RW LW C LW RW C C LW RW C C LW RW C C LW RW C C LW RW	GP 152 GP 7 493 16 35 110 6 GP 105 53 10 1 206 3 3 24 3 8 8 111 18 27 2 24 2 24 8 3 10 10 11 11 11 11 11 11 11 11 11 11 11	55 6 0 0 1588 6 3 8 8 0 6 5 9 2 0 0 15 8 8 0 0 0 7 0 0 16 6 3 3 0 0 0 0 0 0 0 0 0 0 0 0 0 0 0 0	66 A 0 244 4 2 17 0 A 51 1 0 56 78 4 4 1 2 7 7 1 31 35 1 111 4 9 9 9 9 9 9 9 9 9 9 9 9 9 9 9 9	PTS 121 PTS 0 0 402 10 5 25 0 PTS 90 3 0 107 114 9 1 47 68 1 141 7 7 194 1 132 0 10 49 48 35 68 92 23	+/- 12 61 -4 2 61 -2 61 -2 -5 -8 -1 14 6 2 1 -1 -7 1 -10 18 -2 -2 -10 -1 11 0 -2 -12 -8 9 0 -50 -11 2	138 PIM 0 397 23 395 69 9 2 PIM 666 8 8 0 265 244 4 4 134 21 134 115 117 0 0 29 104 282 12 71 150 56 2	1897-99 Years 2007-08 04-09/10-15 1996-87 1996-87 1996-88 2001-03 2001-03 2001-04 2005-10 2005-07 2005-08 2005
EZEKIEL, Norm FARKAS, Jeff FEARNS, Kent FEDOROV, Fedor FEJES, Hunter FESTERLING, Brett FICHAUD, Eric FISTRIC, Mark FITZERALD, Rusty FITZERALD, Zack FITZERALD, Zack FITZERALD, Azack FITZERALD, Azack FITZERALD, Mark FORNEY, Michael FORTUNUS, Maxime FOX, Jordan FRASER, Matt FREDERICK, Joe FREDHEIM, Kris FREDBERS, Ralfs FROMK, Jiri FUNK, Michael GAGNON, Aaron GAJIC, Milan GALVIN, Tom GANTAK, Mitch GANTAK, Mitch GENDUR, Dan GENDWAY, Colby GHERSON, Robert GLIHEN, Randy GIRARD, Felix GIRARD, Ficik	RWW POS C LW D C C C RW RWW G C C C C RW D D C C C RW RWW G C C C C RW D D C C C C RW D D D C C C C RW D D D C C C C RW D D C C C C RW D D D C C C C C RW D D C C C C RW D D C C C C C C RW D D C C C C C C RW D D C C C C C C RW D D C C C C C C C C C C C C C C C C C	9 GPP 1006 22 2 100 1001 18 45 1	0 G G G G G G G G G G G G G G G G G G G	0 A 14 54 300 5 15 0 0 8 8 300 11 1 0 0 34 4 0 0 3 3 3 8 8 1 1 26 6 A 2 1 3 1 2 6 6 13 2 2 1 3 0 0 0 0 0 0 0 0 0 0 0 0 0 0 0 0 0 0	0 PTS 25 79 65 5 8 8 18 0 0 8 8 1 14 46 6 0 73 33 12 2 8 7 PTS 58 1 1 1 1 51 18 6 6 20 0	3++	28	2012-13 Years 2002-03 1986-93 2001-04 2018-18 2011-12 2006-09 2004-05 2004-07 2016-17 2010-12/7-18 2011-12 2005-09 2004-05 2005-09 2015-16 1987-98 2015-17 2006-09 2006-09 2006-09 2015-16 1987-98 2015-17 2006-09		INTRANUOVD, Ralph JACKSON, Jim JAFRRAY, Jason JENSEN, Chris JOHNSON, Craig JONEJO, Craig JOKELA, Mikko JUTZI, Jon K K KARIYA, Steve KASHIRSKY, Nikita KAJHIRSKY, Nikita KENDLES, Nic KESA, Jan KESLER, Adam KESLER, Ryan KESSEY, Kaja KICHITON, Brenden KINGL, Barin KING, Jason KINZINGER, Matthew KILINGBERG, Cari KOMARNISKI, Zenith KOMARNISKI, Zenith KOMARNISKI, Zenith KOMARNISKI, Zenith KOMARNISKI, Zenith KOMARNISKI, Zenith KOSMACHUK, Scott KOSMACHUK, Scott KOSMACHUK, Scott KOSMACHUK, Scott KOSMACHUK, Scott KOSMACHUK, Scott	POS LW D LW RW RW D D POS LW LW LW LW C C RW C LW C L	GP 152 6P 7 493 16 35 110 6 6 GP 105 53 10 3 3 80 27 2 2 2 2 8 8 3 3 3 9 27 0 2 2 24 8 3 3 9 27 0 2 110 110 110 110 110 110 110 110 110	55 50 0 158 6 3 8 0 55 6 6 3 8 0 55 6 6 3 8 0 6 6 6 6 7 0 1 1 0 0 1 1 0 0 1 1 1 1 1 1 1 1 1 1	A 66 A 0 2444 4 2 17 0 A 51 1 0 566 78 4 1 2 2 7 1 31 35 5 1 1111 4 4 9 4 1 6 6 9 2 8 8 18 14 1 6 6	PTS 121 PTS 121 PTS 0 0 402 10 5 25 0 90 3 0 107 114 1 2 49 1 132 0 10 49 48 35 36 20 23 2 19	+/- 12 61 -4 2 61 -2 -5 -8 -1 14 6 2 1 -1 -7 -1 -10 18 -2 -10 -2 -12 -8 9 0 -50 -11 2 -20	138 PIM 0 397 23 95 69 2 PIM 66 8 0 565 5 244 4 4 8 134 115 0 162 2 12 71 12 71 150 56 2 274	1987-99 Vears 2007-08 04-09/10-15 1996-97 1996-98 2002-04 2015-16 Vears 2001-03 2009-10 2012-13 2001-04 2005-107 2005-08 2005-07 2005-08 2005-06 1998-99 2018-19 1998-97 1996-98
EZEKIEL, Norm F FARKAS, Jeff FEARNS, Kent FEDDROY, Fedor FEJES, Hunter FESTERLING, Brett FICHAUD, Eric FISTRIC, Mark FITZSERALD, Zack FITZSERALD, Zack FITZFATRICK, Chanse FLAHERTY, Wade FLOCK, ROB FLOOD, Mark FORNEY, Michael FORTUNUS, Mexime FOX, Jordan FRASER, Matt FREDERICK, Joe FREDHEIM, Kris FREIBERGS, Raifs FREIBERGS, Raifs FREIBERGS, Raifs FROMK, Jiri FUNK, Michael G GAGNON, Aaron GAJIC, Milan GALVIN, Tom GANZAK, Mitch GAUTHLER, Danick GENDUR, Dan GENDURA, DAN	RWW POS C C C C RWW D D D D C C C C RWW D D D D C C C C C C C C C C C C C C C	9 GP	0 G 111 255 353 3 3 3 3 3 0 0 0 488 5 0 0 0 1 12 0 0 0 5 5 20 0 0 1 1 16 0 0 5 5 5 4 4 7 7 0 0 0 0 0 0 0 0 0 0 0 0 0 0 0 0	0 A 14 54 300 5 15 15 15 15 15 15 15 15 15 15 15 15 1	0 PTS 25 79 65 8 8 18 0 0 8 1 466 0 0 73 1 1 4 33 12 2 8 8 7 PTS 58 13 8 1 1 1 61 1 51 18 6 6 20 0 0	3-4-4-4-4-9-5-8-0-1-1-1-29-1-5-12-2-1-1-4-1-3-0-1-1-4-18-0-1-1-4-18-0-1-1-4-18-0-1-1-4-18-0-1-1-4-18-0-1-1-4-18-0-1-1-4-18-0-1-1-4-18-0-1-1-4-18-0-1-1-4-18-0-1-1-4-18-0-1-1-4-18-0-1-1-4-18-0-1-1-4-18-0-1-1-4-18-0-1-1-4-18-0-1-1-4-18-0-1-1-4-18-0-1-1-4-1-1-4-1-1-1-1-1-1-1-1-1-1-1-1-1	28	2012-13 Years Years 2002-03 1996-99 2001-19 2011-19 2011-19 2007-09 2004-07 2016-17 2016-17 2016-19 2017-09 2017-09 2017-09 2017-09 2017-09 2017-09 2017-09 2017-09 2017-18 2017-18 2017-18 2017-18 2017-18 2017-18 2017-18 2017-18 2017-18 2017-18 2018-19		INTRANUOVD, Ralph JACKSDN, Jim JACKSDN, Jim JACKSDN, Craig JOHNSDN, Craig JOHNSDN, Craig JOHNSDN, Craig JOHNSDN, Craig JOKELA, Mikko JUTZI, Jon K KARIYA, Steve KASHIYA, Steve KENELLY, Matt KENELLY, Matt KENER, Alam KELIMAN, Soott KENERDILES, Nic KESSI, Kale KICHTON, Brenden KIMBLE, Darin KING, Jason KIRZINGER, Matthew KING, Jason KIRZINGER, Matthew KINGER, Daniel KOLISDV, Kirill KONARNISKI, Zenith KONTOS, Chris KOROLYUK, Alex KOSMACHUK, Soott KOSTALEK, Jan KOMACHUK, Johnathan KRAMER, Darren KRAMER, DARR	POS LW D D LW RW RW D D D S LW LW LW LW RW RW RW RW C C LW C C LW C C RW LW C C RW C C	GP 152 GP 7 7 493 16 6 GP 105 16 16 1 206 365 53 10 3 244 3 80 111 18 272 39 2248 3 0102 2 140 440 442 195 140 149 1 129 74	\$55\$ 6 0 0 158 6 6 3 8 8 0 6 5 5 0 0 5 1 36 5 5 0 0 0 6 3 3 0 0 0 6 3 0 0 0 1 10 0 20 0 17 20 44 4 9 1 1 3 3 3 0 0 0 1 3 3 0 0 0 0 0 0 0 0 0	A 66 A 0 2444 4 2 17 0 A 51 1 0 0 566 78 4 1 1 2 2 7 7 1 315 1 1111 4 99 4 1 9 9 39 8 18 16 16 56 56	PTS 121 PTS 0 0 100 5 25 0 90 3 0 107 114 1 2 144 1 1194 1 1322 0 100 100 49 48 35 36 92 23 2 19 86	+/- 12	138 PIM 0 397 23 395 69 2 PIM 66 8 0 265 244 249 2 14 4 48 134 115 117 0 0 29 104 282 12 12 150 56 2 2 274 30	1997-99 Vears 2007-08 04-09/10-15 1996-97 1996-97 1996-97 1996-98 2001-04 2005-10 2001-04 2005-10 2005-10 2005-10 2005-10 2005-10 2005-10 2005-10 2005-10 1998-99 2018-19
EZEKIEL, Norm F FARKAS, Jeff FEARNS, Kent FEDOROV, Fedor FEJES, Hunter FESTERLINS, Brett FICHAUD, Eric FISTRIC, Mark FITZERALD, Rusty FITZERALD, Zack FITZERALD, Zack FITZERALD, Austy FITZERALD, Mark FROMEN, Jiri FREDHEIM, Kris FREIBERGS, Ralfs FRONK, Jiri FUNK, Michael GALYAN, Mitch GAUTHIER, Danick GENDUR, Dan GANZAK, Mitch GANZAK, Mitch GANZHAW, Colby GHERSON, Robet GENDWAY, Colby GHERSON, Robet GENDWAY, Colby GHERSON, Robet GIRARD, Felix GIRARD, Felix GIRARD, Felix GIRARD, Felix GIRARD, Rick GUENNIE, Scott GLOVER, Jack GODFREY, Josh GODHRING, Karl	RW POS C C C C RW RW C C C C RW C C C C C RW C C C C	9 GPP 39 39 3141 1166 412 52 55 1300 1004 66 617 75 75 3 271 100 62 20 30 2 2 10 99 91 101 70 70 118 45 1 4 26	0 G 11 25 35 3 3 3 3 0 0 0 48 8 5 0 0 1 12 0 0 0 5 5 0 0 0 1 1 1 1 1 1 1 1 1 1 1 1	0 A 14 54 300 5 15 15 15 15 15 15 15 15 15 15 15 15 1	0 PTS 25 79 65 58 8 18 0 0 8 8 7 8 16 0 0 8 1 1 44 6 0 73 1 1 1 4 1 2 2 8 8 7 PTS 58 8 1 1 1 1 1 1 1 1 1 1 1 1 1 1 1 1 1	3+	28	2012-13 Vears 2002-03 1996-99 2001-04 2018-18 2011-12 2008-09 1998-09 2004-05 2004-05 2004-05 2004-07 2016-17 2010-12/17-18 2015-16 1997-98 2014-15 2015-16 2015-16 2015-16 2015-16 2015-16 2015-16 2015-16 2015-16 2015-16 2015-16 2015-16 2015-16 2015-16 2015-17 2008-08 2016-17 2008-08 2016-17 2008-08 2016-17 2016-17 2016-19 3016-17 2016-19 3016-17 2016-19 3016-17 2016-19 3016-17 2016-19 3016-17 3		INTRANUOVD, Ralph JACKSON, Jim JACKSON, Jim JAFFRAY, Jason JENSEN, Chris JOHNSON, Craig JOKELA, Mikko JUTZI, Jon K KARIYA, Steve KASHIRSKY, Nikita KAUNISTO, Ray KAVANABH, Pat KEANE, Mike KEHEA, Adam KELIY, Matt KEMAN, Scott KENNEDY, Sheldon KERDILES, Nic KESA, Dan KESIER, Ryan KESEY, Kale KICHTON, Brenden KIMBLE, Darin KING, Jason KING, Jason KINGS, Chris KOMARNISKI, Zenith KONTOS, Chris KOROLYUK, Alex KOSMACHUK, Scott KOSMACHUK, Scott KOSMACHUK, Scott KOSMACHUK, Scott KOSMACHUK, Scott KOSMACHUK, Scott KONACHUK, Jason KRUBALIK, Jam KRAMER, Darren KROB, Jason	POS LW D D LW RW RW D D S LW LW LW LW RW RW RW C C RW	GP 152 GP 7 7 493 16 35 16 1100 6 GP 1100 16 1 2016 365 53 10 10 3 80 10 2016 385 53 80 10 111 118 270 2 248 3 30 102 149 140 140 140 140 140 140 140 140 140 140	55 5 0 0 158 8 0 6 5 5 0 0 5 1 5 8 6 6 5 5 0 0 1 1 1 0 0 0 6 3 3 0 0 0 6 3 3 0 0 0 6 3 0 0 0 1 1 1 0 2 0 0 4 4 4 9 9 1 1 3 3 0 0 0 0 0 0 0 0 0 0 0 0 0 0 0 0	A 66 A 0 0 2444 4 2 17 0 A 51 1 0 0 56 8 4 4 1 1 6 56 5 3 3 9 28 8 16 48 14 1 6 566 3	PTS 121 PTS 0 0 402 10 5 25 90 3 0 107 114 9 1 1 2 14 1 17 68 1 141 7 194 1 1 132 0 10 10 49 48 35 36 92 23 19 86 3	+/- 12 +/- 2 61 4 2 -11 -2 - 5 -8 -1 14 6 2 1 -1 -7 1 -10 18 2 -45 9 -10 1 11 0 -2 -12 -8 9 0 0 5-11 2 -2 -2 5 3	138 PIM 0 397 23 95 69 2 PIM 66 8 0 265 56 9 2 444 249 2 14 4 48 134 115 117 0 162 29 104 282 12 12 150 56 2 274 30 10	1997-99 Years 2007-08 04-09/10-15 1996-87 1996-88 2002-04 2015-16 Years 2001-03 2009-10 2012-13 2001-04 2005-10 2005-07 2005-08 2005-06 1998-99 2018-19 2013-17 1996-97 02-06/11-13 2011-15 2011-16 20
EZEKIEL, Norm F FARKAS, Jeff FEARNS, Kent FEDDROY, Fedor FEJES, Hunter FESTERLING, Brett FICHAUD, Eric FISTRIC, Mark FITZSERALD, Zack FITZSERALD, Zack FITZFATRICK, Chanse FLAHERTY, Wade FLOCK, ROB FLOOD, Mark FORNEY, Michael FORTUNUS, Mexime FOX, Jordan FRASER, Matt FREDERICK, Joe FREDHEIM, Kris FREIBERGS, Raifs FREIBERGS, Raifs FREIBERGS, Raifs FROMK, Jiri FUNK, Michael G GAGNON, Aaron GAJIC, Milan GALVIN, Tom GANZAK, Mitch GAUTHLER, Danick GENDUR, Dan GENDURA, DAN	RWW POS C C C C RWW D D D D C C C C RWW D D D D C C C C C C C C C C C C C C C	9 GP	0 G 111 255 353 3 3 3 3 3 0 0 0 488 5 0 0 0 1 12 0 0 0 5 5 20 0 0 1 1 16 0 0 5 5 5 4 4 7 7 0 0 0 0 0 0 0 0 0 0 0 0 0 0 0 0	0 A 14 54 300 5 15 15 15 15 15 15 15 15 15 15 15 15 1	0 PTS 25 79 65 8 8 18 0 0 8 1 466 0 0 73 1 1 4 33 12 2 8 8 7 PTS 58 13 8 1 1 1 61 1 51 18 6 6 20 0 0	3-4-4-4-4-9-5-8-0-1-1-1-29-1-5-12-2-1-1-4-1-3-0-1-1-4-18-0-1-1-4-18-0-1-1-4-18-0-1-1-4-18-0-1-1-4-18-0-1-1-4-18-0-1-1-4-18-0-1-1-4-18-0-1-1-4-18-0-1-1-4-18-0-1-1-4-18-0-1-1-4-18-0-1-1-4-18-0-1-1-4-18-0-1-1-4-18-0-1-1-4-18-0-1-1-4-18-0-1-1-4-18-0-1-1-4-1-1-4-1-1-1-1-1-1-1-1-1-1-1-1-1	28	2012-13 Years Years 2002-03 1996-99 2001-19 2011-19 2011-19 2007-09 2004-07 2016-17 2016-17 2016-19 2017-09 2017-09 2017-09 2017-09 2017-09 2017-09 2017-09 2017-09 2017-18 2017-18 2017-18 2017-18 2017-18 2017-18 2017-18 2017-18 2017-18 2017-18 2018-19		INTRANUOVD, Ralph JACKSDN, Jim JACKSDN, Jim JACKSDN, Craig JOHNSDN, Craig JOHNSDN, Craig JOHNSDN, Craig JOHNSDN, Craig JOKELA, Mikko JUTZI, Jon K KARIYA, Steve KASHIYA, Steve KENELLY, Matt KENELLY, Matt KENER, Alam KELIMAN, Soott KENERDILES, Nic KESSI, Kale KICHTON, Brenden KIMBLE, Darin KING, Jason KIRZINGER, Matthew KING, Jason KIRZINGER, Matthew KINGER, Daniel KOLISDV, Kirill KONARNISKI, Zenith KONTOS, Chris KOROLYUK, Alex KOSMACHUK, Soott KOSTALEK, Jan KOMACHUK, Johnathan KRAMER, Darren KRAMER, DARR	POS LW D D LW RW RW D D D S LW LW LW LW RW RW RW RW C C LW C C LW C C RW LW C C RW C C	GP 152 GP 7 7 493 16 6 GP 105 16 16 1 206 365 53 10 3 244 3 80 111 18 272 39 2248 3 0102 2 140 440 442 195 140 149 1 129 74	\$55\$ 6 0 0 158 6 6 3 8 8 0 6 5 5 0 0 5 1 36 5 5 0 0 0 6 3 3 0 0 0 6 3 0 0 0 1 10 0 20 17 20 44 4 9 1 1 3 3 3 0 0 1 3 3 0 0 1 1 3 3 0 0 1 1 1 1	A 66 A 0 2444 4 2 17 0 A 51 1 0 0 566 78 4 1 1 2 2 7 7 1 315 1 1111 4 99 4 1 9 9 39 8 18 16 16 56 56	PTS 121 PTS 0 0 100 5 25 0 90 3 0 107 114 1 2 144 1 1194 1 1322 0 100 100 49 48 35 36 92 23 2 19 86	+/- 12	138 PIM 0 397 23 395 69 2 PIM 66 8 0 265 244 249 2 14 4 48 134 115 117 0 0 29 104 282 12 12 150 56 2 2 274 30	1987-99 Vears 2007-08 04-09/10-15 1996-97 1996-97 1996-98 2001-04 2015-16 Vears 2001-03 2009-10 2012-13 2001-04 2005-07 2005-07 2005-06 1998-99 2018-19 1999-01 2003-05 2016-19 2013-17 1996-97 2011-15 2011-15 2011-15 2011-15 2011-18 2018-19 2018-19 2018-19 2018-19 2018-19 2018-19 2018-19 2018-19 2018-19 2018-19 2018-19 2018-19 2018-19 2018-19 2018-19 2018-19 2018-19 2018-19



	V 0	DOC	cn			DTC	.,	DIA	V		M Comb	noc	CD		_	DTC		DTAA	V
	K Cont. KURTZ, Justin	POS D	GP 296	G 36	- 101	PTS 137	+/- -13	• 325	Years 1998-03	- 1 22	M Cont. MOUILLIERAT, Kael	POS LW		G 31	64	95	+/- -3	PIM 80	Years 2012-14
	L	POS	GP	G	A	PTS	+/-	PIM	Years		MUELLER, Brian	D		1	1	.5	Ö	. 5	1996-97
	LABELLE, Olivier	RW	- 6	0	2	2	Ó	· 11	2008-09		MURPHY, Darcy	LW	8	1	1	5	-3	4	2016-17
	LABRIE, Pierre-Cedric	LW	175	18	21	39.	-21	256	2007-10		MURRAY, Garth	C		9	15	24	-10	202	2010-12
	LACK, Eddie	G	53	0	.2	, 5	0.	4	2010-11	•	MURRAY, Marty	C		10	20	30	-1:	26	2009-10
	LAFORGE, Marc	D.	7.	0	0	0 :	-1	. 43	1997-98	200	N	POS	GP	G	Α	PTS	+/-	PIM	Years
	LAMMERS, John	LW .	11	. 0	0	.0	-7 _	2	2009-10	194	NAULT, Kamerin	LW	1	1 .	· 1	- 5	5	5	2018-19
1	LAMPL, Cody	D	38	0	. 0	. 0	-1 -	32	2013-14	2.5	NEAL, James	LW .		4	1	5 .	4	5	2008-09
	LANDMESSER, Derek	· D	11	. 0	0	0	-1	4	1998-00	19	NEGRIN, John	D	14	0	3	7 3	-1	6	2011-12
	LATENDRESSE, Olivier	ĹW	3	0	. 0	0	: -3	2	2009-10		NESBITT, Derek	RW · ·		0	4	.4	5	.0	2008-09
	LEBLANC, Derek	LW	11	0	1	1	-1	. 2	2009-10		NIELSEN, Chris	C	105	7,44	17	24	. 1	34	2002-04
	LEEB, Brad LEGACE, Manny	LW	60	17 0	. 15	32	-6 0	45 6	2001-02 1999-00		NIKU, Sami NOGIER, Nelson	D D		19 3 *	47 20	66 23	-13	44	2017-19 2016-19
	LEHOUX, Jason	LW	4	. 0		0	-1	17	2003-05		NOLAN, Brandon	LW		14	26	40	3	44	2003-06
	LEMIEUX, Brendan	LW	117	33	32	65	-5	306	2015-18		NORRIE, Jason	RW		0	0	0	·-1	55 -	2001-02
	LEMIEUX, Francis	C,	5	ď	0	0	ō	0,	2010-11		NYCHOLAT, Lawrence	D.		5	50	25	-4	53	2008-10
	LEONOV. Dmitri	LW .	57	. 6	8	14	-8	67	2000-01	1	0	POS		Ğ	A	PTS	+/-	PIM	Years
	LINDGREN, Mats	LW	4	Ō	1	1	-1	6	2002-03		O'BRIEN, Zach	RW .		D	0	0	- 0	0 -	2011-12
	LIPON, JC	RW	391	67	124	191	-6	739	2013-19		O'CONNOR, Ian	LW	3	0	1	1	-1	0	2013-14
	LODER, Jeff	C	7	0	2	2	5	4	1996-97		O'DELL, Eric	C		72	76	. 148	50	122	2011-15
	LODGE, Jimmy	RW	114	11	14	25	-53	46	2014-18		O'NEILL, Will	Ο.		23 -	.84	107	-30	.195	2011-15
	LOWRY, Adam	C	77	. 17	21	38	-4	55	12-14/15-16	i	OBERG, Evan	D		9	28	37	-50	92	2009-11
ŀ	LUCIUK, Andrew	LW	1	. 0	0,	0.	0	0	2001-02		OBSUT, Jaroslav	D .		17	39	- 56	14	101	98-99/02-04
	LUDWIG, Trevor	. D	16	0	0	0	0	. 18	2008-09	•	OLIGNY, Jimmy	D .		5	8	10	4	35	2018-19
	LUNDEN, Josh	LW .	65	14	-15	29	1.	. 60	2011-14		OLIVIER, Simon	D,		1	3	- 4	3	18.	2000-01
	LUTZ, Nathan	C	1 5	.0	0	0	0 -1	. 0	2005-06 2015-16		OLKINUORA, Jussi OLSEN, Ryan	. G C		0 17	1 16	1 33	0 -46	4 191	2012-16 2014-17
ŝ	LYNCH, Kevin	C	4	.0	0	0	. 0	. 5.	2005-06		OLVECKY, Peter	LW ·		1	3	4	-2	· . 0	2009-10
	LYSAK, Brett	POS	GP	Ğ	A.	PTS	+/-	PIM	Years		* ORESKOVICH, Victor	RW.	40	4	8	12	-8	38	2010-11
	MACDONALD, Jason	RW	112	30	37	67	-14	360	1998-00	-	OUELLET, Maxime	G		0	. 0	0.	Ö	0	2005-06
	MACENAUER, Maxime	С	77	11	12	23	-31	59	2011-13		OUELLET, Michel	RW		13	- 27	40	· 12	. 30	2008-09
	MACHACEK, Spencer	RW	118	29	46	75	-12	93	2011-13	b	Р	POS	GP	G 🙏	. A	PTS	- +/-	PIM	Years
	MACHESNEY, Daren	G	- 21	0	, 0	0	0	- 2	2009-10	× .	PAEK, Jim	D	9 .	Ö	. 2	5	1	12	1996-97
	MACINTYRE, Andy	LW	5	- 0	1	1 3	1	0	. 1999-00		PAINCHAUD, Chad	RW		0	0	0	-1	. 0	2009-10
	MACINTYRE, Drew	G	87	1	. 5	3	0	10.	2006-08		PANKEWICZ, Greg	RW		74	68	142	-7	468	1996-98
	MACKINNON, Kyle	C	118	18	48	66	50 -	- 54	2013-15		PANZARELLA, Andrew	RW		0	0	0	Ö	0	2014-15
	MACLEAN, Brandon	LW	40	0	. 2	5	-6	10 .	2014-15		PARDY, Adam	, 1D	3.	0	0	0.	-4	9 -	2013-14
	MACLEAN, John	RW	32	6	. 12	18	-12	28	2000-01		PARENT, Rich	G	26	0	0	· • 0	0	4	1997-98
	MACLISE, Cam	RW	105	9	11	20	10 - 2	36	2017-19		PARENT, Ryan PARROTT, Jeff	. D	61 197	1	34	38	20.	72 173	2010-11/14-15 1997-00
	MACQUEEN, Jamie MACWILLIAM, Andrew	- D	.5 72	0	1 14	1 15	-17	86 2	2013-14 2015-16		PARSONS, Don	RW	5	0	0	0	0	0	1998-99
	MAIER, Cole	·C	3	1	. 0	1	0	0	2018-19		PASQUALE, Eddie	G	112	0.	• 3	3	0	39	- 2011-14
	MAJIC, Xavier	C	1	0.	. 0	Ô	.0	0 .	1998-99	30	PAVELEC, Ondrej	G	18	0	0	0 ,	Ö	2	2016-17
١.	MANNINO, Peter	G	10	. 0	Ō	. 0	0	* 4	2011-12		PAYETTE, Andre	- LW		0	0	0	1	67	2002-03
	MARTENS, Andrew	D	11 .	0.	- 5	5	-1	6	2008-09		PEARCE, Elgin	LW	10 -	1	5	3	6	6	2016-18
	MARTIN, Craig	RW	30	4	3	. 7" .	- 4	505	1997-98	200	PECKER, Cory	RW	12	1	1.	2	-5	8	2004-05
	MARTO, Jake	D *	14.	0 ,	. 3	3	0	5 .	2011-13		PEDERSEN, Brent	- LW	29	4	1	5	-8	15	2018-19
	MARTYNYUK, Denis	LW	53	1	5	.3	€.5	4	2001-03		PELUSO, Anthony	RW		0	5	2 .	5	6	2016-17
	MASON, Steve	G,	1	0	0	. 0	0	.0	2017-18		PERRAULT, Joel	C		5	18	23	5	43	2010-11
	MAXWELL, Ben	C	117	19	. 46	65	-24	87	2011-13	34.7	PERRAULT, Kelly	D		0	0	. 0	. 4	23	1998-99
	MAXWELL, Tommy	RW	146	7	13	20	-25	398	2008-12		PETAN, Nic	. C .		28 0	61 0	89 0	. · · · · · · · · · · · · · · · · · · ·	54°	2015-18 2010-11
	MAY, Scott McARDLE, Kenndal	FM C	6 35	, 0 , 7	5	2 12	.5 . 0	.•0 64	2007-08		PETERS, Andrew PETIOT, Richard	D		1.	. 5	3	-5	55	2012-13
	McCAMBRIDGE, Keith	. D	. 3		1	1 .	-2	. 4	1999-00		PETRUIC, Neil	D		1	1	5	1	- 8	2009-10
	McCRORY, Scott	· Č	. 82	24	. 47	71-	-1	30	1996-97		PETTINGER, Matt	LW		17	16	33	5	31	2008-10
	McCUE, Matt	LW	10	1	0	1	-1	24	2009-10		PHILLIPS, Jamie	G		0	0	0 .	ō	17	2016-18
	McCUTCHEON, Mark	- C	12	0	0	. 0	-6	13	2009-10		PHINNEY, Colton	G	1	0 -	0.	. 0	0	. 0	2017-18
	McGINN, Tye	LW	26	. 5	4	6	-3	38	2018-19		PITTON, Jason	LW	1.	0	0.	. 0	-1	. 5	2010-11
	McGINNIS, Ryan	D	27	1	2	- 3 -	6	18	2009-11		PLESKACH, Adam	RW	1 '	0	0	0	0	2	2016-17
	McIVER, Nathan	D	244	6	•17	. 23	23	570	2005-10		PODOLLAN, Jason	RW	16	Ş.	5	7	-1	10	2000-01
	McKENZIE, Skyler	LW .	- 47	. 8	8	16	6	28	156		POIRIER, Emile	LW ·	. 24	3	5	8	-6	17	2018-19
1	McQUAT, Jason	RW	5	. 0	0.	. 0	0	. 0	. 1996-97		POOLMAN, Tucker	D		6	29	35	2	14	2017-19
	McVICAR, Rob	G	17	0	1	1	0	. 5	2003-06		POPE, Matt	. RW D		5 / 22 /	8	13 71	-11	29 54	2008-10
	MEECH, Derek	D RW	52 8	3	.55	25 1	-11 -2	38 4	2011-13 2007-08		POSTMA, Paul PROKOPEC, Mike	RW		23 [°]	21	- 44	1	100	11-14/15-16 1999-00
	MELANSON, Mathieu MELCHIORI, Julian	D.	324	12	42	54	-5	204	2011-18		PRONGER, Sean	. C		38	41	79	4	174	99-01/03-04
	MEURS, Garrett	RW	3.	0	0	0	1	0	2017-18		PRUDDEN, Josh	Č		1	0	1	1	0	2007-08
	MICHAUD, Alfie	G	.35	0	1	1	Ô	7	2001-02		PUNCHARD, Brett	. C		8	14	55	-1	. 31	1997-98
	MILLER, Aren	G	. 1	0	Ō	Ô	0.	Ö	2000-01		PURDIE, Brad	C		29	43	72	9	73	1997-98
	MINARD, Mike	G	1	0-	0	0	0,	0	2002-03		R	POS	GP	G	Α	PTS	+/-	PIM	Years
	MINGO, Dajon	D	3	0	0	0	3.	0	2018-19	100	RAFFL, Thomas	LW		5	5	10	-6	'42	2015-16
	MOJZIS, Tomas	D	180	17	49	66.	-10	164	2003-06		RAHIMI, Daniel	RW		4 *	7	- 11	12	86	2006-09
	MONGEAU, Michel	C	43	12	55	34	7	24	1997-98		RALLO, Greg	C		8	10	18	-2	19	2007-09
	MONTGOMERY, Jim	C	67	18	28	46	11	111	1999-00		RAMSEY, Travis	. D		9	49	58	10	281	2007-13
	MOORE, Barrie	LW	. 2	0	0	, 0	.0	0 .	2000-01		RANKIN, Evan	F F		9	0 •12	· 1 · 21	1 6	4 12	2009-10
	MOORE, Bryan	LW	. 5	0	O	0 .	1 4	. 0	2016-17		RAYMOND, Mason READY, Ryan	LW.		9 54	76	130	-15	180	2006-08 2001-04
	MOORE, Dean MORAN, Brad	F	· 3	0 47	. 0 103	. 0 150	O	7 - 96	1996-97 2006-08		REDMOND, Zach 🥕	D .		22 22	53	75	24	.93	2011-14
	MORIN, Stephane	C	12	3	103	150	4	4	1996-97		REICHEL, Kristian	. C		5	8-	. 10	-3	14	2018-19
1	MORRIS. Keith	LW	4 -	0	5	5	-1.	0	1996-97		REID, Brandon	C.		70	111	181	-6	63	01-04/06-07
	MORRISON, Justin	RW	231	49	43	92	-6	110	2001-05		REID, Brodie	RW		0	0	0	-5.	.0	2014-15
	MORRISSEY, Josh	- D	65	3	20	23	-8	49	13-14/15-16	i. ,	REMPEL, Nathan	RW	12	Ö ,	1 '	1	-4	19	2000-01
	MORROW, Scott	LW '	8	1	2	. 3	-4	6	2000-01	- K	REZANSOFF, Jessie	RW		0	0	0	.0	0	1999-00
	MOSCEVSKY, Yuri	LW	12	0.	. 0	0	4	76	2005-06		RICCIARDI, Jeff	. D		3 🗦	55	25	-4	271	1996-97
	MOSS, Tyler	G	74	0	3	3	0	29	2002-04		RICHARDSON, Bruce	С		8	9	, . 17	7	131	2000-01
					A		_			Aug./L		2027	4.5						

ò				• •						
	R Cont.	POS	GP	Ģ	Α.	PTS	+/-	PIM	Years 1999 PR	S Con
	RICHTER, Barry RIDLEY, Mike	. C	19 4	5 2	. 4 2.	9	1	6 0	1999-00 1997-98	ST. CRO STANLE
	RIENDEAU, Vincent	G	41	0	0	0.	0	2	1996-97	STASTN
	RILEY, Blair	RW	141	15	24	39-	4	249	2013-15	STAUBE
	ROBINSON, Buddy	-RW.	74"	25	58,	53	17	64	2017-18	STEVEN
	ROCHON, Patrick	П	-1	0	1	1.	1	0	1999-00	STEWA
	RODGERS, Marc	RW	34 -	8	. 10	-18	-7	77	1999-00	STOYKE
	ROE, Logan	D	. 1	0	. 0	0	0	0	2018-19	STRACH
	ROGERS, Kyle	RW	2 🌦	0	0	0	0	0	2011-12	* STRAIT
	ROMANIUK, Russ	LW	51	14	14	28	-1	51	1996-98	. SUESS,
	ROME, Aaron	D	. 7	6	., 1	7.	-1	15	2009-10	SUTTER
	ROME, Reagan	D	. 7	0	1	1	-3	₹ 2	2006-07	SUTTON
	ROSA, Marco	C	162	41	7-75	116	12	64	2009-12	SWANS
	ROSATI, Mike	G	8	0	1	1 .	0	0 .	1998-99	SWEAT
	ROSLOVIC, Jack	С.	97	28	55	. 83	-1	30	2016-18	SWEAT
	ROY, Jimmy	LW	603 2 22	101 ^a	111	212	-32 -3	1434 48	1997-06 1996-97	TALLAII
	ROY, Martin RUARK, Mike	D	280	11	28	39	-3 -7	838	1996-97	TAMBE
	RULLIER, Joe	D	24	. 5	6	8	1	62	2006-07	TANEV,
	RYAN, Prestin	D	122	16	28	44	-7	188	2005-07	TANEV,
	RYPIEN, Rick	C	116	16	. 23	39	-23	252	04-08/10-11	TARDIF
	S	POS	GP	G	A	PTS	+/-	PIM	Years	TARDIF
	SABOURIN, Dany	G	5	. 0	0,	0	. 0	0	2006-07	TELEGI
	SALAJKO, Jeff	G	15	0	0	0	0	2	1999-02	TEZIKO
	SALCIDO, Brian	D	68	8	10	18	-11	. 50	2009-10	THIESS
	SALO, Sami	· D	3	5	0	5	-2	5.	2010-11	THOMA
	SAMSON, Jerome	RW	68	27	29	56	6	49	2013-14	THOML
	SANFORD, Curtis	- G	16	0	1	1	. 0	0	2008-09	THOMP
	SANTALA, Tommi SAPONARI, Vinny	LW RW	· 7	0	3 1	- 3.	. 0	8	2006-07	TOEWS, TOK, Ch
	SARNO, Peter	L. V	103	21	75	96	3	59	2003-05	TOUSIG
	SAUVE, Yann	D	43	4	- 11	15	-5	24	2010-11/14-15	TREMB
	SAVAGE, Andre	C	76	35	26	61	14	115	2001-02	TREMB
	SAWADA, Raymond .	RW	134	20	33	53	-12	133	2008-09/11-13	TROPPE
	SCHILLING, Cameron	D	135	12	49	61	27	57	2017-19	TROTTE
	SCHNEIDER, Andy	LW	79	14	37	71	-13	142	1996-97	U
	SCHNEIDER, Cory	G	136	0	-3	. 3	0.	4	2007-10	USTASK
	SCHNEIDER, Mathieu	D	8 ,	3	5	5	-5	8	2009-10	VARIAN
	SCHNEIDER, Stefan	F C	47	2 14	. 2	4 . 37	-5.	9	2010-11	VARLAN VASILJE
	SCHROEDER, Jordan SCHNELL, Ryan	LW	72 61	14	. 23 0	. 1	-8 -3	. 10 177	2009-11 2012-14	VEILLE
	SCHULZ, David	D	1	0 .	. 0	0	Ö	5	2007-08	VESALA
	SCHULTZ, Jesse	RW	219	64	. 67	131	-4	133	2003-07	VIGILA
	SCISSONS, Jeff	C	7	0	0	0	-1	. 2	2001-02	VOLPAT
	SEABROOK, Keith	D	15	1	2	- 3	-2	8	2010-11	VYDARE
	SECORD, Brian	C.	26	.2	6 -	- 8	-6	54	1997-98	<u>W</u>
	SEHER, Kurt	D	3	0	. 1	1,	-3	. 2	1996-97	WALKE
è	SELMSER, Sean	LW	4	0	. 2	5	-2	12	1996-97	WALLAG
	SEROV, Vlad	RW	.51	11	9	50	14	16	1999-00	WALSK
	SERVILLE, Brennan SEXTON, Dan	RW	15 13	0 5	· 0	- 12 - 0	-6 7	10	2015-16 2009-10	WAUGH
	SGARBOSSA, Mike	C	68	16	24	.4n	8 -	88	2017-18	WEIMA
	SHANNON, Ryan	C-	13	1.	. 7	8	7	10 -	2007-08	WEING
	SHAPLEY, Larry	RW	18	ō	Ó	0	-1	83	1999-00	WELLER
	SHARROW, Jimmy	D	62	6	22	28 -	5	30	2007-09	WELYCH
	SHAW, Logan	С	63	27	19	46	-25	. 38	2018-19	WHITE,
	SHIROKOV, Sergei	RW	152	44	-59	103	6	83	2009-11	WHITM
	SHMYR, Jason	LW	61	. 1	-1	. 2	0	229	98-99/02-03	WIEBE,
	SHULMISTRA, Richard	G	44	0	5	. 5	. 0	.Q	1998-99	WILLIA
	SIDES, Joey	LW	6	0	. 2	2	1 -4	5	2012-13	WILSON
	SIMEK, Juraj SKINNER, Brett	RW	66 65	7 4 .	10 21	17 25	-2	30 33	2007-08 2005-06	WILSON
	SKUDRA, Peter	G	1	0	. 0	0	0	0	2002-03	WINNE
	SLATTENGREN, Aaron	-LW	5	Ö	. 0	Ö	-1	. 0	. 2007-08	WOOD,
	SLOAN, Tyler	D	4	. 0	0	0	-5	0	2005-06	WOODS
	SMITH, Darryl	C.	1	0	0	. 0	-1	0	2009-10	WREGG
	SMITH, Jeff	LW	1	0	0	0	0	12	2005-06	YEO. D.
	SMITH, Nathan	С	293	. 44	58	102	-37	301	2002-07	YEO, Dy YETMAI
	SMITH, Tim	C	33	4	0	4	-1	6	2002-05	YETMAI YOUNG,
	SOARES, Josh	F D	15	1	6.	7 .	0	10	2008-09	Z Z
	SOL, Cody SOUTHERN, Dirk	C	27 17	1	3	-4 -4	0	63 12	2012-14	ZAJAC,
	SOUTHORN, Jordon	П	5	0	0	0	0	5	2015-16	ZAJAC,
	SPACEK, Michael	C	148	27	53	- 80	-14	64	2016-18	ZULTEK
	SPENCER, Tim	LW	. 4	0	0	0	-5	2 .	2008-09	ZUREVI
	SPRING, Corey	RW	8	2	2	4	-1	8	1999-00	

								Acres 100
S Cont.	POS	GP	G	Α	PTS	+/-	PIM	Years
ST. CROIX, Chris	. D	28	1	- 1	2	-5	22	02-04/08-09
STANLEY, Logan	D	73	6	16	55	-9	70 -	2018-19
STASTNY, Yan	С	16	. 5	4	6	-6	18	2009-10
STAUBER, Robb	. 'G	-5	0	0	0	0	Π	1998-99
STEVENS, Mike	IW	22	8	4	12	-5	54	1996-97
STEWART, Michael	D	555	16	40	56	-13	425	1998-00
STOYKEWYCH, Peter	, D	255	19	152	- 71	20	179	2014-19
STRACHAN, Wayne	Ĉ	25	3	10	13	-4	24	1996-97
STRAIT, Brian	Ď	58	5	12	14	-4_	36	2016-17
		35	9		. 14	-1	8	
SUESS, C.J.	LW :	52 58	8	5 10		-1 4		2017-19
SUTTER, Brody	C	-			18		-22	2017-18
SUTTON, Ken	D	. 20	. 3	. 10	13	-4	48	1996-97
SWANSON, Kevin	G	.1	0	. 0	0 .	. 0	0	2001-02
SWEATT, Bill	LW	80	. 19	- 27	46	-9	28	2010-11
SWEATT, Lee	. D	41	-5	9	14	15	18	2010-11
To the state of th	POS	GP	G	-A	PTS	+/-	PIM	Years
TALLAIRE, Sean	RW	74	21	59 .	50	-15	67	1996-97
TAMBELLINI, Jeff	LW	7	5	2	7-	4	0	2010-11
TANEV, Brandon	LW	23	-,2	. 7	- 9	-1	13	2016-17
TANEV, Chris	П	39	ī	8	9	5	16	2010-11
TARDIF, Jamie	RW	1	Ô	Ö	0	Ö	0,	2006-07
TARDIF, Patrice	C	113	33	53	86 .	15	158	1998-00
	LW	34	3	7	10	1	. 130	2012-13
TELEGIN, Ivan	LW.		5		11	-4	-	
TEZIKOV, Alexei		28		6			16	2001-02
THIESSEN, Travis	D	25	· 0 .	. 8	8	-1	28	1996-97
THOMAS, Scott	-RW	126	66	43	109	17	61	97-99/00-01
THOMLINSON, Dave	LW-	28	1	4	. 5	-4	55	1997-98
THOMPSON, Scott	D .	1	0	0	0	0	0	1997-98
TOEWS, Krister	G	0.	.0	0	0.7	0	0'.	2007-08
TOK, Chris	D	58	0	- 5	5	-12	95	1996-98
TOUSIGNANT, Mathieu	. C	5	ō	1	1	-1	17	2012-13
TREMBLAY, Hunter	LW	17	1	5	ĥ	-5	. 15	2012-13
TREMBLAY, Yannick	Ď	45	12	· 21	33	5	40	2006-07
	RW .	, 1		U	. U.	-1	n Hu	
TROPPER, Marc			0	_			-	2000-01
TROTTER, Brock	C	-5	0	0	0	0	4	2011-12
U	POS	GP	G	A	PTS	+/-	PIM	Years -
HOTACHT NA II			_					
USTASKI, Matt	LW ·	1	0	, 0	0	·-l	. 0	2017-18
V	POS	l GP	Ğ	. O A	PTS	·-l +/-	0 PIM	Years
VARLAMOV, Sergei	POS LW	1 GP 12	G	. 0 A	PTS	-1 +/- -3	0 PIM 10,	Years 2003-04
VARLAMOV, Sergei VASILJEVS, Herbert	POS LW RW	1 GP 12 100	G 4	. 0 A 2 .43	PTS 6 65	-1 + /- -3 -2	0 PIM 10 40	Years 2003-04 2001-03
VARLAMOV, Sergei VASILJEVS, Herbert VEILLEUX, Eric	POS LW RW C	1 GP 12 100 73	4 22 14	0 A 2 43 13	PTS 6 65 27	-1 + /- -3 -2 -3	0 PIM 10 40 102	Years 2003-04 2001-03 1999-00
VARLAMOV, Sergei VASILJEVS, Herbert	POS LW RW C LW	1 GP 12 100 73 22	G 4	. 0 A 2 .43	6 65 27 13	-1 + /- -3 -2	0 PIM 10 40	Years 2003-04 2001-03 1999-00 2018-19
VARLAMOV, Sergei VASILJEVS, Herbert VEILLEUX, Eric	POS LW RW C	1 GP 12 100 73	4 22 14	0 A 2 43 13	PTS 6 65 27	-1 + /- -3 -2 -3	0 PIM 10 40 102	Years 2003-04 2001-03 1999-00
VARLAMOV, Sergei VASILJEVS, Herbert VEILLEUX, Eric VESALAINEN, Kristian	POS LW RW C LW	1 GP 12 100 73 22	4 22 14 4	0 A 2 43 13	6 65 27 13	-1 + /- -3 -2 -3 -1	0 PIM 10 40 102 10	Years 2003-04 2001-03 1999-00 2018-19
V VARLAMOV, Sergei VASILJEVS, Herbert VEILLEUX, Eric VESALAINEN, Kristian VIGILANTE, Mike VOLPATTI, Aaron	LW RW. C LW RW. F	1 GP 12 100 73 22 3 61	4 22 14 4 0 3	0 A 2 43 13 9 0	6 65 27 13 0 13	-1 +/- -3 -2 -3 -1 1 -6	0 PIM 10 40 102 10 0 91	Years 2003-04 2001-03 1999-00 2018-19 2007-08 2009-11
VARLAMOV, Sergei VASILJEVS, Herbert VEILLEUX, Eric VESALAINEN, Kristian VIGILANTE, Mike VOLPATTI, Aaron VYDARENY, Rene	LW RW C LW RW F	1 GP 12 100 73 22 3 61 182	4 22 14 4 0 3	0 A 2 43 13 9 0 10 29	6 65 27 13 0 13 36	-1 +/- -3 -2 -3 -1 1 -6 -3	0 PIM 10 40 102 10 0 91 77	Years 2003-04 2001-03 1999-00 2018-19 2007-08 2009-11 2001-04
V VARLAMOV, Sergei VASILJEVS, Herbert VEILLEUX, Eric VESALAINEN, Kristian VIGILANTE, Mike VOLPATTI, Aaron VVDARENY, Rene W	LW RW. C LW RW. F	1 GP 12 100 73 22 3 61 182 GP	4 22 14 4 0 3 7	0 A 2 43 13 9 0 10 29 A	6 65 27 13 0 13 36 PTS	-1 -4- -3 -2 -3 -1 -1 -6 -3 -4-	0 PIM 10 40 102 10 0 91	Years 2003-04 2001-03 1999-00 2018-19 2007-08 2009-11 2001-04 Years
V VARLAMOV, Sergei VASILJEVS, Herbert VEILLEUX, Eric VESALAINEN, Kristian VIGILANTE, Mike VOLPATTI, Aaron VYDARENY, Rene W WALKER, Ben	LW RW C LW RW F D POS	1 GP 12 100 73 22 3 61 182 GP 52	G 4 22 14 4 0 3 7 G	0 A 2 43 13 9 0 10 29 A	PTS 6 65 27 13 0 13 36 PTS	-1 +/- -3 -2 -3 -1 1 -6 -3 +/-	0 PIM 10 40 102 10 0 91 77 PIM 24	Years 2003-04 2001-03 1999-00 2018-19 2007-08 2009-11 2001-04 Years 2014-16
V VARIAMOV, Sergei VARIAMOV, Sergei VARILYEVS, Herbert VEILLEUX, Eric VESALAINEN, Kristian VIGILANTE, Mike VOLPATTI, Aaron VYDARENY, Rene W WALKER, Ben WALLACE, Buddy	LW RW C LW RW F D POS	1 GP 12 100 73 22 3 61 182 GP 52 8	6 4 22 14 4 0 3 7 G	0 A 2 43 13 9 0 10 29 A 5	PTS 6 65 27 13 0 13 36 PTS 7 1	-1 +/- -3 -2 -3 -1 1 -6 -3 +/- -19 -2	0 PIM 10 40 102 10 0 91 77 PIM 24 2	Years 2003-04 2001-03 1999-00 2018-19 2007-08 2009-11 2001-04 Years 2014-16 1999-00
V VARLAMOV, Sergei VASILJEVS, Herbert VEILLEUX, Eric VESALAINEN, Kristian VIGILANTE, Mike VOLPATTI, Aaron VYDARENY, Rene W WALLACE, Benddy WALLACE, Buddy WALSKY, Eric	POS LW RW C LW RW F D POS RW C	1 GP 12 100 73 22 3 61 182 GP 52 8 42	6 4 22 14 4 0 3 7 G 2 0 2	0 A 2 43 13 9 0 10 29 A 5 1	PTS 6 65 27 13 0 13 36 PTS 7 1 13	-1 +/- -3 -2 -3 -1 1 -6 -3 +/- 19 -2 4	0 PIM 10 40 102 10 0 91 77 PIM 24 2 6	Years 2003-04 2001-03 1999-00 2018-19 2007-08 2009-11 2001-04 Years 2014-16 1999-00 2008-10
V ARLAMOV, Sergei VASTLJEVS, Herbert VETLLEUX, Eric VESALAINEN, Kristian VESALAINEN, Kristian VEGLANTE, Mike VOLPATTI, Aaron VVDARENY, Rene W WALLKER, Ben WALLACE, Buddy WALSKY, Eric WARRINER, Todd	POS LW RW C LW RW F D POS RW C RW LW	1 GP 12 100 73 22 3 61 182 GP 52 8 42 30	6 4 22 14 4 0 3 7 G 2 0 2 7	0 A 2 43 13 9 0 10 29 A 5 1 11 13	PTS 6 65 27 13 0 13 36 PTS 7 1 13 20	-1 +/- -3 -2 -3 -1 1 -6 -3 +/- 19 -2 4 -6	0 PIM 10 40 102 10 0 91 77 PIM 24 2 6 32	Years 2003-04 2001-03 1999-00 2018-19 2007-08 2009-11 2001-04 Years 2014-16 1999-00 2008-10 2001-02
V VARLAMOV, Sergei VASILJEVS, Herbert VEILLEUX, Eric VESALAINEN, Kristian VIGILANTE, Mike VOLPATIT, Aaron VVDARENY, Rene W WALLACE, Buddy WALSKY, Fric WARRINER, Todd WAUGH, Gooff WARGH, Gooff WARLOG, Beoff	POS LW RW C LW RW F D POS RW C RW LW LW D	1 GP 12 100 73 22 3 61 182 GP 52 8 42 30 31	G 4 22 14 4 0 3 7 G 2 0 2 7	0 A 2 43 13 9 0 10 29 A 5 1 11 13 1	PTS 6 65 27 13 0 13 36 PTS 7 1 13 20 1	-1 +/- -3 -2 -3 -1 -1 -6 -3 -4 -6 0	0 PIM 10 40 102 10 0 91 77 PIM 24 2 6 32 45	Years 2003-04 2001-03 1999-00 2018-19 2007-08 2009-11 2001-04 Years 2014-16 1999-00 2008-10 2001-02 2009-11
V VARLAMOV, Sergei VASILJEVS, Herbert VEILLEUK, Eric VESALAINEN, Kristian VIGILANTE, Mike VOLPATTI, Aaron VVMALKACE, Bend WALLACE, Buddy WALLACE, Buddy WALSKY, Fric WARRINER, Todd WANGH, Geoff WEIMAN, Tyler	LW RW C LW RW F D POS RW C RW LW LW D G	1 GP 12 100 73 22 3 61 182 GP 52 8 42 30 31 29	G 4 22 14 4 0 3 7 G 2 0 2 7 0	0 A 2 43 13 9 0 10 29 A 5 1 11 13 1 0	PTS 6 65 27 13 0 13 36 PTS 7 1 13 20 1	-1 +/- -3 -2 -3 -1 1 -6 -3 -4/- -19 -2 4 -6 0 0	0 PIM 10 40 102 10 0 91 77 PIM 24 2 6 32 45 2	Years 2003-04 2001-03 1999-00 2018-19 2007-08 2009-11 2001-04 Years 2014-16 1999-00 2008-10 2001-02 2009-11 2010-11
V VARLAMOV, Sergei VASILJEVS, Herbert VEILLEUX, Eric VESALAINEN, Kristian VIGILANTE, Mike VOILPATTI, Aaron VVOLARENY, Rene W WALKER, Ben WALLACE, Buddy WALSKY, Eric WARDINER, Todd WAUGH, Geoff WEIMAN, Tyler WEIMAN, Tyler	LW RW C LW RW F D POS RW C RW LW D G RW	1 GP 12 100 73 22 3 61 182 GP 52 8 42 30 31 29 4	G 4 22 14 4 0 3 7 G 2 0 2 7 0	0 A 2 43 13 9 0 10 29 A 5 1 11 13 1 0 1	PTS 6 65 27 13 0 13 36 PTS 7 1 13 20 1 0 1	-1 +/- -3 -2 -3 -1 1 -6 -3 -/- -19 -2 4 -6 0 0 -5	0 PIM 10 40 102 10 0 91 77 PIM 24 2 6 32 45 2 11	Years 2003-04 2001-03 1999-00 2018-19 2007-08 2009-11 2001-04 Years 2014-16 1999-00 2008-10 2001-02 2009-11 2010-11 1998-97
V VARLAMOV, Sergei VASILJEVS, Herbert VEILLEUX, Eric VESALAINEN, Kristian VIGILANTE, Mike VOLPATIT, Aaron VVDARENY, Rene W WALLACE, Buddy WALLSKY, Fric WARRINER, Todd WANGR, Geoff WEIMAN, Tyler WEINGARTINER, Rob WELLER, Shawn	POS LW RW C LW RW F D POS RW C RW LW LW LW LW LW LW LW	1 GP 12 100 73 22 3 61 182 GP 52 8 42 30 31 29 4 111	G 4 22 14 4 0 3 7 G 2 0 2 7 0 0 2 7	0 A 2 43 13 9 0 10 29 A 5 1 11 13 1 0 1 25	PTS 6 65 27 13 0 13 36 PTS 7 1 13 20 1 0 1 47	-1 +/- -3 -2 -3 -1 1 -6 -3 -/- -19 -2 4 -6 0 0 -5 -6	0 PIM 10 40 102 10 0 91 77 PIM 24 2 6 32 45 2 11 78	Years 2003-04 2001-03 1999-00 2018-19 2007-08 2009-11 2001-04 Years 2014-16 1999-00 2008-10 2000-12 2009-11 2010-11 2010-13
V VARIAMOV, Sergei VASILJEVS, Herbert VEILLEUX, Eric VESALAINEN, Kristian VIGILANTE, Mike VOLPATTI, Aaron VYOLARTNY, Rene W WALKER, Ben WALLACE, Buddy WALSKY, Eric WARINER, Todd WAUGH, Geoff WEILMAN, Tyler WEIMAN, Tyler WEIMAR, Tyler WEILMAR, Shawn WELLER, Shawn WELLYEK, Shawn WELLYEK, ABERT	POS LW RW C LW RW F D POS RW C RW LW LW RW RW	1	G 4 22 114 4 0 3 7 7 G 2 0 2 7 0 0 0 22 1	0 A 2 43 13 9 0 10 29 A 5 1 11 13 1 0 1 25 1	PTS 6 65 27 13 0 13 36 PTS 7 1 13 20 1 0 1 47 2	1 +/- 3 -2 -3 -1 1 -6 -3 +/- 19 -2 4 -6 0 0 -5 -6 -1	0 PIM 10 40 102 10 0 91 77 PIM 24 2 6 32 45 2 11 78 2	Years 2003-04 2001-03 1999-00 2018-19 2007-08 2009-11 2001-04 Years 2014-16 1999-00 2008-10 2001-02 2009-11 1996-97 2010-13 2017-18
V VARLAMOV, Sergei VASILJEVS, Herbert VEILLEUX, Eric VESALAINEN, Kristian VIGILANTE, Mike VOLPATIT, Aaron VVDARENY, Rene W WALLACE, Buddy WALLSKY, Fric WARRINER, Todd WAUGH, Geoff WEIMAN, Tyler WEINGARTINER, Rob WELLER, Shawn	LW RW C LW RW F D POS RW LW LW LW RW RW RW	1 GP 12 100 73 22 3 61 182 GP 52 8 42 230 31 29 4 111 8 27	G 4 22 114 4 0 3 7 7 G 2 0 2 7 0 0 0 22 1 5	0 A 2 43 13 9 0 10 29 A 5 1 11 13 1 0 1 25 1 2	PTS 6 65 27 13 0 13 36 PTS 7 1 13 20 1 0 1 47 2 7	1 +/- 3 -2 -3 -1 1 -6 -3 +/- 19 -2 4 -6 0 0 -5 -6 -1 -4	0 PIM 10 40 102 10 0 91 77 PIM 24 2 6 32 45 2 11 78 2 57	Years 2003-04 2001-03 1999-00 2018-19 2007-08 2009-11 2001-04 Years 2014-16 1999-00 2008-10 2001-02 2009-11 2010-11 1998-97 2010-13 2017-18 2018-19
V VARIAMOV, Sergei VASILJEVS, Herbert VEILLEUX, Eric VESALAINEN, Kristian VIGILANTE, Mike VOLPATTI, Aaron VYOLARTNY, Rene W WALKER, Ben WALLACE, Buddy WALSKY, Eric WARINER, Todd WAUGH, Geoff WEILMAN, Tyler WEIMAN, Tyler WEIMAR, Tyler WEILMAR, Shawn WELLER, Shawn WELLYEK, Shawn WELLYEK, ABERT	POS LW RW C LW RW F D POS RW C RW LW LW RW RW	1	G 4 22 114 4 0 3 7 7 G 2 0 2 7 0 0 0 22 1	0 A 2 43 13 9 0 10 29 A 5 1 11 13 1 0 1 25 1	PTS 6 65 27 13 0 13 36 PTS 7 1 13 20 1 0 1 47 2 7 4	1 +/- 3 -2 -3 -1 1 -6 -3 +/- 19 -2 4 -6 0 0 -5 -6 -1	0 PIM 10 40 102 10 0 91 77 PIM 24 2 6 32 45 2 11 78 2	Years 2003-04 2001-03 1999-00 2018-19 2007-08 2009-11 2001-04 Years 2014-16 1999-00 2008-10 2001-02 2009-11 1996-97 2010-13 2017-18
V VARLAMOV, Sergei VASILJEVS, Herbert VEILLEUX, Fric VESALAINEN, Kristian VIGILANTE, Mike VOLPATTI, Aaron VOTARENY, Rene W WALKER, Ben WALLACE, Buddy WALSKY, Fric WARINER, Todd WAUGH, Geoff WEIMAN, Tyler WEIMANN, Tyler WEINBARTMER, Rob WELLYERK, Shawn WELYCHKA, Brett WHITE, Ryan	LW RW C LW RW F D POS RW LW LW LW RW RW RW	1 GP 12 100 73 22 3 61 182 GP 52 8 42 230 31 29 4 111 8 27	G 4 22 114 4 0 3 7 7 G 2 0 2 7 0 0 0 22 1 5	0 A 2 43 13 9 0 10 29 A 5 1 11 13 1 0 1 25 1 2	PTS 6 65 27 13 0 13 36 PTS 7 1 13 20 1 0 1 47 2 7	1 +/- 3 -2 -3 -1 1 -6 -3 +/- 19 -2 4 -6 0 0 -5 -6 -1 -4	0 PIM 10 40 102 10 0 91 77 PIM 24 2 6 32 45 2 11 78 2 57	Years 2003-04 2001-03 1999-00 2018-19 2007-08 2009-11 2001-04 Years 2014-16 1999-00 2008-10 2001-02 2009-11 2010-11 1998-97 2010-13 2017-18 2018-19
V VARLAMOV, Sergei VASILJEVS, Herbert VELLEUX, Eric VESALAINEN, Kristian VIGILANTE, Mike VOLPATIT, Aaron VVDLARTIT, Aaron VVDLARTIT, Aaron VVDLARTIN, Rene W WALKER, Ben WALLAGE, Buddy WALSKY, Eric WALGH, Geoff WALGH, Geoff WELMAN, Tyler WEIMORATINER, Rob WELLER, Shawn WHITMORE, Derek WHITE, Ryan WHITMORE, Derek WIEBE, Shayne	LW RW C LW RW F D POS RW LW	1 GP 12 100 73 22 3 61 182 GP 52 8 42 29 4 111 8 27 7	G 4 22 14 4 0 3 7 G 2 0 2 7 0 0 0 22 1 5 1	0 A 2 43 13 9 0 0 10 29 A 5 1 11 13 1 0 1 25 1 2 3	PTS 6 65 27 13 0 13 36 PTS 7 1 13 20 1 0 1 47 2 7 4	1 +/- 3 -2 -3 -1 1 -6 -3 -/- 19 -2 4 -6 0 0 -5 6 -1 -4 -2 0	0 PIM 10 40 102 10 0 91 77 PIM 24 2 6 32 45 2 11 78 2 57 2 2	Years 2003-04 2001-03 1999-00 2018-19 2007-08 2009-11 2001-04 Years 2014-16 1999-00 2008-10 2001-02 2009-11 2010-13 2017-18 2018-19 2018-19 2018-19 2018-19 2018-19 2018-19 2018-19 2018-19 2018-19 2018-19
V VARLAMOV, Sergei VASILJEVS, Herbert VEILLEUX, Eric VESALAINEN, Kristian VIGILANTE, Mike VOLPATIT, Aaron VOTARENY, Rene W WALLAGE, Buddy WALSKY, Fric WARLINER, Todd WAUDH, Geoff WEIMAN, Tyler WEIMARTHER, Rob WELLER, Shawn WELVCHKA, Brett WHITE, Ryan WHITMORE, Derek WILLER, Shayne WHITMORE, Derek WILLEAMS, Jack	LW RW C LW F D POS RW LW LW LW LW RW LW	1 GP 12 1000 73 22 3 61 182 GP 52 8 42 30 31 29 4 111 8 8 27 7 12 4	6 4 22 14 4 0 3 7 6 2 0 0 2 7 0 0 0 2 1 1 1 1 1 1 1 1 1 1 1 1 1 1 1 1	0 A 2 43 13 9 0 10 29 A 5 1 11 12 25 1 2 2 3 4 1 1	PTS 6 65 27 13 0 13 36 PTS 7 1 13 20 1 0 1 47 2 7 4 4	1 +/- 3 2 3 1 1 6 3 +/- 19 2 4 6 0 0 5 6 1 4 2 0 2	0 PIM 10 40 102 10 0 91 77 PIM 24 2 45 2 11 78 2 57 2 0	Years 2003-04 2001-03 1999-00 2018-19 2007-08 2009-11 2001-04 Years 2014-16 1999-00 2008-10 2001-02 2009-11 2010-11 1998-97 2010-13 2017-18 2018-19 2018-13 2011-12 1997-98
V VARIAMOV, Sergei VASILJEVS, Herbert VEILLEUX, Eric VESALAINEN, Kristian VIGILANTE, Mike VOIPATTI, Aaron VYDIARENY, Rene W WALKER, Ben WALLACE, Buddy WALSKY, Eric WARRINER, Todd WAUGH, Geoff WEIMAN, Tyler WEIMAN, Tyler WEIMAN, Tyler WEIMAR, Brett WHITE, Ryan WHITMORE, Derek WIESES, Shayne WILLIAMS, Jack WILLSON, Carey	LW RW C LW F D POS RW LW C	1 GP 12 1000 73 22 3 61 182 GP 52 8 42 29 4 111 8 27 7 12 4 7	G 4 22 14 4 0 3 3 7 G 2 0 0 0 0 2 2 1 5 1 0 0 1 0 0 0 0 0 0 0 0 0 0 0 0 0 0	0 A 2 43 13 9 0 0 10 29 A 5 1 11 13 1 25 1 2 2 3 4 4 1 4	6 6 65 27 13 0 13 36 PTS 1 13 20 1 1 47 2 7 4 4 4 4 2 2 4	1 +/- 3 2 3 1 1 6 3 +/- 19 2 4 6 0 0 5 6 1 4 2 0 2 8	0 PIM 10 10 40 102 10 0 91 77 PIM 24 2 6 32 45 2 11 78 2 57 2 0 2	Years 2003-04 2001-03 1999-00 2018-19 2007-08 2009-11 2001-04 Years 2014-16 1999-00 2009-11 2010-12 2019-13 2017-18 2018-19 2018-19 2018-19 2018-19 2018-19 2018-19 2018-19 2018-19 2018-19 2018-19 2018-19 2018-19 2018-19
V VARLAMOV, Sergei VASILJEVS, Herbert VEILLEUX, Eric VESALAINEN, Kristian VIGILANTE, Mike VOILPATTI, AARON VOLPATTI, AARON W WALKER, Ben WALLACE, Buddy WALSKY, Eric WARINER, Todd WAUGH, Seoff WEIMAN, Tyler WEIMAN, Tyler WEIMAN, Tyler WEINGARTNER, Rob WEILLER, Shawn WHITMORE, Derek WHITE, Ryan WHITMORE, Derek WHITE, Ryan WHITMORE, Derek WILLIAMS, Jack WILLSON, Carey WILSON, Carey WILSON, Tyson	POS LW RW C LW RW F D RW C C RW LW	1 GP 12 1000 73 22 3 61 182 GP 52 8 42 23 0 31 29 4 1111 8 27 7 12 4 7 3	6 4 22 14 4 0 3 7 6 2 0 0 2 7 0 0 0 2 1 1 5 1 0 0 0 0 0 0 0 0 0 0 0 0 0 0 0 0	0 A 2 4 3 13 9 0 10 29 A 5 1 11 13 1 0 1 25 3 4 4 1 4 0 0	6 65 67 13 0 13 36 PTS 7 1 13 20 1 47 2 7 4 4 4 2 4 0	1 +/-	0 PIM 10 10 102 10 0 91 77 PIM 24 6 32 45 2 11 78 2 0 2 0	Years 2003-04 2001-03 1999-00 2018-19 2007-08 2009-11 2001-04 Years 2014-16 1999-00 2008-10 2010-02 2009-11 2010-11 1996-97 2010-13 2017-18 2018-19
V VARLAMOV, Sergei VASILJEVS, Herbert VEILLEUX, Eric VESALAINEN, Kristian VIGILANTE, Mike VOLPATIT, Aaron VOTARENY, Rene W WALLAGE, Buddy WALSKY, Eric WALLAGE, Buddy WALSKY, Fric WEIMAN, Tyler WEIMARTNER, Todd WAUGH, Geoff WEIMAN, Tyler WEIMGARTNER, Rob WELLER, Shawn WELYCHKA, Brett WHITE, Ryan WHITMORE, Derek WILEBE, Shayne WILLIAMS, Jack WILSON, Carey WILSON, Tseve	POS LW RW C LW RW F D POS RW LW	1 GP 120 120 130 182 182 182 182 182 182 182 182 182 182	6 4 22 14 4 0 3 3 7 7 6 2 0 2 2 7 0 0 0 0 22 1 5 1 0 0 0 5	0 A 2 43 13 9 0 10 10 11 13 1 0 1 1 2 1 2 1 4 1 4 0 0 11	PTS 6 655 27 13 0 13 366 PTS 7 1 13 200 1 1 47 2 7 4 4 2 2 4 4 0 16	1 +/- 3 -2 -3 -1 1 -6 -3 -/- 19 -2 4 -6 0 0 -5 -6 -1 -4 -2 0 2 -8 -3 -2	0 PIM 10 40 102 10 0 91 77 PIM 24 2 6 32 45 2 11 78 2 57 2 2 0 2 0 83	Years 2003-04 2001-03 1989-00 2018-19 2007-08 2009-11 2001-04 Years 2014-16 1999-00 2008-10 2009-11 2010-11 1996-97 2010-13 2017-18 2011-12 1997-98 1996-97 2015-16 1996-98
V VARIAMOV, Sergei VASILJEVS, Herbert VEILLEUX, Eric VESALAINEN, Kristian VIGILANTE, Mike VOLPATIT, Aaron VYOLARTIY, Rene W WALKER, Ben WALLACE, Buddy WALSKY, Eric WARDINER, Todd WAUGH, Geoff WALGE, Both WALGE, Shawn WELMAN, Tyler WHITE, Shawn WHITMORE, Derek WIESE, Shayne WILLIAMS, Jack WILSON, Carey WILSON, Tyson WILSON, Steve WILSON, Steve	POS LW RW C LW RW F D RW C RW LW LW LW LW LW LW LW C D C C C	1 GP 12 1000 73 22 3 61 182 GP 52 8 42 30 31 29 4 111 8 27 7 12 4 7 3 83 11	6 4 22 14 4 0 3 7 6 2 0 2 7 0 0 0 2 2 1 1 0 0 0 0 0 0 0 0 0 0 0 0 0	0 A 2 43 13 9 0 10 29 A 5 1 11 25 1 2 2 3 4 1 4 0 0 11 0 0	6 65 65 27 13 0 13 36 PTS 7 1 13 20 1 47 2 7 4 4 0 16 2	1 +/- 3 2 3 1 1 6 3 +/- 19 2 4 6 0 0 5 6 1 4 2 0 2 8 3 2 3	0 PIM 10 102 102 10 0 91 77 PIM 24 2 6 32 45 2 11 78 2 57 2 2 0 2 0 83 0	Years 2003-04 2001-03 1999-00 2018-19 2007-08 2009-11 2001-04 Years 2014-16 1999-00 2008-10 2001-02 2009-11 2010-13 2017-18 2018-19
V VARLAMOV, Sergei VASILJEVS, Herbert VEILLEUX, Fric VESALAINEN, Kristian VIGILANTE, Mike VOLPATTI, Aaron W WALKER, Ben WALKER, Ben WALLACE, Buddy WALSKY, Fric WARRINER, Todd WAUGH, Geoff WEIMAN, Tyler WEIMARNTHER, Rob WELLYEHKA, Brett WHITER, Shawn WELYCHKA, Brett WHITER, Shawn WHITMORE, Derek WILLIAMS, Jack WILSON, Tyson WILSON, Tyson WILSON, Tyson WILSON, Steve WINNES, Chris	POS LW RW C LW RW F D RW C RW LW LW LW LW LW C C C C C C C C C C C C	1 GP 12 1000 73 22 3 61 182 GP 52 8 42 30 31 29 4 1111 8 27 7 12 4 7 3 83 81 11 62	6 4 22 14 4 0 0 3 7 6 2 0 0 0 22 1 5 1 0 0 0 5 2 4	0 A 2 43 13 9 0 10 29 A 5 1 11 13 1 25 1 2 2 3 4 4 1 1 4 0 1 11 0 12	65 65 27 13 0 13 36 PTS 7 1 13 20 1 1 47 2 2 4 4 0 16 2 16 16	1+/- 	0 PIM 10 102 100 0 91 77 PIM 24 2 6 6 32 45 2 11 78 2 5 7 2 2 0 0 83 0 36 36	Years 2003-04 2001-03 1999-00 2018-19 2007-08 2009-11 2001-04 Years 2014-16 1999-00 2008-10 2001-02 2009-11 2010-11 1998-97 2010-13 2017-18 2018-19 20
V VARIAMOV, Sergei VASILJEVS, Herbert VEILLEUX, Eric VESALAINEN, Kristian VIGILANTE, Mike VOIPATTI, Aaron VYDLARENY, Rene W WALKER, Ben WALLACE, Buddy WALSKY, Eric WARRINER, Todd WAUGH, Geoff WALGHAN, Tyler WEIMAN, Tyler WEIMAN, Tyler WEIMAN, Tyler WEIMARTHER, Rob WEILER, Shawn WEIVCHKA, Brett WHITE, Ryan WHITMORE, Derek WILEGE, Shayne WILLSON, Carey WILSON, Tseve WILSON, Steve WINNES, Chris WOODD, Justin	POS LW RW C LW RW F D POS RW C C RW LW LW LW LW LW LW LW LW LW C D D C D D	1 GP 100 73 22 3 61 182 GP 52 8 42 30 31 29 4 111 8 27 7 12 4 7 3 83 11 62 10	6 4 22 14 4 4 0 3 3 7 7 6 2 0 0 2 2 7 0 0 0 22 1 5 1 0 0 1 0 0 5 2 4 0 0	0 A 2 43 13 9 0 10 12 1 1 0 12 1	65 27 13 0 13 36b PTS 7 1 13 20 1 1 47 2 2 4 4 4 2 16 2 16 1 1 16 2 1 16 1 1 16 1 16	1+/- ;;;;;;;;;;;;;;;;;;;;;;;;;;;;;;;;;;;;	0 PIM 10 10 10 10 10 10 10 10 10 10 10 10 10	Years 2003-04 2001-03 1999-00 2018-19 2007-08 2009-11 2001-04 Years 2014-16 1999-00 2008-10 2009-11 2909-11 2919-11 1996-97 2017-18 2018-19 20
V VARLAMOV, Sergei VASILJEVS, Herbert VELLEUX, Eric VESALAINEN, Kristian VIGILANTE, Mike VOLPATTI, Aaron VVDLARTIN, Rene W WALKER, Ben WALLACE, Buddy WALSKY, Eric WARINER, Todd WALGH, Geoff WEIMAN, Tyler WEIMAN, Tyler WEIMAN, Tyler WEIMARTHER, Rob WEILLER, Shawn WHITMORE, Derek WHITE, Ryan WHITMORE, Derek WHISON, Carey WILSON, Carey WILSON, Steve WUINES, Chris WOODS, Justin WOODS, Justin	POS LW RW C LW RW F D POS RW LW LW LW LW C C C C C C C C C C C C C	1 GP 12 100 73 22 3 61 182 GP 52 8 42 30 31 29 4 111 8 8 27 7 12 4 7 7 3 83 11 62 10 30	4 22 14 4 0 3 7 G 2 0 0 22 1 5 1 0 0 5 2 4 0 0 0	0 A 2 43 13 9 0 10 29 A 5 1 11 25 1 2 3 4 4 1 4 0 0 11 0 12 1 0 0	PTS 6 65 27 13 0 13 36 PTS 7 1 13 20 1 47 2 7 4 4 2 4 0 16 2 16 1 0 0	1+/- 9 2 9 1 1 6 9 4 9 9 4 6 0 0 5 6 1 4 2 0 2 8 9 2 9 1 4 0	0	Years 2003-04 2001-03 1999-00 2018-19 2007-08 2009-11 2001-04 Years 2014-16 1999-00 2008-10 2010-02 2009-11 2010-13 2017-18 2018-19
V VARLAMOV, Sergei VASILJEVS, Herbert VEILLEUX, Fric VESALAINEN, Kristian VIGILANTE, Mike VOLPATIT, Aaron VOTARENY, Rene W WALLACE, Buddy WALLSKY, Fric WALLACE, Buddy WALSKY, Fric WARRINER, Todd WAUGH, Geoff WEIMAN, Tyler WEINGARTHER, Rob WELLCHER, Shawn WELYCHKA, Brett WHITE, Ryan WHITMORE, Derek WILEBE, Shayne WHITE, Shayne WHITESN, Steve WILSON, Steve WINNES, Chris WOOD, Dustin WOODS, Justin WREGEFT, Ken Y	POS	1 GP 12 100 73 22 3 61 182 GP 52 8 42 30 31 29 4 111 8 27 7 12 4 7 3 83 11 62 10 30 GP	4 22 14 4 0 3 7 G 2 0 0 0 22 1 5 1 0 0 0 G G	0 A 2 43 13 9 0 10 29 9 A 5 1 111 12 2 3 4 4 1 1 4 4 0 11 1 0 12 1 0 A A	65 27 13 36	1+/- ;;;;;;;;;;;;;;;;;;;;;;;;;;;;;;;;;;;;	0 PIM 10 100 100 100 100 100 100 100 100 100	Years 2003-04 2001-03 1999-00 2018-19 2007-08 2009-11 2001-04 Years 2014-16 1999-00 2008-10 2001-02 2009-11 2010-11 1998-97 2010-13 2017-18 2018-19 20
V VARIAMOV, Sergei VASILJEVS, Herbert VEILLEUX, Eric VESALAINEN, Kristian VIGILANTE, Mike VOLPATIT, Aaron VVOLPATIT, Aaron VALKER, Ben WALLACE, Buddy WALSKY, Eric WALSKY, Eric WARDINER, Todd WALGH, Geoff WALGH, Geoff WELMAN, Tyler WEIMAN, Tyler WEIMAN, Tyler WEIMAN, Tyler WHITE, Shawn WHITMORE, Derek WIESE, Shayne WILLIAMS, Jack WILSDN, Carey WILSON, Grarey WILSON, Tyson WILSON, Steve WINNES, Chris WOODS, Justin WREGGET, Ken Y YEO, Dylan	POS	1 GP 12 100 73 22 3 61 182 GP 29 4 4 111 8 27 7 12 4 4 7 3 83 11 62 10 30 GP 23	4 22 14 4 0 3 3 7 7 6 2 0 0 22 1 5 1 0 0 5 2 2 4 0 0 0 6 1	0 A 2 43 13 9 0 10 29 A 5 1 11 13 1 25 1 2 2 3 4 4 1 4 0 0 11 1 0 0 12 1 0 A 6 6	PTS 6 65 27 13 36 67 7 7 1 13 20 1 1 47 2 2 4 4 2 16 6 1 0 0 16 2 6 1 1 0 0 PTS 7	1+1-92221163+192460056142028323140+12	0 PIM 10 100 100 100 100 100 100 100 100 100	Years 2003-04 2001-03 1999-00 2018-19 2007-08 2009-11 2001-04 Years 2014-16 1999-00 2008-10 2008-10 2009-11 2010-13 2017-18 2018-19 2008-07 2018-19 2008-07 2018-19 2008-07 2018-19 2008-07 2018-19 2008-07
V VARLAMOV, Sergei VASILJEVS, Herbert VEILLEUX, Fric VESALAINEN, Kristian VIGILANTE, Mike VOILPATTI, AARON VOLPATTI, AARON WALKER, Ben WALLACE, Buddy WALSKY, Fric WALLER, Todd WAUGH, Seoff WEIMAN, Tyler WHITMORE, Derek WILSON, Carey WILSON, Carey WILSON, Steve WILSON, Steve WILSON, Steve WILSON, Steve WINNES, Chris WOOD, Dustin WOODS, Justin WOODS, Justin WOREGET, Ken Y YEO, Dylan YESDN, Patrick	POS	1 GP 12 100 73 22 3 61 182 GP 52 8 42 30 31 18 8 27 7 12 4 4 7 3 83 11 62 10 30 GP 23 4	4 22 14 4 0 3 3 7 7 6 2 2 7 7 0 0 0 22 1 5 1 0 0 0 5 2 4 0 0 0 6 6 1 0 0 6 6 1 0 0 6 6 1 0 0 6 6 1 0 0 6 6 6 1 0 0 6 6 6 1 0 0 6 6 6 6	0 A 2 43 13 9 0 10 29 A 5 1 113 1 0 1 25 25 1 4 4 0 0 11 0 0 12 1 0 0 A 6 6 1	6 65 27 13 36 PTS 7 1 13 200 1 47 2 4 4 0 16 2 16 10 0 PTS 7 1	1+1-929-1169-1-1924-600-561-4202-832-3-1-40-1-2-2	0 PIM 10 10 10 10 10 10 10 10 10 10 10 10 10	Years 2003-04 2001-03 1999-00 2018-19 2007-08 2009-11 2001-04 Years 2014-16 1999-00 2008-10 2000-01 2010-11 2010-11 2010-13 2017-18 2018-19 20
V VARIAMOV, Sergei VASILJEVS, Herbert VEILLEUX, Eric VESALAINEN, Kristian VIGILANTE, Mike VOLPATIT, Aaron VVOLPATIT, Aaron VALKER, Ben WALLACE, Buddy WALSKY, Eric WALSKY, Eric WARDINER, Todd WALGH, Geoff WALGH, Geoff WELMAN, Tyler WEIMAN, Tyler WEIMAN, Tyler WEIMAN, Tyler WHITE, Shawn WHITMORE, Derek WIESE, Shayne WILLIAMS, Jack WILSDN, Carey WILSON, Grarey WILSON, Tyson WILSON, Steve WINNES, Chris WOODS, Justin WREGGET, Ken Y YEO, Dylan	POS LW RW C LW F D POS RW LW C D D C C D D C C D D C C D D C C D D C C D D C C C D D C C D D C C D D C C D D C C D D C C D D C C D D C C D D C C D D C C D D D C C D D C C D D D C C D D D C C D D D C C D D D C C D D D C C C D D D C C D D D C C D D D C C D D D C C D D D C C D D D C C D D D C C D D D C C D D D C C D D D D C C D D D D C C D D D D C C C D	1 GP 12 100 73 22 3 61 182 2 5 8 42 2 9 4 111 62 100 7 3 3 83 11 62 10 6 GP 23 4 33	4 22 14 4 0 3 3 7 G 2 0 0 2 2 1 5 1 0 0 0 G 1 0 8	0 A 2 43 13 9 0 10 10 29 A 5 1 11 1 13 1 25 1 2 2 3 4 1 1 4 0 0 11 1 1 0 0 A 6 6 1 7	PTS 6 65 27 13 36 PTS 7 1 13 200 1 147 2 7 4 4 4 0 0 16 2 16 1 0 PTS 7 1 15	1+1-929-192460056142028323140+1-220	0 PIM 10 10 10 10 10 10 10 10 10 10 10 10 10	Years 2003-04 2001-03 1999-00 2018-19 2007-08 2009-11 2001-04 Years 2014-16 1999-00 2008-10 2009-11 2909-11 2919-11 1998-97 2010-12 2019-19 20
V VARLAMOV, Sergei VASILJEVS, Herbert VEILLEUX, Fric VESALAINEN, Kristian VIGILANTE, Mike VOILPATTI, AARON VOLPATTI, AARON WALKER, Ben WALLACE, Buddy WALSKY, Fric WALLER, Todd WAUGH, Seoff WEIMAN, Tyler WHITMORE, Derek WILSON, Carey WILSON, Carey WILSON, Steve WILSON, Steve WILSON, Steve WILSON, Steve WINNES, Chris WOOD, Dustin WOODS, Justin WOODS, Justin WOREGET, Ken Y YEO, Dylan YESDN, Patrick	POS	1 GP 12 100 73 22 3 61 182 GP 52 8 42 30 31 18 8 27 7 12 4 4 7 3 83 11 62 10 30 GP 23 4	4 22 14 4 0 3 3 7 7 6 2 2 7 7 0 0 0 22 1 5 1 0 0 0 5 2 4 0 0 0 6 6 1 0 0 6 6 1 0 0 6 6 1 0 0 6 6 1 0 0 6 6 6 1 0 0 6 6 6 1 0 0 6 6 6 6	0 A 2 43 13 9 0 10 29 A 5 1 113 1 0 1 25 25 1 4 4 0 0 11 0 0 12 1 0 0 A 6 6 1	6 65 27 13 36 PTS 7 1 13 200 1 47 2 4 4 0 16 2 16 10 0 PTS 7 1	1+1-929-1169-1-1924-600-561-4202-832-3-1-40-1-2-2	0 PIM 10 10 10 10 10 10 10 10 10 10 10 10 10	Years 2003-04 2001-03 1999-00 2018-19 2007-08 2009-11 2001-04 Years 2014-16 1999-00 2008-10 2000-01 2010-11 2010-11 2010-13 2017-18 2018-19 20
V VARIAMOV, Sergei VASILJEVS, Herbert VEILLEUX, Eric VESALAINEN, Kristian VIGILANTE, Mike VOIPATTI, Aaron VYDIARENY, Rene W WALKER, Ben WALLACE, Buddy WALSKY, Eric WARRINER, Todd WAUGH, Geoff WALGHAN, Tyler WEIMAN, Tyler WEIMAN, Tyler WEIMAN, Tyler WEIMARTHER, Rob WEILER, Shawn WEILER, Shawn WHITMORE, Derek WILESCH, Stary WILSON, Carey WILSON, Carey WILSON, Steve WINNES, Chris WOODDS, Justin WREGEET, Ken Y YEO, Dylan YETMAN, Patrick YOUNG, B.J.	POS LW RW C LW F D POS RW LW C D D C C D D C C D D C C D D C C D D C C D D C C C D D C C D D C C D D C C D D C C D D C C D D C C D D C C D D C C D D C C D D D C C D D C C D D D C C D D D C C D D D C C D D D C C D D D C C C D D D C C D D D C C D D D C C D D D C C D D D C C D D D C C D D D C C D D D C C D D D C C D D D D C C D D D D C C D D D D C C C D	1 GP 12 100 73 22 3 61 182 2 5 8 42 2 9 4 111 62 100 7 3 3 83 11 62 10 6 GP 23 4 33	4 22 14 4 0 3 3 7 7 G 2 0 0 0 22 1 5 1 0 0 0 5 2 4 0 0 0 G 1 0 8	0 A 2 43 13 9 0 10 10 29 A 5 1 11 1 13 1 25 1 2 2 3 4 1 1 4 0 0 11 1 1 0 0 A 6 6 1 7	PTS 6 65 27 13 36 PTS 7 1 13 200 1 147 2 7 4 4 4 0 0 16 2 16 1 0 PTS 7 1 15	1+1-929-192460056142028323140+1-220	0 PIM 10 10 10 10 10 10 10 10 10 10 10 10 10	Years 2003-04 2001-03 1999-00 2018-19 2007-08 2009-11 2001-04 Years 2014-16 1999-00 2008-10 2009-11 2909-11 2919-11 1998-97 2010-12 2019-19 20
V VARIAMOV, Sergei VASILJEVS, Herbert VEILLEUX, Eric VESALAINEN, Kristian VIGILANTE, Mike VOLPATIT, Aaron VVOLPATIT, Aaron VALKER, Ben WALLAGE, Buddy WALSKY, Eric WALSKY, Eric WALGE, Ben WALGE, Ben WALGE, Ben WALGE, Ben WALGE, Shawn WELMAN, Tyler WEIMAN, Tyler WHITMORE, Derek WHITMORE, Derek WHITMORE, Derek WHITMORE, Derek WHITMORE, Derek WHITMORE, Derek WHISON, Carey WILSON, Tyson WILSON, Steve WUILSON, Steve WOODS, Justin WREGGET, Ken Y YETMAN, Patrick YOUNG, B.J. Z	POS LW RW C LW C C LW C C C C	1 GP 12 100 73 22 3 61 18 18 GP 52 8 42 30 31 29 4 1111 8 8 7 7 12 4 7 3 83 11 62 10 30 GP 23 4 33 GP	4 22 14 4 0 3 7 7 G 2 0 0 22 1 5 1 0 0 5 2 4 0 0 0 G G G G G G G G G G G G G G G G	0 A 2 43 13 9 0 100 29 A A 1 1 1 1 1 0 1 2 5 1 1 2 2 3 3 4 4 1 1 4 0 0 1 1 1 1 0 0 A A 6 1 7 A	PTS 6 65 27 13 0 13 36 PTS 7 1 13 20 0 1 47 2 2 4 4 0 16 2 16 1 0 PTS 7 7 1 5 PTS PTS	1	0 PIM 10 10 10 10 10 10 10 10 10 10 10 10 10	Years 2003-04 2001-03 1999-00 2018-19 2007-08 2009-11 2001-04 Years 2014-16 1999-00 2008-10 2009-11 2010-13 2017-18 2018-19 2008-07 2017-19 2008-07 2008-07 2008-07 2008-07 2008-07 2008-07
V VARIAMOV, Sergei VASILJEVS, Herbert VEILLEUX, Eric VESALAINEN, Kristian VIGILANTE, Mike VOLPATTI, Aaron VYOLPATTI, Aaron VYOLPATTI, Aaron VYOLARENY, Rene W WALKER, Ben WALLACE, Buddy WALSKY, Eric WALSKY, Seric WEIMAN, 19/er WILSON, Greve WILSON, Greve WILSON, Steve WILSO	POS LW RW C LW C C LW C C C C	1 GP 12 100 73 22 3 61 182 6	4 22 14 4 0 3 3 7 7 G 2 0 0 22 1 5 1 0 0 0 G G G G G G G G G G G G G G G G	0 A 2 43 13 9 0 10 10 29 9 A 5 1 11 12 5 1 2 2 3 4 4 1 1 4 0 0 11 10 0 A 6 6 1 7 A 1	PTS 6 65 27 13 36 8 PTS 7 1 13 20 1 147 2 7 4 4 4 0 16 1 0 PTS 7 1 15 PTS 1 15 PTS 1	1+1-92311631-192460056142028323140+12220-1-2	0 PIM 10 10 10 10 10 10 10 10 10 10 10 10 10	Years 2003-04 2001-03 1999-00 2018-19 2007-08 2009-11 2001-04 Years 2014-16 1999-00 2008-10 2000-01 2010-11 1998-97 2010-13 2017-18 2018-19 2008-07 2018-19 2008-07 2008-07 2008-07 2008-07 2008-07 2008-07 2008-07 2008-07 2008-07 2008-07 2008-07 2008-07 2008-07
V VARLAMOV, Sergei VASILJEVS, Herbert VEILLEUX, Fric VESALAINEN, Kristian VIGILANTE, Mike VOLPATTI, Aaron W WALKER, Ben WALKER, Ben WALLACE, Buddy WALSKY, Fric WARRINER, Todd WAUGH, Geoff WEIMAN, Tyler WEINBARTNER, Todd WEINBARTNER, Rob WEILLER, Shawn WEINGARTNER, Rob WEILLER, Shawn WEILVEHKA, Brett WHITE, Ryan WHITMORE, Derek WILLIAMS, Jack WILSON, Tyson WILSON, Tyson WILSON, Steve WINNES, Chris WOODD, Justin WOODD, Justin WOODD, Justin WOODS, Justin WOODS, Justin WOOD, Patrick YEN, Dylan YETMAN, Patrick YOUNG, B.J. Z ZAJAC, Kelly	POS LW RW C LW C C LW LW C C C C C C C C C C C C	1 GP 12 100 73 22 3 61 182 GP 52 8 42 30 31 8 29 4 111 8 27 7 3 8 8 3 11 662 10 30 GP 23 4 33 GP 14 1 1	4 22 14 4 0 3 7 7 G 2 0 0 2 2 1 5 1 0 0 0 G G 1 0 8 G 0 1	0 A 2 443 13 9 0 0 100 129 A A 5 1 11 25 2 3 4 4 1 4 0 0 112 1 0 0 A A 6 6 1 7 A 1 0 0	PTS 6 65 27 13 0 13 36 PTS 1 13 20 1 147 2 4 4 4 4 4 4 4 4 4	1+	0 PIM 10 10 10 10 10 10 10 10 10 10 10 10 10	Years 2003-04 2001-03 1999-00 2018-19 2007-08 2009-11 2001-04 Years 2014-16 1999-00 2008-10 2008-10 2008-10 2010-13 2017-18 2018-19 2018-18 2018-18



ALL-TIME RECORD BY OPPONENT

MOOSE	FRANC	HISE	VS.	AHL	(20	01-2	019)
200		GP	١ ١	N	L	OTL	T/SOL

WIUUSE FRANCH.		/5. AF			Sotal.	
TEAM	GP	W	L	OTL	T/SOL	PTS
Abbotsford Heat+	16	12	2.5°	0 .	5 .	26
Lehigh Valley Phantoms* Albany River Rats+	16 4	3		. U	1	18 7
		_	6	0	. 1	
Bakersfield Condors	12	6 '		-	9 7 7	12
Belleville Senators******	35	19	9	2	. 5	42
Binghamton Devils**	8	5	- 5	0	1 0	11
Bridgeport Sound Tigers	16	13 5	8	1	U "	27
Charlotte Checkers				_	. 4	12
Chicago Wolves	70	. 36	27	5	27.7	81
Cincinnati Mighty Ducks+ Cleveland Barons+	8 24	6 .15	· 1	1	3 *	13 34
		44	-		_	
Cleveland Monsters*****	36	21	13	5	0	44
Colorado Eagles	4	4.	0	0	0 .	. 8
Edmonton Roadrunners+***	. 50	10	9	0	1	21
Grand Rapids Griffins	80	.58	38	11 . <u>u</u>	3	70 🕶
Hamilton Bulldogs+	108	- 48	55	44. T	9 '	101
Hartford Wolf Pack****	-58	19	. 8	1	0	. 39
Hershey Bears	30	14	14	0	2 🚓	30
Houston Aeros+		-22	50	0	2	46 .
Iowa Chops+	4	. 3	1,	0	0 .,	6
Iowa Stars+	12	. 8	4 -	0	0	16
Iowa Wild	58	9	16	1.	2	50
Laval Rocket	. 8	. 5 .	. 5	0	.1	11
Lowell Lock Monsters+	4		. 0	. 0	· О 4	8.
Manchester Monarchs+	46	55	17	3	100	50
Milwaukee Admirals	72.	34 4	27	4	7	83
Norfolk Admirals+	12 4	ء ۾ ج	7 -	0	1. P	9
Oklahoma City Barons+		4	. 2	0 N	0	4
Omaha Ak-Sar-Ben Knights+	8 4	0	3	_	1	9
Ontario Reign			-	1	0	1
Peoria Rivermen+	24	. 17 24	6	1 0	. 0	41
Portland Pirates+	42	24 . 14	15 10	· 4	3 4	51 35
Providence Bruins	32					
Quad City Flames+	8	6 4:	1 4	.0.	1	13
Quebec Citadelles+	8 54	33	16.	0	, O ,	8 70
Rochester Americans		,33 22		3 0*	7=	70 . 49
Rockford IceHogs	38		9 5			
Saint John Flames+	16	10	-	1	0,	21
San Antonio Rampage	56 8	33	- 15 - 4	3	. 5 . 0	74 8
San Diego Gulls San Jose Barracuda	8	2	4 6	n	Ü	4
and the second s		_	_			
Springfield Falcons+	50	7, •• 0:	9	3	1 0	18
Springfield Thunderbirds Syracuse Crunch	. 40	19	0 16	5	. · · · · · · · · · · · · · · · · · · ·	0 43
e for a second contract of the second contrac					_	
St. John's Ice Caps+	.0	.0	0	. 5	. "0	. 0
St. John's Maple Leafs+	32	15	12		3	35
Stockton Heat	12	7	2 14	2	. 1	17
Texas Stars	28 95	· 5	-44	3	. 1 · 4	26
Toronto Marlies	50 85	9		-	5 5	95
Utah Grizzlies+	20		6	, O	-	23
Tucson Roadrunners Utica Comets	-4	. 2	2	0	0	. 4
			U 17		. 3	
Wilkes-Barre/Scranton Penguins	36 4	11	17	5	. 0	30
Worcester IceCats+	4 34	. 3		D D	, b	. 6
Worcester Sharks+	34	15	15			15

MOOSE FRANCHISE VS. IHL (1996-2001)

TEAM	GP	·W	L,	T/SOL	PTS	Years
Chicago Wolves	45	15	56,	. 4	34	1996-01
Cincinnati Cyclones	50	12	3	5	29	1996-01
Cleveland Lumberjacks	21	12	6	3	27	1997-01
Detroit Vipers	.56	13	9	4	30	1996-01
Fort Wayne Komets.	4.	5	2.	. 0	. 4	1996-99
Grand Rapids Griffins	21	10-	9	5	. 22	1996-01
Houston Aeros	30	13	9	* 8	34	1996-01
Indianapolis Ice	· 10	6	4	Ö	12	1996-99
Kansas City Blades	47	22	22	. , 3	47	1996-01
Las Vegas Thunder	21	13	4	4 -	30	1996-97
Long Beach Ice Dogs	27	10	16	1	21	1996-00
Michigan K-Wings	20	13	5	2	. 58	1996-97
Milwaukee Admirals	29	10	11	8	28	1996-97
Orlando Solar Bears	24	11	9	. 4	. 26	1996-01
Phoenix Roadrunners	2	1	1	0	ź	1996-97
Quebec Rafaeles	13	4 .	, 6	3	-11	1996-98
San Antonio Dragons	. 8	4	4	0 *	. 8	1996-98
Utah Grizzlies	42	23	13	6	52	1996-01
TOTALS	410	194	159	57	445	

MOOSE FRANCHISE VS. AHL & IHL (1996-2019)

TEAM	GP	W	L	OTL	T/SOL	PTS
Chicago Wolves	117	51	. 53	5	8	115
Grand Rapids Griffins	101	38	47	11	5	90
Houston Aeros	74	35	29	0	10	72
Milwaukee Admirals	- 101	44	38	4	15	109
TOTALS	393	168	167	. 50	38	386

+ Defunct Team

^{*} Totals include Adirondack Phantoms (2010-14), Philadelphia Phantoms (2001-09)

^{**} Totals include Lowell Devils (2006-10), Albany Devils (2010-17)

^{***} Totals include Edmonton Roadrunners (2004-05), Toronto Roadrunners (2003-04)

^{****} Totals include Connecticut Whale (2010-2013)

^{*****}Totals include Lake Erie Monsters (2007-16)

^{******}Totals include Binghamton Senators (2002-2017)

ALL-TIME SINGLE SEASON LEADERS - SKATERS

IV	USI GAIVIES	PLAY	EU
PL	AYER	GP	100
1.	Doug Ast · ·	85.	2000-01
	Brian Chapman	82	2000-01
	Brett Hauer	82	2000-01
	Sean Pronger	82	2000-01
	Bill Bowler	82	1998-99
	Jason MacDonald	- 82	1998-99
	Jeff Parrott	.85	1998-99
	Brett Hauer	. 82	1997-98
	Scott McCrory	82	1996-97
10	Six tied with	81	

MOST POINTS

	MOOT TOLITO								
PL	AYER	PTS	9						
1.	Bill Bowler	93 .	1998-99						
2.	Jason Krog	86	2008-09						
3.	Peter Sarno	82	2004-05						
4.	Jason Jaffray	81	2006-07						
	Brad Moran	77	2007-08						
6.	Greg Pankewicz	76	1997-98						
7.	Brad Moran	.72	2006-07						
	Brad Purdie	. 72	1997-98						
9.	Brett Hauer	71	1998-99						
	Scott McCrory	71	1996-97						

MOST GOALS

AYER	G	4.5	
Scott Thomas	45 .	1998-99	
Greg Pankewicz	42.	1997-98	
Jesse Schultz	37 .	2005-06	
Jason Jaffray	35	2006-07	
Andre Savage	35	2001-02	
Lee Goren	. 32	2004-05	
Greg Pankewicz	32	1996-97	
. Michael Grabner	30	2008-09	
Jason Krog	30	2008-09	
Ryan Kesler	30	2004-05	
Buota Eitänovold	20	2000 01	

MOST ASSISTS

111001	10010			
PLAYER		Α	4	
 Bill Box 	wler_	67	1998	3-99
2. Peter 9	arno .	66	5004	1-05
3. Jason I	(rog	56 -	2008	3-09
Brett H	lauer /	56	1998	3-99
Brad M	oran 🖖	55	2007	7-08
6. Steve E	Brule .	48	5000	0-01
Brett H	lauer	48	, 1997	7-98
8. Brad M	oran ·	47	. 5000	6-07
Brett H	lauer	47	1999	9-00
 Scott N 	AcCrory .	47	1996	3-97

	DOTTE
PPG	100
16	2006-07
16	2004-05
16	1998-99
13	2018-19
13	1999-00
13	1997-98
. 12	2001-02
11	2013-14
11 .	2005-06
11	
	16 16 16 13 13 13 12 11

MOST SHORTHANDED GOALS

- 22			_	
PL	AYER	SHG		100
1.	John Albert	6		2013-14
2.	Mike Brown	5		2005-06
3.	Pat Kavanagh	4-		2003-04
	Jimmy Roy	- 4		2001-02
5.	Patrice Cormier	3		2017-18
13	Quinton Howden	3 .		2016-17
	JC Lipon	3		2015-16
	John Albert	3		2014-15
	Jason Jaffray	. 3		2011-12
	Four more tied with	h 3°,		. N

IV	OD I DAIVIE, W.	TIAIAT	NO DUALO
PL	AYER	GWG	
1.	Jason Jaffray	9	2006-07
2.	Scott Thomas	8	1998-99
	Jason Krog	8	2008-09
4.	Mason Appleton	7	2018-19
	Nathan Smith	7	2006-07
	Bill Bowler	7	1998-99
	Michael Grabner	7	2008-09
7.	Logan Shaw	6.	2018-19
	Mason Appleton	6	2017-18
	JC Lipon	6	2017-18
	Six more tied with	. 6	

PLAYER	SOG	
 Greg Pankewicz 	588	1997-98
2. Steve Brule	283	2000-01
Brett Hauer	261	1998-99
Greg Pankewicz	251	1996-97
Lee Goren	241	2006-07
Lee Goren	241	2004-05
Michael Grabner	238	2008-09
8. Brett Hauer	233	2000-01
Brett Hauer	233	1999-00
Brett Hauer	533	1997-98

	IVI	UDI PENALIY	INITI	AO LEO
	PL	AYER	PIM	
i	1.	Wade Brookbank	285	2004-05
	2.	Jason MacDonald	283	1998-99
	3.	Jeff Ricciardi	271	1996-97
	4.	Mike Ruark	261	1999-00
	5.	Tommy Maxwell	256	2009-10
	6.	Greg Pankewicz	246	1997-98
	7.	Mel Angelstad	232	2000-01
	8.	Jason Shmyr	227	1998-99
	9.	Greg Pankewicz	555	1996-97
	10.	Zack FitzGerald	209	2008-09
			5.5	

. D	PES I ETOS/INITIADS					
PL	.AYER	+/-	20			
1.	Ben Chiarot	29	2013-14			
2.	Peter Stoykewych	28 -	2017-18			
3.	Patrice Cormier	25	2017-18			
Α.	Cameron Schilling	25	2017-18			
1	Jason Krog	25	2008-09			
6.	Lee Goren	.24	2004-05			
~ 7.	Jannik Hansen	-23	2007-08			
8.	Michael Grabner	55	-2008-09			
	Ryan Kesler	55	2004-05			
	limmy Roy	22	2001-02			

ALL-TIME CAREER LEADERS - SKATERS

MOST GAMES PLAYED

IV	OOI OANIEOI	Ļn i	LD.
PL	AYER .	GP	
1.	Jimmy Roy	603	1997-06
2.	Jason Jaffray	493	04-09/10-15
	Brian Chapman.	447	1997-03
4.	Patrice Cormier	402	2011-18
5.	JC Lipon	391	2013-19
6.	Nolan Baumgartner	385	02-05/07-11
7.	Mike Keane	365	2005-10
8.	Julian Melchiori	324	2011-18
9.	Brett Hauer	355	-1997-01
10	Travis Ramsey	305	2007-13

MOST POINTS

PL	AYER	PTS	3.0
1.	Jason Jaffray	402	03-09/10-15
2.	Brett Hauer	251	1997-01
3.	Jimmy Roy	212	1997-06
4.	Patrice Cormier	195	2011-18
5.	Jason King	194	02-06/11-13
6.	JC Lipon	191	2013-19
7.	Bill Bowler	189	1997-00
8.	Nolan Baumgartner	185	02-05/07-11
9.	Brandon Reid	181	01-04/06-07
10.	Lee Goren	171	2004-07
	Scott Arniel	171	1996-99

	IOO I OUNEO	54			
PL	AYER -	G	196		
1.	Jason Jaffray	158	04-09/10-15		
2.	Jimmy Roy	101	1997-06		
3.	Jason King	100	02-06/11-13		
4.	Patrice Cormier:	96	2011-18		
5.	Lee Goren	80	. 2004-07		
6.	Greg Pankewicz	.74	1996-98		
7.	Eric O'Dell	72	2011-15		
В.	Brandon Reid	70	01-04/06-07		
9.	John Albert	68	2011-16		
	Michael Grabner	68	2007-10		

	,,,,,,,	001 71001010		
	PL	AYER -	Α	200
	1.	Jason Jaffray	244	04-09/10-15
	2.	Brett Hauer	193	1997-01
	3.	Nolan Baumgartner	144	02-05/07-11
	4.	Brian Chapman	135	1997-03
ŝ	5.	Bill Bowler	134	1997-00
	6.	JC Lipon	124	2013-19
	7.	Brenden Kichton	111	2013-17
		Brandon Reid	111	01-04/06-07
		Jimmy Roy .	111	1997-06
	10.	Scott Arniel	104	1996-99

	OO! ! OHIE!!!		00/120
PL	AYER	PPG	
1.	Jason Jaffray	61	04-09/10-15
2.	Lee Goren .	34	2004-07
3.	Jason King .	33	02-06/11-13
4.	Brett Hauer	29	1997-01
5.	Patrice Cormier	28	2011-18
6.	Scott Thomas	25	97-99/00-01
7.	Eric O'Dell	55	2011-15
	Ryan Ready	. 55	2001-04
9.	Bill Bowler	50	1997-00
7	Scott Arniel	20	1996-99

MOST SHORTHANDED GOALS

	001 01101(111	TITLE	TO COULT
PL	AYER	SHG	
1.	John Albert	11	2011-16
2.	Jimmy Roy	10	1997-06
	Patrice Cormier	10	2011-18
4.	Jason Jaffray	8	05-09/10-15
	Pat Kavanagh	8	2001-04
6.	Alexandre Bolduc	6	2006-11
	Mike Brown	6	2005-08
8.	JC Lipon	5	2013-19
	Tyler Bouck	5	2001-07
10.	Guillaume Desbiens	3 4	2008-11

MOST GAME WINNING GOALS

PLAYER	GWG	49.00
Jason Jaffray	23	04-09/10-15
2. Jimmy Roy	17	1997-06
Michael Grabner	16	2007-10
4. Patrice Cormier	15	2011-18
5. Lee Goren	14	2004-07
6. Mason Appleton	. 13	2017-19
7. Eric O'Dell	11	2011-15
Carl Klingberg	11	2011-15
Jason King	11	02-06/11-13
10.JC Lipon	10	2013-18
Two more tind with	h 10 '	

MOST SHOTS ON GOAL

PL		SOG	140
1.	Jason Jaffray :	1107	04-09/10-19
2.	Jimmy Roy	1096	, 1997-0
3.	Brett Hauer	960	1997-0
6.	JC Lipon	786	2013-19
	Jason King	733	
5.	Patrice Cormier	674	2011-18
7.	Lee Goren	623	2004-0
8.	Carl Klingberg	655	2011-1
	Nolan Baumgartner	655	02-05/07-1
10.	Brian Chapman	619	1997-03

MOST PENALTY MINUTES

PL	AYER	PIM	
1.	Jimmy Roy	1434	1997-06
2.	Mike Ruark	838 -	1997-01
3.	JC Lipon	739	2013-19
4.	Brian Chapman	725	1997-03
5.	Patrice Cormier	616	2011-18
6.	Nathan McIver	570	2005-10
7.	Mike Brown	534	2005-08
8.	Greg Pankewicz	468	1996-98
9.	Michael Stewart	425	1998-00
10.	Guillaume Desbier	ıs 406	2008-11

BEST PLUS/MINUS

PL	AYER	+/-	
1.	Jason Jaffray 🚬	61	04-09/10-15
2.	Brian Chapman	47	1997-03
3.	Shaun Heshka	36	2006-09
4.	Lee Goren	34	2004-07
5.	Jimmy Roy	35	1997-06
6.	Maxime Fortunus	-29	2005-09
7.	Cameron Schilling	27	2017-19
	Michael Grabner	27	- 2007-10
9.	Brad Moran	26	2006-08
	Kevin Bieksa	26	03-06/07-08



ALL-TIME SINGLE SEASON LEADERS - GOALIES

M	OST GAMES P	LAY	ED	
PL	AYER	GP		
1.	Cory Schneider	60	2009-10	
2.	Connor Hellebuyck	58	2014-15	
3.	Fred Brathwaite	58	1996-97	
4.	Eddie Lack	53	2010-11	
5.	Eric Comrie *	51	2016-17	
	Fred Brathwaite	51	1997-98	
7.	Alex Auld	50	2004-05	
8.	Wade Flaherty	49	2005-06	
9.	Eric Comrie	47	2018-19	
10.	Eric Comrie	46	2015-16	
	Two more tied with	46		

M	OST WINS		
PL	AYER .	W	
1.	Cory Schneider	35	2009-10
2.	Connor Hellebuyck	28	2014-15
	Eddie Lack	28	2010-11
	Cory Schneider	28	2008-09
5.	Wade Flaherty	26	, 2005-06
6.	Eric Comrie	25	2018-19
	Drew MacIntyre	25	2007-08
	Alex Auld	25	2004-05
	Richard Shulmistra	25	1998-99
10	Drew MacIntyre	24	2006-07

V	OST LOSSES	Ý.	-55	
PL	AYER .	L		
1.	Eric Comrie	26		2016-17
2.	Eric Comrie	25		2015-16
3.	Eddie Pasquale	23		2012-13
	Cory Schneider	23		2009-10
5.	Connor Hellebuyck	55		2014-15
	Fred Brathwaite	. 55		1996-97
7.	Eddie Lack	21		2010-11
8.	Alex Auld	19		2002-03

8. Drew MacIntyre 18

Four more tied with 18

2007-08

M	MOST TIES & OT/SO LOSSES						
PL	AYER T/O	TL/S	SOL				
1.	Jason Elliott	9	1999-00				
2.	Eric Comrie	7	2015-16				
	Johan Hedberg	7	2000-01				
	Richard Shulmistra	7	1998-99				
- 5.	Eric Comrie	6	2016-17				
	Peter Budaj	6	2014-15				
6.	Connor Hellebuyck	5	2014-15				
	Tyler Moss	5	2003-04				
	Tyler Moss	5	2002-03				
	Three more tied with	h 5					

BEST	GAA	(Min. 10 games)	ı
	_		

	PL	AYER	GAA	
	1.	Curtis Sanford 5	1.73	2008-09
	2.	Cory Schneider	2.04	2008-09
	3.	Michael Hutchinson	12.08	2017-18
	4.	Drew MacIntyre	2.17	2006-07
٠	5.	Tyler Beskorowany	2.20	2013-14
	6.	Eddie Lack	2.26	2010-11
	7.	Cory Schneider :	2.28	2007-08
	8.	Michael Hutchinson	12.30	2013-14
	9.	Drew MacIntyre	2.32	2007-08
	10.	Wade Flaherty	2.33	2004-05
		30 mg		
		•		

MUST	SAV	E5

IVIUD I DAVED		₩ 1
PLAYER	SVS	200
Cory Schneider	1687	2009-10
2. Connor Hellebuyck	1666	2014-15
Fred Brathwaite	1528	1996-97
 Eddie Lack 	1474	2010-11
Eric Comrie	1389	2016-17
6 Eric Comrie	1358	2018-19
7. Fred Brathwaite	1354	1997-98
8. Eric Comrie	1323	2015-16
Wade Flaherty	1275	2005-06
10. Drew MacIntyre	1232	2007-08

ы	TO I DUAL TO IT	viiir to â	annesi
PL	AYER	SV%	
1.	Curtis Sanford	0.936	2008-09
2.	Michael Hutchinson	0.935	2017-18
3.	Tyler Beskorowany	0.932	2013-14
4.	Cory Schneider	0.928	2008-09
	Mikhail Berdin		2018-19
6.	Eddie Lack	0.926	2010-11
7.	Michael Hutchinson	0.923	2013-14
8.	Connor Hellebuyck		2015-16
	Drew MacIntyre	0.922	2006-07
	Johan Hedberg	0.922	1997-98

IVI	1051 SHUTUUT	5 .	
PL	AYER	SO	
1.	Connor Hellebuyck	6	2014-15
	Wade Flaherty .	6	2005-06
3.	Eddie Lack	5	2010-11
	Cory Schneider	5	2008-09
5.	Connor Hellebuyck	.4	2015-16
	Eddie Pasquale	4	2012-13
	Eddie Pasquale	4	2011-12
	Cory Schneider	4	2009-10
	Wade Flaherty	. 4	2004-05
	Two more tied with	4	

ALL-TIME CAREER LEADERS - GOALTENDERS

MOST GAMES PLAYED

PL	AYER	GP	
1.	Eric Comrie	183	2013-19
2.	Alex Auld	148	2001-05
3.	Cory Schneider 🔨	136	2007-10
. 4.	Wade Flaherty	117	2004-07
5.	Eddie Pasquale	112	2011-14
6.	Fred Brathwaite	109	1996-98
7.	Connor Hellebuyck	88	2014-16
8.	Drew MacIntyre	87	2006-08
9.	Tyler Moss	74	2002-04
10.	Johan Hedberg	62	97-98/00-01/03-

MOST WINS

PL	AYER	W	A.	
1.	Cory Schneider	84	2007-10	
2.	Eric Comrie	77	2013-19	
3.	Alex Auld	69	2001-05	
4.	Wade Flaherty	62	2005-07	
5.	Eddie Pasquale	55	2011-14	
6.	Drew MacIntyre	49	2006-08	
7.	Fred Brathwaite	45	1996-98	
8.	Connor Hellebuyck	41	2014-16	
9.	Michael Hutchinson	34	13-14/17-18	
10.	Johan Hedberg	31	97-98/00-01/03	-0
	Tyler Moss	31	2002-04	

MOST LOSSES

PL	AYER .	L	
1.	Eric Comrie	83 -	2013-19
	Alex Auld	62	2001-05
3.	Eddie Pasquale	48	2011-14
4.	Cory Schneider	45	2007-10
5.	Fred Brathwaite	40	1996-98
6.	Connor Hellebuyck	37	2014-16
7.	Wade Flaherty	36.	2004-07
8.	Tyler Moss	31	2002-04
9.	Drew MacIntyre	30	2006-08
10.	Eddie Lack -	21	2010-11

MOST TIES & OT/SO LOSSES

PL	AYER	T/OTL/	SOL
1.	Eric Comrie	-20	2013-19
2.	Alex Auld	11	2001-05
3.	Tyler Moss	10	2002-04
4.	Wade Flaherty	9	2004-07
	Jason Elliott	9	. 1999-00
	Fred Brathwaite	.9	1996-98
7.	Johan Hedberg	-8	97-98/00-01/03-04
8.	Richard Shulmis	tra 7,	1998-99
9.	Connor Hellebuy	ck 6	2014-16
	Peter Budaj	. 6	2014-15
	Eddie Pasquale	6	2011-14

BEST GAA (Min. 25 games)

_		o gan	.00,
PL	AYER	GAA	
1.	Michael Hutchinsor	2.18	13-14/17-18
2.	Eddie Lack*	2.26	2010-11
	Drew MacIntyre	2.26	. 2006-08
4.		2.31	2007-10
5.,	Wade Flaherty	2.39	2004-07
6.	Christian Bronsard	2.44	1998-99
7.	Karl Goehring	2.52	2008-09
8.	Connor Hellebuyck	2.55	2014-16
9.	Eddie Pasquale	2.56	2011-14
10.	. Manny Legace	2.59	1999-00
		١.	

IVIUD I DAVED		
PLAYER	SVS	St.
1. Eric Comrie	5156	2013-19
2. Alex Auld	3687	2001-05
3. Cory Schneider	3549	2007-10
3. Fred Brathwaite	5885	1996-98
Eddie Pasquale	2866	2011-14
Wade Flaherty	2844	2004-07
7. Connor Hellebuyck	2516	2014-16
8. Drew MacIntyre	2213	2006-08
9. Tyler Moss	1955	2002-04
10. Johan Hedberg	1640	97-98/00-01/03-0

BI	:51 5AVE % (N	Ain. 25	games) .	ι.
PL	AYER ·	SV%		3
1	Michael Hutchinson	0.930	13-14/17-18	
2.	Eddie Lack	0.926	2010-11	
3.	Connor Hellebuyck	0.921	2014-16	
	Cory Schneider	0.921	2007-10	
	Drew MacIntyre	0.921	2006-08	
6.	Christian Bronsard	0.918	1998-99	
7.	Jason Elliott	0.917	1999-00	
8.	Wade Flaherty	0,916	2004-07	
9.	Karl Goehring	0.914	2008-09	
10.	Johan Hedberg	0.913	97-98/00-01/	03-04
	Manny Legace	0.913	1999-00	

MOST SHUTOUTS

		٠.	
PL	AYER	SO	
. 1.	Cory Schneider	12	1 2007-10
2.	Wade Flaherty	12	2004-07
3.	Connor Hellebuyck	10	- 2014-16
	Alex Auld	10	2001-05
5.	Eddie Pasquale	9	2011-14
6.	Eric Comrie	8	2013-19
	Tyler Moss	6	2002-04
8.	Michael Hutchinson	5	13-14/17-18
	Eddie Lack	5	2010-11
	Drew MacIntyre	5	-2006-08

Bolded players on opening night roster

ALL-TIME ROOKIE LEADERS - SKATERS

MOST GAMES PLAYED PLAYER GP Bill Sweatt Kevin Bieksa 80 2004-05 3. Mason Appleton 76 2017-18 Sami Niku 76 2017-18 Brenden Kichton 76 2013-14 Michael Grabner 2007-08 Kirill Koltsov 2003-04 Sean Tallaire 74 1996-97 9. Logan Stanley 2018-19 Four more tied at

	M	OST POINTS		
	PL	AYER	PTS	9
	1.	Mason Appleton	66 .	2017-18
	2.	Sami Niku	54	2017-18
	3.	Sean Tallaire	50	1996-97
	4.	Jack Roslovic	48	2016-17
		Brenden Kichton	48	2013-14
	6.	Bill Sweatt	46	2010-11
	7.	Sergei Shirokov	45	2009-10
	8.	Kyle Connor	44	2016-17
		Chase Balisy	- 44	2014-15
Ē		Michael Grabner	44	2007-08

IV	IOST GOALS		
PI	LAYER	G	4.5
1.	Kyle Connor	25	2016-17
. 5	Mason Appleton	22 ,	2017-18
	Sergei Shirokov	22 _	2009-10
	Michael Grabner	55 ·	2007-08
7 5.	Chase Balisy	21	2014-15
	Sean Tallaire	. 21	1996-97
7.	Jason King	. 20	2002-03
	Alex Korolyuk	20	1996-97
9.	Chase De Leo	19	2015-16
	Bill Sweatt	19	2010-11

MOST ASSISTS	3 °	
PLAYER	Α	4.7
Mason Appleton	44	2017-18
2. Sami Niku	38	2017-18
Brenden Kichton	38 -	2013-14
 Jack Roslovic 	35	2016-17
5. JC Lipon	35	2013-14
Sean Tallaire	29	1996-97
7. Bill Sweatt	27	, 2010-11
Kevin Bieksa	27	2004-05
9. Kirill Koltsov	25	2003-04
10. Five tied with	23	
	7.5	200

MOST POWER PLAY GOALS

MODI FOWER	FLAT	UNLU
PLAYER .	PPG	
 Michael Spacek 	10	2017-18
Sami Niku	10	2017-18
Kyle Connor	9	2016-1
Chase De Leo	9	2015-1
Mason Appleton	8	2017-18
Dan DeSalvo	8	2016-1
7. Chase Balisy	. 6	2014-1
8. Brendan Lemieux	5	2016-1
Zach Redmond	5 .	2011-1
Three more tied a	t 5	

	MOST	SHO	İRT	HAN	IDED	GO.	ALS
--	------	-----	-----	-----	------	-----	-----

PLAYER	SHG	100
1. Mike S. Brown	5	2005-06
2. Cam Maclise	2 .	2017-18
John Albert	5	2011-12
Carl Klingberg	. 5	2011-12
Alex Klingberg	2	2011-12
6.º Dan DeSalvo	1.	2016-17
 Chase Balisy 	1 .	2014-15
Bill Sweatt	1	2010-11
Sergei Shirokov	1	2009-10
Six more tied wit	h 1	1.5

MOST CAME WITHINING COALS

IV	US I GAIVIE W	TIMINT	NG GUALS
PL	AYER	GWG	
1.	Mason Appleton	6	2017-18
2.	Bill Sweatt	5	2010-11
	Michael Grabner	5	2007-08
4.	Kyle Connor	4	2016-17
	Brandon Reid	4	2001-02
	Vlad Serov	4	1999-00
7.	Jack Roslovic	3	2016-17
	Dan DeSalvo	3.	2016-17
	Chase Balisy	3	2014-15
	Seven more tied w	ith3	

	moor onoro on oone				
PL	AYER	SOG	9		
1.	Sean Tallaire	215	1996-97		
2.	Chase De Leo	191	2015-16		
3.	Mason Appleton	190	2017-18		
4.	Kevin Bieksa	189	2004-05		
5.	Michael Grabner	185	2007-08		
6.	Bill Sweatt	173	2010-11		
7.	Cody Hodgson	166	7 2010-11		
. 8.	Sergei Shirokov	158	2009-10		
9.	Carl Klingberg	157	2011-12		

151

151

2016-17

5005-03

MOST SHOTS ON GOAL

10. Kyle Connor

Jason King

IVI	UST PENALTY	INIT	NUTES
PL	AYER	PIM	
1.	Kevin Bieksa	192	2004-05
2.	Adam Keefe	158	2005-06
3.	Mike S. Brown	139	2005-06
	JC Lipon	136	2013-14
5.	Jimmy Roy -	133	1997-98
6.	Brendan Lemieux	130	2016-17
7.	Rick Rypien	122	2005-06
8.	James Demone	121	2005-06
9.	Pierre-Cedric Labrie	108	2007-08
10.	Alexandre Burrows	107	2004-05

BEST PLUS/MINUS				
PLAYER	+/-	20		
Kevin Bieksa	21	2004-05		
2. Sami Niku	17 -	2017-18		
Mason Appleton	14	2017-18		
Vlad Serov	14	1999-00		
Raymond Sawada	12	2008-09		
John Albert	.10	2011-12		
7. Jake Kulevich	. 9	2017-18		
Zach Redmond	9	- 2011-12		
Alex Edler -	9	2006-07		
10. Brenden Kichton	8	2013-14		

ALL-TIME ROOKIE LEADERS BY POSITION

LEFT WING

SEASON

GOALS • 25 Kyle Connor (2016-17)

Bill Sweatt (2010-11)

POINTS · 46 Bill Sweatt (2010-11)

CENTRE SEASON

GOALS:20 Alex Korolyuk (1996-97)

ASSISTS · 35 Jack Roslovic (2016-17)

POINTS · 48

Jack Roslovic (2016-17)

RIGHT WING

SEASON

GOALS • 22 Mason Appleton (2017-18) Michael Grabner (2007-08)

ASSISTS • 44 Mason Appleton (2017-18)

Mason Appleton (2017-18)

DEFENCEMEN SEASON

GOALS • 16 Sami Niku (2017-18)

ASSISTS • 38 Sami Niku (2017-18) Brenden Kichton (2013-14)

POINTS • 54 Sami Niku (2017-18)

ALL-TIME ROOKIE LEADERS - GOALTENDERS

MOST GAMES PLAYED

PI	AYER	GP	
1.	Connor Hellebuyck	58	2014-15
2.	Eddie Lack	53 -	2010-11
3.	Eric Comrie	46	2015-16
4.	Eddie Pasquale	38	2011-12
5.	Cory Schneider	- 36	2007-08

MOST WINS

PI	LAYER	W.	
1.	Connor Hellebuyck	58	2014-15
	Eddie Lack	28	2010-11
3.	Eddie Pasquale	53.	2011-12
4.	Cory Schneider	21	2007-08
5.	Christian Bronsard	15	1998-99

MUST LUSSES					
Ρl	AYER	L			
1.	Eric Comrie	- 25	2015-16		
2.	Connor Hellebuyck	55	2014-15		
3.	Eddie Lack	21	2010-11		
4.	Eddie Pasquale	. 15	2011-12		
	Cory Schneider	-12	2007-08		

MOST TIES & OT/SO LOSSES

- 1	PL	AYER .	T/OTL/SOL	
-	l.	Eric Comrie -	. 7	2015-16
â	2.	Connor Hellebuy	ck 5	2014-15
- 3	3.	Eddie Lack	4	2010-11
		Christian Bronsa	rd 4	1998-99
	5.	Mikhail Berdin	. 3	2018-19

BEST GAA (Min. 10 games)

PLAYER	GAA	1.00
 Eddie Lack 	2.26	2010-11
2. Cory Schneider	2.28	2007-08
Mikhail Berdin	2.34	2018-19
 Eddie Pasquale 	2.41	2011-12
5. Christian Bronsard	2.44	1998-99

MOST SAVES

PL	AYER .	SVS	
1.	Connor Hellebuyck	1666	2014-15
5.	Eddie Lack	1474	2010-11
3.	Eric Comrie	1323	2015-16
4.	Eddie Pasquale	894	2011-12
5.	Cory Schneider	848	2007-08

BEST SAVE % (Min. 10 games)

			•
ľ	AYER	SV%	A 1
	Mikhail Berdin	0.927	2018-19
	Eddie Lack	0.926	2010-11
3.	Connor Hellebuyck	0.921	2014-15
ŀ.	Christian Bronsard	0.918	1998-99
i.	Cory Schneider	0.916	2007-08

AYER .	1/U1L/5UL	
Eric Comrie -	. 7	2015-16
Connor Hellebuyo	k 5	2014-15
Eddie Lack	4	2010-11
Christian Bronsa	rd 4	1998-99
Mikhail Berdin	3	2018-19
	Eric Comrie - Connor Hellebuyo Eddie Lack Christian Bronsa	Eric Comrie 7 Connor Hellebuyck 5 Eddie Lack 4 Christian Bronsard 4

MOST SHUTOUTS DI AVED

	TI LIL	00	
1.	Connor Hellebuyck	6 .	2014-15
2.	Eddie Lack	5	2010-11
3.	Eddie Pasquale	4	2011-12
4.	Cory Schneider	3	1998-99
5.	Mikhail Berdin	2	2018-19
	1 to 1 to 1		



LEADERS BY SEASON

G	AMES	S P	LAYED				GOALS	And the second					ASSISTS		
SI	EASON		PLAYER	GP			SEASON	PLAYER	G		9	-8	SEASON	PLAYER .	Α
19	96-97	-	Scott McCrory	82			1996-97	Greg Pankewicz	.35				1996-97	Scott McCrory	47
19	97-98		Brett Hauer	82		$\mathcal{A}^{\mathcal{K}}$	1997-98	Greg Pankewicz	42				1997-98	Brett Hauer	48
19	98-99		Bill Bowler, Jason MacDonald,	82		**	1998-99	Scott Thomas	45			87	1998-99	Bill Bowler	67
			Jeff Parrott				1999-00	Mike Prokopec	23				1999-00	Brett Hauer	. 47
. 19	99-00		Brian Chapman	80			2000-01	Rusty Fitzgerald	30				2000-01	Steve Brule	48
50	100-01		Brett Hauer, Sean Pronger	82			2001-02	Andre Savage	35				2001-02	Steve Kariya	37
			Doug Ast, Brian Chapman				2002-03	Ryan Ready	24				2002-03	Brandon Reid	36
50	101-05		Andre Savage	76			2003-04	Pat Kavanagh, Fedor Fedorov	23				2003-04	Brandon Reid	39
. 50	102-03	$e^{\frac{1}{2}}$	Tyler Bouck	76			2004-05	Lee Goren	35	1.5			2004-05	Peter Sarno	66
20	103-04		Jimmy Roy, Mikko Jokela	.78			2005-06	Jesse Schultz	37				2005-06;	Craig Darby	36
50	104-05		Peter Sarno, Jeff Heerema,	80			2006-07	Jason Jaffray	35				2006-07	Brad Moran	47
			Kevin Bieksa, Tomas Mojzis				2007-08	Brad Moran, Michael Grabner	. 55				2007-08	Brad Moran	55
50	105-06		Jesse Schultz, Craig Darby	80			2008-09	Jason Krog, Michael Grabner	30				2008-09	Jason Krog	56
	106-07		Jason Jaffray	77			2009-10,	Marco Rosa, Sergei Shirokov	. 55				2009-10	Marco Rosa	33
	107-08		Shaun Heshka, Greg Classen	77			2010-11	Sergei Shirokov	55	Sugar			2010-11	Sergei Shirokov	36
	108-09		Guillaume Desbiens	78			2011-12	Jason King	. 55				2011-12	Spencer Machacek,	32
	109-10		Travis Ramsey, Marco Rosa	80	45		2012-13	Eric O'Dell	29					Jason DeSantis	
	110-11		Bill Sweatt	80			2013-14	John Albert	28 **				2012-13	Jason Jaffray	33
	111-12		Kevin Clark, Zach Redmond	72			2014-15	Chase Balisy	.21				2013-14	Jason Jaffray .	.41
	112-13		Ben Maxwell	74			2015-16	Scott Kosmachuk, Chase De L					2014-15	Will O'Neill	38
50	113-14	١.	Jason Jaffray, Andrew Gordon,	76			2016-17	Kyle Connor	25 '				2015-16	Brenden Kichton	30
•			Brenden Kichton				2017-18	Buddy Robinson	25				2016-17	Jack Roslovic	35
	114-15		Austen Brassard -	. 75			2018-19	Logan Shaw	27				2017-18	Mason Appleton	44
	115-16		Austen Brassard	75			A.			400			2018-19	Seth Griffith	41
	116-17		Kevin Czuczman	76	100		100		3 B						*
	117-18		Mason Appleton, Sami Niku	76				AC					4		
50	118-19		Nelson Nogier, Michael Spacek	74				185							

POINTS

	. 021110	and the second second			
	SEASON	PLAYER	3		PTS
	1996-97	Scott McCrory		- 1	71
١	1997-98	Greg Pankewicz			76
	1998-99	Bill Bowler			93
	1999-00	Bill Bowler			62
	2000-01	Steve Brule			69
	2001-02	Steve Kariya			62
	5005-03	Brandon Reid			54
	2003-04	Brandon Reid			. 58
	2004-05	Peter Sarno	- 1	100	82
	2005-06	Jesse Schultz			67
	2006-07	Jason Jaffray			81
	2007-08	Brad Moran			- 77
	2008-09	Jason Krog			86
	2009-10	Marco Rosa			, 55
	2010-11	Sergei Shirokov			58
	2011-12	Spencer Machacel	(50
	2012-13	Eric O'Dell			55
	2013-14	Jason Jäffray			59
	2014-15	Will O'Neill		1	48
	2015-16	Brenden Kichton			41
	2016-17	Jack Roslovic			48
	2017-18	Mason Appleton			66
	2018-19	Seth Griffith			- 57

	PUWER P	LAY GUALS	
	SEASON	PLAYER	PPG
	1996-97	Scott McCrory -	11 .
	1997-98	Greg Pankewicz	13
•	1998-99	Scott Thomas	16
	1999-00	Mike Prokopec	13
	2000-01	Steve Brule	11
	2001-02	Andre Savage	12
	2002-03	Ryan Ready	11
	2003-04	Fedor Fedorov •	10
	2004-05	Lee Goren	16
	2005-06	Jesse Schultz, Lee Goren	- 11
	2006-07	Jason Jaffray	. 16
	2007-08	Brad Moran, Colby Genoway	8
	2008-09	Jason Krog	10
	2009-10	Marco Rosa	8
	2010-11	Mark Flood	5
	2011-12	Jason King	9
	2012-13	Eric O'Dell	10
١	2013-14	Jerome Samson	11
	2014-15	Will O'Neill	8 .
	2015-16	Chase De Leo	9
	2016-17-	Kyle Connor	9 -
١	2017-18	Michael Spacek, Sami Niku	10
	2018-19	Logan Shaw	13
	18	and the second	5.4

PENALTY MINUTES

	The second secon	
SEASON	PLAYER	PIM
1996-97	Jeff Ricciardi	271
1997-98	Greg Pankewicz	246
1998-99	Jason MacDonald	283
1999-00	Mike Ruark	261
2000-01	Mel Angelstad	, 232
2001-02	Regan Darby	. 196
5005-03	John Craighead	109
2003-04	Jimmy Roy	186
2004-05	Wade Brookbank	285
2005-06	Adam Keefe	158
2006-07	Mike Brown	- 194
2007-08	Mike Brown	201
2008-09	Zack FitzGerald	. 209
2009-10	Tommy Maxwell	256
2010-11	Guillaume Desbiens	104
2011-12	Garth Murray	112
2012-13	Dean Arsene	98
2013-14	JC Lipon	136
2014-15	JC Lipon	163
2015-16	Darren Kramer	138
2016-17	Brendan Lemieux	130
2017-18	Brendan Lemieux	170
2018-19	JC Lipon	121

SHORTHANDED GOALS

SHORTH/	ANDED GOALS	
SEASON	PLAYER	SHG
1996-97	Randy Gilhen, Alexander Korlyuk	2
1997-98	Ralph Intranuovo, Jason Christie	1
	Joe Frederick, Scott Thomas,	
	Brian Secord	
1998-99	Rhett Gordon, Jimmy Roy, 🉏	·1
	Michael Stewart, Mike Ruark	
1999-00	Jim Montgomery, Shawn Burr,	1
5	Rusty Fitzgerald, Jimmy Roy	
2000-01	Dmitri Leonov	3
2001-02	Jimmy Roy	4
2005-03	Pat Kavanagh	3
2003-04	Pat Kavanagh	4
2004-05	Jason King	5
2005-06	Mike Brown	5
2006-07	Jason Jaffray	5
2007-08	Alexandre Bolduc	3
2008-09	Nolan Baumgartner,	5
	Guillaume Desbiens, Michel Ouel	
2009-10	Mike Keane -	5
2010-11	Garth Murray	3
2011-12	Jason Jaffray	3
2012-13	- Aaron Gagnon	5
2013-14	John Albert	6
2014-15	John Albert	3 -
2015-16	JC Lipon	3
2016-17	Quinton Howden	3
2017-18	Patrice Cormier	3
2018-19	JC Lipon	5

PLUS/MINUS

	LF02\i\i\I	NUS	
	SEASON	PLAYER	+/
	1996-97 🖪	Chris Kontos	+
	1997-98	Brian Chapman	+]
	1998-99	Brett Hauer, Kent Fearns,	+]
		Rhett Gordon	
	1999-00	Vlad Serov	+1
	2000-01	Brian Chapman	+]
	2001-02	Jimmy Roy	+2
	2002-03	Nolan Baumgartner	+1
	2003-04	Jaroslav Obsut	+
	2004-05	Lee Goren	+6
	2005-06	Nathan McIver	+1
	2006-07	Jason Jaffray	+1
	2007-08	Jannik Hansen	+2
	2008-09	Jason Krog	+2
	2009-10	Peter Olvecky	+]
	2010-11	Lee Sweatt	+]
	2011-12	Arturs Kulda .	+1
ť	2012-13	Eric O'Dell	+
	2013-14	Ben Chiarot	+2
	2014-15	Kyle MacKinnon	+
	2015-16	Joel Armia, Dan DeSalvo,	+
		Brandon Denham	
		JC Lipon	+]
	2017-18	Peter Stoykewych	+2
	2018-19	JC Lipon	+1
		· ·	

GAME WINNING GOALS

OWINE ANT	MATMO ONATO	
SEASON	PLAYER	GW
1996-97	Scott McCrory	'5
1997-98	Kent Fearns	6
1998-99	Scott Thomas	8
1999-00	Mike Prokopec	6
2000-01	Sean Pronger	5
2001-02	Pat Kavanagh, Brad Leeb	- 5
5005-03	Brandon Reid	4
2003-04	Pat Kavanagh	6
2004-05	Ryan Kesler	6
2005-06	Jesse Schultz	- 6
2006-07	Jason Jaffray	9
2007-08	Brad Moran	6
2008-09	Michael Grabner	. 8
2009-10	Peter Olvecky	5
2010-11	Sergei Shirokov, Bill Sweatt,	,5
4	Marco Rosa	
2011-12	Spencer Machacek	4
2012-13	Eric O'Dell, Spencer Machacek	. 4
2013-14	Kael Mouillierat	6
2014-15	Carl Klingberg	5
2015-16	Austen Brassard	6
2016-17	Kyle Connor	4
2017-18	JC Lipon, Mason Appleton	6
2018-19	Mason Appleton	.7
	7	

LEADERS BY SEASON

100		LEA	DERS BY SEA	ASON		Colored Barrier
SHOTS		GAMES	PLAYED - GOALTENDERS	1	WINS	
SEASON PLAYER	SOG	SEASON	PLAYER	GP	SEASON	PLAYER
1996-97 Greg Pankewi	251	1996-97	Fred Brathwaite	58	1996-97	Fred Brathwaite
1997-98 Greg Pankewi	288	1997-98	Fred Brathwaite		1997-98	Fred Brathwaite
1998-99 Brett Hauer	261	1998-99	Richard Shulmistra		1998-99	Richard Shulmistra
1999-00 Brett Hauer	233	1999-00	Jason Elliott		1999-00	Jason Elliott
2000-01 Steve Brule	. 283	2000-01	Johan Hedberg		2000-01	Johan Hedberg
2001-02 Andre Savage,		2001-02	Alfie Michaud		2001-02	Alfie Michaud
1002-03 Ryan Ready	199	2002-03	Tyler Moss		2002-03	Tyler Moss
003-04 Pat Kavanagh	173	2002-00	Alex Auld		2002-00	Alex Auld
004-05 Lee Goren	241	2004-05	Alex Auld		2004-05	Alex Auld
005-06 Jesse Schultz	172	2005-06	Wade Flaherty		2005-06	Wade Flaherty
106-07 Jason Jaffray	229	2006-07	Drew MacIntyre		2006-07	Drew MacIntvre
007-08 Brad Moran, N		2007-08	Drew MacIntyre		2007-08	Drew MacIntyre
108-09 Michael Grabr	238	2008-09	Cory Schneider		2008-09	Cory Schneider
109-10 Marco Rosa	198	2008-08	Cory Schneider		2000-03	Cory Schneider
	181	2010-11			2010-11	
		2010-11	Eddie Lack		5010-11	Eddie Lack
			Eddie Pasquale			Eddie Pasquale
012-13 Ben Maxwell	173	2012-13	Eddie Pasquale		2012-13	Mark Dekanich
013-14 Jerome Samso	214	2013-14	Eddie Pasquale		2013-14	Eddie Pasquale,
014-15 🃜 Will O'Neill	194	2014-15	Connor Hellebuyck	58		Michael Hutchinson
015-16 Chase De Leo	191	2015-16	Eric Comrie		2014-15	Connor Hellebuyck
016-17 Kevin Czuczma	- 190	2016-17	Eric Comrie		2015-16	Connor Hellebuyck, Eric Comrie
117-18 Buddy Robins	204	2017-18	Eric Comrie	34	2016-17	Eric Comrie
18-19 Cameron Schi	159	2018-19	- Eric Comrie		2017-18	Eric Comrie
200		100			2018-19	Eric Comrie
# 15 April 1997			A 200 CO. CO. CO.	market in the contract of	100	A 100 March 1988
	100		5 S S	Barrier State		100
	1 1 1 1 1 1 1 1 1 1 1 1 1 1 1 1 1 1 1	9 %				All y
DALS AGAINST AV	AGE	SHUTO	JTS	The second	LOSSES	**************************************
ASON PLAYER	GAA	SEASON	PLAYER	SO	SEASON	PLAYER
96-97 Fred Brathwai	3.40	1996-97	Fred Brathwaite	1	1996-97	Fred Brathwaite
37-98 Johan Hedber	2.58	1997-98	Rich Parent		1997-98	Fred Brathwaite
38-99 Christian Bror		1998-99	Richard Shulmistra		1998-99	Richard Shulmistra
39-00 Manny Legace	2.59	1999-00	Manny Legace		1999-00	Manny Legace
00-01 Jeff Salajko	2.51	2000-01	Ken Wregget		2000-01	Johan Hedberg, Ken Wregget
01-02 Alfie Michaud	2.68	5001-05	Alfie Michaud		2001-02	Martin Brochu
02-03 Alex Auld	2.64	2002-03	Tyler Moss, Alex Auld		2002-03	Alex Auld
03-04 Alex Auld	2.55	2003-04	Alex Auld	4	2003-04	Alex Auld, Tyler Moss
04-05 Wade Flaherty	2.33	2004-05	Wade Flaherty *		2004-05	Alex Auld
05-06 Wade Flaherty	2.40	2005-06	Wade Flaherty		2005-06	Wade Flaherty
106-07 Drew MacInty	2.17	2006-07	Drew MacIntyre	3'.	2006-07	Drew MacIntyre
107-08 Cory Schneide	2.28	2007-08	Cory Schneider	3	2007-08	Drew MacIntyre
108-09 Cory Schneide	2.04	2008-09	Cory Schneider	5 .	2008-09	Cory Schneider
09-10 Cory Schneide	2.51	2009-10	Cory Schneider		2009-10	Cory Schneider
10-11 Eddie Lack	. 2.26	2010-11	Eddie Lack		2010-11	Eddie Lack
111-12 Eddie Pasqual	2.41	2011-12	Eddie Pasquale		2010-12	Eddie Pasquale, David Aebischer
12-13 Eddie Pasqual	2.79	2012-13	Eddie Pasquale		2012-13	Eddie Pasquale
		2012-13	Michael Hutchinson		. 2013-14	Eddie Pasquale
14-15 Eric Comrie	2.27	2014-15	Connor Hellebuyck		2014-15	Connor Hellebuyck
15-16 Connor Helleb		2015-16	Connor Hellebuyck		2015-16	Eric Comrie
16-17 Ondrej Pavele	2.78	2016-17	Eric Comrie		2016-17	Eric Comrie
17-18 Michael Hutch		2017-18	* Eric Comrie, Michael Hutchinsor		2017-18	Eric Comrie
.8-19 Mikhail Berdir	2.34	2018-19	Mikhail Berdin, Eric Comrie		2018-19	Eric Comrie
3	10.7					and the second second
		47		Bridge Sales	100	
ES AND OT/SO LO	ES	SAVE P	ERCENTAGE		SAVES	
ASON PLAYER	T/OTL/SOL	SEASON	PLAYER		SEASON	PLAYER
6-97 Fred Brathwai	5 .	1996-97	Fred Brathwaite	0.901	1996-97	Fred Brathwaite
 Vincent Riend 		1997-98			1997-98	Fred Brathwaite
97-98 🕴 Fred Brathwai	4	1998-99	Christian Bronsard	0.918	1998-99	Richard Shulmistra
8-99 Richard Shulm	a 7	1999-00	Jason Elliott		1999-00	Jason Elliott
9-00 Jason Elliott	9	2000-01	Jeff Salajko		2000-01	Johan Hedberg
O-01 Johan Hedber	7	2001-02			2001-02	Alfie Michaud
1-02 Martin Broch	3	5001.05			5001.05	Tyler Moss
12-03 Tyler Moss		2003-04	Alex Auld		2003-04	Alex Auld
12-03 Tyler Moss 13-04 Tyler Moss	- 5	2003-04 2004-05	Wade Flaherty		2003-04	Alex Auld
14-05 Alex Auld	и	2005-06			2004-05	Wade Flaherty
			Wade Flaherty			
05-06 Wade Flaherty	4	2006-07			2006-07	Drew MacIntyre
06-07 Drew MacInty	5	2007-08	Drew MacIntyre		2007-08	Drew MacIntyre
07-08 Drew MacInty		2008-09			2008-09	Cory Schneider
08-09 Cory Schneide	1 1	2009-10	Cory Schneider		2009-10	*Cory Schneider
	2	2010-11			2010-11	Eddie Lack
	4	2011-12	Eddie Pasquale	0.911	2011-12	Eddie Pasquale
.0-11 Eddie Lack	2 .	2012-13			2012-13	Eddie Pasquale 🐈
.0-11 Eddie Lack .1-12 David Aebisch		2013-14			2013-14	Eddie Pasquale
10-11 Eddie Lack 11-12 David Aebisch 12-13 Eddie Pasqual	4					
10-11 Eddie Lack 11-12 David Aebisch 12-13 Eddie Pasqual 13-14 Tyler Beskoro	4 2	2014-15	Connor Hellebuyck		2014-15	
.0-11 Eddie Lack 1-12 David Aebisch 2-13 Eddie Pasqual 3-14 Tyler Beskoro 4-15 Peter Budaj	2 6	2015-16	Connor Hellebuyck	0.922	2015-16	Eric Comrie
0-11 Eddie Lack 1-12 David Aebisch 2-13 Eddie Pasqual 3-14 Tyler Beskoro 4-15 Peter Budaj	4 2	2014-15 2015-16 2016-17	Connor Hellebuyck Ondrej Pavelec	0.922		Eric Comrie
0-11 Eddie Lack 1-12 David Aebisch 2-13 Eddie Pasqual 3-14 Tyler Beskoro 4-15 Peter Budaj 5-16 Eric Comrie 6-17 Eric Comrie	4 2 6 7	2015-16 2016-17 2017-18	Connor Hellebuyck Ondrej Pavelec Michael Hutchinson	0.922 0.917 0.935	2015-16 2016-17 2017-18	Eric Comrie Eric Comrie Eric Comrie
.0-11 Eddie Lack 11-12 David Aebisch 2-13 Eddie Pasqual 3-14 Tyler Beskoro 4-15 Peter Budaj 5-16 Eric Comrie 6-17 Eric Comrie 7-18 Michael Hutch	4 2 6 7 6	2015-16 2016-17	Connor Hellebuyck Ondrej Pavelec	0.922 0.917 0.935	2015-16 2016-17	Eric Comrie Eric Comrie
10-11 Eddie Lack 11-12 David Aebisch 12-13 Eddie Pasqual 13-14 Tyler Beskoro 14-15 Peter Budaj 16-16 Eric Comrie 16-17 Eric Comrie	4 2 6 7	2015-16 2016-17 2017-18	Connor Hellebuyck Ondrej Pavelec Michael Hutchinson	0.922 0.917 0.935	2015-16 2016-17 2017-18	Eric Comrie Eric Comrie Eric Comrie



SCORING RECORDS BY POSITION

LEFT WING

SEASON

GOALS • 35 Jason Jaffray (2006-07)

ASSISTS · 46 Jason Jaffray (2006-07)

POINTS · 81 Jason Jaffray (2006-07)

GOALS • 158 Jason Jaffray (2004-09/2010-15)

ASSISTS · 244 Jason Jaffray (2004-09/2010-15)

POINTS · 402 Jason Jaffray (2004-09/2010-15)

CENTRE

SFASON

GOALS · 35 Andre Savage (2000-01)

ASSISTS · 67 Bill Bowler (1998-99)

POINTS · 93 Bill Bowler (1998-99)

GOALS • 96 Patrice Cormier (2011-18)

ASSISTS · 134 Bill Bowler (1997-2000)

POINTS · 195

Patrice Cormier (2011-18)

RIGHT WING

SEASON

GOALS · 45 Scott Thomas (1998-99)

ASSISTS - 44 Mason Appleton (2017-18)

POINTS · 76 Greg Pankewicz (1997-98)

CAREER

GOALS • 80 Lee Goren (2004-07)

ASSISTS • 124 JC Lipon (2013-19)

POINTS • 191 JC Lipon (2013-19)

DEFENCEMEN

SEASON

GOALS • 17 Brett Hauer (2000-01)

ASSISTS . 56

Brett Hauer (1998-99)

POINTS • 71 Brett Hauer (1998-99)

CAREER

GOALS • 58

Brett Hauer (1997-2001)

ASSISTS · 193 Brett Hauer (1997-2001)

POINTS · 251 Brett Hauer (1997-2001)

GOALTENDER

SEASON

GOALS • 1 Drew MacIntyre (20/2/2008), Fred Brathwaite (11/19/1996)

ASSISTS • 5

Fred Brathwaite (1996-97)

POINTS : 6 Fred Brathwaite (1996-97)

CAREER

GOALS • 1

Drew MacIntyre (2006-08), Fred Brathwaite (1996-98)

ASSISTS • 9 Fred Brathwaite (1996-98)

POTNTS - 10 Fred Brathwaite (1996-98)

Bolded players on opening night roster

PLAYER STREAKS

SKATER STREAKS

GOAL STREAK • 7 games Jason Jaffray (12/28/2006 - 1/17/2007)

ASSIST STREAK • 11 games

Seth Griffith, 14 assists (1/10/2019 - 2/2/2019) Brett Hauer, 14 assists (10/23/1998 - 11/20/1998)

POINTS STREAK • 12 games

Aaron Gagnon, 10 goals + 9 assists (2/26/2013 - 3/30/2013) Sergei Shirokov, 10 goals + 5 assists (12/17/2010 - 1/15/2011)

MULTI-POINT GAME STREAK • 7 games Brad Moran, 5 goals + 11 assists (3/15/2008 - 3/28/2008)

POINTS STREAK FROM START OF MOOSE CAREER

· 11 games Steve Kariya, 3 goals + 9 assists (10/5/2001 - 10/27/2001)

GOAL STREAK FROM START OF MOOSE CAREER

5 games Chris Herperger, 5 goals (1/21/2003 - 1/28/2003)

GOALTENDING STREAKS

MOST CONSECUTIVE STARTS • 18 Eric Comrie (12/12/2015 - 1/22/2016)

MOST CONSECUTIVE STARTS FROM SEASON START-7

Jason Elliott (10/1/1999 - 10/17/1999)

MOST CONSECUTIVE GAMES PLAYED • 21 Connor Hellebuyck (1/3/2015 - 2/21/2015)*

LONGEST WINNING STREAK • 10 Cory Schneider (10/17/2008 - 11/20/2008)

LONGEST UNBEATEN STREAK • 13

Cory Schneider (10/17/2008 - 1/10/2009)

LONGEST LOSING STREAK • 5 Ken Appleby (10/13/2018 - 12/22/2018) Mark Dekanich (11/17/2012 - 12/12/2012)*

LONGEST WINLESS STREAK · 8

Eric Comrie (1/16/2016 - 2/4/2016)

CONSECUTIVE SHUTOUT MINUTES • 179:56

Tyler Moss: 31:12 @ Cleveland (12/16/2003)

60:00 @ Albany(12/17/2003) + 60:00 vs. Grand Rapids (12/19/2003) + 28:44 vs. Grand Rapids (12/21/2003)

* - Statistics accumulated while playing as the St. John's IceCaps

TEAM STREAKS

WINNING STREAK • 10 games Twice: 3/2/2008 - 3/28/2008 6 10/18/2000 - 11/17/2000

WINNING STREAK AT HOME • 9 games Twice: 10/17/2009 - 11/28/2009 & 2/3/2007 - 3/10/2007

WINNING STREAK ON ROAD • 8 games Twice: 1/9/2009 • 1/24/2009 6 2/24/2008 • 3/28/2008

LOSING STREAK · 8 games

1/25/2001 - 2/11/2001

LOSING STREAK @ HOME • 7 games* 12/17/2012 - 1/12/2013

LOSING STREAK ON ROAD • 7 games 2/7/2017 - 3/15/2004

CONSECUTIVE GAMES GAINING A POINT • 16

11/15/2017 - 12/22/2017 (15-0-0-1)

CONSECUTIVE GAMES GAINING A POINT @ HOME • 13

10/15/2017 - 12/22/2017 (10-0-1-2)

WINLESS STREAK · 9 games 1/16/2016 - 2/4/2016

WINLESS STREAK @ HOME : 8 games*

2/24/2013 - 3/9/2013

WINLESS STREAK ON ROAD • 13 games 12/2/2015 - 1/30/2016

CONSECUTIVE SHUTOUTS STREAK · 2 games

Five times, most recently 2/7 vs. Portland 6 2/10/2015 vs. Hartford (Connor Hellebuyck)

CONSECUTIVE SHUTOUT MINUTES • 179:56

31:12 (Tyler Moss @ Cleveland 12/16/2003) +

60:00 (Tyler Moss @ Albany)12/16/2003) + 60:00 (Tyler Moss vs. Grand Rapids 12/19/2003) + 28:44 (Tyler Moss vs. Grand Rapids 12/21/2003)

CONSECUTIVE 40+ SHOT GAMES • 4 games Twice - 12/9 - 12/15/2001 @ Chicago (42), vs. Chicago (46), vs. Hamilton (47), vs. Hamilton (45) &

10/25 - 10/30/2011 vs. Portland (41), vs. Portland (42), @ Springfield (41),

10/15/2017 - 12/22/2017 (1 CONSECUTIVE GAMES GA 10/7/2011 - 12/31/2011	INING A	700	ROAD • 15*		10/25 - 10/30/2011 vs. Por @ Providence (43)	tialių (41	J, VS. PUI LI	anu (46), ₍ ara	pringneio (41),
		1.2		MULTI-PO	INT GAMES				
SIX-POINT GAMES PLAYER	PTS	vs	SCORE	DATE	FOUR-POINT GAMES	CONT.	VS	SCORE	DATE
Pankewicz, Greg	4a + 2a		6-1	April 9, 1997	Montgomery, Jim	0g + 4a	MCH	7-5	November 10, 1999
SIX-POINT GAMES: 1	-ig - Lu			April 0, 1001	Bohonos, Lonny	2g + 2a	DET	4-2	December 3, 1999
52.1.52.11.5.11.125.12				44.0	Chapman, Brian	0g + 4a	-KC	6-2	March 4, 2000
FIVE-POINT GAMES				200	Brule, Steve	1g + 3a	KC	5-4	December 29, 2000
PLAYER	PTS	VS	SCORE	DATE	Kesa, Dan	1g + 3a	KC	5-4	December 29, 2000
McCrory, Scott	3a + 2a		7-1	March 4, 1997	Hauer, Brett	2g + 2a	CIN	7-6	March 2, 2001
Purdie, Brad	1g + 4a		9-2	February 14, 1998	Chubarov, Artem	1g + 3a	QUE	6-4	November 8, 2001
Hauer, Brett	2a + 3a		6-3	October 3, 1999	Hay, Darrell	1g + 3a	WOR	6-4	October 12, 2002
Bohonos, Lonny	la + 4a		7-5	November 10, 1999	Farkas, Jeff	0g + 4a	WOR	6-4	October 12, 2002
Hauer, Brett	0g + 5a		6-5	January 22, 2000	Kavanagh, Pat	3g + la	HOU	5-2	February 19, 2003
Sarno, Peter	2g + 3a		7-2	April 15, 2005	Koltsov, Kirill	2g + 2a	SJS	4-6	October 11, 2003
Raymond, Mason	3g + 2a		5-3	November 21, 2007	Fedorov, Fedor	1g + 3a	SJS	- 4-6	October 11, 2003
Lipon, JC	1g + 4a		6-5	February 6, 2016	Kesler, Rvan	2g + 2a	SJS	6-2	October 13, 2003
Robinson, Buddy	1g + 4a		- 7-3	December 15, 2018	Reid, Brandon	4g + 0a	SAN	5-0	February 20, 2004
Appleton, Mason	3g + 2a		6-3	October 21, 2018	Kayanagh, Pat	2g + 2a	HAM	6-3	April 10, 2004
FIVE-POINT GAMES: 10	og · Lu	O/i	0,0	. October E1, E010	Heerema, Jeff	Dg + 4a	ROC	7-2	October 15, 2004
TIVE TOINT ONNIES . 10	9.0		200	200	Goren, Lee	3g + la	ROC	7-2	October 15, 2004
FOUR-POINT GAMES		100			Schultz, Jesse	3g + la	TOR	5-2	March 12, 2006
PLAYER	PTS	VS	SCORE	DATE	Goren, Lee	2g + 2a	CLE	8-1	April 15, 2006
Pankewicz, Greg	2g + 2a		6-4	December 27, 1996	King, Jason	2g + 2a	CLE	8-1	April 15, 2006
Kontos, Chris	2g + 2a		7-1	February 9, 1997	Jaffray, Jason	4g + 0a	CHI	7-4	October 24, 2006
Arniel, Scott	2g + 2a		5-6	March 18, 1997	Moran, Brad	1g+3a	ROC	6-4	January 4, 2007
Tallaire, Sean	1a + 3a		5-6	March 18, 1997	Hansen, Jannik	1g + 3a	SAN	4-2	March 20, 2008
McCrory, Scott	1g+3a		6-1	April 9, 1997	Genoway, Colby	1g + 3a	TOR	6-0	April 5, 2008
Pankewicz, Greg	4g + 0a		7-2	October 29, 1997	Krog, Jason	3g + la	GRA	6-4	January 16, 2009
Pankewicz, Greg	3g + la		5-0	January 10, 1998	Shirokov, Sergei	0g + 4a	SA	5-0	February 12, 2011
Arniel, Scott	3g + la		9-2	February 14, 1998	Cormier, Patrice 📑	3g + la	HER :	6-1	March 9, 2012*
Intranuovo, Ralph	1g + 3a		9-2	February 14, 1998	Mouillierat, Kael	0g + 4a	. CT	5-1	February 20, 2013
Frederick, Jöe	. 3g + la		8-2	March 29, 1998	O'Dell, Eric	2g + 2a	. MCH	- 4-5	March 1, 2013*
Pankewicz, Greg	1g + 3a		8-2	March 29, 1998	Mouillierat, Kael	3g + 1a	HFD	6-2	January 25, 2014*.
Tardif, Patrice	2g + 2a		5-2	November 20, 1998	Gordon, Andrew	2g + 2a	POR-	7-5	February 18, 2014*
Gordon, Rhett	'0g + 4a		5-2	November 20, 1998	Samson, Jerome	1g + 3a	WOR	6-0	April 18, 2014*
MacDonald, Jason	2g + 2a		5-2	November 20, 1998	O'Dell, Eric	3g + 1a	TOR	6-5	December 13, 2014
Bowler, Bill	3g + la		5-3	February 5, 1999	Jaffray, Jason	2g + 2a	_: HAM	4-2.	December 19, 2014
Bowler, Bill	2g + 2a		7-0	March 17, 1999	Morrissey, Josh	0g + 4a	CHI	.5-2	February 14, 2016
Intranuovo, Ralph	1g + 3a		6-4	April 6, 1999	Roslovic, Jack	2g + 2a	CHI,	6-4	November 17, 2017
Bowler, Bill	2g + 2a		6-4	April 6, 1999	Griffith, Seth	1g + 3a	CHI	5-4	November 2, 2018
	-5 -6	70	2 7	, ,	FOUR-POINT GAMES: 54		100		
FOUR-GOAL GAMES	100				Section 1				
PLAYER		- VS	SCORE	DATE		100			and the second
Pankewicz, Greg		MIL	. 6-1	April 9, 1997		7 20			A Property of
Pankewicz, Greg		KC	7-2	October 29, 1997		44			
Reid, Brandon		SAN	5-0	February 20, 2004	The second second		•		No. 10
Jaffray, Jason FOUR-GOAL GAMES : 4		CHI	7-4	October 24, 2006	Sec. 15. 15. 15.			1 × 3 /	Carry Service

PLAYER	- VS 🐣	SCURE	DATE	
Pankewicz, Greg	MIL	. 6-1	April 9, 1997	٦,
Pankewicz, Greg	KC	7-2	October 29, 1997	
Reid, Brandon	SAN	5-0	February 20, 2004	
Jaffray, Jason	CHI -	7-4	October 24, 2006	100
FOUR COAL CARAGO (I		200		

FOUR-GOAL GAMES VS. MOOSE

PLAYER	VS	SCORE	DATE	
Felsner, Brian	CIN	, 6-7	March 2, 2001	,
Skille, Jack	SPR	7-8	April 4, 2014*	
	_			

^{* -} Statistics accumulated while playing as the St. John's IceCaps



HAT-TRICKS

MOOSE HAT-TRICKS					HAT-TRICKS VS. MOO	SE	4		
PLAYER	VS	SCORE	DATE		PLAYER		VS	SCORE	DATE
Jensen, Chris	LB.	5-3	October 6, 1996	100	Ciavaglia, Peter	- 22	DET	8-1	December 11, 1996
Tallaire, Sean	CHI	7-2	November 22, 1996		Boyce, Ian		KC	6-1.	January 29, 1997
McCrory, Scott	CLV	6-4	 February 21, 1997 	5.0	Christian, Jeff	40	CLV	- 4-5	February 22, 1997
McCrory, Scott	MIL	7-1	March 4, 1997	**	Kesa, Dan		DET	7-2	April 1, 1997
Pankewicz, Greg	LVG	4-6	March 9, 1997	221	Bruce, David		KC	6-4	April 13, 1997
Pankewicz, Greg .	KC.	4-3	October 9, 1997	17	Shafranov, Konstantine		FTW	5-4	March 24, 1998
Intranuovo, Ralph	MIL	4-1	October 11, 1997		Augusta, Patrik		LB	6-2	October 16, 1998
Pankewicz, Greg	CHI	4-1	January 7, 1998		Darby, Craig		MIL	6-1	February 16, 1999
Pankewicz, Greg	KC	5-0	January 10, 1998		Loach, Lonnie		KC _	3-2	March 12, 1999
Arniel, Scott	UTA	9-2	February 14, 1998		Maltais, Steve		CHI	- 5-3	October 17, 1999
Thomas, Scott	. LVG	6-3	February 24, 1998		Maltby, Shawn		DET	4-5	November 23, 1999
Frederick, Joe	SAN	8-2	March 29, 1998		Maltais, Steve		CHI	6-5	March 24, 2000
Bowler, Bill	HOU	5-3	February 5, 1999	\$ 100	Maltais, Steve		CHI	6-1	April 11, 2001
Roy, Jimmy	MIL	7-1	November 14, 1999.		House, Bobby		SJS	4-0	October 20, 2001
Fitzgerald, Rusty	KC	6-2	March 4, 2000		Botterill, Jason		SJN	3-2	October 26, 2001
Pronger, Sean	KC	5-3	October 18, 2000		Swanson, Brian		HAM	7-2	
Fitzgerald, Rusty	KC-	4-2	November 15, 2000				SJS	7-4	November 17, 2001
	DET	10-3			House, Bobby				February 10, 2002
Brule, Steve	- LOW	5-3	December 27, 2000		Chimera, Jason		HAM	4-3 8-5	April 6, 2002
Ready, Ryan	HOU	5-2	November 3, 2002		Ryder, Michael		HAM		January 25, 2003
Kavanagh, Pat			February 19, 2003	W	Zalesak, Miroslav		CLE	6-1	December 13, 2003
Bouck, Tyler	UTA	4-2	January 3, 2004		Zalesak, Miroslav		CLE	5-2	December 31, 2003
Goren, Lee	ROC	7-2	October 15, 2004		Perezhogin, Alexander		HAM	6-1	April 8, 2004
King, Jason	CLE	6-4	October 16, 2004		MacLean, Donald		GRA	4-2	November 20, 2005
Goren, Lee	CIN	4-1	December 2, 2004		Larman, Dan		ROC -	6-5	December 2, 2005
Roy, Jimmy	SAN	3-0	January 13, 2005		Durno, Chris		MIL	7-4	February 17, 2006
Smith, Nathan 😲	HOU	8-1	March 19, 2005		Paille, Daniel	9.8	ROC	6-2	March 11, 2006
Goren, Lee	SYR	3-1	April 5, 2005		Milroy, Duncan		HAM	4-5	November 21, 2006
Balej, Jozef	ROC	5-6	December 2, 2005	\$ 10	Boyd, Dustin		HAM 🔔	0-3	January 26, 2011
Schultz, Jesse	TOR	5-2	March 12, 2006		Hamilton, Ryan		TOR	3-5	February 16, 2011
Raymond, Mason	ROC	5-3	November 21, 2007		Rallo, Greg		TEX -	1-5	March 20, 2011-
Jaffray, Jason	SYR	4-6	November 23, 2007		Palushaj, Aaron		HAM;	3-6	April 8, 2011
Jaffray, Jason	HER	4-2	February 28, 2008	9.36	Palmieri, Kyle		SYR	3-5	December 7, 2011*
Jaffray, Jason	TOR	4-2	November 15, 2008		Sexton, Dan		SYR -	4-6	March 3, 2012*
Cullen, Mark	SAN	5-2	November 20, 2008		Klinkhammer, Rob		POR	8-7	October 23, 2012*
Grabner, Michael	IOW	·• 6-1	January 9, 2009		Dumont, Gabriel		HAM	3-6	December 28, 2012*
Krog, Jason	GRA	6-4	January 16, 2009		Kolarik, Chad		WB/S	4-5	April 14, 2013*
Klingberg, Carl	HAM	6-2	October 15, 2011*		Brennan, T.J.		TOR	3-6	Cctober 12, 2013*
Jaffray, Jason	CT	8-4	November 12, 2011*		Trupp, Evan		WOR	3-6	February 27, 2015*
Cormier, Patrice	HER	6-1	March 9, 2012*	56	Asuchak, Spencer		CHI	2-8	December 2, 2015
Machacek, Spencer	HAM	6-0	March 14, 2012*		Perlini, Brendan		TUC	2-5	January 10, 2017
O'Dell, Eric	SPR	3-6	April 7, 2012*		Pirri, Brandon		CHI	3-4	January 5, 2017
O'Dell, Eric	· CT	5-1	February 20, 2013*		Turgeon, Dominic		GR	0-5	February 17, 2018
O'Dell, Eric	PRO	5-1	October 5, 2013*	100	HAT-TRICKS vs MOOSE : 42				robradiy 11, 2010
Mouillierat, Kael	- HFD	6-2	January 25, 2014*		TIAT TREBROAD MODEL: 4E				
O'Dell, Eric	TOR	6-5	December 13, 2014*					100	
De Leo, Chase	, MIL	5-7	December 19, 2015		and the second of the second	100	198	5.0	- P
Cormier, Patrice	RFD	5-2	February 17, 2016		with the same of the				
Lodge, Jimmy	SA	5-2	April 15, 2016	194			Section		
Connor, Kyle	SA	4-2			A 100 A 100 A 100 A 100 A 100 A 100 A 100 A 100 A 100 A 100 A 100 A 100 A 100 A 100 A 100 A 100 A 100 A 100 A		. P		
			February 25, 2017		Section 1985		100		A 100 A 100 A
Lipon, JC	RFD	8-1	November 28, 2017				7		4.0

CHI

BAK

SA

SD

BAK

3-4

4-1

6-3

5-1

3-4

January 5, 2017 April 6, 2018

October 21, 2018

November 28, 2018

December 5, 2018

Lipon, JC

Robinson, Buddy

Appleton, Mason

Shaw, Logan Shaw, Logan HAT-TRICKS: 54

^{* -} Statistics accumulated while playing as the St. John's IceCaps

SHUTOUTS

			91110	9 1, 6			4 10 4 17	20 July 10 Jul
MOOSE SHUTOUTS		400			GOALTENDER	· VS	SCORE	DATE
GOALTENDER	VS	SCORE	DATE		MacIntyre, Drew	TOR	3-0	March 8, 2008
Brathwaite, Fred	, MCH	1-0	December 29, 1996	100	Schneider, Cory	- HER	< 5-0	March 15, 2008
Parent, Rich	. LVG	4-0	December 31, 1997		Schneider, Cory	TOR	6-0	April 5, 2008
Parent, Rich	KC	5-0	January 10, 1998		Schneider, Cory	PEO	4-0	November 2, 2008
Parent, Rich	UTA	2-0	February 7, 1998		Schneider, Cory	MIL	4-0	January 14, 2009
Hedberg, Johan	UTA	2-0	February 27, 1998	100	Sanford, Curtis	LAK	1-0	January 17, 2009
Brathwaite, Fred	SAN	. 7-0	March 28, 1998		Schneider, Cory	. LAK	5-0	February 2, 2009
Bronsard, Christian	UTA	3-0	December 11, 1998		Schneider, Cory	PRO	4-0	February 15, 2009
Shulmistra, Richard	CLV	6-0	February 14, 1999		Sanford, Curtis	PEO	4-0	February 27, 2009
Shulmistra, Richard	LVG	7-0	March 17, 1999		Schneider, Cory	PRO	2-0	March 7, 2009
Rosati, Mike	LB	3-0	April 7, 1999		Schneider, Cory	CHI	1-0	October 23, 2009
*Legace, Manny	HOU	2-0	February 19, 2000		Schneider, Cory	LE	1-0	December 18, 2009
Elliott, Jason	HOU	1-0	March 10, 2000		Schneider, Cory	ABB	3-0	January 13, 2010
Legace, Manny	MCH	3-0	April 7, 2000		Schneider, Cory	GR -	4-0	March 20, 2010
Hedberg, Johan	GR	0-1	January 17, 2001		Lack, Eddie	HOU	1-0	December 18, 2010
	KC.	3-0			Weiman, Tyler	ABB	4-0	January 3, 2011
Wregget, Ken			January 24, 2001		Lack, Eddie	MIL	3-0	January 13, 2011
Wregget, Ken	KC	3-0	February 24, 2001		Lack, Eddie	SA	5-0	February 12, 2011
Fichaud, Eric	SJS	4-0	October 19, 2001			ROC	1-0	
Michaud, Alfie	SJN	3-0	October 27, 2001		Lack, Eddie		1-0	February 23, 2011
Auld, Alex	CHI	4-0	December 27, 2001		Lack, Eddie	TOR		February 27, 2011
Brochu, Martin	GRA	- 4-0	January 16, 2002	- 7	Mannino, Peter	MCH	1-0	October 8, 2011*
Michaud, Alfie	, GRA	5-0	March 15, 2002		Aebischer, David	HAM	4-0	December 2, 2011*
Michaud, Alfie	SJN	6-0	March 20, 2002		Pasquale, Eddie	POR	3-0	January 28, 2012*
Michaud, Alfie	HAR	1-0	March 29, 2002		Pasquale, Eddie	PRO	. 2-0	February 7, 2012*
Auld, Alex	BRI	4-0	December 6, 2002		Pasquale, Eddie	HAM	6-0	March 14, 2012*
Auld, Alex	BRI	4-0	December 28, 2002		Pasquale, Eddie	WBS	2-0	March 24, 2012*
Auld, Alex	UTA	4-0	January 2, 2003		Pasquale, Eddie	PRO	6-0	November 25, 2012*
Moss, Tyler	HAR	4-0	January 11, 2003		Pasquale, Eddie	ALB	1-0	November 30, 2012*
Moss, Tyler	SJN	3-0	March 8, 2003		Dekanich, Mark	PRO	. 4-0	.December 16, 2012*
Moss, Tyler	MIL	2-0	March 19, 2003		Pasquale, Eddie	NOR	1-0	January 19, 2013* 🦵
Moss, Tyler	BIN	A 1/ 3-0	December 10, 2003	¥ ()	Pasquale, Eddie	BNG	1-0	February 2, 2013*
Moss, Tyler	ALB	> 2-0	December 17, 2003		Dekanich, Mark	· HAM	5-0	March 15, 2013*
Moss, Tyler	GR	3-0	December 19, 2003		Pasquale, Eddie	WBS	5-0	December 6, 2013*
Auld, Alex	SAN	5-0	February 20, 2004		Olkinuora, Jussi	HAM	3-0	December 14, 2013*
Auld, Alex	MIL	3-0	March 2, 2004		Hutchinson, Michael	MCH	2-0	January 20, 2014*
Auld, Alex	CLE	0-0	March 10, 2004		Hutchinson, Michael	BNG	1-0	March 1, 2014*
Auld, Alex	- ALB	3-0	March 16, 2004		Hutchinson, Michael	WOR	6-0	April 18, 2014*
Flaherty, Wade	CLE	4-0	December 27, 2004		Hellebuyck, Connor	TOR	2-0	November 18, 2014*
Flaherty, Wade	CHI	6-0	January 1, 2005		Hellebuyck, Connor	HER	2-0	November 23, 2014*
Flaherty, Wade	CLE	3-0	January 5, 2005		Hellebuyck, Connor	MCH	1-0	January 6, 2015*
Auld, Alex	SAN	3-0	January 13, 2005		Hellebuyck, Connor	POR	1-0	February 7, 2015*
		2-0			Hellebuyck, Connor	, HFD	3-0	February 10, 2015*
Auld, Alex	GRA	2-0	January 31, 2005	400	Hellebuyck, Connor	WOR	2-0	February 28, 2015*
Flaherty, Wade	HOU		March 20, 2005		Hellebuyck, Connor	CHA	3-0	November 7, 2015
Flaherty, Wade	MİL	1-0	October 14, 2005		Comrie, Eric	LE	4-0	January 13, 2016
Flaherty, Wade	CLE	2-0	October 29, 2005			- SA	3-0	
Flaherty, Wade	SAN	4-0	November 2, 2005		Hellebuyck, Connor		4:0	March 4, 2016
Centomo, Sebastien	CLE	3-0	November 26, 2005		Hellebuyck, Connor	LE		March 18, 2016
Flaherty, Wade	SAN	1-0	December 17, 2005	(M)	Hellebuyck, Connor	STK	3-0	March 21, 2016
Flaherty, Wade	TOR	1-0	December 31, 2005		Comrie, Eric	SA	5-0	January 20, 2017
Centomo, Sebastien	ROC	1-0	January 2, 2006	40	Comrie, Eric	RFD	0-1	February 22, 2017
Flaherty, Wade	PHI	2-0 🥖	January 14, 2006		Comrie, Eric	CLE	1-0	April 14, 2017
Sabourin, Dany	SYR	1-0	November 18, 2006		Comrie, Eric	MIL	3-0	November 25, 2017
MacIntyre, Drew	PEO	3-0	December 10, 2006		Hutchinson, Michael	CLE	4-0	December 2, 2017
MacIntyre, Drew	HAM	3-0	January 12, 2007		Comrie, Eric	CHI	- 5-0	February 24, 2018
Flaherty, Wade	ROC	3-0	February 18, 2007		Hutchinson, Michael	CLE	4-0	April 12, 2018
Flaherty, Wade	TOR	3-0	March 2, 2007		Comrie, Eric	COL	4-0	December 30, 2018
Grumet-Morris, Dov	PEO	4-0	March 18, 2007		Comrie, Eric	* LAV	4-0	January 10, 2019
MacIntyre, Drew	IWA	3-0	April 6, 2007		Berdin, Mikhail	TEX	2-0	February 10, 2019
Grumet-Morris, Dov	PEO	2-0	April 7, 2007		Appleby, Ken	COL	2-0	March 22, 2019
MacIntyre. Drew	ROC	1-0	October 16, 2007		Berdin, Mikhail	STK	_ 1-0	April 6, 2019
Schneider, Cory	HAM	2-0	March 7, 2008		MOOSE SHUTOUTS : 120			
John Guer, Gury	HAM		warui i, Luud			120		

^{* -} Statistics accumulated while playing as the St. John's IceCaps



SHUTOUTS VS. MOOSE			194		GOALTENDER		VS	SCORE	DATE
GOALTENDER	VS	SCORE	DATE		Climie, Matt		TEX	4-0	November 6, 2009
Duffus, Parris	LVG	1-0	- October 11, 1996	_	Reimer, James		TOR	2-0	February 20, 2010
Racine, Bruce	SAN	4-0	November 29, 1996		Pogge, Justin		SAN	4-0	February 26, 2010
Draper, Tom	LB	4-0	January 3, 1997		MacDonald, Joey		GR	1-0	October 15, 2010
	MCH	1-0		3.0	Bacashihua, Jason		LE	2-0	October 31, 2010
Fernandez, Manny			February 1, 1997		Toivonen, Hannu		RFD	1-0	November 18, 2010
Young, Wendell	CHI	3-0	October 2, 1997	74.2	Gerber, Martin		OKC	4-0	
Salajko, Jeff	KC	6-0	November 29, 1997		Sanford, Curtis		HAM	3-0	December 4, 2010
Legace, Manny	LVG	1-0	December 7, 1997	180				2-0	January 26, 2011
Buzak, Mike	LB	3-0	February 25, 1998		Curry, John		WBS HAM	2-0 4-0	March 15, 2011
Young, Wendell	CHI	2-0	February 9, 2000		Lawson, Nathan		MCH	3-0	October 14, 2011*
Trefi lov, Andrei	CHÍ	2-0	February 25, 2000		Zatkoff, Jeff	50			March 18, 2012*
Racine, Bruce	KC	1-0	March 3, 2000		Tokarski, Dustin		NOR POR 📬	2-0 4-0	March 28, 2012*
Khabibulin, Nikolai	LB ·	3-0	March 31, 2000		Johnson, Chad				October 24, 2012*
Tabaracci, Rick	UTA	5-0	- April 4, 2000		Bobkov, Igor		NOR .	2-0	October 28, 2012*
Maracle, Norm	ORL	3-0	October 14, 2000		Johnson, Chad		POR	3-0	November 2, 2012*
Fountain, Mike	GR	. 1-0	January 17, 2001	4	Svedberg, Niklas		PRO	3-0	November 4, 2012*
Maracle, Norm	ORL	4-0	January 25, 2001 -		Holtby, Braden		HER	4-0	December 12, 2012*
Shulmistra, Richard	CHI	3-0	January 31, 2 001		Thiessen, Brad		WBS	3-0	January 23, 2013*
Bales, Mike	UTA	. 4. 5-0	February 4, 2001		Sateri, Harri		WOR	4-0	February 6, 2013*
Fankhouser, Scott	ORL	1-0	February 9, 2001		Zatkoff, Jeff		WBS	3-0	April 13, 2013*
Michaud, Alfie	KC ·	3-0	March 14, 2001		Grubauer, Philipp		HER	4-0	October 19, 2013*
Chabot, Frederic	HOU	2-0	April 1, 2001 -		Grosenick, Troy		WOR	3-0	November 2, 2013*
Shulmistra, Richard	CHI	3-0	April 15, 2001	100	Deslauriers, Jeff		WBS	<u>-</u> 3-0	December 7, 2013*
Minard, Mike	SJS	4-0	October 20, 2001	•	Berube, Jean-Francois		MCH	6-0	January 18, 2014*
Alban, Chad	UTH 1	5-0	January 19, 2002		Murray, Matt		WBS	1-0	November 29, 2014*
Lamothe, Marc	GR	4-0	November 12, 2003		Grubauer, Philipp		HER	1-0	November 30, 2014*
Fichaud, Eric	HAM	1-0	March 2, 2003		Dell, Aaron		WOR :	1-0	December 5, 2014*
Damphousse, J-F	HAM	5-0	October 24, 2003		Bibeau, Antoine		TOR	4-0	December 14, 2014*
Michaud, Olivier	-HAM	· 6-0	January 10, 2004		Berube, Jean-Francois	6	MCH	4-0	December 31, 2014*
Morrison, Michael	TOR	4-0	January 23, 2004		McKenna, Mike		POR	3-0	January 16, 2015*
MacDonald, Joey	GR	4-0	February 13, 2004	1	McKenna, Mike		POR 🐪	6-0	March 25, 2015*
Leclaire, Pascal	SYR	1-0	March 6, 2004		Smith, Jeremy		PRO	3-0 -	April 3, 2015*
Schaefer, Nolan	CLE	0-0	March 10, 2004		Budaj, Peter		ONT	1-0	October 17, 2015
Moss, Tyler	TOR	3-0	March 13, 2004		Korpisalo, Joonas		LE -	2-0	October 24, 2015
Moss, Tyler	EDM	3-0	October 22, 2004	e + 1000	Copley, Pheonix		CHI	2-0	November 1, 2015
Lehtonen, Kari	CHI	1-0	March 12, 2005		Bernier, Jonathan		TOR	9-0	December 6, 2015
Sanford, Curtis	PEO	4-0	October 21, 2005		Madore, Rob		TOR	3-0	January 8, 2016
Beauchemin, Rejean	PHI	3-0	October 13, 2006		Budaj, Peter		ONT	4-0	January 30, 2016
Reid, Scott	MIL	2-0	October 20, 2006		Forsberg, Anton		LE .	5-0	March 19, 2016
Howard, Jimmy	GRA	4-0	November 3, 2006		Bibeau, Antoine		TOR	- 4-0	October 23, 2016
Popperle, Tomas	SYR	1-0	January 26, 2007		Stalock, Alex		IA	1-0	November 22, 2016
Halak, Jaroslav	HAM	3-0	January 27, 2007	150	Sparks, Garret		TOR ·	1-0	February 18, 2017
Popperle, Tomas	SYR	3-0	February 24, 2007		Johansson, Lars		RFD	1-0	February 22, 2017
Kochan, Dieter	HOU	2-0	March 21, 2007		Grosenick, Troy		SJ	3-0	March 31, 2017
Ellis, Dan	· IWA :	1-0	April 1, 2007	100	Bow, Landon		TEX	4-0 .	January 19, 2018
Stephan, Tobias	IWA	4-0	November 30, 2007		Coreau, Jared		GR	1-0	February 15, 2018
Schaefer, Nolan	HOU	3-0	January 10, 2008	. 6 5 1	Coreau, Jared		GR	5-0	February 17, 2018
Price, Carey	HAM	2-0	February 2, 2008		Binnington, Jordan		SA ::	5-0	November 13, 2018
Gherson, Robert	CHI	5-0	February 10, 2008		Starrett, Shane	15	BAK	4-0	December 1, 2018
Berkhoel, Adam	GRA	1-0	February 23, 2008	100	McNiven, Michael		LAV	3-0	February 22, 2019
Tordiman, Josh	SAN	1-0	December 7, 2008	19	Hogberg, Marcus		BEL	4-0	March 2, 2019
Curry, John	WBS	1-0	October 29, 2009		SHUTOUTS VS. MOOSE : 102		**	17	,
041131301111	******	. 10	0000001 20, 2000						3

4-5 3-2 3-2 2-1

Won

Won

Won

November 24, 2007

December 22, 2007

February 7, 2008 February 20, 2008 April 12, 2008

3 wins, 3 losses, 3 SOW, 4 SOL

@ Lake Erië

Hamilton

a Rockford

@ Chicago

@ Grand Rapids

Colin Stewart (2:45) PP Nathan McIver (4:37)

Brad Moran (3:45) Drew MacIntyre (4:04) EN

Evan McGrath (2:18)

ALL-TIME OVERTIME RESULTS

2000-01	OPPONENT	RESULT	SCORE	OT WINNER		2008-09	OPPONENT	RESULT	SCORE	OT WINNER
November 3, 2000	@ Houston	Won	3-2	Scott Thomas (0:18)		December 31, 2008	Chicago	Won	2-1	Guillaume Desbiens (1:47)
November 4, 2000	@ Houston	Won	2-1	Brett Hauer (3:31)	8	January 7, 2009	Hartford	Won .	3-2	Nolan Baumgärtner (4:58)
January 2, 2001	@ Milwaukee	Lost	1-2	Andrew Berenzweig (2:36)		January 24, 2009	@ Syracuse	Won	3-2.	Shaun Heshka (2:25)
March 10, 2001	@ Milwaukee	Lost	2-3	Ville Peltonen (1:23)		March 27, 2009	Hamilton	· . Won	- 2-1	Nolan Baumgartner (1:48)
April 10, 2001	@ Cincinnati	Lost	2-3	Craig MacDonald (1:22)		April 10, 2009	@ Toronto	Lost	3-4	Tim Stapleton (2:16)
2 wins, 3 losses, 6	SOW, 9 SOL 🔑				'n	4 wins, 1 loss, 6 SO	W, 6 SOL			4 2
2001-02	OPPONENT	RESULT		OT WINNER		2009-10	OPPONENT	RESULT		OT WINNER
October 12, 2001	St. John's	Lost	3-4	Don MacLean (1:43)		October 19, 2009	@ Hamilton	Won	2-1	Nolan Baumgartner (2:49)
October 26, 2001	Saint John	Lost	2-3	Jason Botterill (2:36)		October 24, 2009	@ Milwaukee	Lost	2-3	Ben Guite (4:12)
November 11, 2001	Utah	Won	2-1	Brad Leeb (3:25)		October 29, 2009	Wilkes-Barre	Lost	1-0	Ryan Bayda (0:39)
February 22, 2002	Hamilton	Lost	5-6	Kevin Brown (3:36)		November 21, 2009	Hamilton	Lost	5-4	P.K. Subban (3:53)
March 30, 2002	@ Hartford	-,Lost	3-4	Dave MacIsaac (3:07)		November 27, 2009	@ Peoria	Lost	2-1	Steve Wagner (0:36)
April 3, 2002	@ Chicago	Won *	5-4	Brandon Reid (4:08)		January 12, 2010	@ Abbotsford	· Won	4-3	Lawrence Nycholat (0:39)
2 wins, 4 losses, 4	ties			1964 A. S. W. C.		February 5, 2010 March 6, 2010	San Antonio Grand Rapids	Lost Won	5-4 2-1	Kevin Porter (0:45) Mario Bliznak (3:55)
2002-03	OPPONENT	RESULT		OT WINNER		3 wins, 5 losses, 8		4		
October 30, 2002	@ Hartford	Won	4-3	Fedor Fedorov (1:45)				100		19 April 19 April 19
December 13, 2002	Manchester	Won	4-3	Fedor Fedorov (2:15)		2010-11	OPPONENT	RESULT		OT WINNER
February 1, 2003	@ Hamilton	Won 😘	3-2	Justin Kurtz (0:51)		January 4, 2011	@ Abbotsford	Won	2-1	Sergei Shirokov (0:33)
March 20, 2003	@ Grand Rapids	. Lost	3-4	Stacy Roest (4:34)		January 15, 2011	Milwaukee	Lost	3-2	Linus Klasen (0:29)
March 22, 2003	@ Chicago -	Lost	2-3	Ben Simon (2:16)		1 win, 1 loss, 9 SOV	V, 6 SOL			
March 30, 2003	Providence	Won	4-3	Pat Kavanagh (0:34)			$A_{ij} = A_{ij}$			2.00
April 4, 2003	@ St. John's	Won	3-2	Jason King (0:58)		2011-12	OPPONENT	RESULT	SCORE	OT WINNER
5 wins, 2 losses, 8	ties	1.4				October 21, 2011	Bridgeport	Lost	4-3	Jeremy Colliton (2:44)
						October 29, 2011	@ Springfield	Lost	4-3	Nick Holden (2:18)
2003-04	OPPONENT	RESULT	SCORE	OT WINNER		October 30, 2011	@ Providence	Lost	4-3	Andrew Bodnarchuk (0:18)
October 16, 2003	@ Chicago	Lost	3-4	Simon Gamache (2:19)		November 25, 2011	Toronto	Lost	4-3	Jeff Finger (4:31)
December 5, 2003	Rochester	Won	4-3	Pat Kavanagh (4:39)		January 15, 2012	WB/Scranton	Lost	4-3	 Ben Street (1:33)
December 12, 2003	@ Syracuse	Won	5-4	Nolan Baumgartner (1:54)		January 20, 2012	@ Connecticut	Won	2-1	Jason Jaffray (0:16)
January 16, 2004	@ Cincinnati	Lost	3-4	Alexei Smirnov (4:59)		February 8, 2012	Providence	Won	2-1	Jason DeSantis (2:26)
February 25, 2004	Albany	Won	3-2	Pat Kavanagh (2:40)		2 wins, 5 losses, 4	SOW, 3 SOL	100		
March 19, 2004	@ Syracuse	Won	5-4	Kirill Koltsov (4:15)		F-975 (1) (2)		6		
4 wins, 2 losses, 1	l ties	100		A Commence		2012-13	OPPONENT	RESULT		OT WINNER
						October 23, 2012	Portland	Won	8-7	Alex Burmistrov (1:03)
2004-05	OPPONENT	RESULT		OT WINNER		November 3, 2012	@ Worcester	Won	3-2	Paul Postma (4:48)
October 29, 2004	@ Rochester -	Won	3-2	Nolan Baumgartner (0:23)		December 15, 2012	@ Springfield .	Won	3-2	Ivan Telegin (0:56)
November 27, 2004	Milwaukee 🖟	Won	. 2-1	Ryan Kesler (4:58)		December 29, 2012	@ Syracuse	Won .	5-4	Ben Chiarot (4:40)
December 28, 2004	@ Cleveland	Lost	2-3	Ryane Clowe (1:41)		January 5, 2013	Manchester . ,	Lost	3-2	. Slava Voynov (3:01)
February 18, 2005	Edmonton	Won	3-2	Jason King (2:24)		March 30, 2013	@ Worcester	Won	5-4	Ben Maxwell (0:23)
March 6, 2005	Rochester	Lost	4-5	Thomas Vanek (1:37)		April 5, 2013	Toronto	Lost	3-2	Greg Scott (2:20)
March 11, 2005	@ Grand Rapids	Lost	2-3	Blake Slean (0:30)		April 14, 2013	WB/Scranton	Lost	5-4	Chad Kolarik (2:09)
April 1, 2005	@ Syracuse	. Won .	. 3-2	Justin Morrison (0:24)		5 wins, 3 loses, 2 S	OW, 5 SOL		100	Programme State of the Control of th
4 wins, 3 losses, 3	SOW, 7 SOL					2013-14	OPPONENT	RESULT	SCORE	OT WINNER
2005-06	OPPONENT	RESULT	SCORE	OT WINNER		October 4, 2013	Providence	Lost	4-3	Nick Johnson (2:04)
November 11, 2005	@ Rochester	Lost	-5-6	Chris Thorburn (1:51)		November 13, 2013	Worcester	Won	-3-2	Jerome Samson (0:26)
December 29, 2005	Toronto	Won .	3-2	Ryan Bayda (1:10)		March 8, 2014	Bridgeport	Won	3-2	Adam Lowry (4:35)
January 6, 2006	@ Toronto	Lost 4	4-5	Tyler Beechey (0:40)		April 4, 2014	Springfield	Lost	8-7	Sean Collins (2:50)
	a Cleveland	Inst	4-5	Matt Carkner (0:42)		2 wins, 2 losses, 5		LUST	0-1	Jean Collins (C:Ju)
January 8, 2006 January 27, 2006	@ Philadelphia	Won	2-1	Ryan Bayda (1:28)		E WIIIS, E IUSSES, J	JU11, J JUL			The second second
February 25, 2006	Wilkes-Barre	Inst	2-3	Erik Christensen (4:03)		2014-15	OPPONENT	RESULT	SCUDE	OT WINNER
March 3, 2006	@ Omaha	Lost	2-3	Carsen Germyn (1:05)		October 10, 2014	a Providence	Won	2-1	Joe Morrow (0:56)
March 3, 2006 March 10, 2006	a Umana a Hamilton	Lost	1-2	Maxim Lapierre (3:10)		October 10, 2014	WB/Scranton	. won	2-1	Reid McNeill (2:56)
March 29, 2006	Toronto	Won	4-3	Jesse Schultz (0:24)		October 17, 2014 October 22, 2014	Binghamton	Lost	3-2	Chris Wideman (6:19)
March 31, 2006	Grand Rapids	Lost	4-5	Bryan Helmer (3:37)		November 14, 2014	Hamilton	Lost	2-1	Charles Hudon (1:45)
3 wins, 7 losses, 4		LUST	. 4-0 .	biyan nemiei (3:37)		November 22, 2014	a Lehigh Valley	. Won	2-1	Julien Brouillette (3:43)
o wills, r lusses, 4	JUVY, J JUL			74		November 22, 2014 December 9, 2014	Providence	won	- 5-4	Craig Cunningham (1:02)
2006-07	OPPONENT	RESULT	SCORE	OT WINNER		December 9, 2014 December 13, 2014	@ Toronto	Lost Won	6-5	Mike Cornell (1:21)
October 4, 2006	a Wilkes-Barre	Inst	2-3	OT WINNER Erik Christensen (4:43)		January 6, 2015	Manchester	Won	1-0	Mike Cornell (1:21) Ben Walker (2:58)
November 17, 2006	a Rochester	Lost	2-3 3-4	Kamil Kreps (0:13)			Portland	. Won	2-1	
			3-4 1-2	Ramzi Abid (4:15)		January 14, 2015				Carl Klingberg (2:11)
November 25, 2006	Milwaukee	Lost				January 17, 2015	Portland	Won	3-2	Carl Klingberg (0:37)
November 29, 2006	@ Hershey	: Won	- 5-4	Dustin Wood (4:52)		February 15, 2015	Worcester	Won	5-4	Brenden Kichton (3:25)
December 17, 2006	a San Antonio	Lost :	3-4	Donald MacLean (0:42)		February 20, 2015	@ Manchester	Won	4-3	Patrice Cormier (5:02)
December 20, 2006		Won	2-1	Brandon Reid (4:46)		February 21, 2015	@ Manchester	Lost	3-2	Colin Miller (6:30)
December 30, 2006	Syracuse	Lost	4-5	Mark Hartigan (1:50)		March 6, 2015	Albany	Won	2-1	John Albert (1:42)
January 26, 2007	@ Syracuse	Lost	0-1	Jamie Pushor (2:18)		March 13, 2015	Manchester	Won	5-4	Jordan Hill (1:17)
February 2, 2007	Chicago 🛌	Lost	2-3	Brian Fahey (4:46)		March 21, 2015	@ Manchester	Lost	2-1	Brian O'Neill (3:07)
February 16, 2007	@ Syracuse .	Won	3-2	Mike Keane (1:49)		March 28, 2015	@ Worcester	Lost	3-2	Matt Taormina (2;38)
3 wins, 7 losses, 4	SOW, 5 SOL					April 18, 2015	Springfield	Lost	4-3	Sean Collins (3:30)
2007-00	ODDONENT	DECILIT	CCODE	OT WINNER		10 wins, 8 losses, !	5 SUW, 2 SOL	4		
2007-08 October 13, 2007	OPPONENT Grand Rapids	-Lost	3-4	Carl Corazzini (1:51)						et i et i et i e
OCTOBEL 19, 5001	oranu rtapius	LUST	3'4	carr corazzini (1:31)			24		100	1.0



2015-16	OPPONENT	RESULT	SCORE	OT WINNER
October 17, 2015	Ontario	Lost	0-1	Valentin Zykov (4:52)
November 13, 2015	Chicago 🐪	Won	.3-2	Joel Armia (2:25)
January 16, 2016	@ Charlotte	Lost	2-3	Ethan Werek (2:34)
January 23, 2016	@ Stockton	Lost	5-3	Aaron Johnson (0:35)
February 6, 2016	Toronto	Won	6-5	Nic Petan (4:10)
February 13, 2016	Chicago	Lost	2-3	Danny Kristo (3:13)
2 wins, 4 losses, 0 9	SOW, 5 SOL			
	October 17, 2015 November 13, 2015 January 16, 2016 January 23, 2016 February 6, 2016 February 13, 2016	October 17, 2015 Ontario November 13, 2015 Chicago January 16, 2016 @ Charlotte January 23, 2016 @ Stockton February 6, 2016 Toronto	October 17, 2015 Ontario Lost November 13, 2015 Chicago Won January 16, 2016 @ Charlotte Lost January 23, 2016 @ Stockton Lost February 18, 2016 Toronto Won February 13, 2016 Chicago Lost	October 17, 2015 Ontario Lost 0-1 November 13, 2015 Chicago Won 3-2 January 16, 2016 @ Charlotte Lost 2-3 January 23, 2016 @ Stockton Lost 2-3 February 18, 2016 Toronto Won 6-5 February 13, 2016 Chicago Lost 2-3

2016-17	OPPONENT	RESULT	SCORE	OT WINNER
October 28, 2016	San Diego	Won	3-2	Scott Kosmachuk
November 22, 2016	-Iowa	Lost	0-1	Teemu Pulkkinen
November 26, 2016	@ Milwaukee	Won	4-3	Chase De Leo
December 14, 2016	@ Charlotte	Lost	2-3	Phil Di Giuseppe
March 4, 2017	@ Milwaukee	Lost	2-3	Mike Ribeiro
April 5, 2017	Grand Rapids	Lost	1-2	Axel Holmstrom
April 7, 2017	Tucson	Won	4-3	Brenden Kichton
3 wins, 4 losses, 2	SOW, 5 SOL			

2017-18	OPPONENT	RESULT	SCORE	100	OT WINNER
October 28, 2017	Belleville	Lost	2-3	Filip	Chlapik (0:35)
November 4, 2017	@ Bakersfield :	Won	2-1	Cameron S	chilling (1:42)
January 5, 2018	@ Chicago	Lost	3-4	Teemu Pu	kkinen (0:49)
January 8, 2018	Grand Rapids	Lost *	2-3	Filip	Hronek (3:21)
February 2, 2018	@ Rockford	Won	4-3	. Ni	c Petan (1:54)
February 11, 2018	@ Cleveland	Lost .	2-3	Za	c Dalpe (0:32)
March 3, 2018	Iowa	Won	* 5-4	Brendan I	emieux (4:51)
March 16, 2018	@ San Antonio	Won	3-2	Ni	Petan (0:54) •
4 wins, 4 losses, 15	OW, 4 SOL .		*		100
	The second second second				

, , , , , , , , , , , , , , , , , , , ,	100	- 1	A.	
2018-19	OPPONENT	RESULT	SCORE	OT WINNER
October 30, 2018	@ Milwaukee	Won	2-1	Mason Appleton (2:06)
November 17, 2018	@ Grand Rapids	Lost	2-3	Carter Camper (0:35)
November 23, 2018	Iowa .	Won	4-3	Mason Appleton (0:29)
December 8, 2018	@ Stockton	Lost	2-3	Curtis Lazar (4:42)
January 14, 2019	Milwaukee	Won	3-2	Seth Griffith (4:00)
January 23, 2019	Grand Rapids	Lost	1-2	, Carter Camper (3:37)
February 1, 2019	Milwaukee	Won	3-2 -	Jansen Harkins (3:10)
March 1, 2019	@ Belleville	Won	3-2	Seth Griffith (2:03)
March 10, 2019	Rockford	Won	2-1	Michael Spacek (0:51)
March 15, 2019	Texas	Lost	4-5	Michael Mersch (1:56)
March 19, 2019	San Diego	Won*	4-3	Kristian Vesalainen (4:47)
March 23, 2019	@ Colorado	Won	3-2	Tucker Poolman (1:15)
March 30, 2019	@ San Antonio	Lost	3-4	Jake Walman (4:00)
8 wins, 5 losses, 2 9	SOW, 2 SOL		3	

Moose goaltenders have stopped 20/36 opportunities (56%)

ALL-TIME PENALTY SHOTS

N	/lanito	ba Moose 💎	1000		3 3	9.0	Opponen	ts				
	Date	Player	Opponent	Goaltender	Result	Ç.	Date	Player	Opponent	Goaltender	Result	
_	3/8/98	Ralph Intranuovo	Milwaukee	Mike Torchia	Goal (GWG)		10/16/98	Patrik Augusta	Long Beach	Robb Stauber	Goal (PPG)	
	4/6/99	Patrice Tardiff	@ Las Vegas	Peter Franek	No Goal		11/6/98	. Don Biggs	Cincinnati	Richard Shulmistra	Goal	
]	1/11/01	Pat Kavanagh	Utah •	Wade Flaherty	No Goal		12/9/98	Chris Marinucci	Chicago	Christian Bronsard	No Goal	
	1/5/02	Jason Cipolla	@ Milwaukee	Jan Lasak	Goal (SHG/GWG	G)	11/17/01	Peter Sarno	Hamilton •	Martin Brochu	No Goal	
1	1/12/03	Brandon Reid	@ Utah	Jason Bacashihua	No Goal		1/6/02	Kamil Piros	@ Chicago	Alex Auld	No Goal	
. 1	2/21/03	Jimmy Roy	Grand Rapids	Joey MacDonald	No Goal		4/1/02	Mike Ribeiro	@ Quebec	- Alfie Michaud	Goal	
. 3	3/24/04	Brandon Reid	@ Binghamton	Ray Emery	Goal		12/17/02	Bryan Adams	Grand Rapids	Tyler Moss	Goal (SHG)	
1	0/16/04	Ryan Kesler	a Cleveland	Nolan Schaefer	Goal		11/29/03	Jamie Wright	Toronto	Alex Auld	Goal	
	1/5/05	Jason King	Cleveland	Dimitri Patzold	No Goal		4/4/04	Harold Druken	St. John's	Alex Auld	Goal	
	3/6/05	Ryan Kesler	Rochester	Tom Askey	Goal	20	12/17/04	Steve Ott	Hamilton	*Alex Auld *	No Goal	
]	2/17/05	Mike Brown	San Antonio	David LeNeveu	Goal		2/25/07	Brett Engelhardt	Toronto	Drew MacIntyre	No Goal	
	2/3/06 .	Jimmy Roy	Iowa -	Mike Smith	Goal		12/15/07	David Jones	Lake Erie	Cory Schneider	No Goal	į
	1/4/08	Alexandre Bolduc	Rochester	Tyler Plante	No Goal		1/23/09	David Brine	@ Rochester	Curtis Sanford	Goal	
	3/1/08	Alexandre Bolduc	Quad City	Curtis McElhinney	No Goal	. 10	10/19/09	Ryan White	@ Hamilton	Cory Schneider	No Goal	
1	1/15/08	Michael Grabner	Toronto	Justin Pogge	No Goal		10/30/09	Dustin Jeffrey	WB/ Scranton	Daren Machesney	Goal	
	1/17/09	Alexandre Bolduc	@ Lake Erie	Jason Bacashihua	. No Goal		1/8/10	Mathieu Perreault	Hershey	Cory Schneider	No Goal	
3	2/2/09	Dan Sexton	Rochester	Ryan Mior	No Goal		1/21/11	Cam Cunning	Abbotsford	Eddie Lack	Goal	
	1/29/10	Guillaume Desbiens	@ Worcester	Alex Stalock	No Goal		-11/12/11* -	Carl Hagelin	Connecticut	Eddie Pasquale	Goal	
:	3/13/10	Yan Stastny	Rockford	Corey Crawford	No Goal		12/16/11*	Dwight King	@ Manchester	David Aebischer	No Goal	
.0]	/14/12*	Carl Klingberg	WB/Scranton	Brad Thiessen	No Goal		12/17/11*	Matt Watkins	@ Portland	David Aebischer	No Goal	
3	/23/13*	Maxime Macenauer	@ Portland	Mark Visentin	No Goal		1/14/12*	Ben Street	WB/ Scranton	David Aebischer	Goal (SHG)	
	1/6/14*	Jerome Samson	Portland	Louis Domingue	No Goal		10/20/12*	Garrett Roe	Adirondack	Eddie Pasquale	No Goal	
	2/8/14*	John Albert	Worcester	Harri Sateri	Goal		1/13/13*	Ryan Hamilton	Toronto :	Eddie Pasquale	Goal *	
. 2	/28/14*	Eric O'Dell	Binghamton	Nathan Lawson	Goal		3/22/13*	Jordan Szwarz	a Portland	Mark Dekanich	Goal	
	3/8/14*	: Kyle MacKinnon	Bridgeport	* Kevin Poulin	No Goal		3/30/13*	Jon Matsumoto	@ Worcester	Eddie Pasquale	Goal.	
]	2/9/14*	Scott Kosmachuk	Providence	Jeremy Smith	- Goal ·		4/20/13*	Spencer Abbott	@ Toronto	Mark Dekanich	No Goal	
. 1	4/8/15*	Austen Brassard	Springfield	Scott Munroe	Goal *		4/19/14*	Brandon Yip	@ Portland	Michael Hutchinson	- Goal -	
	4/8/16*	John Albert	@ Bakersfield	Laurent Brossoit	No Goal		11/2/14*	David Pastrnack	a Providence	Peter Budaj	No Goal	
	11/3/16	Quinton Howden	Cleveland -	Joonas Korpisálo	No Goal		2/11/15*,	Ryan Haggerty	Hartford	Connor Hellebuyck	No Goal	
1	1/30/16	Quinton Howden	@ Rockford	Lars Johansson	No Goal		1/20/16	Justin Auger	@ Ontario	Eric Comrie	No Goal	
	2/28/17	Ouinton Howden	@ Rockford	Jeff Glass	No Goal		10/15/16	Tyler Graovac	a Iowa	Ondrei Pavelec	No Goal	
]	0/27/17	Jack Roslovic	Belleville	Andrew Hammond	No Goal		4/9/17	Jalen Smereck	Tucson	Eric Comrie	No Goal	
	2/30/17	Nic Petan	San Jöse	Troy Grosenick	No Goal		12/30/17	Manuel Wiederer	- San Jose	Michael Hutchinson	No Goal	
	7	Moose skater	s have scored on 1	11/33 attempts (33%)			1/5/18	Brandon Pirri	@ Chicago	Michael Hutchinson	Goal	
i,			and the second second				1/2/19	Bobby MacIntyre	@ San Antonio	Eric Comrie	No Goal	
	L.	and the second		Table 1			3/1/19	Nick Paul	a Belleville	Mikhail Berdin	No Goal	

^{* -} Statistics accumulated while playing as the St. John's IceCaps

ATTENDANCE

	MANITOBA MO	IOSE ATTENDA	ANCE	100		100	ST. JOHN'S ICEC	APS ATTEND/	ANCE "	
SEASON	ARENA	AVERAGE	TOTAL	RANK	1 <u>2</u>	SEASON	ARENA	AVERAGE	TOTAL	RANK
1996-97	Winnipeg Arena	7,436	304,889	11/19	*		Mile One Centre		239,299	9/30
1997-98	Winnipeg Arena	6,340	259,940	12/18	10	2012-13	Mile One Centre	6,287	238,906	11/30
1998-99	Winnipeg Arena	7,338	300,873	7/16		2013-14	Mile One Centre	6,287	238,906	8/30
1999-00	Winnipeg Arena	7,207	295,475	7/13	100	2014-15	Mile One Centre	5,778	219,559	12/30
2000-01	Winnipeg Arena	6,846	280,688	5/11		Totals	3 1 1 1 1 1 1 1 1 1 1 1 1 1 1 1 1 1 1 1	6,162	936,670	
2001-02	Winnipeg Arena	7,043	281,736	8/27					- No. 14	
2002-03	Winnipeg Arena	- 7,038	281,512	8/28			TOP ATTEN	DED GAMES		
2003-04	Winnipeg Arena	6,914	276,562	8/28		ATTENDAN	CE DATE	OPPONENT	RES	OLT
2004-05	MTS Centre .	8,627	345,062	4/28	- 7	15,015	May 13, 2005*	Rochester	- (W	5-2)
2005-06	MTS Centre	8,078	323,144	3/27	1	15,015	Nov. 17, 2004	St. John's	(W	4-2)
2006-07	MTS Centre	7,769	310,761			15,003	June 12, 2009*	Hershey	(L	[-4]
2007-08	MTS Centre	7,807	312,288	2/29		15,003	May 30, 2009*	Hershey	(OTL	4-5)
2008-09	MTS Centre	7,769	310,761	2/29		15,003	Feb. 16, 2008	Toronto	(L	3-5)
						15,003	Feb. 28, 2009	Peoria	(W	5-2)
	The state of the s				100	14,775	Feb. 19, 2011	Lake Erie	(W	4-2)
						14,737	June 2, 2009*	Hershey	. (W	3-1)
. 40			100			14,134	Nov. 19, 2010	Rockford	(W	3-1)
						14,085	Nov. 6, 2004	Utah	(SOI	. 1-2)
	Bell MTS Place			22/31		14,015	Feb. 10, 2007	Syracuse		5-2)
						13,985	Apr. 7, 2002	Grand Rapids	s 7 (Li	2-5)
AHL TOTALS		7,168	3,973,119		100	13,774	Dec. 31, 2015	. Iowa		4-3)
			2.0					Hamilton		. 4-5) 🏸
· ·		8 J		100		13,532	Feb. 13, 2010	Toronto	(L	1-2)
	and with the	100	5.0		1.	e i	* Playoff Game			
	1996-97 1997-98 1998-99 1999-00 2000-01 2001-02 2002-03 2003-04 2004-05 2005-06 2006-07 2007-08	SEASON ARENA 1996-97 Winnipeg Arena 1997-98 Winnipeg Arena 1998-99 Winnipeg Arena 1999-00 Winnipeg Arena 2000-01 Winnipeg Arena 2001-02 Winnipeg Arena 2002-03 Winnipeg Arena 2003-04 Winnipeg Arena 2004-05 MTS Centre 2005-06 MTS Centre 2006-07 MTS Centre 2008-09 MTS Centre 2008-09 MTS Centre 2008-09 MTS Centre 2010-11 MTS Centre 2010-12 MTS Centre 2015-16 MTS Centre 2016-17 MTS Centre 2017-18 Bell MTS Place 2018-19 Bell MTS Place	SEASON ARENA AVERAGE 1996-97 Winnipeg Arena 7,436 1997-98 Winnipeg Arena 6,340 1998-99 Winnipeg Arena 7,338 1999-00 Winnipeg Arena 7,207 2000-01 Winnipeg Arena 6,846 2001-02 Winnipeg Arena 7,043 2002-03 Winnipeg Arena 7,043 2003-04 Winnipeg Arena 6,914 2004-05 MTS Centre 8,627 2005-06 MTS Centre 8,078 2006-07 MTS Centre 7,769 2007-08 MTS Centre 7,807 2008-09 MTS Centre 8,086 2010-11 MTS Centre 8,040 2015-16 MTS Centre 7,285 2016-17 MTS Centre 5,566 2017-18 Bell MTS Place 4,722 7018-19 Bell MTS Place 4,722 7018-19 8,611 MTS Place 4,722	1996-97 Winnipeg Arena 7,436 304,889 1997-98 Winnipeg Arena 6,340 259,940 1998-99 Winnipeg Arena 7,207 295,475 2000-01 Winnipeg Arena 6,846 280,688 2001-02 Winnipeg Arena 7,043 281,736 2002-03 Winnipeg Arena 7,043 281,512 2003-04 Winnipeg Arena 6,914 276,562 2004-05 MTS Centre 8,627 345,062 2005-06 MTS Centre 8,078 323,144 2006-07 MTS Centre 7,769 310,761 2007-08 MTS Centre 7,807 312,288 2008-09 MTS Centre 8,086 323,428 2010-11 MTS Centre 8,086 323,428 2010-11 MTS Centre 8,404 336,156 2015-16 MTS Centre 5,656 214,913 2017-18 Bell MTS Place 5,277 200,530 2018-19 Bell MTS Place 4,722	SEASON ARENA AVERAGE TOTAL RANK 1996-97 Winnipeg Arena 7,436 304,889 11/19 1997-98 Winnipeg Arena 6,340 259,940 12/18 1998-99 Winnipeg Arena 7,338 300,873 7/16 1999-00 Winnipeg Arena 7,207 295,475 7/13 2000-01 Winnipeg Arena 6,846 280,688 5/11 2001-02 Winnipeg Arena 7,043 281,736 8/27 2002-03 Winnipeg Arena 7,038 281,512 8/28 2003-04 Winnipeg Arena 6,914 276,562 8/28 2003-04 MTS Centre 8,627 345,062 4/28 2005-06 MTS Centre 8,078 323,144 3/27 2005-06 MTS Centre 7,69 310,761 4/27 2006-07 MTS Centre 7,807 312,288 2/29 2008-09 MTS Centre 8,086 323,428 2/29 2009-10<	SEASON ARENA AVERAGE TOTAL RANK 1996-97 Winnipeg Arena 7,436 304,889 11/19 1997-98 Winnipeg Arena 6,340 259,940 12/18 1998-99 Winnipeg Arena 7,338 300,873 7/16 1999-00 Winnipeg Arena 7,207 295,475 7/13 2000-01 Winnipeg Arena 6,846 280,688 5/11 2001-02 Winnipeg Arena 7,043 281,736 8/27 2002-03 Winnipeg Arena 7,038 281,512 8/28 2003-04 Winnipeg Arena 6,914 276,562 8/28 2003-04 Minnipeg Arena 6,914 276,562 4/28 2005-06 MTS Centre 8,627 345,062 4/28 2005-06 MTS Centre 7,69 310,761 4/27 2006-07 MTS Centre 7,807 312,288 2/29 2008-09 MTS Centre 8,086 323,428 2/29 2010	SEASON ARENA AVERAGE TOTAL RANK SEASON 1996-97 Winnipeg Arena 7,436 304,889 11/19 2011-12 1997-98 Winnipeg Arena 6,340 259,940 12/18 2012-13 1998-99 Winnipeg Arena 7,338 300,873 7/16 2013-14 1999-00 Winnipeg Arena 7,207 295,475 7/13 2014-15 2000-01 Winnipeg Arena 6,846 280,688 5/11 Totals 2001-02 Winnipeg Arena 7,043 281,736 8/27 2002-03 Winnipeg Arena 6,914 276,562 8/28 2003-04 Winnipeg Arena 6,914 276,562 8/28 ATTENDAN 2004-05 MTS Centre 8,627 345,062 4/28 15,015 2005-06 MTS Centre 8,078 323,144 3/27 15,003 2007-08 MTS Centre 7,807 312,288 2/29 15,003 2007-09 MTS Centre	SEASON ARENA AVERAGE TOTAL RANK SEASON ARENA 1996-97 Winnipeg Arena 7,436 304,889 11/19 2011-12 Mile One Centre 1997-98 Winnipeg Arena 6,340 259,940 12/18 2012-13 Mile One Centre 1999-00 Winnipeg Arena 7,238 300,873 7/16 2013-14 Mile One Centre 2000-01 Winnipeg Arena 7,207 295,475 7/13 2014-15 Mile One Centre 2001-02 Winnipeg Arena 6,846 280,688 5/11 Totals Totals 2002-03 Winnipeg Arena 6,844 276,552 8/28 ATTENDANCE DATE 2003-04 Winnipeg Arena 6,914 276,552 8/28 ATTENDANCE DATE 2005-05 MTS Centre 8,627 345,062 4/28 15,015 May 13, 2005* 2005-06 MTS Centre 8,078 323,144 3/27 15,015 Mov. 17, 2004 2006-07 MTS Centre	SEASON ARENA AVERAGE TOTAL RANK SEASON ARENA AVERAGE 1996-97 Winnipeg Arena 7,436 304,889 11/19 2011-12 Mile One Centre 6,297 1997-98 Winnipeg Arena 6,340 259,940 12/18 2012-13 Mile One Centre 6,287 1998-99 Winnipeg Arena 7,338 300,873 7/16 2013-14 Mile One Centre 6,287 1999-00 Winnipeg Arena 7,207 295,475 7/13 2014-15 Mile One Centre 6,287 2000-01 Winnipeg Arena 6,846 280,688 5/11 Totals 6,162 2001-02 Winnipeg Arena 7,043 281,736 8/27 2002-03 Winnipeg Arena 7,038 281,512 8/28 ATTENDANCE DATE OPPONENT 2004-05 MTS Centre 8,627 345,062 4/28 15,015 May 13, 2005* Rochester 2005-06 MTS Centre 8,078 323,144 3/27 15,015 Nov. 17, 2004 St. John's 2006-07 MTS Centre 7,769 310,761 4/27 15,003 June 12, 2009* Hershey 2007-08 MTS Centre 7,807 312,288 2/29 15,003 May 30, 2009* Hershey 2008-09 MTS Centre 8,086 323,428 2/29 15,003 Feb. 16, 2008 Toronto 2009-10 MTS Centre 8,086 323,428 2/29 15,003 Feb. 16, 2008 Toronto 2010-11 MTS Centre 8,086 323,428 2/29 15,003 Feb. 16, 2008 Toronto 2010-11 MTS Centre 8,086 323,428 2/29 15,003 Feb. 16, 2008 Toronto 2010-11 MTS Centre 7,285 276,845 9/30 14,737 June 2, 2009* Hershey 2016-17 MTS Centre 5,656 214,913 13/30 14,134 Nov. 19, 2010 Rockford 2017-18 Bell MTS Place 5,277 200,530 18/30 14,085 Nov. 6, 2004 Utah 2018-19 Bell MTS Place 4,722 179,421 22/31 14,015 Feb. 10, 2007 Grand Rapids AHL TOTALS 7,186 3,973,119 13,774 Dec. 31, 2015 Towa 13,582 Nov. 21, 2009 Hamilton	SEASON ARENA AVERAGE TOTAL RANK SEASON ARENA AVERAGE TOTAL 1996-97 Winnipeg Arena 7,436 304,889 11/19 2011-12 Mile One Centre 6,297 239,299 1997-98 Winnipeg Arena 7,338 300,873 7/16 2013-14 Mile One Centre 6,287 238,906 1998-90 Winnipeg Arena 7,207 295,475 7/13 2014-15 Mile One Centre 6,287 238,906 1999-00 Winnipeg Arena 7,207 295,475 7/13 2014-15 Mile One Centre 5,778 219,559 2000-01 Winnipeg Arena 6,846 280,688 5/11 Totals 6,162 936,670 2001-02 Winnipeg Arena 6,914 276,562 8/28 ATTENDANCE DATE DPPONENT RES 2003-04 Winnipeg Arena 6,914 276,562 8/28 ATTENDANCE DATE DPPONENT RES 2004-05 MTS Centre 8,627 345,062 4/28 15,015 May 13,2005* Rochester (W 2006-07 MTS Centre 8,078 323,144 3/27 15,015 Nov. 17, 2004 St. John's (W 2006-07 MTS Centre 7,769 310,761 4/27 15,003 June 12, 2009* Hershey (I.1 2008-09 MTS Centre 7,807 312,288 2/29 15,003 May 30, 2009* Hershey (I.1 2008-09 MTS Centre 8,006 323,428 2/29 15,003 Feb. 16, 2008 Toronto (I.3 2009-10 MTS Centre 8,404 336,156 2/30 14,775 Feb. 19, 2011 Lake Erie (W 2016-17 MTS Centre 8,404 336,156 2/30 14,775 Feb. 19, 2011 Lake Erie (W 2016-17 MTS Centre 8,404 336,156 2/30 14,775 Feb. 19, 2011 Lake Erie (W 2016-17 MTS Centre 5,656 214,913 13/30 14,34 Nov. 19, 2010 Rockford (W 2017-18 Bell MTS Place 5,277 200,530 18/30 14,085 Nov. 6, 2004 Utah (S01 2017-18 Bell MTS Place 5,277 200,530 18/30 14,085 Nov. 6, 2004 Utah (S01 2017-18 Bell MTS Place 5,277 200,530 18/30 14,085 Nov. 6, 2004 Utah (S01 2017-18 Bell MTS Place 5,277 200,530 18/30 14,085 Nov. 6, 2004 Utah (S01 2017-18 Bell MTS Place 5,277 200,530 18/30 14,085 Nov. 6, 2004 Utah (S01 2017-18 Bell MTS Place 5,277 200,530 18/30 14,085 No

ATTENDANCE RECORDS

HIGHEST ATTENDANCE @ MOOSE HOME GAME • 15,015Wednesday, November 17, 2004 vs. St. John's, 4-2W

HIGHEST ATTENDANCE @ HOME PLAYOFF GAME • 15,015 Friday, May 13, 2005 vs. Rochester, 5-2W

HIGHEST ATTENDANCE IN BACK-TO-BACK HOME GAMES • 24,805 Saturday, February 16, 2008 vs. Toronto (15,003) &

HIGHEST ATTENDANCE IN THREE CONSECUTIVE HOME GAME • 35,345 Saturday, February, 28, 2009 vs. Peoria (15,003) 8 Friday, March 6, 2009 vs. Providence (8,800) 8 Saturday, March 7, 2009 vs. Providence (11,542)

HIGHEST REGULAR SEASON ATTENDANCE • 345,062 2004-05

Sunday, February 17, 2008 vs. Toronto (9,802)

ATTENDANCE RECORDS CONT.

HIGHEST AVERAGE REGULAR SEASON ATTENDANCE • 8,627 2004-05

HIGHEST AVERAGE ATTENDANCE FOR TWO-GAME HOMESTAND • 11,901 Feb. 27-28. 2009: Total 23. 803 (2/27: 8.800) + (2/28: 15.003)

HIGHEST AVERAGE ATTENDANCE OVER 3+ GAME HOMESTAND + 10,368April 9-17, 1999: Total 51,840 in five games (4/9: 10,297) + (4/11: 9,979) + (4/14: 9,880) + (4/16: 10,842) + (4/17: 10,842)

CONSECUTIVE GAMES WITH 8,000+ ATTENDANCE • 13 games February 19 - April 17, 1999

CONSECUTIVE REGULAR SEASON GAMES WITH 8,000+ATTENDANCE • 29 games 2004-05 (40 home dates)

PLAYOFF DE LA PORTION DE LA PO



ALL-TIME PLAYOFF RECORDS

			4 - 4 - 1	PLAYOFF	RECORD BY SE	ASON		
SEASON	GP	, w	, Ł	PTS	PCT GF	GA	PIM	PLAYOFF RESULT
1996-97		14.00	14	1	Did Not Quali	fy	March 1	
1997-98	3	0	3	0,,	0.000 3	10	76	Lost Conf Q
1998-99	5	<u>~</u> 2	3	4 🐣	0.400 - 17	18	100	Lost Conf SF
1999-00	. 2	. 0	2 ···	0	0.000 4	, , 8	- 52	Lost Conf QF
2000-01	. 13	6	7	. 12	0.462 28	36	244	Lost Conf Final
2001-02	. 7	3 -	4	. 6	0.429 15	21	129	Lost Conf QF
2002-03	14	. 8	6	16	0.571 34	33	291	Lost Conf
2003-04	*	100			Did Not Quali	fy		
2004-05	. 14	<i>i</i> 8	6	. 16	0.571 39	. 39	364	Lost Conf Final
2005-06	13	7.	6	14	0.538 38	ž 29	333	Lost Conf SF
2006-07	. 13	6	7	12	0.462 28	28	177	Lost Conf SF
2007-08	-6	2 🗡	• 4 .	· 4 -	0.333 14	14	. 119	Lost Conf QF
2008-09	- 55	14	8	28	0.636 64	50	236	Lost C.C. F
2009-10	6	2	4	4 .	0.333 20	22	137	Lost Conf QF
2010-11	14.	7 7	7	14	0.500 33	38	207	Lost Conf SF
2011-12*	. 15	7	8	14	0.467 33	40	184	Lost Conf Final
2012-13*					Did Not Quali	fy		The second second
2013-14*	21	12 🧀	9	24	0.571 59	. 45	304	Lost C.C. F
2014-15*		8 1 Q			Did Not Quali	fy	100	The second second second second
2015-16				2.0	Did Not Quali	fy		e i 😼 i i e e 🐔
2016-17		A 20			Did Not Quali	fy	100	
2017-18	. 9 .	3	- 6	6	0.333	. 32	190	Lost Conf SF
2018-19		and the			Did Not Quali	fy		
AHL TOTAL	154	- 79	75	158	0.513 399	39:	1 2671	and the second second
TOTAL	177	87	90	174	0.492 451	46	3 3143	

PLAYOFF HOME RECORD BY SEASON

PLAYOFF ROAD RECORD BY SEASON

	PLAYOFF HUME RECURD BY SEASON					PLAYOFF RUAD RECORD BY SEASON													
	SEASON	GP	W	L	PTS	PCT	GF	GA	_	SEASON	GP	W	100	L I	PTS	PCT	GF	GA	
	1996-97	7	100		Did Not Qu	alify-			9.04	1996-97		14	. 71	Did No	ot Qua	alify	1000		
	1997-98	1.	0	1	. 0 .	0.000	0	1		1997-98	5	Ō		2 . '	0	0.000	3.	1. 9	
į	1998-99	. 2	1	1	// 2	0.500	8	. 8		1998-99	3	2.71		5	5 .	0.333	9	10	
	1999-00	1	0	1	0	0.000	2	5		1999-00	- 1	. 0		1	0	0.000	2	3 .	, .
	2000-01	6	2	4	- 4	0.333	15	20	**	2000-01	× 7	. 4		3 .	8	0.571	13	- 16	
	2001-02	, 2	. 1	1	. 2	0.500	6	4		2001-02	- 5	. 42		3	4	0.400	9 -	17	
	2002-03	5.	- 2	3	4	0.400	9	12		2002-03	. 9	. 6		3	12	0.667	25	21	ď
	2003-04	100			Did Not Qu	alify				2003-04	- A			Did No	ot Qua	alify		400	
	2004-05	. 8	6	. 2	. 12	0.750	. 27	19		2004-05	6	. 5	11	4	4	0.333	12	20 .	
	2005-06	6	4	2	8	0.667	- 22	14		2005-06	7	3		4	6	0.429	16	*15	
	2006-07	7	3	4	7	0.429	13	14		2006-07	6	3		3	6	0.500	15	14	
	2007-08	3	1	5	. 2	0.333	8	. 7		2007-08	3	1	10	2	2	0.333	6	7 .	
	2008-09	. 11	. 8	3	16	0.727	32	23		2008-09	- 11	6		5 .	12	0.545	32	27	
	2009-10	3	7 - 2	1	4	0.667	16	. 9		2009-10	3 -	. 0		3	0	0.000	-4	• 13	
	2010-11	- 6	3	3	6	0.500	18	16		2010-11	8	4	7%	4	8	0.500	19	20	
	2011-12*	. 8	4	4	. 8	0.500	18	19		2011-12*	-7	3		4	6.	0.429	15	. 21	
	2012-13*				Did Not Qu	alify				2012-13*				Did No	ot Oua	alify			
	2013-14*	11	6			0.545	29	21		2013-14*	10	. 6		4	15, :	0.600	30	24	
	2014-15*				Did Not Qu	alify			100	2014-15*		٠,		Did No	ot Oba	alify			
	2015-16				Did Not Qu	,				2015-16		All Control		Did No	•	· .	N.	10	
	2016-17				Did Not Qu	,				2016-17		4. 0	9	Did No	•				
	2017-18	. 4	. 1	3		0.250	7. 7	15		2017-18	5	و	1	3	4	0.400	15	• • 17	
	2018-19	6	-	. * *	Did Not Qu		·	10 .		2018-19		a T		Did No	nt Nua	and the second	_0		ì
	AHL TOTAL	L 84	44		26.7	0.530	4 230	207		AHL TOTA	L 93	43			86	0.462	235	254	
	MIL TOTAL	. 07	-		, 00	0.000		201		ALL TOTA	. 00	-10	•			0. 70L	_30		

^{* -} Statistics accumulated while playing as the St. John's IceCans



DI AVNEE DESILITS RV SEASON

	and the state of t		PLAYOFF RESUL	TS BY SEASON		The second second
SEASON	Ali Kirilliani	Opponent	ROUND	WIN-LOSS	GOALS FOR	GOALS AGAINST
1996-97	- Table 1	4.15	The state of the s	. • Did Not Qualify	* 18 A	The state of the s
1997-98		Chicago	Conference Quarter-Final	0-3	3 4	10
. 1998-99		Milwaukee	Qualifier	2-0	8	. 6
	6.00	Chicago	Conference Semi-Final	0-3	9	12
1999-00		Long Beach	Qualifier	0-2	4	8 **
2000-01	and the second	Houston	Conference Semi-Final 💎	4-3	15	. 16
		Chicago	Conference Final	2-4	13	20
2001-02		Worcester	Qualifier	2-1	8.	. 8
医乳腺管		Bridgeport	Conference Quarter-Final	1-3	7	13
2002-03	Later Control	Portland	Qualifier	2-1	. 12	8
		Providence	Conference Quarter-Final	3-1	. 6	. 4
	4	Hamilton	Conference Semi-Final	3-4	16	21
2003-04	1.00		and the second second	Did Not Qualify		To the Market Control of the Control
2004-05		St. John's	Division Semi-Final	4-1	18	13
100	5 0	Chicago	Conference Final	0-4	6	15
	10,25	Rochester	Division Final	4-1	15	11
2005-06	and the second of the second o	Syracuse	Division Semi-Final	4-2	15	10
· .		Grand Rapids	Division Final	3-4	23	19
2006-07		Grand Rapids	Division Semi-Final	4-3	16	13
	The state of the state of	Hamilton	Division Final	2-4	12	15
2007-08		Syracuse	Division Semi-Final	2-4	14	14
2008-09	V Comment	Toronto	Division Semi-Final	4-2	21.	12
		Grand Rapids	Division Final	4-0	10	4 · · · · · · · · · · · · · · · · · · ·
* N	100	Houston	Conference Final	4-2	21	- 16.
100		Hershey	Calder Cup Final	2-4	12.4	17
2009-10		Hamilton	Division Semi-Final	2-4	20	22
2010-11		Lake Erie	Division Semi-Final	4-3	20 🔻	18
	***	Hamilton	Division Final	3-4	13	. 20
2011-12*		Syracuse	Conference Quarter-Final	3-1	15	10
		WB/Scranton	Conference Semi-Final	4-3	16	16
		Norfolk	Conference Final	0-4	2	14
2012-13*				Did Not Qualify		
2013-14*		Albany	Conference Quarter-Final	3-1	9	- 6
		Norfolk	Conference Semi-Final	4-2	20	- 13
er Till and a		WB/Scranton	Conference Final	4-2	18	9
A 7.5	ing some in the second	Texas	Calder Cup Final	1-4	12"	17
2014-15*	1 3 L			Did Not Qualify	10 K 1 1 1 1 1 1 1 1 1 1 1 1 1 1 1 1 1 1	4
2015-16	A Company		10 to 10 to	Did Not Qualify		
2016-17		100		Did Not Qualify	and Agriculture	tion of the second
2017-18		Grand Rapids	Division Semi-Final	3-2	15	14
	18 Burg 18	Rockford	Division Final	0-4	7	18
2018-19				Did Not Qualify	144 Million	

0.528 0.333

•										4.74			4.54	tale of the
					PLAYOF	F REC	ORD	S VS.	AHL			10		
	TEAM	GP		W	L	-	GF		GA	· OTW	OTL	PCT	4	YEARS
	Albany Devils	-4	200	3	1	100	9		6	0 .	. 0	ź 0.750		2014
	Bridgeport Sound Tigers	4	8 1	1	3		7		13 ,	. 0	0	0.250		5005
	Chicago Wolves	'4		0	4		6	100	15	0	0 ***	0.000		2005.
	Grand Rapids Griffins	23	· 19	14	9		64		51	0	. 3	0.609		06,07,09,18
į,	Hamilton Bulldogs	26		10	16		61		78	1	5.5 /	0.385		03,07,10, 11
	Hershey Bears 🔑	6		5	4		12		17	, 0	1 .	0.333	1	2009
	Houston Aeros	6*-		4	5		- 21		'16	.0	5	0.666	- 5	5009
	Lake Erie Monsters	7	$f_{k} = k$	4	3		20		18	1	. 0	0.571	80	2011
	Norfolk Admirals	10		4	. 6		55		27	O T	1	0,400		12*, 14*
į	Portland Pirates	3		2	71 J. T		12		8	. 0	0	0.667	4,	2003
	Providence Bruins	4		3	1		6		4	. 1	0.0	0.750		5003
	Rochester Americans	•5		4	. 1		15		11	1	· 0 · .	0.800		2005
	Rockford IceHogs	4		0	. 4		7	C. 4	18	0 7	0	0.000	94	2018
	St. John's Maple Leafs	5		4	1		18	1.5	13	1	🦙 O 🕜	0.800		2005
	Syracuse Crunch	16		9	7		· 44		34	' 4	5	0.563		06,08, 12*
	Texas Stars	5		1	- 4		12	25	17	0	3 .	0.200	47	2014*
	Toronto Marlies	6		4	- 2		21		12	0 ,	. 1	0.666		2009
	Wilkes-Barre/Scranton Penguins	13		8	- 5		34		25	. 2	1	0.615		12*, 14*
	Worcester IceCats	3		5	1		8		8	. 1	0	0.667		2002
	TOTALS	154		79	75		399	- 1	391	. 12	. 55 .	0.513	125	
	100					70		- 25						Service of
	10 A 10 A 10 A 10 A 10 A 10 A		900		PLAYOF	F REC		S VS.					9	
	TEAM	GP		W			GF		GA	OTW	OTL	PCT		YEARS
	Chicago Wolves	12		2	, 10		25		42	, I	- 1	0.167		98,99,01
	Houston Aeros	7		4	. 3	477	15	100	16	2	'1	0.571		2001
	Long Beach Ice Dogs	, 2		0	5.		. 4		-8	ď ·	1	0.000		2000
	Milwaukee Admirals	. 2		5	, agar di		8		6 -	1 .	. 0	1.000		1999
	TOTALS	23.		8	15		52		72 .	4	3	0.348	1	
	Company of the Company		DI.	iv	OFF RECO	DD D1	CEN	IEDAE	Sen.	NACED				Section 1
			PL	AYU	JFF, KEGU			IERAL				4	- 2	
	GENERAL MANAGER SEASOI	NS			G C		GP			N .	L in	PTS		PCT
	Randy Carlyle 1997-02						30			11	19	55		0.367
	Craig Heisinger 2002-11, 2	2011-15	i*, 2015- ₁	prese	ent .		147	18	- 7	76	71	152		0.517
	San San San San San San San San San San	- 2	,	D.	AVOEE D	COOD	DV	HEAD		4011				
		43	100	PL	AYOFF R		1.72	HEAD		* 1		¥1		200
	COACH SEASON	NS_	4.	-		•	GP		. 1		<u> L : </u>	PTS	1	PCT
	Randy Carlyle 1997-200	1, 2005	j		2.0		37	100		6	21	32 _	2	0.432
									_	1				0.500
	Stan Smyl 2001-04				200	Sugar	21		y1		10	55		0.524
		ger G				The second	13		4	7	6,	14		0.524
	Stan Smyl 2001-04 Alain Vigneault 2005-06 Scott Arniel 2006-10	¥,		- 7			13 47		√ . a	7	6, 23	14 48		0.538 0.510
	Stan Smyl 2001-04	egt.			100	The second								
	Stan Smyl 2001-04 Alain Vigneault 2005-06	¥1,			e de la companya de l	Property Total	13		√ . a	7	6,	14		0.538

^{* -} Statistics accumulated while playing as the St. John's IceCaps

2011-16

2016-present

Keith McCambridge

Pascal Vincent



POWER PLAY BY PLAYOFFS

			1.474							_				
		No. No.		Н	OME	100			ROAD			. Ove	rall	
SI	EASON	ADV	F	PGF	PCT%	RANK	ADV	PPGF	PCT%	RANK	ADV	PPGF	PCT%	RANK
19	98	8		0 .	0.0	16/16	50	3	15.0	8/12	2,8	. 3	10.7	13/16
19	99 🦡	17		3	17.6	4/12	17-	, 1	5.9	7/10	. 34	.4.	11.8	8/12
20	00	- 8	30	1.	12.5	6/10	8	1	12.5	7/8 *:	- 16	-2	12.5	6/10
. 50	01	. 27		. 6	22.2	3/8	32	2	6.3	11/20	59	. 8	13.6	4/8
20	. 20	4.7		3	42.9	1/20	23	.*3	13.0	11/20	.30	6	20.0	6/20
20	03	31		1 3	3.2	15/20	50	7	14.0	15/16	81	. 8	9.9	16/20
. 50	05	48		7	14.6	11/16	36	1	2.8	16/16	84	8	9.5	13/16
50	06	57	31	13	8.55	4/16	41	. 3	7.3	8/16	98	. 16	16.3	8/16
20	07	47		5	10.6	12/16	37	5	13.5	11/16	84	10°	11.9	13/16
. 20	08	20		3 .,	15.0	10/16	19	. 2	10.5	7/16	39	₹ 5	12.8	10/16
20	09 🕌	59		11	18.6	6/16	48	. 8	16.7	15/16	107	19	17.8	7/16
20	10	15		6	40.0	1/16	13	1	. 7.7	13/16	28	, , 7	, 25.0	3/16
20	11	25		3	15	13/16	36	, 3	8.3	. 7/16	61	. 6	9.8	14/16
. 50	12*	42		7 .	16.7	7/16	26	4	15.4	7/16	- 68	11	16.2	6/16
20	14*	50		6	12	11/16	49	. 9	18.4	7/16	99	15	15.2 -	11/16
. 50	18	12		1	8.3	15/16	17	1	5.9	15/16	29-	. 2	6.9	16/16
. _. TO	TALS	461		- 75	16.3		455	-53	11.7		916	128	14.0	
100						A 100 PM			4	April 1				

PENALTY KILL BY PLAYOFFS

																•				Sec. 10.					
	100				Н	OME					45			ROA	0						0	veral	r.		
	SEASON	V.	ADV	44	PPGA		PCT%		RANK		ADV		PPGA	1	PCT%		RANK	4	ADV	F	PGA	- 1	PCT%	RANK	
	1998		9.		1 ,.		88.9		4/16		15	7	3		. 80		11/16		24 💃		4	4	83.3	8/16	7
	1999		9	13	1	4	88.9		2/12		18		4		77.8		12/12		27		5		81.5	10/12	
	2000		8		2		.75	8	10/10		. 5	1	5.	٠.	60		10/10		13	4	4		69.2	10/10	
	2001		30		4		86.7		6/8	4.	31	$e_{\mathcal{G}}$	• .8		74.2	100	7/8		61		12		80.3	6/8	
	. 2002		7-		1		85.7		8/20		. 21		6		71.4		18/20		28	1	7		75	19/20	
	2003		29		3		89.7		6/20	119	44		6		86.4		9/20		73		9		87.7	6/20	
	2005		39		- 4		89.7		7/16		40		7		82.5		9/16		79		11		86.1	8/16	
	2006	1	31		5		83.9		8/16		45		6		86.7		7/16		76		11		85.5	3/16	
	2007		29		3		89.7		3/16		28		. 5		92.9		3/16		57		5		91.2	1/16	
	2008		15		2 .		86.7		9/16		19		3		84.2		10/16		34		5		85.3	9/16	
	2009		36		5		86.1		5/16		39		. 7		82.1		8/16		75	9	12		84	6/16	Ž.
	2010		16	W.	3		81.2		9/16		-55		6*		72.7		14/16		38		9	100	76.3	11/16	
	2011		55		6		72.7		15/16		42		6		85.7		6/16		64		12		81,2	13/16	
	2012*		. 38		7		81.6	15	11/16		27		.4		85.2		6/16		65		11		83.1	8/16	
	2014*		42		2		95.2		3/16	4.	46		6		87.0		5/16	- 3	. 88		8 .		90.9	1/16	
ì	2018		21		5	3	76.2		12/16	À	20		7.		65.0		15/16		41		12		70.7	14/16	
	TOTALS		360		49		86.4	4	100		442		76		82.8		3.5		802		125		84.4		

^{* -} Statistics accumulated while playing as the St. John's IceCaps

MANITOBA MOOSE PENALTY SHOTS

Date	Player	Opponent	Goaltender	Result							
5/30/09	Matt Pope	Hershey	Michal Neuvirth	No Goal							
5/4/11	Guillaume Desbiens	Hamilton	Drew MacIntyre	No Goal (OT)							
5/1/12*	Jason King	WB/Scranton	Brad Thiessen	No Goal							
	Moose skaters have scored on 0/3 attempts (0%)										

SHUTOUTS BY MOOSE

GOALTENDER		VS	SCORE .	DATE
Moss/Minard	197	PRO	Apr. 18, 2003	October 11, 1996
Wade Flaherty		STJ	Apr. 29, 2005	November 29, 1996
Wade Flaherty		ROC	May 6, 2005	January 3, 1997
Drew MacIntyre		GRA	Apr. 19, 2007	February 1, 1997
Eddie Lack		LE	Apr. 22, 2011	October 2, 1997
Eddie Lack . 👯		HAM	May 8, 2011	November 29, 1997
Michael Hutchinson		ALB .	Apr. 30, 2014*	December 7, 1997
Michael Hutchinson		WBS	May 28, 2014*	February 25, 1998
Michael Hutchinson		WBS	Jun. 3, 2014*	February 9, 2000
MOOSE SHUTOUTS: 9				

MOOSE HAT-TRICKS

PLAYER	VS -	SCORE	74	DATE
Bill Bowler	MIL	4-3		Apr. 23, 1999
Ryan Ready	BRI 🍜	6-2		Apr. 18, 2002
Josh Green	ROC	5-2		May 13, 2005
Jason Jaffray	GRA"	4-1		May 1, 2007
Jason Jaffray	HER	3-1.		Jun. 2, 2009
Jordan Schroeder	HAM	7-2		Apr. 19, 2010
Andrew Gordon	ALB	4-1		May 2,2014*
Pankewicz, Greg	- CHI	4-1		January 7, 1998
MOOSE HAT-TRICKS: 7				
10 mg				

OPPONENTS PENALTY SHOTS

Date	Player	Opponent	Goaltender	Result
4/23/07	Eric Himmelfarb	Grand Rapids	Drew MacIntyre	No Goal (OT)
4/17/10	J.T. Wyman	Hamilton	Daren Machesney	Goal
5/11/18	Victor Ejdsell	Rockford	Eric Comrie	Goal
	Moose goaltender	s have stopped 1	/3 opportunities (33	1%)

SHUTOUTS VS. MOOS

GOALTENDER	VS	SCORE	S DATE 11
Wendell Young	CHI	. 0-1	Apr. 22, 1998
Richard Shulmistra	CHI	0-5	May 5, 2001
Richard Shulmistra	CHI	0-1	May 13, 2001
Rick DiPietro	BRI	. 0-5	Apr. 14, 2002
Rick DiPietro	BRI .	.0-2	Apr. 19, 2002
Andrew Raycroft	PRO	0-1	Apr. 20, 2003
Kari Lehtonen	CHI	0-3	May 21, 2005
Pascal Leclaire	SYR	0-1	Apr. 21, 2006
Michal Neuvirth	HER	0-3	Jun. 6, 2009
Cedrick Desjardins	HAM	0-2	Apr. 15, 2010
Dustin Tokarski	NOR	0-1	May 21, 2012*
Dustin Tokarski	NOR	0-4	May 22, 2012*
Jared Coreau	GR-	0-3	April 26, 2018
SHITTHITS VE MONSE, 13			

HAT-TRICKS VS. MOOSE

UMI - I KTCKO AO' INIOOOE				
PLAYER	VS	SCORE		DATE
Bill Lindsay	HAM	2-6		May 4, 2003
Matt Ellis	GRA	1-4	100	Apr. 21, 2007
Alexandre Giroux	HER	4-5 (OT)		May 30, 2009
HAT-TRICKS vs MOOSE : 3				

PLAYOFF OVERTIME GOALS

	7 7		PLATUFF UVER
DATE	OPPONENT	RESULT	OT-WINNER
Apr. 23, 1999	- Milwaukee	Won 4-3	Bill Bowler (30:29)
Apr. 30, 1999°	at Chicago	Lost 5-4	J-P Dumont (4:49)
Apr. 21, 2000	at Long Beach	Lost 3-2	Pavel Rosa (21:47)
Apr. 27, 2001 👻	Houston	Lost 3-2	Sandy Moger (4:43)
Apr. 29, 2001	Houston	Won 3-2	Jimmy Roy (36:44)
May 1, 2001	at Houston	Won 3-2	Steve Brule (23:57)
May 10, 2001	Chicago	Won 4-3	Dan Kesa (3:25)
Apr. 11, 2002	at Worcester	Won 2-1	Jimmy Roy (25:42)
Apr. 16, 2003	at Providence	Won 2-1	Nathan Smith (25:21)
May 2, 2003	Hamilton	Lost 2-1	Jani Rita (37:26)
Apr. 27, 2005	St. John's	Won 3-2	Lee Goren (2:24)
May 9, 2005	Rochester	Won 5-4	Jeff Heerema (10:22)
Apr. 22, 2006	at Syracuse	Lost 2-1	Alexandre Picard (4:06)
Apr. 28, 2006	Syracuse	Won 3-2	Lee Goren (5:24)
Apr. 30, 2006	at Syracuse	Won 3-2	Prestin Ryan (9:50)
May 9, 2006	grand Rapids	Lost 5-4	Eric Manlow (6:38)
Apr. 23, 2007	Grand Rapids	Lost 2-1	Matt Ellis (12:39)
Apr. 27, 2007	Grand Rapids	Lost 4-3	Tony Voce (4:20)
May 14, 2007	Hamilton	Lost 3-2	Eric Manlow (5:31)
Apr. 18, 2008	at Syracuse	Lost 2-1	Joakim Lindstrom (0:30)
Apr. 19, 2008	at Syracuse	Won 3-2	Mike Brown (14:50)
Apr. 22, 2008	Syracuse	Lost 2-1	Tony Sestito (11:00)
Apr. 26, 2008	Syracuse	Lost 3-2	Derek MacKenzie (10:54)
Apr. 28, 2008	at Syracuse	Lost 3-2	Trevor Frichmon (8:35)
Apr. 15, 2009	Toronto	Lost 3-2	Bates Battaglia (5:28)
May 20, 2009	at Houston	Lost 5-4	Matt Beaudoin (2:01)
May 22, 2009	at Houston	Lost 4-3	Tony Hrkac (24:19, 20T)
May 30, 2009-	Hershey	Lost 5-4	Alexandre Giroux (13:33)
Apr. 21, 2010	Hamilton	Lost 4-5	P.K. Subban (26:05, 20T
Apr. 25, 2010	at Hamilton	Lost 2-3	Grant Stevenson (8:49)
Apr. 17, 2011	at Lake Erie	Won 3-2	Rick Rypien (8:03)
	•		and the second s

TIME GOVED			
May 4, 2011	Hamilton	Won 2-1	Mario Bliznak (11:54, 20T)
May 9, 2011	at Hamilton	- Lost 2-1	Dustin Boyd (0:06, 30T)
Apr. 27, 2012	Syracuse	Won 4-3	Derek Meech (5:01)*
May 5, 2012	at W-B/Scranton	Won 2-1	Brock Trotter (10:02)*
May 6, 2012	at W-B/Scranton	Won 3-2	Ben Maxwell (0:27)*
May 8, 2012	at W-B/Scranton	Lost 3-2	Simon Despres (12:06, 20T)*
May 21, 2012	Norfolk	Lost 1-0	Pierre-Cedric Labrie (1:37)*
May 13, 2014	at Norfolk	Lost 3-2	Andre Petersson (13:10)*
Jun. 11, 2014	Texas	Lost 2-1	Travis Morin (7:20)*
Jun. 16, 2014	Texas	Lost 4-3	Travis Morin (2:24)*
Jun. 17, 2014	Texas /	Lost 4-3	Patrik Nemeth (14:30)*
10 20 !			

^{* -} Statistics accumulated while playing as the St. John's IceCaps

MANITOBA III515

TEAM PLAYOFF RECORDS

PLAYOFF SEASON: MOST

GAMES PLAYED • 22

2009 (Toronto- 6; Grand Rapids- 4; Houston- 6; Hershey- 6)

WINS • 14

2009 (Toronto- 4; Grand Rapids- 4; Houston- 4; Hershey- 2)

LOSSES · 9

2014 (Albany - 1; Norfolk - 2; W-B/Scranton - 2; Texas - 4)* 2009 (Toronto- 2; Houston- 2; Hershey- 4)

OVERTIME GAMES • 5

2008 (Syracuse-1 win, 4 losses)

GOALS • 64

2009 (Toronto- 21; Grand Rapids- 10; Houston- 21; Hershey- 12)

GOALS AGAINST • 50

2009 (Toronto-12; Grand Rapids-5; Houston-16; Hershey-17)

ASSISTS • 103

2014 (Albany - 15, Norfolk - 36, W-B/Scranton - 30, Texas - 22)* 2009 (Toronto - 37, Grand Rapids - 14, Houston - 33, Hershey - 19)

PENALTY MINUTES • 364

2005 (St. John's-150; Rochester-75; Chicago-139)

PENALTY MINUTES, OPPOSITION • 406

2006 (Syracuse- 264; Grand Rapids- 142)

PENALTIES • 143

2005 (St. John's-54; Rochester-32; Chicago-57)

PENALTES, OPPOSITION • 151

2005 (St. John's-59; Rochester 36; Chicago-56)

SHUTOUTS · 3

2014 (Albany - 1; Wilkes-Barre/Scranton - 2)*

SHUTOUTS, OPPOSITION • 2

2012 (Norfolk - 2) 2002 (Bridgeport- 2)* 2001 (Chicago- 2)

POWER PLAY GOALS • 19

2009 (Toronto-7; Grand Rapids-3; Houston-5; Hershey-4)

POWER PLAY GOALS, OPPOSITION • 12

2018 (Grand Rapids- 4; Rockford- 8) 2009 (Toronto- 2; Grand Rapids- 1; Houston- 4; Hershey- 5) 2001 (Houston-5: Chicago-7)

POWER PLAY OPPORTUNITIES • 107

2009 (Toronto- 36: Grand Rapids- 17: Houston- 26: Hershev- 28)

POWER PLAY OPPORTUNITIES. OPPOSITION . 88

2014 (Albany - 21; Norfolk - 25; W-B/Scranton - 32; Texas - 10)*

SHORTHANDED GOALS • 4

2007 (Grand Rapids- 2; Hamilton-2)

LONGEST WINNING STREAK • 10

2009 (Toronto - 3, Grand Rapids - 4, Houston - 3)

LONGEST LOSING STREAK • 4

2018 (Rockford) 2012 (Norfolk)* 2005 (Chicago)

PLAYOFF SEASON: LEAST

GAMES PLAYED • 2

2000 (Long Beach)

WINS . O

1998 (Chicago) 2000 (Long Beach)

LOSSES · 2

2000 (Long Beach)

GOALS • 4

2000 (Long Beach)

GOALS AGAINST • 8

2000 (Long Beach)

PENALTY MINUTES • 52

2000 (Long Beach)

PENALTY MINUTES, OPPOSITION · 48

2000 (Long Beach)

POWER PLAY GOALS • 2

2000 (Long Beach) 2018 (Grand Rapids- 2: Rockford- 0)

POWER PLAY GOALS, OPPOSITION • 4

2000 (Long Beach)

POWER PLAY OPPORTUNITIES • 16

2000 (Long Beach)

POWER PLAY OPP., OPPOSITION • 13

2000 (Long Beach)

TEAM PLAYOFF STREAKS

LONGEST WINNING STREAK • 10 GAMES

4/21/2009 to 5/18/2009

LONGEST WINNING STREAK AT HOME • 7 GAMES

4/17/2009 to 5/25/2009

LONGEST WINNING STREAK ON ROAD • 5 GAMES

4/21/2009 to 5/18/2009

LONGEST LOSING STREAK • 4 GAMES

Three times - 5/19/2005 to 5/25/2005, 5/17/2012 to 5/22/2012* & 5/4/2018 to 5/11/2018

LONGEST LOSING STREAK AT HOME • 3 GAMES

Twice - 5/5/2007 to 5/14/2007 & 4/22/2018 to 5/5/2018

LONGEST LOSING STREAK ON ROAD • 3 GAMES

Twice - 4/15/2010 to 4/25/2010 & 5/8/2012 to 5/17/2012*

^{* -} Statistics accumulated while playing as the St. John's IceCaps

PLAYOFF SERIES: MOST

GAMES PLAYED • 7

Seven times, most recently 2012 (vs. Wilkes-Barre/Scranton, won 4-3)*

WINS • 4

Twelve times, most recently 2014 vs. Wilkes-Barre/Scranton*

LOSSES · 4

Twelve times, most recently 2018 vs. Rockford

OVERTIME GAMES • 5

2008 vs. Syracuse (1 win)

OVERTIME WINS • 2

Three times, 2012 vs. Wilkes-Barre/Scranton 2006 vs. Syracuse 2001 vs. Houston

OVERTIME LOSSES • 4

2008 vs. Syracuse

GOALS • 23

2006 vs. Grand Rapids

GOALS AGAINST • 22

2010 vs. Hamilton

GOALS, BOTH TEAMS • 42

Two times, 2010 vs. Hamilton (Manitoba 20 - Hamilton 22); 2006 vs. Grand Rapids (Manitoba 23 - Grand Rapids 19)

PENALTY MINUTES • 205

2006 vs. Syracuse

PENALTY MINUTES, OPPOSITION • 270

2010 vs. Hamilton

PENALTIES • 66

2006 vs. Syracuse

PENALTES, OPPOSITION • 81

2006 vs. Syracuse

POWER PLAY GOALS • 9

2006 vs. Grand Rapids

POWER PLAY GOALS, OPPOSITION • 9

2010 vs. Hamilton

SHUTOUTS · 2

2014 vs. Wilkes-Barre/Scranton

SHUTOUTS, OPPOSITION . 2

Three times: 2012 vs. Norfolk; 2002 vs. Bridgeport; & 2001 vs. Chicago

MOST SHORTHANDED GOALS • 2

Four times: 2010 vs. Hamilton, 2009 vs. Houston

2007 vs. Grand Rapids & Hamilton

MOST SHORTHANDED GOALS AGAINST • 2

2009 vs. Hershey

MOST CONSECUTIVE SERIES WINS • 3

2009 (Toronto, Grand Rapids, Houston)

* - Statistics accumulated while playing as the St. John's IceCaps

PLAYOFF SERIES: LEAST

GAMES PLAYED • 2

2000 vs. Long Beach (lost 0-2)

WINS • C

Four times: 2012 vs. Norfolk, 2005 vs. Chicago, 2000 vs. Long Beach, 8 1998 vs. Chicago

LOSSES · O

2009 vs. Grand Rapids

GOALS · 3

1998 vs. Chicago (lost series 0-3)

GOALS AGATNST • 4

2003 vs. Providence (won series 3-1)

GOALS, BOTH TEAMS • 10

2003 vs. Providence (MTB 6, PRO 4)
* AHL record. 4-game series

PENALTY MINUTES • 32

2009 vs. Grand Rapids (won 4-0)

PENALTY MINUTES, OPPONENT • 36

2018 vs. Rockford, in 4 games

POWER PLAY GOALS • O

2005 vs. Chicago, in 4 games

POWER PLAY GOALS, OPPONENT • 0

2014 vs. Wilkes-Barre/Scranton

PLAYOFF SERIES: GOALS

MOST GOALS FOR:

2-Game Series: 8	vs. Milwaukee, 1999
3-Game Series: 12	vs. Portland, 2003
4-Game Series: 15	vs. Syracuse, 2012*
5-Game Series: 18	vs. St. John's, 2005
6-Game Series: 21	vs. Toronto & Houston, 2009
7-Game Series: 23	ve Grand Ranide 2006

MOST COALS ASSENSE

MOST GOALS AGAINST:	
2-Game Series: 8	vs. Long Beach, 2000
3-Game Series: 19	vs. Denver, 1995
4-Game Series: 18	vs. Rockford, 2018
5-Game Series: 17	vs. Texas, 2014*
6-Game Series: 22	vs. Hamilton, 2010
7-Game Series: 21	vs. Hamilton, 2003

MOST GOALS, BOTH TEAMS:

IVIUO I UUALO, DU I N	I EAIVIO:
2-Game Series: 14	vs. Milwaukee, 1999
3-Game Series: 23	vs. Denver, 1995
4-Game Series: 25	vs. Syracuse, 2012*
5-Game Series: 31	vs. St. John's, 2005
6-Game Series: 44	vs. Lake Erie, 2011
7-Game Series: 42	vs. Grand Rapids, 200

FEWEST GOALS ROTH TEAMS

FEWEST GUALS, BUTT	I I EANIS:
2-Game Series: 12	vs. Long Beach, 2000
3-Game Series: 16	vs. Worcester, 2002
4-Game Series: 10	vs. Providence, 2003
5-Game Series: 26	vs. Rochester, 2005
6-Game Series: 25	vs. Syracuse, 2006
7-Game Series: 29	vs. Grand Rapids, 200



PLAYOFF GAME: MOST

DECISIVE WIN . 5 GOALS

vs. Wilkes-Barre/Scranton (6/3/2014)*

@ Wilkes-Barre/Scranton (5/28/2014)*, vs. Hamilton (4/19/2010)

DECISIVE SHUTOUT WIN · 4-0

vs. St. John's (4/29/2005)

DECISIVE LOSS • 6 GOALS

@ Hamiton (4/17/2010)

DECISIVE SHUTOUT LOSS • 0-5

@ Chicago (5/5/2001)

GOALS • 7

vs. Hamilton (4/19/2010)

GOALS BOTH TEAMS • 10

vs. Chicago (5/15/2001), L 4-6, @ Hamilton (4/17/2010), L 2-8 @ Lake Erie (4/16/11), L 4-6

GOALS AGAINST • 8

@ Hamilton (4/17/2010)

GOALS AGAINST AT HOME • 7

Three times, vs. Hamilton (4/19/2010), W 7-2; vs. Hamilton (5/4/2003), L 2-6; vs. Chicago (5/15/2001), L 4-6

PENALTY MINUTES • 126

vs Syracuse (4/26/2006), W 6-2

PENALTY MINUTES BY OPPONENT • 180

ys Syracuse (4/26/2006), W 6-2

PENALTY MINUTES, BOTH TEAMS • 306

vs Syracuse (4/26/2006), W 6-2, SYR 180 - MB 106

POWERPLAY GOALS • 5

vs Syracuse (4/26/2006), W 6-2

POWERPLAY GOALS AGAINST • 4

Three times. @ Rockford (5/11/2018), L 3-6 @ Hamilton (4/17/2010), L 2-8; @ Houston (4/20/2001), L 1-5;

POWERPLAY GOALS BOTH TEAMS • 6

vs. Syracuse (4/26/2006)

POWERPLAY OPPORTUNITIES • 14

vs. Syracuse (4/26/2006) (5-for-14), W 6-2

POWERPLAY OPPORTUNITIES AGAINST • 11

@ Grand Rapids (5/06/2006) (8-for-11), L 2-3

SHORTHANDED GOALS • 1

Seventeen times, most recently by JC Lipon @ Rockford (5/11/2018), L 3-6

SHORTHANDED GOALS AGAINST • 1

Thirteen times, most recently @ Texas (6/18/2014), L 3-6

SHOTS ON GOAL • 63

vs. Milwaukee (4/23/1999), W 4-3 (20T)

SHOTS ON GOAL ON ROAD • 48

@ Houston (5/22/2009), OTL 3-4

SHOTS ON GOAL BOTH TEAMS • 94

vs. Hamilton (5/2/2003), L 1-2. HAM 51 shots - MB 43 shots

SHOTS AGAINST • 57

@ Hamilton (5/9/2011), L 1-2 (30T)

SHOTS AGAINST ON ROAD . 57

@ Hamilton (5/9/2011), L 1-2 (30T)

LONGEST GAME • 100:06

@ Hamilton (5/9/2011), L 1-2 (30T); Dustin Boyd scores winner * - Statistics accumulated while playing as the St. John's IceCaps

PLAYOFF GAME: LEAST

SHOTS ON GOAL • 15

vs. Chicago (5/15/2001), L 4-6

SHOTS ON GOAL ON ROAD • 17

@ Houston (5/2/2001), W 3-1

SHOTS AGAINST • 15

vs. Toronto (4/25/2009), W 4-2

SHOTS AGAINST ON ROAD • 18

@ Hamilton (4/15/2010), L 0-2; @ W-B/Scranton (5/9/2014), W 2-1

SHOTS, BOTH TEAMS • 39

@ Hamilton (4/15/2010), L 0-2

PLAYOFF PERIOD: MOST

GOALS • 4

Four times: vs. Hamilton (4/21/2010), 2nd period, OTL 4-5;

vs. Syracuse (4/26/2006), 2nd period, W 6-2;

vs. St.John's (4/25/2005), 1st period, W 5-2

vs. Bridgeport (4/18/2002), 2nd period, W 6-2;

GOALS AGAINST • 5

@ Hamilton (4/17/2010), 2nd period, L 2-8

SHOTS ON GOAL • 22

vs. Chicago (4/22/1998), 3rd period, L 0-1

SHOTS ON GOAL ON ROAD • 18

Four times, most recently @ Worcester (4/9/2002), 2nd period, W 3-2

SHOTS AGAINST • 21

Twice, @ Rockford (5/9/2018), 2nd period, L 1-4; @ Grand Rapids (4/27/2007), 3rd period, OTL 3-4

MOST SHOTS, BOTH TEAMS • 33

vs. Syracuse (4/25/2012), 1st period, W 5-1

PENALTY MINUTES • 94

vs. Syracuse (4/26/2006), 3rd period, W 6-2

PENALTY MINUTES BY OPP. • 126

vs. Syracuse (4/26/2006), 2nd period, W 6-2

PENALTY MINUTES, BOTH TEAMS • 220

vs. Syracuse (4/26/2006), 2nd period, W 6-2

POWERPLAY GOALS • 2

Sixteen times, most recently vs. Norfolk (5/17/2014), 2nd period, W 2-1*

POWERPLAY GOALS AGAINST • 3

@ Rockford (5/11/2018), 2nd period, L 3-6

POWERPLAY OPPORTUNITIES • 6

@ Houston (4/20/2001), 2nd period, L 1-5

POWERPLAY OPPORTUNITIES AGAINST • 5

Twice, most recently @ Hamilton (4/28/2011), 2nd period, L 1-4

PLAYOFF PERIOD: LEAST

SHOTS ON GOAL • O

Twice, most recently @ Wilkes-Barre/Scranton (4/4/2012), 2nd period, W 2-1

SHOTS ON GOAL AT HOME • 2

vs. Hamilton (5/4/2003), 2nd Period, L 2-6

SHOTS AGAINST • 1

vs. Milwaukee (4/23/1999), 3rd Period, W 4-3

SHOTS AGAINST ON ROAD • 2

@ Worcester (4/11/2002), 1st Overtime, W 3-2

FEWEST SHOTS, BOTH TEAMS • 9

Four times, most recently

@ Wilkes-Barre/Scranton (5/6/2012), 3rd period, W 5-1

INDIVIDUAL PLAYOFF RECORDS

INDIVIDUAL PLAYOFF SEASON

PLAYOFF SEASON: MOST GOALS • 10

Michael Grabner (2009) Lee Goren (2005)

ASSISTS · 15

Jason Krog (2009)

POINTS · 23

Jason Krog (2009).

PENALTY MINUTES • 52

Kevin Rieksa (2005)

POWER PLAY GOALS • 5

Lee Goren (2005)

GAME-WINNING GOALS • 2

Fifteen players: Jason Jaffray (2014)* Derek Beech & Brock Trotter (2012)*: Alexandre Bolduc (2011); Maxime Fortunus, Michael Grabner, Raymond Sawada, Jason Jaffray & Jason Krog (2009); Josh Green & Lee Goren (2006); Lee Goren & Jimmy Roy (2005): Jimmy Roy (2002) & Bill Bowler (1999)

SHOTS ON GOAL • 99

Michael Grabner (2009)

BEST PLUS/MINUS • +12

Zach Redmond (2014)*

INDIVIDUAL PLAYOFF SERIES

GOALS • 6

Two players: Michael Grabner (2009 vs. Houston) & Jason Jaffray (2007 vs. Grand Rapids)

ASSISTS · 8

Kevin Bieksa (2006 vs. Grand Rapids)

POTNTS • 9

Guillaume Desbiens (2010 vs. Hamilton)

PENALTY MINUTES • 40

Garth Murray (2011 vs. Hamilton)

POWER PLAY GOALS • 3

Three players: Jason King (2006 vs. Grand Rapids); Jason Jaffray (2006 vs. Syracuse); & Lee Goren (2005 vs. Rochester)

GAME-WINNING GOALS • 2

Six players: Brock Trotter (2012 vs. Wilkes-Barre/Scranton)*; Derek Meech (2012 vs. Syracuse)*: Maxime Forunus (2009 vs. Toronto); Michael Grabner (2009 vs.Houston); Lee Goren (2005 vs. St. John's) & Bill Bowler (1999 vs. Milwaukee)

SHOTS ON GOAL • 33

Brett Hauer (2001 vs. Houston)

BEST PLUS/MINUS • +6

Five players: Mike Sgarbossa (2018 vs. Grand Rapids), Ryan Kesler (2005 vs.Rochester) & Lee Goren, Jeff Heerema, Rvan Kesler (2005 vs. St. John's)

INDIVIDUAL PLAYOFF GAME

GOALS · 3

Seven players: Andrew Gordon vs. Albany (5/2/2014)*; Jordan Schroder vs. Hamilton (4/19/2010); Jason Jaffray vs.Hershey (6/2/2009); Jason Jaffray vs.Grand Rapids (5/1/2007); Josh Green vs.Rochester (5/13/2005); Ryan Ready vs.Bridgeport (4/18/2002); & Bill Bowlerys, Milwaukee (4/23/1999)

ASSISTS • 3

Six players: Chase De Leo @ Grand Rapids (4/25/2018); Andrew Gordon vs. Wilkes-Barre/Scranton (5/28/2014)*: Guillaume Desbiens vs.Hamilton (4/19/2010); Kevin Bieksa vs.Grand Rapids (5/11/2006): Kent Fearns vs. Chicago (5/1/1999); & Brett Hauer vs. Milwaukee (4/23/1999)

Seven players: Chase De Leo (1G, 3A) @ Grand Rapids (4/25/2018); Marco Rosa (2g, 2a) vs. Lake Erie (4/16/2011); Jordan Schroeder (3g, 1a) vs. Hamilton (4/19/2010); Guillaume Desbiens (1g, 3a) vs. Hamilton (4/19/2010); Jason Krog (2g, 2a) @ Toronto (4/23/2009); Steve Brule (2g,2a) vs. Chicago (5/15/2001) & Sean Pronger (2g, 2a) vs. Chicago (5/10/2001)

PENALTY MINUTES • 22

Jimmy Roy @ Bridgeport (4/16/2002)

POWER PLAY GOALS • 2

Three players: Jordan Schroeder vs. Hamilton (4/19/2010); Pat Kavanagh @ Portland (4/13/2003); & Bill Bowler vs. Milwaukee (4/23/1999)

SHOTS ON GOAL • 10

Brian Chapman @ Chicago (5/13/2001) & Brett Hauer vs. Houston (4/29/2001)

SHOTS ON GOAL AGAINST • 10

Niklas Andersson vs. Chicago (5/10/2001)

BEST PLUS/MINUS • +3

Fifteen players, most recently Zach Redmond vs. Wilkes-Barre/Scranton (5/28/2014)*

INDIVIDUAL PLAYOFF PERIOD

GOALS • 3

Two players: Josh Green vs. Rochester,2nd Period (5/13/2005) & Ryan Ready vs. Bridgeport, 2nd Period (4/18/2002)

ASSISTS · 3

Kevin Bieksa vs. Grand Rapids, 1st period (5/11/2006)

POINTS · 3 Three players:

Kevin Bieksa (3a) vs.Grand Rapids, 1st period, (5/11/2006); Josh Green (3g) vs. Rochester, 2nd Period (5/13/2005); & Ryan Ready (3g) vs. Bridgeport, 2nd Period (4/18/2002)

PENALTY MINUTES • 22

Jimmy Roy @ Bridgeport, 2nd period (4/16/2002)

POWER PLAY GOALS • 2

Three players: Jordan Schroeder vs. Hamilton (4/19/2010): Pat Kavanagh @ Portland, 1st period (4/13/2003); & Bill Bowler vs. Milwaukee, 2nd period (4/23/1999)

Statistics accumulated while playing as the St. John's IceCaps



GOALTENDER PLAYOFF RECORDS

GOALTENDER PLAYOFF SEASON

MOST WINS • 14

Corv Schneider (2009)

MOST LOSSES • 9

Michael Hutchinson (2014)

MOST GAMES PLAYED • 22

Corv Schneider (2009)

MOST MINUTES PLAYED • 1315

Corv Schneider (2009)

LOWEST GAA (MIN. 2 GP) • 1.81

Wade Flaherty (2007)

BEST SAVE PCT (MIN. 2 GP) . 938

Twice - Michael Hutchinson (2014)* & Cory Schneider (2008)

SHUTOUTS · 3

Michael Hutchinson (2014)*

GOALTENDER PLAYOFF SERIES

MOST WINS · 4

Six players:

Michael Hutchinson (2014 vs. Norfolk & Wilkes-Barre/Scranton)*: Eddie Pasquale (2012 vs. Wilkes-Barre/Scranton)*; Cory Schneider (2009 vs. Toronto, Grand Rapids & Houston); Drew MacIntyre (2007 vs.Grand Rapids);

Wade Flaherty (2006 vs. Syracuse & 2005 vs. St. John's & Rochester); & Ken Wregget (2001vs. Houston)

MOST LOSSES · 4

Five players: Eric Comrie (2018 vs. Rockford) Michael Hutchinson (2014 vs. Texas)* Eddie Pasquale (2012 vs. Norfolk)* Cory Schneider (2010 vs. Hamilton; 2009 vs. Hershey; 2008 vs. Svrácuse): Ken Wreaget (2001 vs. Chicago)

MOST GAMES PLAYED • 7

Eddie Pasquale (2012 vs. Wilkes-Barre/Scranton)* Drew MacIntyre (2007 vs. Grand Rapids)

SHUTOUTS · 2

Michael Hutchinson (2014 vs. Wilkes-Barre/Scranton)*

* - Statistics accumulated while playing as the St. John's IceCaps

GOALTENDER PLAYOFF GAME

MOST GOALS ALLOWED . 6

Three players: Wade Flaherty @ St.John's (4/22/2005), 1-6L; Tyler Moss vs. Hamilton (5/4/2003), 2-6L; & Ken Wregget vs. Chicago (5/15/2001), 4-6L

MOST SHOTS FACED • 57

Eddie Lack vs. Hamilton (5/9/2011), 1-2L (30T)

MOST SAVES • 55

Eddie Lack vs. Hamilton (5/9/2011), 1-2L (30T)

GOALTENDER PLAYOFF PERIOD

MOST GOALS ALLOWED • 4

Cory Schneider @ Hamilton (4/17/2010), 2nd period, 2-8L; Ken Wregget vs.Chicago (5/15/2001), 3rd period, 4-6L; Dave Gangon @ Denver (4/13/1995),2nd period, 0-6L

MOST SHOTS FACED • 21

Fric Comrie @ Rockford (5/9/2018), 2nd period, 1-4 L Drew MacIntyre @ Grand Rapids (4/27/2007), 3rd period, 3-4 OTL

Drew MacIntyre @ Grand Rapids (4/27/2007), 3rd period, 3-40TL Michael Hutchinson @ Texas* (5/9/2014), 3rd period, 2-1 W

GOALTENDER PLAYOFF STREAKS

MOST CONSECUTIVE STARTS • 22

Corv Schneider, 4/15/2009 to 6/12/2009

MOST CONSECUTIVE STARTS FROM START OF PLAYOFF SEASON • 22 Cory Schneider, 4/15/2009 to 6/12/2009

MOST CONSECUTIVE GAMES PLAYED • 22 Corv Schneider, 4/15/2009 to 6/12/2009

LONGEST WINNING STREAK • 10 GAMES

Cory Schneider, 4/21/2009 to 5/18/2009

LONGEST LOSING STREAK · 4 GAMES

Eric Comrie (5/4/2018 to 5/11/2018) Eddie Pasquale (5/17/2012 to 5/22/2012)*

CONSECUTIVE SHUTOUT MINUTES • 147:18

Wade Flaherty (4/27/2005 to 5/4/2005)

ALL-TIME SERIES RESULTS

19	98 PLA	YOFF RECORD) - IHL 🔧	190					1		4	
	DATE	OPPONENT	RESULT	SCORE	RECORD	SOG	GOALIE	GWG	PIM	PP	PK	ATT
	Apr. 17	@ Chicago	T.	1-5	0-1	29-34	Hedberg/Brathwaite	[Pearson]	30-24	1-11	6-8	5422
	Apr. 18	@ Chicago	· L .	0-2	0-2	33-38	Brathwaite	[Bergland]	22-26	2-9	6-7	6808
	Apr. 22	Chicago	L	0-1	0-3	40-33	Hedberg	[Larouche]	24-39	0-8	8-9	7670
	(Chicago v	wins best-of-5 ser	ies 3-0)				V-		200	79	4	
		10 A	20									
	199 PLA	YOFF RECORD) - THL		4.						700	in the
	DATE	OPPONENT	RESULT	SCORE	RECORD	SOG	GOALIE	GWG	PIM	PP	PK	ATT
	Apr. 21	@ Milwaukee	W	4-3	1-0	25-37	Rosati	Bowler	26-26	1-6	5-6	4833
	Apr. 23	Milwaukee	OTW	4-3	2-0	63-33	Rosati	Bowler	14-28	2-11	4-4	7770
	(Manitoba	wins best-of-3 s	eries 2-0)		40.7						100	
			12 18			900	17 B 1	1 Page 1			3.4	
	Apr. 28	@ Chicago	, L	1-2	2-1	22-25	Rosati	[Marinucci]	24-26	0-3	2-2	5108
	Apr. 30	@ Chicago	OTL	4-5	2-2	31-41	Rosati	[Dumont]	26-22	0-8	7-10	8422
	May. 1	Chicago .	L.	4-5	2-3	25-36	Rosati/Bronsard	[Dumont]	10-12	1-6	4-5	.8048
	(Chicago v	wins best-of-5 ser	ies 3-0)				化二氯基甲基二	1000			9	
		100 E				Section 1		Agriculture.				
	000 PLA	YOFF RECORI			S. 7.	1.5	1000		1			
	DATE	OPPONENT	RESULT	SCORE	RECORD	SOG-,	GOALIE	GWG	PIM	PP	PK ⁻	ATT
	Apr. 19	Long Beach	L.	2-5	0-1	41-30	Legace	[Crowley] 🕝	35-55	1-8	6-8	5285
	Apr. 21	a Long Beach	OTL	2-3	0-5	34-29	Legace	[Rosa]*	50-56	1-8	3-5	4747
	(Long Bea	ch wins best-of-3	series 2-0)				State of the second					
	4	•	100			1	ett i grande s					
		OFF RECORD			100		400	and the state	20			
	DATE	OPPONENT	RESULT	SCORE	RECORD	SOG	GOALIE	GWG	PIM	PP	PK	ATT
	Apr. 20	@ Houston	Ľ	. 1-5	0-1	32-25	Salajko/Wregget	[Chorske]	30-36	1-9	5-6	4053
	Apr. 21	. @ Houston	W	2-1	. 1-1	32-21	Wregget	Young	6-10	0-3	1-1	. 5083
	Apr. 26	Houston	L SL	1-2	1-2	29-25	Wregget	[McCann]	12-10	1-4	5-5	7112
	- Apr. 27	Houston	OTL	2-3	1-3	27-23	Salajko	[Moger]	14-12	0-5	6-6	6089
	Apr. 29	Houston	OTW	3-2	2-3	52-36	Wregget	Roy	12-12	0-5	4-5	5021
	May. 1	@ Houston	OTW	3-2	3-3	34-42	Wregget	Brule	14-19	0-5	6-6	4238
	May. 2	@ Houston	- W	3-1	4-3	17-26	Wregget	Pronger	8-6	1-3	4-4	3345
	(Manitoba	wins best-of-7 se	eries 4-3) 👵	4	186					91		44
						a to		100				
	May 4 👍	@ Chicago	W	, 4-1	5-3	28-26	Wregget	Cyrenne	18-20	0-3	6-7	4131
	May 5	@ Chicago	· L	0-5	5-4	24-30	Wregget	[Larouche]	62-52	0-5	3-5	5016
	May 10	Chicago	OTW.	4-3	6-4	. 34-49	Wregget	Kesa	10-14	1-2	5-5	7693
	May 11 🎤	Chicago	, L	1-4	6-5	24-26	Wregget	[Larouche]	55-56	1-7	3-5	1018
	May 13	@ Chicago	· E	0-1	6-6	42-29	Wregget	[Maltais]	18-22	0-4	1-2	4844
	May 15	Chicago	L. L.	4-6	6-7	15-27	Wregget	[Larouche]	18-8	3-4	3-4	6109
	(Chicago v	wins best-of-7 ser	ies 4-2)		45			100				
		1979	2 2.12	41		4	4 1 1 1 1 1 1 1 1 1 1 1 1 1 1 1 1 1 1 1		3.38			*.
		YOFF RECORI						197			·	4° <u>1.</u>
	DATE	OPPONENT	RESULT	SCORE	RECORD	SOG	GOALIE	GWG	PIM	PP	PK	ATT
	Apr. 9	@ Worcester	W	3-2	1-0	31-23	Michaud	Savage	8-11	2-5	1-3	1295
	Apr. 10	@ Worcester	L	: 2-4	1-1	36-34	Michaud	[Boguniecki]	*24-18	1-7	3-5	1552
	Apr. 11	@ Worcester	DTW	3-2	2-1.	47-25	Michaud	Roy	17-15	0-3	4-4	1589
	uvlanıtoba	wins best-of-3 s	eries 2-1)	- N	N.							4.0
	Apr. 14	@ Bridgeport	. г	0-5	2-2	20-27	Michaud/Auld	[Kolnik]	42344	0-5	1-2	2157
		_ 0.	. 12	U-5 1-4	2-3	20-27 18-30	Michaud/Auld Michaud		42344	0-3	1-2 5-7	2043
	Apr. 16	@ Bridgeport	- L -	1-4 6-2	3-3	18-30 25-25		[Podollan]	42-14 26-16	U-3 3-5	5-7 5-5	
	Apr. 18	Bridgeport	2.5				Michaud	Roy			5-5	8084
	Apr. 19	Bridgeport	***[. 0-5	3-4	34-19	Michaud	[Leahy]	6-6	0-2	1-2	649



2002	DI VAULE	DECOD	пілин

#	DATE	- OPPONENT	RESULT	SCORE	RECORD	SOG		GOALIE		GWG	PIM	PP ·	PK	ATT
1	Apr. 10	@ Portland	W	4-1	1-0	37-30		Moss		Ready	8-8	0-4	3-4	1596
2	Apr. 11	@ Portland	50 L	- 2-4	1-1	40-29	1.4	Moss	200	[Salomonsson]	18-20	1-5	3-4	2529
3	Apr. 13	@ Portland	W	6-3	2-1	32-26		Moss		King	14-28	3-6	3-4	2549
	(Manito	ba wins best-of-3	series 2-1)				744			10 May 10	100			100
70							1	Sec. 1997			100			100
1	Apr. 16	@ Providence	OTW .	2-1	3-1	41-30	17	Moss		Smith	55-50	1-7	7-8	3107
2	Apr. 18	@ Providence	W	1-0	4-1	24-23		Moss/Minard		Kurtz	22-18	. 0-6	7-7	4689
. 3	Apr. 20	Providence	. L	0-1	4-2	41-17		Minard		[Kutlak]	60-71	0-7	3-3	5221 -
4	Apr. 22	Providence	· : W	3-2	5-2	27-31		Minard	4	Bouck	14-8	0-4	5-7	5136
	(Manito	ba wins best-of-5	series 3-1)					Sec. 19			i i			
		- Table 1	196		100						3.5			
1	Apr. 27	@ Hamilton	W	2-1	6-2 *	25-32		Minard	100	Komarniski	12-12	0-4	3-4	3206
2	Apr. 29	@ Hamilton	5 L.	2-5	6-3	39-32		Minard		[Ryder]	25-31	1-7	4-4	3126
3	May 2	Hamilton	20TL	1-2	6-4	43-51		Moss	4	[Rita]	21-29	0-6	5-5	6934
4	May 4	Hamilton	i L	2-6	6-5	21-26		Moss -		[Lindsay]	18-20	1-7	. 7-7	5288
5	May 5	Hamilton	· W	3-1	7-5	25-28		Moss		Morrison	20-20	0-7	6-7	4108
• 6	May 8 T	@ Hamilton	W	4-3	8-5	23-35	J	Moss		Kavanagh	19-20	. 1-6	4-4	4027
7	May 11	@ Hamilton	45 L T	2-3	8-6	30-33		Moss		[Stoll]	18-18	0-5	4-5	3634
. 4	(Hamilto	n wins best-of-7	series 4-3) ,	100		e j			80					医囊门丛
5					1.0						\$ 10			

2005 PLAYOFF RECORD - AHL

4	#	DATE	OPPONENT		RESUL	Т :	SCORE	RECORD	SO	G	300	GOALIE		GWG		PIM		PP .	PK	ATT
ď	1,	Apr. 20	@ St. John's	10	W		5-3	1-0	. 33-	32	1	Flaherty		Goren	4	25-35		1-8	6-8	3148
	2	Apr. 22	@ St. John's		, L		1-6	- 1-1	28-	43	*	Flaherty		[Wellwood]	1	85-63		0-5	10-11	4892
÷	3	Apr. 25	St. John's	4	W		5-2	2-1	33-	34		Flaherty		Roy		17-29		0-6	4-5	8385
	4	Apr. 27	St. John's		OTW-		3-2	3-1-	40-	55	*	Flaherty		Goren *		8-21		1-6	1-1	8812
	5	Apr. 29	St. John's		. W		4-0	4-1	39-	22		Flaherty		Schultz	5	18-46		2-9	8-8	10904
		(Manitob	a wins best-of-7	serie	s 4-1)			- 9	gr.			4.4				54				
			2000						ð.											100
	1	May 4	@ Rochester	$\mathcal{L}^{\mathcal{I}}$	Ĺ		2-4	4-2	26-	24		Flaherty		[Roy]		24-24		0-4	1-4	4052
	2	May 6	@ Rochester		W		. 1-0	5-2	25-	31	4	Flaherty		Sarno	10	14-12		0-5	6-6	6709
ŧ.	3	May 9	Rochester		OTW		5-4	6-2	33-	33.		Flaherty		Heerema		13-20		2-8	5-3	7140 -
	4	May 11	Rochester		W		2-1	7-2	31-2	26		Flaherty		Roy		8-50		1-5	4-4	8520
	5	May 13	Rochester		W		5-2	8-2	' 28-	18	200	Flaherty	J. 1	Green		16-12		1-4	5-6	15015
		(Manitob	a wins best-of-7	serie	s 4-1)							100								
			18 1				15		- 31			5		100	9.		, S.		14	
-5	1	May 19	@ Chicago		L		3-4	8-3	, 19-7	26		Flaherty/Auld		[Sipotz]	17	18-13		0-3	4-4	3906
	2	May 21	@ Chicago		PL,		0-3 -	8-4	33-	26	25	Flaherty		[Maltais]		75-84	- 1	0-11	7-8	7118
	3	May 23	Chicago		L.		2-4	8-5	40-	19		Auld		[Weiss]		19-17		0-6	7-7	9492
Ġ	4	May 25	Chicago		, F .		1-4	8-6	27-2	29.		Auld		[Vigier]		27-14		0-4	1-5	8282
		(Chicago	wins best-of-7 se	eries	4-0)			- A						5.5					· A Th	

2006 PLAYOFF RECORD - AHL

	#	DATE	OPPONENT	RESULT	SCORE	RECORD	SOG	GOALIE	GWG	PİM	PP	PK	ATT
	1	Apr. 21	@ Syracuse	E .	0-1	0-1	23-31	Flaherty	[Kolarik]	20-16	0-4	6-6	4120
ú	2.	Apr. 22	@ Syracuse *	OTL	1-2	. 0-2	46-42	Flaherty	[Picard]	24-22	0-9	9-10-	4921
	3	Apr. 24	Syracuse -	- W	2-1	1-2	40-22	Flaherty	Green	23-26	1-9	6-7	6612
	4	Apr. 26	Syracuse	W	6-2	2-2	32-17	Flaherty	Schultz	126-180	5-14	. 6-7	7285
	5	Apr. 28	Syracuse	OTW .	3-2	3-2	35-18	Flaherty	Goren*.	8-16	1-8	3-4	7851
	6	Apr. 30	@ Syracuse	OTW	3-2	4-2	36-34	Flaherty	Ryan*	4-4	0-2	1-2	4073
		(Manitob	oa wins best-of-7 ser	ies 4-2)					3000				100
		3											
	1	May 5	@ Grand Rapids	W	3-1	5-2	23-31	Flaherty	Green	12-20-	0-9	. 6-5	3858
	2	May 6	@ Grand Rapids	L	2-3	5-3	30-28	Flaherty	[Filppula]	24-12	0-5	8-11	4064
	3.	May 9	Grand Rapids	OTL	4-5	5-4	33-27	Flaherty/Ouellet	[Manlow]	14-16	2-7	4-5	6546
	4	May 11	Grand Rapids	W 3	5-1	6-4	24-19	Flaherty	Darby	26-48	4-10	3-4	7098
ď	5.	May 13	Grand Rapids	L	2-3	6-5	36-27	Flaherty	[Hudler]	10-20	0-9	4-4	9185
	6	May 15	@ Grand Rapids	W	3-1	7-5	19-37	Flahery/Ouellet	Goren	34-18	1-8	7-7	2707
	7	May 16	@ Grand Rapids	L	4-5	3-4	24-36	Ouellet	Bootland	8-8	2-4	3-4	2450
				· ·									

				76				10 mg		100	1		100	
			YOFF RECORD		42.23							120		
ĕ	# *	DATE	OPPONENT	RESULT		RECORD	SOG	GOALIE	GWG	PIM	PP	· PK	ATT	_
	1.	Apr. 19	Grand Rapids	. W	1-0	1-0	29-23	MacIntyre	L. Goren	10-14	0-5	4-4	5889	
	2	Apr. 21	Grand Rapids	, L	1-4	1-1	30-27	MacIntyre	[M. Ellis]	22-13	. 1-9	2-3	7567	
	3	Apr. 23	@ Grand Rapids	OTL	2-1	1-2	25-35	MacIntyre	[M. Ellis]	28-32	0-6	4-4	2754	
4	4	Apr. 25	@ Grand Rapids	·W	4-1	5-5		MacIntyre	P. Ryan	14-14	1-6	6-6	3153	1
	5.	Apr. 27	@ Grand Rapids 🧖	. OTL	3-4	2-3	23-47	MacIntyre	[T. Voce]	14-31	1-7	.5-5	3598	
	6	Apr. 29	Grand Rapids	. W	2-1	3-3	53-55	MacIntyre	J. Jaffray	6-14	1-7	3-3	6288	
	7	May 1	Grand Rapids	W	4-1	4-3	35-22	MacIntyre	Y. Tremblay	12-20	1-8	.4-4	7741	
		(Manitol	oa wins best-of-7 se	ries 4-3)		1	2.				14.			
4			•									70		
	1.	May 5	Hamilton	., L "	1-2	4-4	25-24	MacIntyre ·	[A. Benoit]	27-14	-0-6	5-6	6965	
	2	May 6	Hamilton 📝 -	L **	0-2	4-5	43-23	MacIntyre	[M. D'Agostini] '	16-12	1-6	3-3	6038	
	3	May 8	@ Hamilton	W	3-2	5-5	- 28-27	MacIntyre/Flaherty	Y. Tremblay	12-14	2-6	5-5	2177	
	4	May 12	@ Hamilton	W	3-2	6-5	23-29	Flaherty	P. Ryan	13-12	1-4	3-4	3270	
	5.	May 13	@ Hamilton	. L .	1-3	6-6	37-28	MacIntyre	[M. Biron]	10-16	0-7	3-4	1703	
	6	May 14	Hamilton	OTL	2-3	6-7	42-25	Flaherty	[E. Manlow]	14-12	1-6	5-6	6055	
			n wins best-of-7 ser	14	77	77				7.7		11 T		
								4 To 18 To 1						
	20	no ni i	AYOFF RECORD	1 - AÚI		7.52	My Co		All Control					ŀ
	#	DATE	OPPONENT	RESULT	SCORE	RECORD	SOG	GOALIE	GWG	PIM	PP	PK	ATT	
	1	Apr. 18		OTL	1-2	0-1	30-31		[Lindstrom]	14-16	· 0-4	2-3	5107	_
			@ Syracuse	2.6				Schneider				14		
	5	Apr. 19	@ Syracuse	OTW	3-2	1-1	36-36	Schneider/MacIntyre	Brown	18-14	1-5	6-7	5562	
Ċ	3	Apr. 22	Syracuse	DTL	1-2	1-2	36-30	Schneider	[Sestito]	31-23	0-7	6-6	6596	
	4	Apr. 25	Syracuse	W	5-2	5-5	58-35	Schneider	Jaffray	14-42	2-8	3-4	8800	
	5	Apr. 26	Syracuse	OTL	2-3	2-3	23-33	Schneider	[MacKenzie] .	50-50	1-5	4-5	7599	
	6	Apr. 28	@ Syracuse	OTL	- 2-3	2-4	32-43	- Schneider	[Frischmon]	55-55	1-5	4-5	4863	
		(Syracus	e wins best-of-7 se	ries 4-2)				1.9				•	100	
			75 gr										2.	
			AYOFF RECORD			100		一点 化氯基甲烷			100	200		
	# _	DATE	OPPONENT	RESULT		RECORD	SOG	GOALIE	GWG	PIM	· PP	PK	ATT	_
	1	Apr. 15 -	Toronto	•-OTL	5-3	0-1	39-28	Schneider	[Battaglia]	6-14	1-6	2-2	6560	
	2.	Apr. 17	Toronto	W	4-2	1-1	21-29	Schneider	Fortunus	8-55	2-5	3-3	9111	
	3	Apr. 19	@ Toronto	6 L 3	1-2	1-2	.31-28	Schneider	[Stapleton]	10-14	0-6	3-4	3783	
	4	Apr. 21	@ Toronto	. W	5-1	.2-2	34-21	Schneider	Fortunus	14-28	3-7	4-5	2258	
	5	Apr. 23	@ Toronto	· W	. 5-2	3-2	37-40	Schneider	Jaffray	17-35	1-7	3-3	2416	
è	6	Apr. 25	Toronto	·W	4-2	4-2	33-15	Schneider	Sawada	17-10	0-5	5-5	10947	
		(Manitol	oa wins best-of-7 se	ries 4-2)			100	and the second of	100	100				ź
				198		100				1				
	1	May 1	Grand Rapids	W	2-1	5-2	34-22	Schneider	Keane	6-10	1-4	5-5	7572	
	2	May 2	Grand Rapids	W	2-1	6-2	22-29	Schneider	Krog	8-15	0-5	2-3	8444	١.
	3 :	May 4	@ Grand Rapids	W	3-1	7-2	28-53	Schneider -	Bolduc	12-16	0-3	6-6	2541	
	4	May 6	@ Grand Rapids	W	- 3-2	. 8-2	50-35	Schneider	Cullen ,	6-10	2-5	3-3	2019	
		(Manitol	oa wins best-of-7 se	ries 4-0)			100	1 4 4 TO SERVICE						
										- 18 B				
	1	May 15	Houston	. W .	2-1	9-2	32-18	Schneider	Bliznak	6-8	0-4	2-3	9703	
	2	May 16	Houston	W	5-2	10-2	32-30	Schneider	Sawada	26-38	2-8	7-7	9736	
	3	May 18	@ Houston	· W	4-3	11-2	19-24	Schneider	Grabner · *	. 12-8	0-3	4-5	2634	
	4	May 20	@ Houston	OTL	4-5	11-3	22-30	Schneider	[Beaudoin]	6-6	0-3	2-2	3157	
	5	May 22	@ Houston	OTL	3-4	11-4	48-42	Schneider/Sanford	[Hrkac]	6-6	0-3	5-5	3157	
	6	May 25	Houston	. W	3-1	12-4	36-17	Schneider	Grabner	8-14	1-6	5-3	9279	
	٠.	,	ba wins best-of-7 se		51	N	., .	Committee	5.331101	J11.			. SEIO	
	ž.			1 []								9	16 2	
	1	May 30	Hershey	OTL-	4-5	12-5	30-35	Schneider	[Giroux]	12-22	2-10	3-5	15003	
	1		and the second second	W	3-1	13-5	30-28	Schneider	Jaffray	6-18	2-4	3-3	14737	. •
	2	lun 2						JUINEIUEI	Janiay	0.10		U U	T-1101	Ι,
	5	Jun. 2	Hershey	7.5				Cohnoidor		g 10	ρE	1.9	10000	
	3	Jun. 6	@ Hershey	L	0-3	13-6	28-24	Schneider	[Mink]	6-12	0-5	1-3	10696	
	3 4	Jun. 6 Jun. 7	@ Hershey @ Hershey	L.	0-3 1-2	13-6 13-7	28-24 31-33	Schneider	[Mink] [Aucoin]	16-16	0-5	4-5	10739	
	3 4 5	Jun. 6 Jun. 7 Jun. 9	@ Hershey @ Hershey @ Hershey	L L W	0-3 1-2 3-2	13-6 13-7 14-7	28-24 31-33 26-33	Schneider Schneider	[Mink] [Aucoin] Krog	16-16 12-12	0-5 0-2	4-5 1-1	10739 10860	
	3 4	Jun. 6 Jun. 7 Jun. 9 Jun. 12	@ Hershey @ Hershey	L L W L	0-3 1-2	13-6 13-7	28-24 31-33	Schneider	[Mink] [Aucoin]	16-16	0-5	4-5	10739	

(St. John's wins best-of-7 series 4-3)

(Norfolk wins best-of-7 series 4-0)

May 17 @ Norfolk

May 22 Norfolk

@ Norfolk

Norfolk

May 19

May 21



20)10 PL/	YOFF RECOR	D - AHL		144							
#	DATE	OPPONENT	RESULT	SCORE	RECORD	SOG	GOALIE	GWG	PIM	PP ·	PK	ATT
1	Apr. 15	@ Hamilton	L	0-2	0-1	21-18	Schneider	[Glumac]	14-12	0-6	7-7	3688
2	Apr. 17	@ Hamilton	Sec. L	2-8	0-2	30-37	Schneider/Machesney	[Subban]	16-8	1-4	4-8	5626
. 3	Apr. 19	Hamilton	W	7-2	1-2	24-36	Schneider	Sexton	48-38	4-8	7-8	7546
4	Apr. 21	Hamilton	20TL	4-5	1-3	42-45	Schneider	[Subban]	50-50	1-4	3-4	7501
5	Apr. 23	Hamilton	W	5-2	2-3	22-30	Schneider	Volpatti	8-6	1-3	3-4	6927
6	Apr. 25	@ Hamilton	OTL	. 2-3	2-4	27-49	Schneider	[Stevenson]	31-13	0-3	5-7	2791
	(Hamilto	n wins best-of-7 s	eries 4-2)		1.0				400			
	in with	18 No. 18					10°		5 M			
20)11 PLA	YOFF RECOR	D - AHL				A CONTRACTOR		\$ 12 B			
#	DATE	OPPONENT	RESULT	SCORE	RECORD	SOG	GOALIE	GWG	PIM	PP I	PK	ATT
1	Apr. 16	@ Lake Erie	L.	4-6	0-1	25-27	Lack/Weiman	[Ford]	12-10	0-4	4-5	7908
2	Apr. 17	@ Lake Erie	OTW	3-2	1-1	43-36	Weiman	Rypien :	12-10	0-3	3-4	8822
3	Apr. 19	Lake Erie	State Light	1-2	1-2	40-19	Weiman	[Walter]	6-16	0-8	3-3	7823
4	Apr. 21	Lake Erie	i L	3-6	1-3	39-30	Weiman/Lack	[Mercier]	25-8	0-4	5-8	7874
5	Apr. 22	Lake Erie	· W .	2-0	2-3	31-26	Lack -	Shirokov	4-4	0-2	2-2	7355
6	Apr. 24	@ Lake Erie	W W	3-1	3-3	20-29	Lack	Seabrook	12-10	1-5	5-6	5268
7	Apr. 26	@ Lake Erie	W	4-1	4-3	18-33	Lack	Bolduc *	8-10	1-4	3-3	10277
Š.	(Manito	ba wins best-of-7	series 4-3)	100		and the second	The second second			and the	i i	
1.	Apr. 28	`@ Hamilton	L	1-4	4-4	20-37	Lack	[Palushaj]	42-22	0-5 8	3-10	1927
2	May 1	@ Hamilton	N Lx	2-4	4-5.	26-31	Lack	[Dumont]	8-10	0-5	3-4	. 2911
3	May 3	Hamilton	W	5-4	5-5	28-27	Lack	Jaffray	4-6	2-3	1-2	5809
4.	May 4	Hamilton	20TW	2-1	6-5	34-44	Lack	Bliznak	4-6	0-3	1-2	6843
5	May 6	Hamilton	1	1-5	6-6	23-30	Lack	[Bonneau]	48-37	1-5	4-5	9413
6	May 8	@ Hamilton	· W -	1-0	7-6	34-25	Lack	Bolduc -	12-12	0-6	6-6	2980
7	May 9	@ Hamilton	30TL	1-2	7-7 -	30-57	Lack	[Boyd]	10-10	1-4	4-4	2553
	(Hamilto	n wins best-of-7 s	eries 4-3)						, Arres			
	- 3 - 3								Sw.			
		NOFF RECOR	7 4 34 7									
#	DATE	OPPONENT	RESULT		RECORD	SOG	GOALIE	GWG	PIM		PK	ATT
1	Apr. 20	@ Syracuse	· ' W	3-2	1-0	29-37	Pasquale.	King	6-10		5-3	4921
5	Apr. 21	@ Syracuse	- " L ,	3-4	1-1	21-40	Pasquale	[McMillan]	19-15		4-5	5423
3	Apr. 25	Syracuse	. W .	5-1	2-1	38-41	Pasquale	Meech	15-17	2-4	3-3	6287
4	Apr. 27	Syracuse	OTW	4-3	3-1	38-30	Pasquale	Meech*	8-14	I-7	4-4	6287
	(St. John	's wins best-of-5	series 3-1)	5		*					1	
v1	May 1	WB/Scranton	W	3-1	4-1	37-20	Pasquale	Trotter	6-6	0-3 i	2-3	6287
2	May 2	WB/Scranton	71.7	1-3	4-2	23-38	Pasquale	[Mormina]	19-21		5-6	6287
3.	May 5	@ WB/Scranton	OTW .	2-1	5-2	18-29	Pasquale	Trotter	8-2		4-4	4272
4	May 6	@ WB/Scranton	OTW	3-2	6-2	29-16	Pasquale	Maxwell	4-4		2-2	3499
5	May 8	@ WB/Scranton	20TL	- 2-3	6-3	29-45	Pasquale	[Despres]	8-8		3-3	3506
6	May 11	WB/Scranton	- L'A.	2-4	6-4	31-31	Pasquale	[Sill]	14-14		4-6	6287
7 -	May 12	WB/Scranton	. W	3-2	7-4	27-28	Pasquale	Gagnon	8-6		- u 3-4	6287
	iviay 1C	AAD\201 GIICOIL	. VV	JE	17	EL EO	rasquale	Dayliuii	0.0	10.	7 4	OEO1-

30-33

31-38

25-27

29-42

1-3

0-1

0-4

OTL

7-6

Pasquale/Aebischer

Pasquale

Pasquale

Pasquale

[Ouellet]

[Picard]

[Labrie]

[Oberg]

12-12

16-14

3-5

5-5

7-7

6249

6287

F RECORD - AHL	

	# ,	DATE	OPPONENT	RESULT	SCORE	RECORD	SOG .		GOALIE		- GWG		PIM 🐔	PP	PK		ATT
Ė	1	Apr. 25	@ Albany .	W	2-1	1-0	. 32-26		Hutchinson	424.	Chiarot		8-12	0-4	1-2	2	6572
	2	Apr. 26	@ Albany	· L ·	2-4	1-1	32-34		Hutchinson		[Tedenby]	. *	18-10	1-5	6-9	14	8026 .
	3	Apr. 30	Albany	W	1-0	2-1	35-24		Hutchinson		Mouillierat		13-17	0-6	4-4		6287
	4	May 2	Albany	-W	4-1	3-1	33-40		Hutchinson		Gordon		17-13	1-4	6-6		6287
		(Albany v	wins best-of-5 series	3-1)			46	100						11/4	1		
	1		A' = A'	70					100	1.4			900		1		
	1	May 6	Norfolk	4.9E	1-3	3-2	43-26		Hutchinson		[Kurtz]		6-12	0-5	~ 2-2	4	6287
	2	May 7	Norfolk	.W	2-1	4-2	41-33		Hutchinson		Jäffray		12-12	2-6	5-6	47	6287 🕹
4	3	May 10	@ Norfolk .	W	5-3	5-2	31-27		Hutchinson		Samson		8-6	1-4	4-4		3957
	4	May 12	@ Norfolk	. W .	5-1	6-2	28-29		Hutchinson		Jaffray	- 3	15-19	1-7	5-5	ř.	2112
	5	May 13	@ Norfolk	OTL	2-3	6-3	38-37		Hutchinson	4.	[Petersson]		10-8	. 0-4	4-5		1736
	6	May 16	Norfolk	W j:	5-2	7-3	39-28		Hutchinson		MacKinnon		6-12	1-5	2-3		6287
		(Manitok	oa wins best-of-7 seri	es 4-2)			e for a		100		39						
												- 2					4.4
	1	May 24	WB/Scranton	/ L /	2-3	7-4	33-32		Hutchinson		[Kostopoulos]		10-16	0-5	5-5		6287
	2	May 25	WB/Scranton	W	2-1	8-4	29-35	4	Hutchinson	ar in	Klingberg		14-8	0-3	6-6	4	6287
	3	May 28	@ WB/Scranton	W	5-0	9-4	. 32-30		Hutchinson		Cormier	i	23-31	2-5	6-6		3553
	4	May 29	@ WB/Scranton	W	2-1	10-4	31-18		Hutchinson		Lunden		12-18	2-9	6-6		3385 🗼
	5	May 31	@ WB/Scranton	, L	2-4	10-5	21-34		Hutchinson	1.5	· [Sill]	1	79-69	2-6	7-7		4660
	6	Jun. 3	WB/Scranton	W	5-0	11-5	29-34		Hutchinson		'O'Dell		12-22	1-5	5-5	8	6287
		(Manitob	oa wins best-of-7 seri	es 4-2)	400									j.	9		
ż											and the second						
	1	Jun. 8	@ Texas	· AL	3-6	11-6	59-53		Hutchinson		[Morin]		9-13	0-4	1-2		5625
	2	Jun. 9	@ Texas	. W.:	2-1	12-6	35-50	477	Hutchinson		Riley		2-4	0-1	0-0		5224
	3	Jun. 11	Texas	b-	1-2	12-7	32-36		Hutchinson		[Morin]		6-10	0-5	3-3		6287
	4	Jun. 16	Texas	OTL	3-4	12-8	· 35-38		Hutchinson	100	[Morin]		12-14	1-4	3-3		6287
	5	Jun. 17	Texas	OTL	3-4	12-9	. 36-45		Hutchinson	9.3	[Nemeth]		8-8	0-2	5-5		6287
	٠.	(Texas w	ins best-of-7 series 4	l-1)			** ** ** ** ** ** ** ** ** ** ** ** **		12 2							ja i	

2018 PLAYOFF RECORD - AHL

	E	TO LF	MUFF REGUN	D - WUL													
	#	DATE	OPPONENT	RESULT	SCORE	RECORD	SOG	250	GOALIE	20	GWG	7 P	ÍΜ	PP	PK	ATT	
	1.	Apr. 21	Grand Rapids	W	3-2	. 1-0	31-36		Comrie	7	Spacek	E	6-6	1/3	3/3	5313	_
	2	Apr. 22	Grand Rapids	, r	1-5	1-1	22-39	40.2	Comrie		[Tangradi]	- , 51	1-20	0/4	6/8	4704	
	3	Apr. 25	@ Grand Rapids	. W	6-3	. 1-5	25-48	100	Comrie		McKenzie	, 53	3-31	1/2	2/3 -	7448	
	4	Apr. 26	@ Grand Rapids	1	0-3	5-5	25-24		Comrie		. [Ford]	18	3-14	- 0/4	1/1	7357	Ž,
ŕ	5	Apr. 30	@ Grand Rapids	·W	5-1	3-2 📑	30-35		Comrie		Schilling	8	3-4	0/2	3/4	7015	
		(Manitol	oa wins best-of-5 s	eries 3-2)		25		400				2	٠.				14
								- 1		#	100			140	. 4	10	
	1	May 4	Rockford -	بالمعر	2-4	3-3	26-31	e l	Comrie	A	[Hayden]	. 1	2-4	0/2	4/6	3816	
	2	May 5	Rockford	i (,	1-4	3-4	34-22		Comrie		[DiDomenico]	8	3-8	0/3	3/4	3955	*
	3	May 9	@ Rockford	L	1-4	3-5	37-41		Comrie	76	[Ejdsell]	· 8	3-8	0/3	2/3	3184	
	4	May 11	@ Rockford '	. L	3-6	3-6	38-36		Comrie		[Ejdsell]	- 26	3-16	0/6	5/9	4516	

(Rockford wins best-of-7 series 4-0)

IEAGUE INFORMATION



AHL LEAGUE DIRECTORY

American Hockey League One Monarch Place Springfield, MA 01144

(413) 781-2030 Web: theahl.com Twitter: @TheAHL



Colorado Eagles 1625 Pelican Lakes Point - Suite 100 Windsor, CO 80550 (970) 686-7468 NHL Affiliation: Colorado Avalanche Web: coloradoeagles.com Twitter: @ColoradoEagles



Bakersfield Condors

1001 Truxtun Ave. Bakersfield, CA 93301 (661) 324-PUCK NHL Affiliation: Edmonton Oilers Web: bakersfieldcondors.com Twitter: @Condors



Grand Rapids Griffins 130 W. Fulton, Suite 111 Grand Rapids, MI 49503 (616) 774-4585 NHL Affiliation: Detroit Red Wings Web: griffinshockey.com Twitter: @GriffinsHockey



Belleville Senators 265 Cannifton Road

Belleville, ON-K8N4V8 (518) 4-DEVILS NHL Affiliation: Ottawa Senators Web: bellevillesens.com Twitter: @BellevilleSens



Hartford Wolf Pack

One Civic Centre Plaza Hartford, CT 06103 (860) 249-6333 NHL Affiliation: New York Rangers Web: hartfordwolfpack.com Twitter: @WolfPackAHL



Binghamton Devils

1 Stuart Street, 3rd floor Binghamton, NY 13901 (607) 722-7367 NHL Affiliation: New Jersey Devils Web: binghamtondevils.com Twitter: @BingDevils



Hershey Bears

550 West Hersheypark Drive Hershey, PA 17033 (717) 534-3380 NHL Affiliation: Washington Capitals Web: hersheybears.com Twitter: @TheHersheyBears



Bridgeport Sound Tigers 600 Main Street Bridgeport, CT 06604 (203) 334-GOAL NHL Affiliation: New York Islanders Web: soundtigers.com Twitter: @TheSoundTigers



Iowa Wild

730 Third Street Des Moines, IA 50309 (515) 564-8700 NHL Affiliation: Minnesota Wild Web: iowawild.com Twitter: @IAWild



Charolotte Checkers

210 E. Trade St., Suite E480 Charlotte, NC 28202 (704) 342-4-ICE NHL Affiliation: Carolina Hurricanes Web: gocheckers.com Twitter: @CheckersHockey



Laval Rocket

1275 St-Antoine St West Montreal, QC H3C 5L2 1-855-595-2200 NHL Affiliation: Montreal Canadiens Web: rocketlaval.com Twitter: @RocketLaval



Chicago Wolves

2301 Ravine Way Glenview, IL 60025 (847) 724-GOAL NHL Affiliation: St. Louis Blues Web: chicagowolves.com Twitter: @Chicago_Wolves



Lehigh Valley Phantoms 701 Hamilton Street Allentown, PA 18101 (610) 224-60AL NHL Affiliation: Philadelphia Flyers Web: phantomshockey.com Twitter: @EVPhantoms



Cleveland Monsters

Quicken Loans Arena Cleveland, OH 44115 (216) 420-0000 NHL Affiliation: Columbus Blue Jackets Web: lakeeriemonsters.com Twitter: @MonstersHockey



Manitoba Moose

345 Graham Avenue Winnipeg, MB R3C 5S6 (204) 987-PUCK NHL Affiliation: Winnipeg Jets Web: moosehockey.com Twitter: @ManitobaMoose





Milwaukee Admirals

510 West Kilbourne Ave, Suite B Milwaukee, WI 53203 (414) 227-0550 NHL Affiliation: Nashville Predators Web: milwaukeeadmirals.com Twitter: @mkeadmirals



Ontario Reign

901 Via Piemonte, Suite 370 Ontario, CA 91764 (909) 941-PUCK NHL Affiliation: Los Angeles Kings Web: ontarioreign.com Twitter: @OntarioReign



Providence Bruins

1 LaSalle Square Providence, RI 02903 (401) 273-5000 NHL Affiliation: Boston Bruins Web: providencebruins.com Twitter: @AHLBruins



Rochester Americans

l War Memorial Square Rochester, NY 14614 (585) 454-5335 NHL Affiliation: Buffalo Sabres Weh- amerks com Twitter: @AmerksHockey



Rockford Icehogs

300 Elm Street Rockford, IL 61101 (815) 986-6465 NHL Affiliation: Chicago Blackhawks Web: icehogs.com Twitter: @GoIcehogs



San Antonio Rampage One AT&T Center

San Antonio, TX 78219 (210) 444-5554 NHL Affiliation: Colorado Avalanche Web: sarampage.com Twitter: @SARampage



San Diego Gulls

7676 Hazard Center Drive, Suite 1075 San Diego, CA 92108 (619) 359-4700 NHL Affiliation: Anaheim Ducks Web: sandiegogulls.com Twitter: @SDGullsAHL



San Jose Barracuda

525 West Santa Clara Street San Jose, CA 95113 (408) 287-7070 NHL Affiliation: San Jose Sharks Web: sjbarracuda.com Twitter: @SJBarracuda



Springfield Thunderbirds

45 Falcons Way Springfield, MA 01103 (413) 739-GOAL NHL Affiliation: Floriday Panthers Web: springfieldthunderbirds.com Twitter: @thunderbirdsahl



Stockton Heat

248 West Fremont Street Stockton, CA 95203 (209) 373-1500 NHL Affiliation: Calgary Flames Web: stocktonheat.com Twitter: @AHLHeat



Syracuse Crunch 800 South State Street Syracuse, NY 13202 (315) 473-4444 NHL Affiliation: Tampa Bay Lightning Web: syracusecrunch.com Twitter: @SyracuseCrunch



Texas Stars

2100 Avenue of the Stars Cedar Park, TX 78613 (512) GO-STARS NHL Affiliation: Dallas Stars Web: texasstarshockey.com Twitter: @TexasStars



Toronto Marlies

45 Manitoba Drive Toronto, ON M6K 3C3 (416) 597-PUCK NHL Affiliation: Toronto Maple Leafs Web: marlies.ca Twitter: @TorontoMarlies



Tucson Roadrunners

175 W. Broadway Blvd. Tucson, AZ 85701-2011 866-77-HOCKEY NHL Affiliation: Arizona Coyotes Web: tucsonroadrunners.com Twitter: @RoadrunnersAHL



Utica Comets

400 Oriskany Street West Utica, NY 13502 (315) 790-9070 NHL Affiliation: Vancouver Canucks Web: uticacomets.com Twitter: @UticaComets



Wilkes-Barre/Scranton Penguins

40 Coal Street Wilkes-Barre, PA 18702 (570) 208-PENS NHL Affiliation: Pittsburgh Penguins Web: wbspenguins.com Twitter: @WBSPenguins



AHL TEAM MAP

2019-20 AHL TEAM LANDSCAPE





Bakersfield Condors • Belleville Senators • Binghamton Devils • Bridgeport Sound Tigers • Charlotte Checkers
Chicago Wolves • Cleveland Monsters • Colorado Eagles • Grand Rapids Griffins • Hartford Wolf Pack
Hershey Bears • Iowa Wild • Laval Rocket • Lehigh Valley Phantoms • Manitoba Moose • Milwaukee Admirals
Ontario Reign • Providence Bruins • Rochester Americans • Rockford IceHogs • San Antonio Rampage
San Diego Gulls • San Jose Barracuda • Springfield Thunderbirds • Stockton Heat • Syracuse Crunch
Texas Stars • Toronto Marlies • Tucson Roadrunners • Utica Comets • Wilkes-Barre/Scranton Penguins



COMMITMENT TO THE COMMUNITY

The Manitoba Moose Hockey Club participates in a variety of events every year that allow the organization and players to connect with our community. The team is active in the community by visiting schools, local hospitals and health centres, through numerous player and team mascot appearances, and by maintaining an open and interactive relationship with the team's supportive and passionate fan base.

True North's Community Relations and Promotions Team participated in 148 events last year, including Tim Hortons Camp Day, the Children's Hospital Teddy Bear Picnic, the Pride Parade, the Brain Tumour Foundation Walk, Canada Day celebrations, the Manitoba Stampede in Morris, Man., and so much more.

In addition to supporting the True North Youth Foundation, True North Sports + Entertainment is proud to contribute to many worthwhile events and causes in our community. Last season more than 600 packages were donated, which included jerseys, autographed memorabilia, team clothing, and specialty merchandise, benefitting more than 550 community groups and organizations. More than in charitable proceeds were donated to a variety of deserving community groups while also raising awareness for their worthwhile causes.

Each year the Winnipeg Jets and Manitoba Moose celebrate their fans at Fan Fest, a free event that gives fans of all ages an opportunity to watch on-ice training sessions and engage in live Q & A sessions with select players, coaches, and management, as well as participate in a number of other activities, win prizes, and get autographs. Last year's event welcomed more than 5,00 fans to the Bell MTS Iceplex.



Share the Warmth

Fans are invited to bring gently used adult winter clothing to the Moose game in support of Siloam Mission. Moose fans donated 1,446 lbs. of winter clothing at the 2018 event. This season's Share the Warmth game is Sunday, Nov. 3 when the Moose host the Grand Rapids Griffins at Bell MTS Place



Hockey Fights Cancer

The Moose, along with their American Hockey League peers and the National Hockey League, will honor those who have been impacted by cancer during the Hockey Fights Cancer campaign throughout the month of November. The month will by highlighted when the Moose face off against the Iowa Wild on Saturday, Nov. 2 in the club's Hockey Fights Cancer game.



Shutout Hunger

The Moose host a yearly food drive, taking place on the club's annual New Year's Eve game. Fans are invited to support Winnipeg Harvest, a local food bank, by donating non-perishable food items at the game. Last year, fans donated 6,118 lbs. of food.



Teddy Bear Toss

Now an annual tradition across hockey, the Moose host their Teddy Bear Toss, Saturday, Dec. 7 in support of the Christmas Cheer Board. Fans are invited to bring a new plush toy to throw on the ice during the first intermission. Last season saw 2,930 toys launched down to the ice, and \$2,196 donated by Moose fans.



Autism Awareness

The Moose Autism Awareness campaign takes place throughout the month of March. This season's campaign kicks off Sunday, March 1 when the Moose host the Chicago Wolves for the club's annual Autism Awareness game. Fans support the campaign by purchasing autism awareness themed autographed items, with proceeds supporting the St.Amant Foundation. The 2019 campaign raised \$9,4381 for the foundation.



Stick to Reading

As a wrap up to 'I Love to Read' month in February, the Moose visit schools throughout the city as part of the Stick to Reading program. Groups of players visit classrooms, read to the students and answer their questions in an effort to promote literacy.





TRUE NORTH YOUTH FOUNDATION

The True North Youth Foundation (TNYF) is the charitable entity of True North Sports + Entertainment and the Winnipeg Jets. The foundation primarily supports three core self-run programs: Winnipeg Jets Hockey Academy (WJHA), Camp Manitou, and Project 11. The foundation was established in October 1996 as the Manitoba Moose Yearling Foundation, which it remained until prior to the 2011-12 hockey season.

Major events that help to fund the TNYF include the Winnipeg Jets Gala Dinner, the annual Winnipeg Jets Skills Competition, the Mike Keane Celebrity Hockey Classic, and the Flatlanders Beer Festival. Since inception, True North's charitable efforts have raised and disbursed nearly \$21 million. The contributions of every sponsor, donor, volunteer, employee, and partner resulted in the TNYF's ability to positively impact more than 42,000 Manitobans last year.

Guided by the shared mission, strategy, and values of True North Sports + Entertainment, the TNYF operates under the direction of a committed team of employees in partnership with a dedicated board of directors.



PROJECT 11

Project 11 honours the memory of Rick "Ryp" Rypien, who was a valuable member of the Manitoba Moose, Winnipeg Jets, and of the True North family.\

Developed in collaboration with a variety of organizations and experts, Project 11 is an engaging cross-curricular prevention program targeting Manitoba's English Language Arts and Physical/Health Education outcomes. Using concepts such as practicing focusing the mind, increasing self-awareness of feelings and strengths, and building positive relationships, the goal of Project 11 is to help students develop positive coping skills to deal with the daily stressors of life while also enhancing their academic performance. Lessons and activities are designed to be easily adapted into teachers' yearly plans.

The program is available for free to all Manitoba teachers of Grades 5 to 8 classrooms, and following the pilot of kindergarten through Grade 4 curriculum in 2018-19, Project 11's K-4 program will fully launch in the fall of 2019 in both English and French. With the addition of the K-4 pilot, program participation grew immensely to include 325 schools, 1,200 teachers, and 30,000 students in 2018-19.

Following the success of the inaugural P11 Mental Wellness Summit in January 2018, the 2019 summit was moved from the Burton Cummings Theatre to Bell MTS Place to accommodate even more students. Despite inclement weather that prevented many students from coming, nearly 3,000 students took in the event which, through a variety of speakers, highlighted mental wellness as a community issue and showed students they are not alone in their stresses, worries, and challenges. Winnipeg Jets players Nikolaj Ehlers and Bryan Little returned to the event with several new and returning musicians, TV personalities, and athletes joining them to promote mental wellness.



CAMP MANITOU

Camp Manitou is a year-round outdoor recreation facility operated by the True North Youth Foundation. With its forests, large grass playing field, and the Assiniboine River on three sides, the 28-acre property provides lots of space in which to enjoy nature, while being conveniently located just outside of Winnipeg in Headingley, Man.

The TNYF has been operating Camp Manitou since January 2014 and continued to invest in the grounds and amenities in 2018-19, building a new Welcome Centre and state of the art covered outdoor rink. The new structures will enhance camp programming, which is delivered with the goal of providing accessible and meaningful camp experiences to Manitoba children, youth, and community groups. Camp Manitou's attendance continued to grow with 913 campers attending summer camp in 2019, and 105 and 151 campers attending the season's new winter and spring break camps, respectively. Camp Manitou also welcomed 136 non-profit, school, community, and corporate groups to their grounds this past year, including through initiatives like Welcome to Winnipeg and the Canadian Deaf-Blind Camp.

MAJOR FUNDRAISERS

The True North Youth Foundation relies on a variety of fundraisers to reinvest into its own community programs as well as into other local non-profit organizations. The TNYF's four main fundraisers are:

Winnipeg Jets Gala Dinner

The Winnipeg Jets Gala Dinner is an unforgettable event for hockey enthusiasts and friends of the True North Youth Foundation. The dinner attracts professionals and corporations from both private and public sectors and includes a silent auction with the chance to win once-in-a-lifetime interactions with Winnipeg Jets players, among other unique prizes. This year's gala will take place on Oct. 23, 2019 on the event level of Bell MTS Place.

Mike Keane Celebrity Hockey Classic


The Mike Keane Celebrity Hockey Classic allows rec hockey players to team up with former NHL greats to play hockey and raise funds for two great Manitoba causes. Proceeds from the event are shared between the True North Youth Foundation and Continuity Care. The event raised \$437,000 in 2019 and will celebrate its tenth anniversary on March 18 and 19, 2020.

Flatlander's Beer Festival

Presented by Manitoba Liquor Marts, the Flatlander's Beer Festival celebrates the art of beer and provides an opportunity for many different breweries to showcase their products to Manitobans, all in support of the True North Youth Foundation. The 17th annual festival in 2018 was the biggest yet with more than 5,500 patrons sampling 375 beers and ciders and more than \$190,000 raised.

50/50

A staple at all Winnipeg Jets and Manitoba Moose home games, last year's regular season 50/50 draws raised \$3.84 million in support of the True North Youth Foundation and its youth-focused programming. Fan generosity raised an additional \$212,180 during the playoffs, which included #WPGWhiteout Street Parties and viewing parties.









WINNIPEG JETS HOCKEY ACADEMY

The TNYF recognizes that challenges exist for many families to participate in the great game of hockey. The Winnipeg Jets Hockey Academy (WJHA) was created (formerly Lil' Moose) to provide children with the chance to play hockey while surrounded by their peers and positive role models. Participation barriers have been removed by providing programming staff, equipment, transportation, ice rentals, nutrition, and qualified on-ice instruction to all participants. Program extras include character development curriculum, tutoring, resume and job coaching, exposure to local post-secondary options and career opportunities, as well as field trips and quest speakers.

By providing children with an opportunity to experience the positive benefits of hockey, the foundation believes that students will have increased confidence to pursue their goals on and off the ice. The WJHA helps to encourage academic achievement and increase children's sense of belonging within their school community, WJHA students are shown to academically outperform the rest of their school population, which is an encouraging outcome that demonstrates the impact and value of this program.

Now in its 14th year, the WJHA continues to grow with 825 student athletes in Grades 2 through 12, from 24 schools in St. James-Assiniboia, Winnipeg One, and River East Transcona school divisions, and from Gonzaga Middle School, participating in the academy during the 2018-19 academic year. Over the years, full-circle benefits have been realized with WJHA students getting summer jobs at Camp Manitou and with TNYF partner organizations whose volunteers work closely with the program. The 2018-19 school year marked the second year of graduates who have journeyed through the entire WJHA program, the majority of whom started with the program in elementary school. This milestone affirms the program's long-standing vision of using hockey as a vehicle to help students engage in academics and ultimately graduate.

The program benefits from local businesses and organizations who have partnered with the WJHA to provide many volunteers and hours of service through its Living Philanthropy Program. This year's Living Philanthropy partners include Price Industries, Maple Leaf Construction, Birchwood Automotive Group, True North Sports + Entertainment, Princess Auto, Winnipeg Police Service, the RCMP, New Flyer, and Payworks.



LEARN TO PLAY

The TNYF partnered with three Winnipeg school divisions to deliver a third season of the NHL/NHLPA's Learn to Play program last year which, with the help of Winnipeg Jets alumni, provides children who have never experienced hockey with the opportunity to play. Carefully chosen by their schools, more than 1,000 Grade 3 students each attended 10 Learn to Play sessions at their local community arena last year, with head-to-toe equipment provided by the program. Hockey Canada and Hockey Manitoba are also partners of the initiative, measuring individual progress during the program, as well as measuring the rate at which these students continue to pursue hockey following its completion. Building on the initiative, a two-month developmental program was offered to kids who showed interest in pursuing hockey beyond the program.



MICK E. MOOSE

Mick E. Moose has always been an important member of the True North Sports + Entertainment family. Arriving in Winnipeg along with the Manitoba Moose in 1997, Mick E. has helped bring energy and excitement to live hockey games and community events all year long.

While Mick E.'s original jersey was retired in 2011 following the final season of the Manitoba Moose, the Winnipeg Jets proudly called him up to the NHL for their inaugural season in 2011-12. Mick E. remains a popular addition to the gameday experience at Bell MTS Place and last year made 150 community appearances at events across the province.



FACILITIES







BellMTS Place

As one of the modern facilities in Winnipeg's growing sports, hospitality and entertainment district (SHED), Bell MTS Place is a 15,000-plus-seat multi-purpose sports and entertainment arena.

Bell MTS Place boasts excellent sightlines from every seat, superb acoustics for concerts, and the best ambience and amenities for all kinds of sports such as NBA exhibition games, professional bull riding, Monster Jam, professional wrestling, and professional indoor soccer exhibitions, all which have played to audiences at Bell MTS Place. Winnipeg's busiest entertainment venue can accommodate up to 17,000 concert-goers and can just as easily be curtained down to create an intimate concert setting for audiences as small as 2,500.







BELL MTS PLACE UPGRADES

True North Sports + Entertainment strives to offer superior patron experience at Bell MTS Place, constantly investing in renovations and upgrades every year. This year the Bell MTS Place skywalk connecting Portage Place and Cityplace along Hargrave Street, including the Cityplace bridge, received a complete makeover. New flooring, an LED lighting upgrade, and a new colour scheme now aligns the skywalk with the fit and finish of Bell MTS Place and the concourse renovation unveiled in October 2017. The result is a brighter and more durable space designed to withstand the heavy volume of foot traffic. These improvements are part of True North's multi-year venue improvement plan that in 2016 brought new ergonomic seating, improved sightlines, updated concessions and new digital technology that brings all the action to hundreds of big screens on all levels of Bell MTS Place.

Also new for the 2019-20 season is a full LED lighting replacement in the bowl. The latest technology in sport lighting brings new energy efficiency to the arena as well as improved lighting quality and features that will enhance all events hosted at Bell MTS Place and bring crisper colours and even higher definition to home viewers via HD broadcasts.

RESTAURANTS AND LOUNGES





1GE

Bell MTS Place provides many exciting food and beverage options to choose from such as Freshii, Gourmet Burger, Carvery & Melts, Aviator's Grill, and much more. Patrons can enjoy a variety of beverage selections at the contemporary bar locations on the main south concourse and upper west and north concourses. Located on the northeast corner of event level of Bell MTS Place, the Exchange Restaurant is a full-service and fully licensed restaurant, perfect for meeting a few friends or a large group.

BUDWEISER KING CLUB

The Budweiser King Club is a premium seating club lounge located at the north end of the lower bowl and including sections 124 to 127 and 223 to 228. The Budweiser King Club features exclusive "at your seat" bar and restaurant service and restrooms reserved just for those seated in the club section.

BELL MTS PLACE SEATING CHART (MOOSE)





BellMTS Iceplex

BELL MTS ICEPLEX

Bell MTS Iceplex is a 200,000-square-foot facility that serves as the official practice facility of the Winnipeg Jets and Manitoba Moose. It is also the home of the True North Youth Foundation's Winnipeg Jets Hockey Academy, which provides hockey programming to kids who otherwise couldn't afford to play. Consisting of four NHL regulation size rinks and the Ice Lab, a dedicated goalie training centre, Bell MTS Iceplex provides between 11,000 and 13,000 hours of ice time annually to minor hockey associations, adult recreation leagues, tournaments, summer camps, casual rentals, the Jets, Moose, and to the foundation. Bell MTS Iceplex is also a year-round multipurpose facility featuring high performance fitness and training facilities, a full-service pro shop, licensed restaurant and lounge, and conference facilities. Bell MTS Iceplex has been recognized as a Hockey Canada Centre of Excellence.



ICEPLEX ADULT HOCKEY LEAGUE

The adult hockey league that operates out of the Bell MTS Iceplex, formerly known as the Winnipeg Jets Hockey League, was rebranded as the Iceplex Adult Hockey League in 2018-19. The league enters its ninth season of operation and is the official adult recreational hockey league of Bell MTS Iceplex, providing a pro experience to amateur adult hockey. The IAHL offers regularly scheduled games, online recorded stats and standings, four available regulation-sized NHL ice sheets, as well as ingame music before each game and during stoppages in play.

Spanning all 12 months of the year, the IAHL also offers a spring/summer season. All IAHL divisions bear the names of Winnipeg's hockey ambassadors including Joe Daley, Mike Keane, and Jimmy Roy.



FOCUS FITNESS

Focus Fitness is a 6,600-square-foot facility located on the upper level of Bell MTS Iceplex that features the latest in exercise and sports conditioning equipment. Focus Fitness prides itself on training the highest number of professional athletes in the city as well as accommodating athletes from all sports and all levels of fitness and performance.

Focus Fitness features treadmills, spin bikes, cable columns, free weights, Olympic lifting platforms and over 3,200 square feet of turf. Focus Fitness incorporates proven old school tools and methods like tractor tires, sleds, battle ropes and kettle balls to ensure athletes are challenged to improve their total body strength and overall conditioning. From developmental ages to the pros, Focus Fitness is the premier training facility for helping you reach your goals and become the best version of yourself.



THE PRESS BOX RESTAURANT & SPORTS BAR

The Press Box Restaurant & Sports Bar provides perfect above-the-action sightlines facing the Canadian Tire and RE/MAX ice sheets at Bell MTS Iceplex. With a licensed bar and full menu, the Press Box is a great place to take in the action and relive the memories after the games.

In addition to restaurant services, the Press Box Restaurant & Sports Bar proudly caters functions from 20 to 500 people, specializing in team windups, holiday parties, birthday parties, fundraisers, and corporate events. From corporate to casual, the Press Box catering team will make any event a success.



BURTON CUMMINGS THEATRE FOR PERFORMING ARTS

Located on the edge of Winnipeg's Exchange District is one of Canada's most acclaimed live music and performance venues, the Burton Cummings Theatre for the Performing Arts. The theatre is named after the famed Winnipeg frontman of The Guess Who, Burton Cummings, and is now affectionately known as "the Burt". It is an immediate draw with its unique appeal, both visually and sonically. The 1,581 reserved-seat theatre, both a National Historic Site of Canada and Provincial Heritage site, was built in 1906. True North Sports + Entertainment assumed management and operating control of the venue in 2014 and purchased it in 2016. Over the decades, the vaudeville era theatre has staged ballets, operas, and Broadway-style shows to now modern-day concerts and events. Offering a vintage, yet carefully maintained interior space that includes a 70' vaulted ceiling and three levels of audience seating, the Burt provides an up-close and personal experience for both audiences and performers.

In April 2017, True North, along with Burton Cummings himself, announced a 15-year extension of the theatre's naming rights as well as a commitment from Cummings to perform a minimum of four concerts during this period, with proceeds going toward True North's long-term investment into the theatre and to patron experiences at the Burt. To date, True North has invested over \$1.2 million into the venue, including on air conditioning, seating, flooring, lighting, backstage renovations, accessibility upgrades, and digital display and signage additions.

TRUE NORTH

TRUE NORTH SQUARE

True North Square is a transformative mixed-use development located kitty-corner to Bell MTS Place that will feature more than 1.5 million square feet of office, hotel, residential, retail, parking, and public plaza space in five towers, creating a new dynamic epicentre for Winnipeg's downtown. 242 Hargrave, a 17-storey office tower, opened in July 2018 and is currently home to lead tenants Thompson Dorfman Sweatman and Scotiabank, and will welcome MNP and Ceridian in fall 2019. 225 Carlton is a 25-storey premium residential tower featuring 194 rental suites that welcomed its first residents in July 2019. Phase two of the development is under construction and will include the Sutton Place Hotel 8 Residences located on Carlton Street with anticipated completion in late 2021/early 2022. The third phase of True North Square will see the development of the 19-storey tower that will serve as the North American headquarters for Manitoba-made insurance company Wawanesa.

One of the newest and most innovative additions to Winnipeg's food scene, Hargrave St. Market is set to open at True North Square in fall 2019. Inspired by cutting-edge food halls located across North America and Europe, the locally focused and chefdriven offerings include a full-service restaurant, a microbrewery, six culinary concepts and a boutique grocery store. Gusto North, Lake of the Woods Brewing Company, Yard Burger, The Good Fight Taco, Rose Bar, Saburo Kitchen, Miss Browns, Fools + Horses, and Mottola Grocery will offer something for everyone at True North Square.

