

Wisconsin Timber Rattlers MEDIA GUIDE



CLASS 'A' AFFILIATE OF THE MILWAUKEE BREWERS

2019 SEASON PRESENTED BY
BERGSTROM AUTOMOTIVE

TABLE OF CONTENTS

2019 TIMBER RATTLERS
Coaching Staff
Opening Day Roster8
Player Profiles
2018 SEASON REVIEW
Midwest League Final Standings, Playoff Results23
MWL 2018 Batting & Pitching Stats
MWL 2018 Batting Leaders Pitching Leaders and Top Ten25
2018 Attendance
2018 All-Star Teams
MWL All-Star Games
Timber Rattlers Final Stats
Timber Rattlers miscellaneous Statistics & Managerial Records
,
MIDWECT LEACHE
MIDWEST LEAGUE
MWL Map & Mileage Chart
WWL Idam mormation
HISTORY
Opening Day Lineups. 51-52 Year-By-Year Team Leaders 53
All-Time Top Ten Pitching
All-Time Top Ten Hitting
All-Time Roster
MILWAUKEE BREWERS
Brewers Top Prospects, Organizational Win-Loss Records
Brewers Farm System
2018 Brewers Draft
TIMBER RATTLERS INFORMATION
Media Directory
Media Regulations
Neuroscience Group Field at Fox Cities Stadium
Field & Game Info
Ground Rules
Board of Directors
2019 Timber Rattlers Promotions 71

LETTER FROM MILB PRESIDENT



Dear Fans:

On behalf of Minor League Baseball and the Midwest League, I want to welcome you to the ball-park for another exciting season of Minor League Baseball!

The 2019 season will see the opening of new ballparks in Amarillo, Texas; Las Vegas, Nevada; and Fayetteville, North Carolina, and based on the success of Minor League Baseball's Hispanic/Latinx fan engagement initiative, Copa de la Diversión, that program will expand from 33 to 72 teams as our teams expand their efforts to be more representative of their communities.

While you may see some new logos and team identities this spring and summer, what remains the same is the quality, affordable family entertainment in a clean and safe environment that is a staple of Minor League Baseball across the country.

With 20 leagues and more than 250 clubs, Minor League Baseball is where you will find the next generation of baseball's brightest stars on their way to the big leagues. You just might be watching the next Kris Bryant in South Bend tonight, the next Mike Trout in Cedar Rapids or the next Vladimir Guerrero Jr. in Lansing!

The Midwest League has a long history of clubs making a difference in their communities while also providing a great product on the field and in the stands. The Midwest League was the most charitable of our leagues when it comes to giving back to its communities as the 16 clubs made gift in-kind contributions of over \$6 million in 2018!

Minor League Baseball also remains an integral part of the sports landscape, and of the communities it represents. Last season, Minor League Baseball's philanthropic endeavors included donating over \$40.5 million in cash and value in kind contributions to local and national charities. We are proud to support our National Charity Partners: The ALS Association, the American Cancer Society, Big Brothers Big Sisters, The BairFind Foundation and Ed Randall's Fans for the Cure, as well as other worthy initiatives and causes.

In 2018, a remarkable 40.4 MILLION fans attended Minor League Baseball games and I am certain that with your continued support, Minor League Baseball will prosper for many years to come. As stewards and fans of the game, it is our responsibility to build, nurture and protect this great game for the future generations of fans.

Thank you, again, for your passionate support of Minor League Baseball, and particularly the Midwest League. I wish you a healthy and enjoyable season of baseball. Let's play ball!

Sincerely,

Pat O'Conner President & CEO Minor League Baseball

7+0 Conner

LETTER FROM MWL PRESIDENT



To Our Loyal Midwest League Fans:

After a challenging winter in the Midwest, Spring is here and with it Midwest League baseball. Our game is a treasure and each of our communities in the Midwest League is blessed to be able to attend games and enjoy the exciting atmosphere, and the young stars who will some day populate the Major Leagues.

One aspect of the Midwest League many may not know about, is we lead Minor League Baseball in "GBs". What is a GB you might ask? It is Give Backs. Last year our Clubs gave back to their communities, donations which amounted to over 7 million dollars. The Cougars in Kane County contributed over 1 million dollars, and Quad Cities led all of Minor League Baseball in cash donations. Lake County has a wonderful Miracle Field right next to their ballpark. The rest of our Clubs have great stories to tell as well. Bottom line, Midwest League Clubs are a shining example of corporate citizenship. Every ticket you buy will yield a return on investment in our own home towns for those who are in need.

Speaking of home towns, mine will host the All-Star Game on Tuesday, June 18. It will be in South Bend for the first time in 30 years. I invite all of you to take a road trip or drive down the street to see the premier event of the year in our League. Lansing last year and Midland the year before have set the bar really high. I look forward to how South Bend meets the challenge.

This year marks the 20th season for Midwest League Baseball in Dayton. In the prior 19 seasons they have had 1,316 straight sell outs – a professional sports record by a long shot. It is a success story we in our League love to tell. Each of our Clubs offer something special as well.

Get out soon and often with your family to watch as each Club tries to supplant the Bowling Green Hot Rods, the 2018 Midwest League Champion, and Baseball America's Minor League Team of the Year. Laugh at the entertainment. Have a hot dog and soda and just smile. Thank you for your wonderful support. See you at the Park. Play Ball!!!

Sincerely,

Richard A. Nussbaum. II

President

Midwest League of Professional Baseball Clubs, Inc.

FIELD MANAGER





MATT ERICKSON

A native of Appleton, WI, begins his ninth season as Wisconsin manager, where he has gone 525-583 (.473). Erickson led the Timber Rattlers to the Midwest League championship in 2012 and additional playoff appearances in 2014 and 2016. In 2013, he managed the Western Division at the Midwest League All-Star Game. Prior to being named manager in 2011, he spent two seasons as a coach with the Timber Rattlers (2009-10).

The former infielder was selected by the Florida Marlins in the seventh round of the 1997 First-

Year Player Draft. He played 11 seasons (1997-2007) in the minors with the Marlins (1997-2003, '05), Brewers (2004-05) and Arizona Diamondbacks (2006-07). Erickson reached the majors in 2004 with Milwaukee and collected his only hit off Hall of Famer Greg Maddux on 7/17/04 at Wrigley Field. Erickson played collegiately at the University of Arkansas.

The Appleton, Wisconsin native still resides there with his wife, Julie, their son, Maddox, and two daughters, Aubrie and Emma.

<u>C/</u>	<u>AREER E</u>	<u> BATTI</u>	<u>NG</u>	RE	<u>co</u>	<u>RD</u>													
YR	Club	LG	AVG	G	AB	R	Н	TB	2B	3B	HR	RBI	SH	SF	НВ	BB	IB	SO	SB
97	Utica	NYP	.328	69	238	44	78	103	10	0	5	44	2	4	11	48	3	36	9
98	Kane County	MID	.324	124	441	83	143	191	32	2	4	64	7	3	18	72	1	62	17
99	Portland	EAST	.269	107	361	38	97	121	20	2	0	35	5	5	3	51	0	65	2
00	Portland	EAST	.301	100	335	56	101	138	23	4	2	41	1	3	9	59	3	62	8
01	Calgary	PCL	.310	115	413	66	128	157	21	1	2	29	8	0	12	39	0	69	11
02	Calgary	PCL	.288	108	379	63	109	146	30	2	1	27	6	0	11	31	1	63	15
03	Albuquerque	PCL	.342	98	298	43	102	138	22	4	2	35	4	0	10	43	2	42	14
04	Indianapols	INT	.271	122	402	57	109	144	27	1	2	34	11	1	11	45	0	68	12
	Milwaukee	NL	.167	4	6	0	1	1	0	0	0	0	0	0	0	0	0	1	0
05	Nashville	PCL	.389	16	18	2	7	8	1	0	0	2	1	0	2	3	0	2	0
	Albuquerque	PCL	.286	18	49	6	14	15	1	0	0	4	2	0	2	3	0	8	0
06	Tucson	PCL	.270	103	293	42	79	97	12	0	2	24	3	1	7	28	0	48	4
07	Tucson	PCL	.299	77	231	38	69	89	13	2	1	33	2	3	5	22	0	33	3
MA	JOR LEAGUE		.167		6		1		0		0		0		0		0		0
				4		0		1		0		0		0		0		1	
MIN	IOR LEAGUE T	OTALS	.300		3458		1036		212		21		52		101		10		95
				1057		538		1347		18		372		20		444		558	

FIELD STAFF





Jim Henderson, 36, begins his second season in the Brewers organization and first as pitching coach at Wisconsin. He spent 2018 as a bullpen coach with the Helena Brewers and also assisted with the professional scouting department.

Henderson was selected by the Montreal Expos in the 26th round of the 2003 First-Year Player Draft. He played 14 professional seasons with the Expos/ Washington Nationals (2003-06), Chicago Cubs (2007-08), Brewers (2009-15)

and New York Mets (2016). He pitched four seasons in the majors with the Brewers (2012-14) and Mets (2016), combining to go 10-11 with a 3.61 ERA and 31 saves in 155 appearances. He led Milwaukee in saves (28) in 2013.

Henderson also made appearances on the Canadian team in the 2011 Pan American Games and in the World Baseball Classic in 2013 and 2017.

Henderson pitched collegiately at Midland College (2000-02) and Tennessee Wesleyan University (2003), where he graduated prior to being drafted by the Expos.

Jim and his wife, Erica, reside in Glendale, Arizona.





Dave Joppie, 53, enters his third year in the organization and first with the Timber Rattlers. Joppie also served as hitting coach at Class-A Carolina in 2017 and Triple-A Colorado Springs in 2018. This will be his 24th year in professional baseball.

Prior to joining the Brewers, Joppie spent 10 years in the Boston Red Sox organization (2006-15), coaching at Class-A Wilmington (2006),

Class-A Lancaster (2007), Double-A Portland (2008-11, 2015) and Triple-A Pawtucket (2013-14). Under Joppie's guidance, Lancaster set all-time California League records in runs (1,081) and home runs (217) in 2007. Following the 2012 season, he was selected to coach the Surprise Saguaros in the Arizona Fall League.

Joppie also spent 11 seasons in the Oakland Athletics system (1995-2005), including managing Class-A Kane County from 2004- 05. He was named Midwest League Manager of the Year as well as Baseball America's Class-A Minor League Manager of the Year in 2004. He also served as hitting instructor at Double-A Huntsville (1995-96, '98), Class-A Modesto (1997), Class-A Visalia (1999) and Double-A Midland (2001-03) and managed Class-A Vancouver in 2000.

Dave, his wife, Jennifer, and their son, Casey, reside in Grand Rapids, Michigan.

TRAINING STAFF





Paxson enters his 26th season in the organization and tenth with the Timber Rattlers. Before joining Wisconsin's staff, Paxson spent five seasons as the athletic trainer with Triple-A Nashville (2005-09). He also served as the athletic trainer with Beloit (1994-97), Ogden (1998), Stockton (1999- 2000), Arizona Brewers (2001-02) and Indianapolis (2003-04).

Paxson has been honored as his league's Athletic Trainer of the Year on five separate occasions: Midwest League (1997, 2010 and 2011), California League (2000) and the Pacific Coast League (2007). In 2012, he worked the All- Star Futures Game in Kansas City, Missouri.

Paxson graduated from Northeast Missouri State with a degree in exercise science and is a certified strength and conditioning specialist. He lives in Roanoke, Indiana.





CONNOR McCARTHY

McCarthy enters his second season with the Timber Rattlers. A native of Duxbury MA, received his undergrad degree from and played college baseball for Belmont Abbey College. He received his master's degree in exercise science from Springfield College in Springfield, MA in December of 2017. He worked for Chicago Cubs' organization as the strength and conditioning coach for their affiliate in the Arizona League, a team that won its league championship in 2017. McCarthy

was a grad assistant strength and conditioning coach at Springfield College before joining the Brewers' organization.

2019 OPENING DAY ROSTER

WISCONSIN TIMBER RATTLERS

Single-A Affiliate of the Milwaukee Brewers

N	o. PLAYER	B/T	HT./WT.	RESIDENCE	BIRTHDATE	'18 CLUB	ACQUIRED
P	ITCHERS						
26	Aaron Ashby	R/L	6-2/181	Kansas City, MO	5/24/98	Helena/Wisconsin	4th Round, '18
11	Sal Biasi	R/R	5-11/205	Hazle Township, PA	9/30/95	Lexington/Wisconsin	TRADE, '18
2	Justin Bullock	R/R	6-2/195	Creedmoor, NC	5/12/99	Helena	16th Round, '17
33	B Logan Gillaspie	R/R	6-2/220	Bakersfield, CA	4/17/97	AZ Brewers/Helena	MiLB FA, '18
15	Adam Hill	R/R	6-6/225	Anderson, SC	3/24/97	Brooklyn (NY-P)	Trade, '19
17	Robbie Hitt	R/R	6-2/205	West Suffield, CT	6/21/96	Wisconsin	24th Round, '17
22	2 Max Lazar	R/R	6-3/185	Coral Springs, FL	6/3/99	Helena	11th Round, '17
14	Michael Mediavilla	R/L	6-5/235	Hialeah, FL	8/14/95	AZ Brewers/Helena	34th Round, '18
16	Reese Olson	R/R	6-1/160	Lula, GA	7/31/99	AZ Brewers	13th Round, '18
2	Wilfred Salaman	L/L	5-11/218	Guzmán Abajo, PR	10/5/97	Helena/Wisconsin	NDFA, '16
24	Peter Strzelecki	R/R	6-2/205	Boynton Beach, FL	10/24/94	AZ Brewers/Helena	NDFA, '18
23	Scotty Sunitsch	L/L	6-1/225	Federal Way, WA	6/16/96	Helena/Wisconsin	18th Round, '18
28	3 Chad Whitmer	R/R	6-3/226	South Bend, IN	5/11/95	Helena	TRADE, '18
C	ATCHERS						
18	Brent Díaz	R/R	6-1/205	Miami, FL	3/22/96	Wisconsin	29th Round, '17
10	David Fry	R/R 6	-0/215	Colleyville, TX	11/20/95	Helena/Wisconsin	7th Round, '18
19) Kekai Rios	R/R 5	-11/196	Honolulu, HI	6/6/97	AZ Brewers	28th Round, '18
11	IFIELDERS						
1	Yeison Coca	B/R	5-11/163	Monte Plata, DR	5/22/99	Helena	TRADE, '17
13	Gabriel García	R/R	6-3/223	Coamo, PR	12/16/97	Wisconsin	14th Round, '16
9	Chad McClanahan	L/R	6-5/197	Scottsdale, AZ	12/22/97	Helena/Wisconsin	11th Round, '16
6	Connor McVey	R/R	5-11/190	Cincinnati, OH	4/10/95	AZ Brewers/Helena	NDFA, '18
3	Antonio Piñero	B/R	6-1/152	Bejuma, VZ	3/15/99	AZ Brewers/Helena	MiLB FA, '16
2	Brice Turang	L/R	6-0/173	Glendale, AZ 1	1/21/99	AZ Brewers/Helena	1st Round, '18
C	UTFIELDERS						
12	Pablo Abreu	R/R	6-0/191	San Isidro, DR	10/19/99	Helena	NDFA, '16
27	LG Castillo	R/R	6-2/235	Lancaster, NY	7/18/99	Helena	17th Round, '17
7	Jesús Lujano	L/L	6-0/176	Caracas, VZ	2/18/99	Helena	NDFA, '15
4	Je'Von Ward	L/R	6-5/200	Long Beach, CA	10/25/99	Helena	12th Round, '17
* =	Disabled List						•


FIELD STAFF

8 Matt Erickson
 29 Jim Henderson
 20 Dave Joppie
 Jeff Paxson
 Connor McCarthy
 Matt McCuen

Erik Braun

Manager Pitching Coach Hitting Coach Athletic Trainer Strength & Conditioning Video Technician ISP Affiliate Intern





PABLO ABREU



AGE: 19 BORN: 10/19/1999 in Santo Domingo Este, DR

HEIGHT: 6-0 RESIDES: San Isidro, DR WEIGHT: 190 BATS/THROWS: R/R

ACQUIRED: Signed as a non-drafted free agent on 7/2/16

SIGNED BY: Eduardo Sánchez

Year	Club	AVG	G	AB	R	Н	2B	3B	HR	RBI	SH	SF	HP	BB	SO	SB	CS	Е
2017	DSL Brewers-R	.256	59	203	29	52	10	2	2	23	0	3	6	23	52	7	6	3
	AZ Brewers-R	.316	6	19	1	6	3	0	0	2	0	0	0	2	5	1	0	1
2018	Helena-R	.250	61	208	33	52	14	0	7	33	2	3	0	28	61	9	1	10
Minor	League Totals	.256	126	430	63	110	27	2	9	58	2	6	6	53	118	17	7	14



26 AARON ASHBY LEFT-HANDED PITCHER



AGE: 20 **BORN:** 5/25/1998 in Kansas City, MO

HEIGHT: 6-2 RESIDES: Kansas City, MO WEIGHT: 180 BATS/THROWS: R/L


COLLEGE: Crowder College

ACQUIRED: Selected in the 4th round of the 2018 First-Year Player Draft

SIGNED BY: Drew Anderson

CAREER NOTES: 2018 - Named Pioneer League Pitcher of the Week for the period of 7/16-7/22 after tossing 7 scoreless innings and allowing only 2 hits on 7/21 vs. Ogden.

Year	Club	W-L	ERA	G	GS	CG	SHO	SV	IP	Н	R	ER	HR	HB	ВВ	so	WP	BK
2018	Helena-R	1-2	6.20	6	3	0	0	1	20.1	18	15	14	3	2	8	19	3	1
	Wisconsin-A	1-1	2.17	7	7	0	0	0	37.1	40	9	9	1	0	9	47	1	1
Minor	League Totals	2-3	3.59	13	10	0	0	1	57.2	58	24	23	4	2	17	66	4	2



SAL BIASI RIGHT-HANDED PITCHER



AGE: 23 BORN: 9/30/1995 in Hazle Township, PA

HEIGHT: 5-11 **RESIDES:** Hazle Township, PA

WEIGHT: 205 BATS/THROWS: R/R

COLLEGE: Penn State University

ACQUIRED: From Kansas City in exchange for RHP Jon Perrin

y @sal_biasi

PERSONAL: Was drafted by the Kansas City Royals in the 11th round of the 2017 First-Year Player Draft..... pitched three seasons at Penn State.....started the second game of the 2015 Cuba Baseball Friendship Tournament against Ciego de Ávila, the Cuban National Series defending champion.....was a three-year letterwinner at Hazleton Area High School and was named team captain and team MVP as a junior and senior..... earned First Team All-Conference honors in each his sophomore, junior and senior seasons.....also lettered four years in basketball, earning All-State honors as a senior and finishing his career as the school's all-time leading scorer.

Year	Club	W-L	ERA	G	GS	CG	SHO	SV	IP	Н	R	ER	HR	НВ	BB	SO	WP	BK
2017	AZ Royals-R	1-0	2.31	4	1	0	0	0	11.2	9	8	3	1	1	8	15	1	0
	Burlington-R	3-2	2.44	9	7	0	0	0	44.1	29	14	12	3	4	15	39	8	0
2018	Lexington-A	3-3	5.06	27	0	0	0	3	42.2	42	27	24	9	8	17	46	2	1
	Wisconsin-A	0-0	2.03	6	0	0	0	0	13.1	10	3	3	1	2	8	11	0	0
Minor	League Totals	7-5	3.38	46	8	0	0	3	112.0	90	52	42	14	15	48	111	11	1



25 JUSTIN BULLOCK STIGHT-HANDED PITCHER



AGE: 19 BORN: 5/12/1999 in Durham, NC RESIDES: Creedmoor, NC WEIGHT: 195 BATS/THROWS: R/R

HIGH SCHOOL: South Granville (NC) HS

ACQUIRED: Selected in the 16th round of the 2017 First-Year Player Draft

SIGNED BY: Taylor Frederick

@JustinBullock12

CAREER NOTES: 2018 - Ranked fourth in the Pioneer League in strikeouts (66).

Year	Club	W-L	ERA	G	GS	CG	SHO	SV	IP	Н	R	ER	HR	HB	BB	SO	WP	BK
2017	AZ Brewers-R	1-0	3.09	6	1	0	0	0	11.2	13	4	4	0	0	3	11	1	0
2018	Helena-R	2-5	5.68	13	13	0	0	0	58.2	68	39	37	9	4	23	66	5	1
Minor	League Totals	3-5	5.25	19	14	0	0	0	70.1	81	43	41	9	4	26	77	6	1



27 LG CASTILLO OUTFIELDER



AGE: 19 BORN: 7/19/1999 in Buffalo, NY HEIGHT: 6-2 RESIDES: Creedmoor, NC WEIGHT: 235 BATS/THROWS: R/R

HIGH SCHOOL: Lancaster HS (NY)

ACQUIRED: Selected in the 17th round of the 2017 First-Year Player Draft

SIGNED BY: Mike Serbalik

@CastilloG21

CAREER NOTES: 2018 - Selected to the Pioneer League All-Star team.

Year	Club	AVG	G	AB	R	Н	2B	3B	HR	RBI	SH	SF	HP	BB	SO	SB	CS	Ε
2017	AZ Brewers-R	.178	12	45	4	8	0	1	0	2	0	0	0	2	19	1	1	0
2018	Helena-R	.285	65	260	28	74	5	5	5	39	1	1	1	8	61	5	7	2
Minor	League Totals	.269	77	305	32	82	5	6	5	41	1	1	1	10	80	6	8	2







AGE: 19 BORN: 5/22/1999 in Monte Plata, DR HEIGHT: 5-11 RESIDES: Monte Plata. DR

WEIGHT: 160 BATS/THROWS: S/R

ACQUIRED: From Boston on 6/5/17 to complete the 12/6/16 trade for RHP Tyler Thornburg.....3B Travis Shaw, INF Mauricio Dubon and RHP Josh Pennington were also acquired in the deal

CAREER NOTES: 2018 - Ranked second in the Pioneer League in triples (7), third in games (68) and tied for fourth in steals (16). **2016** - Tied for third in the DSL in triples (9) and ranked fifth in hits (80).....named the Red Sox Minor League Baserunner of the Month for August/September.

Year	Club	AVG	G	AB	R	Н	2B	3B	HR	RBI	SH	SF	HP	BB	SO	SB	CS	E
2016	DSL Red Sox2-R	.308	63	260	41	80	5	9	1	26	1	1	1	26	42	12	5	21
2017	AZ Brewers-R	.238	34	126	14	30	3	0	0	15	0	1	0	8	36	6	2	19
2018	Helena-R	.281	68	281	49	79	14	7	3	21	9	0	1	13	66	16	9	12
Minor	League Totals	.283	165	667	104	189	22	16	4	62	10	2	2	47	144	34	16	52



BRENT DÍAZ



AGE: 23 **BORN:** 3/22/1996 in Miami, FL

HEIGHT: 6-1 RESIDES: Miami, FL WEIGHT: 205 BATS/THROWS: R/R

COLLEGE: Louisiana Tech University

ACQUIRED: Selected in the 29th round of the 2017 First-Year Player Draft

PERSONAL: Played three seasons at Louisiana Tech University.....was named one of three finalists for the Johnny Bench Award in his junior season, which is awarded to the nation's top collegiate catcher by BaseballSavings.com....was also named a Collegiate Baseball All-American and an ABCA/Rawlings Third Team All-American and earned ABCA/Rawlings South Central All-Region and All-Louisiana honors as a junior.... named to the Conference USA Commissioner's Honor Roll as a freshman and sophomore.....was also named to the Conference USA All-Academic Team in his sophomore season.....named to the Conference USA All-Freshman Team in 2015.....hit the first home run in the history of Marlins Park on 3/5/12 while at Gulliver Preparatory.

Year	Club	AVG	G	AB	R	Н	2B	3B	HR	RBI	SH	SF	HP	BB	SO	SB	CS	Ε
2017	Helena-R	.267	12	45	5	12	3	0	0	3	0	0	2	4	13	0	1	2
	AZ Brewers-R	.368	18	57	15	21	6	1	0	9	0	0	3	9	11	4	0	1
2018	Wisconsin	.194	26	72	9	14	2	0	3	13	0	2	1	12	22	0	0	2
Minor	League Totals	.270	56	174	29	47	11	1	3	25	0	2	6	25	46	4	1	5



DAVID FRY



AGE: 23 BORN: 11/20/1995 in Irving, TX
HEIGHT: 6-0 RESIDES: Colleyville, TX
WEIGHT: 215 BATS/THROWS: R/R

COLLEGE: Northwestern State University

ACQUIRED: Selected in the seventh round of the 2018 First-Year Player

Draft

@DavidFry_cmh2

CARERR NOTES: 2018 - Selected to the Pioneer League All-Star team.....ranked third in the league in home runs (12) and RBI (57).

PERSONAL: Played four seasons at Northwestern State University, graduating with a degree in history..... earned First Team ABCA All-South Central Region, Second Team All-Louisiana and Second Team All-Southerland Conference honors as a junior in 2017.....also earned Second Team All-Southerland Conference honors as a sophomore in 2016 and Third Team All-Southerland Conference honors as a freshman in 2015.

Year	Club	AVG	G	AB	R	н	2B	3B	HR	RBI	SH	SF	HP	BB	SO	SB	CS	E
2018	Helena-R	.315	61	222	44	70	15	2	12	57	0	3	7	29	42	2	1	4
	Wisconsin-A	.222	2	9	0	2	0	0	0	0	0	0	0	0	3	0	0	0
Minor	League Totals	.312	63	231	44	72	15	2	12	57	0	3	7	29	45	2	1	4



T GABRIEL GARCÍA WARTER

AGE: 20 **BORN:** 12/16/1997 in Ponce, PR

HEIGHT: 6-3 **RESIDES:** Coamo, PR **WEIGHT:** 225 **BATS/THROWS:** R/R

COLLEGE: Broward College

ACQUIRED: Selected in the 14th round of the 2016 First-Year Player Draft

SIGNED BY: Charlie Sullivan

y @basegab77

PERSONAL: Previously selected by the Baltimore Orioles in the 29th round of the 2015 First-Year Player Draft, but did not sign.

Year	Club	AVG	G	AB	R	Н	2B	3B	HR	RBI	SH	SF	HP	BB	SO	SB	CS	E
2016	AZ Brewers-R	.300	37	130	24	39	12	4	2	27	0	0	3	17	34	4	2	6
2017	Helena-R	.300	64	233	39	70	17	1	9	45	2	1	10	39	69	6	2	11
2018	Wisconsin-A	.197	106	325	41	64	16	2	5	35	3	3	7	43	115	5	4	21
Minor	League Totals	.251	207	688	104	173	45	7	16	107	5	4	20	99	218	15	8	38





77 LOGAN GILLASPIE RIGHT-HANDED PITCHER

AGE: 21 BORN: 4/17/1997 in Bakersfield, CA

HEIGHT: 6-2 RESIDES: Bakersfield, CA WEIGHT: 220 BATS/THROWS: R/R

HIGH SCHOOL: Frontier HS (CA) **COLLEGE:** Oxnard College

ACQUIRED: Purchased from the United Shore Professional Baseball

League on 7/13/18

SIGNED BY: Charlie Sullivan

Year	Club	W-L	ERA	G	GS	CG	SHO	sv	IP	н	R	ER	HR	НВ	ВВ	so	WP	вк
2017	Monterey-IND	1-2	2.35	10	1	0	0	1	23.0	21	8	6	0	1	8	30	5	0
	Salina-IND	0-0	13.50	3	0	0	0	0	6.0	11	9	9	1	1	7	2	0	0
	Sonoma-IND	2-0	1.08	8	0	0	0	0	8.1	5	2	1	0	1	7	10	1	0
2018	AZ Brewers-R	0-0	0.00	2	0	0	0	0	3.1	0	0	0	0	1	2	1	0	0
	Helena-R	0-0	3.94	10	0	0	0	2	16.0	15	8	7	0	1	2	15	3	2
Minor	League Totals	0-0	3.26	12	0	0	0	2	19.1	15	8	7	0	2	4	16	3	2
Indep	endent League Totals	3-2	3.86	21	1	0	0	1	37.1	37	19	16	1	3	22	42	6	0



T5 ADAM HILL RIGHT-HANDED PITCHER



AGE: 22 BORN: 3/24/1997 in Anderson, SC

HEIGHT: 6-6 RESIDES: Anderson, SC WEIGHT: 225 BATS/THROWS: R/R

COLLEGE: University of South Carolina

ACQUIRED: From the New York Mets, along with RHP Bobby Wahl and INF

Felix Valerio, in exchange for OF Keon Broxton on 1/5/19

₩ @ad hill24

PERSONAL: Played three seasons at the University of South Carolina.....earned Freshman All-Southeastern Conference honors and was named to the Freshman All-America team by Collegiate Baseball and Perfect Game.....also played basketball at T.L. Hanna High School.....was selected by the New York Mets in the fourth round of the 2018 First-Year Player Draft.....was previously drafted by the San Diego Padres in the 39th round of the 2015 First-Year Player Draft, but did not sign.

Year	Club	W-L	ERA	G	GS	CG	SHO	SV	IP	Н	R	ER	HR	HB	BB	SO	WP	BK
2018	Brooklyn-R	1-1	2.35	9	0	0	0	0	15.1	16	7	4	1	0	7	26	0	0



ROBBIE HITT RIGHT-HANDED PITCHER



AGE: 22 BORN: 6/21/1996 in Hartford, CT HEIGHT: 6-2 RESIDES: West Suffield, CT WEIGHT: 205 BATS/THROWS: R/R

COLLEGE: Quinnipiac University

ACQUIRED: Selected in the 24th round of the 2017 First-Year Player Draft

SIGNED BY: Jeff Carter

PERSONAL: Played three seasons at Quinnipiac University....was a four-year letterwinner at Suffield High School.....earned All-State and All-Conference honors as a senior.....also played basketball.

Year	Club	W-L	ERA	G	GS	CG	SHO	SV	IP	Н	R	ER	HR	НВ	ВВ	SO	WP	BK
2017	Helena-R	0-0	4.88	13	0	0	0	0	24.0	30	17	13	2	3	10	24	0	0
2018	Wisconsin-A	2-4	4.04	39	0	0	0	9	62.1	69	30	28	0	4	23	58	5	0
Minor	League Totals	2-4	4.27	52	0	0	0	9	86.1	99	47	41	2	7	33	82	5	0



22 MAX LAZARRIGHT-HANDED PITCHER



AGE: 19 BORN: 6/3/1999 in Coral Spring, FL HEIGHT: 6-3 RESIDES: Coral Springs, FL

WEIGHT: 185 BATS/THROWS: R/R

HIGH SCHOOL: Coral Springs HS (FL)


ACQUIRED: Selected in the 11th round of the 2017 First-Year Player Draft

SIGNED BY: Charlie Sullivan

@maxlazar_

CAREER NOTES: 2018 - Led the Pioneer League in WHIP (1.31) and ranked among league leaders in ERA (3rd, 4.37) and innings (4th, 68).....led PL starters in baserunners per 9 innings pitched (12.18) and ranked third in opponent batting average (.269), strikeouts per 9 innings pitched (7.28) and BB-IBB/9 innings pitched (1.99).

Year	Club	W-L	ERA	G	GS	CG	SHO	SV	IP	Н	R	ER	HR	НВ	ВВ	so	WP	BK
2017	AZ Brewers-R	0-2	5.93	7	1	0	0	0	13.2	16	11	9	2	0	1	14	0	1
2018	Helena-R	3-3	4.37	14	14	0	0	0	68.0	74	37	33	7	3	15	55	1	0
Minor	League Totals	3-5	4.63	21	15	0	0	0	81.2	90	48	42	9	3	16	69	- 1	1



JESÚS LUJANO OUTFIELDER



AGE: 20 BORN: 2/18/1999 in Caracas, Venezuela

HEIGHT: 6-0 **RESIDES:** Caracas, Venezuala

WEIGHT: 175 BATS/THROWS: L/L

ACQUIRED: Signed as a non-drafted free agent on 7/2/15

SIGNED BY: Fernando Veracierto

CAREER NOTES: 2017 - Led the Arizona League in runs (50) and at-bats (216) and ranked second in steals (29).

Year	Club	AVG	G	AB	R	H	2B	3B	HR	RBI	SH	SF	HP	ВВ	SO	SB	CS	Е
2016	DSL Brewers-R	.232	60	203	34	47	7	1	0	21	1	0	4	30	28	12	6	0
2017	AZ Brewers-R	.255	50	216	50	55	6	3	1	21	1	0	1	20	38	29	5	4
2018	Helena-R	.281	60	196	34	55	9	3	1	22	6	0	1	16	32	8	6	5
Minor	League Totals	.255	170	615	118	157	22	7	2	64	8	0	6	66	98	49	17	9



CHAD McCLANAHAN SINFIELDER



AGE: 21 BORN: 12/22/1997 in Scottsdale, AZ

HEIGHT: 6-5 RESIDES: Scottsdale, AZ WEIGHT: 195 BATS/THROWS: L/R

HIGH SCHOOL: Brophy Jesuit Prep School (AZ)

ACQUIRED: Selected in the 11th round of the 2016 First-Year Player Draft

SIGNED BY: Jeff Scholzen

y @chad_mcclanahan

CAREER NOTES: 2018 - Selected to the Pioneer League All-Star team.

PERSONAL: Signed a letter of intent with Arizona State University before signing with the Brewers.

Year	Club	AVG	G	AB	R	Ĥ	2B	3B	HR	RBI	SH	SF	HP	ВВ	SO	SB	CS	Е
2016	AZ Brewers-R	.208	35	144	22	30	7	1	3	14	0	1	3	11	45	1	2	11
2017	Helena-R	.234	63	235	33	55	8	1	3	30	0	3	0	39	78	5	5	11
2018	Helena-R	.301	49	183	30	55	14	3	8	35	0	3	2	24	55	3	4	8
	Wisconsin-A	.171	21	76	8	13	2	0	1	8	0	2	4	6	33	0	0	2
Mino	League Totals	.240	168	638	93	153	31	5	15	87	0	9	9	80	211	9	11	32



CONNOR McVEY



AGE: 23 BORN: 4/10/1995 in Cincinnati. OH

HEIGHT: 5-11 RESIDES: Cincinnati, OH WEIGHT: 190 BATS/THROWS: R/R

COLLEGE: University of Cincinnati

ACQUIRED: Signed as a non-drafted free agent on 6/13/18

SIGNED BY: Jeff Simpson

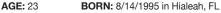
PERSONAL: Played four seasons at the University of Cincinnati, where he graduated with a degree in accounting....earned his master's degree in accounting from Cincinnati this past December.....earned First Team CoSIDA Academic All-District 5 honors as a redshirt sophomore (2016).....was a fouryear letterwinner at William Mason High School.....was named the Great Miami Conference Player of the Year as a junior....earned First Team All-GMC honors in his junior and senior years and Second Team All-GMC honors as a sophomore.....was a two-year letterwinner in basketball.

Year	Club	AVG	G	AB	R	Н	2B	3B	HR	RBI	SH	SF	HP	BB	SO	SB	CS	Ε
2018	AZ Brewers-R	.267	11	30	4	8	1	0	1	4	1	0	0	6	9	2	2	1
	Helena-R	.250	16	52	8	13	2	0	1	2	0	0	2	10	13	2	1	2
Minor	League Totals	.256	27	82	12	21	3	0	2	6	1	0	2	16	22	4	3	3



MICHAEL MEDIAVILLA





HEIGHT: 6-5 **RESIDES:** Hialeah, FL **WEIGHT:** 235 **BATS/THROWS:** R/L

COLLEGE: University of Miami

ACQUIRED: Selected in th 34th round of the 2018 First-Year Player Draft

SIGNED BY: Lazaro Llanes

@mikey_mike14

PERSONAL: Played four seasons at the University of Miami.....earned Second Team All-America honors from the ABCA/Rawlings as a sophomore in2016......also earned Second Team All-Atlantic Coast Conference and First Team All-Atlantic Region honors that season.....was named to the Louisville Slugger Freshman All-America team by Collegiate Baseball in 2015.

Year	Club	W-L	ERA	G	GS	CG	SHO	SV	IP	Н	R	ER	HR	HB	BB	SO	WP	BK
2018	AZ Brewers-R	0-0	1.69	8	0	0	0	1	10.2	7	2	2	0	0	2	9	6	0
	Helena-R	3-1	0.00	14	0	0	0	4	19.2	7	3	0	0	1	3	22	3	0
Minor	League Totals	3-1	0.59	22	0	0	0	5	30.1	14	5	2	0	1	5	31	9	0



REESE OLSON RIGHT-HANDED PITCHER



AGE: 19 BORN: 7/31/1999 in Gainesville, GA

HEIGHT: 6-1 RESIDES: Lula, GA
WEIGHT: 160 BATS/THROWS: R/R

HIGH SCHOOL: North Hall HS (GA)

ACQUIRED: Selected in the 13th round of the 2018 First-Year Player Draft

SIGNED BY: Steve Smith

Year Club W-L **ERA** G GS CG SHO SV ID ER HR HB SO BK 2018 AZ Brewers-R 0-2 5 23 2 ٨ 10.1 11



ANTONIO PIÑERO

AGE: 20 BORN: 3/15/1999 in Bejuma, Venezuela

HEIGHT: 6-1 **RESIDES:** Bejuma, Venezuela **BATS/THROWS:** S/R

ACQUIRED: Signed as a free agent on 7/5/16

Year	Club	AVG	G	AB	R	Н	2B	3B	HR	RBI	SH	SF	HP	ВВ	SO	SB	CS	E
2016	DSL Red Sox2-R	.198	22	81	12	16	0	0	0	6	1	1	0	7	10	7	1	3
	DSL Brewers-R	.235	28	98	15	23	2	0	0	7	3	1	0	9	20	6	0	6
2017	Helena-R	.236	55	208	19	49	4	0	1	14	9	2	0	7	45	7	5	17
2018	Helena-R	.238	5	21	3	5	1	0	0	5	1	0	0	0	4	0	0	0
Minor	League Totals	.228	110	408	49	93	7	0	1	32	14	4	0	23	79	20	6	26



KEKAI RIOS



AGE: 20 BORN: 6/6/1997 in in Honolulu, HI

HEIGHT: 6-1 RESIDES: Honolulu, HI
WEIGHT: 150 BATS/THROWS: R/R

HIGH SCHOOL: Kamehameha HS (HI)

COLLEGE: Universtiy of Hawaii

ACQUIRED: Selected in the 28th round of the 2018 First-Year Player Draft

Year	Club	AVG	G	AB	R	Н	2B	3B	HR	RBI	SH	SF	HP	BB	so	SB	CS	E	
2018	AZ Brewers-R	.333	19	42	10	14	5	0	0	6	0	0	2	16	7	1	1	1	



WILFRED SALAMAN S



AGE: 21 BORN: 10/5/1997 in Carolina, PR HEIGHT: 5-11 RESIDES: Guzmán Abajo, PR

WEIGHT: 220 BATS/THROWS: L/L

COLLEGE: Carl Albert State College

ACQUIRED: Signed as a non-drafted free agent on 6/23/16

SIGNED BY: Manny Batista

CAREER NOTES: 2018 - Selected to the Pioneer League All-Star team.

Year	Club	W-L	ERA	G	GS	CG	SHO	SV	IP	Н	R	ER	HR	HB	ВВ	SO	WP	BK
2016	DSL Brewers-R	0-0	2.60	9	0	0	0	0	17.1	18	12	5	2	0	13	15	6	0
2017	DSL Brewers-R	2-0	0.00	3	3	0	0	0	14.0	3	0	0	0	1	4	16	0	0
	AZ Brewers-R	3-3	5.23	14	5	0	0	0	51.2	65	36	30	3	0	21	35	5	0
2018	Wisconsin-A	0-2	6.43	9	6	0	0	0	28.0	34	21	20	0	1	17	29	3	0
	Helena-R	4-1	2.66	8	8	0	0	0	44.0	35	14	13	2	1	20	31	1	1
Minor	League Totals	9-6	3.95	43	22	0	0	0	155.0	155	83	68	7	3	75	126	15	1

19



PETER STRZELECKI RIGHT-HANDED PITCHER



AGE: 24 **BORN:** 10/24/1994 in Nassau County. NY

HEIGHT: 6-2 RESIDES: Boynton Beach, FL WEIGHT: 205 BATS/THROWS: I /I

WEIGHT: 205 BATS/THROWS: L/L

HIGH SCHOOL: Santaluces HS (FL) **COLLEGE:** University of South Florida

ACQUIRED: Signed as a non-drafted free agent on 6/13/2018

SIGNED BY: Mike Burns

@_PistolPete11

PERSONAL: Played two seasons at Palm Beach State University to transferring to the University of South Florida in 2016.... missed the 2016 season after undergoing "Tommy John" surgery on 9/3/2015, performed by Dr. George Caldwell.... earned Second Team All-American Athletic Conference honors as a senior... was a two-year letterwinner in baseball and also lettered in basketball at Santaluces High School.... his brother, Joe, was selected by the Miami Marlins in the 34th round of the 2018 First-Year Player Draft.

Year	Club	W-L	ERA	Ğ	GS	CG	SHO	SV	IP	Н	R	ER	HR	HB	BB	SO	WP	BK
2018	AZ Brewers-R	0-0	4.50	2	0	0	0	0	2.0	3	2	1	0	1	0	3	0	0
	Helena-R	2-2	5.60	21	0	0	0	3	27.1	26	20	17	2	0	11	38	3	0
Minor	League Totals	2-2	5.52	23	0	0	0	3	29.1	29	22	18	2	1	11	41	3	0



23 SCOTTY SUNITSCH



AGE: 22 BORN: 6/16/1996 in Tacoma, WA
HEIGHT: 6-1 RESIDES: Federal Way, WA
WEIGHT: 225 BATS/THROWS: L/L

COLLEGE: Washington State University

ACQUIRED: Selected in the 18th round of the 2018 First-Year Player Draft

SIGNED BY: Manny Batista

PERSONAL: Played four seasons at Washington State University.....lettered five times, including once in football.

Year	Club	W-L	ERA	G	GS	CG	SHO	SV	IP	H	R	ER	HR	НВ	ВВ	SO	WP	BK
2018	Helena-R	2-0	4.75	8	5	0	0	0	30.1	28	16	16	1	4	12	23	4	0
	Wisconsin-A	3-0	1.71	4	4	0	0	0	21.0	25	4	4	0	4	6	14	5	0
Minor	League Totals	5-0	3.51	12	9	0	0	0	51.1	53	20	20	1	8	18	37	9	0



BRICE TURANGSHORTSTOP



AGE: 19 **BORN:** 11/21/1999 in Placentia, CA

HEIGHT: 6-0 **RESIDES:** Glendale, AZ **WEIGHT:** 175 **BATS/THROWS:** L/R

HIGH SCHOOL: Santiago, HS (CA)

ACQUIRED: Selected in the first round (21st overall) in the 2018 First-

Year Plaver Draft

SIGNED BY: Wynn Pelzer

CAREER NOTES: 2019 - Enters the season as the fourth-best prospect in the organization, according to Baseball America.

PERSONAL: Was committed to Louisiana State University prior to signing with the Brewers....his father, Brian, was an outfielder in the majors with the Seattle Mariners (1993-94)....his mom, Carrie, played in the College Softball World Series with Long Beach State.....each of his four sisters, Brianna, Carissa, Cabria and Bailee, played college athletics.....enjoys golfing in his spare time.

Year	Club	AVG	G	AB	R	Н	2B	3B	HR	RBI	SH	SF	HP	BB	SO	SB	CS	Е
2018	AZ Brewers-R	.319	13	47	11	15	2	0	0	7	0	1	0	9	6	8	1	1
	Helena-R	.268	29	112	26	30	4	1	1	11	0	1	0	22	28	6	1	13
Minor	League Totals	.283	42	159	37	45	6	1	1	18	0	2	0	31	34	14	2	14



JE'VON WARD



AGE: 19 **BORN:** 10/25/1999 in Long Beach, CA

HEIGHT: 6-5 RESIDES: Long Beach, CA WEIGHT: 200 BATS/THROWS: L/R

HIGH SCHOOL: Gahr HS (CA)

ACQUIRED: Selected in the 12th round of the 2017 First-Year Player Draft

SIGNED BY: Wynn Pelzer

Year	Club	AVG	G	AB	R	Н	2B	3B	HR	RBI	SH	SF	HP	ВВ	SO	SB	CS	Е
2017	AZ Brewers-R	.276	32	123	15	34	6	0	0	15	0	0	0	9	39	2	7	9
2018	Helena-R	.307	64	238	40	73	13	2	2	21	0	0	1	32	57	13	5	3
Minor I	League Totals	.296	96	361	55	107	19	2	2	36	0	0	1	41	96	15	22	12



28 CHAD WHITMER RIGHT-HANDED PITCHER

AGE: 23 BORN: 5/11/1995

HEIGHT: 6-3 RESIDES: South Bend, IN WEIGHT: 225 BATS/THROWS: R/R

COLLEGE: Southern Illinois University

ACQUIRED: From the New York Yankees on 6/15/18 in exchange for


international slot money **SIGNED BY:** Wynn Pelzer

9 @c_whit32

PERSONAL: Played four seasons at Southern Illinois University.....earned Second Team All-Missouri Valley Conference honors in his junior and senior years.....was originally drafted by the New York Yankees in the 10th round of the 2017 First-Year Player Draft.

Year	Club	W-L	ERA	G	GS	CG	SHO	SV	IP	Н	R	ER	HR	HB	ВВ	so	WP	BK
2017	GCL Yankees West-R	3-0	3.79	14	0	0	0	1	19.0	24	11	8	2	0	2	22	2	0
2018	Helena-R	3-3	2.66	22	0	0	0	2	23.2	24	11	7	0	1	7	24	6	0
Minor	League Totals	6-3	3.16	36	0	0	0	3	42.2	48	22	15	2	1	9	46	8	0

2018 SEASON IN REVIEW



2018 SEASON IN REVIEW

FINAL STANDINGS

E/	ASTERN DIVISION						
		W	L	PCT	GB	Home	Away
*	Bowling Green Hot Rods	90	49	.647	-	47-22	43-27
#	Lansing Lugnuts	80	60	.571	10.5	41-28	39-32
@	West Michigan Whitecaps	69	70	.496	21.0	40-32	29-38
_	Fort Wayne TinCaps	64	74	.464	25.5	37-31	27-43
	South Bend Cubs	64	74	.464	25.5	34-37	30-37
Χ	Great Lakes Loons	60	77	.438	29.0	30-35	30-42
	Lake County Captains	60	79	.432	30.0	34-35	26-44
	Dayton Dragons	58	80	.420	31.5	37-34	21-46
w	ESTERN DIVISION						
		W	L	PCT	GB	Home	Away
*	Quad Cities River Bandits	81	59	.579	-	40-30	41-29
Χ	Cedar Rapids Kernels	77	62	.554	3.5	40-32	37-30
#	Peoria Chiefs	76	63	.547	4.5	43-27	33-36
	Kane County Cougars	72	66	.522	8.0	37-27	35-39
@	Beloit Snappers	69	69	.500	11.0	32-35	37-34
	Clinton LumberKings	69	70	.496	11.5	37-36	32-34
	Wisconsin Timber Rattlers	68	71	.489	12.5	38-32	30-39
	Burlington Bees	50	84	.373	28.0	28-39	22-45

^{* 1&}lt;sup>st</sup> Half Division Winner # 1st Half Wild Card

MIDWEST LEAGUE PLAYOFF RESULTS

EASTERN DIVISION FIRST ROUND

Bowling Green 4 @Lansing 3 @Bowling Green 4, Lansing 3 (Bowling Green wins series 2-0)

@West Michigan 6, Great Lakes 0 West Michigan 2, @Great Lakes 1 (West Michigan wins series 2-0)

EASTERN DIVISION FINALS

Bowling Green 6 @West Michigan 5 @Bowling Green 3, West Michigan 1 (Bowling Green wins series 2-0)

WESTERN DIVISION FIRST ROUND

Peoria 3 @Quad Cities 0 @Peoria 7, Quad Cities 2 (Peoria wins series 2-0)

Cedar Rapids 10, @Beloit 1 @Cedar Rapids 4, Beloit 0 (Cedar Rapids wins series 2-0)

WESTERN DIVISION FINALS

Peoria 5 @Cedar Rapids 3 @Peoria 5, Cedar Rapids 0 (Peoria wins series 2-0)

MIDWEST LEAGUE CHAMPIONSHIP SERIES

Bowling Green 4 @Peoria 0

@Peoria 2, Bowling Green 1

@Bowling Green 6, Peoria 1

@Bowling Green 7, Peoria 2

(Bowling Green wins series 3-1)

x 2nd Half Division Winner @ 2nd Half Wild Card

2018 MIDWEST LEAGUE TEAM

BATTING

008 979 979 979 900 900 900 900 900 977 923 923 923 923 936 936 93 127 79 85 102 101 72 76 87 83 85 85 96 96 96 96 6 1024 11 1153 12 1114 17 1031 16 1050 14 1085 8 1204 7 1185 10 1171 7 1284 4 1237 BB 424 434 4427 4410 4410 5561 452 452 453 453 456 447 447 447 H 283 236 242 242 1118 1182 1118 1115 1115 1115 1115 1099 1060 **EAM BATTING** Cedar Rapids Kane County ake County **Great Lakes** South Bend **Quad Cities** Fort Wayne Wisconsin Lansing Dayton

PITCHING

EAM PITCHING W-L	PCT	ERA	O	SS	ဗ္ဗ	윉	SR	જ	۵	Ŧ	AB	ם	~	띪	뚶	SA	SACSF	里	88	88	SO	WP	쑀
81-59	.579	2.86	140	140	0	17	140	20	1226.0	926	4530	5145	489	389	92	6	37	41	527	9	1514	84	6
90-49	.647	3.11	139	139	-	F	138	44	1216.2	1053	4529	5064	515	421	95	24	31	22	421	က	1196	106	4
	77-62 .554	3.40	139	139	2	13	137	38	1206.1	1089	4498	5040	526	456	75	19	30	62	429	က	1161	113	7
	72-66 .522	3.46	138	138	2	7	136	31	1194.1	1130	4554	5104	226	459	81	16	35	28	4	10	1188	26	က
	59-70 .496	3.46	139	139	7	0	137	38	1194.1	1143	4531	5110	562	459	78	19	24	77	428	œ	1140	84	∞
	64-74 .464	3.54	138	138	0	6	138	32	1191.2	1158	4579	5102	218	469	73	36	42	49	391	70	1219	137	4
7	50-77 .438	3.72	137	137	0	10	137	23	1194.0	1051	4435	5117	582	494	73	28	48	63	543	19	1135	123	16
CO	76-63 .547	3.73	139	139	7	œ	137	36	1210.0	1147	4570	5200	583	502	91	17	36	9/	501	က	1168	06	7
7	64-74 .464	3.75	138	138	0	12	138	37	1204.0	1131	4586	5153	619	501	77	23	37	78	428	2	1156	106	10
∞	50-84 .373	3.92	134	134	0	œ	134	23	1150.0	1099	4339	5015	602	501	75	19	48	92	543	7	1139	127	7
	60-79 .432	4.04	139	139	0	0	139	30	1215.0	1179	4654	5224	629	546	94	25	44	26	4	က	1182	130	21
CO	99-69 .500	4.05	138	138	-	œ	137	37	1196.2	1133	4539	5148	624	538	103	28	33	06	456	œ	1107	105	∞
7	59-70 .496	4.08	139	139	-	0	138	35	1205.0	1191	4651	5213	632	546	66	18	42	26	442	16	1263	11	9
^	68-71 .489	4.14	139	139	-	7	138	33	1215.0	1275	4708	5244	618	559	87	23	31	99	416	11	1057	105	6
CO	30-60 .571	4.18	140	140	-	2	139	46	1231.1	1284	4780	5354	629	572	115	22	45	99	440	13	866	110	4
œ	58-80 .420	4.73	138	138	_	2	137	44	1205.0	1349	4775	5360	710	633	110	21	52	22	435	=	1094	93	4

2018 MWL INDIVIDUAL STATS

BATTING LEADERS

*HOME RUNS *Benson, Will Hernandez, Ronaldo *Noda, Ryan Gomez, Moises 2 others tied at 18.	LC BG LAN BG	22 21 20 19	RBI Gomez, Moises Noda, Ryan Hernandez, Ronaldo Miranda, Jose Costello, Ryan	BG LAN BG CR CLI	82 80 79 72 70
STOLEN BASES Ruiz, Esteury Morales, Brayan Taylor, Samad Young, Chavez Brujan, Vidal	FW GL LAN LAN BG	49 46 44 44 43	HITS Beck, Austin Yanqui, Yoel Walls, Taylor Hargrove, Hunter Gonzalez, Oscar	BEL KC BG BEL LC	146 143 142 136 135
DOUBLES Gomez, Moises Lutz, Tristen Young, Chavez Taylor, Samad 2 others tied at 29.	BG <i>WIS</i> LAN LAN	34 33 33 32	ON-BASE PERCENTA Noda, Ryan De La Trinidad, Ernie Brujan, Vidal Jones, Nolan Walls, Taylor	LAN KC BG LC BG	.421 .403 .395 .393 .393
EXTRA-BASE HITS Gomez, Moises Young, Chavez Lutz, Tristen Noda, Ryan Taylor, Samad	BG LAN <i>WIS</i> LAN LAN	60 50 49 48 48	SLUGGING PERCENT Montero, Elehuris Gomez, Moises Hernandez, Ronaldo Costello, Ryan Noda, Ryan	PEO BG BG CLI LAN	.529 .503 .494 .486 .484

PITCHING LEADERS

WINS			SAVES		
Hernandez, Osvaldo	FW	11	Ghyzel, John	DAY	19
Romero, Tommy	BG	11	Glowicki, Brian	SB	18
5 others tied at 10.			Martinez, Seth	BEL	15
			*Radke, Travis	FW	14
INNINGS PITCHED			Jimenez, Dany	LAN	13
Naughton, Packy	DAY	154.0			
Vasquez, Gregori	LC	148.0	STRIKEOUTS		
Perez, Francisco	LC	139.1	Naughton, Packy	DAY	137
Chandler, Clay	CLI	136.2	Lemieux, Mack	KC	134
File, Dylan	WIS	136.1	McCarty, Kirk	LC	132
			Romero, Tommy	BG	131
COMPLETED GAMES			Marks, Wyatt	BEL	127
Idrogo, Eudis	WM	2	. ,		
12 others tied at 1.			SHUTOUTS		
			8 tied at 1.		

LEAGUE LEADERS

BATTER	CLUB	AVG	G	AB	R	<u>H</u>	HR	RBI	PITCHER	CLUB	W-L	ERA	IP.	<u>H</u>	BB	<u>so</u>	
Montero, Elehuris	PEO	.322	103	382	68	123	15	69	Jordan, Mitchell	BEL	8-4	2.67	124.2	110	34	105	
Brujan, Vidal	BG	.313	95	377	86	118	5	41	Romero, Tommy	BG	11-4	2.95	128.0	111	51	131	
Gonzalez, Yariel	PEO	.311	107	395	51	123	11	64	Dobnak, Randy	CR	10-5	3.14	129.0	138	25	84	
De La Trinidad, Ernie	KC	.311	91	312	52	97	8	56	Rodriguez, Elvin	WM	8-7	3.34	113.1	108	32	109	
Walls, Taylor	BG	.304	120	467	87	142	6	57	Taugner, Christian	n WIS	7-7	3.49	123.2	136	19	90	
Beck, Austin	BEL	.296	123	493	58	146	2	60	Myers, Tobias	BG	10-6	3.71	119.0	127	41	101	
Gonzalez, Oscar	LC	.292	114	462	52	135	13	52	Cosgrove, Tom	FW	3-6	3.71	116.1	129	34	122	
Hargrove, Hunter	BEL	.290	126	469	59	136	9	68	Orewiler, Austin	DAY	5-5	3.72	123.1	129	39	71	
Yanqui, Yoel	KC	.289	126	495	83	143	5	60	Chandler, Clay	CLI	9-4	3.89	136.2	124	33	101	
Young, Chavez	LAN	.285	125	470	88	134	8	57	File, Dylan	WIS	8-10	3.96	136.1	152	28	114	

ATTENDANCE

APPLETON PROFESSIONAL BASEBALL ATTENDANCE SINCE 1969

APPLETON FOXES ATTENDANCE GOODLAND FIELD

1969-1	994				
1969:	67,028	1979:	72,011	1989:	76,223
1970:	83,818	1980:	70,404	1990:	84,396
1971:	83,881	1981:	62,685	1991:	72,601
1972:	72,851	1982:	72,588	1992:	44,494
1973:	61,693	1983:	69,513	1993:	56,063
1974:	69,210	1984:	54,281	1994:	76,281
1975:	45,838	1985:	76,860		
1976:	55,398	1986:	60,001		
1977:	65,584	1987:	81,208		
1978:	94,730	1988:	85,310		

WISCONSIN TIMBER RATTLERS ATTENDANCE AT NEUROSCIENCE GROUP FIELD

1995:	209,159	2005:	211,927	2015:	247,577
1996:	233,797	2006:	209,033	2016:	243,767
1997:	227,104	2007:	197,511	2017:	230,326
1998:	227,306	2008:	190,263	2018:	225,897
1999:	223,814	2009:	253,240		
2000:	216,866	2010:	244,331		
2001:	207,826	2011:	240,998		
2002:	199,210	2012:	240,509		
2003:	198,001	2013:	241,938		

2018 MIDWEST LEAGUE ALL-STARS

2018 ALL-STAR TEAM

EASTERN DIVIS	ION		WESTERN DIV	ISION	
Miguel Amaya	С	South Bend	Renae Martinez	С	Kane County
Jared Young	1B	South Bend	Yariel Gonzalez	1B	Peoria
Kevin Vicuna	2B	Lansing	Irving Lopez	2B	Peoria
Jared Walker	3B	Great Lakes	Elehuris Montero	3B	Peoria
Taylor Walls	SS	Bowling Green	Royce Lewis	SS	Cedar Rapids
Moises Gomez	OF	Bowling Green	Alex Kirilloff	OF	Cedar Rapids
Will Benson	OF	Lake County	Jack Larsen	OF	Burlington
Chavez Young	OF	Lansing	Demi Orimoloye	OF	Wisconsin
Hendrik Clementina	DH	Dayton	Torii Hunter	DH	Burlington

EASTERN DIVIS	ION		WESTERN DIVISION							
Luis Campusano	С	Fort Wayne	Payton Henry	С	Wisconsin					
Montrell Marshall	IF	Dayton	Ryan Costello	IF	Clinton					
Vidal Brujan	IF	Bowling Green	Trace Loehr	IF	Beloit					
Zach Rutherford	IF	Bowling Green	Julio Garcia	IF	Burlington					
Cole Peterson	IF	West Michigan	Jasrado Chisholm	IF	Kane County					
Ronaldo Hernandez	IF	Bowling Green	Dennis Ortega	IF	Peoria					
Stuart Fairchild	OF	Dayton	Austin Beck	OF	Beloit					

EASTERN DIVIS	SION	WESTERN DIVI	SION
Riley O'Brien	Bowling Green	Wyatt Marks	Beloit
Cory Thompson	Dayton	Xavier Altamirano	Beloit
John Ghyzel	Dayton	Brusdar Graterol	Cedar Rapids
Nick Margevicius	Fort Wayne	Jared Finkel	Cedar Rapids
Aaron Leasher	Fort Wayne	Collin Kober	Clinton
Travis Radke	Fort Wayne	Ryne Inman	Clinton
Andre Scrubb	Great Lakes	Matt Peacock	Kane County
Kyle Nelson	Lake County	Jeff Bain	Kane County
Tommy DeJuneas	Lake County	Matt Brill	Kane County
Maximo Castillo	Lansing	Bryan Dobzanski	Peoria
Maverik Buffo	Lansing	Thomas St. Clair	Peoria
Brendan King	South Bend	Parker Mushinski	Quad Cities
Javier Assad	South Bend	Patrick Sandoval	Quad Cities
Rollie Lacy	South Bend	Peter Solomon	Quad Cities
Brandyn Sittinger	West Michigan	Dylan File	Wisconsin

2018 POST-SEASON ALL-STAR TEAM

PLAYER Yariel Gonzalez Vidal Brujan Elehuris Montero * Royce Lewis † Alex Kirilloff Ernie De La Trinidad Moises Gomez Ronaldo Hernandez Hendrik Clementina Tommy Romero Osvaldo Hernandez John Ghyzel Travis Radke	POSITION First Base Second Base Third Base Shortstop Outfield Outfield Catcher DH RH SP LHP SP RHP RP LHP RP	TEAM Peoria Bowling Green Peoria Cedar Rapids Cedar Rapids Kane County Bowling Green Bowling Green Dayton Bowling Green Fort Wayne Dayton Fort Wayne	MLB ORG STL TB STL MIN MIN ARI TB CIN TB SD CIN SD
Travis Radke	LHP RP	Fort Wayne	SD
Craig Albernaz	Manager	Bowling Green	TB

FINAL SCORE: East 3, West 2 (10 innings)

ATTENDANCE: 9,396

Game played at Cooley Law School Stadium in Lansing, Michigan on June 19, 2018

MWL ALL-STAR GAME HISTORY



The first Midwest League All-Star Game was played in 1964 and since that time the format has been varied and unique. The first year saw the traditional North vs. South match-up. No game was played in 1965. From 1966 to 1973 the Midwest League All-Stars played the team with the best first-half record in the home park of the leader.

Beginning in 1974, the Midwest League All-Stars faced Triple-A competition from the American Association. Then, in 1979, the league returned to the current format: Northern Division vs. Southern Division All-Stars. From 1982 to 1987, when the league used a three-division format, the Central Division was divided for the purpose of selecting the All Star team.

Year	City	Result	Attendance
1964	Quad City	South 6, North 3	1,289
1965	(No Game Played)		
1966	Appleton	Fox Cities 1, All-Stars 0	1,451
1967	Wis. Rapids	All-Stars 6, Wis. Rapids 5	1,239
1968 1969	Quad City	All-Stars 5, Quad City 1 Appleton 5, All-Stars 3	2,117 1,366
1970	Appleton Quincy	All-Stars 10, Quincy 7	1,228
1970	Danville	All-Stars 5, Danville 1	1,095
1972	Wis. Rapids	All-Stars 1, Wis. Rapids 1 (10) tie	
1973	Wis. Rapids	Wis. Rapids 4, All-Stars 3	1,116
1974	Cedar Rapids	All-Stars 3, Iowa Oaks 2 (13)	1,622
1975	Quad City	All-Stars 6, Iowa Oaks 2	1,647
1976	Clinton	Iowa Oaks 5, All-Stars 3	1,481
1977	Burlington	All-Stars 5, Iowa Oaks 2	2,381
1978	Waterloo	All-Stars 11, Omaha 7	1,382
1979	Cedar Rapids	South 9, North 2	3,427
1980	Quad City	North 6, South 1	7,413
1981	Cedar Rapids	South 5, North 4	2,822 3,214
1982 1983	Quad City Madison	North 4, South 2 South 1, North 0	3,214 1,585
1984	Springfield	South 5, North 4	2,215
1985	Cedar Rapids	South 4, North 2 (11)	1,259
1986	Beloit	North 4, South 2	2,276
1987	Wausau	North 9, South 8 (11)	1,156
1988	Clinton	North 5, South 2	3,537
1989	South Bend	South 4, North 1	3,742
1990	Quad City	South 10, North 5	6,783
1991	Cedar Rapids	North 6, South 6 (10) tie	2,844
1992	Peoria	North 7, South 5	3,755
1993	Kane County	North 3, South 2	6,061
1994	Fort Wayne	South 3, North 2	5,020
1995 1996	West Michigan Wisconsin	East 7, West 5 East 10, West 4	8,483 4,204
1990	Lansing	East 6, West 5	10,060
1998	Clinton	West 7, East 4	2,572
1999	Lansing	West 4, East 0	10,234
2000	Kane County	West 5, East 3	8,162
2001	Dayton	East 7, West 3	8,901
2002	Lansing	East 6, West 3	10,334
2003	West Michigan	East 5, West 4	10,037
2004	Cedar Rapids	West 6, East 3	5,589
2005	Peoria	East 4, West 2	5,707
2006	Quad City	East 7, West 1	4,638
2007 2008	Kane County Geat Lakes	East 8, West 2 West 5, East 4 (10)	8,698 5,814
2009	Clinton	East 6, West 3	2,561
2010	Fort Wayne	East 6, West 2	6,026
2011	Quad Cities	West 8, East 3	5,474
2012	Kane County	East 18, West 2	7,528
2013	Dayton	East 6, West 5	8,746
2014	West Michigan	West 7, East 0	7,046
2015	Peoria	East 5, West 0	5,858
2016	Cedar Rapids	East 11, West 10	4,565
2017	Great Lakes	West 5, East 2	5,009
2018	Lansing	East 3, West 2 (10)	9,396

2018 FIRST HALF GAME-BY-GAME

DATE	OPP	SCORE	RESULT	WP	LP	sv	1st HALF REC
4/5 4/6	@BEL @BEL	4-3 (11)	Loss	Zambrano	Benoit 5/15		0-1
4/0	BEL	10-1	Loss	irt of doubleheader on Marks	Bettinger	Conlev	0-2
4/8	BEL	4-2	Win	Hernández	Altamirano	Friese	1-2
4/9	@CLN	10-4	Win	File	Kerr		2-2
4/10	@CLN	5-1	Loss	Inman	Taugner	Claura.	2-3
4/11 4/12	@CLN @CLN	4-2 6-4	Loss Win	Hutchison Hardy	Herrera Gerber	Clancy Friese	2-4 3-4
4/13	@PEO	6-5	Loss	Prendergast	Hernández	Malcom	3-5
4/14	@PEO		Made up as part	of a doubleheader or	14/15		
4/15	@PEO	4-3	Loss	Whitley	De La Cruz		3-6
4/15 4/16	@PEO OFF DAY	2-1	Loss	Dobzanski	Friese		3-7
4/17	KC^	5-4	Loss	Gonzalez	Herrera	Brill	3-8
4/18	KC [^]	13-2	Loss	Stapler	Hernández		3-9
4/19	KC^	4-2	Loss	Long	De La Cruz	Brill	3-10
4/20 4/21	@PEO @PEO	6-2 7-1	Loss Loss	Oviedo Guillorv	File Taugner	Dobzanski Prendergast	3-11 3-12
4/22	@PEO	6-3	Loss	MaVorhis	Hitt	Blanco	3-13
4/23	ČLN	6-2	Loss	Jaskie	Bettinger		3-14
4/24	CLN	3-1	Win	Hernández	Inman	Petersen	4-14
4/25 4/26	CLN CLN	5-4 7-3	Win Loss	File Romero	Wells Taugner	Friese	5-14 5-15
4/27	PEO	15-5	Win	Francis	Seijas		6-15
4/28	PEO	6-2	Loss	Prendergast	Bettinger	St. Clair	6-16
4/29	PEO	9-5	Win	Hernández	Nicacio		7-16
4/30	OFF DAY	10 E	Win	File	Domz	Donoit	0.46
5/1 5/2	@LC @LC	10-5 5-2	Loss	File McCarty	Perez Taugner	Benoit Tati	8-16 8-17
5/3	@LC	11-7 (11)	Win	Beckman	Teaney	iau	9-17
5/4	@FW	6-3 ` ´	Win	Bettinger	Ramirez		10-17
5/5 5/6	@FW	8-4 3-2	Win Win	Hernández	Leasher	Petersen	11-17 12-17
5/6 5/7	@FW LAN	3-2 6-5	Win	File Cuas	Margevicius Tice	Hitt	12-17
5/8	LAN	11-4	Loss	Buffo	Francis		13-18
5/9	LAN	9-4	Loss	Laws	Beckman		13-19
5/10	GL	4-3	Win	Hernández	Vargas	Benoit	14-19
5/11 5/12	GL GL	6-0 3-1	Win Win	File Cuas	Gamboa Ottesen	Benoit	15-19 16-19
5/13	OFF DAY	0-1	VVIII	Ouas	Olloson	Derion	10-13
5/14	BEL	10-3	Win	Bettinger	Altamirano		17-19
5/15	BEL	4-2	Win	Hitt	Poché		18-19
5/15 5/16	BEL BEL	7-6 4-1	Loss Loss	Highberger Jordan	Hardy Friese		18-20 18-21
5/17	BEL	8-7	Loss	Bowers	File	Martinez	18-22
5/18	BUR	3-2	Loss	Ortega	Hitt	Hanewich	18-23
5/19	BUR	1-0	Win	Bettinger	Tavarez		19-23
5/20 5/21	BUR @QC	3-2 (10) 2-1	Win Win	Friese Hernández	Krzeminski Ramirez	Benoit	20-23 21-23
5/22	@QC	8-0	Loss	Rodriguez	File	Derion	21-24
5/23	@QC	8-4	Loss	Robles	Beckman		21-25
5/24	@QC	11-1	Win	Bettinger	Paredes	Friese	22-25
5/25 5/26	@KC @KC	10-3 6-5	Loss Loss	Torres Brill	Francis Benoit		22-26 22-27
5/27	@KC	8-3	Loss	Bain	Herrera		22-28
5/28	@KC	4-3	Win	Taugner	Lemieux	Beckman	23-28
5/29	@CR	6-5	Loss	Acosta	Friese		23-29
5/30 5/31	@CR @CR	15-4 7-2	Loss Win	Moran Hernández	Francis Suniaga	Benoit	23-30 24-30
6/1	KC	2-1	Loss	Bain	Salaman	Brill	24-31
6/2	KC	PPD Rain – N	Made up as part	of doubleheader on 6			
6/3	KC	4-3	Win	Friese	Brill		25-31
6/3 6/4	KC OFF DAY	8-3	Loss	Williams	Bettinger		25-32
6/5	QC QC	3-1	Win	Francis	Solis	Benoit	26-32
6/6	QC	4-3	Win	Peterson	Ramirez	Friese	27-32
6/7	QC	1-0	Win	Herrera	Javier	Benoit	28-32
6/8 6/9	CR CR	5-2 4-0	Win Win	Taugner Bettinger	Sammons Colina	Hitt	29-32 30-32
6/10	CR	4-0 5-1	Win	Francis	Acosta		31-32
6/11	CR	3-1	Loss	Balazovic	Hernández	Faucher	31-33
6/12	@BUR	3-2	Loss	Traver	Herrera	Del Rosario	31-34
6/13 6/14	@BUR @BUR	1-0 PAINED OLD	Loss T – CANCELED	Mattson	Taugner	Perez	31-35
6/15	@KC	9-4	Loss	Duran	Francis		31-36
6/16	@KC	8-5	Loss	Bain	Hernández	Winston	31-37
6/17	@KC	4-3	Loss	Gonzalez	Benoit	Bustamante	31-38

2018 SECOND HALF GAME-BY-GAME

DATE	OPP	SCORE	RESULT	WP	LP	sv	2nd HALF REC
6/21	@CR	5-4	Loss	Dobnak	Taugner	Moran	31-39/0-1
6/22	@CR	3-2	Loss	Faucher	Friese	Moran	31-40/0-2
6/23	@CR	5-3	Loss	Balazovic	Hernández	Enlow	31-41/0-3
6/24	@CR	14-1	Loss	Graterol	Herrera		31-42/0-4
6/25	@QC	9-0	Win	Francis	Mushinski		32-42/1-4
6/26	@QC	5-0	Win	Taugner	Rodriguez		33-42/2-4
6/27	@QC	6-3	Loss	Rosado	File	Castellanos	33-43/2-5
6/28	CLN	4-1	Win	Hernández	Kerr	Benoit	34-43/3-5
6/29	CLN	9-7 (10)	Loss	Kober	Beckman		34-44/3-6
6/30	CLN	8-1	Loss	Jaskie	Francis		34-45/3-7
7/1	CLN	PPD RAIN		ugust 5 at Clinton			
7/2	CR	9-3	Win	Taugner	Watson		35-45/4-7
7/3	CR	4-0	Loss	Dobnak	File	1.04	35-46/4-8
7/4 7/5	@CR	8-6	Win	Hernández	Colina	Hitt	36-46/5-8
7/5 7/6	@CR	8-1	Loss Loss	Ober	Francis	\A/laitlas	36-47/5-9
7/7	PEO PEO	2-1 7-5	Win	Fagalde Taugner	Herrera Casadilla	Whitley	36-48/5-10 37-48/6-10
7/8	PEO	2-1	Loss	Oviedo	File	Whitley	37-49/6-11
7/9	PEO	19-5	Win	Friese	Balestrieri	vviildoy	38-49/7-11
7/10	OFF DAY		••••		Dalootiloii		00 10/1 11
7/11	@WMI	3-2 (10)	Loss	Schmidt	Petersen		38-50/7-12
7/12	@WMI	4-3	Loss	Lescher	Hitt		38-51/7-13
7/13	@WMI	6-5	Win	Taugner	Bass	Friese	39-51/8-13
7/14	@SB	5-2	Win	File	Little		40-51/9-13
7/15	@SB	11-7	Win	Andrews	Gomez		41-51/10-13
7/16	@SB	9-2	Loss	Lawlor	Francis		41-52/10-14
7/17	OFF DAY						
7/18	DAY	6-4	Win	Hintzen	Orewiler	Benoit	42-52/11-14
7/19	DAY	1-0 (10)	Win	Andrews	Bautista		43-52/12-14
7/20	DAY	12-5	Loss	Thompson	Hernández	Hunter	43-53/12-15
7/21	BG	1-0	Win	Francis	Gist File	Hitt	44-53/13-15
7/22 7/23	BG BG	10-5 5-3	Loss Win	Goodbrand Hintzen	Sanders	Petersen	44-54/13-16 45-54/14-16
7/24	OFF DAY	5-3	VVIII	HIIIZEII	Sanuers	reterseri	40-04/14-10
7/24	@PEO	7-5	Loss	Rondon	Taugner	Whitley	45-55/14-17
7/26	@PEO	3-1	Win	Hernández	Saylor	Hitt	46-55/15-17
7/27	@PEO	3-2 (10)	Loss	Yokley	Beckman		46-56/15-18
7/28	KC	4-2	Loss	Ratliff	File	Stout	46-57/15-19
7/29	KC	5-0	Win	Ashby	Soriano		47-57/16-19
7/30	KC	7-4	Loss	McKinley	Friese		47-58/16-20
7/31	KC	4-2	Win	Andrews	Valdez	Benoit	48-58/17-20
8/1*	BUR	3-2 (10)	Win	Hardy	Kelly		49-58/18-20
8/2	BUR	4-0	Loss	Krzeminski	File		49-59/18-21
8/3	BUR	5-4 (10)	Win	Hardy	Warren		50-59/19-21
8/4	@CLN	9-2	Win	Taugner	Inman		51-59/20-21
8/5	@CLN	4-0	Loss	Moyers	Hernández	1.044	51-60/20-22
8/5 8/6	@CLN	5-2 10-3	Win Loss	Herrera	Chandler Francis	Hitt	52-60/21-22
8/7	@CLN OFF DAY	10-3	LUSS	Kerr	FIAIICIS		52-61/21-23
8/8	BUR	2-1	Win	File	Krzeminski	Hitt	53-61/22-23
8/9	BUR	5-4 (11)	Win	Andrews	Del Rosario	Titte	54-61/23-23
8/10	BUR	7-6	Win	Herrera	Benitez		55-61/24-23
8/11	@BEL	7-3	Loss	Andueza	Hernández		55-62/24-24
8/12	@BEL	3-0	Win	Sunitsch	Jordan	Hitt	56-62/25-24
8/13	@BEL	13-8	Win	Hardy	Martinez	Herrera	57-62/26-24
8/14	@BEL	8-3	Win	Meister	Hurtado	Petersen	58-62/27-24
8/15	@BUR	7-1	Loss	Kelly	Salaman		58-63/27-25
8/16	@BUR	3-1	Loss	Krzeminski	Hernández	Jobst	58-64/27-26
8/17	@BUR	7-4	Win	Sunitsch	Benitez		59-64/28-26
8/18	CR	2-1	Win	Andrews	Dobnak	_	60-64/29-26
8/19	CR	3-2	Loss	Colina	Ashby	Gomez	60-65/29-27
8/20	CR	12-4 6-1	Loss	Quezada	Hintzen		60-66/29-28
8/21	QC		Loss	Garcia	Hernández		60-67/29-29
8/22 8/23	QC QC	6-5 2-1 (10)	Win Loss	Hardy Castellanos	Collado Hitt		61-67/30-29 61-68/30-30
8/24	@CLN	4-3	Win	Petersen	De La Cruz	Meister	62-68/31-30
8/25	@CLN	5-4	Win	Hintzen	Wilcox	MOIOLOI	63-68//32-30
8/26	@CLN	3-2 (10)	Win	Andrews	Gorgas		64-68/33-30
8/27	@CLN	5-0	Win	Davies	Chandler		65-68/34-30
8/28	OFF DAY				•		
8/29	BEL	5-3	Loss	Jordan	File	Highberger	65-69/34-31
8/30	BEL	7-3	Loss	Martinez	Meister	- 0	65-70/34-32
8/31	BEL	6-5	Win	Hitt	Andueza		66-70/35-32
9/1	@KC	2-1	Win	Sunitsch	Bartlett	Hitt	67-70/36-32
9/2	@KC	2-1 (10)	Loss	Stout	Andrews		67-71/36-33
9/3	@KC	4-1	Win	File	Ratliff	Hintzen	68-71/37-33
-Comp	oleted on 8/2	<u>.</u>					

2018 FINAL STATISTICS

FINAL BATTING

KEY: * - lefthanded hitter/pitcher, # - switch hitter

BATTERS	AVG	G	AB	R	Н	2B	3B	HR	RBI	TB	BB	IBB	SO	SB	CS	OBP	SLG	OPS	SF S	SAC	HBP	Е
Broxton, Keon	.167	3	12	1	2	0	0	0	0	2	2	0	7	2	0	.286	.167	.452	0	0	0	0
Clark, Zach	.246	108	382	50	94	15	8	8	35	149	36	0	166	19	12	.317	.390	.707	1	4	4	4
*Corey, Kenny	.253	45	150	15	38	8	0	0	13	46	12	0	37	3	1	.310	.307	.616	4	2	2	2
Diaz, Brent	.194	26	72	9	14	2	0	3	13	25	12	0	22	0	0	.310	.347	.658	2	0	1	2
Feliciano, Jay	.187	69	230	26	43	12	0	4	29	67	20	0	62	0	1	.267	.291	.558	0	0	5	1
Fry, David	.222	2	9	0	2	0	0	0	0	2	0	0	3	0	0	.222	.222	.444	0	0	0	
Garcia, Gabriel	.197	106	325	41	64	16	2	5	35	99	43	0	115	5	4	.302	.305	.606	3	3	7	21
Hairston, Devin	.218	39	124	18	27	2	2	0	12	33	24	0	41	2	0	.349	.266	.615	0	0	1	1
Harrison, KJ	.228	115	417	45	95	29	0	12	51	160	39	0	147	2	2	.298	.384	.682	5	0	5	3
Henry, Payton	.234	98	337	44	79	15	2	10	41	128	38	0	124	1	3	.327	.380	.707	3	1	10	3
Henry, Rob	.253	26	87	12	22	3	2	0	10	29	11	0	19	8	2	.350	.333	.683	0	0	2	1
Lara, Gilbert	.249	115	430	45	107	26	2	5	46	152	18	2	94	1	2	.281	.353	.634	2	0	2	10
Lutz, Tristen	.245	119	444	63	109	33	3	13	63	187	46	0	139	9	3	.321	.421	.742	6	1	6	8
Mallen, Franly	.176	11	34	5	6	2	1	0	1	10	3	0	11	0	0	.243	.294	.537	0	1	0	0
*McClanahan, Chad	.171	21	76	8	13	2	0	1	8	18	6	0	33	0	0	.261	.237	.498	2	0	4	2
McInemey, Pat	.230	56	187	32	43	8	1	10	25	83	37	0	68	5	3	.362	.444	.806	2	1	3	2
*Morrison, Trever	.253	54	198	22	50	8	0	0	23	58	18	1	58	8	2	.320	.293	.613	3	3	3	6
Orimoloye, Demi	.260	61	215	27	56	9	5	5	23	90	22	0	52	15	5	.343	.419	.761	2	0	6	2
Pierre, Nic	.174	30	92	11	16	4	0	0	4	20	3	0	28	2	1	.198	.217	.415	1	1	0	1
Pina, Manny	.333	1	3	0	1	0	0	0	0	1	1	0	0	0	0	.500	.333	.833	0	0	0	
Roscetti, Nick	.326	39	141	19	46	6	1	0	19	54	5	0	25	5	3	.347	.383	.730	1	0	0	8
Saladino, Tyler	.000	3	8	0	0	0	0	0	0	0	3	0	2	0	0	.273	.000	.273	0	0	0	0
*Seferina, Darren	.242	63	240	37	58	10	3	3	16	83	40	1	52	13	8	.349	.346	.695	1	0	0	8
Segovia, Joantgel	.347	50	202	25	70	11	1	2	24	89	13	0	29	12	5	.397	.441	.838	0	4	4	1
Silva, Eddie	.321	33	131	16	42	8	1	5	20	67	7	0	23	3	3	.359	.511	.871	2	0	2	4
Team Total	.241	139	4546	571	1097	229	34	86	511	1652	459	4	1357	115	60	.317	.363	.681	40	21	67	108

FINAL PITCHING

PITCHERS	W	L	ERA	G	GS	CG	SHO	SV	SVO	IP	Н	R	ER	HR	НВ	ВВ	IBB	SO	BK	WP	DP WHI	P AVG	SF I	HLD
Albers, Matt	0	0	0.00	1	0	0	0	0	0	1.0	0	0	0	0	0	0	0	1	0	0	0 0.00	.000	0	0
Andrews, Clayton	6	1	1.33	14	0	0	0	0	3	27.0	14	6	4	3	3	5	1	42	0	2	1 0.70	.156	2	2
Ashby, Aaron	1	1	2.17	7	7	0	0	0	0	37.1	40	9	9	1	0	9	0	47	1	1	5 1.31	.274	0	0
Beckman, Cody	1	4	2.84	25	0	0	0	1	2	38.0	26	18	12	1	3	16	0	36	1	3	4 1.11	.194	1	3
Benoit, Rodrigo	0	3	3.56	31	0	0	0	10	12	43.0	40	21	17	3	3	18	3	56	0	8	1 1.35	.233	0	0
Bettinger, Alec	5	4	3.73	12	11	0	0	0	0	62.2	59	28	26	6	2	17	1	50	2	3	2 1.21	.250	2	0
Biasi, Sal	0	0	2.03	6	0	0	0	0	0	13.1	10	3	3	1	2	8	0	11	0	0	2 1.35	.208	0	1
Cuas, Jose	2	0	8.38	13	0	0	0	0	0	19.1	26	18	18	3	4	10	0	19	0	3	3 1.86	.333	1	2
Davies, Zach	1	0	2.84	4	4	1	1	0	0	19.0	19	6	6	2	0	0	0	19	0	0	4 1.00	.271	0	0
De La Cruz, Joaquin	0	2	7.00	4	1	0	0	0	0	9.0	16	8	7	1	0	9	0	3	0	1	3 2.78	.421	0	2
File, Dylan	8	10	3.96	25	25	0	0	0	0	136.1	152	68	60	15	4	28	0	114	0	5	12 1.32	.284	2	0
Francis, Bowden	5	8	4.41	22	19	0	0	0	1	104.0	120	63	51	9	2	29	1	95	0	6	7 1.43	.288	3	0
Friese, Gabe	3	5	4.70	35	0	0	0	6	8	61.1	66	32	32	6	4	17	1	37	0	4	8 1.35	.274	2	3
Hardy, Matt	5	1	5.72	36	0	0	0	0	1	50.1	49	33	32	5	5	17	1	45	0	1	2 1.31	.257	1	2
Hernandez, Nelson	10	10	4.95	28	28	0	0	0	0	134.2	158	80	74	8	2	47	0	83	2	9	14 1.52	.293	4	0
Herrera, Carlos	3	6	5.46	28	10	0	0	1	3	85.2	95	54	52	5	10	48	3	60	3	17	7 1.67	.292	5	1
Hintzen, J.T.	3	1	3.22	15	1	0	0	1	3	36.1	32	16	13	2	2	10	1	41	0	3	2 1.16	.230	0	0
Hitt, Robbie	2	4	4.04	39	0	0	0	9	10	62.1	69	30	28	0	4	23	2	58	0	5	7 1.48	.286	4	3
Meister, Christian	1	1	4.50	7	0	0	0	1	2	8.0	4	4	4	0	3	9	1	10	0	2	0 1.63	.148	0	0
Montas, Jenri	0	0	8.22	5	0	0	0	0	0	7.2	10	7	7	0	0	9	0	5	0	3	1 2.48	.303	0	0
Ortiz, Braulio	0	0	3.38	10	0	0	0	0	0	13.1	10	7	5	0	0	17	0	22	0	10	1 2.03	.196	0	0
Pennington, Josh	0	0	0.00	2	0	0	0	0	0	2.0	0	0	0	0	0	3	0	2	0	0	0 1.50	.000	0	0
Peralta, Freddy	0	0	4.50	1	1	0	0	0	0	2.0	1	1	1	0	0	0	0	5	0	1	0 0.50	.143	0	0
Petersen, Michael	2	1	3.46	32	0	0	0	4	6	67.2	61	28	26	5	7	25	2	62	0	4	10 1.27	.247	2	5
Roscetti, Nick	0	0	0.00	1	0	0	0	0	0	1.0	3	1	0	0	1	0	0	1	0	0	0 3.00	.600	1	0
Salaman, Wilfred	0	2	6.43	9	6	0	0	0	0	28.0	34	21	20	0	1	17	0	29	0	3	4 1.82	.296	0	1
Sunitsch, Scott	3	0	1.71	4	4	0	0	0	0	21.0	25	4	4	0	4	6	0	14	0	5	3 1.48	.298	0	0
Taugner, Christian	7	7	3.49	22	22	0	0	0	0	123.2	136	52	48	11	0	19	0	90	0	6	12 1.25	.278	1	0
Team Total	68	71	4.14	139	139	1	11	33	51	1215.0	1275	618	559	87	66	416	17	1057	9	105	115 1.39	.271	31	25

MISCELLANEOUS STATISTICS

REGULAR SEASON GRAND SLAMS

TIMBER RATTLERS LOW-HIT GAMES

Batter	Date	Opponent
Kyle Towner	7/15/95	Burlington
Chad Sheffer	4/21/96	Beloit
Jose Amado	4/30/96	Cedar Rapids
Scott Smith	6/4/96	Rockford
Teodoro Medrano	6/14/96	Kane County
Claudio Liverziani	4/28/97	Burlington
Matt Sachse	6/11/97	Peoria
Rob Zachman	8/31/97	Rockford
Mike Marchiano	7/17/98	Rockford
Larry Haynes	6/4/99	Peoria
Fernando Espino	6/6/99	Kane County
Bo Robinson	7/25/99	Cedar Rapids
Chris Snelling	5/16/00	Peoria
Chris Snelling	5/30/00	Clinton
Gorky Estrella	6/26/00	South Bend
Damien Alvarado	7/31/00	Cedar Rapids
Ariel Durango	7/12/01	
Casa Dabba	5/12/02	Lansing
Greg Dobbs Chris Collins	5/16/02	Lansing Cedar Rapids
Jeff Ellena	5/29/02	
Tim Merritt	6/30/02	Dayton
	5/26/03	Burlington Fort Wayne
Gary Harris		
Matt Hagen	5/31/03	West Michigan
Jon Nelson Adam Jones	7/30/03 5/25/04	Cedar Rapids
Wladimir Balentien	6/17/04	Quad City
		Dayton
Michael Cox Michael Cox	7/10/04 8/3/04	Cedar Rapids Clinton
Oswaldo Navarro	8/3/05	South Bend
	6/8/07	
Trevor Lawhorn Joe White	8/5/07	Kane County
	6/25/08	Fort Wayne
Denny Almonte Maximo Mendez	8/12/08	Cedar Rapids
Scotter Gennett	5/11/10	Kane County Quad Cities
Chris Dennis	5/11/11	Cedar Rapids
Mike Walker	6/14/11	Peoria
Nick Ramirez	6/4/12	Beloit
Chadwin Stang	7/4/12	Cedar Rapids
	7/5/13	
Tyrone Taylor Victor Roache	7/22/13	Cedar Rapids
Clint Coulter	4/12/14	Dayton South Bend
Michael Ratterree	5/26/14	Clinton
Taylor Brennan	6/10/14	Beloit
Clint Coulter	7/14/14	Quad Cities
Taylor Brennan	8/1/14	Peoria
Sthervin Matos	8/19/14	Clinton
Taylor Brennan	8/28/14	Beloit
Jake Gatewood	5/7/16	
Monte Harrison	6/10/16	West Michigan Cedar Rapids
Weston Wilson	7/15/17	
KJ Harrison	7/2/18	Lansing Codar Papids
No HaifiSUII	1/2/10	Cedar Rapids

Pitcher NO-HITTERS	Date	Opponent
JJ Putz	4/29/00	Kane County
Derrick Van Dusen	8/27/01	Cedar Rapids
Jake Odorizzi/	8/24/10	Cedar Rapids
Adrian Rosario		
Chad Thompson/	5/4/12	Clinton
Mark Williams		
ONE-HITTERS		
Michael Pineda	9/1/08	Quad Cities
TWO-HITTERS		
Derek Bieniasz	7/9/95	Cedar Rapids
Chris Beck	8/17/95	Clinton
Greg Wooten	5/15/96	Clinton
Kevin Gryboski	5/29/96	Beloit
Chris Mears	7/11/99	Burlington
Juan Done	7/26/02	Kane County
Del Howel	4/23/11	Burlington
Tyler Thornburg	6/15/11	Peoria
Carlos Herrera	7/27/17	Burlington
THREE-HITTERS		
Mariano Santana	5/17/95	Kane County
Chris Beck	9/1/95	Rockford
Melqui Torres	6/19/99	South Bend
Josue Matos	6/28/99	Peoria
Aquilino Lopez	5/3/00	Burlington
Erik Grunwald	8/26/01	Cedar Rapids
Matt Miller	4/23/11	Burlington
Matt Miller	4/29/11	Clinton
Tyler Wagner	5/8/2013	Clinton

YEAR	MANAGER	RECORD
1995	Mike Goff	63-75
1996	Mike Goff	77-58
1997	Gary Varsho	76-63
1998	Gary Varsho	72-65
1999	Steve Roadcap	72-66
2000	Gary Thurman	78-60
2001	Gary Thurman	84-52
2002	Gary Thurman	53-86
2003	Daren Brown	69-66
2004	Steve Roadcap	57-82
2005	Scott Steinmann	76-63
2006	Jim Horner	54-86
2007	Jim Horner	53-85
2008	Terry Pollreisz	56-80
2009	Jeff Isom	58-81
2010	Jeff Isom	58-80
2011	Matt Erickson	67-72
2012	Matt Erickson	78-61
2013	Matt Erickson	59-76
2014	Matt Erickson	73-66
2015	Matt Erickson	50-89
2016	Matt Erickson	71-69
2017	Matt Erickson	59-79
2018	Matt Erickson	68-71
		1,581-1,731

MANAGER	W - L	.PCT
Matt Erickson	525-583	.473
Gary Thurman	215 - 198	.520
Gary Varsho	148 - 128	.536
Mike Goff	140 - 133	.513
Steve Roadcap	129 - 148	.466
Jeff Isom	116 - 161	.419
Jim Horner	107 - 171	.384
Scott Steinmann	76 - 63	.547
Daren Brown	69 - 66	.511
Terry Pollreisz	56 - 80	.412

MIDWEST LEAGUE TEAMS







www.midwestleague.com (574) 532-1221

MIDWEST LEAGUE MILEAGE CHART

	BEL	BUR	CR	CLIN	KC	PEO	QC	WIS	BG	DAY	FW	GL	LC	LAN	SB	WM
BEL		215	168	114	75	155	150	150	505	389	260	384	458	316	193	280
BUR	215		100	120	215	100	76	350	507	427	375	500	577	435	305	400
CR	168	100		84	215	178	80	274	573	510	390	550	592	450	320	412
CLI	114	120	84		114	116	40	260	550	428	300	425	502	360	230	320
KC	75	215	215	114		153	144	200	442	326	200	323	394	255	125	220
PEO	155	100	178	116	153		100	300	436	329	260	424	500	356	230	320
QC	150	76	80	40	144	100		272	536	430	320	450	512	370	245	335
WIS	150	350	274	260	200	300	272		600	484	354	479	554	410	288	378
BG	505	507	573	550	442	436	536	600		262	344	554	472	475	368	525
DAY	389	427	510	428	326	329	430	484	262		127	307	227	260	244	328
FW	260	375	390	300	200	260	320	354	344	127		213	243	135	90	180
GL	384	500	550	425	323	424	450	479	554	307	213		295	80	224	104
LC	458	577	592	502	394	500	512	554	472	227	243	295		248	273	320
LAN	316	435	450	360	255	356	370	410	475	260	135	80	248		155	70
SB	193	305	320	230	125	230	245	288	368	244	90	224	273	155		121
WM	280	400	412	320	220	320	335	378	525	328	180	104	320	70	121	



2018 RECORD 69-69

HOME: 32-35 AWAY: 37-34

WEST DIVISION FIRST HALF

32-27

WEST DIVISION SECOND HALF

T-3rd

37-39

FIVE-YEAR WIN TREND









CHAMPIONSHIP CHAMPIONSHIP **APPEARANCE**





snappersbaseball.com

BELOIT SNAPPERS



Manager: Lloyd Turner

Pohlman Field 2301 Skyline Drive Beloit, WI 53511 Phone: (608) 362-2272 FAX: (608) 362-0418

Owner: Beloit Professional Baseball Association, Inc.

President: Dennis Connerton General Manager: Jeff Gray 2018 Series: Beloit wins 8-7

First Game vs. Timber Rattlers

Rattlers win 8-3 on 4/28/95 (H)

All-Time Series: 190-194 Regular Season: 187-189 Playoffs: 3-5 Home: 102-81 Road: 88-113 Pohlman Field: 87-110 Miller Park: 1-3

Last Timber Rattlers Sweep:

3 games at NSG Field: 6/4-6/2014 3 games in BEL: 6/15-17/2007 4 games at NSG Field: Never 4 games in BEL: Never

Last Snappers Sweep:

3 games at NSG Field: 6/29-7/1/2015 3 games in BEL: 7/21-7/23/2015 4 games at NSG Field: 6/20-23/2013 4 games in BEL: 5/28-31/2010

Timber Rattlers vs. Snappers Game Highs

Most Runs in a game, Rattlers: 14 (3x - Last 8/20/2010) Most Runs in a game, Snappers: 19 (9/5/2009) Most Hits in a game, Rattlers: 20 (8/1/2002) Most Hits in a game, Snappers: 20 (8/5/2006) Largest Rattlers Win: 14-2 (6/21/1997) Largest Snappers Win: 15-2 (5/25/2017) Longest Game, Innings: 17 (6/10/2014)

Longest Rattlers Winning Streak: 5 (2x - Last: 8/4-8/18/2013) Longest Snappers Winning Streak: 7 (2x - Last 9/5/2009-5/1/2010)



2018 RECORD 90-49

HOME: 47-22 AWAY: 43-27

EAST DIVISION FIRST HALF

EAST DIVISION SECOND HALF

1st

2nd

FIVE-YEAR WIN TREND









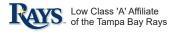
PLAYOFF APPFARANCE

CHAMPIONSHIP CHAMPIONSHIP APPEARANCE VICTORY



bghotrods.com

BOWLING GREEN HOT RODS



Manager: Reinaldo Ruiz

Bowling Green Ballpark 300 8th Avenue Bowling Green, KY 42101 **Phone:** (270) 901-2121 **Fax:** (270) 846-2815

Owner: Jack Blackstock

General Manager: Eric C.Leach 2018 Series: Timber Rattlers win 2-1

First Game vs. Timber Rattlers

Hot Rods win 17-5 on 6/9/2010 (H)

 All-Time Series:
 10-17

 Regular Season:
 10-17

 Playoffs:
 Never

 Home:
 8-7

 Road:
 2-10

Last Timber Rattlers Sweep:

3 games at NSG Field: Never 3 games in BG: Never 4 games at NSG Field: Never 4 games in BG: Never

Last Hot Rods Sweep:

3 games at NSG Field: Never

3 games in BG: July, 13-15 - 2016

4 games at NSG Field: Never 4 games in BG: Never

Timber Rattlers vs. Hot Rods Game Highs

Most Runs in a game, Rattlers: 7 (6/15/2015)
Most Runs in a game, Hot Rods: 17 (6/9/2010)
Most Hits in a game, Rattlers: 15 (6/2/2011)
Most Hits in a game, Hot Rods: 15 (6/9/2010)
Largest Rattlers Win: 4-1 (2x - Last 7/16/2014 & 5/2/17)
Largest Hot Rods Win: 17-5 (6/9/2010)
Longest Game, Innings: 13 (7/15/2016)
Longest Rattlers Winning Streak: 1 (10x - Last 7/23/2018)

Longest Hot Rods Winning Streak: 5 (7/16/2014-6/14/2015)



2018 RECORD

HOME: 28-39 AWAY: 22-45

WEST DIVISION FIRST HALF

WEST DIVISION SECOND HALF

FIVE-YEAR WIN TREND











gobees.com



Low Class 'A' Affiliate of the Los Angeles Angels

Manager: Jack Howell

Community Field 2712 Mt Pleasnt Road Burlington, IA 52601 Phone: (319) 753-5705 FAX: (319) 754-5882

Owner: Burlington Baseball Association, Inc.

President: Scott Zaiser General Manager: Kim Parker 2018 Series: Timber Rattlers win 8-6

First Game vs. Timber Rattlers Bees win 4-0 on 5/29/95 (H)

All-Time Series: 147-165 Regular Season: 143-161 Playoffs: 4-4 Home: 86-67 Awav: 61-98

Last Timber Rattlers Sweep:

8/8-10/2018 3 games at NSG Field: 9/2-3/2012 3 games in BUR: 4 games at NSG Field: Never 4 games in BUR: 6/20-22/2014

Last Bees Sweep:

3 games at NSG Field: Never 3 games in BUR: 9/5-9/2015 4 games at NSG Field: 7/7-10/2017 5 games in BUR: 6/13-15/2017

Timber Rattlers vs. Bees Game Highs

Most Runs in a game, Rattlers: 17 (4/10/2002) Most Runs in a game, Bees: 17 (4/29/1997) Most Hits in a game, Rattlers: 19 (5/21/2010) Most Hits in a game, Bees: 22 (5/6/2000)

Largest Rattlers win: 14-0 (6/30/2002) & 17-3 (4/10/2002)

Largest Bees win: 16-4 (5/21/2010) Longest Game, Innings: 15 (4/12/2003)

Longest Rattlers Winning Streak: 6 (5/22-6/27/2010) Longest Bees Winning Streak: 10 (6/13/2017-7/27/2017)



2018 RECORD 77-62

HOME: 40-32 AWAY: 37-30

WEST DIVISION FIRST HALF

6th

WEST DIVISION SECOND HALF

1st

FIVE-YEAR WIN TREND









PLAYOFF APPEARANCE

CHAMPIONSHIP CHAMPIONSHIP APPEARANCE VICTORY



kernels.com

CEDAR RAPIDS KERNELS



Manager: Brian Dinkelman

Perfect Game Field at Veterans Memorial Stadium 950 Rockford Road SW Cedar Rapids, IA 53404 Phone: (319) 363-3887 FAX: (319) 363-5631

Owner: Cedar Rapids Ball Club, Inc. President: Greg Seyver

Chief Executive Office: Doug Nelson General Manager: Scott Wilson 2018 Series: Kernels win 11-7

First Game vs. Timber Rattlers Kernels win 4-1 on 4/22/1995 (H)

All-Time Series: 149-175 Plavoffs: 0-2 149-173 Regular Season: Home: 78-94 71-82 Road: At NSG Field: 78-93 Old Veterans Mem. 21-9 Perfect Game Field: 50-73 Miller Park: 0-1

Last Timber Rattlers Sweep:

 3 games at NSG Field:
 6/4-6/2014

 3 games in CR:
 6/15-17/2007

 4 games at NSG Field:
 Never

 4 games in CR:
 Never

Last Snappers Sweep:

 3 games at NSG Field:
 6/29-7/1/2015

 3 games in CR:
 7/21-7/23/2015

 4 games at NSG Field:
 6/20-23/2013

 4 games in CR:
 6/21-24/2018

TIMBER RATTLERS v. OPPONENT GAME HIGHS

Most Runs in a game, Rattlers: 16 (7/10/2004)
Most Runs in a game, Kernels: 15 (4x – Last: 5/30/18)
Most Hits in a game, Rattlers: 19 (6/10/2005)
Most Hits in a game, Kernels: 20 (6/23/13)
Largest Rattlers Win: 16-2 (7/10/2004)
Largest Kernels Win: 15-1 (8/8/12)

Largest Kernels Win: 15-1 (8/8/12) Longest Game, Innings: 16 (9/2/2016)

Longest Rattlers Winning Streak: 6 (7/24/1996-4/10/1997) Longest Kernels Winning Streak: 8 (2x – Last 4/21-5/27/2015)



2018 RECORD 69-70

HOME: 37-36 AWAY: 32-34

WEST DIVISION FIRST HALF

T-2nd

WEST DIVISION SECOND HALF

/th

FIVE-YEAR WIN TREND









PLAYOFF APPEARANCE

CHAMPIONSHIP CHAMPIONSHIP APPEARANCE VICTORY



lumberkings.com

CLINTON LUMBERKINGS



Manager: Mike Jacobs

Ashford University Field 537 Ball Park Drive Clinton, IA 52732 Phone: (563) 242-0727 FAX: (563) 242-1433

Owner: Clinton Baseball Club, Inc. General Manager: Ted Tornow 2018 Series: Timber Rattlers win 11-8

First Game vs. Timber Rattlers

LumberKings win 4-1 on 6/9/95 (H)

 All-Time Series:
 162-133

 Regular Season:
 158-133

 Playoffs:
 4-0

 Home:
 83-67

 Road:
 79-66

Last Timber Rattlers Sweep:

3 games at NSG Field: 8/29-31/2001 3 games in CLN: 6/8-9/2014 3 games at NSG Field: 7/24-7/26/2015 4 games at NSG Field: 5/16-19/2009 4 games in CLN: 8/24-27/2018

Last LumberKings Sweep:

23 games at NSG Field: 4/8-10/2004 4 games in CLN: 7/27-29/2011 4 games at NSG Field: Never 4 games in CLN: 5/3-6/1997

Timber Rattlers vs. Opponent Game Highs

Most Runs in a game, Rattlers: 17 (6/15/2005)
Most Runs in a game, LumberKings: 16 (5/3/2014)
Most Hits in a game, Rattlers: 19 (2x – Last: 6/15/2005)
Most Hits in a game, LumberKings: 21 (5/3/2014)
Largest Rattlers win: 16-0 (9/11/2005)
Largest LumberKings win: 15-3 (5/16/2017)
Longest Game, Innings: 14 (5/4/1997)

Longest Rattlers Winning Streak: 13 (7/27/2000-8/31/2001) Longest LumberKings Winning Streak: 10 (6/28/2003-6/19/2004)



2018 RECORD 58-80

HOME: 37-34 AWAY: 21-46

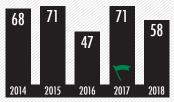
EAST DIVISION FIRST HALF

6th

EAST DIVISION SECOND HALF

8th

FIVE-YEAR WIN TREND









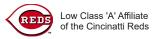
PLAYOFF APPFARANCE

CHAMPIONSHIP CHAMPIONSHIP APPEARANCE VICTORY



daytondragons.com

DRAGONS



Manager: Luis Bolivar

Fifth Third Field 220 N. Patterson Boulevard Dayton, OH 45402 Phone: (937) 228-2287 FAX: (937) 228-2284

Owner: Palisades Arcadia Baseball, LLC

President and General Manager: Robert Murphy

2018 Series: Timber Rattlers win 2-1

First Game vs. Timber Rattlers

Dragons win 12-8 on 5/26/2000 (A)

 All-Time Series:
 43-57

 Regular Season:
 43-57

 Home:
 15-35

 Road:
 27-22

 NSG Field:
 14-35

 Miller Park:
 1-0

 Plavoffs:
 Never

Last Timber Rattlers Sweep:

3 games at NSG Field: Never
3 games in DAY: Never
4 games at NSG Field: Never
4 games in DAY: 5/28-31/2002

Last Dragons Sweep:

3 games at NSG Field: 5/5-7/2017
3 games in DAY: Never
4 games at NSG Field: 4/30-5/3/2007
4 games in DAY: Never

Timber Rattlers vs. Opponent Game Highs

Most Runs in a game, Rattlers: 19 (5/28/2000) Most Runs in a game, Dragons: 16 (9/1/2005) Most Hits in a game, Rattlers: 23 (5/28/2000) Most Hits in a game, Dragons: 19 (9/1/2005)

Largest Rattlers win: 19-8 (5/28/2000) & 17-6 (7/13/2000) Largest Dragons win: 14-4 (5/27/2009) & 10-0 (6/12/2000)

Longest Game, Innings: 14 (8/18/2006)

Longest Rattlers Winning Streak: 4 (3x – Last: 6/16-6/29/2004) Longest Dragons Winning Streak: 4 (5x – Last: 7/18/2016-5/7/2017)



2018 RECORD 64-71

HOME: 37-31 AWAY: 27-43

EAST DIVISION FIRST HALF

EAST DIVISION SECOND HALF

5th

5th

FIVE-YEAR WIN TREND









PLAYOFF APPEARANCE

CHAMPIONSHIP CHAMPIONSHIP



tincaps.com

FORT WAYNE TINCAPS



Manager: Anthony Contreras

Parkview Field 1301 Ewing Street Fort Wayne, IN 46802 **Phone:** (260) 482-6400 **FAX:** (260) 471-4678

Owner: Hardball Capital President: Mike Nutter

2018 Series: Timber Rattlers win 3-0

First Game vs. Timber Rattlers

Timber Rattlers win 5-1 on 5/23/1995 (H)

 All-Time Series:
 80-70-1

 Regular Season:
 77-69

 Playoffs:
 3-1

 Home:
 36-35-1

 Road:
 42-34

 Parkview Field:
 1-0

 Memorial Field:
 10-7

Last Timber Rattlers Sweep:

 3 games at NSG Field:
 5/4-6/2018

 3 games in FW:
 Never

 4 games at NSG Field:
 7/15-18/2001

 4 games in FW:
 Never

Last TinCaps Sweep:

3 games at NSG Field: 4/13-15/2009 3 games in FW: 7/28-30/2009 4 games at NSG Field: 9/3-6/2004 4 games in FW: Never

Timber Rattlers vs. Opponent Game Highs

Most Runs in a game, Rattlers: 20 (8/14/2001) Most Runs in a game, TinCaps: 17 (5/14/1998) Most Hits in a game, Rattlers: 28 (8/14/2001) Most Hits in a game, TinCaps: 19 (5/14/1998) Largest Rattlers win: 20-7 (8/14/2001)

Largest TinCaps win: 17-6 (5/14/1998), 13-2 (9/3/2004), 14-3 (8/2/2006) Longest Game, Innings 17 (2x – 5/15/2001 & 4/30/2004) Longest Rattlers Winning Streak: 7 (8/21/2000-8/11/2001)

Longest Rattiers Winning Streak: 7 (8/21/2000-8/11/2001) Longest TinCaps Winning Streak: 8 (7/13/2008-7/30/2009)

Tie Game: 1-1 on 6/6/2003 at Wisconsin - rain-shortened 6 inning game



2018 RECORD 60-77

HOME: 30-35 AWAY: 30-42

EAST DIVISION FIRST HALF

24-44

EAST DIVISION SECOND HALF

> 3rd36-33

FIVE-YEAR WIN TREND









APPFARANCE

CHAMPIONSHIP CHAMPIONSHIP **APPFARANCE**





loons.com

GREAT LAKES



Low Class 'A' Affiliate of the Los Angeles Dodgers

Manager: John Shoemaker

Dow Diamond 825 East Main Street Midland, MI 48640 Phone: (989) 837-2255 **FAX**: (989) 837-8780

Senior VP/COO: John Little

2018 Series: Timber Rattlers win 3-0

First Game vs. Timber Rattlers Loons win 5-3 on 5/8/2007 (H)

All-Time Series: 26-21 Regular Season: 26-21 Home: 12-11 Road: 12-10

Last Timber Rattlers Sweep:

3 games at NSG Field: 5/10-12/2018 3 games in GL: 7/12-14/2017 4 games at NSG Field: Never 4 games in GL: Never

Last Loons Sweep:

3 games at NSG Field: 7/15-17/2009 Never 3 games in GL: 4 games at NSG Field: Never 4 games in GL: Never

Timber Rattlers vs. Opponent Game Highs

Most Runs in a game, Rattlers: 9 (7/13/17) Most Runs in a game, Loons: 11 (7/15/2009) Most Hits in a game, Rattlers: 12 (3x - Last 7/17/2010)

Most Hits in a game, Loons: 15 (7/18/2010) Largest Rattlers win: 9-1 (7/13/17)

Largest Loons win: 11-1 (7/15/2009) Longest Rattlers Winning Streak: 9 (4/28/16-present) Longest Loons Winning Streak: 5 (7/15/2009-7/18/2010)

Longest Game, Innings: 13 (7/20/12)



2018 RECORD 72-66

HOME: 37-27 AWAY: 35-39

WEST DIVISION FIRST HALF

WEST DIVISION SECOND HALF

4th

T-3rd

FIVE-YEAR WIN TREND









PLAYOFF APPEARANCE CHAMPIONSHIP CHAMPIONSHIP



kccougars.com

COUGARS



Manager: Vince Harrison

Northwestern Medicine Field 32W002 Cherry Lane Geneva, IL 60134 Phone: (630) 232-8811 FAX: (630) 232-8815

Owner: Cougars Baseball Partnership American

Sports Enterprise Inc.

Chairman/CEO/President: Dr. Bob Froehl Vice President General Manager: Curtis Haug

2018 Series: Cougars win 14-6

First Game vs. Timber Rattlers

Timber Rattlers win 4-2 on 4/29/1995 (H)

 All-Time Series:
 182-212

 Regular Season:
 180-205

 Playoffs:
 2-7

 Home:
 99-96

 Road:
 82-116

 At NSG Field:
 99-83

 Dozer Park:
 82-116

Last Timber Rattlers Sweep:

3 games at NSG Field: 7/29-31/2014
3 games in KC: 7/25-27/2012
4 games at NSG Field: Never
4 games in KC: 5/23-26/2005

Last Cougars Sweep:

3 games at NSG Field: 4/17-19/2018 at Dozer Park

3 games in KC: 6/15-17/208 4 games at NSG Field: Never 4 games in KC: 7/4-7/2004

Timber Rattlers vs. Opponent Game Highs

Most Runs in a game, Rattlers: 18 (6/10/2016)
Most Runs in a game, Cougars: 19 (5/28/2006)
Most Hits in a game, Rattlers: 17 (4x – Last: 6/10/2016)
Most Hits in a game, Cougars: 20 (2x – Last: 5/28/2006)
Largest Rattlers win: 14-2 (6/15/1996 & 6/13/1995) & 16-4 (8/31/2010)
Largest Cougars win: 15-0 (8/20/1998)
Longest Game, Innings: 14 2x (8/17/2016)
Longest Rattlers Winning Streak: 5 (2x – Last: 5/23/2005-7/16/2005)

Longest Cougars Winning Streak: 9 (6/20/09-8/30/09)



2017 RECORD

54-85

HOME: 26-43 **AWAY: 28-42**

EAST DIVISION FIRST HALF

27-42

EAST DIVISION SECOND HALF

FIVE-YEAR WIN TREND







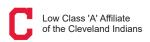






captainsbaseball.com

LAKE COUNTY CAPTAINS



Manager: Luke Carlin

Classic Park 35300 Vine Street Eastlake, OH 44095 Phone: (440) 975-8085 **FAX**: (440) 975-8958

Chairman: Peter Carfagna Vice Chairman: Rita Carfanga Vice President: Ray Murphy General Manager: Neil Stein 2018 Series: Timber Rattlers win 2-1

First Game vs. Timber Rattlers

Timber Rattlers win 6-5 on 4/29/2010 (A)

All-Time Series: 16-11 Regular Season: 16-11 Home: 6-6 Road: 10-5

Last Timber Rattlers Sweep:

3 games at NSG Field: Never 3 games in LC: 5/11-13/2017 4 games at NSG Field: Never 4 games in LC: Never

Last Captains Sweep:

3 games at NSG Field: Never 3 games in LC: Never 4 games at NSG Field: Never 4 games in LC: Never

Timber Rattlers vs. Opponent Game Highs

Most Runs in a Game, Timber Rattlers: 14 (6/8/2011) Most Runs in a Game, Captains: 12 (6/4/2015) Most Hits in a Game, Timber Rattlers: 20 (6/8/2012) Most Hits in a Game, Captains: 16 (6/4/2015) Largest Timber Rattlers Win: 14-2 (6/8/2011) Largest Captains Win: 9-0 (6/7/2011) Longest Game, Innings: 15 (7/20/2013)

Longest Rattlers Winning Streak: 4 (2x - 5/11/17-5/1/18) Longest Captains Winning Streak: 2 (2x - Last 6/4-6/5/2015)



2017 RECORD 80-60

HOME: 41-28 AWAY: 39-32

EAST DIVISION FIRST HALF

2nd

EAST DIVISION SECOND HALF

2nd

FIVE-YEAR WIN TREND









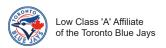
PLAYOFF APPFARANCE

CHAMPIONSHIP CHAMPIONSHIP APPEARANCE VICTORY



lansinglugnuts.com

LUGNUTS



Manager: Dallas McPherson

Cooley Law School Stadium 505 E. Michigan Avenue Lansing, MI 48912 Phone: (517) 485-4500 FAX: (517) 485-4518

Owner: Take Me Out to the Ballgame, LLC Sports

President: Nick Grueser 2018 Series: Lugnuts win 2-1

First Game vs. Timber Rattlers

Timber Rattlers win 4-3 on 4/26/1996 (H)

 All-Time Series:
 56-78

 Regular Season:
 54-78

 Playoffs:
 2-0

 Home:
 33-34

 Road:
 23-44

Last Timber Rattlers Sweep:

 3 games at NSG Field:
 Never

 3 games in LAN:
 Never

 4 games at NSG Field:
 5/13-16/2003

 4 games in LAN:
 Never

Last Lugnuts Sweep:

3 games at NSG Field: 7/21-23/2012 3 games in LAN: 7/18-20/2009 4 games at NSG Field: Never 4 games in LAN: 7/12-15/2007

Timber Rattlers vs. Opponent Game Highs

Most Runs in a game, Rattlers: 20 (4/28/1996) Most Runs in a game, Lugnuts: 15 (7/20/2009) Most Hits in a game, Rattlers: 26 (4/28/1996) Most Hits in a game, Lugnuts: 21 (7/20/2009) Largest Rattlers win: 20-8 (4/28/1996)

Longest Game, Innings: 12 (2x 7/13/2001 & 7/17/2017) Longest Rattlers Winning Streak: 5 (5/8/2003-5/16/2003) Longest Lugnuts Winning Streak: 8 (5/18-2007-5/1/2008)



2018 RECORD 76-63

HOME: 43-27 AWAY: 33-36

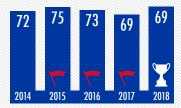
WEST DIVISION FIRST HALF

WEST DIVISION SECOND HALF

T-2nd

T-3rd

FIVE-YEAR WIN TREND









PLAYOFF APPEARANCE CHAMPIONSHIP CHAMPIONSHIP
APPEARANCE VICTORY



peoriachiefs.com

PEORIA CHIEFS



Low Class 'A' Affiliate of the St. Louis Cardinals

Manager: Erick Almonte

Dozer Park 730 SW Jefferson Street Peoria, IL 61602 **Phone:** (309) 680-4000 **FAX:** (309) 680-4045

Owner: Peoria Chiefs Community Baseball Club

General Manager: Jason Mott 2018 Series: Chiefs win 11-5

First Game vs. Timber Rattlers

Timber Rattlers win 6-0 on 4/7/1995 (A)

All-Time Series: 189-187 Regular Season: 189-187 94-101 Home: 92-101 NSG Field: Miller Park: 2-0 Road: 95-86 Dozer Park: 65-44 Vonachen Stadium: 30-22

Last Timber Rattlers Sweep:

 3 games at NSG Field:
 4/20-22/2017

 3 games in PEO:
 6/28-30/2012

 4 games at NSG Field:
 4/22-24/2009

 4 games in PEO:
 6/14-16/2011

Last Chiefs Sweep:

 3 games in PEO:
 4/20-22/2018

 3 games at NSG Field:
 4/12-4/14/2015

 4 games at NSG Field:
 7/1-4/2008

 4 games in PEO:
 Never

Timber Rattlers vs. Opponent Game Highs

Most Runs in a game, Rattlers: 18 (5/31/2004) Most Runs in a game, Chiefs: 20 (9/2/2004)

Most Hits in a game, Rattlers: 18 (5x - Last: 6/25/2007)

Most Hits in a game, Chiefs: 23 (9/2/2004)


Largest Rattlers win: 14-1 (2x 7/9/1999 & 5/18/2010) & 15-2 (7/12/2006)

Largest Chiefs win: 17-3 (7/7/2002)

Longest Game, Innings: 15 (2x – Last: 8/15/2013)

Longest Rattlers Winning Streak: 7 (2x - Last: 4/22/2009-6/27/2009)

Longest Chiefs Winning Streak: 7 (6/28/2009-8/9/2009)



2017 RECORD 81-59

HOME: 40-30 AWAY: 41-29

WEST DIVISION FIRST HALF

WEST DIVISION SECOND HALF

1st

2nd

FIVE-YEAR WIN TREND









PLAYOFF CHAM Appearance appe

CHAMPIONSHIP CHAMPIONSHIP
APPEARANCE VICTORY



riverbandits.com

QUAD CITIES RIVER BANDITS



Manager: Ray Hernandez

Modern Woodmen Park 209 S. Gaines Street Davenport, IA 52802 Phone: (563) 322-6348 FAX: (563) 324-3109

Owner: Main Street Iowa

General Manager: Jacqueline Holm 2018 Series: Timber Rattlers win 8-5

First Game vs. Timber Rattlers

River Bandits win 7-1 on 4/15/1995 (A)

ALL-TIME SERIES: 142-167 Regular Season: 138-166 4-1 Playoffs: 75-85 Home: 67-82 Road: Modern Woodmen Park: 64-79 At Clinton: 2-1 At Black Hawk CC: 1-2

Last Timber Rattlers Sweep:

3 games at NSG Field: 6/5-7/2018 3 games in QC: 5/10-12/2011 4 games at NSG Field: 8/2-5/2003 4 games in QC: 6/30-7/3/2003

Last River Bandits Sweep:

3 games at NSG Field: 5/1-5/3/2015 3 games in QC: 7/31-8/2/2015 4 games at NSG Field: 6/2-5/2007 4 games in QC: 4/25-28/2009

Timber Rattlers vs. Opponent Game Highs

Most Runs in a game, Rattlers: 16 (7/16/2006) Most Runs in a game, Bandits: 18 (3x – Last 4/8/2017) Most Hits in a game, Rattlers: 21 (7/3/2003)

Most Hits in a game, Bandits: 20 (6/25/2005) Largest Rattlers win: 12-2 (2x – 7/3/2003 & 7/23/1995)

Largest Bandits win: 13-0 (6/25/2005) Longest Game, Innings: 14 (6/28/2010)

Longest Rattlers Winning Streak: 5 (3x - Last: 7/20/2003-8/5/2003)

Longest Bandits Winning Streak: 8 (5/1-7/17/2015)



2017 RECORD 64-74

HOME: 34-35 AWAY: 30-37

FAST DIVISION FIRST HALF

EAST DIVISION SECOND HALF

30-39

FIVE-YEAR WIN TREND









CHAMPIONSHIP APPEARANCE





southbendcubs.com

SOUTH BEND TIRS



Low Class 'A' Affiliate of the Chicago Cubs

Manager: Buddy Bailey

Four Winds Field 501 W. South Street South Bend, IN 46601 Phone: (574) 235-9988 FAX: (574) 235-9950

Owner: Andrew Berlin President: Joe Hart

2018 Series: Timber Rattlers win 2-1

First Game vs. Timber Rattlers

Timber Rattlers win 9-4 on 5/13/1995 (A)

All-Time Series: 71-75 2-3 Playoffs: 69-72 Regular Season: 39-34 Home: Road: 32-41

Last Timber Rattlers Sweep:

3 games at NSG Field: Never 3 games in SB: Never 4 games at NSG Field: 4/24-27/2003 4 games in SB: Never

Last Cubs Sweep:

3 games at NSG Field: 4/28-30/2013 3 games in SB: 4/22-24/2012 4 games at NSG Field: Never 4 games in SB: Never

Timber Rattlers vs. Opponent Game Highs

Most Runs in a game, Rattlers: 13 (2x - Last: 4/27/2003) Most Runs in a game, Cubs: 16 (8/19/1997) Most Hits in a game, Rattlers: 18 (7/19/2004) Most Hits in a game, Cubs: 16 (8/19/1997) Largest Rattlers win: 10-0 (5/25/2001) Largest Cubs win: 16-4 (8/19/1997) Longest Game, Innings: 13 (4/24/2003) Longest Rattlers Winning Streak: 8 (7/15/2002-4/27/2003)

Longest Cubs Winning Streak: 6 (4/22/2012-4/30/2013)



2018 RECORD 69-70

HOME: 40-32 AWAY: 29-38

EAST DIVISION FIRST HALF

> 3rn36-34

EAST DIVISION SECOND HALE

33-36

FIVE-YEAR WIN TREND









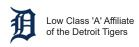
APPFARANCE

CHAMPIONSHIP CHAMPIONSHIP **APPFARANCE** VICTORY



whiteconsbaseball.com

WEST MICHIGAN NHITECAPS



Manager: Lance Parish

Fifth Third Ballpark 4500 West River Drive Comstock Park, MI 49321 PHONE: (616) 784-4131 FAX: (616) 784-4911

Owner: Whitecaps Professional Baseball, LLP CEO/Managing Partner: Lew Chamberlin Vice President: Jim Jarecki 2018 Series: White Caps win 2-1

First Game vs. Timber Rattlers

Timber Rattlers win 8-3 on 5/6/1995 (A)

All-Time Series: 72-78 Regular Season: 71-75 1-3 Playoffs: Home: 39-31 Road: 33-41

Last Timber Rattlers Sweep:

3 games at NSG Field: 3 games in WMI: 4/19-21/2012 4 games at NSG Field: 5/3-6/2/2003 4 games in WMI: Never

Last River Whitecaps Sweep:

3 games at NSG Field: Never 3 games in WMI: 7/23-25/2008 4 games at NSG Field: Never 4 games in WMI: 6/29/-7/2/2006

Timber Rattlers vs. Opponent Game Highs

Most Runs in a game, Rattlers: 14 (4/24/1998) Most Runs in a game, Whitecaps: 14 (7/23/2010) Most Hits in a game, Rattlers: 20 (4/24/1998) Most Hits in a game, Whitecaps: 17 (2x - Last: 7/9/2009) Largest Rattlers win: 14-3 (4/24/1998) Largest Whitecaps win: 12-3 (7/13/1996) & 11-2 (2x - Last 7/9/2009)

Longest Game, Innings: 14 (8/24/2000) Longest Rattlers Winning Streak: 6 (5/30/2003-5/20/2004)

Longest Whitecaps Winning Streak: 7 (2x - Last: 5/2/2006-4/22/2007)

TIMBER RATTLERS TEAM HISTORY



OPENING DAY LINEUPS

April 7, 1995: Pete Vonachen Stadium Peoria 6, Wisconsin 0		April 4, 1999: Pohlman Field Wisconsin 2, Beloit	0	April 9, 2003: Fox Cities Stadiun Wisconsin 2, Clint	
Kyle Towner Faruq Darcuiel Carlos Villalobos James Clifford	CF LF 3B 1B	P.J. Williams Alan Zambrano Bo Robinson Peanut Williams	CF 2B 3B DH	Carlos Arroyo Tim Merritt Gary Harris Jon Nelson	LF 2B CF 1B
Mike Lanza Shawn Buhner Luis Molina	SS DH 2B	Juan Silvestre Mattson Woodward Larry Haynes	LF 1B RF	Matt Hagen TJ Bohn Dustin Delucchi	3B RF DH
Collin Hinds Andy Augustine John Thompson	C RF SP	Carlos Maldonado Ruben Castillo Chris Mears	C SS SP	Rene Rivera Michael Garciaparra Bobby Livingston	C a SS SP
April 6, 1996: Fox Cities Stadium	-i 4	April 6, 2000: Pohlman Field	-	April 8, 2004: Fox Cities Stadiun	
Wisconsin 3, West Mich Farug Darcuiel	ligan 1 LF	Beloit 6, Wisconsin Ariel Durango	2B	Clinton 5, Wiscons Josh Womack	LF
Chad Sheffer	SS	Termell Sledge	DH	Adam Jones	SS
Jose Amado Scott Smith	3B RF	Sean Parnell Ryan Christianson	LF C	Evel Bastida Chris Collins	DH C
Chris Dean	2B	Chris Snelling	CF	Jeremy Dutton	1B
Randy Vickers Joe Mathis	DH CF	Gorky Estrella Shawn McCorkle	3B 1B	Chris Colton Wladimir Balentien	RF CF
David Arias	1B	Larry Haynes	RF	Michael Cox	3B
Theodoro Medrano Greg Wooten	C SP	Ruben Castillo Craig Anderson	SS SP	Oswaldo Navarro Tom Oldham	2B SP
April 4, 1997: Old Kent Park	ncin (April 6, 2001: Pohlman Field	9	April 7, 2005: Fox Cities Stadium	
	onsin 0 CF		3		
Old Kent Park West Michigan 1, Wisco Keith Stewart Luis Figueroa	CF 3B	Pohlman Field Wisconsin 6, Beloit Jamal Strong Chuck Lopez	CF RF	Fox Cities Stadiun Wisconsin 3, Peor Oswaldo Navarro Asdrubal Cabrerra	i a 1 DH 2B
Old Kent Park West Michigan 1, Wisco Keith Stewart	CF	Pohlman Field Wisconsin 6, Beloit Jamal Strong Chuck Lopez Joe Dusan	CF	Fox Cities Stadiun Wisconsin 3, Peor Oswaldo Navarro Asdrubal Cabrerra Yung Chi Chen	i a 1 DH
Old Kent Park West Michigan 1, Wisco Keith Stewart Luis Figueroa Ramon Vazquez Cirilo Cruz Jr. Matt Sachse	CF 3B SS 1B RF	Pohlman Field Wisconsin 6, Beloit Jamal Strong Chuck Lopez Joe Dusan Blake Bone Miguel Villilo	CF RF 1B DH 3B	Fox Cities Stadiun Wisconsin 3, Peor Oswaldo Navarro Asdrubal Cabrerra Yung Chi Chen Matt Tuiasosopo Rob Johnson	ia 1 DH 2B 3B SS C
Old Kent Park West Michigan 1, Wisco Keith Stewart Luis Figueroa Ramon Vazquez Cirilo Cruz Jr. Matt Sachse Jason Regan	CF 3B SS 1B RF DH	Pohlman Field Wisconsin 6, Beloit Jamal Strong Chuck Lopez Joe Dusan Blake Bone Miguel Villilo Jamie Bubela	CF RF 1B DH 3B LF	Fox Cities Stadiun Wisconsin 3, Peor Oswaldo Navarro Asdrubal Cabrerra Yung Chi Chen Matt Tuiasosopo Rob Johnson Mike Wilson	ia 1 DH 2B 3B SS C RF
Old Kent Park West Michigan 1, Wisco Keith Stewart Luis Figueroa Ramon Vazquez Cirilo Cruz Jr. Matt Sachse Jason Regan Adonis Harrison Carlos Maldonado	CF 3B SS 1B RF DH 2B C	Pohlman Field Wisconsin 6, Beloit Jamal Strong Chuck Lopez Joe Dusan Blake Bone Miguel Villilo Jamie Bubela Mark Carroll Bill Martinez	CF RF 1B DH 3B LF C SS	Fox Cities Stadiun Wisconsin 3, Peor Oswaldo Navarro Asdrubal Cabrerra Yung Chi Chen Matt Tuiasosopo Rob Johnson Mike Wilson Brent Johnson Brandon Green	DH 2B 3B SS C RF CF 1B
Old Kent Park West Michigan 1, Wisco Keith Stewart Luis Figueroa Ramon Vazquez Cirilo Cruz Jr. Matt Sachse Jason Regan Adonis Harrison Carlos Maldonado Claudio Liverziani	CF 3B SS 1B RF DH 2B C LF	Pohlman Field Wisconsin 6, Beloit Jamal Strong Chuck Lopez Joe Dusan Blake Bone Miguel Villilo Jamie Bubela Mark Carroll Bill Martinez Pedro Liriano	CF RF 1B DH 3B LF C SS 2B	Fox Cities Stadiun Wisconsin 3, Peor Oswaldo Navarro Asdrubal Cabrerra Yung Chi Chen Matt Tuiasosopo Rob Johnson Mike Wilson Brent Johnson Brandon Green David Hall	ia 1 DH 2B 3B SS C RF CF 1B LF
Old Kent Park West Michigan 1, Wisco Keith Stewart Luis Figueroa Ramon Vazquez Cirilo Cruz Jr. Matt Sachse Jason Regan Adonis Harrison Carlos Maldonado	CF 3B SS 1B RF DH 2B C	Pohlman Field Wisconsin 6, Beloit Jamal Strong Chuck Lopez Joe Dusan Blake Bone Miguel Villilo Jamie Bubela Mark Carroll Bill Martinez	CF RF 1B DH 3B LF C SS	Fox Cities Stadiun Wisconsin 3, Peor Oswaldo Navarro Asdrubal Cabrerra Yung Chi Chen Matt Tuiasosopo Rob Johnson Mike Wilson Brent Johnson Brandon Green	DH 2B 3B SS C RF CF 1B
Old Kent Park West Michigan 1, Wisco Keith Stewart Luis Figueroa Ramon Vazquez Cirilo Cruz Jr. Matt Sachse Jason Regan Adonis Harrison Carlos Maldonado Claudio Liverziani	CF 3B SS 1B RF DH 2B C LF SP	Pohlman Field Wisconsin 6, Beloit Jamal Strong Chuck Lopez Joe Dusan Blake Bone Miguel Villilo Jamie Bubela Mark Carroll Bill Martinez Pedro Liriano	CF RF 1B DH 3B LF C SS 2B SP	Fox Cities Stadiun Wisconsin 3, Peor Oswaldo Navarro Asdrubal Cabrerra Yung Chi Chen Matt Tuiasosopo Rob Johnson Mike Wilson Brent Johnson Brandon Green David Hall	DH 2B 3B SS C RF CF 1B LF SP
Old Kent Park West Michigan 1, Wisco Keith Stewart Luis Figueroa Ramon Vazquez Cirilo Cruz Jr. Matt Sachse Jason Regan Adonis Harrison Carlos Maldonado Claudio Liverziani Joe Mays April 9, 1998: Fox Cities Stadium Wisconsin 3, Rockford Harvey Hargrove	CF 3B SS 1B RF DH 2B C LF SP	Pohlman Field Wisconsin 6, Beloit Jamal Strong Chuck Lopez Joe Dusan Blake Bone Miguel Villilo Jamie Bubela Mark Carroll Bill Martinez Pedro Liriano Rett Johnson April 4, 2002: Pohlman Field Wisconsin 3, Beloit Jeff Ellena	CF RF 1B DH 3B LF C SS 2B SP	Fox Cities Stadiun Wisconsin 3, Peor Oswaldo Navarro Asdrubal Cabrerra Yung Chi Chen Matt Tuiasosopo Rob Johnson Mike Wilson Brent Johnson Brandon Green David Hall Mark Lowe April 6, 2006: Fox Cities Stadiun Wisconsin 4, Peor Ron Garth	DH 2B 3B SS C RF CF 1B LF SP
Old Kent Park West Michigan 1, Wisco Keith Stewart Luis Figueroa Ramon Vazquez Cirilo Cruz Jr. Matt Sachse Jason Regan Adonis Harrison Carlos Maldonado Claudio Liverziani Joe Mays April 9, 1998: Fox Cities Stadium Wisconsin 3, Rockford	CF 3B SS 1B RF DH 2B C LF SP	Pohlman Field Wisconsin 6, Beloit Jamal Strong Chuck Lopez Joe Dusan Blake Bone Miguel Villilo Jamie Bubela Mark Carroll Bill Martinez Pedro Liriano Rett Johnson April 4, 2002: Pohlman Field Wisconsin 3, Beloit	CF RF 1B DH 3B LF C SS 2B SP	Fox Cities Stadiun Wisconsin 3, Peor Oswaldo Navarro Asdrubal Cabrerra Yung Chi Chen Matt Tuiasosopo Rob Johnson Mike Wilson Brent Johnson Brandon Green David Hall Mark Lowe April 6, 2006: Fox Cities Stadiun Wisconsin 4, Peor	DH 2B 3B SS C RF CF 1B LF SP
Old Kent Park West Michigan 1, Wisco Keith Stewart Luis Figueroa Ramon Vazquez Cirilo Cruz Jr. Matt Sachse Jason Regan Adonis Harrison Carlos Maldonado Claudio Liverziani Joe Mays April 9, 1998: Fox Cities Stadium Wisconsin 3, Rockford Harvey Hargrove Jermaine Clark Fernando Espino Claudio Liverziani	CF 3B SS 1B RF DH 2B C LF SP	Pohlman Field Wisconsin 6, Beloit Jamal Strong Chuck Lopez Joe Dusan Blake Bone Miguel Villilo Jamie Bubela Mark Carroll Bill Martinez Pedro Liriano Rett Johnson April 4, 2002: Pohlman Field Wisconsin 3, Beloit Jeff Ellena Miguel Villilo Shin Soo-Choo Greg Dobbs	CF RF 1B DH 3B LF C SS 2B SP	Fox Cities Stadiun Wisconsin 3, Peor Oswaldo Navarro Asdrubal Cabrerra Yung Chi Chen Matt Tuiasosopo Rob Johnson Mike Wilson Brent Johnson Brandon Green David Hall Mark Lowe April 6, 2006: Fox Cities Stadiun Wisconsin 4, Peor Ron Garth Robby Hudson Jeff Flaig JB Tucker	DH 2B 3B SS C RF CF 1B LF SP 3B DH 1B C
Old Kent Park West Michigan 1, Wisco Keith Stewart Luis Figueroa Ramon Vazquez Cirilo Cruz Jr. Matt Sachse Jason Regan Adonis Harrison Carlos Maldonado Claudio Liverziani Joe Mays April 9, 1998: Fox Cities Stadium Wisconsin 3, Rockford Harvey Hargrove Jermaine Clark Fernando Espino Claudio Liverziani Mike Marchiano	CF 3B SS 1B RF DH 2B C LF SP	Pohlman Field Wisconsin 6, Beloit Jamal Strong Chuck Lopez Joe Dusan Blake Bone Miguel Villilo Jamie Bubela Mark Carroll Bill Martinez Pedro Liriano Rett Johnson April 4, 2002: Pohlman Field Wisconsin 3, Beloit Jeff Ellena Miguel Villilo Shin Soo-Choo Greg Dobbs Chris Collins	CF RF 1B DH 3B LF C SS 2B SP	Fox Cities Stadiun Wisconsin 3, Peor Oswaldo Navarro Asdrubal Cabrerra Yung Chi Chen Matt Tuiasosopo Rob Johnson Mike Wilson Brent Johnson Brandon Green David Hall Mark Lowe April 6, 2006: Fox Cities Stadiun Wisconsin 4, Peor Ron Garth Robby Hudson Jeff Flaig JB Tucker Michael Saunders	DH 2B 3B SS C RF CF 1B LF SP
Old Kent Park West Michigan 1, Wisco Keith Stewart Luis Figueroa Ramon Vazquez Cirilo Cruz Jr. Matt Sachse Jason Regan Adonis Harrison Carlos Maldonado Claudio Liverziani Joe Mays April 9, 1998: Fox Cities Stadium Wisconsin 3, Rockford Harvey Hargrove Jermaine Clark Fernando Espino Claudio Liverziani Mike Marchiano Luis Figueroa Duan Johnson	CF 3B SS 1B RF DH 2B C LF SP	Pohlman Field Wisconsin 6, Beloit Jamal Strong Chuck Lopez Joe Dusan Blake Bone Miguel Villilo Jamie Bubela Mark Carroll Bill Martinez Pedro Liriano Rett Johnson April 4, 2002: Pohlman Field Wisconsin 3, Beloit Jeff Ellena Miguel Villilo Shin Soo-Choo Greg Dobbs Chris Collins Sean Peless Luis Oliveros	CF RF 1B DH 3B LF C SS 2B SP 2B LF RF 3B DH 1B C	Fox Cities Stadiun Wisconsin 3, Peor Oswaldo Navarro Asdrubal Cabrerra Yung Chi Chen Matt Tuiasosopo Rob Johnson Mike Wilson Brent Johnson Brandon Green David Hall Mark Lowe April 6, 2006: Fox Cities Stadiun Wisconsin 4, Peor Ron Garth Robby Hudson Jeff Flaig JB Tucker Michael Saunders Luis Valbuena Alex Gary	DH 2B 3B SS C RF CF 1B LF SP 3B DH 1B C RF 2B CF
Old Kent Park West Michigan 1, Wisco Keith Stewart Luis Figueroa Ramon Vazquez Cirilo Cruz Jr. Matt Sachse Jason Regan Adonis Harrison Carlos Maldonado Claudio Liverziani Joe Mays April 9, 1998: Fox Cities Stadium Wisconsin 3, Rockford Harvey Hargrove Jermaine Clark Fernando Espino Claudio Liverziani Mike Marchiano Luis Figueroa	CF 3B SS 1B RF DH 2B C LF SP	Pohlman Field Wisconsin 6, Beloit Jamal Strong Chuck Lopez Joe Dusan Blake Bone Miguel Villilo Jamie Bubela Mark Carroll Bill Martinez Pedro Liriano Rett Johnson April 4, 2002: Pohlman Field Wisconsin 3, Beloit Jeff Ellena Miguel Villilo Shin Soo-Choo Greg Dobbs Chris Collins Sean Peless	CF RF 1B DH 3B LF C SS 2B SP 2B LF RF 3B DH 1B	Fox Cities Stadiun Wisconsin 3, Peor Oswaldo Navarro Asdrubal Cabrerra Yung Chi Chen Matt Tuiasosopo Rob Johnson Mike Wilson Brent Johnson Brandon Green David Hall Mark Lowe April 6, 2006: Fox Cities Stadiun Wisconsin 4, Peor Ron Garth Robby Hudson Jeff Flaig JB Tucker Michael Saunders Luis Valbuena	DH 2B 3B SS C RF CF 1B LF SP 3B DH 1B C RF 2B

April 5, 2007: Time Warner Cable Peoria 9, Wisconsin Gavin Dickey Carlos Triunfel Greg Halman Gerardo Avila Alex Liddi Kuo Hui Lo Kalian Sams Jair Fernandez Luis Nunez Ricky Orta		April 7, 2011: Time Warner Cable Wisconsin 9, Kane Cou Nick Shaw Reggie Keen Cody Hawn Jason Rogers Mike Walker Robbie Garvey Tyler Roberts Carlos George Franklin Romero Jr Austin Ross		April 9, 2015: Community Field Burlington 9, Wiscon Monte Harrison Gregory Munoz Brandon Diaz Jose Pena David Denson Jake Gatewood Tucker Neuhaus Elvis Rubio Greg McCall Victor Diaz	osin 3 CF 2B LF DH 1B SS 3B RF C
April 4, 2008: John O'Donnell Stac Quad Cities 4, Wisco Daniel Carroll Gavin Dickey Ron Garth Joe Dunigan Alex Liddi Eddy Hernandez Juan Diaz Gerardo Avila Korey Feiner Nathan Adcock		April 5, 2012: Time Warner Cable Cedar Rapids 7, Wiscor Chadwin Stang Carlos George Jason Rogers Ben McMahan Greg Hopkins Rafael Neda Brandon Macias Yadiel Rivera John Dishon Matt Miller		April 7, 2016: Pohlman Field Beloit 2, Wisconsin Troy Stokes, Jr. Monte Harrison Isan Diaz Max McDowell Tucker Neuhaus Jake Gatewood Alan Sharkey Sthervin Matos Carlos Belonis Jake Drossner	LF CF SS C 2B 3B 1B DH RF SP
April 9, 2009: Time Warner Cable Wisconsin 2, Quad C Cutter Dykstra Michael Marseco Brett Lawrie Erik Komatsu Brock Kjeldgaard Michael Vass John Delaney Shawn McCraw Erik Miller Cody Scarpetta		April 4, 2013: Dozer Park Wisconsin 5, Peoria 4 Tyrone Taylor Orlando Arcia Mitch Haniger Parker Berberet Clint Coulter Mike Garza Chris McFarland Jose Sermo Michael Reed Tyler Wagner	C(11) CF SS RF DH C 1B 2B 3B LF SP	April 6, 2017: Modern Woodmen Quad Cities 3. Wisco Trever Morrison Monte Harrison Tucker Neuhaus Ronnie Gideon Mario Feliciano Joantgel Segovia Gilbert Lara Jose Cuas Demi Orimoloye Zack Brown	
April 9, 2010: Time Warner Cable Wisconsin 3, Kane Cor D'Vontrey Richardsor Scooter Gennett Khris Davis Cameron Garfield Chris Dennis Sean Halton Joey Paciorek Carlos George Franklin Romero Jeff Suppan	ınty 2	April 3, 2014: Neuroscience Group I Peoria 8, Wisconsin 4 Omar Garcia Chris McFarland David Denson Michael Ratterree Taylor Brennan Clint Coulter Jose Pena Rafael Neda Angel Ortega Taylor Williams		April 5, 2018 Pohlman Field Beloit 4, Wisconsin Trever Morrison Tristen Lutz KJ Harrison Demi Orimoloye Pat McInerney Gilbert Lara Joantgel Segovia Payton Henry Franly Mallen Bowden Francis	3 (11) SS CF DH RF 1B 3B LF C 2B SP

YEAR-BY-YEAR TEAM LEADER UPDATES

BATTING LEADERS

	DEK2						
Jason Cook David Ortiz Adonis Harrison Jermaine Clark Bo Robinson Chris Snelling John Castellano Shin-soo Choo Gary Harris Adam Jones Brent Johnson Ron Garth Kuo Hui Lo Edilio Colina Corey Kemp Cutter Dykstra Cody Hawn Brandon Macias Michael Reed Clint Coulter Tucker Neuhaus Max McDowell Mario Feliciano Gilbert Lara	269 329 318 329 305 334 302 284 267 310 275 278 288 291 288 291 288 291 294 288 286 287 294 286 287 275 275 275 275 275 275 275 275 275 27	1995 1996 1997 1998 2000 2001 2002 2003 2004 2005 2006 2007 2008 2010 2011 2012 2013 2014 2015 2016 2017 2018	Jason Cook David Ortiz Luis Figueroa Jermaine Clark Bo Robinson Shawn McCorkle Jamie Bubela Shin-soo Choo Gary Harris Adam Jones Yung Chi Chen Ron Garth Kuo Hul Lo Edilio Collina Brook Kyletdgaard Shick Genemett Nick Genemett Sick Hold Collina Brandon Macias Tyrone Taylor Clint Coulter Elvis Rubio Isan Diaz Mario Feliciano Tristen Lutz	109 156 138 145 164 125 161 127 149 136 147 111 103 123 118 149 121 135 135 131 123 109 134 101 109	1995 1996 1997 1998 1999 2000 2001 2002 2003 2004 2005 2006 2007 2008 2010 2011 2012 2013 2014 2015 2016 2017 2018	Shane Monahan Joe Mathis Mike Burrows Jermaine Clark P. Williams & Haynes Chris Snelling Jamie Bubela Shin-soo Choo Gary Harris Chris Cotton Wing Chi Chen Michael Saunders Kue Hui Lo Denny Almonte Denny Almonte Denny Almonte Denny Almonte Michael Ratterree Mathis & Weyer Luis Alwarseo & Richardson Reggie Keen Ben McMahan Michael Ratterree Matos & Meyer Luis Alwiles Aguilar, Cuas, Orimoloye Zach Clark	6888 3 555287117877888711 13 55648
Runs Villalobos & Towner David Ortiz Ramon Vazquez Jermaine Clark Bo Robinson Ariel Durango Jamie Bubel Shin-soo Choo Gary Harris Jones & Womack Mike Wilson Robbie Hudson Kuo Hui Lo Edilio Colina Brock Kjeldgaard Stock Beennett Nobel Gennett Nobel Gennet	64 89 79 81 101 80 66 69 69 76 80 76 65 65 87 80 85 69 91 91 71 57 63	Year 1996 1997 1998 1999 2000 2001 2002 2003 2004 2005 2006 2007 2008 2009 2011 2011 2012 2013 2014 2015 2016 2017 2018	Doubles James Clifford Karl Thompson Luis Figueroa Greg Connors Bo Robinson Justin Leone John Castellano Choo & Collins Jon Nelson Bryan LaHair Wilson & Naverro Jeff Flaig Alex Liddi Joe Dunigan Corey Kemp Socoler Gennett Gorey Kemp Socoler Gennett Brandon Macias Tyrone Taylor Michael Ratterree Elvis Rubio Isan Diaz Ronnie Gideon Tristen Lutz	26 36 27 31 50 32 34 24 38 24 29 24 28 31 31 31 39 24 35 22 22 33 37 74 26 63	Year 1996 1996 1997 1998 1999 2000 2001 2002 2003 2004 2005 2006 2007 2010 2011 2012 2013 2014 2015 2016 2017 2018	Home Runs James Ciliford David Ortiz Burrows & Zachmann H. Hargrove & Silvestre Justin Leone John Castellano Sean Peless Matt Hagen Wladmir Balenten Mike Wilson Ron Garth Carlos Peguero Joe Dunigam Brock Kjeldgaard Kints Davis Mick Raminez Wick Raminez Victor Roache Cilint Coulter Sihervin Matos Isan Diaz Ronnie Gideon Tristen Lutz	10 18 12 15 18 14 12 21 15 10 9 14 20 22 15 16 22 22 8 21 13
Wins Chris Beck Brent Iddon Julio Ayala Pineiro & Meche Melqui Torres JJ Putz Kevin Olore Juan Doñe Bobby Livingston Feierabend/Moorhead Aaron Jensen Allen & Escalona Steven Richard Michael Pineda Daniel Meadows Lasker/Odorizzi Jimmy Nelson Miller/Goforth Tyler Wagner T. Williams/Astin Luke Curtis Scott Grist/Jordan Yama Thomas Jankins Nelson Hernandez	12 11 11 18 13 12 13 9 15 9 10 7 7 7 8 13 7 8	Year 1996 1996 1997 1998 1999 2000 2001 2002 2003 2004 2005 2006 2010 2011 2012 2013 2014 2015 2016 2017 2018	Games John Daniels Brent Iddon Jeromy Palki Leslie Brea Clint Chrysler Aquilino Lopez John Butler Lanny Patten Bryan Heaston Mike Hrynio Eric O'Flaherty Edgar Guaramato Justin Souza Ryan Moorer Brandon Ritchie Jon Pokorny Holle/Garman David Goforth Taylor Wall Razo/Martin Luke Curtis Nate Griep Daniel Brown Robbie Hitt	39 50 444 49 51 39 40 39 41 54 54 45 54 44 48 46 41 28 33 28 40 49 37 39	Year 1995 1996 1997 1998 1999 2000 2001 2002 2003 2004 2005 2006 2007 2008 2009 2010 2011 2012 2013 2014 2015 2016 2017 2018	Strikeouts Ken Cloude Damaso Marte Brian Fuentes Gil Meche Josue Malos Craig Anderson Clint Nageotte Juan Doñe TA Fulmer Brandon Moorhead Aaron Jensen Jose Escalona Anthony Varvaro Michael Pineda Wily Peralla Jake Odorizzi Jimmy Nelson Chad Pierce Tyler Wagner Preston Gainey Angel Ventura Jordan Yamamoto Thomas Jankins Dylan File	140 115 153 168 136 131 187 141 130 163 87 112 128 118 135 120 115 116 113 126 111 114
ERA* Derek Bieniasz Damaso Marte Brian Fuentes Ryan Anderson Melqui Torres Rafael Soriano Clint Nageotte Juan Doñe TA Fulmer Tom Oldham Jason Snyder Jose Escalona Kyle Parker Michael Pineda Daniel Meadows Jake Odorizzi Jimmy Nelson Chad Pierce Tyler Wagner Tristan Archer Angel Ventura Jordan Yamamoto Thomas Jankins Christian Taugner	3.13 4.49 3.62 3.23 4.51 2.87 3.13 3.94 2.58 2.93 4.82 4.06 3.46 1.95 4.01 3.43 4.34 4.31 3.47 3.21 3.21 3.49 3.62 3.62 3.62 3.49	Year 1996 1996 1997 1998 1999 2000 2001 2002 2003 2004 2005 2006 2007 2010 2011 2012 2013 2014 2015 2016 2017 2018	Starts Bieniasz & Smith Roy Smith Justin Kaye B. Parker & Meche Melqui Torres Craig Anderson Kevin Olore Juan Doñe Fulmer & Sandoval Acosta & Feierabend Aaron Jensen Paul Fagan Anthony Varvaro Edward Paredes Trey Watten Bucci/Odorizzi Jimmy Nelson David Goforth Tyler Wagner Preston Gainey Kodi Medeiros Jordan Yamamoto Thomas Jankins Nelson Hernandez	27 27 26 26 27 26 27 26 27 26 27 28 21 24 24 24 22 25 28 25 28 25 28 21 21 24 24 24 28 28 28 29 20 20 20 20 20 20 20 20 20 20 20 20 20	Year 1996 1996 1997 1998 1999 2000 2001 2002 2003 2004 2005 2006 2007 2010 2011 2012 2013 2014 2015 2016 2017 2018	Saves John Thompson Aaron Scheffer Brian Fitzgerald Lesile Brea Clint Chrysler Aquilino Lopez Chad Wiles Lanny Patten Bryan Heaston Brian Stitt Eric O'Flaherty Brian Kappel Andy Barb Harmon/Dunbar Jim Henderson Jon Pokorny Greg Holle Seth Harvey Taylor Wall Tristan Archer Luke Curtis Nate Griep Daniel Brown Rodrigo Beniot	19 14 10 12 8 17 17 19 8 6 17 17 19 13 7 5 7 23 6
	AVG* Jason Cook David Ortiz Jason Cook David Ortiz Adonis Harrison Jermaine Clark Bo Robinson Chris Snelling John Castlelano Shin-soo Choo Gary Harris Adam Jones Brent Johnson Ron Garth Kuo Hui Lo Edilio Colina Corey Kemp Cutter Dykstra Cody Hawn Brandon Macias Michael Reed Clint Coulter Tucker Neuhaus Max McDowell Mano Feliciano Gilbert Lara Villalobos & Towner David Ortiz Rumon Vazquez Jermaine Clark Bo Robinson Ariel Durango Jamie Bubel Shin-soo Choo Gary Harris Jones & Womack Mike Wilson Robie Hudson Kuo Hui Lo Edilio Colina Edilio Colina Brock Kjeldgard Scooter Gennett Nick Snaw Chadwin Stang Tiome Taylor Tiome Taylor Tiome Taylor Scooter Gennett Nick Snaw Chadwin Stang Tiome Taylor Tiome Tayl	Jason Cook 269 David Ortiz 329 Adonis Harrison 318 Jermaine Clark 324 Bo Robinson 329 Chris Snelling 305 John Castellano 334 Shin-soo Choo 302 Gary Harris 284 Adam Jones 267 Brent Johnson 310 Ron Garth 275 Kuo Hui Lo 288 Edillio Colina 291 Corey Kemp 282 Cutter Dykstra 312 Corey Kemp 282 Cutter Dykstra 312 Corey Kemp 282 Cutter Oykstra 312 Corey Kemp 384 Corey Kemp 385 Corey Kemp 384 Corey Kemp 385 Corey	Aug	Jason Cook 269	Voca	Ave. Ave.	Jasen Cook

ALL-TIME TOP TEN

Wisconsin Timber Rattlers Single Season Leaders (Pitching)

WINS			COMPLETE GAN			STRIKEOUTS		
Bobby Livingston	15	2003	TA Fulmer	5	2003	Clint Nageotte	187	2001
Kevin Olore	13	2001	Ken Cloude	4	1995	Gil Meche	168	1998
Melqui Torres	13	1999	Derek Bieniasz	4	1995	Brandon Moorhead		2004
Daniel Meadows	13	2009	Paul Fagan	3	2006	Kevin Olore	158	2001
JJ Putz	12	2000	Juan Doñe	3	2002	Brian Fuentes	153	1997
Chris Beck	12	1995	JJ Putz	3	2000	Jordan Yamamoto	152	2016
Juan Sandoval	11	2003	Melqui Torres	3	1999	Ryan Anderson	152	1998
Clint Nageotte	11	2001	Neal Longo	3	1999	Joel Pineiro	152	1998
Julio Ayala	11	1997	Greg Wooten	3	1996	Juan Doñe	141	2002
Brent Iddon	11	1996	Kevin Gryboski	3	1996	Ken Cloude	140	1995
Derek Bieniasz	11	1995						
			SHUTOUTS			WINNING PCT.		
LOSSES			Rett Johnson	2	2001	- ,	1.000	2005
Paul Fagan	14	2006	JJ Putz	2	2000	Chris Mears	.909	1999
Nibaldo Acosta	14	2004	Melqui Torres	2	1999	Greg Wooten	.875	1996
Roy Smith	14	1995	Derek Bieniasz	2	1995	Aquilino Lopez	.857	2000
Trey Watten	14	2009	Chris Beck	2	1995	Julio Ayala	.786	1997
Juan Doñe	13	2002	Several Pitchers	1		Jeff Perez	.778	2002
Roy Smith	13	1996				Kevin Olore	.765	2001
Aaron Jensen	13	2005	SAVES			Mariano Santana	.727	1995
Jose Escalona	12	2006	Nate Griep	23	2016	Enmanuel Santana	.700	1999
Justin Kaye	12	1997	Greg Holle	19	2011	Bobby Livingston	.682	2003
			John Thompson	19	1995			
ERA (MIN. 112 IP)		Jon Pokorny	17	2010	HOME RUNS ALLO	OWE)
Michael Pineda	1.95	2008	Aquilino Lopez	17	2000	Aaron Jensen	21	2005
TA Fulmer	2.58	2003	Chad Wiles	17	2001	Josue Matos	19	1999
Bobby Livingston	2.73	2003	Jim Henderson	17	2009	Eric Semmelhack	18	2013
Rafael Soriano	2.87	2000	Brian Stitt	16	2004	Jason Mackintosh	18	2004
Tom Oldham	2.93	2004	Aaron Scheffer	14	1996	Jordan Desguin	17	2017
Cesar Jimenez	2.94	2003	Eric O'Flaherty	13	2005	Ryan Feierabend	17	2004
Angel Ventura	3.09	2015				David Goforth	16	2012
Clint Nageotte	3.13	2001	INNINGS PITCH	ED		Dylan File	15	2018
Derek Bieniasz	3.13	1995	Bobby Livingston	178.0	2003	Tom Oldham	15	2004
			Derek Bieniasz	175.1	1995	Eric Arnett	14	2010
GAMES			Melqui Torres	171.2	1999	Nibaldo Acosta	14	2004
Edgar Guaramato	54	2006	TA Fulmer	167.2	2003	Kevin Olore	14	2001
Mike Hrynio	54	2004	Paul Fagan	165.2	2006	Martin Weymouth	14	1997
Clint Chrysler	51	1999	Juan Doñe	164.1	2002			
Brent Iddon	50	1996	Nibaldo Acosta	161.2	2004	WILD PITCHES		
Nate Griep	49	2016	Ryan Feierabend	161.0	2004	Justin Kaye	21	1997
Lesli Brea	49	1998	Ken Cloude	161.0	1995	Josh Van Hoff	20	1996
Justin Souza	49	2007	Juan Sandoval	157.1	2003	Evan Frederickson	20	2009
Joe Kantakevich	48	2007	Erik Grunwald	157.1	2001	Angel Ventura	19	2015
Brandon Ritchie	48	2009				Devin Williams	18	2015
Jon Pokorny	46	2010	WALKS (Fewest	-MIN 11	2 IP)	Maverick Lasker	18	2010
•			Dylan File	28	2018	Carlos Herrera	17	2018
GAMES STARTE	D		Bobby Livingston	28	2003	Ruben Flores	17	2006
Nelson Hernande	ez 28	2018	Tom Oldham	30	2004	Justin Dunning	17	1999
David Goforth	28	2012	Jordan Yamamoto	o 31	2016	Anthony Varvaro	16	2008
Paul Fagan	28	2006	Thomas Jankins	32	2017	Ivan Blanco	16	2005
TA Fulmer	27	2003	Michael Pineda	35	2008	Aaron Scheffer	16	1996
Juan Sandoval	27	2003	Barrett Astin	36	2014			
Kevin Olore	27	2001	Cha Seung Baek	36	2000			
Melqui Torres	27	1999	TA Fulmer	37	2003			
Roy Smith	27	1996	Matt Miller	38	2012			
Derek Bieniasz	27	1995	Juan Ramirez	38	2008			
Roy Smith	27	1995						

ALL-TIME TOP TEN


Wisconsin Timber Rattlers Single Season Leaders (Hitting)

BATTING AVERAGE		TOTAL BASES			WALKS		
John Castellano .334		Bo Robinson	259	1999	Bo Robinson	108	1999
Bo Robinson .329	1999	Juan Silvestre	259	1999	Taylor Brennan	87	2014
Pedro Liriano .326	2001	David Ortiz	248	1996	Shawn McCorkle	87	2000
Jermaine Clark .324		Isan Diaz	238	2016	Nick Shaw	80	2011
David Arias .322		Jon Nelson	232	2003	Luis Vazquez	78	1997
Adonis Harrison .318		Jamie Bubela	230	2001	TJ Mittelstaedt	76	2011
		Khris Davis	228	2010	Michael Ratterree	75	2014
Luis Tinoco .313		Chris Dennis	226	2010	Ramon Valera	75	1999
Cutter Dykstra .312		Clint Coulter	223	2014	Clint Coulter	73	2014
Brent Johnson .310		Scooter Gennett	223	2010	Isan Diaz	72	2014
Scooter Gennett .309	2010	Brock Kjeldgaard	216	2009			
		, 3			TJ Bohn	70	2003
GAMES		DOUBLES			OTDIVEOUTO		
Bo Robinson 138	1999	Bo Robinson	50	1999	STRIKEOUTS	470	0000
Juan Silvestre 137	1999	Scooter Gennett	39	2010	Brock Kjeldgaard	172	2009
Isan Diaz 135		Jon Nelson	38	2003	Jon Nelson	168	2003
Jon Nelson 134		Karl Thompson	37	1996	Zach Clark	166	2018
Brock Kjeldgaard 133		David Arias	36	1996	D'Vontrey Richardson		2010
		Chris Dennis	35	2010	Michael Ratterree	154	2014
D'Vontrey Richardson 132		Brandon Macias	35	2012	Denny Almonte	149	2008
Jamie Bubela 132		Isan Diaz	34	2016	Isan Diaz	148	2016
Luis Vazquez 131		Tristen Lutz	33	2018	KJ Harrison	147	2018
Adam Jones 130	2004	John Castellano	34	2001	Nick Ramirez	144	2012
Fernando Espino 130	1999	Juan Silvestre	34	1999	Chadwin Stang	144	2012
Shawn McCorkle 129	2000	Michael Ratterree	33	2014	Chris Dennis	143	2010
Matt Hagen 129		Tyrone Taylor	33	2013	Joe Dunigan	142	2008
David Arias 129		Tyrone Taylor	33	2010	Maximo Mendez	142	2008
Taylor Brennan 129		TRIPLES			Maximo Mendez	142	2000
Taylor Diefinan 129	2014	Michael Reed	13	2013	RUNS		
AT BATS		Jermaine Clark	13	1998		100	1000
	0000	Jamie Bubela	12	2001	Bo Robinson	100	1999
Jon Nelson 537		Chris Colton	11	2004	Jamie Bubela	96	2001
Juan Silvestre 534		Ben McMahan	11	2012	Michael Ratterree	91	2014
Jamie Bubela 530		Mike Garza	9	2012	Mike Wilson	90	2005
Gary Harris 525		Chadwin Stang	9	2013	David Ortiz	89	1996
D'Vontrey Richardson 522	2010	Josh Womack	9	2004	Scooter Gennett	87	2010
Adam Jones 510	2004	D'Vontrey Richards		2010	Khris Davis	86	2010
Isan Diaz 507	2016	Zach Clark	8	2018	Chadwin Stang	85	2012
Yung Chi Chen 503	2005	Michael Saunders	8	2006	Clint Coulter	84	2014
Bo Robinson 499	1999	Shin-soo Choo	8	2002	Brandon Macias	83	2012
Tyrone Taylor 485		Mike Burrows	8	1997			
David Ortiz 485		Joe Mathis	8	1995	RBI		
David Offiz 400	1000	Jose Duran	8	2009	Juan Silvestre	107	1999
HITS		JUSE Dulan	U	2003	Bo Robinson	102	1999
Bo Robinson 164	1999	HOME RUNS			David Ortiz	93	1996
		Clint Coulter	22	2014	Jon Nelson	91	2003
Jamie Bubela 161		Victor Roache	22	2013	Clint Coulter	89	2014
David Arias 156		Khris Davis	22	2010	Chris Dennis	87	2010
Juan Silvestre 154		Matt Hagen	21	2003	Mike Wilson	84	2005
Scooter Gennett 149	2010	Juan Silvestre	21	1999	John Castellano	81	2001
Gary Harris 149	2003	Brock Kjeldgaard	20	2009	Yung Chi Chen	80	2005
Yung Chi Chen 147	2005	Isan Diaz	20	2016	Isan Diaz	75	2016
Jermaine Clark 145	1998	Mike Wilson	19	2005	ISAII DIAZ	13	2010
Pedro Liriano 144	2001	Michael Ratterree	18	2014	ON BASE PCT.		
Jon Nelson 142		Chris Dennis	18	2010		440	4000
001111010011	2000	Justin Leone	18	2000	Bo Robinson	.446	1999
STOLEN BASES		David Ortiz	18	1996	Shin-soo Choo	.417	2002
Pedro Liriano 65	2001	David Offiz	10	1990	Cutter Dykstra	.416	2010
		SLUGGING PCT.			Shawn McCorkle	.412	2000
Ramon Valera 52		John Castellano	.536	2001	TJ Mittelstaedt	.410	2011
Ariel Durango 49		Clint Coulter	.520	2014	Justin Leone	.407	2000
Ramon Valera 42		Wladimir Balentien		2004	Brent Johnson	.406	2005
Reggie Keen 41		Bo Robinson	.519	1999	Luis Tinoco	.406	1996
Jermaine Clark 40		Justin Leone	.513	2000	Adonis Harrison	.403	1997
Demi Orimoloye 38	2017	David Ortiz	.513	1996	Jermaine Clark	.402	1998
Gary Harris 36	2003	Ben McMahan	.500	2012			
Jamal Strong 35	2001	Khris Davis	.499	2012			
Sin-Soo Choo 34		Chris Dennis	.497	2010			
Jamie Bubela 34		Shawn McCorkle	.493	2000			
Kyle Towner 34		Chawii Woodikie	.400	2000			
	1000						



TIMBER RATTLERS ALL-TIME ROSTER

CLICK HERE



MILWAUKEE BREWERS



BREWERS TOP 30 PROSPECTS

As listed in the 2019 Baseball America Prospect Handbook

2 Corbin 3 Corey 4 Brice 7 5 Zack E	Furang	2B RHP OF SS RHP	Carolina, Biloxi Colorado Springs, Milwaukee Biloxi AZ Brewers, Helena
Corey Brice Zack E	Ray Furang Brown	OF SS	Biloxi AZ Brewers, Helena
4 Brice 7 Zack E	Furang Brown	SS	AZ Brewers, Helena
5 Zack E	Brown		· · · · · · · · · · · · · · · · · · ·
		RHP	
6 Maurio	cio Dubon		AZ Brewers, Biloxi
0 Madrid		SS/2B	Colorado Springs
7 Trister	n Lutz	OF	Wisconsin
8 Lucas	Erceg	3B	Biloxi
9 Joe Gr	ray	OF	AZ Brewers
10 Jacob	Nottingham	C	Colorado Springs, Milwaukee
11 Trey S	upak	RHP	Carolina, Biloxi
12 Paytor	n Henry	С	Wisconsin
13 Jake C	Satewood	1B	Biloxi
14 Bradei	n Webb	RHP	Carolina, Biloxi
15 Troy S	tokes, Jr.	OF	Biloxi
16 Aaron	Ashby	LHP	Helena, Wisconsin
17 Caden	Lemons	RHP	AZ Brewers, Helena
18 Adrian	Houser	RHP	Biloxi, Colorado Springs, Milwauke
19 Carlos	Rodriguez	OF	DSL Brewers, AZ Brewers
20 Marco	s Diplan	RHP	Carolina, Biloxi
21 Eduar	qi Fernandez	OF	DNP
22 Mario	Feliciano	С	AZ Brewers, Carolina
23 Micah	Bello	OF	AZ Brewers
24 Larry E	Ernesto	OF	DSL Brewers, AZ Brewers
25 Je'Vor	ı Ward	OF	Helena
26 Cody I	Ponce	RHP	Biloxi
27 Trent 0	Grisham	OF	Biloxi
28 Eduare	do Garcia	SS	DNP
29 Carlos	Herrera	RHP	Wisconsin
30 Chad	McClanahan	1B/3B	Helena, Wisconsin

2018 Milwaukee Brewers Organizational Win-Loss Records

Level	Team	League	W-L	Place*				
MLB	Milwaukee Brewers	National	96-67	1st**				
AAA	Colorado Springs Sky Sox	Pacific Coast	73-66	2nd				
AA	Biloxi Shuckers	Southern	81-59	1st***				
A-ADV	Carolina Mudcats	Carolina	65-73	3rd				
Α	Wisconsin Timber Rattlers	Midwest	68-71	7th				
Rookie	Helena Brewers	Pioneer	36-40	3rd				
Rookie	AZL Brewers	Arizona	22-33	5th				
Rookie	DSL Brewers	Dominican Summer	40-32	3rd				
*-Based or	*-Based on Overall Record							
**-Lost in I	**-Lost in NLCS							
***-Lost in	SLCS							

BREWERS FARM SYSTEM

Milwaukee Brewers

National League Central

Miller Park (2001)

One Brewers Way; Milwaukee, WI 53214

Phone: (414) 902-4500 • Fax: (414) 902-4053 • www.brewers.com

Owner: Mark Attanasio • General Manager: David Stearns



Pacific Coast League (AAA)

Nelson W. Wolff Municipal Stadium (1984)

5757 West US Highway 60; San Antonio, TX 78227 Phone: (210) 675-727 * www.samissions.com

Owner: Elmore Sports Group *President: Burl Yarbrough



Southern League (AA)

MGM Park (2015)

875 Beach Blvd; Biloxi, MS 39530

Phone: (228) 233-3465 • www.biloxishuckers.com Owner: Baseball Biloxi *President: Ken Young

Carolin Mudcats (3rd year)

Carolina League (Advanced-A) Five County Stadium (1991)

1501 NC Highway 39 * Zebulon, NC 27597

Phone: (919) 269-2287 • www.carolinamudcats.com

Owner: Milwaukee Brewers • VP & General Manager: Joe Kremer

Wisconsin Timber Rattlers (11th year)

Midwest League (Low-A)

Neuroscience Group Field at Fox Cities Stadium (1995)

2400 N Casaloma Drive; Appleton, WI 54913

Phone: (920) 733-4152 • Fax: (920) 733-8032 • www.timberrattlers.com

Owner: Appleton Baseball Club, LLC • President: Rob Zerjav

Rocky Mountain Vibes (1st year)

Pioneer League (Rookie) Security Service Field (1998)

4385 Tutt Boulevard, Colorado Springs, CO 80922 Phone: (719) 597-1449 • www.vibesbaseball.com

Owner: D.G. Elmore • General Manager: Paul Fetz

Arizona Brewers (19th year)

Arizona League (Rookie)

American Family Fields of Phoenix (1998) 3805 N. 53rd Avenue • Phoenix, AZ 85031

Phone: (623) 245-5600 • www.milb.com/arizona















2018 MILWAUKEE BREWERS DRAFT

Round	Name	Pos	B/T	Ht	Wt	DOB	Signed
1	Brice Turang	SS	L/R	6' 1"	165	11/21/1999	07/06/2018
2	Joe Gray	OF	R/R	6' 1"	195	03/12/2000	06/22/2018
CBB	Micah Bello	OF	R/R	5' 11"	165	07/21/2000	06/17/2018
4	Aaron Ashby	LHP	R/L	6' 1"	170	05/24/1998	06/15/2018
5	Justin Jarvis	RHP	R/R	6' 2"	168	02/20/2000	06/17/2018
6	Drew Rasmussen	RHP	R/R	6' 1"	225	07/27/1995	Unsigned
7	David Fry	С	R/R	6' 0"	195	11/20/1995	06/13/2018
8	Luis Gonzalez	RHP	R/R	6' 3"	175	05/06/1999	06/17/2018
9	Arbert Cipion	OF	R/R	6' 2"	186	05/09/2000	06/28/2018
10	J.T. Hintzen	RHP	R/R	6' 0"	185	06/01/1996	06/13/2018
11	Davis Daniel	RHP	R/R	6' 1"	180	06/11/1997	Unsigned
12	Korry Howell	SS	R/R	6' 2"	175	09/01/1998	07/06/2018
13	Reese Olson	RHP	R/R	6' 1"	160	07/31/1999	Unsigned
14	Elijah Cabell	OF	R/R	6' 2"	190	06/30/1999	Unsigned
15	Nick Trogrlic-Iverson	RHP	R/R	6' 1"	175	10/03/1997	Unsigned
16	Alec Barger	RHP	R/R	6' 3"	190	03/24/1998	Unsigned
17	Clayton Andrews	LHP	L/L	5' 6"	160	01/04/1997	06/16/2018
18	Scott Sunitsch	LHP	L/L	6' 1"	205	06/16/1996	06/13/2018
19	Peyton Zabel	RHP	R/R	6' 6"	220	01/23/2000	Unsigned
20	Joey Matulovich	RHP	R/R	6' 3"	195	07/06/1997	07/06/2018
21	Steven Hajjar	LHP	R/L	6' 5"	215	08/07/2000	Unsigned
22	Joe Baran	LHP	L/L	5' 10"	185	12/03/1996	Unsigned
23	Jared Platero	RHP	R/R	6' 3"	190	11/23/2000	Unsigned
24	Wade Beasley	RHP	R/R	6' 3"	210	12/14/1999	07/28/2018
25	Pablo Garabitos	LHP	L/L	6' 1"	170	07/30/2000	06/23/2018
26	Connor Sparks	RHP	R/R	6' 5"	215	10/06/2000	Unsigned
27	Brady Schanuel	RHP	R/R	6' 3"	180	02/21/1997	06/13/2018
28	Kekai Rios	С	R/R	5' 11"	200	06/06/1997	06/17/2018
29	Nander De Sedas	SS	S/R	6' 1"	180	07/25/1999	Unsigned
30	Basilio Pacheco	LHP	L/L	6' 0"	150	05/26/2000	Unsigned
31	Matt Dillard	LHP	L/L	6' 2"	185	09/03/1999	Unsigned
32	Jonathan Cuevas	UTL	R/R	6' 1"	195	11/20/2000	Unsigned
33	Brandon Hylton	1B	L/R	6' 7"	230	02/01/2000	Unsigned
34	Michael Mediavilla	LHP	L/L	6' 5"	225	08/14/1995	06/17/2018
35	Josh Watson	OF	S/R	5' 11"	205	09/10/1996	Unsigned
36	Brandon Williamson	LHP	L/L	6' 6"	210	04/02/1998	Unsigned
37	Franklin Hernandez	RHP	R/R	6' 0"	175	10/29/1995	Unsigned
38	Aidan Maldonado	RHP	R/R	6' 0"	170	05/27/2000	Unsigned
39	Caleb Marquez	С	R/R	6' 3"	240	12/22/1999	06/17/2018
40	Wes Clarke	С	R/R	6' 3"	200	10/13/1999	Unsigned

TIMBER RATTLERS INFO



MEDIA DIRECTORY

NEWSPAPER

Appleton Post Crescent

920-993-1000 FAX: 920-393-6710

Oshkosh Northwestern

920-426-6657

Green Bay Press Gazette

920-431-8413

RADIO

1280 WNAM (Flagship station)

920-230-0885



ESPN RADIO 1530 AM

Bob Hoffmaster, 800-416-8360 ext. 241

The Score 95.3 FM

BJ DeGroot, 920-831-5646

THE FAN 107.5 FM

The Rookie, 920-468-4100

TELEVISION

WFRV 5 (CBS)

Burke Griffin, 920-437-5411

WBAY 2 (ABC)

Chris Roth, 920-432-3331

WLUK 11 (FOX)

Josh Moser, 920-494-8711

WGBA 26 (NBC)

Charlie Sokaitis, 920-494-2626

MEDIA REGULATIONS

The Wisconsin Timber Rattlers always welcome media to cover games, events and news regarding the team. *Please review the following regarding media credential requests:*

<u>Credential Applications:</u> All members of the media interested in Timber Rattler press credentials are asked to submit a written request on official letterhead. Please email request to cmehring@timberrattlers.com.

<u>Season Credentials:</u> Season credentials will be issued only to those affiliated news gathering organizations who plan to cover the Timber Rattlers on a daily basis. Press passes are not transferable. Credentials must be visible at all times.

<u>Daily Credentials:</u> Daily credentials will be issued to those affiliate news gathering organizations that do not qualify for season credentials. Any organization that anticipates the need for daily credentials must have a letter on file with the Timber Rattlers Media Relations department. Requests must be made before noon for the night games and by 9 a.m. the morning of an afternoon game. Daily credentials are subject to the same restrictions as season credentials and any violation will result in revocation of the credential. Press Credentials will be accepted as parking passes.

Press Will Call: Credentials may be picked up at the Will Call window. Will Call is open two hours prior to game.

<u>Television Crews:</u> Space for filming game highlights is limited. Please check with a member of the Timber Rattlers Media Relations department for your designated space prior to the game. Television photographers are allowed access to the media pits, but not the playing field, during games.

<u>Field:</u> Only credential-holding members of the media will be allowed on the field. All media must clear the field 30 minutes prior to the start of the game.

<u>Dugout:</u> Photographers are allowed in the dugout camera area, but are not permitted into the team's side of the dugout.

<u>Press Box:</u> The press box is located on the concourse level behind home plate. No spouses, guests, or children of media members are allowed in the press box due to space limitations. Please check with a member of the Timber Rattlers Media Relations Department for your designated space.

<u>Stats and Information:</u> Game notes and statistics are available in the press box approximately one hour before game time. Anyone needing information earlier should contact the Timber Rattlers Media Relations department.

Interviews(Pre-game): Please contact the Timber Rattlers Media Relations department for specific interview requests. The sooner we are notified of your request the more likely the chance of filling the request. All other interviews may take place in the dugout or in the stadium during the first 30 minutes of the visitor's batting practice as well as shortly after the game.

<u>Interviews (Post-game):</u> The Timber Rattlers clubhouse will be open to the press approximately 10 minutes after the end of the game. Please make your way to the clubhouse 10 minutes after the game has ended. Post-game interviews may be conducted in the clubhouse or the batting cage area.

<u>Batting Practice</u>: Members of the media are welcome to attend batting practice but may not interview the players during practice. Media must stay in stands or foul territory to avoid possible injury.

<u>Autographs:</u> Autograph seeking by members of the media is prohibited at Neuroscience Group Field in the Fox Cities Stadium. Violation of this policy will result in revocation of credentials

For more information regarding policies or questions about interviews, photos, statistical information, credential requests, news releases, etc., contact:

Chris Mehring (cmehring@timberrattlers.com) at 920-733-4152 x229.





1.5-2 inches the average incision size

just slightly longer than a standard paper clip

Minimally Invasive SPINE SURGERY

Smaller Incision
Less Pain
Faster Recovery

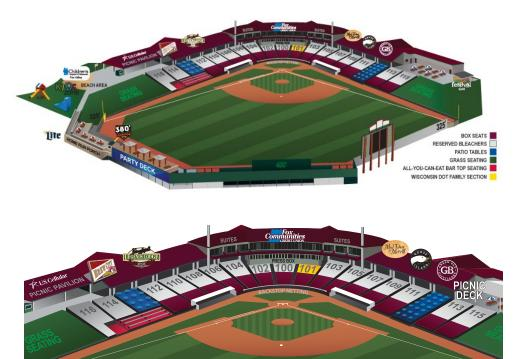
QUICKER RETURN TO WORK AND YOUR LIFE

Neenah | Appleton | Berlin | De Pere | Fond du Lac | Green Bay Marinette | New London | Oshkosh | Shawano | Sturgeon Bay | Waupaca



neurosciencegroup.com/miss | 800.201.1194 (1) (6)

NEUROSCIENCE GROUP FIELD AT FOX CITIES STADIUM



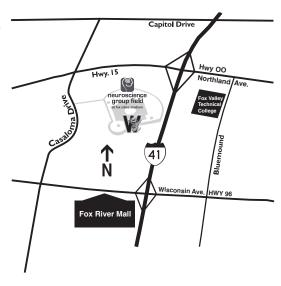
DRIVING DIRECTIONS

FROM THE NORTH (Green Bay):

Hwy 41 south. Exit 139 west onto Northland Ave / Hwy 15. Turn right onto Hwy 15. Turn left on north Casaloma Drive. Stadium on left.

FROM THE SOUTH (Milwaukee):

Hwy 41 north. Exit 139 west onto Northland Ave / Hwy 15. Turn left onto Hwy 15. Turn left on north Casaloma Drive. Stadium on left.



FIELD & GAME INFO

FIELD DIMENSIONS

Left Field	325'
Left Center	385'
Center Field	400'
Right Center	405'
Right Field	325'

Seating Capacity: 5,900 **2018 Attendance:** 230,326

Year Built: 1995

Owned by: Fox Cities Amateur Sports Authority

Outfield turf: Kentucky Bluegrass

Infield Skin: Calcined Clay

Head Groundskeeper: Kyle Slaton

BATTING PRACTICE & INFIELD TIMES								
Game Times	12:05 PM	1:05 PM	4:05 PM	5:05 PM	6:35 PM	7:05 PM		
Home Infield	9:15 - 9:30	10:15 - 10:30	1:00-1:15	2:00 - 2:15	3:30 - 3:45	4:00 - 4:15		
Home BP	9:30 - 10:15	10:30 - 11:15	1:15-2:00	2:15 - 3:00	3:45 - 4:30	4:15 - 5:00		
Visitors BP	10:15 - 11:00	11:15 - 12:00	2:00-2:45	3:00 - 3:45	4:30 - 5:15	5:00 - 5:45		
Visitors Infield	11:00 - 11:15	12:00 - 12:15	2:45-3:00	3:45 - 4:00	5:15 - 5:30	5:45 - 6:00		
Grounds Crew	11:15 - 11:45	12:15 - 12:45	3:00-3:30	4:00 - 4:30	5:30 - 6:00	6:00 - 6:30		

TICKET PRICES

Patio Table \$80.00
Party Deck \$35.00
All-You-Can-Eat Bar Top Seating \$30.00
Club Level: \$21.00
Box \$15.00
Reserved \$12.00

Grass \$9.00

GROUND RULES

<u>DUGOUT</u> - The protective netting and railing is live. If a player falls into the dugout while attempting to make the play, the play is dead. If the ball goes into the dugout, the play is dead. If a ball caroms off the concrete facing of the dugout, the play is dead.

MEDIA PITS - If a player falls into one of the media pits while attempting to make a play, the play is dead. If the ball goes into either media pit, the play is dead. If the ball caroms off the concrete facing of the media pits, the play is dead.

BACKSTOP NET - There is no break in the net. The net is in play.

RAILINGS - Railings along first and third base lines are in play.

TARP - No Elevation. Player must catch ball with two feet on ground. If a fair ball bounces off tarp onto playing surface, it is in play. If a ball lodges in the tarp, it is dead.

OUTFIELD - Any batted ball that clears the fence or hits the scoreboard is a home run. If a ball becomes lodged under padded wall signs, it is dead.

<u>OUTFIELD LIGHT TOWERS</u> - A batted ball that hits a light tower beyond the outfield fence on the fly is a home run. A batted ball that hits a sign hanging on a light tower beyond the outfield fence on the fly is a home run.

CENTERFIELD - The centerfield wall is 16' high. The green batter's eye tarp is set beyond the wall and is not part of the wall. A batted ball must only clear the 16' high wall to be home run.



FRONT OFFICE STAFF



ROB ZERJAV
President
& General Manager



AARON HAHN Vice President & Assistant General Manager



MARY ROBINSON Office Manager



JAY GRUSZNSKI Merchandise Director Official Scorer



ERIC DRESANG Controller



BROOKE BREFCZYNSKI Accounting & Human Resources Manager



SAM CONNELL Director of Tickets



LANCE KAYS
Manager of Ticket Operations
& Season Sales



KYLE FARGEN Group Sales Representative



JARED JIRSCHELE Group Sales Representative



CHRIS MEHRING
Director of Media
Relations
& Radio Announcer



RYAN CUNNIFF Director of Corporate Partnerships



SETH MERRILL Corporate Marketing Manager



HILARY BAUER
Director of Marketing &
Assistant General Manager



ANN LINDEMAN Creative Director



NICK GUENTHER Graphic Designer



JAKE JIRSCHELE Entertainment Coordinator



JERRED DRAKE Production Manager



DAYNA BAITINGER
Director of Community
Relations



RYAN "POOBY"
GROSSMAN
Director of Food & Beverage



CHRIS PRENTICE
Assistant Director
of Food & Beverage



KIM MCCGOWND Banquet Manager



Executive Chef



Executive Sous Chef



SCOTT HOELZEL Director of Security



JUSTIN PETERSON Stadium Operations Managers



KYLE SLATON Director of Grounds

Mason Kubly Clubhouse Manager

SUPPORTING INTERNS TICKETS: Nate Eminger

TICKETS: Nate Eminger
TICKETS: Trevor Wetzel
TEAM STORE: Brandon Fourcade
STADIUM OPERATIONS: Evan Philibeck
FOOD & BEVERAGE: Sam Schwenn
COMMUNITY RELATIONS: Justin Scoville
VIDEO PRODUCTION: Nick Wiesman

BOARD OF DIRECTORS APPLETON BASEBALL CLUB, LLC

JIM BRITT CHAIRMAN

PAM SEIDL VICE-CHAIR

TOM LEHR Treasurer

PATRICK BREEN SECRETARY

HOLLY BRENNER

KIP GOEBEL

BRUCE KORNAUS

SCOTT SHERWOOD

BOYD SEIDLER

WAYNE LUCK

PAUL WITTMAN

DR. TOM ZOCH



6:35

DAILY PROMOTIONS

MONDAY: QDOBA Q'MONDAY W/ NASH FM 99.5 & 104.9 Purchase any Qdoba entrée on a Monday game day at any Appleton, Neenah or Oshkosh location and receive a free Monday game ticket.

TUESDAY: BAKER TILLY BUSINESS PERSONS SPECIAL WITH 103.9 WVBO & 1280AM WNAM Business persons (presenting their business card) & millitary with ID receive a box seat ticket, beverage and brat or hot dog for just \$17.

WEDNESDAY: BANG FOR YOUR BUCK WITH WNCY Y100 Enjoy Cher-Make hot dogs & 16oz sodas for \$1, 16oz domestic beers for \$2. A lucky fan will go home with two charter airfare tickets courtesy of Funjet

THURSDAY: CRAFT BREWS & BRATS PRESENTED BY FOX RIVER BREWING CO. WITH 105.7 WAPL Enjoy 12oz craft

FRIDAY: ARTY'S OLD FASHIONED FRIDAYS WITH 101.1 WIXX Enjoy Arty's Old Fashioned Drinks for \$3. Kids Run the Bases post-game presented by Menasha Corporation. Fox 11 Fireworks begin Friday, May 31st.

SATURDAY: NORTH SHORE BANK FAMILY NIGHT WITH 101.1 WIXX Kids Run the Bases post-game presented by Meijer. Enjoy Tundraland Fireworks after the game beginning Saturday, June 1st.

SUNDAY: BREWERS SUNDAY W/ RASMUSSEN

COLLEGE WITH STAR 98.5 Play catch on field pre-game presented by Rasmussen College. Player autographs after the game sponsored by Tundraland. Brewers' themed Jerseys worn on field. Brewers' Fan Makeover. Brewers' ticket giveaway courtesy of AAA Travel.

WNAM $\overset{((\lambda))}{\lambda}$ Listen to all 140 games by tuning into 1280 AM

WAATCH ALL 70 HOME GAMES & SELECT AWAY GAMES ON







SILVER FOXES DEAL PRESENTED BY PRIMROSE: Any weekday day game, seniors (55 & older) receive a bucket hat, beverage and brat or hot dog for just \$17.

MIDWEST LEA

EASTERN DIVISION

GL - Great Lakes Loons (Dodgers) LC - Lake County Captains (Indians) LAN - Lansing Lugnuts (Blue Jays)

SB - South Bend Cubs (Cubs) WM - West Michigan Whitecaps (Tigers) WIS - Wisconsin Timber Rattlers (Brev

WESTERN DIVISION

BUR - Burlington Bees (Angels) CLI - Clinton LumberKings (Marlins)

CR - Cedar Rapids Kernels (Twins)

PEO - Peoria Chiefs (Cardinals)

QC - Quad Cities River Bandits (Astros)