

TABLE OF CONTENTS

Front Office	
Board of Directors	3
Dow Diamond	4
Seating & Parking	
Club Information	
Radio Broadcast	
Local Media	
Media Guidelines	
Midwest League	
Beloit Snappers	
Bowling Green Hot Rods	
Burlington Bees	
Cedar Rapids Kernels	
Clinton LumberKings	
Dayton Dragons	
Fort Wayne TinCaps	
Kane County Cougars	
Lake County Captains	
Lansing Lugnuts	
Peoria Chiefs	
Quad Cities River Bandits	
South Bend Cubs	
West Michigan Whitecaps	
Wisconsin Timber Rattlers	
Mileage Chart	
Coaching Staff	
2017 in Review	
Midwest League Standings & Leaders	3/
Midwest League Playoffs	
Loons Leaders	
Final Statistics	
Game-by-Game	
History	
All-Time Roster	
Yearly Timeline	
Franchise Firsts	
Single-Game Records	
Last Time the Loons	
Loons Notables	
All-Stars & Awards	
Career Records	
Single-Season Records	
Postseason	
Opening Day Lineups	
Previous Season Statistics	
Los Angeles Dodgers	
Minor League System	
Prospects	
2016 MLB Draft Selections	91
System Leaders	
Dow Diamond A-Z	

FRONT OFFICE

President	Scott Litle
Vice President - Baseball Operations & Gameday Experience	
Vice President - Business Development	
Vice President - CFO	
General Manager - Dow Diamond Events	
Assistant General Manager - Facility Operations	
Assistant General Manager - Marketing & Communication	
Assistant General Manager - Retail & Talent Acquisition	Ann Craig
Assistant General Manager - Ticket Sales	Inom Pepe
Director, Accounting	Jamie Start
Director, Creative Services	
Director, Food & Beverage	
Director, Gameday Experience & Community Outreach	James Canieilis
Director, Partnership Activation	I yier Kring
Director, Production	
Director, Production & Operations - ESPN 100.9-FM	,
Director, Sales - ESPN 100.9-FM Executive Assistant & MBF Grants	
Executive Chef	
Corporate Account Executive	
Head Groundskeeper	,
Manager, Accounting	,
Manager, Ticket Operations	
Manager, Business - ESPN 100.9-FM	
0, 0	, ,
Manager, Concessions	
Manager, Group Ticket Sales	
Manager, Programming/Play-by-Play - ESPN 100.9-FM Coordinator, Group Ticket Sales	
Administrative Support Assistant	
Play-by-Play Broadcaster	Citis vosters

For Loons staff contact information, visit Loons.com or call 989-837-BALL. Standard email addresses follow the format <1st initial><last name>@loons.com.

GAMEDAY PRESS BOX STAFF

PA Announcer	Jerry O'Donnell
Official Scorers	Steve Robb, Matt Jones, Drew Pieschke

FIFI D STAFE

FILLD STAFF	
Manager	John Shoemaker
Pitching Coach	Bobby Cuellar
Hitting Coach	Jair Fernandez
Coach	
Video Coordinator	
Performance Coach	
Athletic Trainer	Chris McNeelv
Clubhouse Manager	Johnny Dukes

BOARD OF DIRECTORS

William S. Stavropoulos	Chairman & CEO	
Paul Barbeau	President	
Michael B. Hayes	Vice President & Secretary	
Jenee Velasquez	Vice President & Assistant Secretar	
William C. Collins	Vice President & General Counsel	
William H. Weideman	Treasurer	
Gregory T. Grocholski	Controller	
Donald Bachand	Director	
Ellen E. Crane	Director	
Ron Fillmore	Director	
David E. Kepler	Director	
Diane Postler-Slattery	Director	
Robert Rathburn	Director	
Don Sheets	Director	

BILL STAVROPOULOS

William Stavropoulos, former CEO and chairman of the Dow Chemical Company, is president and founder of the Michigan Baseball Foundation and the Great Lakes Loons. He also serves as the chairman emeritus of the Board of Directors of the Dow Chemical Company, Midland, Michigan.

Director

Howard Ungerleider

His career with Dow spanned 39 years, serving in a variety of positions in Research, Marketing, and general management. He served as president and chief operating officer from 1993-1995; president and CEO from 1995-2000; chairman and CEO from 2002-2004; and chairman from 2000-2006. Stavropoulos was a member of the Board of Directors of Dow from July 1990 to March 2006.



Stavropoulos received many honors throughout his career including: 2010 named an Archon by His All Holiness Ecumen-

ical Patriarch; 2010 inducted into the Midland County Sports Hall of Fame as a "Professional Baseball Visionary, 2007 Northwood University Naegele Distinguished Community Service Award, induction into Junior Achievement of Central Michigan's Business Hall of Fame in 2005; Northwood University's 2004 Outstanding Business Leader Award; Institutional Investor magazine's award as one of the Best CEOs in America in the category of Chemicals/Commodity (1999, 2003, and 2004); 2003 Society of Plastic Engineers Annual Business Management Award; Société de Chimie Industrielle's 2001 Palladium Medal Award; 2001 Chemical Industry Medal Award from Society of Chemical Industry; The Man of the Year Award from the Hellenic American Chamber of Commerce in 2000; CEO of the Year Kavaler Award in 1999; honorary Doctor of Laws Degree from Northwood University in 1998; the Ellis Island Medal of Honor in 1998; The Man of the Year Award from Hellenic American Bankers Association in 1997; and The Man of the Year Award from the American Hellenic Education Progressive Association in 1995.

DOW DIAMOND



Dow Diamond is a state-of-the-art, 5,200 capacity baseball stadium, designed by HOK Sport (now known as Populous) and built by Three Rivers Corporation. The facility features 12 suites, two fireplaces and two outfield fire pits, approximately 20,000 square feet of enclosable event space, and a 31 ft. x 80 ft. Daktronics LED video board. In addition to Great Lakes Loons home games, Dow Diamond is a yearround facility designed to accommodate weddings and receptions, corporate trade shows, graduations, concerts, and various functions.

CONSTRUCTION PARTNERS

Architects: HOK Sport (now Populous) Contractors: Three Rivers Corporation

CONSTRUCTION FUN FACTS

830 tons of structural steel 6,300 cubic yards concrete 44,000 cubic yards of berm fill 190,000 queen size bricks

SEATING INFORMATION

5,200 total capacity 12 luxury suites 500 Northern Lights Pavilion 500 premium seats 50 handicap accessible seats

RETIRED NUMBERS

2, 42, 47

STADIUM DIMENSIONS

375' - Left Center Power Alley

373' - Right Center Power Alley

400' - Straight-Away Center

332' - Left Field Line

325' - Right Field Line 13.25' - Left Field Corner

9.5' - Right Field Corner

STADIUM FEATURES

2 outfield fire pits/stadium fireplaces Two-story team store Lou E.'s Lookout play area 31 ft. x 80 ft. Daktronics video board 2 3.5 ft. x 120 ft. ribbon scoreboards 43 closed-circuit TVs Solar panels to help power the stadium 24 total concession venues 12 ft. video wall Bar/music area down third base line

PARKING AT DOW DIAMOND

There are numerous parking options available when attending a Loons home game or special event at Dow Diamond. There are approximately 700 parking spaces on-site at Dow Diamond available for \$5 per space. All proceeds from parking benefit the Michigan Baseball Foundation. There are an additional 2,000+ spaces in the immediate vicinity at local businesses and public parking lots, many of which are free. Free parking is available at The H Hotel, Chemical Bank and the Larkin Parking Ramp. Media members with valid credentials may park in the West Parking Lot by entering the main (outfield) parking lot, based on availability. (See the parking map on the front inside cover.)

DOW DIAMOND

DIRECTIONS

From the South (Saginaw, Flint, **Detroit):** Take I-75 North to US-10 West. Follow US-10 W to the M-20/US-10 BUS exit on the LEFT toward DOWNTOWN MIDLAND (also known as Indian St.). Turn left onto State Street. The entrance to the stadium is located at the intersection of Ellsworth and State Streets.

Directions from East (Bay City, Thumb Region): Take M-25 West, which becomes US-10 W. Follow US-10 W to the M-20/ US-10 BUS exit on the LEFT toward DOWNTOWN MIDLAND (also known as Indian St.). Turn left onto State Street. The entrance to the stadium is located at the intersection of Fllsworth and State Streets.

Directions from the Northwest (Clare, Harrison, Houghton Lake):

Take US-127 South to US-10 East toward Midland. Take the US-10 BUS / Eastman Ave. Exit. Turn left on West Wackerly St. Turn Right on Eastman Ave./ US-10 BUS. Turn right onto State Street. The entrance to the stadium is located at the

SPECIAL EVENTS

Located in downtown Midland, Dow Diamond is more than just a stadium. A year-round facility with elegant rooms and unique views Dow Diamond turns any event into a memorable occasion. Dow Diamond's full-time catering department has extensive menus and drink options for parties of 25 to over 1,000. With a management staff experienced in executing events of all sizes, Dow Diamond's special events deliver exceptional results from concept to finish. To reserve your spot for a trade shows, celebrations, charity events, graduation parties and more, contact Dave Gomola by calling 989.837.6146 or emailing dgomola@loons.com.



Alternative rock band O.A.R. performs at Dow Diamond during their XX Tour in 2016.

intersection of Ellsworth and State Streets.

Directions from the Northeast (Pinconning, Standish, West Branch): Take I-75 South to US-10 West. Follow US-10 W to the M-20/US-10 BUS exit on the LEFT toward DOWNTOWN MIDLAND (also known as Indian St.). Turn left onto State Street. The entrance to the stadium is located at the intersection of Fllsworth and State Streets.

Directions from the West (Mt. Pleasant): Take M-20 East to Main Street in Midland. Turn right on Main until it intersects with State Street. Turn left and enter the stadium at the intersection of Ellsworth and State Streets (one block down).

SEATING & PARKING





CLUB INFORMATION



Dow Diamond 825 East Main St. Midland, MI 48640 Phone: (989) 837-BALL Fax: (989) 837-8780 Ticket Office: (989) 837-7000 Website: www.loons.com

Facebook: facebook.com/glloons

Email: info@loons.com Twitter: @greatlakesloons Instagram: @greatlakesloons Team Operated by: Michigan Baseball Operations Affiliation: Los Angeles Dodgers ('07-present) Class: Single-A

League: Midwest League ('07-present) Retired Numbers: 2 - Tommy Lasorda, 42 - Jackie Robinson, 47 - Dow Chemical Building 47 Colors: Green Bay Green/Brick Red/Black Stadium Hours: Mon-Fri, 9 a.m. to 5 p.m.

Single-Game Tickets

Reserved Box Seats (Advance)	\$10.00
Reserved Box Seats (Game Day)	\$11.00
Lawn Tickets (Advance)	\$7.00
Lawn Tickets (Game Day)	\$8.00

HOME MEDIA CONTACT	Matt DeVries
Office	(989) 837-6171
Cell	(616) 648-8106
Email	mdevries@loons.com

ROAD MEDIA CONTACT	Chris Vosters
	(989) 837-6126
	(262) 424-3956
Fmail	cynsters@esnn1009.com

PRESSBOX ..(989) 837-6135

VISITING TEAM & UMPIRE HOTEL

Holiday Inn, Midland 810 Cinema Drive Midland, MI 48642 P: 989-794-8500 F: 989-794-8501 Contact: Bill Lucas

HOME & VISITING WORKOUT FACILITY

Midland Community Center 2205 Jefferson Avenue Midland, MI 48640 P: 989-832-7937 Contacts: Jenny Roan & Kevin Heye

GREAT LAKES LOONS - 6 2018 MEDIA GUIDE - 7

GAME DAY

PREGAME STADIUM SCHEDULE

2:05 FIRST PITCH		
11:15-11:30 a.m.	Loons Infield	
11:30-12:15 p.m.	Loons Batting Practice	
12:15-1:00 p.m.	Visiting Batting Practice	
1:00-1:15 p.m.	Visiting Infield	
1:15-1:45 p.m.	Field Preparation	
2:05 p.m.	Play Ball!	

6:05 FIRST PITCH (April Only)	
3:15-3:30 p.m.	Loons Infield
3:30-4:15 p.m.	Loons Batting Practice
4:15-5:00 p.m.	Visiting Batting Practice
5:00-5:15 p.m.	Visiting Infield
5:15-5:45 p.m.	Field Preparation
6:05 p.m.	Play Ball!

7:05 FIRST PITCH		
4:15-4:30 p.m.	Loons Infield	
4:30-5:15 p.m.	Loons Batting Practice	
5:15-6:00 p.m.	Visiting Batting Practice	
6:00-6:15 p.m.	Visiting Infield	
6:15-6:45 p.m.	Field Preparation	
7:05 p.m.	Play Ball!	

DOW DIAMOND GROUND RULES

- 1. No break in backstop or dugout netting.
- 2. Camera pits located in dugouts are dead.
- 3. The facing of the dugouts are dead. The top step of either opening is in play.
- 4. All fair balls in the bullpen are in play.
- 5. A player may not use the tarp as a step to make a play. Any diving on or over to make a play is permitted.
- 6. All railings along the first and third base lines are in play.
- 7. Any batted ball that hits any part of the foul pole is a home run.
- 8. Any batted ball that clears the yellow line on wall pad or hits recessed railing located beyond outfield fencing is a home run.
- 9. Balls lodged in outfield gate, third base marketing gate & first base field maintenance gate are dead.

BROADCAST



RADIO	ESPN 100.9-FM (WLUN)
Lead Play-by-Play Broadcaster	Chris Vosters
Radio Broadcaster	Brad Tunney
Producers	Josh Baker, Jordan Gonder, Dylan Rocha

ESPN 100.9-FM (WLUN) holds the exclusive over-the-air and internet radio English-speaking broadcast rights to Great Lakes Loons baseball. No other radio station may broadcast live during Loons games without written permission from the Great Lakes Loons organization. This season marks the 12th straight for the Loons on the 100.9-FM signal. ESPN 100.9-FM broadcasts from the station's studios in the suite level at Dow Diamond.

All Loons broadcasts begin with the 30-minute Loons On-Deck Circle, built by KJP Sales, featuring the latest news and information about the team, interviews, out-of-town scores, starting lineups, pitching matchups and more. The Loons Postgame Show follows every broadcast with a game recap, reaction, interviews and highlights. Audio of the games stream live on ESPN1009.com and Loons.com. Live video featuring Loons radio broadcasters is available for home games at Loons.com via the MiLB.TV streaming service.

Chris Vosters is now in his fourth season as the lead play-by-play broadcaster for the Great Lakes Loons. He will provide the call for all regular season and postseason games. He will also contribute to pregame and postgame coverage alongside **Brad Tunney** during the 2018 season. The Brookfield, Wisc., native is a 2013 graduate of the University of Wisconsin and has made stops with the Frisco RoughRiders (Double-A), the Northwoods League, 91.7-FM (WSUM) and 620 AM (WTMJ).

Tunney returns to the Loons radio booth for his fourth season. Tunney serves as the play-by-play broadcaster for ESPN 100.9-FM's coverage of high school football and basketball during the fall and winter months, as well as the voice of Northwood Timberwolves basketball. The Clinton Township, Mich., native is a 2016 graduate of Central Michigan University.

Jerry O'Donnell is the station's production and operations director and the PA Announcer at Dow Diamond. **Jay Arons** is the sales director. Tunney serves as the program manager. **Robin Gover** is the business manager. **Matt DeVries** handles marketing and communications.

ESPN 100.9-FM was purchased by the Loons organization on March 25, 2008 from the Last Bastion Trust. The station was previously owned by Citadel Broadcasting, operating as a simulcast of classic rock station WILZ-FM. The Michigan Baseball Foundation, the 501(c)(3) non-profit corporation that owns Dow Diamond, helped finance the purchase. The Foundation also funded the construction of the radio studio in the Dow Diamond press box, overlooking the baseball field, which was completed in January 2009.

GREAT LAKES LOONS - 8 2018 MEDIA GUIDE - 9

LOCAL MEDIA



124 South McDonald St. Midland, MI 48640 Dan Chalk, Fred Kelly (989) 839-4243 OurMidland.com



3115 Davenport Ave. Saginaw, MI 48602 Ryan Slocum, Jason Lewis, Jolie Starr (989) 790-3854 ABC12.com



203 S. Washington Ave. Saginaw, MI 48607 Hugh Bernreuter (989) 776-9771 mlive.com/saginaw



2225 W. Willard Rd. Clio, MI 48420 Jeanna Trotman (888) 839-4025 minbcnews.com

MORNING SUN

711 W. Pickard St. Mount Pleasant, MI 48858 Jim Lahde (989) 779-6061 TheMorningSun.com



107 N. Franklin St. Saginaw, MI 48607 Scot Johnson, Jason Fielder (989) 758-2044 WNEM.com



1795 Tittabawassee Rd. Saginaw, MI 48604 Art Lewis, Bill Hewitt (989) 752-0790 WSGW.com



1710 St. Andrews Midland, MI 48640 Matt Richardson (888) 837-3474 midland-mi.org/mctv

MEDIA GUIDELINES

Season Credentials will be issued only to legitimate news-gathering organizations as determined by the communications staff that plan to cover the team on a regular basis. Credentials are non-transferable.

Daily Credentials will be issued to legitimate news-gathering organizations that will cover the team on a limited basis. To obtain credentials, your initial request must be made via email to Loons Communications Manager Matt DeVries (mdevries@loons.com). The deadline to submit your credential request is 24 hours prior to game time. Only credentials issued by the Great Lakes Loons, Los Angeles Dodgers, Midwest League, National Association of Professional Baseball Leagues (Minor League Baseball), Major League Baseball Writers Association of America (BBWAA) will be honored.

Press Will Call: Daily credentials may be picked up at the ticket office located next to the Loon Loft team store. The Will Call window opens two hours prior to game time. Credentials can be picked up prior to two hours before game time at the Loons' team offices located next to the ticket office.

Entrance: Media should enter Dow Diamond through the entrance to the team's offices.

Field Access: Only credentialed media with field access will be allowed on the field. All media must clear the field one hour prior to the start of the game unless special permission has been granted.

Pregame Availability: Members of the media are welcome to attend batting practice and interact with coaches and players during this time, so long as it does not interfere with the players or coaches' workout schedule. Media members are at their own risk of injury when on the field. The Loons are not responsible for any injuries that may occur while on the field. Media members must stay in foul territory while on the field and may not go beyond first or third base. When possible, please try to stay on the warning track and off the grass. All non-uniformed personnel need to clear the field approximately one hour before game time. Loons' players and coaches will also be made available during the visiting team's batting practice. Visiting batting practice is the best time to interview Loons players and coaches.

Press Box: The press box is located on the suite level behind home plate. Because of limited media space, special seating preference will be given to media outlets who reserve a media seat prior to the game via email to Matt DeVries. The press box is available to working media only. No spouses, guests or children of members of the media will be allowed in the press box without prior consent. No alcoholic beverages are allowed in the press box.

Food: Media food will be provided prior to the start of the game in the press box. No food or drink is permitted to leave the press box unless it is for a member of the camera crew.

Photographers: Still & video photographers are permitted in the dugout camera wells, adjacent to each dugout. Photographers may not enter the playing field or the dugouts at any time during the game. They also may shoot from other locations throughout the ballpark, but must not interfere with ballpark patrons.

Stats and Information: Game notes, lineups and statistics are available in the press box. More information is available at Loons.com. Anyone needing additional information not typically provided or information earlier than normal should contact Matt DeVries..

Clubhouse: The Great Lakes Loons' clubhouse is closed to the media. Media members needing a specific interview while players are in the clubhouse should contact Matt DeVries or another member of the Loons Media Relations staff. After the game, players and coaches will be made available upon request. The trainer's room is closed to the media at all times. Players and coaches will not be made available during rain delays or between games of a doubleheader, unless otherwise requested and granted.

No autographs: Credentialed members of the media are strictly prohibited from autograph seeking under any circumstances.

For more information regarding policies or questions about interviews, photo requests, statistics, credential requests, news releases, or any other media related questions, please contact Matt DeVries via email (mdevries@loons.com) or at 989-837-6171. Violations of the Loons' media policy may result in revocation of the individual's credential and future access. These rules are subject to change at the discretion of the Great Lakes Loons, the Los Angeles Dodgers or Minor League Baseball. Thank you for your cooperation.

MIDWEST LEAGUE



The Midwest League of Professional Baseball Clubs, Inc.

210 South Michigan St. - South Bend, Indiana 46601 Phone: 574-532-1221 | Fax: 574-234-4220 Email: dickn@sni-law.com Website: www.midwestleague.com

Front Office

President/Secretary/Legal Counsel	Richard A. Nussbaum II
President Emeritus	George H. Spelius
League Administrator	Holly Voss

League Directors

Dennis Conerton (Beloit), Stuart Katzoff (Bowling Green), Chuck Brockett (Burlington), Doug Nelson (Cedar Rapids), Paul Davis (Clinton), Greg Rosenbaum (Dayton), Jason Freier (Fort Wayne), Paul Barbeau (Great Lakes), Bob Froehlich (Kane County), Peter Carfagna (Lake County), Tom Dickson (Lansing), Rocky Vonachen (Peoria), David Heller (Quad Cities), Andrew Berlin (South Bend), Lew Chamberlain (West Michigan), Rob Zerjav (Wisconsin)

Years Active

1947-1948: Illinois State League 1949-1955: Mississippi-Ohio Valley League 1956-Present: Midwest League

BELOIT SNAPPERS

Harry C. Pohlman Field

2301 Skyline Drive, Beloit, Wisconsin 53511 Phone: (608) 362-2272 | Fax: (608) 362-0418 | Email: snappy@snappersbaseball.com

Front Office

President	Dennis Conerton
General Manager	Jeff Gray
Director of Ticket Operations & Merchandise	
Director of Sales	Steven Unser
Media Relations & Marketing Manager	Eric Hall
100	

Field Staff

Manager	Webster Garrison
Pitching Coach	Don Schulze
Hitting Coach	Juan Dilone
Strength and Conditioning Coach	Scott Smtih
Athletic Trainer	Brian "Doc" Thorson

Team Information

Affiliate	Oakland Athletics (2013)
Years in Midwest League	1982-Present
Midwest League Championship	One (1995)
Ballpark	Harry C. Pohlman Field (1982)
Capacity	3,501
Left Field	325 ft.
Center Field	380 ft.
Right Field	325 ft.



2017 Leaders

Average HR RBI	Eric Martinez Miguel Mercedes Kyle Nowlin	.278 16 66
SB	Mike Martin	24
Wins	Xavier Altamirano	8
ERA	Xavier Altamirano	3.59
Saves	Sam Sheehan	6
Strikeouts	Matt Milburn	136

GREAT LAKES LOONS - 12 2018 MEDIA GUIDE - 13

BOWLING GREEN HOT RODS

Bowling Green Ballpark

300 E. 8th Avenue, Bowling Green, Kentucky 42101 Phone: (270) 901-2121 | Fax: (270) 901-2165 | Email: fun@bghotrods.com

Front Office

General Manager	Eric Leach
Assistant General Manager	Matt Ingram
Director of Ticket Sales	Kyle Wolz
Director of Corporate Sponsorships	Nick Carey
Director of Marketing and Community Relations	Jennifer Johnson
Broadcasting and Media Relations Manager	Paul Taylor

Field Staff

Manager	Reynaldo Ruiz
Pitching Coach	
Assistant Coach	
Assistant Coach	
Athletic Trainer	Brian Newman

Team Information

Affiliate	Tampa Bay Rays (2007)
Years in Midwest League	2010-Present
Midwest League Championship	None
Ballpark	
Capacity	4,559
Left Field	318 ft.
Center Field	400 ft.

PAYS

2017 Leaders

Average	Jesus Sanchez	.305
HR	Jesus Sanchez	15
RBI	Jesus Sanchez	82
SB	Lucius Fox	27
Wins	Adrian Navas	12
ERA	Kenny Rosenberg	4.28
Saves	Orlando Romero	7
Strikeouts	Kenny Rosenberg	133

BURLINGTON BEES

Community Field

2712 Mt. Pleasant Street, Burlington, Iowa 52601 Phone: (319) 754-5705 | Fax: (319) 754-5882 | Email: staff@gobees.com

Front Office

President	Scott Zaisen
Vice President	Bill Dowell
General Manager	Chuck Brockett
Assistant General Manager & Director of Group C	
Director of Broadcasting & Media Relations	Michael Broskowski

Field Staff

	Manager	Jack Howell
	Pitching Coach	Jonathan Van Eaton
	Hitting Coach	
(Strength and Conditioning Coach	Omar Porras
/	Athletic Trainer	Richard Gill

Team Information

Affiliate	Los Angeles Angels of Anaheim (2013)
Years in Midwest League	1962-Present
Midwest League Championship	Five (1965, '77, '99, '08, '09)
Ballpark	Community Field (1947)
Capacity	3,200
	338 ft.
Center Field	403 ft.
Right Field	318 ft.



2017 Leaders

Average	Jahmai Jones	.272
HR	John Schuknecht	10
RBI	Brennan Morgan	50
SB	Jahmai Jones	18
Wins	Andrew Vinson	9
ERA	Andrew Vinson	4.58
Saves	Blake Smith	8
Strikeouts	Andrew Vinson	92

GREAT LAKES LOONS - 14 2018 MEDIA GUIDE - 15

CEDAR RAPIDS KERNELS

Perfect Game Field at Veterans Memorial Stadium

950 Rockford Road SW, Cedar Rapids, Iowa 52404 Phone: (319) 363-3887 | Fax: (319) 363-5631 | kernels@kernels.com

Front Office

Chief Executive Officer	Doug Nelson
General Manager	
Director of Tickets and Group Sales	
I/T and Communications Manager	Andrew Pantini
Radio Play-by-Play Broadcaster and Sales	

Field Staff

Manager	Toby Gardenhire
Pitching Coach	Justin Willard
	Cibney Bello
Hitting Coach	Brian Dinkelman
Athletic Trainer	Davey LaCroix

Team Information

<u>ICAMI MINOTIMATION</u>		
Affiliate	Minnesota Twins (2013)	
Years in Midwest League	1962-Present	
Midwest League Championship		
Ballpark		
Capacity	5,300	
Left Field		
Center Field	400 ft.	
Right Field	325 ft.	

2017 Leaders



Lewin Diaz .292 Average HR Travis Blankenhorn 13 RBI Travis Blankenhorn 69 SB Aaron Whitefield 33 Wins Clark Beeker 11 ERA Clark Beeker 2.03 Saves Hector Lujan 17 Eduardo Del Rosario 94 Strikeouts

CLINTON LUMBERKINGS

Ashford University Field

537 Ballpark Drive, Clinton, Iowa 52732 Phone: (563) 242-0727 | Fax: (563) 242-1433 | Email: lumberkings (@lumberkings.com

Front Office

General Manager	Ted Tornow
Director of Operations	
Head Groundskeeper / Sales Associate	
Director of Broadcasting & Media Relations	Erik Oas

Field Staff

Manager	Denny Hocking
Pitching Coach	Doug Mathis
Hitting Coach	Jose Umbra
Performance Specialist	Mike Sadler
Athletic Trainer	Taylor Bennett

Team Information

Affiliate	Seattle Mariners (2009)
Years in Midwest League	1956-Present
Midwest League Championship	
Ballpark	Ashford University Field (1937)
Capacity	5,500
Left Field	330 ft.
Center Field	401 ft.
Right Field	325 ft.

2017 Leaders



Average	Nick Zammarelli	.282
HR	Gareth Morgan	17
RBI	Gareth Morgan	61
SB	Luis Rengifo	29
Wins	Brandon Miller	9
ERA	Ljay Newsome	4.10
Saves	Seth Elledge	5
Strikeouts	Ljay Newsome	111
Saves	Seth Elledge	5

GREAT LAKES LOONS - 16 2018 MEDIA GUIDE - 17

DAYTON DRAGONS

Fifth Third Field

220 North Patterson Boulevard, Dayton, Ohio 45402 Phone: (937) 228-2287 | Fax: (937) 228-2284 | Email: dragons@daytondragons.com

Front Office

President and General Manager	Robert Murphy
Executive Vice President	
Vice President of Accounting and Finance	Mark Schlein
Vice President of Corporate Partnerships	
Director of Media Relations and Broadcasting	

Field Staff

Manager	Luis Bolivar
Pitching Coach	Seth Etherton
Hitting Coach	Daryle Ward
Bench Coach	Kevin Mahar
Strength and Conditioning Coach	Trey Strickland
Athletic Trainer	Kyle Utne

Team Information

Affiliate			
Years in Midwest League	2000-Present		
Midwest League Championships	None		
Ballpark	Fifth Third Field (2000)		
Capacity	7,230		
Left Field	338 ft.		
Center Field	402 ft.		
Center Field	338 ft.		

2017 Leaders



Average	Jose Siri	.293
HR	Jose Siri	24
RBI	Taylor Trammell	77
SB	Jose Siri	46
Wins	Scott Moss	13
ERA	Tony Santillan	3.38
Saves	Joel Kuhnel	11
Strikeouts	Scott Moss	156

FORT WAYNE TINCAPS

Parkview Field

1301 Ewing Street, Fort Wayne, Indiana 46802 Phone: (260) 482-6400 | Fax: (260) 471-4678 | Email: info@tincaps.com

Front Office

Team President	Mike Nutter
Vice President - Corporate Partnerships	David Lorenz
Vice President - Finance	Brian Schackow
Vice President - Marketing & Promotions	Michael Limmer
Broadcasting and Media Relations Manager	John Nolan

Field Staff

Anthony Contreras
Burt Hooton
Jon Mathews
Jhonny Carvajal
Sam Hoffman
Allyse Kramer

Team Information

<u>lean internation</u>	
Affiliate	San Diego Padres (1999)
Years in Midwest League	
Midwest League Championships	One (2010)
Ballpark	Parkview Field (2009)
Capacity	8,100
Left Field	336 ft.
Center Field	400 ft.
Right Field	318 ft.

5

2017 Leaders

Average HR RBI	Fernando Tatis Jr. Fernando Tatis Jr. F. Tatis/H. Potts	.281 21 69
SB Wins	Fernando Tatis Jr. H. Rodriguez/P. Avi	29
FRA Saves Strikeouts	Hansel Rodriguez Hansel Rodriguez Pedro Avila	3.80 10 117

GREAT LAKES LOONS - 18 2018 MEDIA GUIDE - 19

KANE COUNTY COUGARS

Northwestern Medicine Field

34W002 Cherry Lane, Geneva, Illinois 60134 Phone: (630) 232-8811 | Fax: (630) 232-8815 | Email: info@kanecountycougars.com

Front Office

Chairman / CEO / President	Dr. Bob Froehlich
Vice President / General Manager	Curtis Haug
Senior Director, Ticketing	
Media Placement Coordinator	Bill Baker
Broadcaster	Joe Brand

Field Staff

Manager	Blake Lalli
Pitching Coach	Rich Sauveur
Hitting Coach	Rick Short
Assistant Coach	Jorge Cortes
Strength and Conditioning Coach	Scott Shipman
Athletic Trainer	Kelly Boyce

Team Information

Affiliate	Arizona Diamondbacks (2015)
Years in Midwest League	
Midwest League Championships	Two (2001, '14)
Ballpark	Northwestern Medicine Field (1991)
Capacity	10,923
Left Field	
Center Field	400 ft.
Right Field	335 ft.

2017 Leaders



Average HR RBI	Marcus Wilson Ramon Hernandez Ramon Hernandez	.295 29 71
SB	Anfernee Grier	30
Wins	Sam McWilliams	11
ERA	Sam McWilliams	2.84
Saves	Tommy Eveld	14
Strikeouts 98	E. Vargas/S. McWillia	ams

LAKE COUNTY CAPTAINS

Classic Park

35300 Vine Street, Eastlake, Ohio 44095 Phone: (440) 975-8085 | Fax: (440) 975-8958 | Email: info@lakecountycaptains.com

Front Office

General Manager	Neil Stein
Assistant General Manager	
Director of Promotions & Marketing	
Media Relations & Sales Manager	
Broadcaster	Andrew Luftglass

Field Staff

Managor	Truka Carlin
Manager	
Pitching Coach	
Hitting Coach	Pete Lauritson
Bench Coach	Kyle Hudson
Strength and Conditioning Coach	Juan Acevedo
Athletic Trainer	

Team Information

<u>leam information</u>			
Affiliate	Cleveland Indians (1991)		
Years in Midwest League			
Midwest League Championships			
Ballpark			
Capacity	6,157		
Left Field	320 ft.		
Center Field	400 ft.		
Right Field	320 ft.		

<u>eaders</u>



2017 Leaders

Average	Li-Jen Chu	.269
HR	Emmanuel Tapia	29
RBI	Emmanuel Tapia	71
SB	T. Isaacs/M. Longo	18
Wins	Juan Hillman	7
ERA	Brady Aiken	4.77
Saves	Dalbert Siri	14
Strikeouts	Juan Hillman	101

GREAT LAKES LOONS - 20 2018 MEDIA GUIDE - 21

LANSING LUGNUTS

Jackson Field at Cooley Law School Stadium

505 E. Michigan Avenue, Lansing, Michigan 53511 Phone: (517) 485-4500 | Fax: (517) 485-4518 | Email: info@lansinglugnuts.com

Front Office

President and Managing Partner	Tom Dickson
General Manager	Nick Grueser
Assistant General Manager - Sales	Nick Brzezinski
Community Relations Manager	Angela Sees
Radio Broadcaster	

Field Staff

Manager	Cesar Martin
Pitching Coach	Antonio Caceres
Hitting Coach	Matt Young
Assistant Coach	Dave Pano
Strength and Conditioning Coach	Aaron Spano
Athletic Trainer	Caleb Daniel

Team Information

Affiliate	Toronto Blue Jays (2005)
Years in Midwest League	1996-Present
Midwest League Championships	Two (1997, '03)
Ballpark	Cooley Law School Stadium (1996)
Capacity	11,000
Left Field	305 ft.
Center Field	404 ft.
Right Field	305 ft.

2017 Leaders



Average	Joshua Palacios	.280
HR	Edward Olivares	17
RBI	Edward Olivares	65
SB	Nick Sinay	23
Wins	Mike Ellenbest	8
ERA	Mike Ellenbest	6.53
Saves	Jackson McClelland	8
Strikeouts	Mike Ellenbest	93

PEORIA CHIEFS

Dozer Park

730 SW Jefferson Street, Peoria, Illinois 61605 Phone: (309) 680-4000 | Fax: (309) 680-4080 | Email: feedback(@chiefsnet.com

Front Office

General Manager	Jason Mott
Ticket Sales Manager	
Director of Entertainment & Community Relations	
Director of Media & Baseball Operations	Nathan Baliva

Field Staff

Manager	Chris Swauger
Pitching Coach	
Hitting Coach	Russell Chambliss
Strength and Conditioning Coach	Frank Spinelli
Athletic Trainer	

Team Information

AffiliateSt. Louis Card	inals (1995-2004; 2013-Present)
Years in Midwest League	
Midwest League Championships	One (2002)
Ballpark	Dozer Park (2002)
Capacity	
Left Field	310 ft.
Center Field	400 ft.
Right Field	310 ft.

Cardinals.

2017 Leaders

Average	Stefan Trosclair	.272
HR	Ryan McCarvel	16
RBI	Stefan Trosclair	59
SB 14	S. Billings/S. Trosc	
Wins	Mike O'Reilly	9
FRA	Ian Oxnevad	4.09
Saves	Yeison Medina	11
Strikeouts	Ronnie Williams	95

GREAT LAKES LOONS - 22 2018 MEDIA GUIDE - 23

QUAD CITIES RIVER BANDITS

Modern Woodmen Park

209 S. Gaines Street, Davenport, Iowa 52802 Phone: (563) 324-3000 | Fax: (563) 324-3109 | Email: bandit@riverbandits.com

Front Office

General Manager	Andrew Chesser
Vice President of Sales	
Vice President of Ticketing	Mike Candela
Director of Community Relations	
Broadcaster, Director of Media Relations	

Field Staff

Manager	Mickey Storey
Pitching Coach	Graham Johnson
Hitting Coach	
Development Coach	Rafael Pena
Athletic Trainer	
Strength Coach	Dwayne Peterson

Team Information

Affiliate	
Years in Midwest League	1960-Present
Midwest League Championships	Seven (1968, '71, '79, '90, '11, '13, '17)
Ballpark	Modern Woodmen Park (1931)
Capacity	7,140
Left Field	343 ft.
Center Field	400 ft.
Right Field	318 ft.

2017 Leaders



Average	Chuckie Robinson	274
Average		.2/4
HR	Chuckie Robinson	15
RBI	Chuckie Robinson	77
SB	Daz Cameron	32
Wins	Carson LaRue	12
ERA	Carson LaRue	2.86
Saves	Erasmo Pinales	6
Strikeouts	Carson LaRue	95

SOUTH BEND CUBS

Four Winds Field at Coveleski Stadium

501 W. South Street, South Bend, Indiana 46634 Phone: (574) 235-9988 | Fax: (574) 235-9950 | Email: cubs@southbendcubs.com

Front Office

President	Joe Hart
Vice President / General Manager	Nick Brown
Assistant General Manager - Tickets	Andy Beuster
Director of Creative Services and Promotions	Chris Hagstrom-Jones
Broadcaster	Darin Pritchett

Field Staff

Jimmy Gonzalez
Brian Lawrence
Ricardo Medina
Maul McAnulty
Ryan Nordtvedt
James Edwards

Team Information

Affiliate		Chicago Cubs (2015)
Years in M	idwe <mark>st Leagu</mark> e	1988-Present
Midwest L	eague Championships	Six (19 <mark>89, '</mark> 91, '93, '97, '01, '05)
Ballpark		Coveleski Stadium (1987)
Capacity		5,000
		336 ft.
Center Fie	ld	405 ft.
Right Field		336 ft.

OFF

2017 Leaders

Average	Luis Ayala	.281
HR	Kevonte Mitchell	11
RBI	Kevonte Mitchell	59
SB	Luis Ayala	24
Wins	Manuel Rondon	14
FRA	Bryan Hudson	3.91
Saves	Wyatt Short	16
Strikeouts	Manuel Rondon	113

GREAT LAKES LOONS - 24 2018 MEDIA GUIDE - 25

WEST MICHIGAN WHITECAPS

Fifth Third Ballpark

4500 West River Drive, Comstock Park, Michigan 49326 Phone: (616) 784-4131 | Fax: (616) 784-4911 | Email: playball@whitecapsbaseball.com

Front Office

President	Scott Lane
Vice President	Jim Jarecki
Director of Ticket Sales	Chad Sayen
Director of Marketing & Media Relations	Mickey Graham
Radio Play-by-Play / Media Relations	Dan Hasty

Field Staff

Manager	Lance Parrish
Pitching Coach	
Hitting Coach	Mariano Duncan
Assistant Coach	
Athletic Trainer	Jason Schwartzman

Team Information

Affiliate	Detroit Tigers (1997)
Years in Midwest League	1994-Present
Midwest League Championships	
BallparkBallpark	Fifth Third Ballpark (1994)
Capacity	9,281
Left Field	317 ft.
Center Field	402 ft.
Right Field	327 ft.

2017 Leaders



WISCONSIN TIMBER RATTLERS

Neuroscience Group Field at Fox Cities Stadium

2400 North Casaloma Drive, Appleton, Wisconsin 54912 Phone: (920) 733-4152 | Fax: (920) 733-8032 | Email: info@timberrattlers.com

Front Office

President	Rob Zerjav
Box Office Manager	
Director of Marketing	
Director of Media Relations / Radio Announcer	
Director of Community Relations	Bayna Baitinger

Field Staff

Manager	Matt Erickson
Pitching Coach	
Hitting Coach	
Strength and Conditioning Coach	
Athletic Trainer	

Team Information

<u></u>	
Affiliate	Milwaukee Brewers (2009)
Years in Midwest League	1962-Present
	Nine (1964, '66, '67, '69, '78, '82, '83, '84, '12)
Ballpark	Fox Cities Stadium (1995)
Capacity	5,900
Left Field	325 ft.
Center Field	400 ft.
Right Field	325 ft.

2017 Leaders




Average	Mario Feliciano	.251
HR	Ronnie Gideon	14
RBI	Ronnie Gideon	55
SB	Demi Orimoloye	38
Wins	Thomas Jankins	9
ERA	Thomas Jankins	3.62
Saves	Daniel Brown	6
Saves	Daniel Brown	6
Strikeouts	Thomas Jankins	121

GREAT LAKES LOONS - 26 2018 MEDIA GUIDE - 27

MILEAGE CHART

	BEL	BG	BUR	CR	CLI	DAY	FW	GL	KC	LC	LAN	PEO	QC	SB	WM	WIS
BEL	Χ	505	215	168	114	389	260	384	75	458	316	155	150	193	280	150
BG	505	Χ	507	573	550	262	344	554	442	472	475	436	536	368	525	600
BUR	215	507	Χ	100	120	427	375	500	215	577	435	100	76	305	400	350
CR	168	573	100	Χ	84	510	390	550	215	592	450	178	80	320	412	274
CLI	114	550	120	84	Х	428	300	425	114	502	360	116	40	230	320	260
DAY	389	262	427	510	428	Χ	127	307	326	227	260	329	430	244	328	484
FW	260	344	375	390	300	127	Χ	213	200	243	135	260	320	90	180	354
GL	384	554	500	550	425	307	213	Χ	323	295	80	424	450	224	104	479
KC	75	442	215	215	114	326	200	323	Χ	394	255	153	144	125	220	200
LC	458	472	577	592	502	227	243	295	394	Χ	248	500	512	273	320	554
LAN	316	475	435	450	360	260	135	80	255	248	Χ	356	370	155	70	410
PEO	155	436	100	178	116	329	260	424	153	500	356	Χ	100	230	320	300
QC	150	536	76	80	40	430	320	450	144	512	370	100	Χ	245	335	272
SB	193	368	305	320	230	244	90	224	125	273	155	230	245	Χ	121	288
WM	280	525	400	412	320	328	180	104	220	320	70	320	335	121	Χ	378
WIS	150	600	350	274	260	484	354	479	200	554	410	300	272	288	378	Χ





GREAT LAKES LOONS - 28 2018 MEDIA GUIDE - 29



JOHN SHOEMAKER - MANAGER

John Shoemaker returns as manager for the Loons in his 42nd year with the Dodgers organization. Shoemaker managed the Loons from 2011-2012. He is the sixth Loons manager in the past six seasons.

Shoemaker played second base in the Dodgers minor league system from 1977-1980. He made it to Triple-A Albuquerque in 1980 before retiring from playing baseball to become the hitting coach with the Vero Beach Dodgers the following year.

The first managerial opportunity accepted by Shoemaker was to take over for Vero Beach in 1987. He finished 62-76 that season.

Shoemaker took a short break from his managerial duties in 2009-2010, but remained in the Dodgers organization as the Camelback Ranch-Glendale Coordinator of Instruction. He made his first stint with the Loons from 2011-2012, posting a 139-140 overall record.

The 61-year-old was born in Chillicothe, Ohio and graduated from Waverly High School. In college at Miami University, Shoemaker shot 10-of-15 from the field for 20 points against Marquette in the 1978 NCAA Tournament. He added four rebounds and six assist in the First Round victory.

Shoemaker was drafted by the San Francisco Giants in the 26th round of the 1974 Amateur Draft, but turned down the opportunity to attend Miami University in Ohio. In the 1977 Amateur Draft, the left-handed hitting infielder was selected in the 35th round by the Los Angeles Dodgers.

The Chicago Bulls drafted Shoemaker in the 6th round of the 1978 NBA Draft after the 6-foot-2 guard averaged 10.2 points, 2.9 rebounds and 4.3 assists for Miami in his senior 1977-78 season.

SHOEMAKER'S CAREER STATISTICS


Year	Team	Avg.	G	AB	R	н	2B	3B	HR	RBI	ВВ	so	SB	CS
1977	Clinton	.322	76	242	43	78	9	0	0	17	58	37	9	2
1978	Lodi	.317	113	388	93	123	11	0	1	55	85	38	8	9
1979	Lodi	.111	6	18	0	2	0	0	0	1	2	1	1	1
1979	San Antonio	.245	60	192	31	47	4	0	0	13	22	11	1	2
1979	Alberguergue	.214	14	28	1	6	0	0	0	3	3	2	1	1
1980	San Antonio	.242	65	219	29	53	6	1	0	19	19	21	8	2
1980	Alberguergue	.192	8	26	2	5	0	0	0	2	2	4	0	_1
Minor	League Totals	282	342	1113	199	314	30	1	1	110	191	114	28	18

Year	Team	Lg.	Lev.	W	L	W-L%	G
1987	Vero Beach	FLOR	А	62	76	0.449	138
1988	Vero Beach	FLOR	A	75	62	0.547	137
1989	San Antonio	TL	AA	49	87	0.36	136
1990	San Antonio	TL	AA	78	56	0.582	134
1991	San Antonio	TL	AA	61	75	0.449	137
1992	GCL Dodgers	GULF	Rk	32	27	0.542	59
1993	Yakima ⁻	NORW	Α-	30	46	0.395	76
1995	Great Falls	PION	Rk	31	38	0.449	69
1996	Savannah	SALL	A	72	69	0.511	141
1997	Vero Beach	FLOR	A+	70	67	0.511	137
1998	Vero Beach	FLOR	A+	58	81	0.417	139
2000	Vero Beach	FLOR	A+	66	71	0.482	137
2001	Jacksonville	SOUL	AA	83	56	0.597	139
2003	Las Vegas	PCL	AAA	76	66	0.535	142
2005	Jacksonville	SOUL	AA	79	61	0.564	140
2006	Jacksonville	SOUL	AA	86	54	0.614	140
2007	Jacksonville	SOUL	AA	80	60	0.571	140
2008	Jacksonville	SOUL	AA	68	72	0.486	140
2011	Great Lakes	MIDW	A	72	67	0.518	139
2012	Great Lakes	MIDW	A	67	73	0.479	140
2014	Dodgers	ARIZ	Rk	25	31	0.446	56
2015	Ogden	PION	Rk	43	33	0.556	76
2016	Dodgers	ARIZ	Rk	33	22	0.6	55
2017	Dodgers	ARIZ	Rk	37	19	0.661	56
Manageri	al Totals			67	74	.475	141

FOOL	IS MANAGERIAL RI	ECORDS
<u>Year</u>	Manager	W-L
2007	Lance Parrish	57-82
2008	Juan Bustabad	54-85
2009	Juan Bustabad	81-59
2010	Juan Bustabad	90-49
2011	John Shoemaker	72-67
2012	John Shoemaker	67-73
2013	Razor Shines	67-72
2014	Bill Haselman	66-73
2015	Luis Matos	68-69
2016	Gil Velasquez	65-75
2017	Jermey Rodriguez	69-70

LOONS MANA	GERIAL TO	ΓALS
Manager	W-L	Pct.
Juan Bustabad	225-193	.538
John Shoemaker	139-140	.498
Luis Matos	68-69	.496
Jermey Rodriguez	: 69-70	.496
Razor Shines	67-72	.482
Bill Haselman	66-73	.471
Gil Velasquez	65-75	.464
Lance Parrish	57-82	.410

GREAT LAKES LOONS - 30 2018 MEDIA GUIDE - 31



BOBBY CUELLAR - PITCHING COACH

Bobby Cuellar begins his second stint with the Loons as the pitching coach in his fourth season with the Dodgers organization. Cuellar's first season with the Loons was in 2016.

Since joining the Dodgers organization in 2015, Cuellar also spent time with Ogden in 2015 and 2017.

Prior to making his debut as a minor league coach in 1983, Cuellar earned a brief stint in the MLB with the Texas Rangers in 1977. He pitched in four games, allowing four hits, two walks, one home run and one

earned run against 24 batters faced. His only home run allowed was to three-time All-Star Dave Kingman. Cuellar struck out three hitters in 6.2 innings pitched for the Rangers.

Cuellar, who is bilingual in Spanish and English, spent time in Texas, Cleveland and Seattle's organization as a right-handed relief pitcher.

A native of Alice, Texas and a graduate from the University of Texas, Cuellar has coached at the minor league level as a pitching coach, bullpen coach and manager. He was the manager of the Wausau Timbers from 1986-1987 and the New Britain Rock Cats in 2008.

The Timbers went 73-60 in 1986 and 57-83 in 1987, while the Rock Cats were 64-77 during the 2008 season.

Cuellar, 65, has taught star pitchers Pedro Martinez, Randy Johnson, Carl Pavano and Javier Vázquez, along with instructing Johan Santana on the changeup while working as the pitching coach for the Edmonton Trappers from 2001 to 2002.

Year	Team	W	L	ERA	G	GS	sv	IP	н	ER	HR	ВВ	SO
1974	Gastonia	4	1	3.60	17	0	1	20	15	8	0	10	22
1974	GCL Rangers	0	0	3.38	5	0	1	8	11	3	0	1	10
1975	Lynchburg	9	4	2.57	49	0	17	91	70	26	3	55	73
1976	San Antonio	9	5	2.65	48	1	15	85	67	25	3	31	63
1977	Texas Rangers	0	0	1.35	4	0	0	6.2	4	1	1	2	3
1977	Tucson	10	6	3.48	50	0	8	93	106	36	5	34	66
1978	Tuscon	4	8	4.38	39	1	6	76	90	37	6	39	36
1979	Tacoma	3	7	3.33	37	4	1	127	127	47	6	53	69
1980	Tacoma	8	3	3.30	51	0	15	90	82	33	5	35	55
1981	Charleston	6	7	4.65	40	5	1	89	100	46	8	48	55
1983	Bakersfield	0	0	11.81	4	0	0	5.1	7	7	1	3	2
1984	Salt Lake City	0	1	6.30	6	0	0	10	17	7	1	6	6
1985	Calgary	. 0	0	_0.00	_ 1	0	0	_1	_1	0	. 0	_1	_1_
Minor I	League Totals	53	42	3.56	347	11	68	695.1	639	275	37	316	458

LOONS PITCHING C	OACHES
Glenn Dishman	2007, 2015
Danny Darwin	2008, 2009
Chuck Crim	2010
Kremlin Martinez	2011
Hector Barrios	2012
Bill Simas	2013, 2014
Bobby Cuellar	2016
Connor McGuiness	2017



JAIR FERNANDEZ - HITTING COACH

Jair Fernandez joined the Dodgers organization in 2017 as the tenth hitting coach in Loons history and is back for the 2018 season.

Originally from Cartagena, Colombia, Fernandez played 10 minor league seasons with four organizations: Mariners, Twins, Astros, Cubs. Fernandez did not reach the Major League level as a player, but logged 32 career games at Triple-A. He also spent two seasons in the Midwest League with the Wisconsin Timber Rattlers (Mariners) in 2007 and the Beloit Snappers (Twins) in 2008. He played 88 career

games in the Midwest League and batted .271 in his only two seasons in low Class-A.

Fernandez, 31, enjoyed an active offseason prior to the 2017 season with the Loons. He managed Leones of the Colombian Professional League (LCBP) to a championship, and served as Team Colombia's First Base Coach in the World Baseball Classic. 2017 marked the first time Colombia qualified for the WBC. The Colombian team included Julio Teheran and Dilson Herrera, both of whom hail from Fernandez' home down of Cartagena.

Fernandez was signed by the Mariners as a non-drafted free agent on July 2, 2003. He was just 16 years old.

Year	Team	Avg.	G	AB	R	н	2B	3B	HR	RBI	ВВ	SO	SB	cs
2005	VSL Mariners	.250	40	112	10	28	3	0	1	7	17	17	0	0
2006	Tacoma	.000	1	3	0	0	0	0	0	0	1	1	0	0
2006	Inland Empire	.074	8	27	3	2	1	0	0	1	2	8	0	0
2006	Everett	.230	43	135	15	31	9	0	1	19	16	26	0	1
2007	Wisconsin	.260	52	146	15	38	11	0	2	13	16	29	2	0
2008	Beloit	.283	36	127	16	36	8	0	1	20	9	24	0	1
2009	Fort Myers	.224	84	255	30	57	14	0	4	28	25	45	1	1
2010	Rochester	.176	12	34	2	6	1	0	0	1	6	8	0	0
2010	New Britain	.267	55	176	21	47	11	1	4	23	15	30	0	0
2010	Fort Myers	.203	21	64	8	13	3	0	0	9	14	18	0	0
2011	Rochester	.250	17	48	6	12	6	0	1	8	5	14	1	0
2011	New Britain	.205	25	78	11	16	3	0	1	11	15	26	0	0
2012	Oklahoma City	.125	2	8	0	1	0	0	0	2	0	4	0	0
2012	Corpus Christí	.269	56	186	28	50	10	0	6	29	15	34	0	0
2013	Tennessee	.269	18	52	3	14	2	0	1	8	6	11	0	1
Minor	League Totals	.241	470	1451	168	351	82	1	22	179	162	295	4	4

Garey Ingram	LOONS HITTING COACHES	2007, 2008
Mike Boughton		2009, 2010
Lenny Harris		2011
Razor Shines		2012
Mike Eylward		2013
Johnny Washington		2014
Jay Gibbons		2015
John Valentin		2016
Aaron Bates		2016
Jair Fernandez		2017

GREAT LAKES LOONS - 32 2018 MEDIA GUIDE - 33



SETH CONNER - ASSISTANT COACH

Seth Connner enters his first season as the assistant coach with the Loons. He spent 2013 and 2014 in the Midwest League with the Lansing Lugnuts as a member of the Toronto Blue Jays organization.

Drafted by the Blue Jays in the 41st round of the 2010 MLB June Amateur Draft from Logan-Rogers-ville High School in Missouri, Conner played third base, catcher and first base in the organization from 2011 to 2014. He made his debut for the GCL Blue

Jays at age 19, earning his first career hit aginst the GCL Yankees on June 22, 2011.

Along with the GCL Blue Jays, Conner played for the Bluefield Blue Jays, Lansing Lugnuts, Vancouver Canadians and New Hampshire Fisher Cats.

Conner, 26, played his final minor league season for Double-A New Hampshire. He played in two games, earning one hit and one RBI. During his time in the Midwest Leage for the Lugnuts, Conner hit .165 with 21 hits and 11 RBI in 40 games.

Unlike manager John Shoemaker, pitching coach Bobby Cuellar and hitting coach Jair Fernandez, Conner is brand new to the Dodgers organization.

Year	Team	Avg.	G	AB	R	Н	2B	3B	HR	RBI	BB	S0	SB	CS
2011	GCL Blue Jays	.276	50	174	29	48	9	2	4	23	30	37	4	2
2012	Bluefield	.296	49	142	23	42	8	2	2	28	24	33	0	0
2012	GCL Blue Jays	.250	5	16	2	4	1	0	0	2	2	3	0	0
2013	Lansing '	.159	34	107	11	17	2	0	0	8	10	26	0	0
2013	Vancouver	.208	14	48	3	10	2	0	0	5	4	16	0	0
2014	Lansing	.200	6	20	1	4	0	0	0	3	1	5	0	0
2014	Vancouver	.221	27	68	9	15	3	0	0	6	9	15	0	0
2016	New Hampshire	.250	2	4	0	_1	0	0	0	1	0	1	0	0
Minor	League Totals	.244	187	579	78	141	25	4	6	76	80	136	4	2

ATHLETIC STAFF

CHRIS MCNEELY, ATHLETIC TRAINER

McNeely joins the Loons for his first season in the Midwest League and his second in the Dodgers organization. He succeeds Yuya Mukaihara, the Loons athletic trainer in 2017. McNeely spent the 2017 season as the athletic trainer for the Ogden Raptors, the Dodgers Rookie-Advanced affiliate. Under Raptors manager Mark Kertenian, McNeely helped lead the team to a 44-32 record in 2017 with his work off the field. McNeely was born and raised in Kelowna, British Columbia.

NOAH HUFF, PERFORMANCE COACH

Huff arrives in mid-Michigan for his first season with the Loons. Huff previously worked as a Sports Performance Intern at North Carolina Wesleyan College, Barton College and Northwestern University, respectively. Huff was a member of North Carolina Wesleyan College's 2016 class, earning a Bachelor's Degree in Exercise Science. He joined the Dodgers staff in March 2017 for his first minor league baseball job. Huff was born and raised in Knoxville, Tennessee.

JOHN MURPHY, D.O., MIDMICHIGAN HEALTH TEAM ORTHOPAEDIST

Board-certified orthopaedic surgeon and former professional baseball player for the St. Louis Cardinals John Murphy, D.O., of MidMichigan Physicians Group, pro-vides orthopaedic sports medicine support for the Loons. He received his medical degree at Kirksville College of Osteopathic Medicine in Kirksville, MO, and completed an orthopaedic residency at Genesys Regional Medical Cen-ter in Flint. He is a member of several professional organizations including the American Osteopathic Association of Ortho-paedics, Michigan Osteopathic Academy of Orthopedic Surgeons, and the Michigan Orthopaedic Society, just to name a few. Dr. Murphy practices in Midland and Gladwin and is on the active medical staff of MidMichigan Medical Center-Midland. He resides in Midland with his wife, Christina, who is a gastroenterologist and their two daughters.

J.T. PINNEY, M.D., MIDMICHIGAN HEALTH TEAM PHYSICIAN

Board-certified family practitioner and sports medicine specialist J.T. Pinney, M.D., provides primary care sports medicine support for the Loons. He is board certified in family medicine and holds a certifi-cate of added qualifications in sports medicine. Dr. Pin-ney is the medical director of WellSport, the sports medicine program at MidMichigan Health. He also is an assis-tant professor of family medicine at Michigan State Uni-versity College of Human Medicine. Dr. Pinney is a member of several professional organiza-tions including the American College of Sports Medi-cine, American Medical Society for Sports Medicine, and a fellow of the American Academy of Family Physicians, just to name a few. He completed his medical degree at Wayne State University School of Medicine in Detroit and his family medicine residency at MidMichigan Medical Center – Midland. Dr. Pinney practices with MidMichigan Physicians Group in Midland and Mt. Pleasant and resides in Midland with his wife, Lydia, who is also a physician and is the vice president of quality and safety for MidMichigan Health. The couple has two grown children.

GREAT LAKES LOONS - 34 2018 MEDIA GUIDE - 35

Downtown Midla **2017 IN REVIEW**

MIDWEST LEAGUE STANDINGS

FIRST HALF

Eastern Division	\A/		DCT	CD.	Llama	Δ	Div
West Michigan Whitecaps Dayton Dragons South Bend Cubs Lansing Lugnuts Great Lakes Loons Bowling Green Hot Rods Lake County Captains Fort Wayne TinCaps	45 41 39 37 36 31 27 26	22 29 30 29 33 36 42 44	.672 .586 .565 .561 .522 .463 .391	5.5 7.0 7.5 10.0 14.0 19.0	25-10 25-11 19-15 17-16 19-15 16-16 13-21 14-21	20-12 16-18 20-15 20-13 17-18 15-20 14-21 12-23	Div 36-19 31-27 30-28 31-25 29-28 25-30 23-34 22-36
Western Division	14/		DCT	CD.		Aa	D:
Kane County Cougars Cedar Rapids Kernels Quad Cities River Bandits Beloit Snappers Clinton LumberKings Burlington Bees Peoria Chiefs Wisconsin Timber Rattlers	39 39 37 32 31 31 30 26	28 31 31 37 36 38 39 42	.582 .557 .544 .464 .463 .449 .435	2.5 8.0 8.0 9.0 10.0	Home 22-11 21-15 21-14 19-17 17-15 17-17 17-17 13-21	Away 17-17 18-16 16-17 13-20 14-21 14-21 13-22 13-21	Div 35-21 32-26 33-23 26-31 27-29 28-29 27-31 19-37

Eastern Division

Great Lakes Loons
Bowling Green Hot Rods South Bend Cubs
Pouling Cross Hot Dodg
Fort Wayne TinCaps
West Michigan Whitecaps

Dayton Dragons Lake County Captains Lansing Lugnuts

Western Division

	d Cities River Bandits
Peor	ria Chiefs
Ceda	ar Rapids Kernels
Belo	it Snappers
Clint	it Snappers on LumberKings
Kane	e County Cougars onsin Timber Rattlers
Wisc	onsin Timber Rattlers
Burli	ngton Bees

SECOND HALF

46 42 41 36 33 30 27 26	23 28 29 34 37 40 43 44	.667 .600 .586 .514 .471 .429 .386	4.5 5.5 10.5 13.5 16.5 19.5 20.5	26-9 23-12 25-10 18-17 16-19 17-18 13-22 13-22	20-14 19-16 16-19 18-17 17-18 13-22 14-21 13-22	38-20 34-24 35-23 31-27 28-30 24-34 21-37
W 42 39 36 33 33 33 29	28 31 34 36 37 37 41	.600 .557 .514 .478 .471 .471 .471	GB - 3.0 6.0 8.5 9.6 9.0 13.0	Home 24-11 21-14 20-15 18-16 17-18 16-19 13-22 10-25	Away 18-17 18-17 16-19 15-20 16-19 17-18 20-15 19-16	Div 36-22 32-26 32-26 25-33 27-31 28-30 27-31

PCT GB Home Away

GREAT LAKES LOONS - 36 2018 MEDIA GUIDE - 37

MIDWEST LEAGUE STANDINGS & LEADERS

MIDWEST LEAGUE STAND	DINGS & LEADERS	MIDWEST LEAG	GUE LEADERS
OVERALL STAND	DINGS	HITS	RUNS
Eastern Division West Michigan Whitecaps South Bend Cubs Bowling Green Hot Rods Dayton Dragons Great Lakes Loons Fort Wayne Tin Caps Lansing Lugnuts Lake County Captains W L PCT W L PCT W L PCT 45 .669 51 .669 52 .526 65 .526 68 .527 69 .507	25.0 37-33 31-39 56-60 28.0 30-38 33-35 52-62	Siri, Jose DAY 146 Sanchez, Jesus BG 145 Trammell, Taylor DAY 138 Diaz, Lewin CR 136 2 others tied at 131.	Siri, Jose DAY 92 Olivares, Edward LAN 82 Dawson, Ronnie QC 81 Sanchez, Jesus BG 81 Cameron, Daz WM 80
Lake County Captains 54 85 .388 Western Division	36.3 20-43 26-42 44-71	Siri, Jose DAY 46	EXTRA-BASE HITS Siri, Jose DAY 59
Quad Cities River Bandits 79 59 .572 Cedar Rapids Kernels 75 65 .536 Kane County Cougars 72 65 .526 Peoria Chiefs 69 70 .496 Beloit Snappers 65 73 .471	GB Home Away Div - 45-25 34-34 69-45 5.0 41-30 34-35 64-52 6.5 38-30 34-35 63-51 10.5 38-31 31-39 59-57 14.0 37-33 28-40 51-64 14.5 34-33 30-40 54-60	Trammell, Taylor DAY 41 Orimoloye, Demi WIS 38 Rengifo, Luis BG 34 Whitefield, Aaron CR 33	Tatis Jr., Fernando FW 54 Olivares, Edward LAN 52 Capel, Conner LC 51 Cameron, Daz WM 51
Clinton LumberKings 64 73 .467 Burlington Bees 60 79 .432 Wisconsin Timber Rattlers 59 79 .428	19.5 27-42 33-37 53-62 20.0 26-43 33-36 46-68	ON-BASE PERCENTAGE	TOTAL BASES
BATTING BATTER CLUB AVG G Bichette, Bo Sanchez, Jesus Tenerowicz, Robbie Wilson, Marcus CLUB AVG G LAN .384 70 Sanchez, Jesus BG .305 117 Tenerowicz, Robbie KC .295 103	AB R H HR RBI 284 60 109 10 51 475 81 145 15 82 349 43 103 11 37 383 56 113 9 54	Tatis Jr., Fernando FW .390 Wilson, Marcus KC .383 Pinero, Danny WM .377 Mineo, Alberto SB .374 Troslair, Stefan PEO .374	Siri, Jose DAY 264 Sanchez, Jesus BG 227 Tatis Jr., Fernando FW 224 Trammell, Taylor DAY 221 Potts, Hudson FW 215
Wilson, Marcus KC .295 103 Hernandez, Ramon KC .294 114 Siri, Jose DAY .293 126	445 46 131 13 72	<u>PITCH</u>	
Diaz, Lewin CR .292 122 Pinero, Danny WM .289 120 Zammarelli, Nick CLI .282 109 Ayala, Luis SB .281 114	466 47 136 12 68 422 61 122 4 56 401 48 113 6 44	PITCHER Beeker, Clark McWilliams, Sam Idrogo, Eudis Gutierrez, Alfred Santillan, Tony CLUB W- CR 11- WM 7-3 WM 7-3 Gutierrez, Alfred DAY 9-8	3 2.03 128.2 102 17 84 6 2.84 133.0 112 31 98 7 3.01 134.2 130 28 100 7 3.06 126.1 101 23 127
HOME RUNS	<u>RBI</u>	Moss, Scott DAY 13- Altamirano, Xavier BEL 8-6	6 3.45 135.2 114 48 156
Tapia, Emmanuel LC 29 Siri, Jose DAY 24 Capel, Conner LC 22 Tatis Jr., Fernando FW 21	Sanchez, Jesus BG 82 Robinson, Chuckie QC 77 Trammell, Taylor DAY 77 Siri, Jose DAY 76	Jankins, Thomas WIS 9-8 May, Dustin GL 9-1 Hudson, Bryan SB 9-3	3 3.62 141.2 141 32 121 5 3.88 123.0 121 26 113 3 3.91 124.1 128 52 81
Potts, Hudson FW 20	Cameron, Daz WM 74	<u>WINS</u>	STRIKEOUTS No. 10 To 10
Diaz, Lewin CR 33 Bichette, Bo LAN 32 Robinson, Chuckie QC 32	TRIPLES Blankenhorn, Travis CR 11 Siri, Jose DAY 11 Trammell, Taylor DAY 10	Rondon, Manuel SB 14 Moss, Scott DAY 13 LaRue, Carson QC 12 Navas, Adrian BG 12 2 others tied at 11.	Moss, Scott DAY 156 Milburn, Matt BEL 136 Rosenburg, Kenny BG 133 Santillan, Tony DAY 128 Gutierrez, Alfred WM 127

Olivares, Edward LAN 9

Liberato, Luis

CLI 9

Pereira, Anthony WM 29

ŴM 29

Cameron, Daz

GREAT LAKES LOONS - 38 2018 MEDIA GUIDE - 39

MIDWEST LEAGUE LEADERS

SAVES GAMES

Lujan, Hector	CR 1	7	Kuhnel, Joel	DAY	48
Short, Wyatt	SB 1	6	Stallings, Jesse	DAY	45
Eveld, Tommy	KC 1	4	Davis, Colton	CR	44
Siri, Dalbert	LC 1	4	Fossas, Aaron	DAY	44
2 others tie	d at 11.		Adams, Jesse	DAY	43

LOSSES WALKS

Aiken, Brady	LC	13	Aiken, Brady	LC	101
Garcia, Danny	CLI	13	Rondon, Manuel	SB	66
Miniard, Micah	LC	13	Miniard, Micah	LC	60
3 others tie	d at 11.		4 others tied	at 56	

INNINGS PITCHED HOME RUNS ALLOWED

Thomas, Jankins	WIS	141.2	Hillman, Juan LC	22
Milburn, Matt	BEL	141.0	Miniard, Micah LC	21
Hillman, Juan	LC	137.2	Navas, Adrian BG	
Romero, Wennington	DAY	136.0	6 others tied at 17.	
Moss, Scott	DAY	135.2		

COMPLETE GAMES SHUTOUTS

Maese, Justin Beeker, Clark Grey, Connor Mathewson, Chris O'Reilly, Mike		2 2 2	Bekker, Clark CR O'Reilly, Mike PEO 7 others tied at 1.	_
---	--	-------	---	---

BATTING

TEAM Bowling Green Lansing West Michigan Quad Cities South Bend Peoria Kane County Beloit Cedar Rapids Clinton Fort Wayne Dayton Burlington Lake County	AVG .271 .268 .264 .261 .258 .253 .252 .247 .247 .244 .243 .241 .240	4628 4665 4663 4660 4666 4642 4590 4605 4613 4623 4672 4559 4607	R 663 685 637 743 676 581 553 580 591 566 629 649 536 582	H 1255 1250 1218 1214 1205 1176 1155 1138 1139 1130 1129 1136 1098 1105	28 242 256 243 252 246 226 241 224 227 227 233 197 210	3B HR 32 95 39 81 36 61 35 139 48 72 33 118 32 58 32 84 57 112 33 87 42 112 33 69 28 153	583 539 492 524 552 495 568 593 472	\$0 1100 1079 988 1121 1003 1125 1135 1168 1218 1224 1365 1175 1024 1236
Great Lakes Wisconsin	.236	4589 4463	607 521	1085 1009	226 216	40 108 29 86		1294 1241
VVIDCUIIDIII	.∠∠∪	4400	ノムー	1000	Z 10	25 00	400	1241

MIDWEST LEAGUE LEADERS

PITCHING

TEAM West Michigan Cedar Rapids Kane County Beloit Quad Cities Bowling Green Peoria Great Lakes	ERA 2.77 3.26 3.35 3.55 3.63 3.72 3.81 3.86	W-L 91-45 75-65 72-65 65-73 79-59 72-65 69-70 69-70	ER 376 446 453 480 492 493 518	R 438 514 520 567 555 561 587 632	\$0 1260 1088 1176 1155 1275 1140 1097 1196	BB 358 397 421 416 574 499 423 535	SV 47 35 42 30 32 35 33 31	SHO 28 16 15 12 8 15 11 8	CG 333 1015 2
South Bend Clinton Dayton Fort Wayne Burlington Wisconsin Lake County Lansing	3.89 4.00 4.16 4.18 4.31 4.85 5.32	75-64 64-73 71-69 68-72 60-79 59-79 54-85 63-73	536 542 576 568 563 575 651 706	632 631 648 647 661 652 758 796	1151 1128 1184 1307 1187 1141 1003 1008	487 397 374 446 498 422 502 554	37 32 42 29 32 30 28 25	661166057	01310213

AWARD WINNERS

MANAGER OF THE YEAR: Mike Rabelo - West Michigan MOST VALUABLE PLAYER: Bo Bichette, Lansing PROSPECT OF THE YEAR: Bo Bichette, Lansing

ALL-STAR GAME TOP STAR: Monte Harrison, Wisconsin

LOONS' MID-SEASON ALL-STARS:

RHP Dustin May, C Keibert Ruiz, SS Brendon Davis

LOONS' POSTSEASON ALL-STARS: None

ATTENDANCE

TEAM Dayton Dragons Fort Wayne TinCaps Kane County Cougars West Michigan Whitecaps South Bend Cubs Lansing Lugnuts Wisconsin Timber Rattlers Quad Cities River Bandits Lake County Captains Peoria Chiefs Great Lakes Loons Bowling Green Hot Rods Cedar Rapids Kernels Clinton LumberKings	69 69 67 69 67 69 67 68 67 70 66 67 67 63 70 66	LOST 1 1 1 1 3 2 3 0 4 3 7 0 4 6	TOTAL 554,638 409,253 394,567 383,983 354,070 303,843 230,326 230,006 212,747 212,659 202,433 179,839 166,427 121,302	AVERAGE 8,038 5,931 5,889 5,565 5,285 4,468 3,438 3,223 3,174 3,021 2,855 2,378 1,838
Clinton Lumberkings Burlington Bees Beloit Snappers	64 67	4 6 5	121,302 67,044 64,236	1,838 1,048 959

MIDWEST LEAGUE PLAYOFFS

QUARTERFINALS

SEPTEMBER 6

 FW 2, BG 1
 FW 1-0
 W: Baez, Michel
 L: York, Mikey

 WM 3, DAY 2
 WM 1-0
 W: Szkutnik, Trent
 L: Fossas, Aaron

 CR 6, KC 5
 CR 1-0
 W: Lombana, Logan
 L: Grey, Connor

 PEO 4, OC 3
 PEO 1-0
 W: Medina, Yeison
 L: Carr, Devon

SEPTEMBER 7

QC 4, PEO 1 Series Tied 1-1 W: Javier, Cristian L: Warner, Austin CR 7, KC 3 CR wins 2-0 W: Beeker, Clark DAY 2, WM 1 Series Tied 1-1 W: Moss, Scott L: Gutierrez, Alfred FW 6, BG 4 FW wins 2-0 W: Munoz, Andres L: Serrapica, Joe

SEPTEMBER 8

DAY 4, WM 3 DAY wins 2-1 W: Webb, Alex L: Watkins, Spenser QC 8, PEO 5 QC wins 2-1 W: Sandoval, Patrick L: Shew, Anthony

SEMIFINALS

SEPTEMBER 9

QC 5, CR 4 QC 1-0 W: Balaguer, Jesus L: Mason, Ryan DAY 2, FW 1 DAY 1-0 W: Stallings, Jesse L: Valdez, Dauris

SEPTEMBER 10

FW 6, DAY 0 Series Tied 1-1 W: Lawson, Reggie L: Blandino, Matt CR 7, QC 4 Series Tied 1-1 W: Barnes, Charlie L: Blanco, Ronel

SEPTEMBER 11

QC 6, CR 1 QC wins 2-1 W: Scheetz, Kit L: Wells, Tyler FW 3, DAY 0 FW wins 2-1 W: Baez, Michel L: Jordan, Andrew

MIDWEST LEAGUE CHAMPIONSHIP SERIES

SEPTEMBER 13

QC 6, FW 3 QC 1-0 W: Balaguer, Jesus L: Avila, Pedro

SEPTEMBER 14

QC 5, FW 0 QC 2-0 W: Sandoval, Patrick L: Bachar, Lake

SEPTEMBER 16

QC 12, FW 2 QC wins 3-0 W: Blanco, Ronel L: Morejon, Adrian

LOONS LEADERS

BATTING (*MINIMUM 240 AT-BATS)

BATTING AVERAGE*

Brendon Davis - .245 Gavin Lux - .244 Saige Jenco - .242 Oneil Cruz - .240 Cody thomas - .222

HOME RUNS

Cody Thomas - 20 Carlos Rincon - 18 Jared Walker - 10 Oneil Cruz - 8 Brendon Davis - 8

DOUBLES

Brendon Davis - 19 Cody Thomas - 18 Keibert Ruiz - 16 Saige Jenco - 16 Gavin Lux - 14

ON-BASE PERCENTAGE*

Brendon Davis - .357 Saige Jenco - .354 Gavin Lux - .331 Oneil Cruz - .293 Cody Thomas - .293

STOLEN BASES

Gavin Lux - 27 Saige Jenco - 12 Mitchell Hansen - 11 Oneil Cruz - 8 4 others tied at 6.

HITS

Gavin Lux - 106 Cody Thomas - 102 Oneil Cruz - 82 Brendon Davis - 76 Keibert Ruiz - 72

RBI

Cody Thomas - 65 Carlos Rincon - 48 Gavin Lux - 39 Oneil Cruz - 36 Brendon Davis - 35

TRIPLES

Gavin Lux - 8 Jeren Kendall - 7 Saige Jenco - 6 Cody Thomas - 4 2 others tied at 3.

RUNS

Gavin Lux - 68 Cody Thomas - 59 Saige Jenco - 53 Oneil Cruz - 51 Carlos Rincon - 41

SLUGGING PERCENTAGE*

Cody Thomas - .409 Carlos Rincon - .404 Brendon Davis - .403 Saige Jenco - .379 Gavin Lux - .362

PITCHING (MINIMUM 45 INNINGS PITCHED)

WINS

Dustin May - 9 Leo Crawford - 7 Andre Scrubb - 6 2 others tied at 5.

SAVES

Angel German - 7 Nolan Long - 4 Miguel Urena - 4 Sven Schueller - 3 Dan Jagiello - 3

ERA

Sven Schueller - 1.49 Andre Scrubb - 1.74 Chris Mathewson - 3.11 Vinny Santarsiero - 3.33 A.J. Alexy - 3.67

STRIKEOUTS

Dustin May - 113 Chris Mathewson - 102 Jordan Sheffield - 91 A.J. Alexy - 86 Devin Smeltzer - 57

FINAL STATISTICS

BATTING

BATTER	Avg.	G	AB	R	Н	2B	3B	HR	RBI	ВВ	SO	SB	CS
Tyler Adkison	.208	15	48	8	10	6	0	0	7	11	21	3	0
Shakir Albert	.231	4	13	2	3	2	0	0	2	2	5	2	0
Steve Berman	.224	65	219	13	49	12	0	0	23	15	35	1	0
Brock Carpenter	.261	7	23	2	6	0	0	1	3	3	9	1	0
Oneil Cruz	.240	89	342	51	82 76	9	1	8	36	28	110	8	7 7
Brendon Davis	.245	86 28	310 94	39 12	76 20	19 8	3	0	35 14	47 6	107 18	0	0
Gage Green Mitchell Hansen	.198	28 74	94 263	32	20 52	9	3	5	25	32	75	11	3
Starling Heredia	.212	26	99	14	21	6	1	1	8	10	38	5	1
Garrett Hope	.250	1	4	0	1	1	Ó	Ó	1	0	0	Õ	Ò
Saige Jenco	.242	90	293	53	71	16	6	4	28	47	75	12	8
Jeren Kendall	.221	35	140	21	31	5	7	2	18	13	42	5	8
Gavin Lux	.244	111	434	68	106	14	8	7	39	56	88	27	10
Zach McKinstry	.308	17	52	10	16	7	0	1	3	17	10	2	1
Eric Meza	.233	30	103	3	24	5	0	1	13	7	19	0	0
Brandon Montgomery	.296	8 10	27 27	3	8	2	0	0	6	3 6	7 6	1	0
Brayan Morales Luis Paz	.185 .196	39	27 143	2 16	5 28	4	0	0	17	10	6 41	2	0
Moises Perez	.196	41	137	14	29	8	1	0	12	8	36	6	1
Gersel Pitre	.247	27	85	12	21	5	Ó	0	5	7	20	0	1
Zach Reks	.309	17	55	4	17	2	ñ	0	3	7	13	1	Ĺ.
Carlos Rincon	.198	87	334	41	66	13	1	18	48	32	143	6	1
Errol Robinson	.247	22	77	13	19	5	1	3	13	6	21	6	1
Ramon Rodriguez	.000	1	3	0	0	0	0	0	0	0	2	0	0
Keibert Ruiz	.317	63	227	34	72	16	1	2	24	18	30	0	0
Cristian Santana	.322	44	174	18	56	9	0	5	25	5	42	0	1
Cody Thomas Darien Tubbs	.222 .137	121 16	460 51	59 6	102 7	18 1	4	20	65 5	43 7	150 12	6 2	7
lared Walker	.137	41	134	18	7 34	10	1	10	30	11	51	3	2
Connor Wong	.278	27	97	19	27	6	Ó	5	18	7	26	1	1
Nick Yarnall	.217	37	120	20	26	7	1	4	15	22	41	Ó	ó
Totals	.236	139	4589	607	1085	226	40	108	541	486	1294	114	66

PITCHING

GAME-BY-GAME

1ST HALF

DATE	OPPONENT	SCORE	REC	WINNER	LOSER	SAVE	ATT.
04/06 04/07a	Lansing Lansing	PPD, Resch L, 3-6	0-1	Maese	Gonsolin	Lietz	800
04/07b 04/08	Lansing @ Lansing	L, 0-2 L, 8-9	0-2 0-3	Encina Jackson	Osuna Stolo	McClelland	1,274 6,423
04/09	@ Lansing	L, 9-10	0-4	Snead	Santos		2,063
04/10 04/11	@ Lake County @ Lake County	Ŵ, 6-2 L, 4-6	1-4 1-5	Soto Krauth	Hillman Curry	Gonsolin Martinez	944 702
04/12 04/13	(a) Lake County	W, 3-2 L, 3-6	2-5 2-6	Santarsiero Cox	Ryań		759 1.144
04/14	Dayton Dayton	L, 0-2	2-7	Olson	Sántos Long	Hendrix	1,314
04/15 04/17	Dayton South Bend	W, 7-1 W, 5-4	3-7 4-7	Soto Curry	Jordan Miller	Schueller	1,775 1,871
04/18	(a) South Bend	L, 6-9	4-8	Robinson	Crawford	Serraciier	3,242
04/19 04/20	South Bend Fort Wavne	L, 0-3 L, 5-7	4-9 4-10	Swarmer Bednar	De Paula Berman		1,789 1,268
04/21 04/22	Fort Wayne Fort Wayne	L, 5-7 W, 6-4 L, 2-12	5-10 5-11	Duester Smith	Stillman De Paula	Sheckler	1,042 2,182
04/23	Fort Wayne	W. 5-4	6-11	Schueller	Monroe	SHECKIEI	1,677
04/24 04/25	Lake County Lake County	W, 7-1 W, 9-0	7-11 8-11	Santarsiero Smeltzer	Aiken Bieber	Urena	852 853
04/26	Lake County	W, 7-0	9-11	Soto	Hillman	Orena	772
04/27 04/28	@ Dayton ' @ Dayton	L, 1-9 PPD, Resch	9-12 reduled to	Santillan April 29	Sheffield		7,491
04/29a 04/29b	@ Dayton	L, 0-9 L, 0-5	9-13 9-14	Moss	Crawford		 7.863
04/30	@ Dayton @ Dayton	L, 1-7	9-15	Romero Hendrix	May Smeltzer		8,141
05/02 05/03	Burlington Burlington	L, 2-5 W, 5-3	9-16 10-16	Vinson Schueller	Alexy Smith	De Los Santos	707 1,012
05/04	Burlington	W, 2-1	11-16	Crawford	Herrin		3,013
05/05 05/06	Peoria Peoria	L, 2-4 W, 8-4	11-17 12-17	Santos Santarsiero	French Carter		1,504 2,858
05/07 05/08	Peoria County	W, 2-1 L, 1-4	13-17 13-18	Soto Duplantier	Kilichowski Sheffield	Schueller Eveld	1,732 1,775
05/09	@ Kane County @ Kane County	W, 4-1	14-18	Crawford	Mark	Duester	5,563
05/10 05/11	Kane County Clinton	W, 8-3 W, 7-3	15-18 16-18	Urena Smeltzer	Winston Newson		7,562 670
05/12	@ Clinton	L, 3-8	16-19	Garcia	Alexy		1,110
05/13 05/15	@ Clinton Lake County	L, 4-7 W, 3-2	16-20 17-20	Miller Urena	Soto Krauth	German	1,079 1,106
05/16 05/17	Lake County lake County	L. 2-4	17-21 17-22	Aiken Herrera	Smeltzer Schueller	Siri Ryan	1,314 4,325
05/18	@ Fort Wavne	L, 7-10 SSPD, Resu W, 17-8	imed on I	May 19		Ryall	
05/19a 05/19b		\/\/ 2-1	18-22 19-22	Long Soto	Sheckler Rodriguez	German	5,357 6,647
05/20	@ Fort Wayne	W, 7-1	20-22	May	Bolanos		5,633
05/21 05/22	@ Fort Wayne Dayton	L, 0-4 W, 5-4	20-23 21-23	Keel Long	Crawford Kuhnel	Bednar	5,391 1,502
05/23 05/24a	Dayton Dayton	PPD, Resch SSPD, Resu		o May 24			
05/24b	Daýton	PPD, Resch	reduled to	o Juine 23			
05/25a 05/25b	Dayton Dayton	W, 2-1 L, 6-14	22-23 22-24	Mathewson Moss	Kuhnel May		1,263 5,469
05/26	@ Lansing	W, 12-8 W, 7-2	23-24	Scrubb	Encina		3,715
05/27 05/28	@ Lansing @ Lansing	L. 0-1	24-24 24-25	French Saucedo	Hall Schueller		6,811 2,966
05/29 05/30	@ Lansing West Michigan	W, 5-3 W, 8-5	25-25 26-25	Stolo May	Deramo Gutierrez		3,840 1,235
05/31	West Michigan	L, 1-2	26-26	Castro	Smeltzer	Foley	4,431
06/01 06/02	West Michigan Bowling Green	L, 2-3 W, 3-2	26-27 27-27	Sodders Long	Santarsiero Busfield	Schreiber Urena	2,861 3,029
06/03	Bowling Green	L, 0-6	27-28	Burke	Sheffield		4,408 2.949
06/04 06/06	Bowling Green West Michigan	Ŵ, 11-0 W, 3-1	28-28 29-28	May German	Ortiz Schreiber	Long	2,949 8,020
06/07 06/08	West Michigan West Michigan	L, 2-9 W. 6-5	29-29 30-29	Castro Schueller	Crawford Shull	Long	5,703 7,687
06/09	South Bend	W. 4-0	31-29	Sheffield	Robinson	German	2,585
06/10 06/11	South Bend South Bend	L, 3-5 W, 4-3	31-30 32-30	Moreno Duester	May Peyton	Short Long	4,570 3,406
06/12 06/13a	South Bend	W, 7-1	33-30 34-30	Crawford	Hudson	Schueller German	2,261
06/13b	@ Dayton	W, 3-1 L, 2-4	34-31	Alexy Fossas	Jordan Stolo	Hendrix	8,143
06/14 06/15	Dayton Dayton	L, 2-4 W, 8-3	34-32 35-32	Bailey Mav	Sheffield Santillan	Fossas	8,140 8,548
06/16	Bowling Green	L. 5-12	35-33	Busfield	Mathewson	Ramos	4,438
06/17 06/18	Bowling Green Bowling Green	Ŵ, 9-3 Canceled (F	36-33 Rain)	Crawford	Pike		3,489

2017 Midwest League All-Star Game (Midland, MI) - West All-Stars 5, East All-Stars 2


GREAT LAKES LOONS - 44 2018 MEDIA GUIDE - 45

GAME-BY-GAME

2ND HALF

DATE	OPPONENT	SCORE	REC	WINNER	LOSER	SAVE	ATT.
06/22 06/23a	South Bend South Bend	SSPD, Resi W. 4-3	umed on 1-0		Hockin		6,044
06/23b	South Bend	W. 4-3	2-0	Urena Scrubb	Cheek		2.825
06/24	South Bend	1 2-/	2-1	Hudson	Sheffield	Short	3.132
06/25	South Bend	W, 2-1	3-1	Stolo	Silverio		2,711
06/26	@ Lake County	L, 2-5	3-2	Miniard	Crawford		1,680
06/27	@ Lake County	L, 3-4	3-3	Martinez	Mathewson	Siri	1,337
06/28 06/29	a Lake County	W, 4-0 W, 10-4	4-3 5-3	Scrubb Sheffield	Lee		3,057 2,459
06/30	@ Lake Countý West Michigan	W, 4-3	6-3	Stolo	Garza St. John		2,632
07/01	West Michigan	L, 3-8	6-4	Watkins	Crawford	Houston	4.113
07/02	West Michigan	L, 2-6	6-5	Jimenez	Moseley		2,727
07/03	West Michigan	W, 4-1	7-5	Alexy	Castro	Stolo	5,214
07/04 07/05	@ South Bend @ South Bend	L, 4-5 W, 5-2	7-6 8-6	Knighton	Moseley	C	6,855 3,507
07/05	(a) South Bend	VV, 5-2 L, 6-12	8-7	May Paulino	Peyton Crawford	German	4,905
07/07	@ Bowling Green	L. 3-12	8-8	Rosenberg	Abdullah		3,089
07/08	@ Bowling Green	L, 2-5	8-9	Pike	Alexy	Serrapica	3,009
07/09	@ Bowling Green	L, 2-7	8-10	Navas	Sheffield		1,688
07/10 07/12	@ Bowling Green	L, 1-9 L, 2-7	8-11 8-12	Ortiz Brown	May Crawford		1,944 2,801
07/12	Wisconsin Wisconsin	L, 2-7 L, 1-9	8-13	Brown	Abdullah		3,485
07/14	Wisconsin	L, 3-5	8-14	Herrera	Alexy	Cross	3,783
07/15	Beloit	1.1-5	8-15	Altamirano	Sheffield	0.000	5,229
07/15 07/16	Beloit	L, 1-/	8-16	Erwin	May		3,189
07/17	Beloit	W, 5-2	9-16	Crawford	Martinez	Long	2,680
07/19 07/20	@ Cedar Rapids	W, 8-3	10-16 11-16	Mathewson	Carlini IV		1,874
07/20	@ Cedar Rapids @ Cedar Rapids	W, 10-0 L, 4-7	11-16	Jimenez Sanders	Beardsley Alexy	Lujan	2,560 2,207
07/27	(a) Quad Cities	L, 5-6	11-18	Rosado	Muhammad	Montano	4,851
07/22 07/23	Quad Cities	W, 6-3	12-18	May	Ramirez	German	2,796
07/24	@ Quad Cities	W, 2-1	13-18	Crawford	Blanco	Scrubb	2,838
07/26	Bowling Green	PPD, Resch W. 2-1	neduled t 14-18		Busfield		
07/27a 07/27b	Bowling Green Bowling Green	W, 1-0	15-18	Mathewson Jagiello	Yepez	German	5,204
07/28	Bowling Green	L. 2-11	15-19	Rosenberg	Alexy	derman	5,429
07/28 07/29	@ Lansing	W, 6-2	16-19	Scrubb	Eller'		8,230
07/30	@ Lansing	L, 5-7	16-20	Ellenbest	May	Carkuff	6,333
07/31 08/01	@ Lansing	L, 7-13 W, 5-1	16-21 17-21	Diaz Ruibal	Crawford Eller		2,732
08/02	@ Lansing @ Dayton	W, 8-2	18-21	Felix	Machorro	Jimenez	4,568 8,526
08/03	(a) Dayton	W, 16-5	19-21	Sheffield	DeSclafani	JIIIICIICZ	8,498
08/04	@ Daýton	W, 4-2	20-21	May	Moss	Jagiello	7,966
08/05	Fort Wayne	L, 4-5	20-22	Rodriguez	Scrubb		6,181
08/06 08/07	Fort Wayne Fort Wayne	L, 3-4 L, 1-3	20-23 20-24	Bolanos Baez	Mathewson Felix	Galindo	4,172 2,136
08/08	Fort Wayne	L, 1-5 L, 1-4	20-24	Miller	Ruibal	dalliluu	3,018
08/10	@ West Michigan	L, 9-10	20-26	Sittinger	Scrubb		9,360
08/11	@ West Michigan	L, 0-6	20-27	Castro	Crawford	Szkutnik	6,300
08/12	@ West Michigan	W, 3-0	21-27	Mathewson	Idrogo	Moseley	9,016
08/13 08/14	@ West Michigan Lansing	L, 1-6 L, 0-5	21-28 21-29	Gutierrez Ellenbest	Ottesen Jimenez		6,702 2,729
08/15	Lansing	W, 12-2	22-29	May	Ravel		2,723
08/16	Lansing	W, 10-6	23-29	Scrubb	Hartman		4,216
08/17	Lansing @ Fort Wayne	W, 8-1	24-29	Crawford	Murphy		4,555
08/18		L, 5-18	24-30	McDade	Zabala		6,706
08/19 08/20	@ Fort Wayne @ Fort Wayne	W, 10-1 W, 2-1	25-30 26-30	Jimenez Mathewson	Baez Valdez	Scrubb	8,009 7,237
08/21	@ Fort Wayne	W, 5-3	27-30	May	Hernandez	Moseley	4,601
08/22	Lansing	L, 4-7	27-31	Murphy	Tavarez	Carkuff	2,867
08/23	Lansing	W, 7-2	28-31	Scru'bb [*]	Rodriguez		2,378
08/24	Lansing	W, 5-2	29-31	Kasowski	Ellenbest	Jagiello	4,816
08/25	Dayton	L, 1-10 W, 5-4	29-32	Romero	Mathewson	Nova	5,044
08/26 08/27	Dayton Dayton	W, 5-4 L, 0-2	30-32 30-33	Muhammad Santillan	Webb Tavarez	Jagiello Adams	4,816 4.322
08/28	Dayton	L, 0-2 L, 3-6	30-33	lordan	Ottesen	Fossas	2,213
08/30	@ Fort Wayne	L, 5-7	30-35	Bolanos	Kasowski	Rodriguez	4,780
08/31	@ Fort Wayne	W, 4-2	31-35	Muhammad	Galindo	0	6,660
09/01	@ Fort Wayne	L, 2-5	31-36	Hernandez	Ruibal	NI I	6,331
09/02 09/03	Lake County Lake County	W, 7-4 W, 8-7	32-36 33-36	Zabala Jagiello	Hillman Mingo	Nealy	4,374 4,104
09/03	Lake County	Canceled	22-20	Jakieno	Mingo		4,104

2017 Postseason Results on pages 42



GREAT LAKES LOONS - 46 2018 MEDIA GUIDE - 47

LOONS ALL-TIME ROSTER

A (21)

Abdullah, Imani, RHP, 2016-17 Acosta, Ryan, RHP, 2011 Adkins, James, LHP, 2007 Adkison, Tyler, OF, 2017 Aguasviva, Geison, LHP, 2008-09 Aguilar, Alexis, INF, 2013 Ahart, Devin, OF, 2014 Ahmed, Michael, UT, 2015 Akins, Nick, OF, 2011-12 Albert, Shakir, OF, 2017 Allen, Jimmy, UT, 2015 Alvarez, Yadier, RHP, 2016

Ames, Steve, RHP, 2010 Anderson, Chris, RHP, 2013 Anderson, Isaac, RHP, 2015-16 Anton, Rick, LHP, 2011 Apodaca, Juan, C, 2007 Arano, Victor, RHP, 2014 Araujo, Victor, RHP, 2012, 2014 Arredondo, Jesus, INF, 2012 Ayon, Andres, OF, 2016

B (33)

Baez, Pedro, 3B, 2008

Baldwin, James, OF, 2012-13 Banks, Stetson, OF, 2010 Bare, Crayton, LHP, 2013 Barlow, Scott, RHP, 2014-15 Bass, Brian, RHP, 2016 Baune, James, RHP, 2014 Bawcom, Logan, RHP, 2011 Beatty, Matt, INF, 2015 Becker, Joe, INF, 2008-11

Bell, Josh, 3B, 2007 Berezay, Matt, OF, 2007 Bergjans, Tommy, RHP, 2015 Berman, Stevie, C, 2016-17 Bird, Zachary, RHP, 2013-14 Blevins, Bobby, RHP, 2008-09 Boothe, Robert, RHP, 2009, 2011 Bosnik, Jesse, 3B, 2011-12 Boudreaux, Justin, INF, 2012 Boyle, Michael, LHP, 2015-16 Brannon, Blake, RHP, 2007-09 Bray, Adam, RHP, 2016 Brigham, Jeff, RHP, 2015 Brooks, Doug, RHP, 2007 Brooks, Parker, C, 2007 Broussard, Ioe, RHP, 2015 Brown, Geoff, LHP, 2012-13 Brown, Kevin, RHP, 2016 Budkevics Pete RHP 2011

Buehler, Walker, RHP, 2016 Burgos, Alex, LHP, 2016 Burgos, Raul, RHP. 2011 Buss, Nick "Chili", OF, 2009-10

C (35)

Calfee, Clay, 1B, 2009 Calhoun, Willie, INF, 2015 Campbell, James, RHP, 2012-15 Campbell, Matt, RHP, 2014-15 Capellan, Jose, C. 2013-14 Carela, Daniel, RHP, 2012-13 Carpenter, Brock, 3B, 2017 Carter, James, RHP, 2017 Cash, Ralston, RHP, 2012-14

Castillo, Arismendy, RHP, 2007 Castillo, Deivy, OF, 2016 Caughel, Lindsey, RHP, 2013, 2015 Cavazos-Galvez, Brian, OF, 2010 Cedeno, Juan, LHP, 2008 Celli, Federico, OF, 2015, 2016 Chigbogu, Justin, 1B, 2014-15 Chirinos, Luis, RHP, 2014 Christenson, Ryan, LHP, 2010-11 Chubb, Austin, C, 2015 Cilladi, Steve, C, 2011 Coleman, Paul, LHP, 2007 Collado, Keyter, C, 2011 Cone, Derek, RHP, 2011 Contreras, Edwin, RHP, 2010 Cordero, Josmar, UT, 2014-15 Cotton, Jharel, RHP, 2013, 2015 Coulombe, Danny, LHP, 2012 Cowen, Austin, C, 2013 Coyle, Bobby, OF, 2011

Crawford, Leo, LHP, 2016-17

Crouse, Logan, RHP, 2017

Cruz. Oneil. SS, 2017

Cuevas, Noel, OF, 2012

Curletta, Joey, OF, 2014

Curry, Parker, RHP, 2017

Crescentini, Marcus, RHP, 2016

D (21)

Dalton, Parker, INF, 2008-09 Davis, Brendon, SS, 2016-17 De La Rosa, Rubby, RHP, 2010 De Leon, Jose, RHP, 2014 De Paula, Luis, LHP, 201617 Dean, Blake, 1B, 2011 Dean, Nick, INF, 2015-16 DeJong, Scott, OF/IB, 2015 Delmonico, Tony, C, 2009 Diaz, Amalio, RHP, 2012 Diaz, Jose "Jumbo", RHP, 2007 Diaz, Wilfredo, LHP, 2008 Dickson, O'Koyea, 1B, 2012 Dixon, Brandon, 3B, 2013 Domecus, Steve, C, 2011 Dominguez, Jose, RHP, 2012 Downing, Gregg, LHP, 2013 Drake, Yadir, OF, 2015 Drowne, Michael, LHP, 2011 Duester, Patrick, RHP, 2017 Dutton, Jon, LHP, 2008-09

E (5)

Eadington, Eric, LHP, 2012 Edge, Andrew, C, 2012 Eovaldi, Nathan, RHP, 2009 Erickson, Gorman "Griff", C, 2010 Estevez, Omar, 2B, 2016

F (14)

Farmer, Kyle, C, 2014

Feliciano, Roberto, LHP, 2009 Felix, Carlos, RHP, 2017 Felix, Francisco, RHP, 2007 Ferguson, Caleb. LHP, 2016 Fernandez, Roberth, LHP, 2015 Fernandez, Pablo, RHP, 2015 Ferreras, Luis, RHP, 2008 Fields, Daniel, OF, 2016

Figueroa, Jonathan, LHP, 2007 Franco, Bladimir, 3B, 2013 French, Austin, LHP, 2017 Frias, Carlos, RHP, 2013

Fuller, Justin, INF, 2007-08

G (34)

Gallagher, Austin, 1B, 2009 Garabedian, Alex, C, 2008 Garate, Victor, LHP, 2008 Garcia, Alan, RHP, 2013 Garcia, Johan, INF, 2010 Garcia, Jon, OF, 2011

Garcia, Luis, RHP, 2009 Garcia, Yimi, RHP, 2012

Garcia, Yossandy, OF, 2008 Gardner, Michael, RHP, 2007 Garlick, Kyle, OF, 2015 Garvey, Robbie, OF, 2013 Gaudi, Nick, RHP, 2010 German, Angel, RHP, 2016-17 German, Yulkin, LHP, 2007 Giles, Tommy, OF, 2007 Gomez, Cristian, INF, 2015-16 Gomez, Gustavo, RHP, 2011-12 Gomez de Segura, Matt, RHP, 2007 Gonsolin, Tony, RHP, 2016-17 Gonzalez, Adolfo, INF, 2007 Gonzalez, Elevys, INF, 2013 Gonzalez, Sawil, RHP, 2013 Gonzalez, Victor, LHP, 2015-16 Gonzalez, Yeuri, RHP, 2015 Gordon, Dee, SS, 2009

Gould, Garrett, RHP, 2011 Grana, Kyle, RHP, 2017 Green, Gage, UT, 2015-17 Grider, Casio, UT, 2011, 2013 Griggs, Scott, RHP, 2012-13, 2015 Guerra, Javy, RHP, 2009 Guerrero, Pedro, INF, 2010, 2012 Guzman, Kevin, RHP, 2015

H (16)

Hatch, Anthony, 3B, 2009 Harris, Greg, RHP, 2014 Harrison, Garrett, LHP, 2016-17 Helsabeck, Wes, LHP, 2016 Henderson, Chris, INF, 2011 Hennigan, Dan, INF, 2015 Henson, Jake, C, 2016 Hering, Colin, LHP, 2015 Hermeling, Alex, RHP, 2016 Hermsen, Jake, LHP, 2013 Hernandez, Bryant, INF, 2010-11 Herrera, Elian, UT, 2007, 2009

Hershiser, Jordan, RHP, 2012-14 Hoenecke, Paul, INF, 2013-14 Holland, Malcolm, UT, 2013-14 Holmes, Grant, RHP, 2015 Hooper, Kyle, RHP, 2014-15 Hope, Garrett, C, 2016-17 Housey, John, RHP, 2011 Hunt, Bridger, OF, 2007 Hunt, leff, 3B, 2012

I (4)

Iden, David, 2B Isabel, Ibandel, 1B, 2016

LOONS ALL-TIME ROSTER

Istler, Andrew, RHP, 2016

J (10)

Jacobs, Chris, 1B, 2010-11 Jagiello, Dan, RHP, 2017 Jansen, Kenley, C, 2007-08 lenco, Saige, OF, 2016-17 Jimenez, Melvin, RHP, 2017 Johnson, Michael, LHP, 2014 Johnson, Steven, RHP, 2007-08 Jones, Joe, RHP, 2007

Jones, Matt, 1B, 2016 Iones, Owen, RHP, 2013

K (8)

Kanaby, Erik, OF, 2008-09 Kasowski, Marshall, RHP, 2017 Kendall, Jeren, OF, 2017 Kennedy, Garrett, C, 2015-16 Kershaw, Clayton, LHP, 2007 Kowalczyk, Karch, RHP, 2015-16 Kremer, Dean, RHP, 2016

Kutz, Given, RHP, 2008

L (15)

Lambo, Andrew, OF/1B, 2008 Landon, Logan, OF, 2015-Landry, Leon, OF, 2011 Laney, Matt, LHP, 2012 Lara, Christian, IF, 2010-11 Lee, Ji-Mo, RHP, 2010 Lee, Zach, RHP, 2011

Leon, Julian, C, 2015 Linares, Johnathan, C, 2013 Lima, Joel, RHP, 2012-13 Lindblom, Josh, RHP, 2008

Lizarraga, Francisco, INF, 2007-08 Long, Nolan, RHP, 2015-17 Lopez, Esteban, C, 2008-09 Lux, Gavin, INF, 2017

Magill, Matt, RHP, 2010

Malone, Chris, RHP, 2007

M (37)

Martin, Ethan, RHP, 2009 Martin, Jarret, LHP, 2012 Martinez, Brandon, RHP, 2012-15 Martinez, Jonathan, RHP, 2013-14 Mateo, Jackson, RHP, 2012 Mathews, Brian, INF, 2007-09 Mathewson, Chris, RHP, 2017 Matre, Steve, RHP, 2011 Mattingly, Preston, INF, 2007-08, 2011 Mattison, Kieran, RHP, 2008 May, Dustin, RHP, 2017 Maynard, Pratt, C. 2012 McDonnell, Rob, LHP, 2016 McGeary, Jack, LHP, 2014

McGough, Scott, RHP, 2011 McKinstry, Zach, INF, 2016-17 Melgarejo, Thomas, LHP, 2007-08 Meza, Erick, 1B, 2016-17 Meza, Luis, RHP, 2013 Mier, Jessie, C, 2008 Mieses, Johan, OF, 2015

McGee, Lenell, OF. 2010

Miller, Aaron, LHP/OF, 2009, 2013 Miller, Justin, RHP, 2008-10 Mirabal, Charlie, INF, 2011 Molina, Jose Alberto, LHP, 2015 Montgomerie, Wills, RHP, 2017 Montgomery, Brandon, INF, 2017 Montgomery, Bret, RHP, 2011 Morales, Brayan, Cf, 2017 Morales, Delvis, INF, 2012, 2014 Morris, Bryan, RHP, 2008 Moseley, Ryan, RHP, 2017 Mover, Dillon, INF, 2014

Muhammad, Jeremiah, RHP, 2017

N (3)

Navin, Spencer, C, 2014-15 Nealy, Colby, RHP, 2017 Noriega, Juan, RHP, 2012

0 (8)

Oaks, Trevor, RHP, 2015 Ogle, Tyler, C/1B, 2012-13 Oguistén, Faustino, INF, 2014-15 Ortiz, Jaime, 1B, 2008, 2010 O'Sullivan, Ryan, RHP, 2012 Osuna, Lenix, RHP, 2017 Ottesen, Riley, RHP, 2017 Ozoria, Arismendy, RHP, 2012-13

Palmer, Cameron, RHP, 2015

P (23)

Paroubeck, Jordan, OF, 2016 Patterson, Red, RHP, 2011 Paxson, J.B., RHP, 2010 Paz, Luis, 1B, 2017 Pederson, Joc, OF, 2011 Pedroza, Jaime, 2B, 2009 Pena, Roman, OF, 2011 Perez, Eduardo, 1B, 2007-08 Perez, Jimy, 3B, 2016 Perez, Moises, INF, 2017 Pericht, Michael, C. 2011-12 Perio, Noah, INF, 2016 Peterson, James, OF/1B, 2007 Pevsner, Andrew, LHP, 2011 Pfeiffer, David, LHP, 2007 Pfeifer, Philip, LHP, 2016 Pimentel, Elisaul, RHP, 2010 Pitre, Gersel, UT, 2017 Pittore, Gavin, RHP, 2016-17 Pope, Mark, RHP, 2014 Powell, Chris, RHP,2016 Pratt, Iordan, RHP, 2009

R (32)

Raley, Luke, OF, 2016 Ramirez, Miguel, RHP, 2007-08 Ramos, Kelvin, INF, 2015 Rathjen, Jeremy, OF, 2013 Redding, JonMichael, RHP, 2009 Reid-Foley, David, RHP, 2015 Reks, Zach, OF, 2017 Reves, Bernardo, RHP, 2015-16 Rhame, Jacob, RHP, 2014

Ricardo, Dashenko, C, 2013 Richy, John, RHP, 2014 Rincon, Carlos, OF, 2017

Rios, Edwin, INF, 2016 Rivas, Webster, C, 2013-15 Rivera, Juan INF, 2007-08 Rivera, Michael, INF, 2007 Roberts, Jordan, LHP, 2010 Robinson, Errol, SS, 2017

Robinson, Trayvon, OF, 2007 Rodriguez, Jesus, RHP, 2007 Rodriguez, Juan, RHP, 2011-12 Rodriguez, Leo, INF, 2013-14 Rodriguez, Ramon, C, 2017

Rodriguez, Steven "Paco", RHP, 2012 Rogers, Rob, RHP, 2013 Rondon, Daigoro, RHP, 2008-09 Rosario, Jovanny, OF, 2008 Rossman, Charles "Bubby", RHP 2015 Ruggiano, Brian, 3B, 2010 Ruibal, Evy, RHP, 2017 Ruiz, Keibert, C, 2017 Russell, Kyle, OF, 2009

S (51)

Sanchez, Angel, RHP, 2011, 2013 Sanchez, Raydel, RHP, 20 Sandoval, Ariel, OF, 2016 Sands, Jerry, OF/1B, 2009-10 Sanfler, Miguel, LHP, 2007-08 Santana, Alex 3B/OF, 2014-15 Santana, Dennis, RHP, 2016

Santana, Carlos, C, 2007 Santana, Cristian, 3B, 2017

Santarsiero, Vinny, RHP, 2017 Santos, Jose, RHP, 2016-17 Sartor, Matt, RHP, 2008 Savage, Will, RHP, 2010 Sborz, Josh, RHP, 2015 Scavuzzo, Iacob, OF, 2014-15

Schebler, Scott, OF, 2012 Schueller, Sven, RHP, 2017 Scott, Ryan, C, 2015 Scrubb, Andre, RHP, 2017

Seager, Corey, SS, 2013 Sell, Nick, OF, 2015 Sequera, Gregorio, RHP, 2017 Sexton, Tlm, RHP, 2007, 2011 Sheffield, Jordan, RHP, 2016-17 Shelton, Matt, RHP, 2012-13, 2015 Shines, Devin, OF, 2012-13 Silverio, Alfredo, OF, 2008-09 Smeltzer, Devin, LHP, 2017 Smit, Kyle, RHP, 2007-09

Smith, Blake, OF, 2010 Smith, Eric, C, 2013 Smith, Steve, RHP, 2009-10 Smith, Will, C, 2016 Songco, Angelo, OF/1B, 2009-10, 2012 Sopko, Andrew, RHP, 2016 Soto, William, RHP, 2016 Spitzbarth, Shea, RHP, 2016 St. Clair, Cole, LHP, 2009 Stanke, Cal, RHP, 2008 Stem, Craig, RHP, 2012-13

Stewart, Brock, RHP, 2015 Stickel, Brant, LHP, 2011 Stolo, Christian, LHP, 2017 Stover, Pat, OF, 2013

Stripling, Ross, RHP, 2015 Suarez, Gabriel, UT, 2012 Suiter, Andy, LHP, 2010 Sulbaran, Miguel, LHP, 2012-13 Sutherland, David, 1B, 2007

LOONS ALL-TIME ROSTER

Sweeney, Darnell, INF, 2012

Sylvester, Derrick, RHP, 2015

T (15)

Taloa, Rick, 1B, 2007 Tarsovich, Jordan, INF, 2015 Tate, Donovan, OF, 2016 Tavarez, Alfredo, RHP, 2017 Taylor, Brandon, INF, 2008 Taylor, Kevin, INF, 2012-13 Taylor, Thomas, RHP, 2013 Thomas, Cody, OF, 2017 Thomas, Mike, LHP, 2012 Thompson, Eric, RHP, 2002

Tolleson, Shawn, RHP, 2011 Tolleson, Shawn, RHP, 2011 Tomey, Anthony, RHP, 2008 Toscano, Dian, OF, 2016 Trinkwon, Brandon, INF, 2013-14

U (4)

Urena, Miguel, RHP, 2017 **Urias, Julio, LHP, 2013** Underwood, J.D., RHP, 2015 Uter, Kam, RHP, 2017

Tubbs, Darien, OF, 2016-17

V (12)

Van Slyke, Scott, OF, 2007-08

Valdez, Jesus, 1B, 2013 Valentin, Jesmuel, INF, 2013-14 Vanegas, Albert, RHP, 2014 Vasquez, Luis, RHP, 2010 Vazquez, Jan, C, 2012 Vela, Ivan, INF, 2015

Verdugo, Alex, OF, 2015 Vetters, Travis, 2008-09

Vieitez, İvan, RHP, 2016 Villa, Francisco, RHP, 2014 von Schamann, Duke, RHP, 2012

W (19)

^Wade, Cory, RHP, 2008Walker, Jared, INF, 2016-17 **Wall, Josh, RHP, 2007, 2010**Wallach, Brett, RHP, 2010
Wallach, Matt, C, 2009
Walter, Josh, RHP, 2009

Wampler, Tyler, INF, 2014-15 Webster, Allen, RHP, 2010

West, Jason, RHP, 2012 White, Cody, LHP, 2007 White, Garrett, LHP, 2007-08 White, Mitchell, RHP, 2016 Whiting, Brant, C, 2015-16 Wilborn, Greg, LHP, 2010-12 Windle, Tom, LHP, 2013 Winker, Joe, OF/1B, 2012-13 Wise, J.T., C, 2010 Wong, Connor, C, 2017 Wolfe, Brian, OF/1B, 2015

Y (3)

Yarnall, Nick, 1B, 2017 Ynoa, Rafael, INF, 2010 Yount, Austin, UT, 2010

Z (2)

Zabala, Aneurys, RHP, 2017 Zimmerman, Bob, RHP, 2008

425 total players

Reached MLB (53)

^MLB Rehab assignment



Julio Urias (2013)



Alex Verdugo (2015)

TIMELINE

2006

JANUARY 12: Regional community leaders, led by William Stavropoulos, announce the creation of the Michigan Baseball Foundation, formed to bring Minor League Baseball to the Great Lakes Bay Region. MBF is a 501 (c)(3) non-profit corporation formed to enhance the efforts of regional organizations that serve young people, and to enhance the efforts of regional economic development through creative partnerships and grants.



JANUARY 18: MBF confirms a signed purchase agreement with the Southwest Michigan Devil Rays, a Single-A Minor League Baseball team from Battle Creek, Michigan. The franchise played in Battle Creek from 1995-2006, Madison, Wisconsin in 1994 and Springfield, Illinois from 1982-1993.

MARCH 15: The "Name the Team" contest begins, with nearly 4,000 entries received from across the Great Lakes Bay Region and as far away as Arizona and California.

MARCH 21: The Michigan Baseball Foundation names Paul Barbeau the team's president and general manager.

APRIL 11: A crowd of nearly 800 attends the groundbreaking ceremony for the new stadium.

JUNE 2: The purchase of the SW Michigan Devil Rays is finalized, officially clearing the way for the team to relocate to the region.

AUGUST 18: Ticket packages go on sale at the team's temporary offices on Main Street in Midland, with more than 50,000 tickets being purchased during the first day of sales.

AUGUST 26: The name of the team is unveiled as the Great Lakes Loons land in Mid-Michigan. A crowd of 3,500 people gather in downtown Midland to learn the name and purchase team merchandise.

SEPTEMBER 26: Legendary Dodgers' Hall of Fame manager Tommy Lasorda travels to Michigan to announce a Player Development Contract with the Dodgers. He is accompanied by then-Dodgers Director of Player Development & Midland native Terry Collins.

OCTOBER 2: The Loons announce that The Dow Chemical Company will be the naming rights sponsor of the stadium and the facility is branded "Dow Diamond."

OCTOBER 20: Legendary Tigers catcher Lance Parrish, an eight-time Major League All-Star, is named the Loons' first manager.



2007

FEBRUARY 3: More than 1,200 job seekers attend the first Loons Job Fair in Midland, trying to get one of 200 seasonal positions.

TIMELINE

MARCH 1: Individual game tickets go on sale to the public at Loons.com and four days later in person at the Loons' Main Street offices, at Fashion Square Mall in Saginaw and by phone.

APRIL 5: The Great Lakes Loons play their first game on a chilly evening in South Bend, IN, against the Silver Hawks. Busloads of Loons fans make the trip from Michigan, while other fans gather at Dow Diamond and listen to the radio broadcast over the PA. The Loons win their first game, 10–3. Michigan-native Doug Brooks is the winning pitcher. Trayvon Robinson records the team's first hit. Top pitching prospect Clayton Kershaw starts and records the first strikeout.

APRIL 13: The Loons take the field at Dow Diamond for the first home game in franchise history. A sold-out crowd of 5,454 is on hand to see Dow Diamond dedicated and the first pitch thrown. The Loons lose the game to the Lansing Lugnuts, 6-2.



2008

JANUARY 2: Minor league veteran Juan Bustabad named the second manager in Loons' history.

MARCH 13: The Michigan Baseball Foundation announces the inaugural MBF grant recipients. Twenty-five non-profit organizations representing nine Mid-Michigan counties were selected to receive \$100,500 in grants. The MBF grant awards have become an annual tradition and have met or exceeded \$100,000 every year.

MAY 25: Clayton Kershaw makes his first major league appearance for the Dodgers and becomes the first former Loons player to make the MLB.

GREAT LAKES LOONS - 52 2018 MEDIA GUIDE - 53

JUNE 16-17: Dow Diamond hosts the 2008 Midwest League All-Star game, powered by Dow Corning. The event includes the Home Run Derby (June 16), won by Felix Carrasco, which included the entry of a high school qualifier, Kyle O'Boyle from Bullock Creek HS, who won the Hometown Hitter competition. The game itself was won by the West (5-4) on a 10th inning home run by Tim Smith, witnessed by a record-setting crowd of 5,814.

SEPTEMBER 1: The Loons conclude their second season in a game against Fort Wayne with their 10th consecutive sellout, a franchise record.

2009

MAY 9: The Loons turn a triple play, the first in team history, in the first inning of a 5-1 loss at Beloit. With the bases loaded and no outs Dominic de la Osa hit a low line drive that Loons first baseman Tony Delmonico caught shoe-top high. Delmonico stepped on first base for the play's second out. He then threw to the plate and catcher Matt Wallach fired to third baseman Parker Dalton.

SEPTEMBER 9: The Loons defeat the West Michigan Whitecaps 7–2 at Dow Diamond in the first playoff game in franchise history. The Loons defeated the Whitecaps in the series, 2–1.

SEPTEMBER 12: The Loons defeated the Fort Wayne TinCaps, 11-10, in Game 1 of the MWL Eastern Divison Championship in one of the most memorable games in team history. The Loons rallied from behind to tie the score four times -- including once on a three-run, 9th-inning home run by Jaime Pedroza -- before taking their first lead on a game-winning, 11th-inning single by Jerry Sands. The Loons were eliminated by the eventual league champion in a thrilling three-game series two days later.



TIMELINE

2010

JUNE 16: Loons clinched a first-half playoff berth with a 4-3 win over South Bend, securing a spot in the Midwest League playoffs for the second straight season.

JUNE 22: Jerry Sands is named MWL All-Star Game MVP with a two-run home run and two walks in Fort Wayne. The East won 6-2 and Sands was promoted the next day to Double-A Chattanooga.

JUNE 25: The Loons welcomed their one-millionth fan to the ballpark, Sanford resident Sue Merry, prior to an 11-2 win over South Bend.



JULY 7: Josh Wall throws the Loons first complete game shutout in an 8-0 win over Lansing. Wall scattered three hits.

SEPTEMBER 6: The Loons wrap up the 2010 regular season with a 90-49 mark, the best record in Minor League Baseball and the only team to win 90 games in the Minors in 2010. The Loons were named the Baseball America Low-A Team of the Year. That year, the Loons knocked off Fort Wayne in Round 1 of the playoffs (2-1) before falling to eventual-champion Lake County (2-1).

DECEMBER 10: Veteran minor league manager John Shoemaker is named the third skipper in Loons history, replacing Juan Bustabad, who was assigned to the Dodgers High-A Rancho Cucamonga affiliate. Bustabad was named the Midwest League Manager of the Year in his final year with the Loons.

GREAT LAKES LOONS - 54 2018 MEDIA GUIDE - 55

2011

JUNE 19: On the last day of the first half of the season, the Loons lose 5-0 to Fort Wayne while Lansing wins 8-2 at Dayton. The Loons finish the first half in a virtual tie with Lansing but the Lugnuts clinch the playoffs with a better winning percentage by .002 despite the fact that the Loons won more games (39 vs. 38).

AUGUST 26: The Loons kick off their 5th Anniversary celebrations with commemorative logos, merchandise, ballpark displays and promotions. The Loons also announce plans for the Great Lakes Reserve, a state-of-the-art ballpark destination which encompasses the entire suite level and includes a full-service bar, fully-retractable glass doors, private balcony and single-game table reservations.



NOVEMBER 18: Clayton Kershaw captures

the National League Cy Young award, the first former Loons player to win a major post-season honor. The 23-year old received 27 of a possible 32 first place votes. He led the NL in wins (21-5), ERA (2.28) and strikeouts (248).

DECEMBER 8: The Great Lakes Reserve, presented by Chemical Bank, officially opened during the URS/HSC Holiday Party. The new suite-level facility offers an entirely new experience for fans attending Loons games and other functions at Dow Diamond.

2012

APRIL 9: The Loons announce their 5th Anniversary All-Time Team, featuring LHP Clayton Kershaw, SS Dee Gordon, Field Manager Juan Bustabad and six other players with Major League experience: LF Andrew Lambo, CF Nick "Chili" Buss, 3B Josh Bell, 1B Jerry Sands, C Carlos Santana and RHP Javy Guerra.

JUNE 19: O'Koyea Dickson is selected as the MWL All-Star Game MVP in Kane County. Dickson had two hits, including a two-run home run, and scored two runs with his family in town from San Francisco to see him play. The East slaughtered the West, 18-2.

TIMELINE

DECEMBER 18: The Los Angeles Dodgers name Razor Shines the Loons' manager for 2013. Shines served in 2012 as the team's hitting coach and is the fourth manager in team history. Shines visited the Great Lakes Bay Region January 29–31, making appearances at the Bay Area YMCA, Pizza Sam's in Midland, Cumulus Radio in Saginaw and more.

2013

SEPTEMBER 4: The Loons begin their third playoff appearance after a remarkable turnaround season. Following a 27-43 first half, Great Lakes captured the second half Eastern Division wildcard with a 40-29 mark. The Loons were swept in the first round best-of-three series by South Bend.

DECEMBER 19: Scott Litle succeeds Paul Barbeau and becomes the second General Manager in Loons' history. Barbeau remains as President.

DECEMBER 23: The Los Angeles Dodgers name veteran MLB catcher Bill Haselman the Loons' manager for 2014. Haselman spent 13 seasons in the big leagues for Texas, Seattle, Boston & Detroit and worked the past two seasons as a Minor League manager in the Angels' system.

2014

APRIL 22: The Loons notch their 500th all-time victory with an 11-8 triumph over Fort Wayne at Dow Diamond. James Baune is the winning pitcher and Mark Pope is credited with the save. The club also sets a single-game record with eight stolen bases in the contest.

JUNE 9: State Street restaurant opens across from Dow Diamond in downtown Midland's East End development. An open-house block party is held to celebrate the event. Owned by the Loons and Michigan Baseball Operations, State Street offers flexible hours and a variety menu with a coffee shop, sandwich shop and bar.

JUNE 19: Six-year-old Emily Watson of Warren, Michigan becomes the two-millionth fan to attend a Loons game. Dow Chemical provides Emily and her family with two tickets to two Dodgers' games, free air fare to Los Angeles, three nights' hotel stay, tickets to Universal Studios and a \$500 Visa gift card.

GREAT LAKES LOONS - 56 2018 MEDIA GUIDE - 57

JUNE 20: RHP Jumbo Diaz makes his Major League debut for the Cincinnati Reds and becomes the 30th former Loon to reach the big leagues. Diaz pitched for Great Lakes in their inaugural season of 2007.

AUGUST 29: On the final home game of the 2014 campaign, the Loons defeat the Lake County Captains 2-1 before an announced crowd of 6,191. The mark sets a Dow Diamond attendance record.



2015

FEBRUARY 12: The Dodgers announce former Major League centerfielder Luis Matos will manage the Loons in 2015. Matos becomes the sixth field manager in team history. The native of Puerto Rico was initially named an assistant coach, but was promoted to manager upon the departure of Bill Haselman to Advanced-A Rancho Cucamonga.

JUNE 3-14: The Loons tie a franchise record with a 10-game win streak to soar up the Eastern Division standings and into the playoff race.

JUNE 20: With one game remaining in the first half of the season, the Loons clinch the fourth playoff berth in program history. The Loons finish the first half with a 38-30 record, good for second place in the Eastern Division behind the Lansing Lugnuts.

JULY 18: The Loons blow out the Lansing Lugnuts, 10-2, before a crowd of 5,769 on "Star Wars" Night to clinch the 600th win in club history. Alex Verdugo, Alex Santana and Kyle Garlick each launch home runs for the Loons. Right-handed reliever Cameron Palmer earned the win on an 86-degree evening.

TIMELINE

SEPTEMBER 3: 2013 alumnus, Corey Seager, makes his Major League debut for the Dodgers against the San Diego Padres. He goes 2-for-4 with a double, two runs and an RBI. The 21-year-old Seager becomes the 40th Loons' player to play in a Major League game.

SEPTEMBER 9: The Loons host the eighth home game in playoff history against the Lansing Lugnuts. Michael Ahmed and Garrett Kennedy both hit solo home runs late in the game, but Lansing prevails 6-5. One night later, at Cooley Law School Stadium in the state capital, a furious ninth-inning rally by the Loons is undone by a Ryan McBroom sacrifice fly in the bottom of the ninth off RHP Tommy Bergjans. The Lugnuts escape with a 5-4 win and end the Loons' season.

DECEMBER 21: Gil Velazquez is named the seventh manager in team history. He replaces Luis Matos, whom the Dodgers assigned to Triple-A Oklahoma City as a fourth coach under Bill Haselman. Velazquez, an Angeleno, played 17 professional seasons and previously coached on the staff of the Arizona League Dodgers.

2016

FEBRUARY 13: The Loons kick off their 10th anniversary season and unveil updated logos, uniforms and merchandise at a Dow Diamond event.



SEPTEMBER 4: In front of a sellout crowd of 5,394 on the second-to-last day of the season, Jake Henson hits a walk-off single to break a scoreless tie and clinch the Loons' fifth playoff berth in team history.

GREAT LAKES LOONS - 58 2018 MEDIA GUIDE - 59

SEPTEMBER 13: Following maybe the biggest home run in the history of the Loons, a two-run shot of the bat of Omar Estevez in the top of the 8th inning, the Loons defeat the West Michigan Whitecaps 5–2 to advance to their first-ver Midwest League Championship Series.

SEPTEMBER 18: "For the first time in franchise history, the Great Lakes Loons are champions of the Midwest League." - Chris Vosters on ESPN 100.9-FM. After the Loons travelled over 2,000 miles during their playoff run, they cap off an extraordinary season with a wild 9-8 win against the Clinton LumberKings to claim the first Midwest League Championship since the team's inception. The Loons battled back from two, seperate three-run deficits in the game. It was Logan Landon's two-run double in the 6th inning that broke the 7-7 deadlock.



<u>2017</u>

SEPTEMBER 20: For the first time since its opening, crews begin work on replacing the playing field at Dow Diamond. The grass and warning track get re-done in a process that takes a total of 21 days.

FEBRUARY 22: Loons front office members gather at Dow Diamond for a dinner to receive their championship rings for the 2016 season.

MARCH 11: At Dodgers Spring Training in Glendale, AZ, Loons players from the 2016 MWL title team are given their championship rings.

TIMELINE

JUNE 20: For the second time in franchise history, the Loons and Dow Diamond host the Midwest League All-Star Game. The Loons Carlos Rincon won the Home Run Derby by defeating Vladimir Guerreo, Jr. in the finals. Fellow Loon, Dustin May started the game on the mound for the East team and SS Brendon Davis hit a home run in the 9th inning. The West came away with a 5-2 win.



AUGUST 3: The best offensive performance in Loons history took place on this date in Dayton, OH. Against Reds Major Legaue rehabber, Anthony DeSclafani, and Dragon reliever Jesse Stallings, the Loons scored 11 first inning runs including hitting back-to-back home runs twice. Cody Thomas and Carlos Rincon teamed up for both sets of B2B jacks. It marked the first time in recored baseball histroy that a pair of teammates went back-to-back twice in the same inning. The Loons ultimately won the game 16-5 led by Thomas' three long balls and seven RBI (both franchise records).

AUGUST 26: A new Dow Diamond attendance record was set as 6,365 people saw the Loons defeat the Dayton Dragons 6-5.



GREAT LAKES LOONS - 60 2018 MEDIA GUIDE - 61

FRANCHISE FIRSTS

LOONS		DOW DIAMOND
4/5/07 at South Bend: Loons win 10-3	GAME	4/13/07 vs. Lansing: Loons lose 6-2
Doug Brooks (4/5/07 at South Bend)	WINNING PITCHER	AJ Wideman, Lansing (4/13/07)
Jesus Rodriguez (4/6/07 at South Bend)	SAVE	Paul Phillips, Lansing (4/14/07)
Clayton Kershaw (of Gerardo Parra, 4/5/07 at South Bend)	STRIKEOUT	Steven Johnson (of Scott Campbell, 4/13/07)
Trayvon Robinson (result: bunt single, 4/5/07 at South Bend)	AT BAT	Chris Gutierrez, Lansing (fly out to center, 4/13/07)
Trayvon Robinson (4/5/07 at South Bend, 1st inning)	HIT	Travis Snider, Lansing (Single, 2nd inning, 4/13/07)
Matt Berezay (4/5/07 at South Bend, 6th inning)	DOUBLE	Josh Bell, Lansing (2nd inning, 4/13/07)
Preston Mattingly (4/12a/07 at Fort Wayne, 6th inning)	TRIPLE	Travis Snider, Lansing (7th inning, 4/13/07)
Eduardo Perez (4/19/07 vs. Peoria, Game 1 of DH)	HOME RUN	Eduardo Perez (4/19/07 vs. Peoria, Game 1 of DH)
Francisco Lizarraga (8/23/07 vs. West Michigan)	GRAND SLAM	Francisco Lizarraga (8/23/07 vs. West Michigan)
Preston Mattingly (4/5/07 at South Bend, 3rd inning)	R.B.I.	Josh Bell, Lansing (2nd inning, 4/13/07)
Justin Fuller (4/5/07 at South Bend, 3rd inning)	RUN SCORED	Travis Snider, Lansing (2nd inning, 4/13/07)
Justin Fuller (4/5/07 at South Bend, 3rd inning)	WALK	Yuber Rodriguez, Lansing (2nd inning, 4/13/07)
Trayvon Robinson (4/6/07 at South Bend, 1st inn., 2nd base)	STOLEN BASE	Sean Shoffit, Lansing (of 2B, 2nd inning, 4/13/07)
Michael Rivera (by Ernesto Frieri, 4/10/07 at Fort Wayne)	HIT BATS- MAN	Justin Fuller (by Chris Reddout, 7th inning, 4/14/07)
Trayvon Robinson (4/6/07 at South Bend)	3+ HIT GAME	Travis Snider, Lansing (4/13/07)
Francisco Lizarraga (4/10/07 at Fort Wayne)	4+ HIT GAME	Travis Snider, Lansing (4/13/07)
4/5/07 at SB (C Carlos Santana to 3B Josh Bell)	DOUBLE PLAY	4/13/07 vs. Lansing (2B S. Campbell to SS C. Gutierrez to 1B M. Lane)
5/9/09 at Bel (1B T. Delmonico to C M. Wallach to 3B P. Dalton)	TRIPLE PLAY	4/19/07 vs. Peoria (3B J. Lansford to 2B M. Camp to 1B D. Lewis)
9/9/09 vs. West Michigan: Loons win 7-2	PLAYOFF GAME	9/9/09 vs. West Michigan: Loons win 7-2

SINGLE-GAME RECORDS			
CLUB MISCELLANEOUS			
LARGEST MARGIN OF VICTORY	16, 5/12/14 vs. WM (17-1 win)		
LARGEST MARGIN OF DEFEAT	18, 6/10/11 at QC(20-2 loss)		
LONGEST GAME (INNINGS)	16, three times (last: 5/24/17 vs. DAY) [2-1 win]		
LONGEST GAME (TIME)	5:22, 5/16/12 vs. WM (16 innings)		
LONGEST GAME (TIME, 9 INNINGS)	3:45, twice (last: 7/22/12 at BEL)		
SHORTEST GAME (TIME)	1:04, 6/27/08 vs. SB (4.5 innings)		
SHORTEST GAME (TIME, 9 INNINGS)	1:44, 5/5/15 at SB (3-0 loss)		
LARGEST CROWD, HOME	6,365, 8/26/17 vs. DAY (5-4 win)		
LARGEST CROWD, ROAD	12.124, 5/17/13 at LAN		
LONGEST WINNING STREAK	10, twice (6/3/15-6/14/15)		
LONGEST LOSING STREAK	9, 5/2/13-5/11/13		
CLUB BATTING			
MOST RUNS, GAME	18, twice (last: 8/20/09 at SB)		
MOST RUNS, GAME BOTH CLUBS	29, 5/9/09 vs. BUR (17-12 loss)		
MOST RUNS, INNING	11, twice (last: 8/3/17 at DAY, 1st inning) [16-5 win]		
MOST HITS, GAME POTH SHIPS	25, 5/2/09 at BEL		
MOST HITS, GAME BOTH CLUBS	36, 4/24/12 at BUR		
FEWEST HITS, GAME	0, 5/9/13 at FW		
MOST DOUBLES, GAME MOST TRIPLES, GAME	8, 8/31/10 at WM 2, 32 times (last: 9/2/17 vs. LC) [7-4 win]		
MOST HOME RUNS, GAME	7, 8/3/17 at DAY (16-5 win)		
MOST HOME RONS, GAME MOST HRS, GAME BOTH CLUBS	8, 4/28/11 at BG		
MOST HOME RUNS, INNING	5, 1st inning, 8/3/17 at DAY (16-5 win)		
MOST EXTRA-BASE HITS, GAME	12, 8/3/17 at DAY (16-5 win)		
MOST WALKS, GAME	13, 4/24a/13 at SB		
MOST STRIKEOUTS, GAME	21, 5/16/12 vs. WM		
MOST STOLEN BASES, GAME	8, 4/22/14 vs. FW		
MOST LEFT ON BASE, GAME	17, three times (last: 7/9/15 vs. LAN) [6-5 loss]		
FEWEST LEFT ON BASE, GAME	0, three times (last: 6/13/16 at LAN) [4-1 loss]		
INDIVIDUAL BATTING			
LONGEST HITTING STREAK	24, Brian Cavazos-Galvez (7/2/10-7/26/10)		
MOST CONSECUTIVE HITS	7, three times (last: Kevin Taylor, 5/10-12/13)		
MOST RUNS, GAME	5, Jaime Pedroza, 6/5/09 at WM		
MOST HITS, GAME	5, six times (last: Oneil Cruz, 7/20/17 at CR) [10-0 win]		
MOST WALKS, GAME	4, twice (last: Casio Grider, 4/16a/11 at FW)		
MOST TOTAL BASES, GAME	12, Cody Thomas, 8/3/17 at DAY (16-5 win)		
MOST DOUBLES, GAME	3, 10 times (last: Jake Henson, 9/17/16 vs. BG)		
MOST TRIPLES, GAME	2, seven times (last: James Baldwin, 6/25/12 vs. SB)		
MOST HOME RUNS, GAME	3, Cody Thomas, 8/3/17 at DAY (16-5 win)		
MOST EXTRA-BASE HITS, GAME	4, Brian Cavazos-Galvez, 7/6/10 vs. SB		
MOST RBI, GAME	7, Cody Thomas, 8/3/17 at DAY (16-5 win)		
MOST STOLEN BASES, GAME	4, James Baldwin, 7/28/13 vs. LC		
MOST STRIKEOUTS, GAME	6, Oneil Cruz, 7/4/17 at SB (5-4 (12) loss)		
CLUB PITCHING			
MOST RUNS ALLOWED, GAME	20, twice (last: 6/10/11 at QC)		
MOST RUNS ALLOWED, INNING	11, four times (last: 5th inning, 6/10/11 at QC)		
MOST STRIKEOUTS, GAME	21, 7/20/12 at WIS		
MOST WALKS ALLOWED, GAME	14, /8/17 vs. FW (4-1 (10) loss)		
MOST HITS ALLOWED, GAME	22, 6/15/08 vs. LAN		
FEWEST HITS ALLOWED, GAME	1, six times (last: 7/28 at PEO) [4-0 W]		
MOST HRs ALLOWED, GAME	5, two times (last: 6/7/15 vs. BUR)		

GREAT LAKES LOONS - 62 2018 MEDIA GUIDE - 63

SINGLE-GAME RECORDS

MOST PITCHERS USED, GAME	7, twice (last: 9/12/09 vs. FW, playoffs)
INDIVIDUAL PITCHING	
MOST INNINGS, GAME, STARTER	9, twice (last: Red Patterson, 5/31/11 vs. BUR)
MOST INNINGS, GAME, RELIEVER	6, three times (last: Chris Mathewson, 7/2/17 at WM)
MOST STRIKEOUTS, GAME, STARTER	14, Jose De Leon, 8/19/14 at FW) [5-1 W]
MOST STRIKEOUTS, GAME, RELIEVER	10, Daigoro Rondon, 6/28/08 vs. SB
MOST RUNS ALLOWED, GAME	10, Josh Wall, 8/30/10 at WM
MOST E.R. ALLOWED, GAME	9, four times (last: Yeuri Gonzalez, 5/24/15 vs. LC)
MOST WALKS, GAME, STARTER	8, twice (last: Zachary Bird, 4/26/13 at CR)
MOST WALKS, GAME, RELIEVER	7, Jordan Pratt, 4/28/09 vs. FW
MOST HOME RUNS ALLOWED, GAME	4, four times (last: Lindsey Caughel, 6/7/15 vs. BUR)
LONGEST SCORELESS IP STREAK	31 2/3, Jacob Rhame, 6/27/14—8/28/14
CLUB & INDIVIDUAL FIELDING	
MOST ERRORS, GAME, CLUB	8, 8/10/07 at PEO
MOST ERRORS, GAME, BOTH CLUBS	8, five times (last: 6/8/17 at WM) [6-5 (12) win]
MOST ERRORS, GAME, INDIVIDUAL	3, 17 times (last: Oneil Cruz, 4/18/17 at SB) [9-6 loss]
MOST DOUBLE PLAYS, GAME	5, four times (last: 4/19/15 at SB)
MOST STOLEN BASES, OPPONENT	7, twice (last: 7/8/16 vs. DAY)

LAST TIME THE LOONS...

Had a walk-off win

6/30/17 vs. West Michigan, 4-3 (11th inning, Solo HR by Carlos Rincon)

Had a walk-off HR

6/30/17 vs. West Michigan, 4-3 (11th inning, solo by Carlos Rincon)

Had a walk-off loss

8/11/17 at West Michigan, 10-9 (11th inning, single off Andre Scrubb)

Surrendered a walk-off HR

8/21/12 at West Michigan, 6-5 (9th inning, Jeff McVaney off Matt Shelton)

Hit a Grand Slam

6/28/17 at Lake County (9th inning, Keibert Ruiz off Jacob Lee)

Surrendered a Grand Slam

8/30/17 at Fort Wayne (2nd inning, Hudson Potts off Melvin Jimenez)

Hit an Inside-the-Park HR

8/26/17 vs. Dayton (3rd inning, Jeren Kendall off Scott Moss)

Surrendered an Inside-the-Park HR

8/9/12 at Lake County (Francisco Lindor off Greg Wilborn, 1st inning)

Had a Multi-HR Game (Individual)

8/26/17 vs. Dayton (Connor Wong)

Surrendered a Multi-HR Game (Individual)

8/30/17 at Fort Wayne (Hudson Potts)

Had a 3-HR Game (Individual)

8/3/17 at Dayton (Cody Thomas)

Surrendered a 3-HR Game (Individual)

Never

Hit Back-to-Back HRs

8/3/17 t Dayton (1st inn., Cody Thomas/Carlos Rincon off Jesse Stallings)

Hit 3-Straight HRs

7/30/17 at Lansing (5th inning, Saige Jenco/Jeren Kendall/Gavin Lux)

LAST TIME THE LOONS...

Surrendered Back-to-Back HRs

6/29/17 t lake County (4th inning off Jordan Sheffield)

Surrendered 3-Straight HRs

Neve

Had a 5-Hit Game (Individual)

7/20/17 t Cedar Rapids (Oneil Cruz)

Surrendered a 5-Hit Game (Individual)

7/5/16 at West Michigan (Arvicent Perez)

Surrendered a 5-RBI Game (Individual)

8/30/17 at Fort Wayne (Hudson Potts, 7 RBI)

Had a player hit for the cycle

6/5/09 at West Michigan (Jaime Pedroza)

Surrendered a cycle

Never

Pitched a Complete Game

8/6/17 vs. Fort Wayne (Chris Mathewson, 6 innings)

Allowed a Complete Game

8/6/17 vs. Fort Wayne (Ronald Bolanos)

Pitched a 9-inning Complete Game

Josh Wall, 7/7/10 vs. Lansing

Pitched a Complete Game Shutout

Iharel Cotton, 4/21a/13 vs. LC (7 innings)

Allowed a Complete Game Shutout

4/14/17 vs. Dayton (Ryan Olson)

Pitched a 9-inning Complete Game Shutout

Josh Wall, 7/7/10 vs. Lansing

Pitched a No-Hitter

Never

Got No-Hit

5/9/13 @ FW [Max Fried (5 2/3), Matthew Shepherd (1 1/3), Leonel Campos (1), Roman Madrid (1)]

Pitched a One-Hitter

7/28/14 at Peoria, W4-0 (J. Hersheiser, M. Johnson, M. Pope, M. Cambell & J. Rhame)

Were One-Hit

4/19/17 at South Bend, L 3-0 (Dylan Cease & Matt Swarmer)

Turned a Triple Play

7/31/12 at Bowling Green (SS Darnell Sweeney, 2B Pedro Guerrero, 1B O'Koyea Dickson)

Hit into a Triple Play

6/20/15 at Lansing (Jimmy Allen, 6-3 [Richard Urena to Ryan McBroom)

Stole Home

5/6/17 vs. Peoria (Oneil Cruz, double steal)

Had an opponent steal home

7/16/17 vs. Beloit (Trace Loehr, double steal)

Had a position player pitch

7/28/17 vs. Bowling Green (INF Brandon Montgomery)

Faced a position player pitcher

8/15/17 vs. Lansing (INF Luis Silva)

LAST TIME THE LOONS...

Shut out an opponent

8/11/17 at West Michigan (3-0)

Allowed a shutout

8/14/17 vs. Lansing (5-0)

Had a rainout

7/26/17 vs. Bowling Green

Had a game suspended

8/10/17 at West Michigan (10th inning)

Had a game end in a tie

6/15/15 at Quad Cities (3-3)

Had a three-game series postponed

4/9/15-4/11/15 vs. Fort Wayne (field conditions)

Had a snow delay

4/23/15 vs. West Michigan (two delays totaling 24 total minutes)

Swept a team at home

4/24/17-4/26/17 vs. Lake County

Swept a team on the road

8/2/17-8/4/17 at Dayton

Allowed a sweep

8/5/17-8/8/17 vs. Fort Wayne

Committed five errors in a game

6/8/17 at West Michigan

LOONS' NOTABLES

Grand Slams

Francisco Lizarraga, 8/22/07 vs. West Michigan (Jonah Nickerson) Matt Berezay, 8/29/07 vs. South Bend (Evan Scribner) Alfredo Silverio, 8/28/08 at West Michigan (Brayan Villareal) Jaime Pedroza, 7/8/09 at Peoria (Chris Siegfried) J.T. Wise, 4/20/10 at Lake County (Rob Bryson) Angelo Songco, 5/26/10 at Fort Wayne (Stiven Osuna) Blake Smith, 7/4/10 vs. South Bend (Eric Smith) Rafael Ynoa, 8/14/10 at Bowling Green (Jake Sullivan) Nick Akins, 4/18/11 vs. South Bend (David Holmberg) Nick Akins, 4/28/11 at South Bend (Eliazer Suero) Jesse Bosnik, 9/4/11 vs. South Bend (J.R. Bradley) Joe Winker, 4/24/12 at Burlington (Raul Alcantara) Pedro Guerrero, 5/25/12 vs. Bowling Green (Parker Markel) Pratt Maynard, 7/14/12 vs. Quad Cities (Dail Villanueva) Eric Smith, 4/13/13 at Dayton (Sean Lucas) Corey Seager, 7/29/13 vs. Lake County (Luis DeJesus) Jeremy Rathjen, 8/23/13 vs. Lansing (Griffin Murphy) Brian Wolfe, 5/2/15 vs. Dayton (Tyler Mahle) Jimmy Allen, 8/12/15 at Kane County (Josh Taylor) Ariel Sandoval, 5/21/16 vs Lansing (Sean Reid-Foley) Omar Estevez, 8/11/16 vs Lake County (Devon Stewart) Keibert Ruiz, 6/28/17 at Lake County (Jacob Lee)

LOONS' NOTABLES

3+ Home Run Games

Cody Thomas, 8/3/17 at Dayton (16-5 win)

Inside-the-Park Home Runs

Dee Gordon, 9/11/09 at West Michigan (playoffs) (Luke Putkonen) Christian Lara, 7/10/10 at Dayton (Kevin Arico) Jesmuel Valentin, 4/5/14 at Fort Wayne (Pete Kelich) Logan Landon, 5/29/16 at Bowling Green (Reece Karalus) Jeren Kendall, 8/26/17 vs. Dayton (Scott Moss)

5+ Hit Games

Jaime Pedroza, 4/30/09 at Wisconsin (5-for-5)
Blake Smith, 4/8/10 at South Bend (5-for-6)
James Baldwin, 5/21/12 at Dayton (5-for-5)
Nick Sell, 8/12/15 at Kane County (5-for-5, R, RBI)
Matt Beaty, 8/29/15 at South Bend (5-for-6, 2R, 2RBI, 2B)
Oneil Cruz, 7/20/17 at Cedar Rapids (5-for-5, 3R, HR, 3RBI, 2B)

Hit for Cycle

Jaime Pedroza, 6/5/09 at West Michigan

15+ Game Hitting Streaks

24, Brian Cavazos-Galvez, 7/2/10 - 7/26/10 (.418, 41-for-98)

19, Brian Wolfe, 5/12/15 - 8/31/15 (.436, 34-for-78)

19, Eduardo Perez, 6/23/07 - 7/27/07 (.363, 29-for-80)

16, Dee Gordon, 6/10/09 - 6/30/09 (.426, 29-for-68)

15, Justin Chigbogu, 7/15/15 - 8/2/15 (.305, 18-for-59) 15, Jovanny Rosario, 4/3/08 - 4/19/08 (.306, 19-for-62)

15, Josh Bell, 5/12/07 - 5/29/07, (.464, 26-for-56)

Triple Plays (Turned)

5/4/09 at Beloit (1B Tony Delmonico, C Matt Wallach, 3B Parker Dalton) 8/15/10 at Bowling Green (SS Rafael Ynoa, 2B Joe Becker, 1B Chris Jacobs) 5/29/11 at Ft. Wayne (CF Joc Pederson, 2B Casio Grider, C Keyter Collado) 7/31/12 at Bowling Green (SS Darnell Sweeney, 2B Pedro Guerrero, 1B O'Koyea Dickson)

Triple Plays (Against)

4/19b/07 vs. Peoria (3B Josh Lansford, 2B Matt Camp, 1B D.J. Lewis) 4/28/13 at Quad Cities (3B Rio Ruiz, 2B Austin Elkins, 1B Miles Hamblin) 6/20/15 at Lansing (SS Richard Urena, 1B Ryan McBroom)

No-Hit Games (Thrown)

None

No-Hit Games (Against)

5/9/13 @ Fort Wayne, Max Fried (5 2/3), Matthew Shepherd (1 1/3), Leonel Campos (1), Roman Madrid (1)

LOONS' NOTABLES

One-Hit Complete Games

Josh Wall, 6/27/07 @Fort Wayne (6 innings)

Two-Hit Complete Games

Bryan Morris, 6/27/08 vs. South Bend (5 innings) Michael Boyle, 5/11/16 at Fort Wayne (7 innings-Game Two)

Three-Hit Complete Games

Josh Wall, 7/7/10 vs. Lansing Red Patterson, 5/14/11 at Lansing (7 innings) Zachary Bird, 4/15/14 vs. Beloit (7 innings-Game Two)

12+ Strikeout Games

14, Jose De Leon, 8/19/14 at Fort Wayne

12, Clayton Kershaw, 4/24/07 vs. Cedar Rapids

12, Victor Garate, 7/5/08 at Lansing

12, Greg Wilborn, 8/8/10 vs. Lansing

12, Jose De Leon, 8/29/14 vs. Lake County

10+ Game Winning Streaks (Team)

10, June 3-14, 2015 10, June 11-20, 2009

ALL-STARS

2007: Elfstrom Stadium - Geneva, Illinois

Clayton Kershaw, LHP Francisco Lizarraga, IF * Eduardo Perez, 1B Miguel Ramirez, RHP

2008: Dow Diamond - Midland, Michigan

Kenley Jansen, C

* Steve Johnson, RHP

* Andrew Lambo, OF

Miguel Ramirez, RHP

2009: Alliant Energy Field - Clinton, Iowa

* Tony Delmonico, C * Dee Gordon, S Javy Guerra, RHP * Jaime Pedroza, 2B JonMichael Redding, RHP * Kyle Russell, OF Josh Walter, RHP

ALL-STARS

2010: Parkview Field - Fort Wayne, Indiana

* Christian Lara, SS * ^ Jerry Sands, 1B Will Savage, RHP Angelo Songco, OF Luis Vasquez, RHP Allen Webster, RHP Rafael Ynoa. 2B

2011: Modern Woodmen Park - Davenport, Iowa

Red Patterson, RHP Garrett Gould, RHP Ryan Christenson, LHP

2012: Fifth Third Bank Ballpark - Geneva, Ilinois

Jarret Martin, LHP
* ^ O'Koyea Dickson, 1B
Joe Winker, 1B/OF

2013: Fifth Third Field - Dayton, Ohio

+ Jharel Cotton, RHP + Carlos Frias, RHP * Tyler Ogle, C/1B

2014: Fifth Third Ballpark - Comstock Park, Michigan

* Joey Curletta, RF * Kyle Farmer, C Mark Pope, RHP

2015: Dozer Park - Peoria, Illinois

Michael Ahmed, 3B Grant Holmes, RHP J.D. Underwood, RHP

2016: Veterans Memorial Stadium - Cedar Rapids, Iowa

Dennis Santana, RHP

2017: Dow Diamond - Midland, MI

* Dustin May, RHP Keibert Ruiz, C Brendon Davis, SS

* starter
^ MVP
+ promoted before game

ALL-STARS, AWARDS

POST-SEASON ALL-STARS

2007: *^ Clayton Kershaw, LHP | **2008:** Andrew Lambo, OF | **2009:** Tony Delmonico, C; *^ Dee Gordon, SS; * Kyle Russell, OF | **2010:** Brian Cavazos-Galvez, OF; Blake Smith, OF | **2013:** Geoff Brown, LHP | **2014:** Joey Curletta, RF | **2015:** Alex Verdugo, OF

* MWL MVP (Co-MVPs in 2009)

^ MWL Prospect of the Year

OTHER POST-SEASON AWARDS

Manager of the Year
2010: Juan Bustabad
Executive of the Year
2008: Paul Barbeau
Field of the Year / Sports Turf Manager
2007: Dow Diamond / Matt McQuaid
2009: Dow Diamond / Dan Jennings
John Henry Moss Community Service Award Nominee
2013, 2017

PITCHERS/PLAYERS OF THE WEEK

LHP Clayton Kershaw, 6/4/07 LHP Cody White, 6/25/07 SS Dee Gordon, 5/4/09 SS Dee Gordon, 6/22/09 RHP JonMichael Redding, 6/1/09 3B Anthony Hatch, 8/31/09 LHP Aaron Miller, 8/31/09 OF/1B Jerry Sands, 4/19/10 OF/1B Jerry Sands, 4/26/10 OF/1B Jerry Sands, 5/10/10 RHP Will Savage, 5/24/10 RHP Elisaul Pimentel, 6/7/10 OF Brian Cavazos-Galvez, 7/12/10 RHP Josh Wall, 7/12/10 C J.T. Wise, 9/6/10 OF Jon Garcia, 4/18/11 RHP Red Patterson, 6/6/11 OF Jon Garcia, 6/20/11 RHP Bret Montgomery, 8/15/11 RHP Scott Griggs, 7/1/13 RHP Zachary Bird, 8/26/13 RHP Jonathan Martinez, 6/26/14 LHP Michael Boyle, 5/15/16 OF Logan Landon, 8/21/16 LHP Leo Crawford, 5/7/17 3B/1B lared Walker, 8/6/17

CAREER RECORDS

BATTING AVERAGE Brian Cavazos-Galvez Jerry Sands Eduardo Perez	.318 .311 .302	* SLUGGING PERCEN Jerry Sands Kyle Russell Brian Cavazos-Galvez	JTAGE .605 .545 .520	GAMES PLAYED: OU James Baldwin Alfredo Silverio Nick Buss	TFIELD 237 214 169
GAMES PLAYED James Baldwin Alfredo Silverio Preston Mattingly	241 227 215	* ON-BASE PLUS SL Jerry Sands Kyle Russell Brian Cavazos-Galvez	UGGING 1.016 .916 .863	WINS JonMichael Redding Josh Wall <i>Three Tied at</i>	16 15 13
AT-BATS Alfredo Silverio James Baldwin Preston Mattingly	866 809 787	SACRIFICE FLIES Alfredo Silverio Nick Buss Christian Lara	9 9 9	LOSSES Justin Miller Josh Wall Bobby Blevins	18 17 17
RUNS Alfredo Silverio James Baldwin Two Tied at	112 111 110	SACRIFICE BUNTS Malcolm Holland Francisco Lizarraga Rafael Ynoa	21 16 14	+ EARNED RUN AVE Garrett Gould Michael Boyle Allen Webster	2.40 2.84 2.88
HITS Aldredo Silverio Eduardo Perez Christian Lara	238 188 183	HIT BY PITCH Spencer Navin Tyler Ogle Michael Pericht	18 16 16	APPEARANCES Miguel Ramirez Miguel Sanfler Steve Smith	84 81 70
DOUBLES Alfredo Silverio Paul Hoenecke Brian Cavazos-Galvez	49 47 43	GROUND INTO DOUE Brendon Davis Alfredo Silverio Anthony Hatch	BLE PLAY 19 18 17	GAMES STARTED Josh Wall Justin Miller Brandon Martinez	50 46 38
TRIPLES James Baldwin Dee Gordon Leon Landry	14 12 11	ERRORS Preston Mattingly Jesse Bosnik Brendon Davis	42 40 39	COMPLETE GAMES Bobby Blevins Josh Wall Chris Mathewson	2 2 2
HOME RUNS Kyle Russell Jerry Sands Alfredo Silverio RUNS BATTED IN	26 23 23	OUTFIELD ASSISTS Alex Verdugo James Baldwin Three Tied at	21 18 13	SHUTOUTS Jharel Cotton Bryan Morris Will Savage Josh Wall Michael Boyle	1 1 1 1
Angelo Songco Alfredo Silverio Kyle Russell	107 106 102	CATCHER'S C.S. Kenley Jansen Spencer Navin Two Tied at	44 43 37	SAVES Miguel Ramirez Luis Vasquez	35 20 18
Malcolm Holland Tyler Ogle James Baldwin STRIKEOUTS	107 102 86	GAMES PLAYED: CAT Kenley Jansen Michael Pericht Two Tied at	97 96 80	Craig Stem INNINGS PITCHED Justin Miller Josh Wall Brandon Martinez	289.2 282.1 225
James Baldwin Preston Mattingly Brendon Davis	331 244 225	GAMES PLAYED: FIR Jaime Ortiz Josmar Cordero Eduardo Perez	ST BASE 149 119 110	HITS Justin Miller Josh Wall	284 280
STOLEN BASES James Baldwin Dee Gordon Malcolm Holland	95 73 69	GAMES PLAYED: SEC Preston Mattingly Jaime Pedroza Rafael Ynoa	TOND 153 122 113	RUNS Justin Miller Josh Wall	269 155 151
CAUGHT STEALING Dee Gordon James Baldwin Erik Kanaby	25 19 19	GAMES PLAYED: SHO Christian Lara Dee Gordon Francisco Lizarraga	DRTSTOP 148 127 120	Brandon Martinez EARNED RUNS Josh Wall Justin Miller	136 132 127
* ON-BASE PERCEN		-		Brandon Martinez	126
Jerry Sands Tyler Ogle Tony Delmonico	.411 .391 .383	GAMES PLAYED: THI Jesse Bosnik Anthony Hatch Brian Ruggiano	RD BASE 184 123 104	HOME RUNS ALLOW Brandon Martinez Josh Wall Arismendy Ozoria	ED 22 22 19

GREAT LAKES LOONS - 70

CAREER RECORDS

HIT BATSMEN Josh Wall Justin Miller Greg Wilborn	24 20 14	BALKS Leo Crawford Victor Gonzalez Gustavo Gomez	5 5 5	BATTING AVERAGI Matt Magill Blake Brannon Clayton Kershaw	E AGAINST' .194 .195 .201
WALKS Justin Miller Josh Wall Miguel Sanfler	134 116 104	WILD PITCHES Josh Wall Justin Miller Miguel Sanfler	30 28 24	HOLDS Steve Smith Bret Montgomery Luis Meza	20 12 11
STRIKEOUTS Josh Wall Justin Miller Greg Wilborn	254 177 176	DOUBLE PLAYS IN Justin Miller Miguel Sanfler Josh Wall Brandon Martinez	38 15 15 15	* Minimum 378 plate ap per game x 140 games) + Minimum 112 innings ^ Minimum 308 batters	pitched

SINGLE-SEASON RECORDS

* BATTING AVERAGE Brian Cavazos-Galvez (2010) Eduardo Perez (2007) Dee Gordon (2009)	.318 .311 .301	STRIKEOUTS Kyle Russell (2009) James Baldwin (2012) Jaime Pedroza (2009)	180 177 162
GAMES PLAYED Scott Schebler (2012) Jaime Pedroza (2009) Angelo Songco (2010)	137 136 135	STOLEN BASES Dee Gordon (2009) James Baldwin (2012) Brian Cavazos-Galvez (2010)	73 53 43
AT-BATS Dee Gordon (2009) Jaime Pedroza (2009) Joey Curletta (2014)	538 520 516	CAUGHT STEALING Dee Gordon (2009) Erik Kanaby (2008) Malcolm Holland (2013)	25 19 16
RUNS Jaime Pedroza (2009) Dee Gordon (2009) Kyle Russell (2009)	100 96 90	* ON-BASE PERCENTAGE Tyler Ogle (2013) Tony Delmonico (2009) Kyle Russell (2009)	.401 .383 .371
HITS Dee Gordon (2009) Brian Cavazos-Galvez (2010) Joey Curletta (2014)	162 156 143	* SLUGGING PERCENTAGE Kyle Russell (2009) Brian Cavazos-Galvez (2010) Blake Smith (2010)	.545 .520 .488
DOUBLES Brian Cavazos-Galvez (2010) Kyle Russell (2009) Paul Hoenecke (2014)	43 39 37	* ON-BASE PLUS SLUGGING Kyle Russell (2009) Brian Cavazos-Galvez (2010) Blake Smith (2010)	.916 .863 .852
TRIPLES Dee Gordon (2009) Leon Landry (2011) Jovanny Rosario (2008)	12 11 10	SACRIFICE FLIES J.T. Wise (2010) Joe Winker (2012)	8 7
Casio Grider (2010) HOME RUNS	10	SACRIFICE BUNTS Rafael Ynoa (2010) Three Tied at	14 11
Kyle Russell (2009) Cody Thomas (2017) Jon Garcia (2011) Blake Smith (2010)	26 20 19 19	HIT BY PITCH Spencer Navin (2014) Jeremy Rathjen (2013) O'Koyea Dickson (2012)	15 15 14
RUNS BATTED IN Kyle Russell (2009) Andrew Lambo (2008) Jaime Pedroza (2009)	102 79 78	GROUND INTO DOUBLE PLAY Anthony Hatch (2009) Four tied at	17 13
WALKS Tyler Ogle (2013) Jaime Pedroza (2009) Kyle Russell (2009)	96 78 72	ERRORS Josh Bell (2007) Dee Gordon (2009) Preston Mattingly (2007)	35 34 30

SINGLE-SEASON RECORDS

OUTFIELD ASSISTS Alex Verdugo (2015) Joey Curletta (2014) Jon Garcia (2011)	21 13 12	Bryan Morris (2008) Will Savage (2010) Josh Wall (2010) Michael Boyle (2016)	1 1 1
CATCHER'S CAUGHT STEALING Pratt Maynard (2012) Kenley Jansen (2008) Michael Pericht (2011)	37 35 33	SAVES Luis Vasquez (2010) Miguel Ramirez (2008) Two Tied at	20 20 16
GAMES PLAYED: CATCHER Michael Pericht (2011) Gorman Erickson (2010) Kenley Jansen (2008)	83 80 78	INNINGS PITCHED Bobby Blevins (2009) Josh Wall (2010) Justin Miller (2008)	153.2 153 140
GAMES PLAYED: FIRST BASE Tyler Ogle (2013) losmar Cordero (2014) Eduardo Perez (2007)	102 90 84	HITS Bobby Blevins (2009) JonMichael Redding (2009) Josh Wall (2010)	159 149 144
GAMES PLAYED: SECOND BASE Jaime Pedroza (2009) Rafael Ynoa (2010) Jesmuel Valentin (2014)	122 113 105	RUNS Bobby Blevins (2009) Josh Wall (2010) Leo Crawford (2017)	82 80 80
GAMES PLAYED: SHORTSTOP Dee Gordon (2009) Christian Lara (2010) Brendon Davis (2016)	127 91 80	EARNED RUNS Josh Wall (2010) Bobby Blevins (2009) Gustavo Gomez (2012) Leo Crawford (2017)	72 71 69 69
GAMES PLAYED: THIRD BASE Anthony Hatch (2009) Paul Hoenecke (2014) Brian Ruggiano (2010)	123 111 104	HOME RUNS ALLOWED Raydel Sanchez (2012) Three Tied at	17 13
GAMES PLAYED: OUTFIELD Scott Schebler (2012) Two Tied at Two Tied at	130 126 125	HIT BATSMEN Josh Wall (2010) Gustavo Gomez (2012) Three Tied at	14 12 11
WINS JonMichael Redding (2009) Geoff Brown (2013) Allen Webster (2010)	16 12 12	WALKS Justin Miller (2008) Josh Wall (2010) Miguel Sanfler (2007)	74 68 63
LOSSES Zachary Bird (2014) Justin Miller (2008) Daigoro Rondon (2008)	17 11 11	STRIKEOUTS Josh Wall (2010) Matt Magill (2010) Clayton Kershaw (2007)	151 135 134
EARNED RUN AVERAGE + Garrett Gould (2011) Allen Webster (2010) Matt Magill (2010)	2.40 2.88 3.28	BALKS Leo Crawford (2017) Kevin Guzman (2015) Andrew Pevsner (2011)	5 4 4
APPEARANCES lacob Rhame (2014) Luis Meza (2013) Michael Johnson (2014)	51 51 50	WILD PITCHES Josh Wall (2010) Jordan Pratt (2009) Miguel Sanfler (2007)	20 19 15
GAMES STARTED Bobby Blevins (2009) losh Wall (2010) lonMichael Redding (2009)	27 26 26	DOUBLE PLAYS INDUCED Justin Miller (2008) Justin Miller (2009) Miguel Sanfler (2007)	19 15 12
COMPLETE GAMES Trevor Oaks (2015) Bobby Blevins (2009) Chris Mathewson (2017)	2 2 2	BATTING AVERAGE AGAINST^ Matt Magill (2010) Angel Sanchez (2011) Clayton Kershaw (2007)	.194 .198 .203
SHUTOUTS Jharel Cotton (2013)	1	HOLDS Steve Smith (2010)	17

GREAT LAKES LOONS - 72 2018 MEDIA GUIDE - 73

POSTSEASON RECORDS

MOST GAMES PLAY	ED	MOST WINS	
Nick "Chili" Buss	12	Leo Crawford	2
Joe Becker	11	Andrew Istler	2
MOST RUNS SCORE	D	MOST LOSSES	
Saige Jenco	10	Allen Webster	2
Nick "Chili" Buss	9		
Brendon Davis	8	MOST APPEARANCE	S
		Steve Smith	5
MOST HITS		Four Tied at	4
Nick "Chili" Buss	16		
Saige Jenco	15	MOST SAVES	
Two Tied at	13	Shea Spitzbarth	3
		Luis Vasquez	2
MOST DOUBLES		·	
loe Becker	4	MOST INNINGS PITC	HED
Jake Henson	4	Steve Smith	13.1
Saige Jenco	3	Aaron Miller	12
8- ,	_	Yadier Alvarez	12
MOST TRIPLES			
loe Becker	2	MOST HITS ALLOWE	D
Six Tied at	1	Bobby Blevins	12
		Greg Wilborn	12
MOST HOME RUNS		Yadier Alvarez	12
Jaime Pedroza	2		
16 Tied at	1	MOST RUNS SURRE	NDERED
		Greg Wilborn	8
MOST RUNS BATTED) IN	Four Tied at	7
Omar Estevez	9		
Three Tied at	8	EARNED RUNS SURI Greg Wilborn	RENDERED 8
MOST WALKS		Three Tied at	7
MOST WALKS		miee neu at	/
Jaime Pedroza Darien Tubbs	6	MOST HOME RUNS	MILOWED
Three Tied at	6 5	losh Wall	3
mree neu at	5	Greg Wilborn	2
MOST STRIKEOUTS		Ivan Vieitez	2
	43	Ivan viertez	2
Brendon Davis	13	MOST WALKS	
Saige Jenco	13	Greg Wilborn	7
Omar Estevez	12	Allen Webster	
MOST STOLEN BASE			6 5
MOST STOLEN BASE		Two Tied at	כ
Dee Gordon	3	MOST STRIKEOUTS	
Three Tied at	2	Steve Smith	16
		Aaron Miller	13
		Aaron Miller	13

POSTSEASON RESULTS

DATE OPP		WINNER	LOSER	SAVE	ATTEND	TIME
9/9/09 WN		Aaron Miller	Casey Crosby		4,801	2:40
9/10/09 at W		Adam Wilk	JonMichael Redding	Robert Waite	5,698	2:30
9/11/09 at W	, - , - ,	Cole St. Clair	Tyler Stohr		2,299	3:20
9/12/09 FW	W, 11-10 (11)		Zach Herr		4,029	4:16
9/13/09 at FV	V L, 4-9	Rob Musgrave	Bobby Blevins		2,734	2:58
9/14/09 at FV	V L, 3-4 (10)	Brad Brach	Cole St. Clair		3,709	3:07
9/8/10 at F\	V L, 0-1	Allen Webster	Matt Lollis	Miles Mikolas	2,462	2:36
9/9/10 FW	W, 10-5	Steve Ames	Stiven Osuna		3,917	3:01
9/10/10 FW	W, 6-4	Steve Smith	Jerry Sullivan	Luis Vasquez	3,569	3:04
9/12/10 at L	W, 10-8	Josh Wall	Giovanni Soto	Luis Vasquez	917	3:10
9/13/10 LC	L, 6-7	Francisco Jimenez	Allen Webster	Preston Guilmet	3,704	3:12
9/14/10 LC	L, 1-6	Vidal Nuno	Greg Wilborn		2,839	2:52
9/4/13 SB	L, 0-3	Aaron Blair	Chris Anderson	Jimmie Sherfy	2,331	3:15
9/5/13 at SI	3 L, 1-5	Braden Shipley	Jonathan Martinez		3,508	2:27
9/9/15 LAN	L, 5-6	Shane Dawson	Luis De Paula	Jose Fernandez	1,807	2:49
9/10/15 at LA	N L, 4-5	Dusty Isaacs	Tommy Bergjans		2,415	2:49
9/7/16- BG	W, 15-1	Dean Kremer	Jose Mujica		1,480	3:56
9/8/16 9/9/16 at B	5 L, 6-8	Yoel Espinal	Jose Santos		562	2:56
9/10/16 at B		Leo Crawford	Elias Torres	Andrew Istler	437	2:50
9/11/16 WM	,	Ivan Vieitez	Toller Boardman	Shea Spitzbarth	1,391	2:38
9/12/16 at W	,	Sandy Baez	Victor Gonzalez	Mark Ecker	2.195	2:30
9/13/16 at W	,	Andrew Istler	Drew Smith	Shea Spitzbarth		2:47
9/14/16 at Cl		Rhon Pierce	Dennis Santana		815	3:33
9/15/16 at Cl		Leo Crawford	Pablo Lopez		1,101	2:40
9/17/16 CLI	W, 4-0	Andrew Istler	Kevin Gadea	Shea Spitzbarth	3,449	2:27
9/18/16 CLI	W, 9-8	Karch Kowalczyk	Matt Walker	Dean Kremer	3,305	3:17
37 137 10 CLI	,50	March Movuiczyk	Water Walker	Dean Memer	3,303	3.17

Overall: 13-13, **Series:** 5-4

Home: 8-4 Road: 5-9



Loons front office members enjoy the team's first championship in 2016

OPENING DAY LINEUPS

April 5, 200	07	April 3, 20	08	April 9, 200	<u>)9</u>	April 8, 20°	10
Trayvon Robinson	CF	Jovanny Rosario	CF	Dee Gordon	SS	Brian Ruggiano	3B
Preston Mattingly	SS	Erik Kanaby	DH	Erik Kanaby	CF	Christian Lara	SS
Matt Berezay	LF	Preston Mattingly	2B	Jaime Pedroza	2B	Brian Cavazos-Galve	z CF
Josh Bell	3B	Andrew Lambo	LF	Austin Gallagher	DH	Angelo Songco	LF
Carlos Santana	C	Brian Mathews	1B	Tony Delmonico	C	Jerry Sands	1B
David Sutherland	1B	Pedro Baez	3B	Anthony Hatch	3B	J.T. Wise	C
Eduardo Perez	DH	Scott Van Slyke	RF	Kyle Russell	RF	Blake Smith	RF
Justin Fuller	2B	Kenley Jansen	C	Alfredo Silverio	LF	Chris Jacobs	1B
Bridger Hunt	RF	Joe Becker	SS	Matt Wallach	1B	Pedro Guerrero	2B
Clayton Kershaw	LHP	Justin Miller	RHP	JonMichael Redding	RHP	Josh Wall	RHP
W, 10-3 at S.B. A	: 989	W, 5-2 vs. DAY A:	: 4,631	W, 14-3 at DAY A:	8,385	W, 16-5 at S.B. A	: 834
WP: Doug Brooks		WP: Daigoro Rondon	1	WP: JonMichael Redd	ling	WP: Jordan Roberts	
LP: Brett Anderson		LP: Scott Carroll		LP: Matt Fairel		LP: Michael Belfiore	
		S: Miguel Ramirez					
April 7, 20	11	<u> April 6, 20</u>	12	April 4, 201	13	April 3, 20	14
Leon Landry	CF	James Baldwin	CF	Eric Smith	C	Malcolm Holland	DH
Christian Lara	SS	Kevin Taylor	2B	Jeremy Rathjen	RF	Jacob Scavuzzo	CF
Blake Dean	1B	Joe Winker	1B	Corey Seager	SS	Kyle Farmer	С
Nick Akins	LF	Scott Schebler	RF	Paul Hoenecke	3B	Paul Hoenecke	3B
Jon Garcia	RF	Noel Cuevas	LF	Devin Shines	LF	Joey Curletta	RF
Roman Pena	DH	Pratt Maynard	C	Jesus Valdez	1B	Justin Chigbogu	1B
Michael Pericht	C	Devin Shines	DH	Tyler Ogle	DH	Alex Santana	LF
Jesse Bosnik	3B	Jesse Bosnik	3B	Alexis Aguilar	2B	Jesmuel Valentin	2B
Casio Grider	2B	Delvis Morales	SS	Malcolm Holland	CF	Dillon Moyer	SS
Red Patterson	RHP	Jarret Martin	LHP	Angel Sanchez	RHP	Jonathan Martinez	RHP
L, 13-3 vs. L.C. A:	3,823	L, 3-2 at LAN A:	2,112	L, 5-2 vs. F.W. A: 3	3,765	W, 9-0 at F.W. A:	4,447
WP: Michael Goodnig	ht	WP: Brandon Berl		WP: Joe Ross		WP: Jonathan Martin	ez
LP: Red Patterson		LP: Jose Dominguez		LP: Angel Sanchez		LP: Walker Weickel	
		S: Ajay Meyer		S: Roman Mejia			
April 12, 20	15	April 9, 20	16	April 7, 201	17		
Jimmy Allen	3B	Logan Landon	CF	Saige Jenco	LF		
Alex Verdugo	CF	Omar Estevez	2B	Brendon Davis	SS		
Yadir Drake	RF	Jordan Paroubeck	LF	Oneil Cruz	3B		
Justin Chigbogu	1B	Matt Iones	1B	Carlos Rincon	RF		
Iulian Leon	C	Brendon Davis	SS	Cody Thomas	CF		
Scott DeJong	DH	Ariel Sandoval	RF	Keibert Ruiz	C		
lacob Scavuzzo	LF	Federico Celli	DH	Gersel Pitre	1B		
Michael Ahmed	2B	Garrett Kennedy	C	Luis Paz	DH		
Tyler Wampler	SS	Cristian Gomez	3B	Zach McKinstry	2B		
Brock Stewart	RHP	Michael Boyle	LHP	Leo Crawford	LHP		
W, 5-1 at W.M. A:		W, 5-4 vs LAN A:		L, 6-3 vs LAN A: 1			
WP: Brock Stewart	-,	WP: Nolan Long	_,	WP: Justin Maese			
ID A LIVE TO CONTRACT				10.T. C.			

LP: Tony Gonsolin

LP: A.J. Ladwig

LP: Tayler Saucedo

FINAL STATISTICS - 2007 SEASON

	_	_											
Apodaca, Juan Bell, Josh Berezay, Matt Brooks, Parker Fuller, Justin Giles, Tommy Gonzalez, Adolfo Herrera, Elian Hunt, Bridger Jansen, Kenley Lizarraga, Francisco Mathews, Brian Mattingly, Preston Perez, Eduardo Peterson, James Rivera, Juan Rivera, Juan Rivera, Michael Robinson, Trayvon Santana, Carlos Sutherland, David Taloa, Rick Van Slyke, Scott	Avg	\$58 108 116 6 29 34 484 9 46 20 79 23 116 59 39 6 110 886 34 21 104	AB 205 398 427 14 88 125 314 36 179 284 91 404 447 210 149 396 292 117 78 351	23 65 58 1 13 24 42 3 29 5 35 8 42 20 20 20 22 8 8 8 8	H 53 115 118 1 21 40 93 6 53 6 74 29 57 36 4 100 65 23 16 89	6 21 34 0 2 8 20 2 7 1 17 6 12 20 1 1 5 0 9 20 4 6 18	135 013 20 10 00 72 01 00 10 10	HR 8 15 3 0 1 6 5 0 1 1 6 6 1 3 14 3 4 0 2 7 1 1 2	27 62 64 1 3 18 29 3 19 6 29 2 40 60 28 16 2 31 36 11 6 35	16 39 37 1 6 11 27 1 15 7 11 5 22 34 8 1 32 40 2 1	39 109 80 1 13 30 69 10 30 18 76 119 91 67 28 3 119 45 27 22 68	58 25 80 13 73 60 11 31 81 31 22 50 04	0180245151503544093004
Totals	.261	139	4677	582	1223	3 229	32	94	528	367	108	2 104	64
Adkins, James Brannon, Blake Brooks, Douglas Castillo, Arismendy Coleman, Paul Diaz, Jose Felix, Francisco Figueroa, Jonathan Gardner, Michael German, Yulkin Gomez de Segura, Ma Gonzalez, Adolfo Johnson, Steve Jones, Joseph Kershaw, Clayton Malone, Chris Melgarejo, Thomas Peterson, James Pfeiffer, David Ramirez, Miguel Rodriguez, Jesus Sanfler, Miguel Sexton, Timothy Smit, Kyle Wall, Josh White, Cody White, Garrett	atthew	21320113000317713306881	1 2.42 2 8.82 2 5.67 8 5.36 5 5.10 0 6.75 1 0.76 0 0.90 3 5.94	1 11 13 13 13 13 13 13 13 13 13 13 13 13	11 0 0 11 9 0 3 0 4 0 0 0 0 16 0 0 0 0 0 0 0 0 0 0 0 0 0 0	SV 000200010100000101401153300102	IP 26.00 16.1 27.00 92.1 127.0 92.1 1.1 135.1 10.0 47.0 12.1 97.1 39.0 90.0 36.2 22.2 22.2 129.1 1198	7 22 11 8 6 6 3 1 1 1 1 9 6 6 7 7 4 4 2 2 6 6 2 2 2 2 2 1 1 1 6 6 4	7 7 7 7 7 7 7 7 7 7 7 7 7 7 7 7 7 7 7	7 17 5 55 5 31 1 1 1 1 1 1 1 1 1 1 1 1 1 1 1	HR 1 2 0 4 3 1 0 1 1 1 1 0 2 0 5 4 9 0 0 1 1 4 2 2 8 3 2	10 57 111 61 62 121 21 7 0 640 640 640 650 650 650 650 650 650 650 650 650 65	660 30 31 31 32 32 37 37 37 38 38 38 38 38 38 38 38 38 38 38 38 38

GREAT LAKES LOONS - 76 2018 MEDIA GUIDE - 77

FINAL STATISTICS - 2008 SEASON

<u>BATTER</u>	Avg.	G	AB	R	<u>H</u>	2B 3B	HR	RBI	BB	<u>S0</u>	SI	B CS
Baez, Pedro	.178 .195	59 41	185 133	23 14	33 26	10 1 5 0	1 0	16 3	17 11	45 35	3	1 0
Becker, Joe Dalton, Parker	.231	83	273	25	63	17 2	2	22	18	65	8	2
Fuller, Justin	.277	16	47	8	13	3 1	0	4	10	7	2	2 3 6
Garabedian, Alex	.267	54	180	12	48	13 1	3	21	11	38	0	6
Garcia, Yossandy Jansen, Kenley	.136 .227	25 79	66 247	5 31	9 56	3 0 15 0	1 9	2 27	1 23	30 72	1	2
Kanaby, Erik	.272	122	448	56	122	9 3	0	25	56	54	26	5 19
Lambo, Andrew	.288	123	472	58	136	33 2	15	79	41	110		2
Lizarraga, Francisco Lopez, Esteban	.191 .286	51 3	173 7	13 0	33 2	2 0	2	10 0	8 2	35 2	1	5 0
Mathews, Brian	.204	5 64	196	16	40	13 1	4	19	31	42	3	Ö
Mattingly, Preston	.224	92	335	37	75	14 3	6	24	16	108		1 4
Mier, Jessie Ortiz, Jaime	.278 .217	14 97	54 336	5 36	15 73	3 0 18 1	0 13	5 48	0 33	10 86	0	0
Perez, Eduardo	.280	47	175	24	49	10 1	5	24	14	50	1	i
Rivera, Juan	.241	10_	29	2	7	3 0	0	3_	1	5	0	0
Rosario, Jovanny Silverio, Alfredo	.270 .263	127 95	482 376	68 37	130 99	17 10 15 4	1 10	35 45	30 7	94 83	39 6	9 14 3
Taylor, Brandon	.203		199	21	44	11 1	5	25	6	36	1	0
Van Slyke, Scott	.148	52 22	61	4	9	4 0	0	7	12	11	0	0
Vetters, Travis Totals	.218 .241	28 139	101 4575	9 504	22 1104	6 0 224 31	77	6 450	6 35 4	26 4 10	44 1 1	19 64
PITCHER	w	L EF	RA G	GS	SV	IP	н	R	ER	HR	вв	SO
Aguasviva, Geison	1				0	19.1	34	21	18	1 1	6	20
Blevins, Bobby	2	2 8.3		2	5	48.2	44	21	16	3	14	57
Brannon, Blake Cedeno, Juan	2	0 2.8		0 6	1	34.2 32.0	18 45	12 18	11 15	3 2 3 2 2	18 7	44 18
Diaz, Wilfredo	Õ	1 6.3	39 7	Ö	Ö	12.2	14	9	9	2	10	15
Dutton, Jonathan	1	0 5.		0	1	36.1	30	22	21		37	43
Ferreras, Luis Garate, Victor	0 6	0 8.5		0 12	0	12.2 77.2	20 61	12 22	12 16	1 4	10 28	3 103
Johnson, Steve	9	2 2.	34 13	13	Ō	73.0	59	21	19	4	25	57
Kutz, Given	5	6 4.0		18 8	1	105.2 29.0	110 14	51 6	48	9	18	81
Lindblom, Josh Mattison, Kieran	1	0 0.0		1	0	6.0	7	0	6 0	0	4 2	33 3
Melgarejo, Thomas	2	6 4.	19 28	8	1	73.0	83	43	34	8	30	62
Miller, Justin Morris, Bryan	4	11 3.9	99 27 20 17	25 17	0	140.0 81.2	132 74	76 34	62 29	6	74 31	82 72
Ramirez, Miguel	4 2 2		20 17 29 44	o'	20	50.1	56	30	24	5 3 7	32	47
Rondon, Daigoro	4	11 6.		11	0	73.2	113	64	57	7	28	82
Sanfler, Miguel Sartor, Matthew	2 4	4 3.5	95 38 83 25	0	2 4	79.2 51.2	66 41	42 23	35 22	2	41 17	77 66
Smit, Kyle	1	4 6.		12	Õ	57.2	68	47	42	6	36	44
Stanke, Cal	2		50 7	0	1	15.0	14	9	6	0	8	11
Thompson, Eric Tomey, Anthony	0	1 4.5	85 4 76 4	0	0	13.0 5.2	11 7	8	7 3	3	5 3	7 11
Vetters, Travis	0		00 1	Ö	Ö	1.0	1	Õ	Õ	0	Õ	1
Wade, Cory	0	0 0.		1	0	1.0	1_	0	0	Ō	0	0_
White, Garrett Zimmermann, Rob	3 1		67 15 06 18	4	2	54.0 31.0	45 36	24 18	22 14	5 1	16 6	55 26
Totals		85 4.		9 13		1216.0				85	506	1120

FINAL STATISTICS - 2009 SEASON

BATTER	Avg.	G	AB	R	н	2B	3B	HR	RBI	ВВ	SO	SB	CS
BATTER Becker, Joe Buss, Nick Calfee, Clay Dalton, Parker Delmonico, Tony Gallagher, Austin Gordon, Dee Hatch, Anthony Herrera, Elian Kanaby, Erik Lopez, Esteban Mathews, Brian Pedroza, Jaime Russell, Kyle Sands, Jerry Silverio, Alfredo Songco, Angelo Vetters, Travis	.339 .260 .125 .169 .285 .257 .301 .294 .250 .143 .203 .182 .260 .272 .260 .284 .150	17 110 11 55 100 60 131 130 13 9 49 13 136 133 32 132 33 36	59 416 40 148 365 226 538 479 40 21 148 44 49 49 104 490 120 119	10 55 3 19 53 28 96 80 6 5 13 4 100 90 22 75 8 16	20 108 5 25 104 58 162 141 10 3 30 8	2B 4 15 1 9 22 11 17 36 0 1 5 1 33 39 7 34 6 3	15 01 20 12 60 00 67 26 23	1000193311003015651311	11 63 3 14 43 30 35 73 2 5 22 78 102 19 61 16	7 21 4 11 46 21 43 51 1 8 12 1 78 72 15 26 10 11	12 75 21 44 86 43 90 70 9 3 37 8 162 180 32 104 28	0 14 0 1 5 1 73 6 1 1 1 36 20 1 2	0 3 0 1 0 1 25 2 2 1 0 0 14 2 0 1
Wallach, Matt Totals	.251	107 140	351 4709	36 719	88	20	54	106	48 646	38 476	69 1113	<u>2</u>	58

PITCHER	W L	ERA	G	GS	SV	IP	Н	R	ER	HR	ВВ	SO_
Aguasviva, Geison	4 2	1.58	19	4	1	62.2	53	16	11	1	20	46
Blevins, Bobby	11 10	,	27	27	0	153.2	159	82	71	11	32	97
Boothe, Robert	2 3	4.95	37	Ō	2	56.1	55	35	31	2	29	78
Brannon, Blake	1 0	2.81	12	0	0	25.2	19	9	8	1	11	25
Dutton, Jonathan	0 3	3.60	17	1	0	20.0	19	10	8	1	10	23
Eovaldi, Nathan	3 5	3.27	26	16	1	96.1	95	48	35	2	41	71
Feliciano, Roberto	0 0	2.70	6	0	Ō	6.2	7	3	2	Ō	5	5_
Garcia, Luis	5 3	2.92	34	0	5	71.0	68	27 7	23 7	5	15	55
Guerra, Javy	3 1 6 8	1.54	28 27	0 19	16	41.0 100.0	23 85	/ 55	/ 43	7.	15 61	55 120
Martin, Ethan Miller, Aaron	2 0	3.87 2.08	Z/	7	0	30.1	22	7	45 7	4	10	38
Miller, Justin	5 7	4.70	7 21	21	0	115.0	125	7 73	60	2	46	50 66
Pratt, Jordan	3 4	4.70	36	0	2	57.0	46	30	29	2	42	65
Redding, Jon Michael	163	4.60	26	26	0	133.0	149	79	68	9	39	96
Rondon, Daigoro	0 0	0.00	3	0	Ö	4.0	3	0	0	Ō	0	5
Smit, Kyle	1 3	5.36	21	2	Ô	47.0	55	33	28	5	18	43
Smith, Steve	/ 1	2.67	28	Ô	3	67.1	63	23	20	1	28	54
St. Clair, Cole	Ž 1	2.48	30	Ô	15	36.1	30	10	10	ά	13	45
Walter, Josh	10.4	3.27	32	17	0	110.0	92	41	40	10	49	113
Totals	81 59	3.66	140	140	46	1233.1	1168	588	501	68	484	1100

GREAT LAKES LOONS - 78 2018 MEDIA GUIDE - 79

FINAL STATISTICS - 2010 SEASON

BATTER	Avg.	G	AB	R	Н	2B	3B	HR	RBI	BB	SO	SB	CS
Banks, Stetson	.283	20	46	8	13	1	1	0	3	1	11	0	3
Becker, Joe	.255	14	47	5	12	2	1	0	5	2	9	1	Ō
Buss, Nick	.285	61	242	42	69	9	4	10	23	24	30	20	5
Cavazos-Galvez, Brian Erickson, Gorman	.318 .215	121 82	490 261	76 32	156 56	43 13	4	16 2	77 27	12 34	60 45	43 3	13 0
Garcia, Johan	.215	02 16	54	9	10	3	0	1	7	0	10	0	0
Guerrero, Pedro	.167	13	42	4	7	7	0	Ó	3	1	13	0	0
Hernandez, Bryant	.164	50	146	17	24	6	3	1	17	ż	53	1	1
Jacobs, Chris	.215	42	149	21	32	8	0	7	25	10	50	0	0
Lara, Christian	.290	108	435	66	126	25	8	10	49	49	99	17	9
McGee, Lenell	.235	27	81	7	19	5	Ō	2	8	11	20	0	3
Ortiz, Jaime	.270	85	311	38	84	18	3	8	41	19	53	2	1
Ruggiano, Brian Sands, Jerry	.255 .333	108 69	373 243	50 48	95 81	24 16	5	6 18	48 46	34 40	89 61	15 14	12
Smith, Blake	.281	115	430	77	121	28	2	19	76	49	135	2	2
Songco, Angelo	.274	135	507	87	139	30	6	15	71	51	91	6	1
Wise, J.T.	.309	86	301	44	93	23	Õ	12	62	26	61	Õ	Ó
Ynoa, Rafael	.286	124	441	67	126	19	1	9	51	37	55	40	14
Yount, Austin	.118	_24	_76	_7	9	_1	_1	_0	_3	_5	_12	_1	0
Totals	.272	139	4675	705	1272	277	43	127	642	412	957	165	67

Ames, Steven 0 2 2.54 23 0 16 28.1 21 9 8 0 3 44 Christenson, Ryan 3 1 6.75 8 7 0 36.0 50 27 27 1 13 26 Contreras, Edwin 3 2 4.83 18 5 0 50.1 67 30 27 5 25 30 De La Rosa, Rubby 4 1 3.19 14 5 6 59.1 49 23 21 3 17 55 Gaudi, Nick 0 1 7.94 6 0 0 11.1 13 10 10 0 5 12 Lee, Ji-Mo 1 0 2.57 5 0 0 7.0 6 2 2 0 4 3 Magill, Matt 7 4 3.28 24 20 2 126.1 87 </th <th>PITCHER</th> <th>W L</th> <th>ERA</th> <th>G</th> <th>GS</th> <th>SV</th> <th>IP</th> <th>Н</th> <th>R</th> <th>ER</th> <th>HR</th> <th>ВВ</th> <th>SO</th>	PITCHER	W L	ERA	G	GS	SV	IP	Н	R	ER	HR	ВВ	SO
Contreras, Edwin 3 2 4.83 18 5 0 50.1 67 30 27 5 25 30 De La Rosa, Rubby 4 1 3.19 14 5 6 59.1 49 23 21 3 17 55 Gaudi, Nick 0 1 7.94 6 0 0 11.1 13 10 10 0 5 12 Lee, Ji-Mo 1 0 2.57 5 0 0 7.0 6 2 2 0 4 3 Magill, Matt 7 4 3.28 24 20 2 126.1 87 50 46 13 52 135 Miller, Justin 4 0 1.30 16 0 3 34.2 27 6 5 0 14 29 Paxson, J.B. 5 2 3.02 34 0 1 53.2 45 23 18 0 31 54 Pimentel, Elisaul 9 3 3.49 17 16 0 90.1 71 37 35 6 35 97 Roberts, Jordan 6 4 2.95 31 0 3 64.0 53 24 21 4 16 47 Savage, Will 6 2 2.80 13 13 0 83.2 85 36 26 3 14 58 Smith, Steve 4 5 2.69 42 0 6 73.2 60 26 22 5 19 66 Suiter, Andrew 4 2 3.91 30 0 1 53.0 39 26 23 3 46 76 Vasquez, Luis 3 2 2.68 37 0 20 40.1 24 12 12 2 26 39 Wall, Josh 9 7 4.24 26 26 0 153.0 144 80 72 11 68 151 Wallach, Brett 6 0 3.72 17 17 0 84.2 73 39 35 7 43 92 Webster, Allen					Ō						0		
De La Rosa, Rubby Gaudi, Nick O 1 7.94 6 0 0 11.1 13 10 10 0 5 12 Lee, Ji-Mo Magill, Matt 7 4 3.28 24 20 2 126.1 87 50 46 13 52 135 Miller, Justin H 0 1.30 16 0 3 34.2 27 6 5 0 14 29 Paxson, J.B. Fimentel, Elisaul Pimentel, Elisaul Fimentel, Elisaul Gauge, Will G 2 2.80 13 13 0 83.2 85 36 26 3 14 58 Smith, Steve G 5 2.80 13 13 0 83.2 85 36 26 3 14 58 Smith, Steve G 6 73.2 60 26 22 5 19 66 Vasquez, Luis G 7 4.24 26 26 0 153.0 144 80 72 11 68 151 Wallach, Brett G 0 3.72 17 17 0 84.2 73 89 35 7 43 92 Webster, Allen					/	-					1		
Gaudi, Nick 0 1 7.94 6 0 0 11.1 13 10 10 0 5 12 Lee, Ji-Mo 1 0 2.57 5 0 0 7.0 6 2 2 0 0 4 3 Magill, Matt 7 4 3.28 24 20 2 126.1 87 50 46 13 52 135 Miller, Justin 4 0 1.30 16 0 3 34.2 27 6 5 0 14 29 Paxson, J.B. 5 2 3.02 34 0 1 53.2 45 23 18 0 31 54 Pimentel, Elisaul 9 3 3.49 17 16 0 90.1 71 37 35 6 35 97 Roberts, Jordan 6 4 2.95 31 0 3 64.0 53 24 21 4 16 47 Savage, Will 6 2 2.80 13 13 0 83.2 85 36 26 3 14 58 Smith, Steve 4 5 2.69 42 0 6 73.2 60 26 22 5 19 66 Suiter, Andrew 4 2 3.91 30 0 1 53.0 39 26 23 3 46 76 Vasquez, Luis 3 2 2.68 37 0 20 40.1 24 12 12 2 26 39 Wall, Josh 9 7 4.24 26 26 0 153.0 144 80 72 11 68 151 Wallach, Brett 6 0 3.72 17 17 0 84.2 73 39 35 7 43 92 Webster, Allen 12 9 2.88 26 23 0 131.1 119 55 42 6 53 114	Contreras, Edwin												
Lee, Ji-Mo 1 0 2.57 5 0 0 7.0 6 2 2 0 4 3 Magill, Matt 7 4 3.28 24 20 2 126.1 87 50 46 13 52 135 Miller, Justin 4 0 1.30 16 0 3 34.2 27 6 5 0 14 29 Paxson, J.B. 5 2 3.02 34 0 1 53.2 45 23 18 0 31 54 Pimentel, Elisaul 9 3 3.49 17 16 0 90.1 71 37 35 6 35 97 Roberts, Jordan 6 4 2.95 31 0 3 64.0 53 24 21 4 16 47 Savage, Will 6 2 2.80 13 13 0 83.2 85 36 26 3 14 58 Smith, Steve 4 5 <td></td> <td>-</td> <td></td> <td></td>											-		
Magill, Matt 7 4 3.28 24 20 2 126.1 87 50 46 13 52 135 Miller, Justin 4 0 1.30 16 0 3 34.2 27 6 5 0 14 29 Paxson, J.B. 5 2 3.02 34 0 1 53.2 45 23 18 0 31 54 Pimentel, Elisaul 9 3 3.49 17 16 0 90.1 71 37 35 6 35 97 Roberts, Jordan 6 4 2.95 31 0 3 64.0 53 24 21 4 16 47 Savage, Will 6 2 2.80 13 30 0 83.2 85 36 26 3 14 58 Smith, Steve 4 2 3.91 30 0 1 53.0		7 1				-					_		
Miller, Justin 4 0 1.30 16 0 3 34.2 27 6 5 0 14 29 Paxson, J.B. 5 2 3.02 34 0 1 53.2 45 23 18 0 31 54 Paxson, J.B. 6 4 2.95 31 0 3 64.0 53 24 21 4 16 47 Savage, Will 6 2 2.80 13 13 0 83.2 85 36 26 3 14 58 Smith, Steve 4 5 2.69 42 0 6 73.2 60 26 22 5 19 66 Suiter, Andrew 4 2 3.91 30 0 1 53.0 39 26 23 3 46 76 Vasquez, Luis 3 2 2.68 37 0 20 40.1 24 12 12 2 26 39 Wall, Josh 9 7 4.24 26 26 0 153.0 144 80 72 11 68 151 Wallach, Brett 6 0 3.72 17 17 0 84.2 73 39 35 7 43 92 Webster, Allen 12 9 2.88 26 23 0 131.1 119 55 42 6 53 114													
Paxson, J.B. 5 2 3.02 34 0 1 53.2 45 23 18 0 31 54 Pimentel, Elisaul 9 3 3.49 17 16 0 90.1 71 37 35 6 35 97 Roberts, Jordan 6 4 2.95 31 0 3 64.0 53 24 21 4 16 47 Savage, Will 6 2 2.80 13 13 0 83.2 85 86 26 3 14 58 Smith, Steve 4 5 2.69 42 0 6 73.2 60 26 22 5 19 66 Suiter, Andrew 4 2 3.91 30 0 1 53.0 39 26 23 3 46 76 Vasquez, Luis 3 2 2.68 37 0 20 40.1 24 12 12 2 26 39 Wall, Josh 9 7 4.24 26 26 0 153.0 144 80 72 11 68 151 Wallach, Brett 6 0 3.72 17 17 0 84.2 73 39 35 7 43 92 Webster, Allen 12 9 2.88 26 23 0 131.1 119 55 42 6 53 114													
Pimentél, Elisaul 9 3 3.49 17 16 0 90.1 71 37 35 6 35 97 Roberts, Jordan 6 4 2.95 31 0 3 64.0 53 24 21 4 16 47 Savage, Will 6 2 2.80 13 13 0 83.2 85 36 26 3 14 58 Smith, Steve 4 5 2.69 42 0 6 73.2 60 26 22 5 19 66 Suiter, Andrew 4 2 3.91 30 0 1 53.0 39 26 23 3 46 76 Vasquez, Luis 3 2 2.68 37 0 20 40.1 24 12 12 2 26 39 Wall, Josh 9 7 4.24 26 26 0 153.0 144 80 72 11 68 151 Wallach, Brett 6 0 3.72 17 17 0 84.2 73 39 35 7 43 92 Webster, Allen 12 9 2.88 26 23 0 131.1 119 55 42 6 53 114						1					-		
Roberts, Jordan 6 4 2.95 31 0 3 64.0 53 24 21 4 16 47 Savage, Will 6 2 2.80 13 13 0 83.2 85 36 26 3 14 58 Smith, Steve 4 5 2.69 42 0 6 73.2 60 26 22 5 19 66 Suiter, Andrew 4 2 3.91 30 0 1 53.0 39 26 23 3 46 76 Vasquez, Luis 3 2 2.68 37 0 20 40.1 24 12 12 2 26 39 Wall, Josh 9 7 4.24 26 26 0 153.0 144 80 72 11 68 151 Wallach, Brett 6 0 3.72 17 17 0 84.2 73 39 35 7 43 92 Webster, Allen 12 9 2.88 26 23 0 131.1 119 55 42 6 53 114						Ò							
Smith, Steve 4 5 2.69 42 0 6 73.2 60 26 22 5 19 66 Suiter, Andrew 4 2 3.91 30 0 1 53.0 39 26 23 3 46 76 Vasquez, Luis 3 2 2.68 37 0 20 40.1 24 12 12 2 26 39 Wall, Josh 9 7 4.24 26 26 0 153.0 144 80 72 11 68 151 Wallach, Brett 6 0 3.72 17 17 0 84.2 73 39 35 7 43 92 Webster, Allen 12 9 2.88 26 23 0 131.1 119 55 42 6 53 114		6 4	2.95	31	0	3	64.0	53	24	21	4	16	47
Suiter, Andrew 4 2 3.91 30 0 1 53.0 39 26 23 3 46 76 Vasquez, Luis 3 2 2.68 37 0 20 40.1 24 12 12 2 26 39 Wall, Josh 9 7 4.24 2 26 26 0 153.0 144 80 72 11 68 151 Wallach, Brett 6 0 3.72 17 17 0 84.2 73 39 35 7 43 92 Webster, Allen 12 9 2.88 26 23 0 131.1 119 55 42 6 53 114	Savage, Will	6 2	2.80	13	13	0	83.2	85	36	26	3	14	58
Vasquez, Luis 3 2 2.68 37 0 20 40.1 24 12 12 2 26 39 Wall, Josh 9 7 4.24 26 26 0 153.0 144 80 72 11 68 151 Wallach, Brett 6 0 3.72 17 17 0 84.2 73 39 35 7 43 92 Webster, Allen 12 9 2.88 26 23 0 131.1 119 55 42 6 53 114		4 5		42	0	6		60	26			19	66
Wall, Josh 9 7 4.24 26 26 0 153.0 144 80 72 11 68 151 Wallach, Brett 6 0 3.72 17 17 0 84.2 73 39 35 7 43 92 Webster, Allen 12 9 2.88 26 23 0 131.1 119 55 42 6 53 114						1							
Wallach, Brett 6 0 3.72 17 17 0 84.2 73 39 35 7 43 92 Webster, Allen 12 9 2.88 26 23 0 131.1 119 55 42 6 53 114	Vasquez, Luis												
Webster, Allen 12 9 2.88 26 23 0 131.1 119 55 42 6 53 114	Wall, Josh					-							
						_					,		
				26	23						6		
Totals 90 /9 3 /4 139 139 58 1219 2 1068 531 /66 70 500 1177	Wilborn, Greg	4 2	3.26	_/_	_/	0	38.2	35	16	14	1	16	49

FINAL STATISTICS - 2011 SEASON

BATTER	Avg.	G	AB	R	Н	2B	3B	HR	RBI	BB	S0	SB	<u>cs</u>
Akins, Nick	.219	85	302	43	66	11	3	12	45	37	77	0	2
Becker, Joe	.244 .232	13 100	45 336	2 31	11 78	0 20	0	0	5 42	6 21	9 79	0	0 4
Bosnik, Jesse Cilladi, Steve	.232	12	27	1	/o 5	20	0	0	2	0	79 5	o O	0
Collado, Kevter	. 105	1	0	Ó	Õ	0	0	Ó	Ô	Ö	Õ	Ö	Ö
Coyle, Bobby	.250	98	380	42	95	16	Ĩ.	9	44	30	68	3	2
Dean, Blake	.237	96	350	32	83	16	1	7	44	37	47	1	0
Domecus, Steve	.276 .228	60 130	210	28 58	58 106	11 28	2	5 19	23 63	12 34	37 133	2	2
Garcia, Jonathan Grider, Casio	.228	120	464 417	66	96	28	10	7	25	34 45	105	2 31	7
Henderson, Chris	.220	61	186	17	41	6	1	1	10	19	36		2
Hernandez, Bryant	.185	58	189	22	35	6	2	3	19	14	59	2	1
lden, David	.211	31	95_	14	20	4	0	0	10	10	20	1	0
Jacobs, Chris Landry, Leon	.288 .250	65 125	215 500	31 59	62 125	14 21	0	12 4	33 41	34 37	62 67	0 28	0 12
Laria, Christian	.261	63	218	35	57	12	2	2	22	37 35	43	20 4	4
Mattingly, Preston	.229	16	48	8	11	2	Ô	3	8	1	17	1	Ō
Mirabal, Charlie	.250	33	108	6	27	4	O	0	7	9	20	1	0
Pederson, Joc	.160	16	50	4	8	0	0	0	1	7	9	2	0
Pena, Roman Pericht, Michael	.226 .273	39 92	124 308	19 34	28 84	9 18	2	3	8 37	22 25	24 92	2	0
							. 20	100				07	
Totals	.240	139	4572	252	1096	220	38	102	489	435	1009	87	37

PITCHER	W L	ERA	G	GS	SV	IP	Н	R	ER	HR	ВВ	SO
Acosta, Ryan	2 2	2.85	18	0	2	41.0	38	16	13	2	13	25
Anton, Rićk	1 1	4.00	8	4	0	27.0	31	17	12	0	3	17
Bawcom, Logan	4 1	2.78	31	0	14	45.1	33	18	14	2	16	56
Boothe, Robert	0 0	10.80		0	Ō	5.0	5_	6	6	ō	8	5
Budkevics, Pete	4 4	3.39	45	0	5 3	85.0	77	38	32	5 3	32	71
Burgos, Raul	2 4 7 8	4.16 5.05	36 26	0 21	0	67.0 119.1	57 146	39 76	31 67	5	41 32	42 98
Christenson, Ryan Cone, Derek	1 /	5.68	8	4	1	25.1	26	16	16	3	32 19	20
Drowne, Michael	0 0	9.64	6	Ó	Ó	9.1	13	14	10	0	13	7
Gomez, Gustavo	0 2	11.12		3	Ö	11.1	13	14	14	1	9	, 16
Gould, Garrett	116	2.40	- 57	24	0	123.2	102	47	33	8	37	104
Housey, John	1 2	3.38	14	Ō.	1	26.2	27	12	10	3	12	18
lden, David	0 0	0.00	1	Õ	Ó	1.0	Ō	0	0	Ō	2	1
Lee, Zach	9 6	3.47	24	24	0	109.0	101	51	42	9	32	91
Matre, Steve	0 0	0.00	1	0	0	1.2	2	0	0	0	1	1
McGough, Scott	0 4	2.21	20	0	8	20.1	18	6	5	1	6	25
Montgomery, Bret	7 1	2.60	39	1	3	90.0	81	28	26	1	15	82
Patterson, Red	5 4	3.43	14	14	0	81.1	70	33	31	5	20	79
Pevsner, Andrew	7 7	4.25	29	0	0	42.1	43	21	20	4	30	34
Rodriguez, Juan	0 /	1.59	12	0	1	17.0	6	5	3 31	0 5	10	20
Sanchez, Angel	8 4 3 6	2.82 4.18	20 14	16 14	0	99.0	72 86	40 47	39	5 7	39 20	84 74
Sexton, Tim Stickel, Brant	0 2	10.80		0	0	84.0 6.2	14	8	8	ó	6	4
Tolleson, Shawn	1 0	0.00	14	0	10	15.0	8	1	0	0	4	33
Wilborn, Greg	4 4	3.74	14	14	0	65.0	60	33	27	4	44	90
Totals		3.62	-	139	<u> </u>	1218.1	1129				464	

GREAT LAKES LOONS - 80 2018 MEDIA GUIDE - 81

FINAL STATISTICS - 2012 SEASON

BATTER	Avg.	G		В	R	<u>H</u>	2B	3B	HR	RBI	BB	SO	S	B CS
Akins, Nick	.238	5		89	31	45	10	1	8	24	28	48	10	
Arredondo, Jesus Baldwin, James	.254			94 40	47 62	100 92	24 18	5 8	0 7	30 40	28 45	41 17	1: 7 5:	
Bosnik, Jesse	.239			72	47	89	17	2	8	44	26	67	2	
Boudreaux, Justin	.144	3		04	13	15	3	2	Ö	8	12	32	4	2
Cuevas, Noel	.227	4		50	14	34_	5_	2	2_	18	8	25	7	. 1
Dickson, O'Koyea	.272	1 7		86	63 1	105	27 1	1	17 0	48 2	46 3	65 8	1	
Edge, Andrew Guerrero, Pedro	.421 .225	9		93	38	8 66	15	3	10	42	3 16	91	1 7	0 1
Hunt, Jeffrey	.237	4		35	17	32	7	õ	6	23	11	46	1	i
Maynard, Pratt	.252	8		82	34	71	18	0	3	34	30	48	6	2
Morales, Delvis	.160 .210		8 1 8 6	06	12 10	17 13	1	1	0 3	8 7	14 6	26 16	3	2
Ogle, Tyler Pericht, Michael	.186		4 4		5	8	3	0	1	2	7	18	1	0
Schebler, Scott	.260	1	37 5	15	67	134	32	8	6	67	30	99	1	7 11
Shines, Devin	.219	3		05	12	23	4	0	3	12	8	27	2	2
Songco, Angelo Suarez, Gabriel	.175 .333	3 7		20 1	15 4	21 7	5	0	6 0	20 2	14 4	26 2	0 2	0
Sweeney, Darnell	.291	5		99	34	58	8	4		23	24	41	1	
Taylor, Kevin	.240	5		83	22	44	6	1	5 2	19	9	25	4	5
Vazquez, Jan	.267 .225	4		31 26	11 57	35 96	5 31	0	1 11	9 64	8 36	35 110	1 3 8	0 2
Winker, Joseph Totals	.238	_		²⁰ 676			241		99	547	41			39 65
PITCHER Araujo, Victor	W	0	ERA 5.40	<u>G</u>	<u>GS</u> 1	<u>SV</u>	<u>IP</u> 5.0		<u>H</u> 4	R 5	ER	HR 2	BB	_ SO
Brown, Geoff	1	1	5.14		Ó	Ö	7.0		12	6	4	Ō	3	4
Campbell, James	0	1	2.40	3 9 7	2	0	15.0)	10	4	4	0	6	13
Carela, Daniel Cash, Ralston	2 1	1	2.57 6.42	9	0	1	7.0)	4 45	2 33	2 29	0 4	5 24	9 29
Coulombe, Daniel	Ó	1	3.72	20	0	1	19.		15	8	8	Ô	17	29
Diaz, Amalio	1	0	3.27	5	0	0	11.0		14	4	4	1	5	5
Dominguez, Jose	4 1	3	5.25 3.06	33 11	5	4	72.0		77	51	42	4	47	78
Eadington, Eric Garcia, Yimi	4	4	3.00	40	0	5 14	17 41		16 42	6 19	6 14	1 0	1 17	27 60
Gomez, Gustavo	8	8	5.63	24	24	Ö	110		122	77	69	8	55	77
Griggs, Scott	1	0	3.86	8	0	0	11.3	2	7	5	5	0	13	14
Hershiser, Jordan	0	0	3.60	3 15	0	0	5.0	7	5	2 25 43	2	0	3	2
Laney, Matt Lima, Joel	2	2	4.34 4.52	28	6 3	0	45 77		41 79	43 43	22 39	2 13	28 22	38 52
Martin, Jarret	4	5	4.29	16	16	Ö	77.		63	45	37	4	48	78
Martinez, Brandon	1	4	7.04	5	5	0	23.0	C	30	19	18	4	9	10
Mateo, Jackson	0	1	6.75 2.78	1 38	1	0	4.0 68.0	<u> </u>	5 59	3 24	3 21	0	2 23	3 49
Noriega, Juan O'Sullivan, Ryan	3 5	4	2.70	15	9	Ó	71.0		52	32	23	3	23	49
Ozoria, Arismendy	8	8	4.51	26	25	ŏ	115		124	73	58	9	50	77
Rodriguez, Juan 🍐	3	0	7.45	21	0	2	29.0	С	21	26	24	4	31	32
Rodriguez, Paco	0	0	0.00	6	0	2	6.0	2	4	0	0	0	0	10
Sanchez, Raydel Shelton, Matt	3	8 5	4.64 2.81	27 43	14 0	0	95.0 67.		93 56	58 33	49 21	17 5	33 25	61 70
Stem, Craig	Õ	Õ	0.00	7	Ö	4	11.		5	0	0	Õ	1	11
Sulbaran, Miguel	0	1	15.00		2	0	6.0		13	11	10	2	4	3
Thomas, Michael	4	2	1.24	37	0	5	51.0		35	11	7	1	27	63
von Schamann, Duke West, Jason	9 4	4	3.22 2.22	12 14	12 0	0	67.0 24.1		59 16	29 9	24 6	3	13 16	42 12
Wilborn, Greg	2	2	4.54	7	7	Ó	37.2		30	20	19	5	25	37
Totals	67	7 73	4.16	140	140	42	124		1158	683	573	95	579	1041

FINAL STATISTICS - 2013 SEASON

BATTER	Avg.	G	AB	R	Н	2B	3B	HR	RBI	ВВ	SO	SB	CS
Aguilar, Alexis Baldwin, James Capellan, Jose Cowen, Austin Dixon, Brandon Franco, Bladimir Garvey, Robbie Gonzalez, Elevys Grider, Casio Hoenecke, Paul Holland, Malcolm Linares, Johnathan Miller, Aaron Ogle, Tyler Rathjen, Jeremy Ricardo, Dashenko Rivas, Webster Rodriguez, Leo Seager, Corey Shines, Devin Smith, Eric Stover, Pat Taylor, Kevin Trinkwon, Brandon Valdez, Jesus Valentin, Jesmuel Winker, Joe	.250 .238 .249 .077 .185 .000 .206 .143 .230 .207 .250 .262 .252 .252 .256 .309 .211 .173 .247 .168 .188 .210	13 118 68 5 59 3 86 11 2 43 84 2 78 130 131 26 29 74 35 77 28 33 77 28 33 35 31	44 369 209 13 211 7 330 34 7 152 251 4 444 84 61 308 272 130 145 110 259 90 99 50	5 49 22 0 28 2 47 1 1 19 37 0 44 60 65 8 7 33 45 10 15 12 42 9 9 12 8	11 88 52 1 39 0 89 7 1 35 52 1 77 1103 17 16 79 84 28 32 19 64 15 15 12	3 22 11 0 10 9 10 10 10 40 13 24 29 42 918 811 67 32 64	061010410010201000300011010	07 11 01 10 02 00 91 27 00 01 22 12 52 00 02	5 498 20 17 0 24 1 1 1 23 1 4 7 7 5 20 7 1 6 5 20 1 1 0 5 2 1 1 0 5 2 2 2 1 1 0 5 2 2 2 2 2 2 2 2 2 2 2 2 2 2 2 2 2 2	1 41 10 11 0 33 6 3 15 0 29 56 3 4 3 12 4 4 3 3 3 16 6 3 16 6 3 16 16 16 16 16 16 16 16 16 16 16 16 16	7 154 44 5 65 1 74 11 25 67 3 69 24 52 58 35 22 43 43 8 22 28 10 10 10 10 10 10 10 10 10 10 10 10 10	2 42 3 0 6 0 25 1 1 2 27 0 1 6 3 3 0 0 5 9 2 0 4 5 1 5 1	0 11 2 0 2 0 12 0 0 0 16 0 0 7 6 1 1 1 2 4 1 1 1 1 1 1 1 1 1 1 1 1 1 1 1

				GS	SV	IP	Н	R	ER	HR	BB	SO
Anderson, Chris Bare, Crayton Bird, Zachary Brown, Geoff Campbell, James Carela, Daniel Cash, Ralston Caughel, Lindsey Cotton, Jharel Downing, Gregg Frias, Carlos Garcia, Alan Gonzalez, Sawil Griggs, Scott Hermsen, Jake Hershiser, Jordan Jones, Owen Lima, Joel Martinez, Brandon Martinez, Jonathan Meza, Luis Ogle, Tyler Ozoria, Arismendy Rogers, Rob Sanchez, Angel Shelton, Matt Stem, Craig Sulbaran, Miguel Taylor, Thomas Urias, Julio Windle, Tom	3 0 1 1 5 1 2 1 2 1 2 1 2 1 2 1 2 1 2 1 2 1	1.96 5.18 54.00 2.08 3.19 2.00 3.55 5.63 0.00 2.63 3.59 4.73 3.96 4.88 4.88 4.88 4.88 4.88 4.88 4.88 4.8) 2 16 5 11 4 12 16 34) 5 1 42 6 15 51	12 0 11 1 0 0 8 5 9 0 12 0 0 0 0 0 0 12 7 0 0 2 0 14 0 0 16 112	020000001010400700040000011000	46.0 33.0 60.0 78.0 4.1 1.0 53.2 27.0 58.1 5.0 68.1 16.0 20.0 45.2 6.2 7.2 72.1 66.2 72.2 1.2 72.0 1.0 92.2 12.0 53.1 72.0 54.1 55.2 55.2 75.2	32 35 55 59 12 5 40 22 42 6 6 66 17 27 28 5 2 43 10 87 65 77 2 5 80 0 25 89 16 44 44 45 46 46 46 46 47 47 47 48 48 49 49 49 49 49 49 49 49 49 49 49 49 49	15 21 38 20 16 30 12 30 21 11 11 11 11 15 43 30 41 15 40 40 41 41 41 41 41 41 41 41 41 41 41 41 41	10 19 34 16 6 19 25 20 14 13 8 0 12 5 32 2 31 39 0 6 31 8 15 8 8 15 8 16 8 17 8 18 8 18 18 18 18 18 18 18 18 18 18 18	03540042403201102243811016003055	24 445 20 3 2 33 2 17 7 233 2 17 7 233 10 11 33 9 1 13 12 5 32 5 35 2 2 8 2 15 2 7 8 8 8 8 8 8 8 8 9 8 9 10 10 10 10 10 10 10 10 10 10 10 10 10	50 536 50 550 552 0 566 2 491 277 4 442 412 619 70 1 245 147 51
Totals		2 4.53	_	139	-	1198.2	_	_	_	58	_	1051

GREAT LAKES LOONS - 82 2018 MEDIA GUIDE - 83

FINAL STATISTICS - 2014 SEASON

Ahart, Devan Capellan, Jose Chigbogu, Justin Cordero, Josmar Curletta, Joey Farmer, Kyle Hoenecke, Paul Holland, Malcolm Morales, Delvis Moyer, Dillon Navin, Spencer Oguisten, Faustino	Avg. .304 .221 .156 .244 .277 .310 .247 .206 .149 .228 .234 .121	16 26 24 103 133 57 128 112 23 78 53 13	AB 69 86 90 389 516 229 482 374 67 254 175 33	\$\frac{1}{4}\$ 13 41 60 25 59 47 5 35 25 2	H 21 19 14 95 143 71 119 77 10 58 41 4	2B 3B 6 0 1 0 4 1 18 1 30 1 16 4 37 2 7 5 0 0 13 3 6 1 0 0	HR 0 0 0 3 111 7 2 15 0 0 0 1 0	RBI 4 4 12 41 68 35 61 21 3 25 13 0	1 0 5 20 41 15 47 62 11 28 10 3	8 15 39 86 111 24 99 103 21 60 67 16	1 16 5 2	0 3 0 5 9 3 4 11 2 6 2
Rīvas, Webster Rodriguez, Leo Santana, Alex Scavuzzo, Jacob Trinkwon, Brandon Valentin, Jesmuel Wampler, Tyler Totals	.254 .224 .241 .209 .247 .280 .071	91 13 111 108 94 108 14	319 49 390 402 308 407 42 4682	25 1 43 46 40 73 2 551	81 11 94 84 76 114 3	18 2 1 0 20 0 18 4 15 2 22 9 1 0	5 0 3 5 3 7 0	32 33 35 29 47 3	23 3 36 32 54 38 4	56 8 140 126 39 72 10	17 11 24 1	4 4 7 0
PITCHER Arano, Victor Araujo, Victor Barlow, Scott Baune, James Bird, Zack Campbell, James Campbell, Matt Cash, Ralston Chirinos, Luis De Leon, Jose De Paula, Luis Harris, Greg Hershiser, Jordan Hooper, Kyle Johnson, Michael Martinez, Jonathan McGeary, Jack Pope, Mark Rhame, Jacob Richy, John Trinkwon, Brandon Vanegas, A.J. Villa, Francisco	6 1 0 3 5 2 1 7 2 1 4 1 7 0 4 5 0 0 1 0 0 1 0 0 0 0 0 0 0 0 0 0 0 0 0	L ER 7 4.03 7 4.53 7 7 7 7 7 7 7 7 7 7 7 7 7 7 7 7 7 7 7	8 22 12 42 10 6 15 26 10 29 10 4 10 4 10 29 10 3 10 4 10 3 10	15 0 21 0 24 4 0 0 0 8 8 4 5 16 4 0 0 0 15 19 0 0 0 0 0 0 0 0 0 0 0 0 0 0 0 0 0 0	SV 3661100044100011000999000100	86.0 68.0 106.0 18.2 118.2 18.1 36.0 50.2 60.1 22.2 31.1 87.0 59.1 41.0 64.0 102.2 106.1 5.0 63.2 67.1 16.1 0.2 8.1	H 88 39 113 27 118 24 28 33 73 14 39 88 43 32 46 127 7 51 48 14 0 3 18	42 13 64 11 65 12 8 16 38 4 22 50 19 14 17 60 43 4 22 16 4 21 16 4 21 16 4 21 16 4 4 21 16 4 4 4 4 4 4 4 4 4 4 4 4 4 4 4 4 4 4	39 10 53 11 56 10 8 16 30 3 20 43 15 41 41 41 61 56 3 60 8 8 8 8 8 8 8 8 8 8 8 8 8 8 8 8 8 8	HR 11 2 11 4 9 1 2 1 6 1 2 7 6 3 2 1 8 0 2 3 0 0 0 2 96	2015 355 51310 225 21428 3319 21514 700 3	50 83 74 1104 1110 4 45 62 24 92 224 92 554 91 97 99 91 97 97 8

FINAL STATISTICS - 2015 SEASON


BATTER	Avg.	G	AB	R	н	2B	3B	HR	RBI	ВВ	so		SB CS
Ahmed, Mike	.264	118	447	<u>к</u> 56	118	2B 21	3B	<u> 4</u>	30	61	<u>50</u> 111		24 12
Allen, Jimmy	.272	103	386	43	105	20	1	4	43	21	75	7	7 1
Beaty, Matť Calhoun, Willie	.297	62 15	246 61	37 9	73 24	7	2	4	25 8	21 5	28 7	2	2 1
Celli, Federico	.230	58	213	23	49	9	3	2	19	11	71	1	1 2
Chigbogu, Justin	.209	94 1	354 2	33 0	74 0	24 0	0	13 0	51 0	33 1	136	5 1	
Chubb, Austin Cordero, Josmar	.000	47	2 175	21	50	13	0 1	4	18	12	38	1	
Dean, Nick	.225	39	129	11	29	6	0	0	9	14	27	-	5 3
De Jong, Scott Drake, Yadir	.182 .310	9	33 29	0	6 9	1 5	0	0	0	1 4	11 3	0	
Garlick, Kyle	.327	38	147	24	48	12	2	4	24	10	35	2	2 2
Gomez, Cristian	.200	24	90	7	18	3 1	1	0	5	3	22	1	
Green, Gage Hennigan, Dan	.154	4	13 4	2	2	0	0	0	0	2	4	(
Kennedy, Garrett	.228	16	57	5	13	4	0	1	1	6	11	(0
Landon, Logan Leon, Julian	.278 .201	15 83	54 309	9 30	15 62	1 15	0	2 5	5 26	5 22	10 107	7 (
Mieses, Johan	.277	45	166	16	46	10	1	5	20	11	31	-	
Navin, Spencer	.279	36	104	14	29	3	0	1	10	14	21	3	3 1
Oguisten, Faustino Ramos, Kelvin	.233 .241	27 73	90 245	10 29	21 59	2 10	1 0	0	9 23	9 13	23 56	6	5 1 10 3
Rivas, Webster	.333	3	12	1	4	1	0	1	4	0	1	(0 0
Santana, Alex	.238	64 58	244 213	32 30	58	9 14	0	4	28	15 7	84 44	2	
Scavuzzo, Jacob Scott, Ryan	.263 .053	28 7	19	1	56 1	0	0	5	20 1	5	7	- 2	2 0
Sell, Nick	.211	24	95	12	20	2 2	0	2	11	9	23	1	1 1
Tarsovich, Jordan Vela, Ivan	.269 .158	17 16	67 57	13 2	18 9	2	0	1	8 6	7 3	17 15	2	
Verdugo, Alex	.295	101	421	50	124	23	2	5	42	17	53		13 5
Wampler, Tyler	.163	13	43	4	7_	1	0	0	1	3	9	1	
Whiting, Brant Wolfe, Brian	.238	21 32	63 125	5 9	15 41	2	0	2	3 24	9	13 19	(
Totals	.255	138	4713	541	1203	229	25	72	477	357		14 1	102 42
PITCHER	w		ERA	G	GS SV	IP	н	ı	R	ER	HR	ВВ	so
Allen, Jimmy	0	1	9	2	0 0	2	4		2	2	1	1	1
Anderson, Isaac	1	3	7 / 1	9	9 0	37.1	3.	4	15	10	1	7	26
Darlow Coatt			2.41										
Barlow, Scott	0	1	5.79	1	1 0	4.2	8		8	3		1	1
Barlow, Scott Bergians, Tommy Boyle, Michael	0 1 1	1 3 1	5.79 3.6 3	1 9 4	1 0 9 0 4 0	4.2 40 18	8 4 1	3 6	8 16 8	3 16 6	2 2 0	1 11 5	1 37 15
Barlow, Scott Bergjans, Tommy Boyle, Michael Brigham, Jeff	0 1 1 2	1 3 1 0	5.79 3.6 3 1.29	1 9 4	1 0 9 0 4 0 0 0	4.2 40 18 7	8 4 1 3	3 6	8 16 8 1	3 16 6 1	2 2 0 0	1 11 5 2	1 37 15 11
Barlow, Scott Bergjans, Tommy Boyle, Michael Brigham, Jeff Broussard, Joe Campbell, James	0 1 1 2 3 0	1 3 1 0 2 3	5.79 3.6 3 1.29 2.41 4.5	1 9 4 2 15	1 0 9 0 4 0 0 0 2 3 0 3	4.2 40 18 7 33.2 32	8 4 1 3 2 3	3 6 5 1	8 16 8 1 10 17	3 16 6 1 9	2 2 0 0 0 2	1 11 5 2 4 9	1 37 15 11 38 19
Barlow, Scott Bergjans, Tommy Boyle, Michael Brigham, Jeff Broussard, Joe Campbell, James Campbell, Matt	0 1 1 2 3 0 1	1 3 1 0 2 3	5.79 3.6 3 1.29 2.41 4.5 2.7	1 9 4 2 15 19 22	1 0 9 0 4 0 0 0 2 3 0 3	4.2 40 18 7 33.2 32 36.2	8 4 1 3 2 3 2 2	3 6 5 1	8 16 8 1 10 17 12	3 16 6 1 9 16 11	2 0 0 0 2 1	1 11 5 2 4 9	1 37 15 11 38 19 35
Barlow, Scott Bergjans, Tommy Boyle, Michael Brigham, Jeff Broussard, Joe Campbell, James Campbell, Matt Caughel, Lindsey	0 1 1 2 3 0 1	1 3 1 0 2 3	5.79 3.6 3 1.29 2.41 4.5 2.7 21	1 9 4 2 15 19 22	1 0 9 0 4 0 0 0 2 3 0 3 0 1	4.2 40 18 7 33.2 32 36.2 3	8 4: 1: 3 2: 3 2: 7	3 6 5 1 8	8 16 8 1 10 17	3 16 6 1 9	2 2 0 0 0 2	1 11 5 2 4 9	1 37 15 11 38 19
Barlow, Scott Bergjans, Tommy Boyle, Michael Brigham, Jeff Broussard, Joe Campbell, James Campbell, Matt Caughel, Lindsey Cordero, Josmar Cotton, Jharel	0 1 1 2 3 0 1 0 0	1 3 1 0 2 3 1 0 1	5.79 3.6 3 1.29 2.41 4.5 2.7 21 21.6 5.4	1 9 4 2 15 19 22 1 2	1 0 9 0 4 0 0 0 2 3 0 3 0 1 1 0 0 0	4.2 40 18 7 33.2 32 36.2 3 1.2 3.1	8 4: 3 2: 3 2: 7 5 4	3 6 5 1 8	8 16 8 1 10 17 12 7 4 2	3 16 6 1 9 16 11 7 4 2	2 0 0 0 2 1 4 1	1 11 5 2 4 9 16 0 4	1 37 15 11 38 19 35 2 1
Barlow, Scott Bergjans, Tommy Boyle, Michael Brigham, Jeff Broussard, Joe Campbell, James Campbell, Matt Caughel, Lindsey Cordero, Josmar Cotton, Jharel De Paula, Luis	0 1 1 2 3 0 1 0 0 0	1 3 1 0 2 3 1 0 1 0 2	5.79 3.6 3 1.29 2.41 4.5 2.7 21 21.6 5.4 2.67	1 9 4 2 15 19 22 1 2 1 1	1 0 9 0 4 0 0 0 2 3 0 3 0 1 1 0 0 0	4.2 40 18 7 33.2 32 36.2 3 1.2 3.1	8 4: 3: 2: 3: 2: 7 5: 4: 3:	3 6 5 1 8	8 16 8 1 10 17 12 7 4 2	3 16 6 1 9 16 11 7 4 2	2 0 0 0 2 1 4 1 0	1 11 5 2 4 9 16 0 4 1 17	1 37 15 11 38 19 35 2 1 6 29
Barlow, Scott Bergjans, Tommy Boyle, Michael Brigham, Jeff Broussard, Joe Campbell, James Campbell, James Caughel, Lindsey Cordero, Josmar Cotton, Jharel De Paula, Luis Fernandez, Pablo Fernandez, Roberth Fernandez, Roberth	0 1 1 2 3 0 1 0 0 0 1 1 1	1 3 1 0 2 3 1 0 1 0 2 1	5.79 3.6 3 1.29 2.41 4.5 2.7 21 21.6 5.4 2.67 4.08 6.75	1 9 4 2 15 19 22 1 2 1 10 4 6	1 0 9 0 4 0 0 2 3 0 1 1 0 0 1 0 0 1 0 0 1 0 0	4.2 40 18 7 33.2 32 36.2 3 1.2 3.1 33.2 17.2 14.2	8 44 11 3 22 3 24 5 4 33 21	3 6 5 1 8 2 0 8	8 16 8 1 10 17 12 7 4 2 11 11	3 16 6 1 9 16 11 7 4 2 10 8 11	2 2 0 0 0 2 1 4 1 0 0 2 2 2	1 11 5 2 4 9 16 0 4 1 17 2 8	1 37 15 11 38 19 35 1 6 29 16 7
Barlow, Scott Bergjans, Tommy Boyle, Michael Brigham, Jeff Broussard, Joe Campbell, James Campbell, Matt Caughel, Lindsey Cordero, Josmar Cotton, Jharel De Paula, Luis Fernandez, Pablo Fernandez, Roberth Gonzalez, Victor	0 1 1 2 3 0 1 0 0 0 1 1 1 1	1 3 1 0 2 3 1 0 1 0 2 1 1 0 2 1	5.79 3.6 3 1.29 2.41 4.5 2.7 21 5.4 2.67 4.08 6.75 5.49	1 9 4 2 15 19 22 1 2 1 10 4 6 16	1 0 9 0 4 0 0 0 20 3 0 1 1 0 0 0 1 0 1 0 5 1 4 0 21 1 0	4.2 40 18 7 33.2 32 36.2 3 1.2 3.1 33.2 17.2 17.2 57.1	8 4: 1! 3 2: 3 2: 7 5 4 3: 2: 1!	3 6 5 1 8 2 0 8 5	8 16 8 1 10 17 12 7 4 2 12 11 11 41	3 16 6 1 9 16 11 7 4 2 10 8 11 35	2 2 0 0 0 2 1 4 1 0 0 2 2 4 4	1 11 5 2 4 9 16 0 4 1 17 2 8 16	1 37 15 11 38 19 35 2 1 6 29 16 7 45
Barlow, Scott Bergjans, Tommy Boyle, Michael Brigham, Jeff Broussard, Joe Campbell, James Campbell, Matt Caughel, Lindsey Cordero, Josmar Cotton, Jharel De Paula, Luis Fernandez, Pablo Fernandez, Koberth Gonzalez, Victor Gonzalez, Yeuri	0 1 1 2 3 0 1 0 0 0 1 1 1 1 1	1 3 1 0 2 3 1 0 1 0 2 1 1 6 2	5.79 3.6 3 1.29 2.41 4.5 2.7 21.6 5.4 2.67 4.08 6.75 5.49 7.5	1 9 4 2 15 19 22 1 2 1 10 4 6 16 11	1 0 9 0 4 0 0 0 20 3 3 0 1 1 0 0 1 0 0 1 0 1 0 1 0 1 0 1 0 1 0	4.2 40 18 7 33.2 32 36.2 3 1.2 3.1 33.2 17.2 14.2 57.1 24	8 4: 1: 3 2: 7 5 4 3: 2: 1: 7: 2:	3 6 5 1 8 2 0 8 5 9	8 16 8 1 10 17 12 7 4 2 12 11 11 41 22	3 16 6 1 9 16 11 7 4 2 10 8 11	2 2 0 0 0 2 1 4 1 0 0 2 2 4 1	1 11 5 2 4 9 16 0 4 1 17 2 8 16 11	1 37 15 11 38 19 35 2 1 6 29 16 7 45 11
Barlow, Scott Bergjans, Tommy Boyle, Michael Brigham, Jeff Broussard, Joe Campbell, James Campbell, James Campbel, Lindsey Cordero, Josmar Cotton, Jharel De Paula, Luis Fernandez, Pablo Fernandez, Poberth Gonzalez, Yictor Gonzalez, Yeuri Griggs, Scott Guzman, Kevin	0 1 1 2 3 0 1 0 0 0 1 1 1 1 1 1 3 5 5	1 3 1 0 2 3 1 0 1 0 2 1 1 6 2 1 7	5.79 3.6 3 1.29 2.41 4.5 2.7 21 21.6 5.4 2.67 4.08 5.49 7.5 2.08 3.9	1 9 4 2 15 19 22 1 2 1 10 4 6 16 11 17	1 0 0 0 0 0 0 0 0 0 0 0 0 0 0 0 0 0 0 0	4.2 40 18 7 33.2 36.2 3 1.2 33.2 17.2 14.2 57.1 24 30.1 83	8 4: 11: 3 2: 7 5 4 3: 2: 1: 7: 2: 2: 2:	3 6 5 1 8 2 0 8 5 9 9 2 4	8 16 8 1 10 17 12 7 4 2 12 11 11 41 22 10 45	3 16 6 1 9 16 11 7 4 2 10 8 11 35 20 7 36	2 2 0 0 0 2 1 4 1 0 0 2 2 4 1 0 0 5 5	1 11 5 2 4 9 16 0 4 1 17 2 8 16 11 18 29	1 37 15 11 38 19 35 2 1 6 29 16 29 17 45 11 44 62
Barlow, Scott Bergjans, Tommy Boyle, Michael Brigham, Jeff Broussard, Joe Campbell, James Campbell, James Campbell, Lindsey Cordero, Josmar Cotton, Iharel De Paula, Luis Fernandez, Pablo Fernandez, Roberth Gonzalez, Victor Gonzalez, Victor Gonzalez, Yeuri Griggs, Scott Guzman, Kevin Hering, Colin	0 1 1 2 3 0 1 0 0 0 1 1 1 1 1 1 3 5 5 1	1 3 1 0 2 3 1 0 1 0 2 1 1 6 2 1 7 0	5.79 3.6 3 1.29 2.41 4.5 2.7 21 21.6 5.4 2.67 4.08 6.75 5.49 7.5 2.08 3.9	1 9 4 2 15 19 22 1 2 1 10 4 6 16 11 21 7	1 0 0 0 0 0 0 0 0 0 0 0 0 0 0 0 0 0 0 0	4.2 40 18 7 33.2 36.2 3 1.2 3.1 33.2 17.2 57.1 24 30.1 83 3	8 4. 11 3 2 3 7 5 4 4 3 2 2 1 7 7 2 2 2 2 2 2	3 6 5 1 8 2 0 8 5 9 9 2 4	8 16 8 1 10 17 12 7 4 2 12 11 11 41 22 10 45 1	3 16 6 1 9 16 11 7 4 2 10 8 11 35 20 7 36 1	2 2 0 0 0 2 1 4 1 0 0 2 2 4 1 0 0 5 1 1 0 1 0 1 0 1 1 0 1 0 1 1 1 1	1 11 5 2 4 9 16 0 4 1 17 2 8 16 11 18 29 1	1 37 15 11 38 19 35 2 1 6 29 16 7 45 11 44 62 3
Barlow, Scott Bergjans, Tommy Boyle, Michael Brigham, Jeff Broussard, Joe Campbell, James Campbell, Matt Caughel, Lindsey Cordero, Josmar Cotton, Jharel De Paula, Luis Fernandez, Pablo Fernandez, Roberth Gonzalez, Victor Gonzalez, Victor Gonzalez, Kevin Hering, Colin Holmes, Grant Hooper, Kyle	0 1 1 2 3 0 1 0 0 0 1 1 1 1 1 1 3 5 1 6 6 6 7 6 7 6 7 6 7 6 7 6 7 6 7 6 7 6	1 3 1 0 2 3 1 0 1 0 2 1 1 6 2 1 7 0 4 0 0 4 0 0 0 0 0 0 0 0 0 0 0 0 0 0	5.79 3.6 3 1.29 2.41 4.5 2.7 21.6 5.4 4.08 5.49 7.5 2.09 3 3.14 1.69	1 9 4 1 1 1 1 1 1 1 1 1 1 1 1 1 1 1 1 1	1 0 0 9 0 0 0 0 0 0 0 0 0 0 0 0 0 0 0 0	4.2 40 18 7 33.2 36.2 3 1.2 3.1 33.2 17.2 14.2 57.1 24 30.1 83 3 103.1 26.2	8 44 11 3 22 7 5 4 4 3 21 2 2 2 9 2 1	36 51 8 20 85 99 24 67	8 16 8 1 10 17 12 7 4 2 12 11 11 41 22 10 45 1 46 5	3 16 6 1 9 16 17 4 2 10 8 11 35 20 7 36 1 36 5	2 2 0 0 0 2 1 1 4 1 0 0 2 2 4 1 0 5 1 1 6 1 6 1 6 1 6 1 6 1 6 1 6 1 6 1 6	1 11 5 2 4 9 16 0 4 1 17 2 8 16 11 18 29 1 5 6	1 37 15 115 118 38 19 35 2 1 6 29 16 7 45 11 44 62 3 117 34
Barlow, Scott Bergjans, Tommy Boyle, Michael Brigham, Jeff Broussard, Joe Campbell, James Campbell, James Campbell, Josmar Cotton, Jharel De Paula, Luis Fernandez, Pablo Fernandez, Roberth Gonzalez, Yeuri Gonzalez, Yeuri Giriggs, Scott Guzman, Kevin Heiring, Colin Holmes, Grant Hooper, Kyle Kowalczyk, Karch	01 12 30 10 00 11 11 13 51 63 4	1 3 1 0 2 3 1 0 1 0 2 1 1 6 2 1 7 0 4 0 1 0 1 0 1 1 1 1 1 1 1 0 1 1 1 1 1	5.79 3.6 3 1.29 2.41 4.5 2.7 21.6 5.4 2.67 4.08 6.75 5.49 5.49 5.49 3.3 3.14 1.69 2.53	1 9 4 1 2 1 1 1 1 1 1 1 1 1 1 1 1 1 1 1 1 1	1 0 0 0 0 0 0 0 0 0 0 0 0 0 0 0 0 0 0 0	4.2 40 18 7 33.2 32 36.2 3 1.2 17.2 14.2 57.1 24 30.1 83 3 103.1 26.2 32	8 44 11 3 2 3 2 5 4 3 3 2 1 7 7 2 2 2 9 2 8 1 1 3	36 518 20 85 99 24 67 72	8 16 8 1 10 17 12 7 4 2 12 11 11 41 22 10 45 1 1 46 5	3 16 6 1 9 16 11 7 4 2 10 8 11 35 20 7 36 1 35 5 9	2 2 0 0 0 2 1 4 1 0 0 2 2 4 1 0 5 1 6 1 6 1 6 1 6 1 6 1 6 1 6 1 6 1 6 1	1 11 5 2 4 9 16 0 4 1 17 2 8 16 11 18 29 1 5 6 10 10 10 10 10 10 10 10 10 10 10 10 10	1 37 15 11 38 19 35 2 1 6 29 16 7 45 11 44 62 3 117 34
Barlow, Scott Bergjans, Tommy Boyle, Michael Brigham, Jeff Broussard, Joe Campbell, James Campbell, Matt Caughel, Lindsey Cordero, Josmar Cotton, Jharel De Paula, Luis Fernandez, Pablo Fernandez, Roberth Gonzalez, Victor Gonzalez, Veuri Griggs, Scott Guzman, Kevin Hering, Colin Holmes, Grant Hooper, Kyle Kowalczyk, Karch Long, Nolan	0 1 1 2 3 0 1 0 0 0 1 1 1 1 1 1 1 1 1 1 1 1 1 1	1 3 1 0 2 3 1 0 1 0 2 1 1 6 2 1 7 0 4 0 0 1 0	5.79 3.6 3 1.29 2.41 4.5 2.7 21.6 2.67 4.08 5.49 7.5 2.08 3.9 3.14 1.69 2.53 2.53 3.14 4.32	1 9 4 2 15 19 1 2 1 1 0 4 6 11 17 2 1 17 2 2 1 17 2 1 17 2 1 17 2 1 17 2 1 17 2 2 2 2	1 0 0 9 0 0 0 0 0 0 0 0 0 0 0 0 0 0 0 0	4.2 40 18 7 33.2 36.2 3.1 33.2 17.2 14.2 57.1 24 30.1 83 103.1 26.2 32 8.1	8 4 1 3 2 3 2 7 5 4 3 2 1 7 2 2 2 8 1 1 3 3 1 1 1 1 1 1 1 1 1 1 1 1 1 1 1	36 518 2085924 6720	8 16 8 1 10 17 12 7 4 2 12 11 11 41 22 10 45 1 46 5 10 5	3 16 6 1 9 16 11 7 4 2 10 8 11 35 20 7 36 5 9 4	2 2 0 0 0 2 1 4 1 0 0 2 2 4 1 0 5 1 6 1 6 1 6 1 6 1 6 1 6 1 6 1 6 1 6 1	1 11 5 2 4 9 16 0 4 1 17 2 8 16 11 18 29 15 6 12 0	1 37 37 15 11 38 19 35 2 1 6 29 16 7 45 11 44 44 44 19 3 117 34 19
Barlow, Scott Bergjans, Tommy Boyle, Michael Brigham, Jeff Broussard, Joe Campbell, James Campbell, James Campbell, Matt Caughel, Lindsey Cordero, Josmar Cotton, Jharel De Paula, Luis Fernandez, Pablo Fernandez, Pablo Fernandez, Victor Gonzalez, Victor Gonzalez, Yeuri Griggs, Scott Guzman, Kevin Hering, Colin Holmes, Grant Hooper, Kyle Kowalczyk, Karch Long, Nolan Martinez, Brandon Molina, Jose Alberto	0 1 1 2 3 0 1 1 1 1 1 1 3 5 1 6 3 4 0 1 4	1 3 1 0 2 3 1 0 1 0 2 1 1 6 2 1 7 0 4 0 1 0 1	5.79 3.6 3.1.29 2.41 4.5 2.7 21.6 2.67 4.08 5.49 7.5 5.49 7.5 5.49 3.9 3.14 1.69 3.14 4.32 4.32 4.32	1 9 4 2 1 1 1 1 1 1 1 1 1 1 1 1 1 1 1 1 1 1	1 0 0 0 0 0 0 0 0 0 0 0 0 0 0 0 0 0 0 0	4.2 40 18 7 33.2 36.2 3 1.2 3.1 33.2 14.2 57.1 24 30.1 83 103.1 26.2 32 8.1 27 61.1	8 44 11 3 22 7 7 5 4 3 22 11 7 22 8 11 25	36 518 2085 924 672054	8 16 8 1 17 12 7 4 2 12 11 11 41 22 10 45 1 46 5 10 5	3 16 6 1 9 16 11 7 4 2 10 8 11 35 20 7 36 1 35 9 4 14 22	2 2 0 0 0 0 2 1 4 1 0 0 2 2 4 1 0 5 1 6 1 6 1 6 1 6 1 6 1 6 1 1 6 1 6 1 1 6 1 1 6 1	1 11 5 2 4 9 16 0 4 1 17 2 8 16 11 18 29 1 54 6 12 0 8 29 15 6 10 10 10 10 10 10 10 10 10 10 10 10 10	1 37 37 15 11 38 19 35 2 1 6 29 16 7 45 11 44 45 117 34 19 7 20 65
Barlow, Scott Bergjans, Tommy Boyle, Michael Brigham, Jeff Broussard, Joe Campbell, James Campbell, Matt Caughel, Lindsey Cordero, Josmar Cotton, Jharel De Paula, Luis Fernandez, Pablo Fernandez, Roberth Gonzalez, Victor Gonzalez, Victor Gonzalez, Wetri Guzman, Kevin Hering, Colin Holmes, Grant Hooper, Kyle Kowalczyk, Karch Long, Nolan Martinez, Brandon Molina, Jose Alberto Oaks, Trevor	0 1 1 2 3 0 1 0 0 0 0 1 1 1 1 1 1 3 5 1 6 3 4 0 1 4 5 1 4 5 1 4 5 1 4 5 1 4 5 1 4 5 1 4 5 1 4 5 1 4 5 1 4 5 1 4 5 1 4 5 1 4 5 1 4 5 1 5 1	1 3 1 0 2 3 1 0 1 0 2 1 1 6 2 1 7 0 4 0 1 0 1 2 5	5.79 3.6 3.6 3.1.29 2.41 4.5 2.7 2.1 2.1.6 5.49 4.08 3.9 3.1.4 4.67 3.23 4.32 4.32 4.32 4.67 3.25 6.75	1 9 4 2 15 19 22 1 2 1 10 4 6 16 11 17 2 17 2 2 4 17 2 2 17 2 2 1 17 2 17 2	1 0 0 0 0 0 0 0 0 0 0 0 0 0 0 0 0 0 0 0	4.2 40 18 7 33.2 36.2 3 1.2 3.1 33.2 14.2 57.1 24 30.1 83 3 103.1 26.2 32 8.1 27 61.1 102	8 4 4 11 3 2 2 3 2 2 2 2 2 2 8 1 3 2 5 8 1 2 5 8 8 1 3 2 5 8 8 1 3 2 5 8 8 1 3 3 5 8 8 8 8 8 8 8 8 8 8 8 8 8 8 8 8 8	366 5188 208855924 6772055444	8 16 8 1 10 17 12 7 4 2 12 11 41 22 10 45 10 5 14 23 36	3 16 6 1 9 16 11 7 4 2 10 8 11 35 20 7 36 1 35 9 4 14 229	2 2 0 0 0 0 2 1 4 1 0 0 2 2 4 1 0 5 1 6 1 0 1 1 2 3	1 111 5 2 4 9 16 0 4 1 17 2 8 16 11 18 29 1 15 6 10 8 10 8 10 8 10 10 10 10 10 10 10 10 10 10 10 10 10	1 37 37 31 38 19 35 2 1 6 29 16 7 45 41 44 62 3 111 44 62 3 117 7 20 65 58
Barlow, Scott Bergjans, Tommy Boyle, Michael Brigham, Jeff Broussard, Joe Campbell, James Campbell, Matt Caughel, Lindsey Cordero, Josmar Cotton, Jharel De Paula, Luis Fernandez, Pablo Fernandez, Roberth Gonzalez, Victor Gonzalez, Veturi Griggs, Scott Guzman, Kevin Hering, Colin Hooper, Kyle Kowalczyk, Karch Long, Nolan Martinez, Brandon Molina, Jose Alberto Oaks, Trevor Palmer, Cameron Reid-Foley, David	0 112301000111113516340114552	1 3 1 0 2 3 1 0 1 0 2 1 1 6 2 1 7 0 4 0 1 0 1 0 1 0 1 0 1 0 1 0 1 0 1 0 1	5.79 3.6 3.6 3.6 3.6 2.41 4.5 2.7 21 21.6 5.4 4.08 6.75 5.45 2.08 3.3 1.69 2.53 4.67 3.32 4.67 3.32 4.67 3.32 4.67 3.32 4.67 3.32 4.53 3.31 4.53 3.53 3.53 3.53 3.53 3.53 3.53 3.53	1 9 4 2 15 19 22 1 2 1 10 4 6 11 12 1 2 1 2 1 2 1 2 1 2 1 2 1 2 1 2	1 0 0 9 0 0 0 0 0 0 0 0 0 0 0 0 0 0 0 0	4.2 40 18 7 33.2 36.2 3 1.2 17.2 14.2 57.1 24 30.1 83 3 103.1 26.2 32 8.1 27 61.1 102 36.2 69	8 44 11 3 22 7 7 5 4 3 22 11 7 22 8 11 25	36 518 200855924 6772054446	8 16 8 1 17 12 7 4 2 11 11 41 22 11 45 1 46 5 14 5 14 23 36 17 26	3 16 6 1 9 16 11 7 4 2 10 8 11 35 20 7 36 5 9 4 142 29 15 20	220002141002241051610112333	1 11 5 2 4 9 16 0 4 1 17 2 8 16 11 18 29 1 4 1 5 6 12 0 8 29 14 0 15 16 16 17 16 16 17 16 17 17 17 17 17 18 18 18 18 18 18 18 18 18 18 18 18 18	1, 37, 15, 11, 15, 11, 15, 11, 16, 17, 17, 17, 17, 17, 17, 17, 17, 17, 17
Barlow, Scott Bergjans, Tommy Boyle, Michael Brigham, Jeff Broussard, Joe Campbell, James Campbell, Jimes Campbell, Jimes Cordero, Josmar Cotton, Jharel De Paula, Luis Fernandez, Pablo Fernandez, Roberth Gonzalez, Victor Gonzalez, Yeuri Gonzalez, Yeuri Goriggs, Scott Guzman, Kevin Hering, Colin Holmes, Grant Hooper, Kyle Kowalczyk, Karch Long, Nolan Martinez, Brandon Molina, Jose Alberto Oaks, Trevor Palmer, Cameron Reid-Foley, David Reyes, Bernardo	0 11 23 00 10 00 01 11 11 13 51 63 40 14 55 21	1 3 1 0 2 3 1 0 1 0 2 1 1 6 2 1 7 0 4 0 0 1 0 1 0 1 2 0 1 0 1 0 1 0 1 0 1 0 1	5.79 3.6 3.1 2.41 4.5 2.7 21,6 5.4 4.08 5.49 7.5 2.08 3.9 3.14 4.32 4.32 4.32 4.67 3.23 3.68 2.61	1 9 4 2 159 22 1 2 1 1 2 1 1 2 1 1 2 1 2 1 2 1 2 1	1 0 0 9 0 0 0 0 0 0 0 0 0 0 0 0 0 0 0 0	42 40 18 7 33.2 36.2 3 1.2 33.2 17.2 57.1 24 30.1 83 103.1 26.2 32 8.1 103.1 102.6 69 2	8 4 4 11 1 3 2 2 2 3 2 2 2 7 7 7 5 5 4 4 3 3 2 2 1 7 7 7 2 2 2 8 1 1 3 3 11 2 2 5 5 8 2 2 6 6 0 0 0	36 518 200855924 677205544663	8 16 8 1 17 12 7 4 2 11 11 11 22 10 45 1 45 1 46 5 10 10 11 41 22 10 45 1 46 5 10 17 20 10 10 10 10 10 10 10 10 10 10 10 10 10	3 16 6 1 9 16 11 7 4 2 10 8 11 35 20 7 36 1 35 9 4 4 22 29 15 20 0	2200021410022410516101123330	1 11 5 2 4 9 16 0 4 1 17 2 8 16 11 18 29 14 30 14 30 14 31 14 31 16 17 17 17 18 18 18 18 18 18 18 18 18 18 18 18 18	1 37 315 111 38 19 35 2 1 6 29 16 7 45 111 44 46 62 3 117 34 19 7 20 665 58 40 56 52 56 56 56 57 57 58 58 58 58 58 58 58 58 58 58 58 58 58
Barlow, Scott Bergjans, Tommy Boyle, Michael Brigham, Jeff Broussard, Joe Campbell, James Campbell, Matt Caughel, Lindsey Cordero, Josmar Cotton, Jharel De Paula, Luis Fernandez, Pablo Fernandez, Pablo Fernandez, Victor Gonzalez, Victor Gonzalez, Yeuri Griggs, Scott Guzman, Kewin Hering, Colin Holmes, Grant Hooper, Kyle Kowalczyk, Karch Long, Nolan Martinez, Brandon Molina, Dse Alberto Oaks, Trevor Palmer, Cameron Reid-Foley, David Reyes, Bernardo Rossman, Bubby	011230100001111135163401455213	1 3 1 0 2 3 1 0 1 0 2 1 1 0 1 0 2 1 7 0 0 1 0 1 0 1 0 1 0 1 0 1 0 1 0 1 0	5.79 3.6 3.6 3.1 2.41 4.5 2.7 21 21.6 5.4 4.08 6.75 5.49 2.58 3.9 3.14 1.69 2.53 2.56 3.23 2.61 0.226	1 9 4 4 2 2 15 1 10 10 10 10 10 10 10 10 10 10 10 10 1	1 9 4 0 2 3 3 1 0 0 0 1 1 0 0 0 1 5 4 2 1 1 0 0 0 1 5 6 0 0 2 0 0 0 0 4 1 6 0 1 6 0 0 0 0 0 0 0 0 0 0 0 0 0 0 0	4.2 40 18 7 33.2 36.2 3 1.2 33.2 17.2 17.2 57.1 24 30.1 83 3 103.1 26.2 32 8.1 27 61.1 102 36.2 269 2 251.2	8 4 4 11 3 3 2 2 3 2 2 3 2 2 3 2 2 3 2 2 2 3 3 2 2 2 2 2 2 2 2 1 1 1 7 7 7 5 8 8 2 2 6 6 6 0 0 4 4	36 5118 20085924 67720544463 1	8 16 8 1 17 17 7 4 2 11 41 22 11 41 45 10 45 10 5 11 46 5 10 5 11 46 5 11 46 5 11 7 2 7 7 8 7 8 8 8 8 8 8 8 8 8 8 8 8 8 8	3 16 6 1 9 16 17 4 2 10 8 11 35 20 7 36 1 35 9 4 14 22 9 15 10 10 10 10 10 10 10 10 10 10 10 10 10	22000214100224105161011233301	1 11 5 2 4 9 16 0 4 1 17 2 8 16 11 18 29 1 5 4 1 1 1 5 1 6 1 1 0 8 2 9 1 1 0 0 1 1 1 0 0 1 1 1 1 0 0 1 1 1 1	1 37 15 11 38 19 35 2 1 6 29 16 7 45 11 44 45 11 47 7 7 20 65 58 40 56 2 56 2 58 40 55 58 40 56 58 40 58 58 58 58 58 58 58 58 58 58 58 58 58
Barlow, Scott Bergjans, Tommy Boyle, Michael Brigham, Jeff Broussard, Joe Campbell, James Campbell, Matt Caughel, Lindsey Cordero, Josmar Cotton, Jharel De Paula, Luis Fernandez, Pablo Fernandez, Pablo Fernandez, Victor Gonzalez, Victor Gonzalez, Victor Gonzalez, Yeuri Griggs, Scott Guzman, Kevin Hering, Colin Holmes, Grant Hooper, Kyle Kowalczyk, Karch Long, Nolan Martinez, Brandon Molina, Jose Alberto Oaks, Trevor Palmer, Cameron Reid-Foley, David Reyes, Bernardo Rossman, Bubby Sborz, Joshua Shelton, Matt	01123010000111113516340145521301	1 3 1 0 2 3 1 0 1 0 2 1 1 1 6 2 1 7 0 0 4 0 1 0 1 1 2 0 1 1 1 1 2 0 1 1 1 1 1 1 1	5.79 3.6 3.6 3.1.29 2.41 2.5 2.7 21 21.6 4.08 6.75 7.5 2.08 3.9 3.14 4.67 2.53 4.67 2.53 4.67 2.53 2.56 2.61 0.26 2.26 4.32 2.7 2.7 2.7 2.7 2.7 2.7 2.7 2.7 2.7 2.	1 9 4	1 9 0 0 0 3 3 1 0 0 0 1 1 0 0 0 0 1 5 4 2 1 1 0 0 0 1 5 6 0 0 0 0 0 4 0 0 0 0 0 0 0 0 0 0 0 0 0	4.2 40 18 7 33.2 36.2 3.1 33.2 17.2 14.2 57.1 24 30.1 83 3 103.1 26.2 32 8.1 27 61.1 102 36.2 69 2 51.2 6.1 36.1	8 4 4 1 1 3 2 2 3 2 2 3 2 2 2 2 2 2 2 8 8 2 2 6 6 0 4 4 5 3 3 3 2 2 5 5 8 3 2 2 5 5 8 3 2 2 5 5 8 3 3 3 3 3 3 3 3 3 3 3 3 3 3 3 3 3	36 518 20855924 677205544663 1 8	8 16 8 1 10 177 7 4 2 112 111 41 42 2 10 5 14 23 36 17 26 0 22 4 34	3 16 6 1 9 16 11 7 4 2 10 8 11 35 2 7 36 5 9 4 14 22 29 15 20 13 2 31	2200021410022410516101123330122	1 11 5 2 4 9 16 0 4 1 17 2 8 16 11 18 29 14 30 14 30 14 31 14 31 16 17 17 17 18 18 18 18 18 18 18 18 18 18 18 18 18	1 37 15 11 38 19 35 2 1 6 29 16 7 45 11 44 45 117 34 19 7 20 65 58 40 56 2 54 9 9 16
Barlow, Scott Bergjans, Tommy Boyle, Michael Brigham, Jeff Broussard, Joe Campbell, James Campbell, Matt Caughel, Lindsey Cordero, Josmar Cotton, Jharel De Paula, Luis Fernandez, Pablo Fernandez, Roberth Gonzalez, Victor Gonzalez, Veturi Griggs, Scott Guzman, Kevin Hering, Colin Holmes, Grant Hooper, Kyle Kowalczyk, Karch Long, Nolan, Jose Alberto Oaks, Trevor Palmer, Cameron Reid-Foley, David Reyes, Bernardo Rossman, Bubby Sborz, Joshua Shelton, Matt Sopko, Andrew	011230100011111135163401455213013	1 3 1 0 2 3 1 0 1 0 2 1 1 6 2 1 7 0 4 0 0 1 0 1 2 0 1 1 2 0 1 1 1 1 1 1 1 1 1	5.79 3.6 3.6 3.6 3.1.29 2.7 2.7 2.7 2.1 2.6 4.08 6.75 5.49 2.53 3.08 3.14 4.69 3.25 4.67 3.25 4.67 0.25 4.61 0.25 4.61 0.25 4.25 2.7 2.7 2.7 2.7 2.7 2.7 2.7 2.7 2.7 2.7	1 9 4 1 15 15 19 1 10 10 10 10 10 10 10 10 10 10 10 10 1	1 9 4 0 2 0 0 3 3 3 1 0 0 0 0 1 0 0 0 1 0 0 0 0 0	4.2 4.0 1.8 7 33.2 32 33.2 33.2 33.1 17.2 14.2 57.1 24.3 30.1 103.1 26.2 32 32 33.2 61.1 102 36.2 61.3	8 4 4 1 1 3 2 2 2 3 3 2 2 2 5 5 4 4 3 3 2 2 2 2 9 9 2 2 8 8 1 1 3 3 1 2 2 5 5 8 2 2 6 6 0 0 4 5 5 3 3 1 1 1 2 1 2 2 3 3 3 1 1 1 1 1 1 1 1	36 518 20855924 67720554463 1 88	8 16 8 1 10 17 7 4 2 12 10 14 46 5 10 5 14 336 17 6 0 2 2 4 3 4 9 9	3 16 6 1 9 16 6 11 7 4 2 100 8 11 35 5 9 4 142 229 15 20 0 13 22 31 7	2200002144100022441051661011123333012222	1 11 5 2 4 9 16 0 4 1 17 2 8 16 11 18 2 9 14 6 12 0 8 2 9 14 15 16 17 17 18 18 18 18 18 18 18 18 18 18 18 18 18	1, 37, 15, 11, 15, 11, 18, 19, 19, 19, 19, 11, 17, 19, 19, 19, 19, 19, 19, 19, 19, 19, 19
Barlow, Scott Bergjans, Tommy Boyle, Michael Brigham, Jeff Broussard, Joe Campbell, James Campbell, James Campbell, James Campbell, Josmar Cotton, Jharel De Paula, Luis Fernandez, Pablo Fernandez, Roberth Gonzalez, Veuri Gonzalez, Yeuri Gonzalez, Yeuri Gonzalez, Yeuri Hoines, Grant Hooper, Kyle Kowalczyk, Karch Long, Nolan Martinez, Brandon Molina, Jose Alberto Oaks, Trevor Palmer, Cameron Reid-Foley, David Reyes, Bernardo Rossman, Bubby Sborz, Joshua Shelton, Matt Sopko, Andrew Stewart, Brock	011230100011111351634014552130132	1310231010211162170401012512011312	5.79 3.6 3.6 3.1 2.9 2.41 2.7 21 5.4 2.67 2.16 5.49 7.5 2.08 3.1 2.53 4.32 4.32 4.32 4.32 4.32 4.32 4.32 4.3	1 9 4 1 15 19 11 10 4 6 16 11 11 10 4 6 16 11 11 12 1 17 12 1 17 12 18 18 18 18 18 18 19 19 19 19 19 19 19 19 19 19 19 19 19	1 9 0 0 0 3 3 1 0 0 0 1 1 0 0 0 0 1 5 4 2 2 1 0 0 0 1 5 6 0 0 0 0 0 4 2 0 0 0 1 6 0 6 0 0 0 0 0 2 7 5 7 5 7 5 7 5 7 5 7 5 7 5 7 6 0 0 0 0 0 0 0 0 0 0 0 0 0 0 0 0 0 0	42 40 18 7 33.2 32 36.2 3 1.2 31.2 14.2 5 103.1 24.2 30.1 24.2 30.1 26.2 32 81 103.1 26.2 30.2 81 103.1 26.2 30.2 81 103.1 26.2 81 103.1 26.2 81 103.1 26.2 81 103.1 26.2 81 103.1 26.2 81 103.1 26.2 81 103.1	8 4 4 1 1 3 2 2 3 2 2 3 2 2 2 2 2 2 2 8 8 2 2 6 6 0 4 4 5 3 3 3 2 2 5 5 8 3 2 2 5 5 8 3 2 2 5 5 8 3 3 3 3 3 3 3 3 3 3 3 3 3 3 3 3 3	36 518 20855924 67720554463 1 88	8 1 10 17 12 7 4 2 12 11 11 11 22 14 14 15 1 16 5 14 23 36 17 26 6 0 22 2 4 3 4 9 1 13	3 16 6 1 9 16 11 7 4 2 10 8 11 35 20 7 36 5 9 4 14 22 9 15 20 0 13 2 31 7 7 12	220000214100022410516101123330122224	1 11 5 2 4 9 16 0 4 1 17 2 8 16 11 18 29 14 10 8 10 8 10 10 10 10 10 10 10 10 10 10 10 10 10	1 37 37 15 11 38 19 35 2 1 6 29 16 7 45 11 44 45 5 11 7 20 65 58 40 56 2 2 1 1 1 1 1 1 1 1 1 1 1 1 1 1 1 1 1
Barlow, Scott Bergjans, Tommy Boyle, Michael Brigham, Jeff Broussard, Joe Campbell, James Campbell, Matt Caughel, Lindsey Cordero, Josmar Cotton, Jharel De Paula, Luis Fernandez, Pablo Fernandez, Roberth Gonzalez, Victor Gonzalez, Yeuri Gonzalez, Yeuri Goriggs, Scott Guzman, Kevin Hering, Colin Holmes, Grant Hooper, Kyle Kowalczyk, Karch Long, Nolan Martinez, Brandon Molina, Jose Alberto Oaks, Trevor Palmer, Cameron Reid-Foley, David Reyes, Bernardo Rossman, Bubby Sborz, Joshua Shelton, Matt Sopko, Andrew Stewart, Brock Stripling, Ross Sylvester, Derrick	011230100001111135163401455213013201	1310231010211162177040101251201131206	5.79 3.6 3.6 3.1 2.9 2.41 2.5 2.7 21.6 5.4 4.08 5.49 7.5 2.08 3.9 3.14 4.32 4.32 4.32 4.32 4.67 3.23 3.68 2.61 0.2.264 7.68 2.78 2.78 3.78 3.78 3.78 3.78 3.78 3.78 3.78 3	1 9 4 2 1 1 1 1 1 1 1 1 1 1 1 1 1 1 1 1 1 1	1 9 0 0 0 3 3 1 0 0 0 1 1 0 0 0 1 5 4 2 1 1 1 0 0 0 1 5 6 0 0 0 0 0 4 0 0 0 0 0 1 5 6 0 0 0 0 0 0 2 7 5 7 1 5 7 1 5	424 40 18 7 33.2 32 36.2 3 1.2 14.2 51.2 14.2 51.2 32 8.1 1.2 32 8.1 1.0 3.1 26.2 51.2 36.2 69 2 51.2 36.1 23 38 4 39.1 39.1	8 4 4 1:1 3 2 2:2 3 3 2:2 7 7 5 5 4 4 3 3 2:2 7 7 7 5 5 4 4 3 3 2:2 7 7 7 2:2 2 9 9 2 2 2 6 6 0 0 4 5 5 3:3 1:1 3 3 4 4 4 4 4 4 4 4 4 4 4 4 4 4 4 4 4	36 518 20085924 67720544663 1 8888 3	8 16 8 1 10 17 7 4 2 12 11 11 11 12 2 10 5 14 14 5 10 5 10 5 11 2 10 10 17 2 10 10 10 10 10 10 10 10 10 10 10 10 10	3 16 6 1 9 16 11 7 4 2 10 8 11 35 20 7 36 1 36 5 9 4 14 222 29 15 20 0 13 2 31 7 12 0 25	220000214100022410516101123333012224401	1 11 5 2 4 9 16 0 4 1 17 2 8 16 11 18 29 15 4 9 16 11 18 29 11 10 8 10 10 10 10 10 10 10 10 10 10 10 10 10	1 37 15 11 38 19 35 2 1 6 29 16 7 45 11 44 45 117 34 19 7 7 20 65 58 40 56 2 54 9 9 11 8 19 8 19 8 19 8 19 8 19 8 19 8
Barlow, Scott Bergjans, Tommy Boyle, Michael Brigham, Jeff Broussard, Joe Campbell, James Campbell, James Campbell, Matt Caughel, Lindsey Cordero, Josmar Cotton, Jharel De Paula, Luis Fernandez, Pablo Fernandez, Pablo Fernandez, Victor Gonzalez, Victor Gonzalez, Victor Gonzalez, Victor Gonzalez, Victor Gonzalez, Wein Guzman, Kevin Hering, Colin Holmes, Grant Hooper, Kyle Kowalczyk, Karch Long, Nolan Martinez, Brandon Molina, Jose Alberto Oaks, Trevor Palmer, Cameron Reid-Foley, David Reyes, Bernardo Rossman, Bubby Sborz, Joshua Shelton, Matt Sopko, Andrew Stewart, Brock Stripling, Ross Sylvester, Derrick Underwood, J.D.	011230100011111351634014552130132014	1310231010211621704010125120111312063	5.79 3.6 3.6 3.1 2.41 4.5 2.7 21 21.6 6.75 2.08 6.75 2.08 3.3 3.14 4.67 2.53 2.56 3.2 4.67 2.53 2.56 2.61 0 2.26 2.84 0 2.26 2.84 0 0 5.76 0 5	1 9 4 2 1 15 15 19 1 2 1 1 10 1 2 1 1 1 1 1 1 1 1 1 1 1 1	1 9 4 0 2 0 0 1 1 0 0 0 1 1 0 0 0 0 1 5 4 2 1 1 0 0 0 1 5 6 0 0 0 2 7 5 7 1 5 0 0 1 5 6 0 0 2 7 5 7 1 5 5 0 0 1 6	42 40 18 7 33.2 32 36.2 3 1.2 17.2 14.2 57.1 103.1 26.2 32.1 103.1 26.2 32.3 103.1 26.2 32.3 26.2 33.2 4.3 26.2 3	8 4 4 11 3 2 2 3 3 2 2 1 1 7 7 7 5 5 4 4 3 3 2 2 1 1 7 7 7 5 5 8 8 2 2 6 6 0 4 4 5 5 3 3 1 1 4 4 6 6	36 518 20085924 67720544663 1 8888 3	8 16 8 1 10 17 7 4 2 12 11 11 11 44 1 45 1 10 5 14 6 5 10 5 14 3 36 17 26 0 22 4 34 9 1 3 30 32 23	3 16 16 1 9 16 11 7 4 2 10 8 11 35 20 7 36 1 36 5 9 4 4 12 2 29 0 13 2 31 7 7 12 0 25 22 22 22 22 22 22 22 22 22 22 22 22	2200002141002241051610112333012224014	1 11 15 2 4 9 16 0 4 1 17 2 8 16 12 0 8 29 14 16 2 2 2 2 4 6 2 2 2 15	1, 37, 15, 11, 11, 11, 12, 12, 13, 14, 14, 14, 14, 14, 14, 14, 15, 16, 17, 17, 18, 18, 18, 18, 18, 18, 18, 18, 18, 18
Barlow, Scott Bergjans, Tommy Boyle, Michael Brigham, Jeff Broussard, Joe Campbell, James Campbell, James Campbell, James Campbell, Jose Cordero, Josmar Cotton, Jharel De Paula, Luis Fernandez, Pablo Fernandez, Roberth Gonzalez, Victor Gonzalez, Yeuri Gonzalez, Yeuri Goriggs, Scott Guzman, Kevin Hering, Colin Holmes, Grant Hooper, Kyle Kowalczyk, Karch Long, Nolan Matinaz, Brandon Molina, Jose Alberto Oaks, Trevor Palmer, Cameron Reid-Foley, David Reyes, Bernardo Rossman, Bubby Sborz, Joshua Shelton, Matt Sopko, Andrew Stewart, Brock Stripling, Ross Sylvester, Derrick	011230100001111135163401455213013201	1310231010211162177040101251201131206	5.79 3.6 3.6 3.1 2.9 2.41 2.5 2.7 21.6 5.4 4.08 5.49 7.5 2.08 3.9 3.14 4.32 4.32 4.32 4.32 4.67 3.23 3.68 2.61 0.2.264 7.68 2.78 2.78 3.78 3.78 3.78 3.78 3.78 3.78 3.78 3	1 9 9 1 1 1 1 1 1 1 1 1 1 1 1 1 1 1 1 1	1 9 0 0 0 3 3 1 0 0 0 1 1 0 0 0 1 5 4 2 1 1 1 0 0 0 1 5 6 0 0 0 0 0 4 0 0 0 0 0 1 5 6 0 0 0 0 0 0 2 7 5 7 1 5 7 1 5	424 40 18 7 33.2 32 36.2 3 1.2 14.2 51.2 14.2 51.2 32 8.1 1.2 32 8.1 1.0 3.1 26.2 51.2 36.2 69 2 51.2 36.1 23 38 4 39.1 39.1	8 4 4 1 1 1 3 2 2 2 3 3 2 2 1 7 7 5 5 4 4 3 3 2 2 2 2 2 2 2 2 2 2 2 2 2 2 2 2	36 518 20085924 67720544663 1 8888 3	8 16 8 1 10 17 7 4 2 12 11 11 11 12 14 14 15 16 5 10 5 14 23 33 6 17 20 22 24 34 9 13 9 13 9 13 9 14 9 15 9 16 9 17 17 17 17 17 17 17 17 17 17 17 17 17	3 16 6 1 9 16 11 7 4 2 10 8 11 35 20 7 36 1 36 5 9 4 14 222 29 15 20 0 13 2 31 7 12 0 25	220000214100022410516101123333012224401	1 11 5 2 4 9 16 0 4 1 17 2 8 16 11 18 29 15 4 9 16 11 18 29 11 10 8 10 10 10 10 10 10 10 10 10 10 10 10 10	1 37 15 11 38 19 35 2 1 6 29 16 7 45 11 44 45 117 34 19 7 7 20 65 58 40 56 2 54 9 9 11 8 19 8 19 8 19 8 19 8 19 8 19 8

GREAT LAKES LOONS - 84 2018 MEDIA GUIDE - 85

	ı
	3
	ı
	7
	1
<i>-</i>	Λ
. 1	V
_	
_	ŀ
	₹
	7
_ 1	7
	1
	Ľ
	4
	1
	r
•	
~	9
	Œ
-	7
	n
-	П
•	K
	⋖
•	A
_	-
_	Λ
~	S
•	
4 .	Ľ
	7

BATTER	Avg.	G	AB	R	н	2B	3B	HR	RBI	ВВ	SO	SB	cs
Ayon, Andres Berman, Steve Castillo, Deivy Celli. Federico	.125 .190 .187 .091	2 20 37 6	8 58 123 22	1 7 11 0	1 11 23 2	0 1 0	0 0 0	0 0 2 0	0 4 4	0 10 10 2	1 16 41 13	0 0 3	0 0 2
Davis, Brendon Dean, Nick Estevez, Omar	.241 .218 .255	109 35 122	398 101 471	51 13 46	96 22 120	18 1 32	2 0 2	5 3 9	49 7 61	29 18 26	118 29 121	8 3	3 4 6
Fields, Daniel Gomez, Cristian	.222 .168 .210	5 62 100	18 190 315	2 19 33	4 32 66	0 10 7	0	1 2 7	1 20 24	1 11 32	6 60 88	0 4 11	0 2 9
Green, Gage Henson, Jake Hope, Garrett	.273 .219	39 22	128 73	12 7	35 16	4 5	0	, 4 0	19 6	14 6	32 30	0	0
Isabel, Ibandel Jenco, Saige Jones, Matt	.273 .288 .219	24 45 89	88 170 283	17 29 42	24 49 62	5 8 11	1 2 2	7 1 9	15 12 38	9 21 51	41 34 112	1 17 2	2 0 3
Kennedy, Garrett Landon, Logan McKinstry, Zach	.255 .263 .261	16 118 41	47 411 142	11 50 18	12 108 37	3 21 5	0 2 2	2 9 0	4 52 14	11 39 15	12 118 29	1 22 6	0 6 1
Meza, Erick Paroubeck, Jordan Perez, limv	.229 .200 .114	65 17 13	223 60 44	20 8 4	51 12 5	10 2 1	0 1 0	4 1 0	24 3 1	20 5 4	48 33 20	0 1 0	1 0 0
Perio, Noah Raley, Luke Rios, Edwin	.288 .245 .252	20 56 33	80 200 119	7 24 17	23 49 30	3 11 8	0 4 1	1 2 6	9 17 13	4 15 8	10 47 44	3 4 3	1 4 1
Sandoval, Ariel Smith, Will Tate, Donavan	.244 .256 .286	79 23 2	287 82 7	39 12 1	70 21 2	20 1 0	3 0	11 1 1	43 7 2	15 11 0	77 18 2	9 2	8 1 0
Toscano, Dian Tubbs, Darien	.120 .234	8 59	25 222	1 27	3 52	0 12	0	0 2	4 19	4 22	8 43	1 14	1 3
Walker, Jared Whiting, Brant	.111 .163	9 36	27 98	1 7	3 16	0 4	0	0	0 8	2 24	9 35	0	0
Totals	.234	140	4520	537	1057	203	24	90	481	439	1295	118	58

PITCHER	w	L	ERA	G	GS S	SV IP	н	R	ER	HR	ВВ	SO
Abdullah, Imani	4	4	3.61	16	16 C	72.1	70	36	29	10	12	59
Alvarez, Yadier	3	2	2.29	9_	9 0		31	13	10	1	11	55
Anderson, Isaac	5	5	4.22	16	16 0		74 51	41 23	38 21	8	16	82 37
Bass, Brian Boyle, Michael	2 7	6	4.08 2.81	33 19	0 5		94	23 39	31	5 3	17 31	37 78
Bray, Adam	2	0	3.2	15	0 2		27	11	9	2	4	29
Brown, Kevin	0	0	2.86	13	0 1		24	9	7	0	7	26
Buehler, Walker	Ö	ŏ	0	2	1 0) 3	0	Õ	Ó	ŏ	á	3
Burgos, Alex	1	0	0	3	0 0		7	0	0	0	3	6
Crawford, Leonardo	4	1	2.2	6	5 0		22	7	7	3	9	24
Crescentini, Marcus	0	2	7.71	16	0 4		21	15	14	3	11	22
De Paula, Luis	2	O	1.15	8	0 1		12	4	2	0	7	12
Ferguson, Caleb German, Angel	1	4	2.68 7.45	10 20	10 C		49 18	17 18	15 16	3	3 13	41 17
Gonsolin, Tony	ó	2	5.27	9	0 2		17	9	8	0	3	10
Gonzalez, Victor	3	6	3.61	22	19 0		79	49	38	7	44	104
Harrison, Garrett	2	3	4.75	16	1 0		47	22	19	2	11	16
Helsabeck, Wes	3	0	1.62	14	3 0		19	9	7	1	8	45
Hermeling, Alexander	2	4	3.83	29	1 5		47	26	23	1	22	58
Hope, Garrett	0	0	0	1	0 0		0	0	0	0	0	0
Istler, Andrew Kowalczyk, Karch	0	0	0.96 4.5	11 2	0 1		11 1	3 1	2	0	2	21 2
Kremer, Dean	2	0	0.59	6	0 0		4	1	1	0	4	22
Long, Nolan	4	8	5.32	17	13 (58	44	38	5	35	62
McDonnell, Rob	Ō	0	16.87	2	0 0		6	5	5	ī	2	4
Perez, Jimy	ō	Õ	9	1	ō c		O	2	ī	Ó	4	1
Pfeifer, Philip	1	0	0	3	0 0		2	1	0	0	1	9
Pittore, Gavin	2	1	1.94	28	0 4		38	12	12	1	17	54
Powell, Chris	3	3	3.44	16	2 0		27	14	13	2	9	31
Reyes, Bernardo Santana. Dennis	0 5	0	0 3.07	1 25	0 0		0 84	0 51	0 38	0	0 56	1 124
Santos, Jose	ວ 1	0	0	4	0 0		3	0	0	0	5	11
Sheffield, Jordan	Ó	1	4.09	7	7 0		11	5	5	2	6	13
Sopko, Andrew	Ö	ò	0	í	1 0		4	õ	õ	Õ	ő	8
Soto, Willian	ō	1	7.2	1	0 0) 5	7	4	4	Ö	Ō	Ō
Spitzbarth, Shea	0	1	1.91	17	0 6		22	6	6	2	7	43
Vieitez, Ivan	4	4	3.86	28	0 3		54	28	24	3	12	43
White, Mitchell	_0	0	_0	_8	4 (_3	1	_0	0	_6	_20
Totals	65	75	3.3	140	140 3	1207	1044	526	443	70	402	1193



GREAT LAKES LOONS - 86 2018 MEDIA GUIDE - 87

Los Angeles Dodgers.

1000 Elysian Park Ave. - Los Angeles, California 90012 Phone: 323-224-1301 | Fax: 323-224-1459 Website: www.dodgers.com

History

World Series Titles	Six: 1 <mark>955, 1959, 1</mark> 963, 1965, 1981, 1988
Pennants	22: Last in 2017
Division Titles	16: Last in 2017
Playoff Appearances	33: Last in 2017

Dodger Stadium

Opened	April 10, 1962
Capacity	56,000
Dimensions	LF-330 CF-395 RF-330

Retired Numbers

1 Pee Wee Reese | 2 Tommy Lasorda | 4 Duke Snider | 19 Jim Gilliam | 20 Don Sutton | 24 Walter Alston | 32 Sandy Koufax | 39 Roy Campanella | 42 Jackie Robinson | 53 Don Drysdale | Vin Scully

Years Active

1884: Brooklyn Atlantics 1885-1887: Brooklyn Grays 1888-1890, 1896-1898: Brooklyn Bridegrooms 1891-1895: Brooklyn Grooms 1899-1910, 1913: Brooklyn Superbas 1911-1912, 1932-1957: Brooklyn Dodgers 1914-1931: Brooklyn Robins 1958-Present: Los Angeles Dodgers

Affiliation

1884-1889: American Association 1890-Present: National League

DODGERS MINOR LEAGUE SYSTEM

TRIPLE-A: OKLAHOMA CITY DODGERS

League	Pacific Coast League
Ballpark	Chickasaw Bricktown Ballpark
Manager	Bill Haselman
Media Contact	Alex Freedman (314-852-9555)
Dodgers Affiliate Si	nce2015
2017 Record	72-69 (6th)



DOUBLE-A: TULSA DRILLERS

League	Texas League
	ONEOK Field
Manager	Scott Hennessey
Media Contact	.Brian Carroll (918-744-5998)
Dodgers Affiliate Since	<mark>2</mark> 015
2017 Record	<mark>7</mark> 7- <mark>6</mark> 3 (T2nd)



ADVANCED-A: RANCHO CUCAMONGA QUAKES

League	California League
Ballpark	LoanMart Field
Manager	Drew Saylor
Media Contact	Mike Lindskog (909-481-5000
Dodgers Affiliate Since	201
2017 Record	76-64 (2nd)



CLASS-A: GREAT LAKES LOONS

League	Midw <mark>e</mark> st League
Ballpark	Dow Diamond
Manager	John Shoemaker
Media Contact	Matt DeVries (616-648-8106)
Dodgers Affiliate Since	2007
	69-70 (T8th)



ROOKIE: OGDEN RAPTORS

League	Pioneer League
	Lindquist Field
Manager	Jeremy Rodriguez
Media ContactAnd	drew Haynes (801-393-2400)
Dodgers Affiliate Since	2003
	47-29 (2nd)

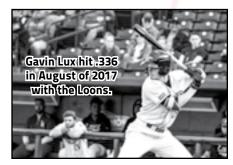


GREAT LAKES LOONS - 88 2018 MEDIA GUIDE - 89

PROSPECTS

BASEBALL AMERICA

- 1. Walker Buehler RHP
- 2. Alex Verdugo OF
- 3. Keibert Ruiz C
- Mitchell White RHP
- 5. Yadier Alvarez RHP
- 6. Yusniel Diaz OF
- 7. Jeren Kendall OF
- 8. D.J. Peters OF
- 9. Will Smith C
- 10. Dennis Santana RHP
- 11. Dustin May RHP
- 12. Edwin Rios 1B/3B
- 13. Gavin Lux SS/2B
- 14. Jordan Sheffield RHP
- 15. Trevor Oaks RHP
- 16. Cristian Santana 3B
- 17. Starling Heredia OF
- 18. Connor Wong C
- 19. Morgan Cooper RHP
- 20. Caleb Ferguson LHP
- 21. Matt Beaty 3B/1B
- 22. Imani Abdullah RHP
- 23. Kyle Farmer C
- 24. James Marinan RHP
- 25. Josh Sborz RHP
- 26. Luke Raley OF
- 27. Tim Locastro 2B/OF
- 28. Errol Robinson SS
- 29. Drew Jackson SS
- 30. Yasiel Sierra RHP





MLB.com

- Walker Buehler RHP
- 2. Alex Verdugo OF
- 3. Keibert Ruiz C
- 4. Mitchell White RHP
- 5. Yusniel Diaz OF
- 6. D.J. Peters OF
- 7. Jeren Kendall OF
- 8. Yadier Alvarez RHP
- 9. Will Smith C
- 10. Dennis Santana RHP
- 11. Dustin May RHP
- 12. Edwin Rios 1B/3B
- 13. Gavin Lux SS/2B
- 14. Cristian Santana 3B
- 15. Connor Wong C
- 16. Caleb Ferguson LHP
- 17. Starling Heredia OF
- 18. Jordan Sheffield RHP
- 19. Imani Abdullah RHP
- 20. Errol Robinson SS
- 21. Morgan Cooper RHP
- 22. James Marinan RHP
- 23. Matt Beaty 3B/1B
- 24. Tony Gonsolin RHP
- 25. Kyle Farmer C/3B
- 26. Drew Jackson SS
- 27. Romer Cuadrado OF
- 28. Ronny Brito SS
- 29. Luke Raley OF/1B
- 30. Donovan Casey OF

2017 MLB DRAFT SELECTIONS

Rd	Pick	Name	Pos	School
1	23	Jeren Kendall	CF	Vanderbilt
2	62	Morgan Cooper	RHP	Texas
3	100	Connor Wong	C	Houston
4	130	James Marinan	RHP	Park Vista (FL) HS
5	160	Riley Ottesen	RHP	Utah
6	190	Wills Montgomerie	RHP	Connecticut
7	220	Zachery Pop	RHP	Kentucky
8	250	Rylan Bannon	3B	Xavier
9	280	Connor Strain	RHP	Evansville
10	310	Zach Reks	OF	Kentucky
11	340	Jacob Amaya	SS	South Hills (CA) HS
12	370	Andre Jackson	RHP	Utah
13	400	Marshall Kasowski	RHP	West Texas A&M
14	430	Josh McLain*	CF	North Carolina State
15	460	Marcus Chiu	2B	Marin CC
16	490	Evy Ruibal	RHP	Notre Dame
17	520	Nathan Witt	RHP	Michigan State
18	550	Max Gamb <mark>o</mark> a	RHP	Pepperdine
19	580	Zach Willeman	RHP	Kent State
20	610	Donovan Casey	OF	Boston College
21	640	Joshua Rivera*	SS	Carlos Beltran Academy
22	670	Justin Hoyt	LHP	Jacksonville State
23	700	Connor Heady	SS	Kentucky
24	730	Preston Grand Pre	SS	California
25	760	Mark Washington	RHP	Lehigh
26	790	Devin Hemmerich	LHP	Norfolk State
27	820	Jeremy Arocho	SS	Old Mill Sr. (MD) HS
28	850	Justin Lewis	LHP	Cornell
29	880	Deacon Liput*	В	Florida
30	910	Chris Roller	CF	McClennan CC
31	940	Hunter Mercado-Hood*	OF	San Diego
32	970	Tyler Adkison	OF	San Diego State
33	1000	Brett de G <mark>e</mark> us	RHP	Cabrillo College
34	1030	Dan Jagi <mark>e</mark> llo	RHP	LIU Post
35	1060	Corey Nealy	RHP	Washington State
36	1090	Riley Richert	RHP	Howard College
37	1120	Corey Merrill	RHP	Tulane
38	1150	Preston White*	OF	Birmingham Southern
39	1180	Logan White*	C	Mountain Point (AZ) HS
40	1210	Clayton Andrews*	LHP	Cabrillo College

* Player did not sign

2017 SYSTEM LEADERS

AVE	RAGE	<u>E.R.A.</u>			
Romer Cuadrado	OGD	.335	Miguel Urena	OGD GL TUL	2.71
Matt Beaty	TUL	.326	Caleb Ferguson	TUL	2.87
Keibert Ruiz	GL RC	.316	Scott Barlow	TUL OKC	3.29
<u>HOMI</u>	E RUNS		V	<u>vins</u>	
Ibandel Isabel	RC	28	Justin Masterson	OKC	11
D.J. Peters	RC	27	Wilmer Font	OKC	10
Three Tied at		24	Two Tied at		9
<u></u>	.B.I.			AVES	
Edwin Rios	TUL OKC	88	Corey Copping	TUL	18
Ibandel Isabel	RC	87	Andrew Istler	RC	14
D.J. Peters	RC	82	Miguel Urena	OGD GL TUL	10
STOLE	N BASES		<u>STRI</u>	KEOUTS	
Tim Locastro	TUL OKC	34	Wilmet Font	OKC	178
Brayan Morales	OGD GL TUL	31	Scott Barlow	TUL OKC	160
Erick Mejia	RC TUL OKC	28	Devin S <mark>meltzer</mark>	GL RC	159

BASEBALL AMERICA - 2018 TOP TOOLS

<u>Hitter (Average)</u>	Alex Ver <mark>d</mark> ugo	<u>Fastball</u>	Yadier Alvarez
<u>Hitter (Power)</u>	D.J. P <mark>et</mark> ers	<u>Curveball</u>	Walker Buehler
<u>Strike-Zone</u> <u>Discipline</u>	Alex V <mark>e</mark> rdugo	<u>Slider</u>	Mitchell White
<u>Baserunner</u>	Tim Locastro	<u>Changeup</u>	Imani Abdullah
<u>Athlete</u>	Jeren Kendall	<u>Control</u>	Dustin May
<u>Def. Catcher</u>	Will Smith	<u>Infield Arm</u>	Drew Jackson
<u>Def. Infielder</u>	Errol Robinson	<u>Outfield Arm</u>	Alex Verdugo
<u>Def. Outfielder</u>	Jeren Kendall		

DOW DIAMOND FROM A-Z

ACCESSIBILITY

Dow Diamond meets or exceeds all requirements of the Americans with Disabilities Act (ADA). If you need assistance or have any questions regarding accessibility issues, please contact a Loons staff member.

ADVANCE TICKET WINDOW

The Loons advance ticket window is located on the concourse, near guest services. At the advance ticket window, guests can purchase tickets to future games and learn about ticket package and group outing opportunities.

ADVERTISING

For information regarding Loons' radio, signage, print, on-line, in-stadium advertising and promotional opportunities, please contact the Loons office.

ALCOHOL MANAGEMENT

No alcoholic beverages may be brought through the gates at Dow Diamond. Michigan law prohibits the sale of alcoholic beverages to persons under the age of 21. Therefore, guests will be required to show proper identification and proof of age when purchasing or consuming alcoholic beverages at Dow Diamond. All sales of alcohol will cease at the beginning of the 8th inning (sales may be cut off earlier at the discretion of Dow Diamond management). Only two alcoholic beverages are allowed per person, per purchase. Guests may not take any alcoholic beverages out of the ballpark. Alcohol consumption is prohibited in the parking lots.

ANIMALS

Guide Dogs and/or Assistance Dogs are welcome into Dow Diamond. No other animals are permitted.

ATN

The Chemical Bank ATM is located by the third base concession stand on the main concourse. The Chemical Bank ATM is provided free of surcharges to Chemical Bank and Dow Employees Credit Union customers.

AUCTIONS

Each month the Michigan Baseball Foundation posts an online auction on the Loons website. These auction items are one-of-a-kind items, such as jerseys, baseballs, bases, and photos signed by the current players, managers, and former baseball greats who visit the stadium. All proceeds benefit the Michigan Baseball Foundation.

AUTOGRAPH AREA

The Chemical Bank Autograph Area is located near the Loons bullpen and is open for 20 minutes prior to each game. Loons players are not permitted to sign autographs during the game.

AUTOMOBILE TROUBLE

Guests who experience automobile trouble in any parking area may contact the lot attendant or the Loons office for assistance. Dow Diamond staff is available to help with lock outs, jump starts, and other needs. If further assistance is required, we can assist with contacting local service stations.

BABY CHANGING TABLES

Baby changing tables are located in all restrooms throughout Dow Diamond, and in our Mom E.'s Room located in Guest Services.

BACKPACKS/BAGS/PURSES

Backpacks and bags/purses are subject to search.

BANNERS

For the enjoyment of all Dow Diamond guests, banners and other signs are prohibited.

BASEBALL CLINICS

The Loons and Farm Bureau Insurance are excited to present three Sunday Youth Baseball Clinics. Young Loons fans will have the opportunity to receive instruction from Loons players on the field at Dow Diamond before each game. For more information, contact the Loons office, 989.837.BALL or visit Loons.com.

GREAT LAKES LOONS - 92 2018 MEDIA GUIDE - 93

BATTING PRACTICE

Batting practice times vary based on home and visiting team schedules. On most days, batting practice will conclude prior to the opening of the Dow Diamond gates (1 hour before game time).

BOOSTER SEATS

Booster Seats for game use are available through your section leader.

CAMERAS/VIDEO

Guests are welcome to bring still and video cameras into Dow Diamond and may take pictures from their seats during the game. Guests are requested to not stand in aisles or obstruct others from viewing the game while taking pictures. Tripods are not permitted in the stadium.

CHEMICAL BANK FOUNDERS CLUB

All ticket package holders are automatically enrolled in the Chemical Bank Founders Club. Founders Club members receive a variety of amenities including the Never-A-Wasted Ticket program and members-only entry gate. For more information, please contact the Loons office or visit Loons.com.

CHILDREN

Children under the age of three and who share a seat with an accompanying adult are admitted free of charge. To assist in the event of a lost child, all children can receive a wrist band at Guest Services with their seat location and parent name. Guest Services is located on the first base side of the main concourse.

CONCESSIONS

Dow Diamond offers a variety of concessions items for all tastes. In addition to hot dogs, peanuts and other traditional ballpark favorites, the menu includes many specialty food items. Carts located throughout the stadium offer specialty sausages, Philly cheese steaks, Mexican entrees, and many other delicious items.

COOLERS/CONTAINERS/FOOD/DRINKS

In accordance with Minor League Baseball and Midwest League guidelines, outside

food, beverages, and containers are prohibited from Dow Diamond. Exceptions will be allowed for infants and for those people with special dietary needs. All bags are subject to search.

THE COVE

Located down the 3rd baseline just before the entrance of the Northern Lights Pavilion.

DIAPER BAGS

Diaper bags are permitted into Dow Diamond. All bags are subject to search.

DISABLED SERVICES

Assistive listening systems for fans with hearing impairments are available for checkout at the Guest Services area located on the 1st base concourse. Wheelchair escorts are available at any gate by contacting security or a ticket taker. Parking is available in East, West, and Media Lots. A current disabled placard is required to park in these reserved spots.

DOLLAR FAMILY FEAST NIGHT (PRESENTED BY CHEMICAL BANK)

Every home game on Thursday features hot dogs, soda, and ice cream sandwiches for \$1.00.

DOW DIAMOND ALL STARS

The Dow Diamond All-Star program creates an opportunity for Loons fans and supporters to directly contribute to the Michigan Baseball Foundation for improvements to Dow Diamond. All contributions are tax deductible. Please visit Loons.com and click on the Michigan Baseball Foundation link for more information.

DONATION REQUESTS

Donation requests for a charitable fundraiser can be made in writing to the Great Lakes Loons, 825 E. Main Street, Midland, MI 48640. Requests should be submitted on organizational letterhead with the date and purpose of the event, along with information about the organization.

DOW DIAMOND FROM A-Z

DOWNTOWN MIDLAND

Dow Diamond and the Loons are proud to welcome you to downtown Midland. For more information about downtown Midland events, shopping and dining, visit Downtownmidland.org.

ELEVATORS

Elevators are located at both Dow Diamond entry gates.

EMERGENCY PROCEDURES

If there is any type of emergency situation that might cause a delay of the game or an evacuation of Dow Diamond, please direct your attention to the scoreboard and listen for announcements on the public address system. Dow Diamond event staff will also provide direction in an emergency situation. Guests with special needs should contact the nearest Dow Diamond event staff member for assistance.

EMPLOYMENT

The Loons offer a variety of seasonal, part time job opportunities. For updated employment information, please visit Loons. com.

ESPN 100.9-FM

ESPN 100.9-FM is the only all-sports radio station in the Great Lakes Bay Region and is the radio home of all home and road Great Lakes Loons games. The station's studios are located on Great Lakes Reserve level of Dow Diamond. ESPN 100.9-FM is a non-profit station and proceeds benefit the Michigan Baseball Foundation.

FAMILY RESTROOMS

For your convenience there are family restrooms located behind Sections 104 and 111. There is also a family restroom provided in the Great Lakes Reserve lobby across from the bar.

FAN INTERFERENCE

For the safety and enjoyment of all guests and players, interference with a ball in play or trespassing onto the playing field is prohibited.

FAN MAIL

Loons players welcome all fan mail and will make every effort to answer all letters, however, due to the volume of such, it may be impossible to respond to everyone. Please include a self-addressed, stamped envelope. Letters to Loons players should be addressed to the player c/o Great Lakes Loons; 825 E. Main Street, Midland, MI 48640. Please keep in mind that there is some risk involved in mailing an item to either the Loons or to a player. Though reasonable precautions will be taken, the Loons players, management and staff are not responsible if an item is not returned.

FIREWORKS

Dow Corning and the Loons host many fireworks nights during the season. For safety precautions, fans are asked to vacate the lawn seating areas in the outfield between the foul poles following the game.

FIRST AID

The MidMichigan Health First Aid Station is located at Guest Services on the first base side of the main concourse. If immediate medical attention is required, please contact the nearest Dow Diamond event staff member for assistance.

FOUL BALLS (and other flying objects)

All guests should be aware of foul balls and other flying objects leaving the playing field. Guests are welcome to keep any foul ball hit into the stands. At no time should a foul or home run ball be thrown back onto the field. Batters may occasionally lose control of baseball bats, which can enter the stands. These bats are not souvenirs and must be returned to the player.

GATES OPEN

The gates to Dow Diamond open one hour prior to the scheduled game time, unless otherwise advertised.

GIFT CARDS

Loons gift cards are available and may be used to purchase tickets, food or souvenirs. Gift Cards can be purchased at the Loon Loft or Ticket Office.

GROUP OUTINGS

Group outings with the Loons are perfect for corporate events, church groups, team functions, birthday parties and more. Groups of 20 or more receive multiple benefits when attending a game. Benefits include scoreboard recognition, preferred seating as a group and a group leader information kit to help promote the event. For more information or to reserve space for your group, please contact the Loons office.

GUEST CONDUCT

Dow Diamond and the Loons provide all guests with a safe, comfortable and enjoyable atmosphere. Therefore, we have established the following guidelines for expected guest conduct.

- Guests are not permitted to interfere with other guests' ability to enjoy the game;
- Obscene or indecent clothing is not allowed on stadium property;
- Foul or abusive language or gestures are not allowed on stadium property;
- Sitting in seats for which guests are not properly ticketed is prohibited. Those observing other guests violating the Loons' policies should report the incident to the nearest Dow Diamond event staff member.

GUEST COURTESY

For the comfort and enjoyment of all guests, the Loons encourage all guests to use courtesy and restrict movement in the seating areas during play. When returning to your seats, please wait for a break in the action before entering the aisles.

GUEST SERVICES

Guest Services is located on the first base side of the main concourse. Guest Service representatives are available to help with a variety of concerns, including lost children, first aid needs, and other general questions or inquiries. In addition, Guest Services is the place to sign up for Loons promotional activities and contests prior to the game.

HEALTHY OPTIONS presented by MIDMICHIGAN HEALTH

MidMichigan Health is pleased to feature a variety of Healthy Options menu items throughout Dow Diamond concessions stands. These items are marked on menu signage with the Healthy Options logo.

HEARING IMPAIRED

For our guests that are hearing impaired, we offer Assisted Listening Devices (ALD) that will allow these guests to listen to the game while enjoying the ballpark atmosphere. They are available for loan, free of charge, at Guest Services located on the first base side of the main concourse. In addition, the scoreboard displays pre-game ceremony information, national anthem participants, line-up changes, public announcements and other information.

KIDS I.D. WRISTBANDS

To assist in the event of a lost child, the Loons offer wristbands upon which a child's seating location and parent name are recorded. The wristbands are available at Guest Services located on the first base side of the main concourse.

KIDS RUN THE BASES

The Farm Bureau Insurance Kids Run The Bases offers youngsters (14 and under) the opportunity to run the bases after all Sunday home games. Listen to the PA announcer for specific directions on the Kids Run the Bases.

LASORDA'S LANDING

Lasorda's Landing, located on the suite level, is the perfect upscale venue for group outings ranging from 40 to 80 guests.
Groups will receive exclusive use of Lasorda's Landing for the game and a full buffet including carved meats and side salads. For more information, contact the Loons office at 989.837.BALL.

LAWN SEATING

Dow Diamond includes several lawn berm seating areas. Blankets and some types of small chairs are permitted. For the safety and enjoyment of all guests, Loons event staff reserves the right to prohibit certain types of chairs and direct chair placement in certain locations. Specifically, chairs are prohibited on all concrete walkways.

DOW DIAMOND FROM A-Z

LOON LOFT

The Loons official team store, the Loon Loft, is open during every home game and additional hours during the week (hours vary based on season). The Loon Loft is always open online at Loons.com. Please call 989.837.6179 with any questions.

LOST AND FOUND

Items may be turned in or claimed at Guest Services located on the first base side of the main concourse. To inquire about items lost after game day, please contact the Loons office at 989.837.BALL. Lost and found items will be donated to charity after 30 days.

LOS ANGELES DODGERS

The Great Lakes Loons are a Single A affiliate of the Los Angeles Dodgers. All players and coaches are assigned to the Loons by the Dodgers as they strive to make the Major Leagues. The stops on the Dodgers "Route of Champions" include Los Angeles Dodgers (Major Leagues), Albuquerque Isotopes (AAA), Chattanooga Lookouts (AA), Rancho Cucamonga Quakes (A), Great Lakes Loons (A), Ogden Raptors (Rookie), Arizona League Dodgers (R), Dominican League Dodgers (R).

LOST CHILDREN AND PARENTS

All Dow Diamond event staff will help in locating a lost child or lost parent. Adults looking for lost children should go to Guest Services located on the first base side of the main concourse.

LOST OR STOLEN TICKETS

In some cases, lost or stolen tickets can be re-printed. For more information, please contact the Loons Ticket Office.

LOU E.'s LOOKOUT

Lou E.'s Lookout presented by MidMichigan Health features play equipment and activities for kids of all ages. In addition, a variety of children's entertainment will be presented at Lou E.'s Lookout throughout the season. Lou E.'s Lookout is located on the right field side of the main concourse. Supervision of children is required.

LOU E. LOON

The Loons' fun loving-mascot, Lou E. Loon, is the official ambassador of the Great Lakes Loons. Lou E. loves to greet and entertain his friends every night at Dow Diamond. Each home game, Lou E. will sign autographs in the top of 8th inning at Lou E.'s Lookout. Lou E. Loon and Lou E.'s Lookout are proudly presented by MidMichigan Health.

MICHIGAN BASEBALL FOUNDATION

Dow Diamond is owned by the Michigan Baseball Foundation. The Michigan Baseball Foundation, a Michigan non-profit public charity, supports regional youth organizations and economic development through creative partnerships and grants by operating Dow Diamond, one of the finest minor league baseball facilities in the nation. For more information, or to make a tax deductible contribution to the Michigan Baseball Foundation, please visit guest services or contact the Loons office.

MOBILITY IMPAIRED SEATING

Seating is available for our guests with mobility impairments in all seating categories throughout Dow Diamond. For more information, please contact the Loons Ticket Office.

MOM E.'s ROOM

For your convenience, we provide a private room for nursing mothers and parents with babies in the Guest Services area. This room also has a baby changing station.

NATIONAL ANTHEM PERFORMERS

Guests interested in performing the National Anthem before a home game should send a demo with a contact name and a daytime phone number to Great Lakes Loons, National Anthem, 825 East Main St; Midland, MI 48640. Tapes will not be returned.

NIGHTLY SUITE RENTALS

Dow Diamond suites are the perfect setting for your next special event. One Dow Diamond suite is available for single game rentals. The suite rental includes 20 tickets to the game and exclusive use of the suite. For more information on suite rentals, please contact the Loons office or Loons.com.

NORTHERN LIGHTS PAVILION

Groups of 50-500 can enjoy Loons baseball from the Northern Lights Pavilion located on the third base line. Tickets to the Northern Lights Pavilion include table and chair seating and a full food and beverage buffet. For more information and to reserve space for your group, please contact the Loons office.

OFFICIAL GAME

A game is considered official after 4 1/2 innings have been completed if the Loons are in the lead, 5 innings if the Loons are losing at the time of the delay. (See also RAIN CHECKS, RAIN DELAYS)

PARKING

There are numerous parking options available when attending a Loons home game or special event at Dow Diamond. There are approximately 700 parking spaces on-site at Dow Diamond available for \$4 per space. All proceeds from parking benefit the Michigan Baseball Foundation. There are an additional 2,000 spaces in the immediate vicinity at local businesses and public parking lots, many of which are free. Media members with valid credentials may park in the West Parking Lot by entering the main (outfield) parking lot, based on availability.

PIER 47

Pier 47 is an exclusive group area located on 1st base concourse level. Includes 24 tickets, 6 Loons game day programs, a visit by Lou E. Loon, and a group welcome; meal options are available.

PUBLIC ADDRESS MESSAGES

Dow Diamond and the Loons are happy to announce birthday and anniversary greetings on the public address system each night. Guests are welcome to submit these messages to Guest Services before the start of the game or to the Loons office in advance of the game. Except in the case of emergencies, we cannot page guests over the public address system.

RADIO BROADCASTS

Listen to all regular season and post-season broadcasts on the Loons flagship station,

ESPN 100.9-FM. Game broadcasts are also available at Loons.com. Broadcasts begin 30 minutes before the scheduled starting time with the Loons On-Deck Circle, powered by Dow Corning.

RAIN CHECKS

Rainout and unplayed games due to inclement weather are an inevitable part of outdoor baseball. Valid rain checks may be exchanged for a ticket of equal or lesser value to any regular season Loons home game (subject to availability and group ticket policies). Specific information regarding any cancelled game is available by calling the Loons office (989.837.BALL) or by visiting Loons.com. In the event an official game is not played, the following rain check policy will apply: Valid rain checks may be exchanged in person at the Great Lakes Loons Ticket Office or any game day ticket window. Exchanges may also be made by mailing your rain check to the Great Lakes Loons Ticket Department, 825 E. Main St., Midland, MI 48640. Include your name, address, phone number and requested game date. Please allow 10 days for mailing.

RAIN DELAYS

According to the rules of MiLB, the home team is the sole judge as to conditions of the playing field prior to the start of the game. The umpire-in-chief shall be the sole judge as to whether and when play shall be suspended during a game because of unsuitable weather conditions or the unfit condition of the playing field; as to whether and when the play shall be resumed after such suspension; and as to whether and when a game shall be terminated after such suspension. He shall not call the game until at least 30 minutes after he has suspended play. He may continue the suspension as long as he believes there is a chance to resume play. His authority to resume play following one or more suspensions of as much as 30 minutes each shall be absolute If a game is postponed or not played because of inclement weather or other reason, rain checks may be exchanged for any regular season game (subject to availability) either by mail or in person at the Dow Diamond Ticket Office.

DOW DIAMOND FROM A-Z

RE-ENTRY GATES

Guests are permitted to exit and re-enter Dow Diamond at both stadium entrances. Guests will need their ticket for both and will have their hand stamped by a ticket taker.

SEASON TICKETS

The Loons offer a full menu of ticket packages ranging from 8 games to all 70 home games. Ticket packages are the best way to secure the best seats to the best games. In addition, all ticket package holders become members of the Chemical Bank Founders Club. For more information, please call the Loons office or visit Loons.com.

SHORELINE BOX

The Shoreline Box is a private group area located at field level on the third base side. Includes 16 tickets, souvenir program, and a group welcome; meal options are available.

SMOKE FREE FACILITY

Dow Diamond is a smoke-free facility. Smoking is prohibited in all areas inside the gates of the stadium and within a reasonable distance from all stadium entrances and ticket offices.

SOLAR POWER

Dow Diamond is believed to be the first Minor League stadium using solar power. Thanks to Dow Corning and Hemlock Semiconductor, the Dow Diamond scoreboard is powered by the solar panels located beyond the right field concourse. For more information on the solar project, fans can visit the informational display located on the right field concourse.

SPECIAL EVENTS

Dow Diamond is the perfect venue for concerts, trade shows, business meetings, wedding receptions, corporate outings, and more. Dow Diamond is available 12 months of the year and features a 4,000 square foot suite lobby and 15,000 square foot main concourse area. For more information on booking your next event at Dow Diamond, please contact the Loons office, 989.837.6146.

SPRING TRAINING

The Loons major league affiliate, the Los Angeles Dodgers, conducts spring training in Glendale, AZ. For more information, visit Dodgers.com or Camelbackranchbaseball. com.

STROLLERS/BABY CARRIERS

Strollers and baby/infant carriers are permitted in Dow Diamond. If you wish, you may store your stroller during the game at Guest Services.

SUGGESTIONS

The Loons are always interested in our guests' ideas and suggestions for making visits to Dow Diamond more enjoyable. To submit your comments, please stop by Guest Services or forward your thoughts to the Loons office by letter, by phone or via e-mail at info@loons.com.

SWING WITH THE LOONS

Swing with the Loons is a major fundraising event hosted by the Great Lakes Loons. Participants enjoy a round of golf with friends and future Major League players. For more information, call the Michigan Baseball Foundation office, 837-6165.

TELEPHONES

Courtesy phones are available at Guest Services located on the first base side of the main concourse.

TICKET UPGRADE POLICY

Based on availability, previously purchased lawn tickets may be upgraded to reserved box tickets on game day at the Ticket Office. For fans already inside the stadium, the same service is available at the Guest Services window located on the first base line. Cash, checks, Discover, Visa, MasterCard, and American Express are accepted.

TOURS

The Loons are pleased to offer tours of Dow Diamond for a variety of groups. Availability of tours will be based on stadium and staff availability. To inquire about tours, please contact the Loons office at 989,837.BALL.

TRYOUTS

The Loons do not offer open tryouts for the team. All of the players on the Loons are scouted, recruited and signed to contracts by their parent club, the Los Angeles Dodgers. The Major League Scouting Bureau conducts tryout camps around the country. More information at mlb.com/mlb/official_info/about_mlb/tryout_us.jsp or 909-980-1881.

UMBRELLAS

Umbrellas are allowed in Dow Diamond. For the comfort and clear viewing of all guests, it is requested that those using umbrellas be considerate of those around them.

VENDING/LEAFLETING

Vending, product sampling and campaigning is prohibited on Dow Diamond property.

VISUALLY IMPAIRED

Transistor radios are available at Guest Services located on the first base side of the concourse. These are used for tuning into ESPN 100.9-FM to listen to the live game broadcast.

WATER FOUNTAINS/ WATER

Water fountains are located along the concourse behind sections 104 and 111. Free water is available at concession stands.

WHEELCHAIRS

Wheelchairs are available at each gate for transportation to the seating areas. If necessary, the Loons will provide a person to assist the patron with the wheelchair. Please keep in mind that these wheelchairs are available for transportation to and from the seating areas but not for general use during the game. There are a limited number of wheelchairs, so please allow adequate time if one is required.

