NLL NATIONAL LACROSSE LEAGUE

2019-20 MEDIA GUIDE

INTRODUCTION | TABLE OF CONTENTS

Georgia Swarm

INTRODUCTION Table of Contents Introduction to the NLL 2019-20 Division and Playoff Formats Staff Directory Box Lax 101 Playoff Tiebreakers	1 2 2 3 4
TEAM INFORMATION Buffalo Bandits Team Information 2019 Regular Season Statistics 2019 Playoff Statistics Regular Season and Playoff Career Records Single-Season Records All-Time Records vs. Opponents All-Time Draft History Coaching History All-Time Results	7-19 7 8 9 10 12 13 14 16 17
Calgary Roughnecks	20-32
Team Information	20
2019 Regular Season Statistics	21
2019 Playoff Statistics	22
Regular Season and Playoff Career Records	23
Single-Season Records	25
All-Time Records vs. Opponents	26
All-Time Draft History	27
Coaching History	29
All-Time Results	30
Colorado Mammoth	33-46
Team Information	33
2019 Regular Season Statistics	34
2019 Playoff Statistics	35
Regular Season and Playoff Career Records	36
Single-Season Records	38
All-Time Records vs. Opponents	39
All-Time Draft History	40
Coaching History	42

Team Information 2019 Regular Season Statistics 2019 Playoff Statistics Regular Season and Playoff Career Records Single-Season Records All-Time Records vs. Opponents All-Time Draft History Coaching History All-Time Results	47 48 50 52 53 54 56 57
Halifax Thunderbirds	59-70
Team Information	59
2019 Regular Season Statistics	60
Regular Season and Playoff Career Records	61
Single-Season Records	63
All-Time Records vs. Opponents	64
All-Time Draft History	65
Coaching History	67
All-Time Results	68
New England Black Wolves	71-84
Team Information	71
2019 Regular Season Statistics	72
2019 Playoff Statistics	73
Regular Season and Playoff Career Records	74
Single-Season Records	76
All-Time Records vs. Opponents	77
All-Time Draft History	78
Coaching History	80
All-Time Results	81
New York Riptide	85-86
Team Information	85
All-Time Draft History	86
Philadelphia Wings	87-94
Team Information	87
2019 Regular Season Statistics	88
Regular Season Career Records	90
Single-Season Records	90
All-Time Records vs. Opponents	92
All-Time Draft History	92
Coaching History	93
All-Time Results	94

47-58

2019 NLL MEDIA GUIDE AND RECORD BOOK

The 2017 National Lacrosse League Media Guide and Record Book is a production of the National Lacrosse League. Data was provided by Rob Benson, NLL Director of Statistics. Photos provided by Graig Abel, Jack Dempsey, Garrett James, Dale MacMillan, Khoi Ton, Micheline Veluvolu, Candice Ward and Bill Wippert.

All-Time Results

43

INTRODUCTION | TABLE OF CONTENTS

Rochester Knighthawks	95-96	Vancouver Warriors	129-139
Team Information	95	Team Information	129
All-Time Draft History	96	2019 Regular Season Statistics	130
		Regular Season and Playoff Career Records	131
San Diego Seals	97-105	Single-Season Records	133
Team Information	97	All-Time Records vs. Opponents	134
2019 Regular Season Statistics	98	All-Time Draft History	135
2019 Playoff Statistics	99	Coaching History	136
Regular Season and Playoff Career Records	100	All-Time Results	137
Single-Season Records	101		
All-Time Records vs. Opponents	102		
All-Time Draft History	103	HISTORY AND RECORDS	140-205
Coaching History	104	Pro Indoor Lacrosse Timeline	140
All-Time Results	105	2018-2019 Results	154
		Regular Season and Playoff Career Records	155
Saskatchewan Rush	106-115	Single-Season Records	157
Team Information	106	Single-Season Rookie Records	158
2019 Regular Season Statistics	107	Year-By-Year Leaders	159
2019 Playoff Statistics	108	League Award Winners and Honors	162
Regular Season and Playoff Career Records	109	League All-Pros	165
Single-Season Records	111	All-Rookie Teams	170
All-Time Records vs. Opponents	112	Miscellaneous Single-Game Records	172
All-Time Draft History	113	Championship Game History	174
Coaching History	114	Championship Game Records	175
All-Time Results	115	Single-Game Individual and Team Records	176
		All-Time Regular Season Coaching Records	178
Toronto Rock		All-Time Playoff Coaching Records	180
Team Information	117-126	All-Star Game History	181
2019 Regular Season Statistics	117	All-Time Game Results	182
2019 Playoff Statistics	118		
Regular Season and Playoff Career Records	119	2019-20 NLL Schedule	206
Single-Season Records	120		
All-Time Records vs. Opponents	122		
All-Time Draft History	123		
Coaching History	124		
All-Time Results	125		
	126		

2019 NLL MEDIA GUIDE AND RECORD BOOK

The 2017 National Lacrosse League Media Guide and Record Book is a production of the National Lacrosse League. Data was provided by Rob Benson, NLL Director of Statistics. Photos provided by Graig Abel, Jack Dempsey, Garrett James, Dale MacMillan, Khoi Ton, Micheline Veluvolu, Candice Ward and Bill Wippert.

INTRODUCTION TO THE NLL

The National Lacrosse League Media Guide and Record Book profiles the league's history and sets the scene for the 2019-20 NLL season, marking the 34th year of professional indoor lacrosse. The league played its inaugural game in January 1987, in what was first known as the Eagle Pro Box Lacrosse League. In 1988, the name was changed to the Major Indoor Lacrosse League (MILL). The MILL became the National Lacrosse League (NLL) following the 1997 season. All of the statistics and records in this book encompass all 33 seasons of the league's existence. Therefore, a League Record is one that covers all three names and the league's entire 33 year history. A complete timeline of the major events in league history can be found in this book.

The National Lacrosse League plays indoor lacrosse. The game is a hybrid, combining parts of box lacrosse (played inside the confines of an ice hockey rink on a turf surface or concrete surface, more prevalent in Canada) with field lacrosse (played on an outdoor field, either on grass or turf, more prevalent in the United States). Indoor lacrosse was designed to combine the most exciting elements of box and field lacrosse. The game is played inside the confines of an ice hockey rink, with glass and rink boards intact. The playing surface is artificial turf, which is placed directly over the arena's ice surface. Each team plays with five runners and a goaltender. The combination of the confined playing area and the physical play leads many fans to describe indoor lacrosse as "like hockey, on foot, with more scoring."

A combined 23 goals are scored in the average NLL game. Indoor lacrosse is similar to basketball in terms of its frequent scoring, use of a shot clock (30 seconds), and use of the over-and-back rule. When teams are on offense, they often spread the floor and pass the ball around in a manner similar to that of basketball.

The NLL game is also played in four quarters, each 15 minutes in length. Games that are tied at the end of regulation are decided in overtime, where the first team to score wins the game. There are no tie games and there are no points or credit awarded for an "overtime loss" in the NLL. The standings and team records are strictly Wins-Losses.

Each team plays an 18-game regular season schedule. The NLL schedule is structured in a similar fashion to that of the National Football League. All games are played on the weekends. The weekends of the schedule are numbered. Opening weekend of the season is Week #1.

As the League has grown, so has the schedule. Here is a look at schedule growth in recent League history:

- 1996: 10-game schedule 1997: 12-game schedule 2001: 14-game schedule
- 2002: 16-game schedule 2014: 19-game schedule

2019-20 DIVISIONS AND PLAYOFF STRUCTURE

A total of eight NLL teams will qualify for the playoffs. The three regular season division champions will be the top three seeds, the three second place teams in each division will be seeds four through six, and the teams with the next two best records from any division will be seeds seven and eight. For the single-game elimination in the first round, the first seed will host the eighth seed, the second seed will host the seventh seed, the third seed will host the sixth seed, and the fourth seed will host the fifth seed.

The four winning teams from the first round will play in the second round. The winner of Seeds 1 vs. 8 will play the winner of Seeds 4 vs. 5, and the winner of Seeds 2 vs. 7 will play the winner of Seeds 3 vs. 6.

For the fourth straight year, the NLL Cup Finals expands to a best-of-three series, with the higher-seeded team hosting Game 1 and Game 3 (if necessary).

The league's divisions have been realigned to consist of the North, East, and West with the NLL's expansion. The Buffalo Bandits, Halifax Thunderbirds, Rochester Knighthawks and Toronto Rock will make up the North Division. The Georgia Swarm, New England Black Wolves, New York Riptide and Philadelphia Wings will make up the East Division. The West Division is comprised of the Calgary Roughnecks, Colorado Mammoth, San Diego Seals, Saskatchewan Rush, and Vancouver Warriors.

COMMISSIONER NICK SAKIEWICZ

Nick Sakiewicz (Suh-KEV-itch) was appointed Commissioner of the National Lacrosse League in January 2016. Sakiewicz brings over two decades of experience to the NLL a er helping launch Major League Soccer, managing two inaugural MLS teams, build- ing two stadiums, launching an expansion team and raising over half a billion dollars in investment capital, stadium funding, sponsorship and ticket sales.



NATIONAL LACROSSE LEAGUE STAFF DIRECTORY

Commissioner Deputy Commissioner & EVP, Business Affairs Executive Vice President & Chief Revenue Officer EVP of Business Operations Vice President of Lacrosse Operations Vice President of Broadcast Director of Finance Director of Statistics Director, Digital Strategy and Marketing Commercial Sales & Activation Manager Lead Reporter Producer/Editor Digital Platforms Producer Broadcast Coordinator Team Services & Operations Coordinator Nick Sakiewicz Jessica Berman Kevin Morgan Justin Rubino Brian Lemon Joel Feld David Gibbs Rob Benson Stephanie McGinley Zach Ward Devan Kaney Richard Owens Cory Skloff Michael Pettit May Twer

BOX LAX 101

Assist - Awarded to the player or players (maximum of two) who touched the ball prior to the goal, provided no defender plays or possesses the ball in between.

Body Check - Slowing or stopping an opponent in possession of the ball. The check must be above the waist and below the shoulders.

Breakaway - One-on-one scoring opportunity with the o ensive player and the goaltender.

Cradling (the ball) - The back and forward motion of the stick with the ball in the pocket. The cradling keeps the ball inside the pocket, making it difficult for the defender to dislodge or take it away.

Crease - Nine-foot diameter area which surrounds the goals at each end of the playing surface. A goal is disallowed if a player scores while standing inside this area or steps on the line that defines the crease.

Cross Check - Using the shaft of the stick between his hands, the defensive player tries to push on the opponent's arm forcing a poor pass or shot.

Face-Off - The action when the ball is placed in the center circle and two opposing players face each other in a scrum of possession. A Face-Off takes place to start the game, each quarter of play, and begin play after a goal is scored.

Goal - Awarded to the last player on the scoring club to touch the ball prior to the ball entering the net.

Hidden Ball Play - A player without the ball starts to cradle his stick drawing the attention of the defense while another teammate candidly passes the ball or shoots on net.

Loose Ball - There is no possession and the ball is bouncing, rolling or rebound on the boards or goaltender. Loose balls are also sometimes referred to as ground balls.

Major Penalty - Five minutes in length. Penalty time expires on the scoring of three goals, but penalized player must remain in penalty box for full five minutes.

Man Down - A team is considered this, or short-handed, when they must send out a four- or three-man unit as a result of having one or two of their players in the penalty box.

Minor Penalty - Two minutes in length. Penalty expires upon the scoring of a goal; penalized player returns to floor.

Offensive Screen - Legal action by an attacking player to impede the defensive coverage of a defender on an attacking player "without" possession of the ball.

Outlet Pass - The first pass from the goaltender that begins the transition from defense to offense.

Penalty Box - Off-field area, near mid eld, where players serve penalty time.

Pick - Legal interference by an offensive player from a set position on a defensive player who is playing defense on the ball carrier. If two players execute the pick, it is referred to as a double pick.

Power Play - When a team has a(n extra) man advantage because of a pen- alty situation against the opposing team. Power plays can take the form of ve-on-four, ve-on-three, or four-on-three. Following are some examples of what is and is not considered a power-play goal:

• If a club has an advantage on a minor penalty starting at 2:02 of a

quarter and it scores at 4.02, the goal is not a power-play goal.If a club scores on a delayed penalty, the goal is not a power-play goal.

• If a club has an advantage due to five-minute major penalty, that club is always credited with having one more advantage than the number of power-play goals it scores during that advantage; because the penalty does not expire, a new advantage begins after such a power-play goal. For example, if Team A scores one goal during a major penalty, it is credited with two advantages.

• If a club is on a power play for any length of time, it is considered to have had an advantage.

• A double minor constitutes two opportunities.

Screen Shot - A shot on goal that is difficult for the goaltender to see because of the high amount of player traffic in front of the crease area.

Short-Handed Goal - Scored by a club while it is at a manpower disadvantage due to a penalty.

Shot On Goal - If a player shoots the ball with the intention of scoring and the goaltender stopped it, the shot is recorded as a shot "on goal". Shots which hit either of the goal posts or the crossbar are also credited as a shot on goal.

Technical Penalty - Result in loss of possession of the ball. Minor violation; no time penalty.

Tenths Of A Second - If a penalty or goal occurs in the last minute of a quarter, the time is rounded out to the previous second (i.e. - if a penalty is called with 14.6 seconds le in the quarter, the time is indicated as 14:45, and not 14:46.



2019-20 MEDIA GUIDE & RECORD BOOK

PLAYOFF TIEBREAKERS

The National Lacrosse League has announced tiebreaker scenarios to be used to determine order of finish in the standings and seedings coinciding with the playoff format for the 2020 NLL season.

Example A-1 (Divisional Seeding – 2 Team Tie):

'Team A' and 'Team B', both within the same division, each finish with identical 9-9 records. To determine the order of finish, Tiebreaker A, head-to-head winning percentage, is first applied. Their head to head results are as follows:
'Team A' 1-2 vs 'Team B' (.333)
'Team B' 2-1 vs 'Team A' (.667)

Tiebreaker A resolves the tie. 'Team B' has the superior winning percentage,

they finish ahead of 'Team A'.

The order of finish in this scenario is as follows:

1. Team B

2. Team A

Example A-2: Divisional Seeding – 2 Team Tie, Identical Head to Head Win %:

'Team A' and 'Team B', both within the same division, each finish with identical 9-9 records. To determine the order of finish, Tiebreaker A, head-to-head winning percentage, is first applied. Their head to head results are as follows: 'Team A' 2-2 vs 'Team B' (.500) 'Team B' 2-2 vs 'Team A' (.500)

As Tiebreaker A cannot resolve the tie, Tiebreaker B, Division winning percentage, is applied to determine the order of finish. The following is the divisional results of each team:

"Team A' 7-5 against divisional opponents (.583)

'Team B' 6-6 against divisional opponents (.500)

Tiebreaker B resolves the tie. As a result, 'Team A' would win the divisional tiebreaker and would finish first between the two teams.

The order of finish in this scenario is as follows:

1. Team A

2. Team B

Example A-3 (Divisional Seeding – 2 Team Tie, Identical Head to Head Winning Percentage, Identical Division Winning Percentage):

Team A' and 'Team B', both within the same division, each finish with identical 9-9 records. To determine the order of finish, Tiebreaker A, head-to-head winning percentage, is first applied. Their head to head results are as follows:

'Team A' 2-2 vs 'Team B' (.500) 'Team B' 2-2 vs 'Team A' (.500)

As Tiebreaker A cannot resolve the tie, Tiebreaker B, Division winning percentage, is applied to determine the order of finish. The following is the divisional results of each team:

'Team A' 6-6 against divisional opponents (.500)

'Team B' 6-6 against divisional opponents (.500)

As Tiebreaker B cannot resolve the tie, Tiebreaker C, Head to Head goal differential, is applied to determine the order of finish. The following is the Head to Head goal differential between the teams:

'Team A' +4 goal differential vs. 'Team B' (combined scores = 63-59) 'Team B' -4 goal differential vs. 'Team A' (combined scores = 59-63)

Tiebreaker C resolves the tie. As a result, 'Team A' would win the head to head goal differential tiebreaker and would finish first between the two teams. The order of finish in this scenario is as follows:

1. Team A

2. Team B

Example B-1 (Divisional Seeding – 3+ Team Tie):

'Team A', 'Team B', and 'Team C', who are all in the same division, each finish with identical 9-9 records. To determine the order of finish, Tiebreaker A, head-to-head winning percentage, is first applied.

 'Team A'
 1-2 vs 'Team B'
 3-0 vs 'Team C' (.667)

 'Team B'
 2-1 vs 'Team A'
 1-2 vs 'Team C' (.500)

 Team C'
 0-3 vs 'Team A'
 2-1 vs 'Team B' (.333)

Tiebreaker A resolves the three-team tie.

In this scenario, the order of finish between the three teams is as follows:

- 1. Team A
- 2. Team B

3. Team C

Example B-2 (Divisional Seeding – 3+ Team Tie, One Team with Superior Head to Head Win %):

'Team A', 'Team B', and 'Team C', who are all in the same division, each finish with identical 9-9 records. To determine the order of finish, Tiebreaker A, head-to-head winning percentage, is first applied.

'Team A' 3-0 vs 'Team B' 3-0 vs 'Team C' (1.000) 'Team B' 0-3 vs 'Team A' 2-2 vs 'Team C' (.286) 'Team C' 0-3 vs 'Team A' 2-2 vs 'Team B' (.286)

As a result of Tiebreaker, A, Team A finishes first in the order of finish between the three teams. 'Team B' and 'Team C' now revert back to Tiebreaker A to determine their order of finish. Since both teams finished with a head to head winning percentage of .500, Tiebreaker B, Division winning percentage, is applied to determine their order of finish.

'Team B' 6-6 against divisional opponents (.500) 'Team C' 4-10 against divisional opponents (.286)

Team B wins tiebreaker B, and thus finishes ahead of Team C in the order of finish.

In this scenario, the order of finish between the three teams is as follows:

- 1. Team A
- 2. Team B
- 3. Team C

Example B-3 (Divisional Seeding – 3+ Team Tie, Two Teams with Identical Superior Head to Head Win %):

'Team A', 'Team B', and 'Team C', who are all in the same division, each finish with identical 9-9 records. To determine the order of finish, Tiebreaker A, head-to-head winning percentage, is first applied.

'Team A' 1-2 vs 'Team B' 3-0 vs 'Team C' (.667) 'Team B' 2-1 vs 'Team A' 2-1 vs 'Team C' (.667)

'Team C' 0-3 vs 'Team A' 1-2 vs 'Team B' (.167)

As a result of Tiebreaker, A, Team C finishes last in the order of finish between the three teams. 'Team A' and 'Team B' now revert back to Tiebreaker A to determine their order of finish.

'Team A' 1-2 vs 'Team B' (.333)

'Team B' 2-1 vs 'Team A' (.667)

Since 'Team B' has the superior winning percentage in head-to-head games with 'Team A', 'Team B' finishes above 'Team A' in the order of finish. In this scenario, the order of finish between the three teams is as follows:

1. Team B

2. Team A

3. Team C

PLAYOFF TIEBREAKERS

Example B-4 (Divisional Seeding – 3+ Team Tie, All Teams with Identical Head to Head Win Percentage):

'Team A', 'Team B', and 'Team C', who are all in the same division, each finish with identical 9-9 records. To determine the order of finish, Tiebreaker A, head-to-head winning percentage, is first applied. Each team has a head-to-head record of 3-3 (.500 winning percentage) against each other as follows:

'Team A' 1-2 vs 'Team B' 2-1 vs 'Team C' (.500)

'Team B' 2-1 vs 'Team A' 1-2 vs 'Team C' (.500)

'Team C' 1-2 vs 'Team A' 2-1 vs 'Team B' (.500)

As Tiebreaker A cannot resolve the tie, Tiebreaker B, Division winning percentage, is applied to determine the order of finish. The following is the divisional winning percentage of each team:

'Team A' 7-5 against divisional opponents (.583)

'Team B' 7-5 against divisional opponents (.583)

'Team C' 5-7 against divisional opponents (.417)

As a result, 'Team C' places third in the final order of finish between the teams.

'Team A' and 'Team B' would then revert back to the first step of the divisional tiebreakers, Tiebreaker A, which is head-to-head winning percentage. 'Team A' 1-2 vs 'Team B' (.333) 'Team B' 2-1 vs 'Team A' (.667)

As a result, 'Team B' wins the tiebreaker and finishes first in the order of finish.

In this scenario, the order of finish between the three teams is as follows:

1. Team B

2. Team A

3. Team C

Example C-1 (Overall Seeding – 2 Team Tie):

'Team A' and 'Team B', in different divisions, each finish with identical 9-9 records. To determine the order of finish, Tiebreaker A, head-to-head winning percentage, is first applied. Their head to head results are as follows: 'Team A' 1-2 vs 'Team B' (.333) 'Team B' 2-1 vs 'Team A' (.667)

Tiebreaker A resolves the tie. Since 'Team B' has the superior winning percentage, they finish ahead of 'Team A'. The order of finish in this scenario is as follows:

1. Team B

2. Team A

Example C-2 (Divisional Seeding – 2 Team Tie, Identical Head to Head Win Percentage):

'Team A' and 'Team B', in different divisions, each finish with identical 9-9 records. To determine the order of finish, Tiebreaker A, head-to-head winning percentage, is first applied. Their head to head results are as follows:
'Team A' 2-2 vs 'Team B' (.500)
'Team B' 2-2 vs 'Team A' (.500)

As Tiebreaker A cannot resolve the tie, Tiebreaker B, winning percentage against common opponents played an equal number of times, is applied to determine the order of finish. The following is the teams' records against opponents played an equal number of times:

'Team A' 1-1 vs 'Team C' 0-1 vs 'Team D' (.333) 'Team B' 1-1 vs 'Team C' 1-0 vs 'Team D' (.667)

Tiebreaker B resolves the tie. As a result, 'Team B' would win the overall tiebreaker and would finish first between the two teams. The order of finish in this scenario is as follows:

1. Team B

2. Team A

Example C-3a (Overall Seeding, Three Teams):

'Team A', 'Team B', and 'Team C' all finish the regular season with identical 10-8 records. 'Team A' and 'Team B' are in the East Division, while 'Team C' is in the West Division. Divisional tiebreakers are first applied wherever possible. Tiebreaker A, head-to-head winning percentage, is first applied: 'Team A' 2-0 vs 'Team B' (1.000) 'Team B' 0-2 vs 'Team A' (.000)

As 'Team C' does not have the same record as any other team in their division, they are not included in this step. As a result, 'Team A' and 'Team C' are each the top seeded tied clubs in their respective divisions. Overall tiebreakers are then applied between 'Team A' and 'Team C'. Tiebreaker A, head-to-head winning percentage, is first applied:

'Team A' 0-1 vs 'Team C' (.000) 'Team C' 1-0 vs 'Team A' (1.000)

'Team C' would win the three-way tiebreaker and would finish first in the order of finish.

In this scenario, the order of finish between the three teams is as follows:

1. Team C

- 2. Team A
- 3. Team B

PLAYOFF TIEBREAKERS

Example C-3b (Overall Seeding, Three Teams):

'Team A', 'Team B', and 'Team C' all finish the regular season with identical 10-8 records. 'Team A' and 'Team B' are in the East Division, while 'Team C' is in the West Division. Divisional tiebreakers are first applied wherever possible. Tiebreaker A, head-to-head winning percentage, is first applied: 'Team A' 2-0 vs 'Team B' (1.000) 'Team B' 0-2 vs 'Team A' (.000)

As 'Team C' does not have the same record as any other team in their division, they are not included in this step. As a result, 'Team A' and 'Team C' are each the top seeded tied clubs in their respective divisions. Overall tiebreakers are then applied between 'Team A' and 'Team C'. Tiebreaker A, head-to-head winning percentage, is first applied: 'Team A' 1-0 vs 'Team C' (1.000)

'Team C' 0-1 vs 'Team A' (.000)

'Team A' would win the three-way tiebreaker and would be seeded first in the order of finish. Overall tiebreakers are then re-applied between 'Team C' and 'Team B' to determine which team will be seeded second of the three tied clubs. 'Team B' 0-1 vs 'Team C' (.000)

'Team C' 1-0 vs 'Team B' (1.000)

'Team C' would be seeded above 'Team B'.

In this scenario, the order of finish between the three teams is as follows:

- 1. Team A
- 2. Team C
- 3. Team B

3. Team B

Example C-4 (Overall seeding, 4+ Teams):

'Team A', 'Team B', 'Team C' and 'Team D' all finish the regular season with identical 10-8 records. 'Team A' and 'Team B' are in the East Division, while 'Team C' and 'Team D' are in the West Division. Divisional tiebreakers are first applied wherever possible. Tiebreaker A, head-to-head winning percentage, is first applied:

'Team A'	2-0 vs 'Team B' (1.000)
'Team B'	0-2 vs 'Team A' (.000)
'Team C'	2-0 vs 'Team D' (1.000)
'Team D'	0-2 vs 'Team C' (.000)

As a result, 'Team A' and 'Team C' are each the top seeded tied clubs in their respective divisions. Overall tiebreakers are then applied between 'Team A' and 'Team C'. Tiebreaker A, head-to-head winning percentage, is first applied:

'Team A' 0-1 vs 'Team C' (.000)

'Team C' 1-0 vs 'Team A' (1.000)

'Team C' would be seeded first in the order of finish between the four teams.

Overall tiebreakers are then re-applied between 'Team A' and 'Team D' to determine which team will be seeded second in the order of finish between the four tied clubs. Tiebreaker A, head-to-head winning percentage, is first applied: 'Team A' 0-1 vs 'Team D' (.000) 'Team D' 1-0 vs 'Team A' (1.000)

As a result, 'Team D' would be seeded second in the order of finish between the four teams.

Divisional Tiebreaker A would be the applied to 'Team A' and 'Team B' to determine their place in the order of finish. Tiebreaker A, head-to-head winning percentage, is as follows:

'Team A' 2-0 vs 'Team B' (1.000) 'Team B' 0-2 vs 'Team A' (.000)

'Team A' would finish above 'Team B' in the order of finish.

In this scenario, the order of finish between the three teams is as follows:

1. Team C

2. Team D

3. Team A

4. Team B



NATIONAL LACROSSE LEAGUE

2019-20 MEDIA GUIDE & RECORD BOOK



BUFFALO BANDITS TEAM INFORMATION



STEVE DIETRICH General Manager



JOHN TAVARES Head Coach

Owners:	
Governor & Senior Director of Lacrosse Operations:	
Alternate Governor & VP of Legal Affairs:	
General Manager: Steve Dietrich	
Assistant GM/Scouting: Troy Cordingley	
Head Coach: John Tavares	
Assistant Coaches/Scouts: Rusty Kruger, Anthony Cosmo, Eric Vinc, & Rob Buchan	
Coordinator of Lacrosse Operations: Dan Ristine	
Media Relations: Lindsey Brown	
Phone: 716-855-4127	
E-Mail: PublicRelations@bandits.com	
Doctors: Dr. Heidi Suffoletto, Dr. Michael Rauh & Dr. Michael Jordan	
Athletic Trainers:	
Massage Therapist: Matt Meyer	
Chiropractor: Dr. Jon Beck	
Equipment Manager: Ted Cordingley	
Assistant Equipment Manager: Nick May & Casey Deuser	
Broadcast Team: Steve Bermel, John Gurtler, Randy Mearns and Dave Buchanan	
Broadcast Partners: WGR 550 & B/R Live	
TEAM INFORMATION TEAM INFORMATION	

Home Arena/Seating Capacity:	Key Bank Center/19,070
NLL Team Established:	
Colors:	Black, Orange, Pantone Violet and White

	2013	-20 Ocheuule	
DATE	AWAY	HOME	TIME ET
12/7/19	San Diego	Buffalo	7:00PM
12/28/19	Halifax	Buffalo	7:00PM
1/11/20	Buffalo	Georgia	7:00PM
1/18/20	Toronto	Buffalo	7:00PM
1/25/20	Buffalo	Colorado	9:30PM
1/31/20	Rochester	Buffalo	7:30PM
2/7/20	Buffalo	Vancouver	10:00PM
2/9/20	Buffalo	Toronto	3:00PM
2/15/20	Philadelphia	Buffalo	7:00PM
2/29/20	Halifax	Buffalo	7:00PM
3/8/20	Buffalo	Halifax	2:00PM
3/13/20	Buffalo	Toronto	7:30PM
3/14/20	New England	Buffalo	7:00PM
3/28/20	Saskatchewan	Buffalo	7:00PM
4/3/20	Buffalo	Calgary	9:30PM
4/11/20	Buffalo	Rochester	7:00PM
4/18/20	New York	Buffalo	7:00PM
4/25/20	Buffalo	Rochester	7:00PM

2019-20 Schedule

2019 Season Results

Date	Opponent	Result
12/15/2018	@ Philadelphia	W 17-15
12/21/2018	vs. Toronto	L 12-17
12/28/2018	vs. Vancouver Warriors	W 16-10
1/5/2019	vs. Rocheseter	W 13-4
1/19/2019	vs. Philadelphia	W 14-10
1/26/2019	@ Rochester	L 13-18
1/27/2019	@ NE Black Wolves	W 15-5
2/2/2019	vs. Colorado	W 15-12
2/9/2019	@ Georgia	W 19-9
2/16/2019	vs. Calgary	W 12-10
2/22/2019	@ Rochester	W 16-9
3/8/2019	@ Philadelphia	W 12-11
3/9/2019	vs. Georgia	L 9-14
3/16/2019	@ Saskatchewan	W 12-11
3/23/2019	vs. Toronto	W 8-6
4/5/2019	@ Toronto	L 11-12
4/20/2019	vs. NE Black Wolves	W 12-6
4/27/2019	@ San Diego	W 18-7
5/4/2019	vs. NE Black Wolves	W 13-6*
5/11/2019	vs. Toronto	W 12-8*
5/18/2019	vs. Calgary	L 7-10*\$
5/25/2019	@ Calgary	L 13-14*\$

BUFFALO BANDITS 2019 REGULAR SEASON STATISTICS

RUNNERS

#	PLAYER	POS	GP	G	Α	PTS	PIM	PPG	PPAS	HGS	HA	GWG	LB	то	FT	S	SPCTS	OG	FO
92	Smith, Dhane	F	16	32	70	102	8	8	22	0	1	2	72	54	6	201	.159	141	0-0
15	Evans, Shawn	F	17	28	66	94	17	10	14	1	0	2	69	56	6	204	.137	147	0-0
45	Small, Corey	F	17	36	38	74	2	14	9	0	2	0	75	23	2	231	.156 ⁻	163	0-0
91	Hoggarth, Thomas	F	17	29	32	61	4	5	3	1	0	1	90	22	6	126	.230	93	0-0
78	Durston, Jordan	F	18	15	32	47	14	4	9	0	1	0	64	28	6	104	.144	66	0-0
2	Cloutier, Chris	F	8	12	10	22	0	2	1	0	0	1	29	11	1	70	.171	49	0-0
95	Fraser, Chase	F	16	29	15	44	10	1	2	1	1	3	84	30	7	139	.209	109	123-252
22	Byrne, Josh	F	9	13	29	42	2	0	10	1	1	2	33	14	6	89	.146	59	0-0
4	MacKay, Ian	Т	18	11	21	32	8	0	1	1	1	0	88	16	15	57	.193	40	32-77
23	Priolo, Steve	D	18	11	15	26	21	1	1	1	0	2	135	16	23	29	.379	24	0-0
20	Weiss, Nick	D	18	5	9	14	41	1	0	0	1	0	107	14	16	31	.161	24	62-163
12	de Snoo, Mitch	D	17	5	9	14	25	0	1	0	0	0	131	18	21	38	.132	33	0-0
8	Brownell, Kevin	Т	17	3	11	14	4	0	1	0	1	0	74	8	13	18	.167	15	0-0
37	OConnor, Ethan	Т	18	6	7	13	4	0	0	0	0	0	35	4	11	16	.375	12	1-1
81	Gilray, Matt	Т	18	3	2	5	11	0	0	0	0	1	69	9	9	13	.231	10	0-0
25	Spanger, Matt	D	12	1	4	5	4	0	0	0	0	0	41	2	5	8	.125	5	0-0
7	Sweeting, Bryce	D	15	1	3	4	27	0	1	0	0	0	49	6	5	6	.167	6	3-10
	X Herreweyers, Zach	F	2	2	1	3	0	0	0	0	0	0	8	3	0	15	.133	12	0-0
39	Harnett, Jon	D	8	0	2	2	10	0	0	0	0	0	13	0	1	0	.000	0	0-0
32	Bridle, Dallas	F	1	0	2	2	0	0	0	0	0	0	3	0	0	0	.000	0	0-0
21	Martin, Justin	D	18	1	0	1	10	0	0	0	0	0	33	7	9	5	.200	4	0-0
	X Bennett, Matthew	D	4	1	0	1	2	0	0	0	0	0	13	0	1	3	.333	3	0-0
	X Wagner, Ryan	D	4	0	0	0	0	0	0	0	0	0	14	0	3	1	.000	1	0-0
33	Higgins, Zach	G	3	0	0	0	0	0	0	0	0	0	1	0	0	0	.000	0	0-0
	X Medeiros, Josh	F	0	0	0	0	0	0	0	0	0	0	0	0	0	0	.000	0	0-0
	TOTALS:	-	18	244	384	628	244	46	77	6	9	14	1342	364	175	1405	.1741(017	221-503

GOALTENDERS

<u>#</u>	GOALTENDER	GP	MIN	W	L	GA GAA	SV	SV%
48	Vinc, Matt	18	1036:24	14	2	173 10.02	705	.803
33	Higgins, Zach	18	51:53	0	2	13 15.03	47	.783
	TOTALS:	18	-	14	4	186 10.33	752	.802

BUFFALO BANDITS 2019 PLAYOFF STATISTICS

RUNNERS

#	PLAYER	POS	GP	G	Α	PTS	PIM	PPG I	PPAS	HG S	НА	GWG	LB	то	FT	S	SPCTS	SOG	FO
92	Smith, Dhane	F	4	5	16	21	0	1	6	0	0	0	14	7	4	47	.106	36	0-0
15	Evans, Shawn	F	4	8	12	20	2	2	4	0	0	1	14	9	0	52	.154	34	0-0
45	Small, Corey	F	4	9	5	14	0	5	2	0	0	0	12	4	1	49	.184	37	0-0
22	Byrne, Josh	F	4	3	7	10	2	0	5	0	0	0	15	8	1	30	.100	17	0-0
23	Priolo, Steve	D	4	2	8	10	2	0	0	1	0	0	37	4	5	7	.286	5	0-0
2	Cloutier, Chris	F	2	2	6	8	0	0	3	0	0	0	6	2	0	17	.118	12	0-0
95	Fraser, Chase	F	4	7	0	7	10	3	0	0	0	1	21	9	2	42	.167	33	32-50
78	Durston, Jordan	F	4	3	3	6	2	1	2	0	0	0	15	4	1	21	.143	20	0-0
25	Spanger, Matt	D	4	2	1	3	2	0	0	0	0	0	12	0	3	4	.500	3	0-0
91	Hoggarth, Thomas	F	2	0	3	3	0	0	0	0	0	0	6	0	0	11	.000	7	0-0
4	MacKay, lan	Т	4	1	1	2	12	0	0	0	0	0	15	2	0	9	.111	6	0-1
7	Sweeting, Bryce	D	4	1	1	2	2	0	0	0	0	0	11	1	5	3	.333	2	0-0
8	Brownell, Kevin	Т	4	1	1	2	0	0	0	0	1	0	22	1	4	3	.333	3	0-0
20	Weiss, Nick	D	4	1	1	2	4	0	0	0	0	0	16	5	3	5	.200	4	22-47
81	Gilray, Matt	Т	4	0	2	2	0	0	0	0	0	0	15	1	0	5	.000	5	0-0
12	de Snoo, Mitch	D	4	0	1	1	14	0	0	0	0	0	28	6	3	4	.000	2	0-0
21	Martin, Justin	D	4	0	1	1	0	0	0	0	0	0	4	1	3	0	.000	0	0-0
37	OConnor, Ethan	Т	3	0	1	1	2	0	0	0	0	0	10	0	1	1	.000	1	0-0
33	Higgins, Zach	G	1	0	0	0	0	0	0	0	0	0	0	0	0	0	.000	0	0-0
39	Harnett, Jon	D	1	0	0	0	0	0	0	0	0	0	4	0	0	0	.000	0	0-0
	X Bridle, Dallas	F	0	0	0	0	0	0	0	0	0	0	0	0	0	0	.000	0	0-0
	TOTALS:	-	4	45	72	117	56	12	22	1	1	2	279	64	36	310	.145	227	54-98

GOALTENDERS

#	GOALTENDER	GP	MIN	W	L	GA	GAA	SV	SV%
33	Higgins, Zach	4	2:14	0	0	0	.00	2	1.000
48	Vinc, Matt	4	238:57	2	2	37	9.29	160	.812
	TOTALS:	4	-	2	2	38	9.50	162	.810

BUFFALO BANDITS REGULAR SEASON CAREER RECORDS

Games Played John Tavares Mark Steenhuis Rich Kilgour Billy Dee Smith Steve Priolo Dhane Smith Chris White Kyle Couling Pat McCready Mike Accursi Kevin Brownell	GP 306 254 200 192 159 117 116 113 112 108 108	Assists John Tavares Mark Steenhuis Dhane Smith Rich Kilgour Ryan Benesch Mike Accursi Troy Cordingley Pat McCready Cory Bomberry Shawn Williams	A 934 535 381 223 199 163 137 135 134 132	Faceoff Wins Jay Thorimbert Cory Bomberry RichKilgour Brandon Francis Mike Accursi Darris Kilgour Rob Kirkby Tom Phair Tim Edwards Brian Silcott	FOW 1305 365 359 344 333 255 225 209 184 176	Penalty Minutes Billy Dee Smith Steve Priolo Mark Steenhuis John Tavares Kyle Laverty Chris White Rich Kilgour Darris Kilgour Pat McCready Andy Ogilvie	PIM 634 408 391 379 296 279 273 257 251 235	Goalie Minutes Anthony Cosmo Steve Dietrich Mike Thompson Ross Cowie Ken Montour Pat O'Toole Matt Vinc Davide DiRuscio Matt Disher Bill Gerrie	MIN 4,381 4,159 2,922 1,810 1,695 1,124 1,036 950 889 874
Goals John Tavares Mark Steenhuis Dhane Smith Mike Accursi Ryan Benesch Darris Kilgour Roger Vyse Shawn Williams Troy Cordingley Rich Kilgour	G 815 448 254 207 152 128 102 99 96 94	Points John Tavares Mark Steenhuis Dhane Smith Mike Accursi Ryan Benesch Rich Kilgour Darris Kilgour Troy Cordingley Shawn Williams Roger Vyse	PTS 1749 983 635 370 351 317 255 233 231 219	Loose Balls John Tavares Mark Steenhuis Pat McCready Jay Thorimbert Steve Priolo Rich Kilgour Mike Accursi Jim Veltman Dhane Smith Kyle Couling	LB 2191 1556 990 900 895 824 573 559 537 515	Forced Turnovers (Official Since 201 Steve Priolo Kevin Brownell Mitch de Snoo Nick Weiss Dhane Smith Alex Kedoh Hill David Brock Jay Thorimbert Matthew Bennett Billy Dee Smith		Goalie Saves Anthony Cosmo Steve Dietrich Mike Thompson Ken Montour Ross Cowie Matt Vinc Pat O'Toole Davide DiRuscio Matt Disher Bill Gerrie Goalie Wins	Saves 3043 2748 1852 1189 1133 705 682 652 638 528 Wins



Goalie Wins Wins 47 Steve Dietrich Anthony Cosmo 38 Mike Thompson 31 Ken Montour 16 Matt Vinc 14 Matt Disher 7 Davide DiRuscio 7 Alex Buque 6 Ross Cowie 6 Phil Wetherup 6

NATIONAL LACROSSE LEAGUE

BUFFALO BANDITS PLAYOFF CAREER RECORDS

Games Played John Tavares Mark Steenhuis Billy Dee Smith Rich Kilgour Pat McCready Chris White Steve Priolo Darris Kilgour Dhane Smith Six tied with	GP 38 29 25 25 16 15 15 13 13 12	Assists John Tavares Mark Steenhuis Dhane Smith Darris Kilgour Mike Accursi Rich Kilgour Jim Veltman Delby Powless Ryan Benesch Jason Crosbie	A 116 45 42 32 26 26 25 25 25 25 25	Faceoff Wins Jay Thorimbert Darris Kilgour Tom Phair Cory Bomberry Rich Kilgour Kevin Alexander Chase Fraser Jason Crosbie Randy Fraser Nick Weiss	FOW 174 56 51 47 47 36 32 29 27 23	Penalty Minutes Billy Dee Smith Darris Kilgour Ian Llord Pat McCready Chris White John Tavares Mark Steenhuis Rich Kilgour Mitch de Snoo Brian Hall24	PIM 75 63 42 31 30 27 26 26 26 24	Goalie Minutes Anthony Cosmo Mike Thompson Steve Dietrich Ross Cowie Matt Vinc Ken Montour Pat O'Toole Bill Gerrie Corey Quinn	MIN 551 386 381 357 238 181 177 124 118
Casla	<u> </u>	Deinte	оте	Leese Palla				Goalie Saves	Saves
Goals	G	Points	PTS	Loose Balls	LB	Forced Turnover		Anthony Cosmo	367
John Tavares	84	John Tavares	200	John Tavares	273	(Official Since 201	,	Steve Dietrich	277
Mark Steenhuis	54	Mark Steenhuis	99	Mark Steenhuis	193	Steve Priolo	17	Mike Thompson	269
Mike Accursi	30	Dhane Smith	70	Pat McCready	123	Andrew Watt	12	Ross Cowie	235
Dhane Smith	28	Mike Accursi	56	Jim Veltman	123	Kevin Brownell	10	Matt Vinc	160
Darris Kilgour	23	Darris Kilgour	55	Jay Thorimbert	107	Mitch de Snoo	9	Ken Montour	127
Ryan Benesch	20	Ryan Benesch	45	Steve Priolo	90	Nick Weiss	7	Pat O'Toole	115
Kevin Dostie	15	Rich Kilgour	39	Rich Kilgour	89	David Brock	6		
Troy Cordingley	14	Roger Vyse	37	Darris Kilgour	81	Bryce Sweeting	5	Goalie Wins	Wins
Four tied with	13	Jason Crosbie	36	Billy Dee Smith	71	Dhane Smith	5	Anthony Cosmo	4
		Jim Veltman	34	Brian Hall	69			Steve Dietrich Mike Thompson	4 4

Ross Cowie

Ken Montour Matt Vinc Vinc

Bill Gerrie

Corey Quinn

3 2

2

1

1

BUFFALO BANDITS SINGLE SEASON RECORDS

Goals Dhane Smith Ryan Benesch John Tavares Mark Steenhuis John Tavares John Tavares	G 72 55 51 51 51 49	Season 2016 2015 2001 2009 2009 2009	Penalty Minutes Kyle Laverty Brandon Francis Brandon Francis Kyle Laverty Steve Priolo Kyle Laverty	PIM 70 69 66 65 63	Season 2008 2011 2012 2007 2014 2004
John Tavares Shawn Williams John Tavares John Tavares John Tavares	49 46 43 42 42	2004 2001 2005 2007 2002	Steve Priolo Billy Dee Smith Andy Ogilvie Chris White	61 60 59 59	2016 2005 2000 2008
Assists Dhane Smith Dhane Smith Dhane Smith Shawn Evans Dhane Smith John Tavares John Tavares John Tavares Mark Steenhuis 3x, last Ryan Benesch	A 70 68 68 66 65 64 61 59 59 58	Season 2019 2015 2018 2019 2016 2001 2007 2005 2015 2015	Faceoffs Won Jay Thorimbert Jay Thorimbert Jay Thorimbert Jay Thorimbert Tim Edwards Vaughn Harris Cory Bomberry Chase Fraser Craig Stevenson Rob Kirkby	FOW 338 289 261 253 184 162 142 123 121 116	Season 2015 2016 2013 2014 2017 2018 2006 2019 2000 2001
Points Dhane Smith John Tavares Ryan Benesch John Tavares Dhane Smith Dhane Smith John Tavares John Tavares Dhane Smith Mark Steenhuis	Pts 137 115 113 107 107 105 103 102 102 101	Season 2016 2001 2015 2003 2015 2018 2007 2005 2019 2009	Forced Turnovers (Official since 2011) Steve Priolo Steve Priolo Steve Priolo Mitch de Snoo Matthew Bennett Nick Weiss Alexander-Kedoh Hill Kevin Brownell	FT 33 32 31 28 26 24 24 23 23	Season 2017 2018 2014 2016 2016 2016 2016 2018 2015 2017
Loose Balls Jay Thorimbert Jay Thorimbert Jay Thorimbert Pat McCready Pat McCready Steve Dietrich John Tavares Steve Dietrich John Tavares Pat McCready	LB 246 191 180 173 166 165 159 156 155 154	Season 2015 2014 2013 2002 2004 2003 2001 2002 2003 2006	Saves Anthony Cosmo Matt Vinc Anthony Cosmo Steve Dietrich Steve Dietrich Alex Buque Steve Dietrich Anthony Cosmo Steve Dietrich Ken Montour	Svs 752 705 681 586 568 515 511 501 480 451	Season 2014 2019 2015 2002 2006 2018 2005 2016 2003 2009

BUFFALO BANDITS ALL-TIME RECORDS VS. OPPONENTS

				REGU		SEASO					DOA		Р	LAYO					
	GP	ROA W		GP	HOM W		GP	OVER/ W		CD	ROA		GP	HOM W			VERA W		
Calgary	9	vv 4	L 5	GP	vv 5	L 4	GP 1	vv 14	L 8	GP 6	W 2	L 0	GP 2	2	L 1	GP 1	4	L 1	3
Colorado	14	7	7 1	20	13 10	7 6	34	20 16	14 7	- 9	-	-	1	0 1	1 0	1 1	0 1	1 0	1
(as Colorado) (as Was. Power)	2	6 2	0	5 2	10	0 1	4 4	3	1	9	-	-	-	I	0	I	I	0	1
(as Pit. C.Fire)	2	2	1	-	-	-	4	0	1										
(as Baltimore)	5	4	1	- 8	6	2	13	10	3										
															•	0	0	•	0
Georgia	16	10	6	19	13	6	35	23	12	-	-	-	2		2	0	2	2	0
(as Georgia)	5	3	2	5	1	4	10	4	6				•	~	•	0	•	•	
(as Minnesota)	11	7	4	14	12	2	25	19	6	-	-	-	2	2	0	2	2	0	
Halifax (as Halifax)	37	13	24	32	16	16	69	29	40	6	1	5	6	3	3	12	4	8	
(as Rochester '95-'19)	37	13	24	32	16	16	69	29	40	6	1	5	6	3	3	12	4	8	
NE Black Wolves	32	16	16	34	20	14	66	36	30	3	2	1	7	5	2	10	7	3	
(as NE Black Wolves)	8	5	3	7	5	2	15	10	5	1	1	0	2	2	0	3	3	0	
(as Philadelphia '87-'14)	24	11	13	27	15	12	51	26	25	2	1	1	5	3	2	7	4	3	
Philadelphia '19	2	2	0	1	1	0	3	3	0										
San Diego	1	1	0	-	-	-	1	1	0										
Saskatchewan	7	4	3	4	1	3	11	5	6	1	0	1	1	0	1	2	0	2	
(as Saskatchewan)	3	3	0	2	0	2	5	3	2	1	0	1	1	0	1	2	0	2	
(as Edmonton)	4	1	3	2	1	1	6	2	4										
Toronto	27	11	16	32	15	17	59	26	33	4	2	2	2	1	1	6	3	3	
(as Toronto)	26	11	15	31	14	17	57	25	32	4	2	2	2	1	1	6	3	3	
(as Ontario)	1	0	1	1	1	0	2	1	1										
Vancouver	12	9	3	12	8	4	24	17	7										
(as Van. Warriors)	-	-	-	1	1	0	1	1	0										
(as Van. Stealth)	4	3	1	4	3	1	8	6	2										
(as Was.Stealth)	3	2	1	2	0	2	5	2	3										
(as San Jose)	1	1	0	1	1	0	2	2	0										
(as Albany)	4	3	1	4	3	1	8	6	2										
Anaheim	2	2	0	3	3	0	5	5	0										
(as Anaheim)	1	1	0	2	2	0	3	3	0										
(as NJ Storm)	1	1	0	1	1	0	2	2	0										
Arizona	4	4	0	4	4	0	8	8	0										
(as Arizona)	1	1	0	2	2	0	3	3	0										
(as Columbus)	3	3	0	2	2	0	5	5	0										
Boston	3	3	0	4	2	2	7	5	2	-	-	-	2	2	0	2	2	0	
Chicago	2	2	0	2	2	0	4	4	0										
Detroit	3	3	0	3	2	1	6	5	1	1	1	0	1	1	0	2	2	0	
Montreal	1	0	1	1	0	1	2	0	2										
New England	6	4	2	5	3	2	11	7	4	-	-	-	2	2	0	2	2	0	
New York Saints	10	7	3	6	4	2	16	11	5	-	-	-	1	1	0	1	1	0	
Orlando	4	1	3	4	3	1	8	4	4	1	0	1	1	1	0	2	1	1	
(as Orlando)	1	0	1	1	1	0	2	1	1										
(as NY Titans)	3	1	2	3	2	1	6	3	3	1	0	1	1	1	0	2	1	1	
Ottawa	Л	3	1	5	E	0	0	8	1										
(as Ottawa)	4 2	3 2	0	5 2	5 2	0	9 4	8 4	0										
(as Syracuse)	2	2	1	2	2	0	4 5	4	1										
(as cyracuse)	2	I	I	5	5	0	5	4	I										

BUFFALO BANDITS ALL-TIME DRAFT HISTORY

Dra	ft	
	Player Chosen	From
	Brent Noseworthy	University of Michigan
	Nathaniel Kozevnikov,	Robert Morris University
	Ryder Garnsey	Notre Dame University
	Taylor Kauffeldt Brampton Jr. A	· ···
	Tyler Halls	Orangeville
	Joel Watson	Whitby
Dra	4	
	Player Chosen	From
	Matt Gilray	Bucknell University
	lan MacKay	University of Vermont
	Devlin Shanahan	Mimco Jr. A
Dra		
	Player Chosen	From
	Josh Bryne	Hofstra University
	Chase Fraser	Univ. of District of Columbia
	Dallas Bridle	High Point University Brock Univ./Orangeville
	Mackenzie Mitchell Connor Laird	Brookline Redmen
	Dylan Molloy	Brown University
	Braedon Wallace	RIT
Dra	ft	
	Player Chosen	From
	Justin Martin	University of Guelph
	Kevin Orleman	University of Guelph
	TJ Sanders	Penn State
	Bryce Brochu Drake Smith	Wheeling Jesuit
	Drake Smith Logan Holmes	Kitchener-Waterloo Windsor Clippers
	Logan noimes	Willusor Cilppers
Dra	ft	
	Player Chosen	From
	Anthony Malcom	Mars Hill University
	Mike Triolo	Pfeiffer University
	Tim Edwards	Canisius College
	Matthew Clearwater-Francisco	Mimico
_		
Dra		F ue
	Player Chosen Brandon Goodwin	From Adelphia University
	Matthew Bennett	Brampton
	Tyler Ferreira	Dowling College
	Jordan Dance	Orangeville
	Mike Melnychenko	Chestnut Hill
Dra		
	Player Chosen	From
	Nick Diachenko	Delaware
	Mitch Wilde	Robert Morris
	Eric Penney	St. Catharines, ON
	Kevin Pym Dylan Goddard	Okotoks, AB Clarington, ON
	Bylan Goddard	olanngton, on
Dra	ft	
	Player Chosen	From
	Dhane Smith	Kitchener, ON
	Hayden Smith	Orangeville, ON
	Jordan Critch	Orangeville, ON
	Carter Bender	University of Hartford
	Kevin Brownell	Robert Morris University
	Joel Matthews Wenster Green	University of Detroit Mercy Six Nations, ON
	Wenster Green	Six Induoris, On
Dra	Ft	
	Player Chosen	From
	Jeremy Thompson	Syracuse University
	Jeff Cornwall	Coquitlam, BC
	Connor Daly	Burlington, ON
	Jerome Thompson	Onondaga CC
	Billy Bitter	Univ. of North Carolina
	Dwight Bero	Dartmouth University
	Lloyd Chrysler	St. Catharines, ON
real	Droff (BOS)	
1 odl	Draft (BOS) Player Chosen	
	Kevin Buchanan	
	Damon Edwards	
	Pass	
Dra	ft	
	Player Chosen	From
	Travis Irving	New Westminster, BC
	Ben McCullough	SUNY Potsdam
	Wayne Van Every Holden Vyse	Six Nations, ON Six Nations, ON

2019 Entry

Rd(overall)

1(12)

2(29)

3(45)

4(55) 4(60)

6(88)

1(3)

1(4) 4(43)

1(1)

2(13)

3(33)

4(34)

4(36)

5(43)

6(51)

2(18)

3(31)

4(39) 5(47)

6(52)

2(11)

3(27)

4(36)

6(55)

1(9)

2(14)

2(18)

3(24)

6(49)

2(14)

2(15)

5(38)

6(47)

6(53)

1(5)

2(13)

2(16)

2(18)

3(22)

4(31)

5(40)

2(9)

2(15)3(24)

3(25)

4(33)

5(41)

6(51)

1(6)

2(15)

1(9) 2(13)

2(21) 4(37)

4(47)

6(57)

6(60)

3

2011 Disper

Rd(overall)

2010 Entry

Rd(overall)

2011 Entry

Rd(overall)

2012 Entry

Rd(overall)

2013 Entry

Rd(overall)

2015 Entry

Rd(overall)

2014 Entry Rd(overall)

2016 Entry

Rd(overall) 2(13)

2018 Entry

Rd(overall)

2017 Entry

Rd(overall)

2010 Dispersal Draft

Rd(overall) Player Chosen 2(16) Jesse Guerin 3(26) Matt Brown) 4(36)

2009 Entry Draft Player Chosen Rd(overall) Kyle Clancy 1(10) 2(15) Chris Corbeil 2(21) Steve Priolo Zac McIlmovle 4(39)

6(60)

2009 Dispersal Draft Player Chosen Rd(overall) 1(9) Jamison Koesterer 2(20) Passed

Matt Freedman

2008 Entry Draft Player Chosen Rd(overall) 3(35) Eryn Jones 4(49) Tory Gardner Shane Pollock 5(62) 6(65) Dustin Dunn

2008 Dispersal Draft (CHI) Rd(overall) Player Chosen 1(12) Cody Jacobs 2(21) Corv Stringer

2008 Dispersal Draft (AZ) Player Chosen Greg Hinman Rd(overall) 1(13)

2007 Entry Draft

Rd(overall) Player Chosen Brandon Swamp 2(18) 3(39) Chris Lalonde 5(65) Jon Mason 5(67) Brent Wiotowicz

2007 Dispersal Draft Rd(overall) **Player Chosen** Craig Conn 1(10) Brian Croswell 2(15) 3(34) Joe Smith

2006 Entry Draft

1(3)

2(18)

2(24)

3(37)

4(47)

4(50)

6(76)

6(65)

1(1)

3(21)

4(41)

4(43)

5(53)

6(64)

Rd(overall) Player Chosen Brett Bucktooth Joe Walters Jay Thorimbert Brendan Thenhaus Brent Miller Nolan Godfrey Daniel Sams

2005 Entry Draft

Plaver Chosen Rd(overall) Jeff Shattler 1(10) 2(12) Roger Vyse Mike Poulin 2(21)4(42) lan Llord 5(53) Kyle Schmelze Gene Tundo Jr.

2004 Entry Draft

Rd(overall) Player Chosen Delby Powless Jamie Roonev Regy Van Velzen Chris Passavia Mike Weadick Brian Myers

2004 Dispersal Draft Player Chosen Rd(overall) 1(9) Curt Malawsky

2003 Entry Draft Rd(overall)

Player Chosen A.J. Shannon 1(6) 4(36) Adam Donegar Scott Gillingham 5(46) David Brown 6(56) 7(66) Nathan Russell 8(77) Jon lanucci

	1(9) 2(20) 3(31)
From Peterborough, ON Brampton, ON St. Catharines, ON Peterborough, ON Canidius College	2002 E Rd(ove 1(3) 4(43) 4(45) 5(55) 7(79) 8(91) 9(103)
From Six Nations, ON Six Nations, ON Wallaceburg, ON Potsdam State University	2001 E Rd(ove 2(18) 3(27) 5(61) 6(74) 7(87) 8(100) 9(113)
From Postdam State University Wallaceburg, ON Roanoke College Hamilton, ON	2000 E Rd(ove 1(2) 2(13) 3(20) 5(43) 6(52) 7(61) 8(65) 8(70) 9(79) 1999 E Rd(ove 2 2 3 3 3 4
From Syracuse University University of Maryland Niagara, ON Oakeville, ON	5 6 7 7 8 9
Niagara, ON Merrimack College Peterborough, ON	1998 E Rd(ove 1 2 3
From Brampton, ON Limestone College Orangeville, ON	4 5 5 6

Bran Lime Oran St. Catharines, ON Niagara, ON Univ. of Massachusetts

8

9

199

2

3

4

5

8

9

1

From Rutgers University Elora, ON Spartan, ON University of Maryland Elora, ON Towson University

From University of Virginia Johns Hopkins University Mississauga, ON Toronto, ON New Westminster, BC Coguitlam, BC

02 Entry Dra	ft
(overall)	Player Chosen
5)	Billy Dee Smith
3)	Mike Longboat
5)	Tyler Harris
i5)	Louis Alfred
'9)	Vincent Crawford
0))1)	Francis Dostie
03)	Craig Sleeman
00)	oralg oleeman
01 Entry Dra	
(overall)	Player Chosen
8)	Brad Self
27)	Bryan Sanchez
51)	Milan Gajic
(4)	Dan Bowman
37)	Randy McNeil
00)	Al Terilli
13)	Jeff Hochalter
00 Entry Dra	ft
(overall)	Player Chosen
(oronan) ?)	Ryan Powell
3)	Ryan Curtis
5)	Patrick Merril
20)	Joe Ceglia
3)	Tim Byrnes
52)	Drew McKnight
51)	T.J. Durnan
(5)	Jake Coon
(0)	Jared Frood
(9)	Kevin Kelley
0)	Rovin Rolloy
99 Entry Dra	ft
(overall)	Player Chosen
	Todd Richard
	Pat Maddalena
	Trent Hill
	Adam Pascal
	Steve Evans

2003 Dispersal Draft

. Rd(overall)

Player Chosen

Marc Landriault

Mike Hamilton

Jason Clark

Scott Self Sean Holmes Scott Hochstadt Mario Lopez Josh Black Marcus Mayus Tyler Francey ntry Draft Player Chosen erall) Matt Disher John Fay Rvan McDermott D'Arcv Sweet Rich Schwanke John Lipinski Andy Ogilvie Jamie Bowen Tim Bomberry Scott Komer

1997 Entry Draft				
Rd(overall)	Player Chosen			
1	Casey Zaph			
1	Marty O'Brien			
2	Bob Henry			
3	Gary Scott			
4	Clay Squire			
5	Sean Howe			
6	Curt Knodel			
7	Chris Clark			
8	Chris Levis			
9	Jeff Hanson			

1996 Entry Draft				
Player Chosen				
Mike Murray				
Rusty Kruger				
Gary Scott				
Jim Rankin				
Ryan Sanderson				

From

Mercyhurst College St. Catharines, ON Clarington, ON Kahanwake, ON Whitby, ON Brampton, ON Nazareth College

From

Peterborough, ON Middlebury College Burnaby, BC St. Catharines, ON St. Joseph's Nazareth College Burlington, ON

From

Syracuse University University of Virginia Orangeville, ON Syracuse University Syracuse University University of Virginia Duke University Nazareth College Duke University Syracuse University

From

University of Hartford Burlington, ON Six Nations, ON Middlebury College Peterborough, ON Peterborough, ON Mississauga, ON University of Maryland University of Massachusetts St. Catharine's, ON Pace University Whitby, ON

From

New Westminster, BC Duke University Nazareth College Butler University Hobart College St. Catharines, ON Coquitlam, BC North Shore, BC Six Nations, ON Burlington, ON

From Peterborough, ON Whitby, ON Six Nations, ON Orangeville, ON Six Nations, ON St. Catharine's, ON Canisius College Michigan State University Six Nations, ON Burnaby, BC

From
Brampton, ON
Orangeville, ON
Orangeville, ON
Orangeville, ON
RIT

Six Nations, ON

Six Nations, ON

Six Nations, ON

Mississauga, ON

Holden Vvse

Jimmy Purves

Elijha Printup

Jordan Costa

BUFFALO BANDITS ALL-TIME DRAFT HISTORY

1995 Entry Draft

Rd(overall)	Player Chosen
1	Jason Luke
2	Shaydon Santos
3	John Grant Jr.
4	Tracey Kelusky
5	Brian Beisel

1994 Entry Draft

Rd(overall)	Player Chosen
1	Rodd Squire
2	Grant Johnston
3	Travis Kilgour
3	Jamie Batley
4	Mike Hansen
5	Kevin Haynes

From
Six Nations, ON
Brock University
St. Catharines, ON
UMBC
Brock University
Loyola

From St. Catharine's, ON Brock University Peterborough, ON Peterborough, ON Brampton, ON

1993 Entry Draft				
Rd(overall)	Player Chosen			
1	Gil Nieuwendyk			
2	Andy Shaughnessy			
3	Tyson Leies			
4	Jeff Hardill			
5	Jamie Grimoldby			

1992 Entry Draft Rd(overall) P Player Chosen Tom Maracheck Troy Corfingley 1 2 3 Miles General Randy Mearns Marty Calder 4 5

1991 Entry Draft

4 5

Rd(overall)	Player Chosen			
1	Darris Kilgour			
2	John Zulberti			
3	Jacob Lazore			
4	Darren Mutch			
5	Ross Cowie			

From Barrie, ON Sir Sandford Fleming Victoria, BC Peterborough, ON Georgian College

From Syracuse University Lakehead University Six Nations, ON Canisius College Brock University

From Nazareth College Syracuse University Nazareth College Niagara, ON Brock University



BUFFALO BANDITS ALL-TIME COACHING HISTORY

		Reg	jular Seas	son		Playoffs	
Season 1992	Coach McCready, Bob	Won 0	Lost 3	<i>Win Pct.</i> .000	Won	Lost	Win Pct.
	Total	0	3	.000	0	0	.000
1992 1993 1994 1995 1996 1997	Bartley, Les Bartley, Les Bartley, Les Bartley, Les Bartley, Les Bartley, Les Total	5 8 3 8 6 36	0 2 5 2 4 13	1.000 1.000 .750 .375 .800 .600 .735	3 2 1 0 2 1 9	0 0 1 1 0 1 3	1.000 1.000 .500 000 1.000 .500 .750
1998 1999	Wakeling, Les Wakeling, Les Total	6 4 10	6 8 14	.500 .333 .417	0 _ 0	1 - 1	.000. - 000.
2000 2001 2002	Sawicki, Ted Sawicki, Ted Sawicki, Ted Total	8 8 5 21	4 6 4 14	.667 .571 .556 .600	0 - - 0	1 - - 1	.000 - - 000.
	Nielsen, Frank Total	3 3	4 4	.429 .429	0	0	- 000.
2003 2004 2005 2006 2007 2008 2009 2010 2011 2012 2013	Kilgour, Darris Kilgour, Darris Total	12 8 11 10 10 10 8 10 7 6 103	4 8 5 6 6 6 8 6 9 10 73	.750 .500 .688 .625 .625 .625 .500 .625 .438 .375 .585	1 2 0 2 1 3 1 0 1 0 1	1 1 1 1 0 1 1 1 1 9	.500 .667 .500 1.000 .500 .500 .000 .500 .000
2014 2015 2016 2017 2018 2019	Cordingley, Troy Cordingley, Troy Cordingley, Troy Cordingley, Troy Cordingley, Troy R. Kilgour/J. Tavares Total Grand Total	8 11 13 6 8 14 60 233	10 7 5 12 10 4 48 169	.444 .611 .722 .333 .444 .778 .556	2 0 2 - 2 6 26	2 1 2 - 2 7 21	.500 .000 .500 .500 .462 .553
		200	105	.000	20	<u> </u>	.000

BUFFALO BANDITS ALL-TIME SCHEDULE & RESULTS

1992 Season					
Date	Opponent	Result			
1/4/1992	vs. NY Saints	L 17-21			
1/18/1992	@ NY Saints	L 16-19			
1/25/1992	vs. Detroit	L 17-23			
2/8/1992	@ Pittsburgh Bulls	W 23-13			
2/28/1992	vs. Philadelphia	W 20-11			
3/7/1992	@ Detroit	W 22-9			
3/13/1992	vs. Baltimore	W 27-20			
3/21/1992	@ Boston	W 19-9			
3/27/1992	vs. Boston	W 22-16*			
4/4/1992	@ Detroit	W 19-16*			
4/11/1992	Philadelphia	W 11-10*\$			
1993 Seas	on				
Date	Opponent	Result			
1/9/1993	@ Pittsburgh Bulls	W 17-10			
1/16/1993	@ Detroit	W 18-14			
1/23/1993	vs. Baltimore	W 23-13			
1/30/1993	@ Boston	W 17-13			
2/6/1993	vs. Boston	W 16-14			
2/20/1993	@ Baltimore	W 19-18			
2/27/1993	vs. Philadelphia	W 13-12			
3/20/1993	vs. Detroit	W 20-14			
4/3/1993	vs. Boston	W 12-10*			
4/10/1993	vs. Philadelphia	W 13-12*\$			
1994 Seas	on				
Date	Opponent	Result			
1/21/1994	@ Detroit	W 17-16			
1/23/1994	vs. Baltimore	W 17-12			
1/29/1994	@ NY Saints	W 18-10			
2/5/1994	vs. Philadelphia	W 15-11			
2/19/1994	vs. Boston	L 10-14			
3/12/1994	@ Boston	W 14-10			
3/19/1994		L 12-16			
3/26/1994	vs. Detroit	W 18-10			
4/9/1994	vs. Detroit	W 16-10*			
4/16/1994	vs. Philadelphia	L 15-26*\$			
1995 Seas	on				
Date	Opponent	Result			
1/7/1995	vs. Philadelphia	W 17-13			
1/14/1995	@ Boston	L 11-12			
1/28/1995		L 10-17			
2/4/1995	vs. Boston	L 13-16			
2/11/1995	@ NY Saints	W 16-13			
2/25/1995	vs. Rochester	L 8-13			
3/4/1995	vs. Baltimore	W 23-12			
3/5/1995	@ Rochester	L 11-12			
3/25/1995	vs. Philadelphia	L 16-19*			
1996 Seas	on				
Date	Opponent	Result			
1/12/1996	@ Philadelphia	W 15-12			
1/20/1996	vs. Baltimore	W 18-16			
2/3/1996	vs. Boston	W 18-11			
2/10/1996	@ Rochester	W 14-9			
2/24/1996	vs. Charlotte	W 28-6			
3/2/1996	@ Baltimore	W 25-17			
3/9/1996	@ Boston	W 13-12			
3/16/1996	vs. Rochester	L 14-17			
3/22/1996	@ NY Saints	W 16-13			
3/23/1996	vs. Philadelphia	L 12-14			
4/6/1996	vs. Rochester	W 18-10*			
1/12/1006	ve Philadalahia	W/ 15 10*¢			

1997 Seas	on	
Date	Opponent	Result
1/4/1997	vs. Rochester	L 17-19
1/18/1997	vs. Boston	W 15-13
1/25/1997	@ Boston	L 15-16
2/7/1997	@ Baltimore	W 22-15
2/8/1997	vs. NY Saints	W 16-14
		W 16-14 W 16-15
2/15/1997	@ Rochester	
2/21/1997	@ NY Saints	L 16-18
3/15/1997	vs. Philadelphia	L 8-16
3/22/1997	@ Philadelphia	W 14-13
3/29/1997	vs. Baltimore	W 19-14
4/5/1997	vs. NY Saints	W 19-10*
4/12/1997	vs. Rochester	L 12-15*\$
1998 Seas	on	
Date	Opponent	Result
1/3/1998	vs. Philadelphia	L 12-14
1/17/1998	vs. NY Saints	W 16-12
1/31/1998	@ Rochester	L 6-15
2/7/1998	@ Philadelphia	L 9-15
2/14/1998	@ Baltimore	L 15-20
2/20/1998	vs. Rochester	W 16-15
2/21/1998	@ Ontario	L 15-17
2/28/1998	@ NY Saints	W 14-13
3/7/1998	vs. Baltimore	L 10-12
3/14/1998	vs. Ontario	W 14-12
4/4/1998	@ Syracuse	W 20-16
4/11/1998	vs. Syracuse	W 19-10
4/11/1998	@ Philadelphia	L 12-17*
4/10/1990		L 12-17
1999 Seas		
Date	Opponent	Result
Date 1/8/1999	Opponent @ Philadelphia	W 18-17
Date 1/8/1999 1/16/1999	Opponent @ Philadelphia vs. Baltimore	W 18-17 L 15-22
Date 1/8/1999 1/16/1999 1/22/1999	Opponent @ Philadelphia vs. Baltimore @ Toronto	W 18-17 L 15-22 L 10-11
Date 1/8/1999 1/16/1999 1/22/1999 1/29/1999	Opponent @ Philadelphia vs. Baltimore @ Toronto vs. Syracuse	W 18-17 L 15-22 L 10-11 W 17-16
Date 1/8/1999 1/16/1999 1/22/1999 1/29/1999 1/30/1999	Opponent @ Philadelphia vs. Baltimore @ Toronto vs. Syracuse @ NY Saints	W 18-17 L 15-22 L 10-11 W 17-16 W 12-11
Date 1/8/1999 1/16/1999 1/22/1999 1/29/1999 1/30/1999 2/5/1999	Opponent @ Philadelphia vs. Baltimore @ Toronto vs. Syracuse @ NY Saints vs. Philadelphia	W 18-17 L 15-22 L 10-11 W 17-16 W 12-11 L 11-13
Date 1/8/1999 1/16/1999 1/22/1999 1/29/1999 1/30/1999	Opponent @ Philadelphia vs. Baltimore @ Toronto vs. Syracuse @ NY Saints	W 18-17 L 15-22 L 10-11 W 17-16 W 12-11 L 11-13 W 16-15
Date 1/8/1999 1/16/1999 1/22/1999 1/29/1999 1/30/1999 2/5/1999	Opponent @ Philadelphia vs. Baltimore @ Toronto vs. Syracuse @ NY Saints vs. Philadelphia	W 18-17 L 15-22 L 10-11 W 17-16 W 12-11 L 11-13 W 16-15 L 12-13
Date 1/8/1999 1/16/1999 1/22/1999 1/29/1999 1/30/1999 2/5/1999 2/27/1999	Opponent @ Philadelphia vs. Baltimore @ Toronto vs. Syracuse @ NY Saints vs. Philadelphia @ Baltimore	W 18-17 L 15-22 L 10-11 W 17-16 W 12-11 L 11-13 W 16-15 L 12-13 L 11-17
Date 1/8/1999 1/16/1999 1/22/1999 1/29/1999 1/30/1999 2/5/1999 2/27/1999 3/6/1999	Opponent @ Philadelphia vs. Baltimore @ Toronto vs. Syracuse @ NY Saints vs. Philadelphia @ Baltimore vs. NY Saints	W 18-17 L 15-22 L 10-11 W 17-16 W 12-11 L 11-13 W 16-15 L 12-13
Date 1/8/1999 1/16/1999 1/22/1999 1/29/1999 1/30/1999 2/5/1999 2/27/1999 3/6/1999 3/20/1999	Opponent @ Philadelphia vs. Baltimore @ Toronto vs. Syracuse @ NY Saints vs. Philadelphia @ Baltimore vs. NY Saints vs. Rochester	W 18-17 L 15-22 L 10-11 W 17-16 W 12-11 L 11-13 W 16-15 L 12-13 L 11-17 L 12-13 L 13-1
Date 1/8/1999 1/16/1999 1/22/1999 1/29/1999 1/30/1999 2/5/1999 2/27/1999 3/6/1999 3/20/1999 3/27/1999	Opponent @ Philadelphia vs. Baltimore @ Toronto vs. Syracuse @ NY Saints vs. Philadelphia @ Baltimore vs. NY Saints vs. Rochester vs. Toronto	W 18-17 L 15-22 L 10-11 W 17-16 W 12-11 L 11-13 W 16-15 L 12-13 L 11-17 L 12-13
Date 1/8/1999 1/16/1999 1/22/1999 1/29/1999 2/5/1999 2/27/1999 3/20/1999 3/20/1999 4/3/1999 4/10/1999	Opponent @ Philadelphia vs. Baltimore @ Toronto vs. Syracuse @ NY Saints vs. Philadelphia @ Baltimore vs. NY Saints vs. Rochester ws. Toronto @ Rochester @ Syracuse	W 18-17 L 15-22 L 10-11 W 17-16 W 12-11 L 11-13 W 16-15 L 12-13 L 11-17 L 12-13 L 13-1
Date 1/8/1999 1/16/1999 1/22/1999 1/29/1999 2/5/1999 2/27/1999 3/20/1999 3/20/1999 4/3/1999 4/10/1999 2000 Seas	Opponent @ Philadelphia vs. Baltimore @ Toronto vs. Syracuse @ NY Saints vs. Philadelphia @ Baltimore vs. NY Saints vs. Rochester ws. Toronto @ Rochester @ Syracuse on	W 18-17 L 15-22 L 10-11 W 17-16 W 12-11 L 11-13 W 16-15 L 12-13 L 11-17 L 12-13 L 13-1 L 13-1 L 11-14
Date 1/8/1999 1/16/1999 1/22/1999 1/29/1999 2/5/1999 2/27/1999 3/20/1999 3/20/1999 4/3/1999 4/10/1999 2000 Seas Date	Opponent @ Philadelphia vs. Baltimore @ Toronto vs. Syracuse @ NY Saints vs. Philadelphia @ Baltimore vs. NY Saints vs. Rochester vs. Toronto @ Rochester @ Syracuse On Opponent	W 18-17 L 15-22 L 10-11 W 17-16 W 12-11 L 11-13 W 16-15 L 12-13 L 11-17 L 12-13 L 13-1 L 13-1 L 11-14 Result
Date 1/8/1999 1/16/1999 1/22/1999 1/29/1999 2/5/1999 2/5/1999 2/27/1999 3/20/1999 3/27/1999 4/3/1999 4/10/1999 2000 Seas Date 1/8/2000	Opponent @ Philadelphia vs. Baltimore @ Toronto vs. Syracuse @ NY Saints vs. Philadelphia @ Baltimore vs. NY Saints vs. Rochester vs. Toronto @ Rochester @ Syracuse On Opponent vs. Toronto	W 18-17 L 15-22 L 10-11 W 17-16 W 12-11 L 11-13 W 16-15 L 12-13 L 11-17 L 12-13 L 13-1 L 11-14 Result L 14-17
Date 1/8/1999 1/16/1999 1/22/1999 1/29/1999 2/5/1999 2/27/1999 3/6/1999 3/20/1999 3/27/1999 4/3/1999 4/10/1999 2000 Seas Date 1/8/2000 1/29/2000	Opponent @ Philadelphia vs. Baltimore @ Toronto vs. Syracuse @ NY Saints vs. Philadelphia @ Baltimore vs. NY Saints vs. Rochester vs. Toronto @ Rochester @ Syracuse On Opponent vs. Toronto vs. Syracuse	W 18-17 L 15-22 L 10-11 W 17-16 W 12-11 L 11-13 W 16-15 L 12-13 L 11-17 L 12-13 L 13-1 L 11-14 Result L 14-17 W 22-21
Date 1/8/1999 1/16/1999 1/22/1999 1/29/1999 2/5/1999 2/27/1999 3/6/1999 3/20/1999 3/27/1999 4/3/1999 4/10/1999 2000 Seas Date 1/8/2000 1/29/2000 2/5/2000	Opponent @ Philadelphia vs. Baltimore @ Toronto vs. Syracuse @ NY Saints vs. Philadelphia @ Baltimore vs. NY Saints vs. Rochester vs. Toronto @ Rochester @ Syracuse on Opponent vs. Toronto vs. Syracuse vs. Albany	W 18-17 L 15-22 L 10-11 W 17-16 W 12-11 L 11-13 W 16-15 L 12-13 L 11-17 L 12-13 L 13-1 L 11-14 Result L 14-17 W 22-21 W 21-17
Date 1/8/1999 1/16/1999 1/22/1999 1/29/1999 2/5/1999 2/27/1999 3/6/1999 3/20/1999 3/27/1999 4/3/1999 4/3/1999 4/10/1999 2000 Seas Date 1/8/2000 1/29/2000 2/5/2000 2/12/2000	Opponent @ Philadelphia vs. Baltimore @ Toronto vs. Syracuse @ NY Saints vs. Philadelphia @ Baltimore vs. NY Saints vs. Rochester vs. Toronto @ Rochester @ Syracuse on Opponent vs. Toronto vs. Syracuse vs. Albany @ PIT CrosseFire L 14-	W 18-17 L 15-22 L 10-11 W 17-16 W 12-11 L 11-13 W 16-15 L 12-13 L 11-17 L 12-13 L 13-1 L 11-14 Result L 14-17 W 22-21 W 21-17 .17
Date 1/8/1999 1/16/1999 1/22/1999 1/29/1999 2/5/1999 2/27/1999 3/6/1999 3/20/1999 3/27/1999 4/3/1999 4/3/1999 4/10/1999 2000 Seas Date 1/8/2000 1/29/2000 2/5/2000 2/12/2000 2/12/2000	Opponent @ Philadelphia vs. Baltimore @ Toronto vs. Syracuse @ NY Saints vs. Philadelphia @ Baltimore vs. NY Saints vs. Rochester vs. Toronto @ Rochester @ Syracuse on Opponent vs. Albany @ PIT CrosseFire L 14- vs. Rochester	W 18-17 L 15-22 L 10-11 W 17-16 W 12-11 L 11-13 W 16-15 L 12-13 L 11-17 L 12-13 L 13-1 L 11-14 Result L 14-17 W 22-21 W 21-17 .17 W 18-14
Date 1/8/1999 1/16/1999 1/22/1999 1/29/1999 2/5/1999 2/27/1999 3/6/1999 3/20/1999 3/20/1999 3/27/1999 4/3/1999 4/10/1999 2000 Seas Date 1/8/2000 1/29/2000 2/5/2000 2/12/2000 2/12/2000 2/18/2000	Opponent @ Philadelphia vs. Baltimore @ Toronto vs. Syracuse @ NY Saints vs. Philadelphia @ Baltimore vs. NY Saints vs. Rochester vs. Toronto @ Rochester @ Syracuse on Opponent vs. Albany @ PIT CrosseFire L 14- vs. Rochester @ Toronto	W 18-17 L 15-22 L 10-11 W 17-16 W 12-11 L 11-13 W 16-15 L 12-13 L 11-17 L 12-13 L 13-1 L 11-14 Result L 14-17 W 22-21 W 21-17 .17 W 18-14 W 18-12
Date 1/8/1999 1/16/1999 1/22/1999 1/29/1999 2/5/1999 2/27/1999 3/20/1999 3/20/1999 3/20/1999 3/27/1999 4/3/1999 4/10/1999 2000 Seas Date 1/8/2000 1/29/2000 2/5/2000 2/12/2000 2/12/2000 2/12/2000 3/11/2000	Opponent @ Philadelphia vs. Baltimore @ Toronto vs. Syracuse @ NY Saints vs. Philadelphia @ Baltimore vs. NY Saints vs. Rochester vs. Toronto @ Rochester @ Syracuse on Opponent vs. Syracuse vs. Albany @ PIT CrosseFire L 14- vs. Rochester @ Toronto vs. NY Saints	W 18-17 L 15-22 L 10-11 W 17-16 W 12-11 L 11-13 W 16-15 L 12-13 L 11-17 L 12-13 L 13-1 L 11-14 Result L 14-17 W 22-21 W 21-17 17 W 18-14 W 18-12 W 19-18
Date 1/8/1999 1/16/1999 1/22/1999 1/29/1999 2/27/1999 2/27/1999 3/20/1999 3/20/1999 3/27/1999 4/3/1999 4/10/1999 2000 Seas Date 1/8/2000 2/5/2000 2/12/2000 2/12/2000 2/12/2000 3/11/2000 3/11/2000 3/18/2000	Opponent @ Philadelphia vs. Baltimore @ Toronto vs. Syracuse @ NY Saints vs. Philadelphia @ Baltimore vs. NY Saints vs. Rochester @ Syracuse on Opponent vs. Toronto vs. Syracuse vs. Albany @ PIT CrosseFire L 14- vs. Rochester @ Toronto vs. NY Saints @ Rochester	W 18-17 L 15-22 L 10-11 W 17-16 W 12-11 L 11-13 W 16-15 L 12-13 L 12-13 L 13-1 L 11-17 L 12-13 L 13-1 L 11-14 Result L 14-17 W 22-21 W 21-17 T W 18-14 W 18-14 W 19-18 L 13-16
Date 1/8/1999 1/16/1999 1/22/1999 1/29/1999 2/5/1999 2/27/1999 3/20/1999 3/20/1999 3/20/1999 4/3/1999 4/3/1999 4/10/1999 2000 Seas Date 1/8/2000 2/12/2000 2/12/2000 2/12/2000 3/11/2000 3/11/2000 3/18/2000 3/25/2000	Opponent @ Philadelphia vs. Baltimore @ Toronto vs. Syracuse @ NY Saints vs. Philadelphia @ Baltimore vs. NY Saints vs. Rochester Ws. Toronto @ Rochester @ Syracuse on Opponent vs. Toronto vs. Syracuse vs. Albany @ PIT CrosseFire L 14- vs. Rochester @ Toronto vs. NY Saints @ Rochester @ Toronto vs. NY Saints @ Rochester @ NY Saints	W 18-17 L 15-22 L 10-11 W 17-16 W 12-11 L 11-13 W 16-15 L 12-13 L 12-13 L 13-1 L 11-17 L 12-13 L 13-1 L 11-14 Result L 14-17 W 22-21 W 21-17 17 W 18-14 W 18-14 W 19-18 L 13-16 W 21-16
Date 1/8/1999 1/16/1999 1/22/1999 1/29/1999 2/5/1999 2/27/1999 3/20/1999 3/20/1999 3/20/1999 4/3/1999 4/3/1999 4/3/1999 4/10/1999 2000 Seas Date 1/8/2000 2/12/2000 2/12/2000 2/12/2000 3/11/2000 3/18/2000 3/25/2000 4/1/2000	Opponent @ Philadelphia vs. Baltimore @ Toronto vs. Syracuse @ NY Saints vs. Philadelphia @ Baltimore vs. NY Saints vs. Rochester @ Syracuse on Opponent vs. Toronto vs. Syracuse vs. Albany @ PIT CrosseFire L 14- vs. Rochester @ Toronto vs. NY Saints @ Rochester @ Toronto vs. NY Saints @ Rochester @ NY Saints vs. Philadelphia	W 18-17 L 15-22 L 10-11 W 17-16 W 12-11 L 11-13 W 16-15 L 12-13 L 12-13 L 13-1 L 11-17 L 12-13 L 13-1 L 11-17 W 12-13 L 13-1 U 11-14 Result L 14-17 W 22-21 W 21-17 T7 W 18-14 W 18-12 W 19-18 L 13-16 W 21-16 W 16-11
Date 1/8/1999 1/16/1999 1/22/1999 1/29/1999 2/5/1999 2/5/1999 2/27/1999 3/20/1999 3/20/1999 3/27/1999 4/10/1999 4/10/1999 2000 Seas Date 1/8/2000 2/5/2000 2/12/2000 2/12/2000 2/12/2000 3/11/2000 3/12	Opponent @ Philadelphia vs. Baltimore @ Toronto vs. Syracuse @ NY Saints vs. Philadelphia @ Baltimore vs. NY Saints vs. Rochester @ Syracuse on Opponent vs. Toronto vs. Syracuse vs. Albany @ PIT CrosseFire L 14- vs. Rochester @ Toronto vs. NY Saints @ Rochester @ Toronto vs. NY Saints @ Rochester @ NY Saints vs. Philadelphia @ Philadelphia	W 18-17 L 15-22 L 10-11 W 17-16 W 12-11 L 11-13 W 16-15 L 12-13 L 13-13 L 11-17 L 12-13 L 13-14 Result L 14-17 W 22-21 W 21-17 T7 W 18-14 W 18-12 W 19-18 L 13-16 W 21-16 W 16-11 L 11-22
Date 1/8/1999 1/16/1999 1/22/1999 1/29/1999 2/5/1999 2/27/1999 3/20/1999 3/20/1999 3/20/1999 4/3/1999 4/3/1999 4/3/1999 4/10/1999 2000 Seas Date 1/8/2000 2/12/2000 2/12/2000 2/12/2000 3/11/2000 3/18/2000 3/25/2000 4/1/2000	Opponent @ Philadelphia vs. Baltimore @ Toronto vs. Syracuse @ NY Saints vs. Philadelphia @ Baltimore vs. NY Saints vs. Rochester @ Syracuse on Opponent vs. Toronto vs. Syracuse vs. Albany @ PIT CrosseFire L 14- vs. Rochester @ Toronto vs. NY Saints @ Rochester @ Toronto vs. NY Saints @ Rochester @ NY Saints vs. Philadelphia	W 18-17 L 15-22 L 10-11 W 17-16 W 12-11 L 11-13 W 16-15 L 12-13 L 12-13 L 13-1 L 11-17 L 12-13 L 13-1 L 11-17 W 12-13 L 13-1 U 11-14 Result L 14-17 W 22-21 W 21-17 T7 W 18-14 W 18-12 W 19-18 L 13-16 W 21-16 W 16-11

2001 Seaso		Desult
Date	Opponent	Result
12/30/2000	0 0	W 20-19
1/6/2001	vs. Columbus	W 23-10
1/20/2001	vs. Philadelphia	W 26-18 L 13-14
1/27/2001 2/3/2001	vs. Toronto vs. Ottawa	W 25-14
2/10/2001 2/16/2001	vs. Washington Power	L 17-21 W 21-12
2/24/2001	@ Ottawa@ Philadelphia	L 12-17
3/10/2001	@ Columbus	W 22-19
3/17/2001	vs. Albany	W 18-13
3/25/2001	vs. Rochester	L 9-10
3/30/2001	@ Albany	W 17-14
3/31/2001	@ Rochester	L 12-19
4/7/2001	@ NY Saints	L 12-13
4/1/2001	WINI Saints	L 15-10
2002 Seaso		_
Date	Opponent	Result
11/24/2001	vs. Washington Power	W 17-15
12/1/2001	vs. Montreal	L 17-18
12/16/2001	@ NY Saints	W 16-13
1/5/2002	vs. Rochester	L 11-22
1/18/2002	@ Calgary	W 13-12
1/25/2002 1/26/2002	@ Philadelphiavs. Vancouver Ravens	L 7-8 W 17-14
2/1/2002	@ Montreal	L 7-10
2/2/2002	vs. Columbus	W 12-8
2/9/2002	vs. Albany	L 9-11
2/15/2002	@ Columbus	W 12-10
2/22/2002	vs. Philadelphia	W 19-14
2/23/2002	@ Albany	L 14-15
3/2/2002	vs. Toronto	L 7-8
3/9/2002	@ Rochester	L 7-12
3/23/2002	@ Washington Power	W 23-22
2003 Seaso	'n	
Date	Opponent	Result
1/4/2003	vs. Albany	W 11-10
1/11/2003	vs. Columbus	W 15-6
1/19/2003	@ NJ Storm	W 10-4
1/24/2003	@ Toronto	L 13-17
1/25/2003	vs. Calgary	W 23-17
2/1/2003	@ Columbus	W 19-16
2/8/2003	vs. Toronto	W 14-8
2/15/2003	@ Albany	W 16-11
2/16/2003	vs. NY Saints	W 16-10
3/7/2003	vs. Rochester	W 12-10
3/15/2003 3/21/2003	@ Philadelphia vs. Ottawa	L 12-15 W 12-9
3/22/2003		W 12-9 W 11-9
3/22/2003	@ Ottawa@ Rochester	L 9-18
4/5/2003	vs. NJ Storm	W 19-12
4/11/2003	@ Calgary	L 14-16
4/19/2003	vs. Calgary	W 16-9*
4/26/2003	@ Rochester	L 13-16*
	J	

W 15-10*\$

4/12/1996 vs. Philadelphia

BUFFALO BANDITS ALL-TIME SCHEDULE & RESULTS

2004 Season				
Date	Opponent	Result		
1/3/2004	vs. Rochester	W 12-11		
1/10/2004	vs. Philadelphia	L 13-16		
1/16/2004	@ Vancouver Ravens	L 15-16		
1/18/2004	@ Anaheim	W 16-12		
1/31/2004	@ Philadelphia	W 18-10		
2/6/2004	vs. Rochester	W 10-9		
2/13/2004	@ Toronto	W 13-9		
2/14/2004	vs. Anaheim	W 13-11		
2/21/2004	@ Philadelphia	W 12-8		
2/28/2004	@ Rochester	L 12-13		
3/5/2004	vs. Toronto	L 11-13		
3/13/2004	vs. Arizona	W 13-11		
3/20/2004	@ Rochester	L 12-13		
3/26/2004	@ Toronto	L 11-14		
3/27/2004	vs. Toronto	L 9-15		
4/4/2004	vs. Philadelphia	L 15-17		
4/17/2004	@ Rochester	W 13-9*		
4/25/2004	@ Toronto	W 19-10*		
4/23/2004 5/7/2004	@ Calgary	L 11-14*\$		
3/1/2004	@ Calgaly	L 11-14 φ		
2005 Seas				
Date	Opponent	Result		
1/7/2005	vs. Toronto	L 13-15		
1/21/2005	@ Minnesota	W 15-10		
1/22/2005	@ Colorado	L 8-11		
1/28/2005	@ Philadelphia	W 15-10		
1/29/2005	vs. Philadelphia	W 20-16		
2/11/2005	vs. Anaheim	W 20-9		
2/19/2005	@ Rochester	W 11-7		
2/25/2005	vs. Philadelphia	L 8-14		
3/4/2005	@ Toronto	W 14-12		
3/11/2005	Ø Minnesota	W 23-16		
3/18/2005	vs. Minnesota	W 13-11		
3/19/2005	@ Rochester	L 11-12		
3/26/2005	vs. Toronto	L 8-12		
4/1/2005	vs. Rochester	W 11-9		
4/9/2005	@ Calgary	W 14-9		
4/16/2005	vs. San Jose	W 13-10		
4/23/2005	vs. Rochester	L 14-19*		
2006 Seas	on			
Date	Opponent	Result		
1/13/2006	@ Toronto	W 13-11		
1/21/2006	vs. Toronto	W 13-10		
1/28/2006	@ Rochester	L 10-11		
2/10/2006	vs. Portland	W 16-6		
2/11/2006	@ Philadelphia	L 9-10		
2/11/2000	vs. Minnesota	W 14-9		
3/4/2006	vs. Minnesota	L 8-11		
3/11/2006	vs. Toronto	L 8-10		
3/18/2006	@ Rochester	W 14-13		
3/24/2006	@ Minnesota	W 14-13 W 13-11		
3/25/2006	vs. Rochester	W 18-13		
	@ San Jose	W 10-13 W 11-9		
3/31/2006 4/1/2006	0			
	@ Arizona	W 13-10		
4/8/2006	vs. Colorado	W 14-12		
4/14/2006 4/15/2006	vs. Philadelphia	W 8-7 L 11-14		
4/15/2006	@ Philadelphia vs. Minnesota	L 11-14 W 11-10*		
	vs. Rochester	W 15-10*		
4/29/2006	vs. Rochester vs. Colorado	L 9-16*\$		
5/13/2006	vs. Colorado	L 9-10 Ø		

2007 Seas	on	
Date	Opponent	Result
12/30/2006	@ Portland	L 10-11
1/12/2007	vs. NY Titans	W 16-14
1/13/2007	@ Colorado	L 10-11
1/20/2007	vs. Minnesota	W 22-13
2/2/2007	vs. Toronto	L 10-14
2/3/2007 2/11/2007	@ Toronto @ Chicago	L 8-13 W 12-11
2/17/2007	@ Philadelphia	W 12-8
2/24/2007	vs. Philadelphia	W 13-12
3/4/2007	@ Minnesota	W 16-15
3/17/2007	WY Titans	W 11-8
3/24/2007	vs. Colorado	W 19-15
3/31/2007	vs. Chicago	W 15-10
4/7/2007	vs. Arizona	W 15-5
4/13/2007 4/14/2007	vs. Rochester	L 10-14 L 8-14
4/14/2007	@ Rochester vs. Minnesota	W 14-8*
4/27/2007	@ Rochester	L 13-14*
4/21/2001		
2008 Seas		Docult
Date 1/11/2008	Opponent vs. Rochester	Result L 9-12
1/12/2008	@ Rochester	W 14-9
1/19/2008	vs. NY Titans	W 17-13
1/26/2008	@ Philadelphia	L 14-15
2/8/2008	@ Calgary	W 17-9
2/10/2008	@ NY Titans	L 9-10
2/15/2008	@ Toronto	L 8-11
2/16/2008	vs. Minnesota	W 16-14
2/24/2008 3/1/2008	@ Chicago vs. Philadelphia	W 13-8 W 21-12
3/8/2008	vs. Minnesota	W 11-7
3/22/2008	vs. Toronto	L 9-13
4/5/2008	vs. Colorado	W 12-11
4/12/2008	@ Rochester	L 6-11
4/19/2008	vs. Chicago	W 13-9
4/26/2008	vs. Portland	W 14-10
5/2/2008	vs. Philadelphia	W 14-12*
5/10/2008 5/17/2008	vs. NY Titans vs. Portland	W 19-12* W 14-13*\$
J/17/2000	vs. Fortialiu	VV 14-15 φ
2009 Seas		Decult
Date 1/3/2009	Opponent vs. Philadelphia	Result W 15-11
1/10/2009		W 8-6
1/16/2009	vs. Rochester	W 23-6
1/24/2009	@ Minnesota	W 10-9
1/29/2009	@ Edmonton	W 13-8
2/6/2009	@ Philadelphia	L 11-13
2/14/2009	vs. Toronto	W 25-10
2/20/2009	@ Toronto	W 17-16
2/28/2009	vs. Minnesota @ Rochester	L 15-16 L 14-15
3/14/2009 3/21/2009	@ Rochester vs. Portland	L 14-15 W 14-4
3/28/2009	vs. NY Titans	L 9-11
4/4/2009	@ Boston	W 15-11
4/10/2009	vs. Rochester	W 13-9
4/11/2009	@ NY Titans	L 9-12
4/18/2009	vs. Boston	L 12-13
5/2/2009	vs. Boston	W 11-8*
5/9/2009	@ NY Titans	L 3-9*

2010 Seas	on	
Date	Opponent	Result
1/9/2010	@ Rochester	L 5-10
1/16/2010	vs. Rochester	L 11-13
1/22/2010	@ Washington Stealth	L 11-13
1/23/2010	@ Edmonton	L 7-11
1/30/2010	vs. Minnesota	W 11-7
2/6/2010	vs. Toronto	L 10-14
2/13/2010	@ Philadelphia	W 13-11
2/27/2010	vs. Philadelphia	L 11-15
3/6/2010	vs. Orlando	W 12-10
3/12/2010	@ Toronto	W 11-10
3/13/2010	@ Boston	W 9-8
3/27/2010	@ Rochester	W 14-7
4/3/2010	vs. Colorado	L 11-12
4/10/2010	vs. Toronto	W 13-10
4/16/2010	@ Orlando	L 7-9
4/24/2010	vs. Boston	W 13-10
5/1/2010	@ Toronto	L 11-13*
2011 Seaso	on	
Date	Opponent	Result
1/8/2011	@ Calgary	L 9-10
1/15/2011	@ Philadelphia	W 9-6
1/22/2011	vs. Toronto	W 15-14
1/29/2011	@ Toronto	L 5-8
2/4/2011	vs. Minnesota	W 15-12
2/12/2011	@ Philadelphia	W 16-7
2/19/2011	vs. Philadelphia	L 9-10
3/5/2011	vs. Rochester	W 11-8
3/6/2011	@ Boston	W 9-8
3/12/2011	vs. Boston	W 12-10
3/27/2011	@ Minnesota	W 12-9
4/2/2011	vs. Washington Stealth	L 9-10
4/8/2011	@ Toronto	W 11-8
4/9/2011	@ Rochester	W 9-8
4/16/2011	vs. Boston	L 9-16
4/23/2011	vs. Rochester	L 9-15
4/30/2011	vs. Boston	W 11-10
5/7/2011	vs. Toronto	L 11-12*
2012 Seas	on	
Date	Opponent	Result
	-	W 14-10
1/14/2012	vs. Toronto	VV 1 1 -10
1/14/2012 1/21/2012	vs. Ioronto @ Rochester	W 12-9
1/21/2012		
	@ Rochester vs. Philadelphia	W 12-9
1/21/2012 1/27/2012 1/28/2012	@ Rochester	W 12-9 L 10-13
1/21/2012 1/27/2012 1/28/2012 2/4/2012	@ Rochestervs. Philadelphia@ Minnesota	W 12-9 L 10-13 L 11-19
1/21/2012 1/27/2012 1/28/2012 2/4/2012	@ Rochestervs. Philadelphia@ Minnesotavs. Washington Stealth	W 12-9 L 10-13 L 11-19 L 10-11
1/21/2012 1/27/2012 1/28/2012 2/4/2012 2/12/2012	 @ Rochester vs. Philadelphia @ Minnesota vs. Washington Stealth @ Philadelphia 	W 12-9 L 10-13 L 11-19 L 10-11 L 13-14
1/21/2012 1/27/2012 1/28/2012 2/4/2012 2/12/2012 3/3/2012 3/10/2012	 @ Rochester vs. Philadelphia @ Minnesota vs. Washington Stealth @ Philadelphia vs. Colorado 	W 12-9 L 10-13 L 11-19 L 10-11 L 13-14 L 13-16 L 10-13
1/21/2012 1/27/2012 1/28/2012 2/4/2012 2/12/2012 3/3/2012	 @ Rochester vs. Philadelphia @ Minnesota vs. Washington Stealth @ Philadelphia vs. Colorado @ Rochester 	W 12-9 L 10-13 L 11-19 L 10-11 L 13-14 L 13-16
1/21/2012 1/27/2012 1/28/2012 2/4/2012 2/12/2012 3/3/2012 3/10/2012 3/16/2012 3/17/2012	 @ Rochester vs. Philadelphia @ Minnesota vs. Washington Stealth @ Philadelphia vs. Colorado @ Rochester @ Toronto vs. Minnesota 	W 12-9 L 10-13 L 11-19 L 10-11 L 13-14 L 13-16 L 10-13 W 21-14
1/21/2012 1/27/2012 2/4/2012 2/4/2012 3/3/2012 3/3/2012 3/10/2012 3/16/2012 3/17/2012 3/24/2012	 @ Rochester vs. Philadelphia @ Minnesota vs. Washington Stealth @ Philadelphia vs. Colorado @ Rochester @ Toronto 	W 12-9 L 10-13 L 11-19 L 10-11 L 13-14 L 13-16 L 10-13 W 21-14 W 13-10
1/21/2012 1/27/2012 1/28/2012 2/4/2012 2/12/2012 3/3/2012 3/10/2012 3/16/2012 3/17/2012 3/24/2012 3/31/2012	 @ Rochester vs. Philadelphia @ Minnesota vs. Washington Stealth @ Philadelphia vs. Colorado @ Rochester @ Toronto vs. Minnesota @ Calgary vs. Toronto 	W 12-9 L 10-13 L 11-19 L 10-11 L 13-14 L 13-16 L 10-13 W 21-14 W 13-10 L 6-17
1/21/2012 1/27/2012 1/28/2012 2/4/2012 2/12/2012 3/3/2012 3/10/2012 3/16/2012 3/17/2012 3/24/2012 3/31/2012 4/7/2012	 @ Rochester vs. Philadelphia @ Minnesota vs. Washington Stealth @ Philadelphia vs. Colorado @ Rochester @ Toronto vs. Minnesota @ Calgary 	W 12-9 L 10-13 L 11-19 L 10-11 L 13-14 L 13-16 L 10-13 W 21-14 W 13-10 L 6-17 L 9-15
1/21/2012 1/27/2012 1/28/2012 2/4/2012 2/12/2012 3/3/2012 3/10/2012 3/16/2012	 @ Rochester vs. Philadelphia @ Minnesota vs. Washington Stealth @ Philadelphia vs. Colorado @ Rochester @ Toronto vs. Minnesota @ Calgary vs. Toronto vs. Philadelphia 	W 12-9 L 10-13 L 11-19 L 10-11 L 13-14 L 13-16 L 10-13 W 21-14 W 13-10 L 6-17 L 9-15 W 17-7
1/21/2012 1/27/2012 1/28/2012 2/4/2012 2/12/2012 3/3/2012 3/10/2012 3/16/2012 3/17/2012 3/31/2012 3/31/2012 4/7/2012 4/14/2012	 @ Rochester vs. Philadelphia @ Minnesota vs. Washington Stealth @ Philadelphia vs. Colorado @ Rochester @ Toronto vs. Minnesota @ Calgary vs. Toronto vs. Philadelphia @ Edmonton 	W 12-9 L 10-13 L 11-19 L 10-11 L 13-14 L 13-16 L 10-13 W 21-14 W 13-10 L 6-17 L 9-15 W 17-7 L 8-11

BUFFALO BANDITS ALL-TIME SCHEDULE & RESULTS

2013 Season

2013 Season				
Date	Opponent	Result		
1/11/2013	@ Philadelphia	L 8-13		
1/12/2013	vs. Minnesota	W 13-12		
1/19/2013	@ Rochester	W 14-13		
1/26/2013	vs. Philadelphia	W 14-13		
2/2/2013	vs. Toronto	L 12-14		
2/9/2013	vs. Rochester	L 7-15		
2/16/2013	@ Rochester	W 10-6		
2/28/2013	@ Toronto	W 15-13		
3/1/2013	vs. Philadelphia	L 10-11		
3/9/2013	vs. Colorado	L 6-12		
3/16/2013	@ Colorado	L 13-16		
3/23/2013	vs. Edmonton	L7-14		
3/29/2013	@ Toronto	L 11-18		
4/6/2013	@ Minnesota	L 7-21		
4/13/2013	@ Washington Stealth	W 15-10		
4/20/2013	vs. Rochester	L 9-10		
12/28/2013	vs. Philadelphia	L 13-17		
2014 50250	n .			
2014 Seaso		Result		
Date	Opponent	Result		
Date 1/10/2014	Opponent vs. Toronto	W 12-10		
Date 1/10/2014 1/12/2014	Opponent vs. Toronto @ Philadelphia	W 12-10 W 12-11		
Date 1/10/2014 1/12/2014 1/18/2014	Opponent vs. Toronto @ Philadelphia @ Colorado	W 12-10 W 12-11 W 16-9		
Date 1/10/2014 1/12/2014 1/18/2014 1/25/2014	Opponent vs. Toronto @ Philadelphia @ Colorado vs. Rochester	W 12-10 W 12-11 W 16-9 W 11-10		
Date 1/10/2014 1/12/2014 1/18/2014	Opponent vs. Toronto @ Philadelphia @ Colorado vs. Rochester vs. Toronto	W 12-10 W 12-11 W 16-9		
Date 1/10/2014 1/12/2014 1/18/2014 1/25/2014 2/1/2014	Opponent vs. Toronto @ Philadelphia @ Colorado vs. Rochester vs. Toronto @ Rochester	W 12-10 W 12-11 W 16-9 W 11-10 W 12-10		
Date 1/10/2014 1/12/2014 1/18/2014 1/25/2014 2/1/2014 2/8/2014	Opponent vs. Toronto @ Philadelphia @ Colorado vs. Rochester vs. Toronto	W 12-10 W 12-11 W 16-9 W 11-10 W 12-10 L 6-9		
Date 1/10/2014 1/12/2014 1/18/2014 1/25/2014 2/1/2014 2/8/2014 2/15/2014	Opponent vs. Toronto @ Philadelphia @ Colorado vs. Rochester vs. Toronto @ Rochester vs. Philadelphia	W 12-10 W 12-11 W 16-9 W 11-10 W 12-10 L 6-9 W 13-7 W 12-9		
Date 1/10/2014 1/12/2014 1/18/2014 1/25/2014 2/1/2014 2/8/2014 2/15/2014 3/8/2014	Opponent vs. Toronto @ Philadelphia @ Colorado vs. Rochester vs. Toronto @ Rochester vs. Philadelphia vs. Minnesota	W 12-10 W 12-11 W 16-9 W 11-10 W 12-10 L 6-9 W 13-7		
Date 1/10/2014 1/12/2014 1/18/2014 1/25/2014 2/1/2014 2/8/2014 2/15/2014 3/8/2014 3/15/2014	Opponent vs. Toronto @ Philadelphia @ Colorado vs. Rochester vs. Toronto @ Rochester vs. Philadelphia vs. Minnesota vs. Colorado	W 12-10 W 12-11 W 16-9 W 11-10 W 12-10 L 6-9 W 13-7 W 12-9 W 12-9		
Date 1/10/2014 1/12/2014 1/18/2014 1/25/2014 2/1/2014 2/8/2014 2/15/2014 3/8/2014 3/8/2014 3/15/2014	Opponent vs. Toronto @ Philadelphia @ Colorado vs. Rochester vs. Toronto @ Rochester vs. Philadelphia vs. Minnesota vs. Colorado @ Edmonton	W 12-10 W 12-11 W 16-9 W 11-10 W 12-10 L 6-9 W 13-7 W 12-9 W 12-9 W 12-9 L 5-14		
Date 1/10/2014 1/12/2014 1/18/2014 1/25/2014 2/1/2014 2/1/2014 2/15/2014 3/8/2014 3/8/2014 3/15/2014 3/21/2014 3/23/2014	Opponent vs. Toronto @ Philadelphia @ Colorado vs. Rochester vs. Toronto @ Rochester vs. Philadelphia vs. Minnesota vs. Colorado @ Edmonton @ Minnesota	W 12-10 W 12-11 W 16-9 W 11-10 U 12-10 L 6-9 W 13-7 W 12-9 W 12-9 U 12-9 L 5-14 L 9-10		
Date 1/10/2014 1/12/2014 1/18/2014 1/25/2014 2/1/2014 2/8/2014 2/15/2014 3/8/2014 3/8/2014 3/21/2014 3/21/2014 3/23/2014	Opponent vs. Toronto @ Philadelphia @ Colorado vs. Rochester vs. Toronto @ Rochester vs. Philadelphia vs. Minnesota vs. Colorado @ Edmonton @ Minnesota @ Vancouver Stealth	W 12-10 W 12-11 W 16-9 W 11-10 W 12-10 L 6-9 W 13-7 W 12-9 W 12-9 W 12-9 L 5-14 L 9-10 L 8-12		
Date 1/10/2014 1/12/2014 1/18/2014 1/25/2014 2/1/2014 2/8/2014 3/8/2014 3/15/2014 3/21/2014 3/21/2014 3/21/2014 3/22/2014	Opponent vs. Toronto @ Philadelphia @ Colorado vs. Rochester vs. Toronto @ Rochester vs. Philadelphia vs. Minnesota ws. Colorado @ Edmonton @ Minnesota @ Vancouver Stealth vs. Calgary	W 12-10 W 12-11 W 16-9 W 11-10 W 12-10 L 6-9 W 13-7 W 12-9 W 12-9 U 5-14 L 9-10 L 8-12 L 13-16		
Date 1/10/2014 1/12/2014 1/18/2014 1/25/2014 2/1/2014 2/8/2014 3/8/2014 3/15/2014 3/21/2014 3/21/2014 3/21/2014 3/29/2014 4/5/2014	Opponent vs. Toronto @ Philadelphia @ Colorado vs. Rochester vs. Toronto @ Rochester vs. Philadelphia vs. Minnesota ws. Colorado @ Edmonton @ Minnesota @ Vancouver Stealth vs. Calgary @ Minnesota	$\begin{array}{c} W \ 12\text{-}10 \\ W \ 12\text{-}11 \\ W \ 16\text{-}9 \\ W \ 11\text{-}10 \\ W \ 12\text{-}10 \\ L \ 6\text{-}9 \\ W \ 13\text{-}7 \\ W \ 12\text{-}9 \\ W \ 12\text{-}9 \\ L \ 5\text{-}14 \\ L \ 9\text{-}10 \\ L \ 8\text{-}12 \\ L \ 13\text{-}16 \\ L \ 9\text{-}10 \end{array}$		

3/15/2014	vs. Colorado
3/21/2014	@ Edmonton
3/23/2014	Ø Minnesota
3/29/2014	@ Vancouver Stealth
4/5/2014	vs. Calgary
4/12/2014	@ Minnesota
4/18/2014	
4/19/2014	@ Rochester
4/26/2014	vs. Rochester
5/3/2014	@ Toronto
5/10/2014	vs. Rochester
5/17/2014	@ Rochester
5/17/2014	
	-

L 14-16 W 15-13* W 12-8*

L 8-13*

L 1-2*m

2015 Season

Date	Opponent	Result
1/2/2015	@ NE Black Wolves	L 8-12
1/3/2015	vs. Edmonton	W 9-8
1/17/2015	@ Vancouver Stealth	W 14-13
1/23/2015	@ Toronto	L 11-13
1/30/2015	vs. Minnesota	W 15-12
1/31/2015	@ Rochester	L 11-17
2/7/2015	@ Calgary	W 15-14
2/14/2015	vs. Rochester	L 10-15
2/21/2015	@ Rochester	L 12-13
2/28/2015	vs. Colorado	W 14-11
3/13/2015	vs. Toronto	W 15-12
3/14/2015	@ Toronto	L 10-11
3/21/2015	vs. Minnesota	W 12-8
4/4/2015	vs. NE Black Wolves	L 11-12
4/11/2015	@ Minnesota	W 12-9
4/25/2015	vs. Vancouver Stealth	W 17-9
4/26/2015	@ NE Black Wolves	W 20-9
5/2/2015	vs. NE Black Wolves	W 20-10
5/8/2015	@ Rochester	L 11-14*

2016 Season

2016 Seas	on	
Date	Opponent	Result
1/9/2016	vs. Calgary	W 10-9
1/16/2016	@ Colorado	L 14-15
1/23/2016	vs. Toronto	W 12-6
1/30/2016	@ NE Black Wolves	L 11-15
2/6/2016	vs. NE Black Wolves	W 12-10
2/14/2016	@ Georgia	W 21-14
2/19/2016	@ Toronto	L 12-14 L 15-19
2/20/2016 2/26/2016	vs. Georgia @ Saskatchewan	W 19-18
3/5/2016	@ Vancouver Stealth	W 13-8
3/11/2016	vs. Rochester	W 13-10
3/25/2016	vs. Vancouver Stealth	W 17-10
4/2/2016	@ Georgia	W 18-14
4/9/2016	vs. Rochester	W 14-12
4/15/2016	@ Toronto	L 9-12
4/16/2016	vs. Toronto	W 14-8
4/23/2016	@ Rochester	W 15-13
4/30/2016	vs. NE Black Wolves	W 12-7
5/16/2016	@ NE Black Wolves	W 15-10*
5/21/2016	vs. NE Black Wolves	W 20-15*
5/28/2016 6/4/2016	vs. Saskatchewan	L 9-11*\$
6/4/2016	@ Saskatchewan	L 10-11*\$
2017 Seas	on	
Date	Opponent	Result
12/30/16	vs. Colorado	L 8-12
1/14/17	vs. Georgia	L 14-18
1/21/17	vs. Vancouver Stealth	W 21-15
1/28/17	@ NE Black Wolves	L 12-13
2/3/17	@ Toronto	L 10-18
2/17/17	vs. NE Black Wolves	L 11-14
2/19/17	@ NE Black Wolves	W 16-15 W 15-12
2/25/17 3/3/17	vs. Toronto vs. Rochester	W 13-12 W 13-9
3/4/17	@ Rochester	L 8-9
3/17/17	@ Vancouver Stealth	W 15-11
3/25/17	@ Rochester	L 11-10
4/1/17	vs. Saskatchewan	L 14-17
4/8/17	@ Calgary	L 8-13
4/14/17	@ Toronto	W 13-8
4/15/17	@ Georgia	L 16-17
4/22/17	vs. Georgia	L 7-20
4/29/17	vs. Toronto	L 15-19
2018 Seas		
Date	Opponent	Result
12/8/17	vs. Toronto	W 13-9
12/23/17	@ Rochester	L 11-21
12/30/17	@ Toronto	L 13-20
1/6/18 1/13/18	vs. Calgary	W 13-8 L 10-11
1/13/16	vs. Vancouver Stealth @ Saskatchewan	W 16-15
2/3/18	@ Rochester	W 16-13 W 16-14
2/9/18	@ NE Black Wolves	W 18-13
2/10/18	vs. Georgia	W 18-9
2/24/18	vs. Rochester	L 10-17
3/3/18	@ Colorado	L 7-8
3/16/18	vs. Saskatchewan	L 10-16
3/23/18	@ NE Black Wolves	W 20-7
3/31/18	vs. NE Black Wolves	W 14-11
4/14/18	@ Calgary	L 9-16
4/21/18	vs. Toronto	L 11-16
4/28/18	vs. Rochester	L 13-15

2019 Seaso	on	
Date	Opponent	Result
12/15/2018	@ Philadelphia	W 17-15
12/21/2018	vs. Toronto	L 12-17
12/28/2018	vs. Vancouver Warriors	W 16-10
1/5/2019	vs. Rocheseter	W 13-4
1/19/2019	vs. Philadelphia	W 14-10
1/26/2019	@ Rochester	L 13-18
1/27/2019		W 15-5
2/2/2019	vs. Colorado	W 15-12
2/9/2019	@ Georgia	W 19-9
2/16/2019	vs. Calgary	W 12-10
2/22/2019	@ Rochester	W 16-9
3/8/2019	@ Philadelphia	W 12-11
3/9/2019	vs. Georgia	L 9-14
3/16/2019	@ Saskatchewan	W 12-11
3/23/2019	vs. Toronto	W 8-6
4/5/2019	@ Toronto	L 11-12
4/20/2019	vs. NE Black Wolves	W 12-6
4/27/2019	@ San Diego	W 18-7
5/4/2019	vs. NE Black Wolves	W 13-6*
5/11/2019	vs. Toronto	W 12-8*
5/18/2019	vs. Calgary	L 7-10*\$
5/25/2019	@ Calgary	L 13-14*\$



CALGARY ROUGHNECKS TEAM INFORMATION



MIKE BOARD General Manager

NLL Team Established:

Colors:



CURT MALAWSKY Head Coach

Vice President & Governor Mike Moore General Manager: Mike Board Head Coach & Assistant General Manager: Curt Malawsky

President & CEO:



KELSEY MCCAY Communications

John Bean

DATE	AWAY	HOME	TIME ET
11/29/19	Calgary	Vancouver	10:00PM
12/21/19	Colorado	Calgary	9:30PM
12/27/19	Calgary	San Diego	10:00PM
12/28/19	Philadelphia	Calgary	9:30PM
1/18/20	Calgary	Rochester	7:00PM
1/25/20	Halifax	Calgary	9:30PM
2/8/20	New York	Calgary	9:30PM
2/22/20	Calgary	Georgia	7:00PM
2/29/20	San Diego	Calgary	9:30PM
3/8/20	Calgary	Toronto	3:00PM
3/13/20	Saskatchewan	Calgary	9:30PM
3/15/20	Calgary	New England	3:00PM
3/20/20	Calgary	Colorado	9:30PM
3/28/20	Vancouver	Calgary	9:30PM
4/3/20	Buffalo	Calgary	9:30PM
4/17/20	Saskatchewan	Calgary	9:30PM
4/18/20	Calgary	Saskatchewan	9:30PM
4/25/20	Calgary	San Diego	10:00PM

2019-20 Schedule

	2019 Season	
Date	Opponent	Result
12/15/2018	vs. Vancouver Warriors	L 13-14
12/21/2018	@ Vancouver Warriors	W 14-8
12/28/2018	vs. San Diego	W 9-5
1/6/2019	@ Colorado	W 11-8
1/12/2019	vs. NE Black Wolves	L 10-16
1/18/2019	@ San Diego	L 9-15
1/20/2019	@ Colorado	L 7-12
2/2/2019	vs. Vancouver Warriors	W 8-5
2/9/2019	@ Saskatchewan	W 17-12
2/16/2019	@ Buffalo	L 10-12
3/2/2019	@ Saskatchewan	L 9-15
3/9/2019	vs. Toronto	W 15-9
3/16/2019	vs. Colorado	L 9-11
3/23/2019	@ Rochester	W 12-9
3/30/2019	vs. San Diego	L 9-16
4/6/2019	@ Philadelphia	W 18-13
4/12/2019	vs. Georgia	W 14-13
4/20/2019	vs. Saskatchewan	W 18-8
5/6/2019	@ San Diego	W 12-11*
5/10/2019	vs. Colorado	W 8-4*
5/18/2019	@ Buffalo	W 10-7*\$
5/25/2019	vs. Buffalo	W 14-13*\$

Thead Obach & Assistant General Manager.	Ourt Malawsky
Assistant Coaches:	Bob McMahon & Rob Williams
Strength & Conditioning Coach:	Sean Hope-Ross
Goaltending Coach:	Marty O'Neill
Equipment Manager:	Chris Norton
Physical Therapist:	Neil Hergott
Athletic Therapist:	John Guenther
Equipment Manager:	Christopher Norton
Communications Coordinator:	Kelsey McCay
Phone:	
E-Mail:	kmccay@calgaryflames.com
Broadcast Partners:	B/R Live
	TEAM INFORMATION
TEAM INFORMATION	Soctiabank Saddledome/19,289
Home Arena/Seating Capacity:	2001

.....

	jary
12/21/19 Cold	orado

CALGARY ROUGHNECKS 2019 REGULAR SEASON STATISTICS

RU	NNERS																		
#	PLAYER	POS	GP	G	Α	PTS	PIM	PPG	PPA S	SHG	SHA	GWG	LB	то	FT	S	SPCT	SOG	FO
44	Dobbie, Dane	F	18	47	68	115	12	12	18	0	0	4	69	72	3	292	.161	216	0-0
17	Dickson, Curtis	F	14	35	46	81	21	7	15	2	1	1	57	60	3	221	.158	156	0-0
18	Duch, Rhys	F	18	27	47	74	2	11	15	0	0	0	66	37	2	169	.160	116	0-0
26	Taylor, Dan	F	18	23	23	46	0	1	8	0	1	1	26	31	4	99	.232	69	0-0
89	Loewen, Riley	F	18	20	26	46	4	6	6	1	0	0	50	33	1	98	.204	69	0-0
68	Pace, Tyler	F	11	17	25	42	2	4	2	1	0	1	39	18	3	85	.200	60	0-0
77	Currier, Zach	DT	18	6	16	22	16	0	1	1	1	1	199	22	34	26	.231	20	1-5
55	Wilde, Mitch	DT	17	5	11	16	16	0	3	1	1	1	75	11	11	26	.192	20	0-2
	X Martel, Ryan	F	10	5	11	16	2	0	0	0	0	0	20	23	0	42	.119	27	0-0
	X Boushy, Chris	F	8	8	6	14	2	1	0	0	0	0	20	19	1	54	.148	39	0-0
35	Del Bianco, Christian	G	18	0	12	12	0	0	1	0	2	0	27	3	0	0	.000	0	0-0
3	MacRae, Dan	D	18	3	8	11	0	0	0	1	1	0	98	11	25	7	.429	7	0-0
22	Simpson, Shane	D	10	3	7	10	8	0	1	0	0	1	38	9	5	20	.150	15	0-0
19	King, Jesse	F	2	3	6	9	0	1	0	0	0	0	8	5	2	14	.214	8	0-0
7	Burton, Tyler	D	18	2	4	6	10	0	0	0	1	0	101	17	14	8	.250	5	245-479
25	Cummings, Chad	D	18	1	5	6	26	0	0	0	0	0	74	14	12	9	.111	7	0-0
2	Callies, Reece	D	14	2	3	5	2	0	0	1	0	0	33	3	6	15	.133	12	0-2
13	Salama, Eli	D	16	1	4	5	22	0	1	1	2	0	67	7	16	9	.111	7	0-0
94	Bell, Tyson	D	11	2	2	4	17	0	0	0	0	0	72	5	6	9	.222	8	0-0
11	Harnett, Greg	D	14	1	3	4	15	0	0	1	2	0	33	4	8	3	.333	3	0-0
81	Kalinich, Anthony	D	16	1	1	2	21	0	0	0	0	0	38	8	10	3	.333	3	0-0
	X Carnegie, Mike	D	11	0	2	2	12	0	0	0	0	0	35	3	8	1	.000	1	0-0
10	Manning, Curtis	D	7	0	2	2	8	0	0	0	0	0	27	4	3	1	.000	0	0-0
	X Dickson, Carter	F	1	0	0	0	0	0	0	0	0	0	0	0	0	3	.000	2	0-0
	X Snider, Bob	D	0	0	0	0	0	0	0	0	0	0	0	0	0	0	.000	0	0-0
	X Tyrrell, Sean	F	0	0	0	0	0	0	0	0	0	0	0	0	0	0	.000	0	0-0
	TOTALS:	-	18	212	338	550	240	43	71	10	12	10	1272	422	185	1214	.175	870	246-488
GO	ALTENDERS																		
#	GOALTENDER	GP	MIN	W	L	GA	GAA	SVS	SV%										
00	Richards, Tyler	18	9:32	0	0	0	.00	61	.000										
35	Del Bianco, Christian	1810)74:44	10	8	200	11.17	716	.782										
	TOTALS:	18	-	10	8	201	11.17	722	.782										

CALGARY ROUGHNECKS 2019 PLAYOFF STATISTICS

RUI	NNERS																		
#	PLAYER	POS	GP	G	Α	PTS	PIM	PPG	PPA S	SHG S	SHA	GWG	LB	то	FT	S	SPCT	SOG	FO
44	Dobbie, Dane	F	4	12	14	26	0	5	5	0	0	0	10	17	0	72	.167	54	0-0
17	Dickson, Curtis	F	4	9	8	17	0	2	6	0	0	1	19	13	1	58	.155	38	0-0
19	King, Jesse	F	4	6	11	17	2	4	5	0	0	2	10	12	1	30	.200	20	0-0
18	Duch, Rhys	F	4	4	7	11	0	0	2	0	0	1	17	9	0	34	.118	22	0-0
89	Loewen, Riley	F	4	3	6	9	0	1	1	0	0	0	12	5	0	19	.158	14	0-0
55	Wilde, Mitch	DT	4	2	2	4	4	0	0	0	0	0	6	4	3	6	.333	4	0-0
68	Pace, Tyler	F	2	2	2	4	2	2	0	0	0	0	5	5	0	14	.143	9	0-0
35	Del Bianco, Christian	G	4	0	4	4	0	0	0	0	0	0	14	0	0	0	.000	0	0-0
2	Callies, Reece	D	4	1	2	3	0	0	0	0	0	0	5	3	3	4	.250	3	0-1
3	MacRae, Dan	D	4	1	2	3	0	0	0	0	0	0	19	1	6	2	.500	2	0-0
77	Currier, Zach	DT	4	1	2	3	6	0	1	0	0	0	40	5	8	4	.250	3	0-0
7	Burton, Tyler	D	4	2	0	2	2	0	0	0	0	0	35	6	4	3	.667	3	53-93
26	Taylor, Dan	F	4	1	1	2	0	0	0	0	0	0	4	5	0	24	.042	13	0-0
11	Harnett, Greg	D	4	0	2	2	4	0	1	0	0	0	13	1	3	0	.000	0	0-0
94	Bell, Tyson	D	4	0	2	2	10	0	0	0	0	0	18	2	4	2	.000	2	0-0
22	Simpson, Shane	D	2	0	1	1	0	0	1	0	0	0	5	0	1	6	.000	3	0-0
10	Manning, Curtis	D	4	0	0	0	0	0	0	0	0	0	14	3	4	0	.000	0	0-0
13	Salama, Eli	D	4	0	0	0	9	0	0	0	0	0	15	0	3	3	.000	2	0-0
25	Cummings, Chad	D	4	0	0	0	4	0	0	0	0	0	9	3	4	1	.000	0	0-0
81	Kalinich, Anthony	D	0	0	0	0	0	0	0	0	0	0	0	0	0	0	.000	0	0-0
	X Carnegie, Mike	D	0	0	0	0	0	0	0	0	0	0	0	0	0	0	.000	0	0-0
	TOTALS:	-	4	44	66	110	47	14	22	0	0	4	270	94	45	282	.156	192	53-94

GOAL T	END	ERS
---------------	-----	-----

#	GOALTENDER	GP	MIN	W	L	GA	GAA	SV SV%
00	Richards, Tyler	4	0:00	0	0	0	.00	0.000
35	Del Bianco, Christian	4 2	41:12	4	0	35	8.71	181 .838
	TOTALS:	4	-	4	0	35	8.75	181 .838

CALGARY ROUGHNECKS REGULAR SEASON CAREER RECORDS

Games Played Andrew McBride Jeff Shattler Mike Carnegie Dane Dobbie Kaleb Toth Curtis Dickson Dan MacRae Scott Carnegie Curtis Manning Scott Ranger	GP 198 183 182 178 160 152 145 130 129 118	Assists Dane Dobbie Jeff Shattler Kaleb Toth Curtis Dickson Shawn Evans Tracey Kelusky Lewis Ratcliff Scott Ranger Kyle Goundrey Daryl Veltman	A 448 416 354 327 289 283 251 235 187 178	Faceoff Wins Geoff Snider Tyler Burton Devan Wray Nolan Heavenor Brad MacArthur Jordan Sundher Rob Kirkby Bob Snider Todd Katanchik Rob Williams	FOW 1394 772 770 627 275 233 216 178 74 61	Penalty Minutes Andrew McBride Geoff Snider Dane Dobbie Jesse Phillips Scott Carnegie Greg Harnett Mike Carnegie Curtis Manning Jon Harnett Kaleb Toth	PIM 387 285 249 210 204 195 176 163 157 156	Goalie Minutes Mike Poulin Curtis Palidwor Frankie Scigliano Matt King Christian Del Bianc Pat Campbell Andrew Leyshon Ryan Avery Steve Dietrich	MIN 4,898 3,245 2,709 2,271 2,055 1,019 993 382 332
Scoll Manger	110	Daryr veitman	170	Garrett McIntosh	61		150	Goalie Saves	Saves
Goals	G	Points	PTS			Forced Turnovers	s FT	Mike Poulin	3014
Dane Dobbie	418	Dane Dobbie	866	Loose Balls	LB	(Official Since 201	1)	Curtis Palidwor	2117
Curtis Dickson	395	Curtis Dickson	722	Jeff Shattler	1106	Mike Carnegie	163	Frankie Scigliano	1787
Kaleb Toth	274	Jeff Shattler	684	Geoff Snider	968	Dan MacRae	163	Christian Del Bianco	1356
Jeff Shattler	268	Kaleb Toth	628	Andrew McBride	711	Scott Carnegie	113	Matt King	1351
Tracey Kelusky	256	Tracey Kelusky	539	Dan MacRae	697	Curtis Manning	112	Andrew Leyshon	601
Lewis Ratcliff	210	Lewis Ratcliff	461	Mike Carnegie	688	Jon Harnett	96	Pat Campbell	583
Scott Ranger	173	Shawn Evans	426	Kaleb Toth	661	Andrew McBride	69	Ryan Avery	244
Shawn Evans	137	Scott Ranger	408	Curtis Manning	598	Zach Currier	67	Steve Dietrich	189
Jason Wulder	108	Daryl Veltman	265	Dane Dobbie	592	Greg Harnett	63		
		Kyle Goundrey	265	Jeff Moleski	547	Geoff Snider	61	Goalie Wins	Wins
				Tracey Kelusky	537	Jeff Shattler	60	Mike Poulin	52
				Nolan Heavenor	488	Curtis Dickson	60	Curtis Palidwor Frank Scigliano	32 21



NATIONAL LACROSSE LEAGUE

2019-20 MEDIA GUIDE & RECORD BOOK

Matt King

Christian Del Bianco 17 Andrew Leyshon

18

9

CALGARY ROUGHNECKS PLAYOFF CAREER RECORDS

FOW

Games	Played
Guines	i luycu

GP

29

29

27

26

25

25

24

23

20

19

19

G

65

63

34

28

27

26

22

15

12

9

9

9

8

Andrew McBride Dane Dobbie Mike Carnegie Jeff Shattler Dan MacRae Curtis Manning Curtis Dickson Greg Harnett Mike Poulin Scott Ranger Frank Scigliano

Goals

Dane Dobbie Curtis Dickson Tracey Kelusky Scott Ranger Jeff Shattler Shawn Evans Kaleb Toth Lewis Ratcliff Daryl Veltman Wesley Berg Tyler Digby Tyler Digby Tyler Digby

Assists Dane Dobbie Jeff Shattler Curtis Dickson Shawn Evans Kaleb Toth Daryl Veltman Tracey Kelusky Scott Ranger Josh Sanderson Lewis Ratcliff **Points** Dane Dobbie Curtis Dickson Jeff Shattler Shawn Evans Tracey Kelusky Kaleb Toth Scott Ranger Daryl Veltman Lewis Ratcliff Josh Sanderson

Geoff Snider	180
Tyler Burton	116
Devan Wray	71
Nolan Heavenor	67
Brad MacArthur	43
Rob Kirkby	28
Garrett McIntosh	28
Rob Williams	16
Curtis Manning	13
Andrew Biers	8
Loose Balls	LB
Loose Balls Jeff Shattler	LB 132
Jeff Shattler	132
Jeff Shattler Geoff Snider	132 124
Jeff Shattler Geoff Snider Curtis Manning	132 124 100
Jeff Shattler Geoff Snider Curtis Manning Andrew McBride	132 124 100 96
Jeff Shattler Geoff Snider Curtis Manning Andrew McBride Mike Carnegie	132 124 100 96 96
Jeff Shattler Geoff Snider Curtis Manning Andrew McBride Mike Carnegie Dan MacRae	132 124 100 96 96 92
Jeff Shattler Geoff Snider Curtis Manning Andrew McBride Mike Carnegie Dan MacRae Dane Dobbie	132 124 100 96 96 92 80
Jeff Shattler Geoff Snider Curtis Manning Andrew McBride Mike Carnegie Dan MacRae Dane Dobbie Curtis Dickson	132 124 100 96 92 80 70

Faceoff Wins

Α

73

58

45

38

34

29

26

26

25

24

PTS

138

108

85

64

60

56

54

41

39

32

i churty minutes	
Andrew McBride	40
Dane Dobbie	34
Scott Carnegie	25
Jeff Shattler	24
Shawn Evans	24
Mike Carnegie	22
Dan MacRae	21
Greg Harnett	18
Tyson Bell	16
Curtis Dickson	15
Forced Turnovers	s FT
(Official Since 201	1)
Dan MacRae	25
Jon Harnett	17
Curtis Manning	17
Geoff Snider	14
Mike Carnegie	14
Greg Harnett	13
Curtis Dickson	12
Andrew McBride	11
Tyler Burton	11
Tyson Bell	10

Penalty Minutes

PIM

Goalie Minutes	MIN
Mike Poulin	874
Christian Del Bianco	361
Curtis Palidwor	285
Matt King	216
Frankie Scigliano	182
Steve Dietrich	114
Goalie Saves	Saves
Mike Poulin	533
Christian Del Bianco	264
Curtis Palidwor	197
Matt King	134
Frankie Scigliano	109
Goalie Wins	Wins
Mike Poulin	8
Christian Del Bianco	5
Curtis Palidwor	3
Matt King	3
Steve Dietrich	1
Frank Scigliano	1

CALGARY ROUGHNECKS SINGLE SEASON RECORDS

Goals	G	Season	Penalty Minutes	PIM	Season
Curtis Dickson	61	2016	Geoff Snider	74	2011
Curtis Dickson	54	2017	Jesse Phillips	69	2005
Dane Dobbie	51	2014	Geoff Snider	69	2013
Lewis Ratcliff	50	2007	Shawn Evans	65	2012
Curtis Dickson	48	2015	Geoff Snider	55	2012
Shawn Evans	47	2015	Jesse Phillips	53	2002
Curtis Dickson	47	2018	Greg Harnett	50	2017
Dane Dobbie	47	2019	Andrew McBride	49	2012
Tracey Kelusky	45	2005	Tyson Bell	49	2016
Curtis Dickson	44	2014	Kerry Susheski	48	2007
			Peter McFetridge	48	2012
Assists	Α	Season	Faceoffs Won	FOW	Season
Shawn Evans	83	2015	Geoff Snider	317	2014
Shawn Evans	80	2013	Geoff Snider	310	2013
Shawn Evans	79	2014	Geoff Snider	276	2012
Josh Sanderson	74	2009	Geoff Snider	256	2015
Josh Sanderson	70	2010	Tyler Burton	245	2019
Dane Dobie	68	2019	Devan Wray	239	2006
Jeff Shattler	57	2016	Tyler Burton	236	2018
Lewis Ratcliff	54	2007	Geoff Snider	235	2011
Lewis Ratcliff	54	2006	Devan Wray	215	2007
3x, last Curtis Dickson	53	2017	Jordan Sundher	172	2002
Deinte	Dta	Casaan	Course of Tamasa and	FT	C
Points	Pts 130	Season 2015	Forced Turnovers	FT	Season
Shawn Evans	130	2015	(Official since 2011)	34	2010
Dane Dobbie Shawn Evans	115	2019	Zach Currier Zach Currier		2019 2018
Curtis Dickson	107	2013		33	2018
Curtis Dickson	107	2018	Geoff Snider	27	2013
Shawn Evans	107	2017	Curtis Manning	27 26	2015
Josh Sanderson	103	2014	Mike Carnegie	26 26	2011
Lewis Ratcliff	104	2010	Scott Carnegie Scott Carnegie	26 26	2013
Josh Sanderson	104	2007	Dan MacRae	20 25	2017
Curtis Dickson	93	2009		23 24	2019
Guilis Dickson	90	2015	Mike Carnegie 3x, last Tyson Bell	24	2018
			ox, last ryson bell	20	2010
Loose Balls	LB	Season	Saves	Svs	Season
Geoff Snider	235	2013	Christian Del Bianco	716	2019
Geoff Snider	232	2012	Matt King	603	2002
Geoff Snider	209	2014	Mike Poulin	602	2014
Zach Currier	200	2018	Mike Poulin	582	2013
Zach Currier	199	2019	Frank Scigliano	575	2017
Geoff Snider	171	2011	Mike Poulin	573	2011
Jeff Shattler	141	2010	Curtis Palidwor	561	2005
Kyle Goundrey	127	2003	Curtis Palidwor	554	2006
Geoff Snider	121	2015	Christian Del Bianco	530	2018
Jeff Shattler	119	2009	Curtis Palidwor	502	2003
Taylor Wray	119	2007			

CALGARY ROUGHNECKS ALL-TIME RECORDS VS. OPPONENTS

			_			SEASC						_		LAYO				
		ROA			HOM			OVER			-ROAL			-HOMI			VERA	
Buffalo	GP 5	W 1	L 4	GP 9	W 5	L 4	GP 13	W 6	L 7	GP 2	W 1	L 1	GP 2	W 2	L 0	GP 4	W 3	L 1
Duildio	5	1	4	5	5	4	10	0	I	2	I	1	2	2	0	4	5	I
Colorado	22	8	14	25	13	12	47	21	26	6	5	1	5	5	0	11	10	1
(as Colorado)	21	8	13	25	13	12	46	21	25	6	5	1	5	5	0	11	10	1
(as Was. Power)	1	0	1	-	-	-	1	0	1									
Georgia	9	6	3	13	9	4	22	15	7									
(as Georgia)	2 7	1	1	4	3 6	1	6 16	4	2									
(as Minnesota)	1	5	2	9	0	3	10	11	5									
Halifax	8	4	4	7	4	3	15	8	7	2	0	2	1	1	0	3	1	2
(as Halifax)	Ũ					Ŭ	10	Ũ	,	-	0	-			Ũ	Ũ		-
(as Rochester '95-'19)	8	4	4	7	4	3	15	8	7	2	0	2	1	1	0	3	1	2
NE Black Wolves	6	4	2	4	3	1	10	7	3									
(as NE Black Wolves)	2	1	1	2	2	0	4	3	1									
(as Philadelphia '87-'14)	4	3	1	2	1	1	6	4	2									
Philadelphia '19	1	1	0	-	-	-	1	1	0									
San Diego	1	0	1	2	-	-	3	1	2	1	1	0		-	-	1	1	0
oun blogo		Ū	'	2	'		Ū	'	2			0						Ū
Saskatchewan	28	17	11	22	12	10	50	29	21	5	1	4	6	2	4	11	3	8
(as Saskatchewan)	8	1	7	6	2	4	14	3	11	2	0	2	1	0	1	3	0	3
(as Edmonton)	20	16	4	16	10	6	36	26	10	3	1	2	5	2	3	8	3	5
Toronto	18	6	12	18	8	10	36	14	22									
loionto	10	Ũ	12	10	Ũ	10	00											
Vancouver	27	19	8	25	12	13	52	31	21	1	1	0	3	1	2	4	2	2
(as Van. Warriors)	1	1	0	2	1	1	3	2	1									
(as Van. Stealth)	10	6	4	10	7	3	18	11	7									
(as Was.Stealth)	7	6	1	5	1	4	12	7	5	-	-	-	2	0	2	2	0	2
(as San Jose)	9	6	3	7	3	4	16	9	7	1	1	0	1	1	0	2	2	0
(as Albany)	-	-	-	1	0	1	1	0	1									
Anaheim	3	3	0	4	4	0	7	7	0									
(as Anaheim)	2	2	0	2	2	0	4	4	0									
(as NJ Storm)	1	1	0	2	2	0	3	3	0									
х ,																		
Arizona	7	3	4	7	7	0	14	10	4	-	-	-	2	0	2	2	0	2
(as Arizona)	6	3	3	5	5	0	11	8	3	-	-	-	2	0	2	2	0	2
(as Columbus)	1	0	1	2	2	0	3	2	1									
Boston				1	0	1	1	0	1									
Montreal	1	0	1	1	0	1	2	0	2									
New York Saints	2	Ő	2	1	1	0	3	1	2									
Orlando	2	2	0	-	-	-	2	2	0	-	-	-	1	1	0	1	1	0
(as Orlando)	1	1	0	-	-	-	1	1	0									
(as NY Titans)	1	1	0	-	-	-	1	1	0	-	-	-	1	1	0	1	1	0
Ottown	0	0	0	0	٨	A	A	0	A									
Ottawa Portland	2 4	2 2	0 2	2 4	1 3	1 1	4 8	3 5	1 3				1	0	1	1	0	1
Vancouver Ravens	4	2	1	4	2	2	8	5	3	-	-	-	I	U	,	I	U	I
	т	0		т	4	2	0	0	0									

CALGARY ROUGHNECKS ALL-TIME DRAFT HISTORY

Rd(overall)	Player Chosen
1(7)	Liam LeClair
1(8)	Haiden Dickson
3(40)	Nick Scott
3(46)	Landon Kells
5(76)	Cordell Hastings
6(89)	Travis Getz

2018 Entry Draft

Rd(overall)	Player Chosen
1(6)	Shane Simpson
1(12)	Eli Salama
1(13)	Reece Callies
2(23)	Adam Dickson
4(45)	Carter Dickson
5(56)	Sean Tyrrell
5(58)	Tyson Kirkness
6(69)	Chase McIntyre

2017 Entry Draft

Rd(overall)	Player Chosen
1(3)	Zach Currier
1(9)	Tyler Pace
1(11)	Ryan Martel
2(21)	Anthony Kalinich
2(22)	Cole Pickup
2(23)	Cole Shafer
3(26)	Liam Patton
5(45)	Steph Charbonneay
6(53)	Mitch McDole

2016 Entry Draft

Player Chosen
Holden Cattoni
Vaughn Harris
Matt Symes
Brody Eastwood
Keegan Rittinger
Jake Archdekin
Tony Tremblay
Austin Rockwell

2015 Entry Draft

Rd(overall)	Player Chosen
1(4)	Wesley Berg
1(7)	Reilly O'Conner
2(13)	Mitch de Snoo
2(15)	Christian Del Bianco
3(24)	Tyson Bell
3(25)	Kellen Leclaur
4(35)	Jacob Ruest
5(44)	Jordan Kancsal
6(51)	Carson Barton

2014 Entry Draft

Lory Lindy Drun		
Rd(overall)	Player Chosen	
2(16)	Tyson Roe	
4(36)	Pat Henry	
5(45)	Cam Gardner	
6(54)	Andrew Smistad	

2013 Entry Draft

Rd(overall)	Player Chosen
1(6)	Tor Reinholdt
2(10)	Karsen Leung
3(24)	Garrett McIntosh
4(34)	Peter Dubenski
5(43)	Jake Hayes
6(48)	Brendan Ranford

2012 Entry Draft

1(7)

2(11)

2(18)

5(42)

6(46)

1(7)

2(16)

3(25)

4(32)

1(3)

1(6)

1(8)

2(17)

3(27)

5(51)

6(62)

5

From	Rd(o
Six Nations Jr. A	1(6)
Coquitlam Adanacs	1(7)
Langley Thunder	2(17)
Peterborough Jr. A	4(36)
Calgary Shamrocks Jr. B	5(45)
Wheeling University	6(50)
	6(54)

From

From University of North Carolina Roch. Institute of Tech. Colorado Mesa University High Point University St. Leo University UMass Lowell

Coquitlam Adanacs Jacksonville University From Princeton University University of Denver

Langley Thunder Langley Thunde Victoria Shamrocks Drexel Univ./Langley Okotoks Raiders Barrie Lakeshores Langlev Thunder

From Johns Hopkins Six Nations Whittier College Stony Brook Coquitlam Adanacs Calgary Mountaineers Calgary Mountaineers Calgary Mountaineers

From University of Denver Georgetown University Drexel University Coquitlam Onondaga Six Nations Robert Morris University Calgary Jr. A Mountaineers Coquitlam

From Concordia Uni.Wisconsin Calgary Mountaineers Bellarmine University Marquette University

From Limestone College Bellarmine Drexel University Coquitlam Robert Morris New Westminster, BC

Plaver Chosen Rd(overall) 1(6)

Joe Resetarits Matthew Dinsdale Jackson Decker Chad Cummings Kyle Dexter Curtis Pridham Myles Dennett

2011 Entry Draft Rd(overall)

Player Chosen Travis Cornwall Greg Harnett Frankie Scigliano Barclav Hickey Darren Kinnear

2016 Dispersal Draft (BOS) Rd(overall)

Player Chosen Nick Rose Geoff McNulty Brock Armour Kevin Leveille Pass

2010 Entry Draft Rd(overall)

Player Chosen Curtis Dickson Dan MacRae Brandon Ivev Derek Hopcroft

2010 Disper

Rd(overall) 2(18) 3(28) 4(37) 5(42)

2009 Entry Draft Rd(overall)

Player Chosen Carlton Schuss Delta, BC Garrett Werschke Casey MacIntyre

2009 Dispersal Draft

Rd(overall) Player Chosen 1(11) Luke Forget 2(22) Dayne Michaud

From
University of Alabama
Conquitlam
Burnaby, Bc
Kitchener, ON
Calgary, AB
Calgary, AB
Calgary, AB

From Coquitlam Orangeville, ON New Westminster, BC Okatoks, AB Edmonton, AB

From Univ. of Delaware RIT

Orangeville, ON Bellarmine Univ.

From

Calgary, AB

Calgary, AB

Greg Hinman 3(33) 2006 Entry Draft Player Chosen Rd(overall)

2008 Entry Draft

Rd(overall)

1(6)

2(15)

2(20)

4(42

5(50)

5(55

6(68)

1(5)

1(6)

1(4)

1(10)

2(22)

3(38)

4(52)

5(66

6(80)

1(9)

2(16)

Rd(overall)

. Rd(overall)

Rd(overall)

Rd(overall)

2007 Entry Draft

2007 Dispersal Draft

Plaver Chosen

Curtis Manning

Bryan Johnson

Eric Lamothe

Tyler Pridham

Player Chosen

Player Chosen

Player Chosen

Peter McFetridge

Scott DeFransesco

Jamie Lincoln

John McClure

Kyle Morwick

Geoff Rainsford

Player Chosen

Pat Campbell

Bruce Codd

Dane Dobbie

Bruce Codd

Tom Montour

2008 Dispersal Draft (CHI)

2008 Dispersal Draft (AZ)

Cayle Ratcliff

Joe Vetere

Joel Henry

Kyle Wailes
Luke Hinton
Jordan Sealock

2005 Entry Draft		
Rd(overall)	Player Chosen	
2(18)	Callum Crawford	
2(20)	Andy Secore	
4(34)	Ryan Tasker	
4(40)	Brett Christensen	
5(51)	Andrew Krikadly	
6(63)	Paddy Corrigan	
	Rd(overall) 2(18) 2(20) 4(34) 4(40) 5(51)	

2005 Dispersal Draft Rd(overall) Player Chosen 1(7) Matt King

From Simon Fraser University UMBC Burnaby, BC Victoria, BC Bellarmine University Canisius College Calgary, AB

From Burnaby, BC Burnaby, BC Burnaby, BC Mississuaga, ON Brampton, ON Calgary, AB Victoria, BC

From Brown University Victoria, BC Calgary, AB

From Dowling College Six Nations, ON Surrey, BC Calgary, AB Calgary, AB Burnaby, BC

sal	Draft
	Player Chosen
	Kurtis Wagner
	Keith Cormwell
	Rob Smith
	Brian Spallina

CALGARY ROUGHNECKS ALL-TIME DRAFT HISTORY

2004 Entry Draft

Rd(overall)	Player Chosen	From
1(9)	Matt Morehouse	Surrey, BC
2(15)	Ryan Sharp	Whitby, ON
2(19)	Jeff Callard	Surrey, BC
5(54)	Josh Broderick	Calgary, AB
6(64)	Gary Roberts	

2004 Dispersal Draft

Rd(overall)	Player Chosen
1(10)	Pick Forfeited
(Signed Unres	tricted Free Agent Andy Ogilvie)
2(20)	Rob Williams

2003 Entry Draft

Rd(overall)	Player Chosen	From
1(2)	Taylor Wray	Duke University
3(23)	Brad McDonald	Orangeville, ON
4(34)	Jeff Moleski	Prince George, Bc
5(44)	Sterling Mitchel	Victoria, BC
6(54)	Peter Gut St.	Andrews College
7(64)	Chris Milhus	Calgary, AB
9(75)	Robert McGowen	Port Coquitlam, BC
9(98)	Trent Smalley	Delta, BC

2003 Dispersal Draft

Rd(overall)	Player Chosen
1(7)	Kyle Laverty
2(18)	Kevin Dostie

3(29)	John Tarbell

2002 Entry Draft

Rd(overall)	Player Chosen
2(14)	Andrew McBride
3(26)	John David Smithson
3(27)	Jeremy Richardson
3(33)	Jeff Frazer
4(38)	Jordan Hernandez
5(50)	Riley Kemp
6(62)	Jordan West-Prat
7(74)	Chris Wellham
8(86)	Thomas Haydon
9(98)	Trent Smalley

2001 Expansion Draft

Rd(overall)	Player Chosen
2(8)	Randy Mearns
3(11)	D'Arcy Berthiume
4(14)	Marc Landreault
5(17)	Jamie Raffan
6(24)	Jeff Shirk
7(27)	Dan Denihan
8(30)	Kevin Howard

2001 Entry Draft

Rd(overall)	Player Chosen
1(2)	Blaine Manning
3(29)	Matt King
3(34)	Shawn Cable
4(41)	Nicci Johnston
4(49)	Lewis Ratcliff
5(53)	Jimmy Quinlan
6(69)	Nick Quinn
7(81)	Greg Rennie
8(93)	Mark Miyashita
9(105)	Andrew Biers

New York Rochester From Radford University Victoria, BC Victoria, BC New Westminster, BC

From New Westminster, BC Toronto, ON Edmonton, AB Toronto, ON Port Coquitlam, BC

Victoria, BC Maple Ridge, BC Victoria, BC Delta, BC Delta, BC

From Rochester Albany Rochester Montreal Philadelphia

Coquitlam, BC New Westminster, BC Whittier College Port Cosuitlam, BC Burnaby, BC Victoria, BC

CALGARY ROUGHNECKS ALL-TIME COACHING HISTORY

Season	Coach	Won	Jular Seaso	Win Pct.	Won	Playoffs Lost	Win Pct.
2002 2003 2004 2005 2006 2007	Hall, Chris Hall, Chris Hall, Chris Hall, Chris Hall, Chris Hall, Chris Hall, Chris	4 9 10 10 9 4	12 7 6 6 7 4	.250 .563 .625 .625 .563 .500	0 3 0 0	- 1 0 1 1	.000 1.000 .000 .000
2007	Total	46	42	.523	3	3	.500
2007	Silcott, Kurt Total	1 1	0 0	1.000 1.000	- 0	- 0	.000
2007	Dowling, Jeff Total	4 4	3 3	.571 .571	0 0	1 1	.000 .000
2008 2009	Cordingley, Troy Cordingley, Troy Total	7 12 19	9 4 13	.438 .750 .594	1 3 4	1 0 1	.500 1.000 .800
2010 2011 2012	Pym, Dave Pym, Dave Pym, Dave Total	10 11 12 33	6 5 4 15	.625 .688 .750 .688	0 1 0 1	1 1 1 3	.000 .500 .000 .250
2013 2014 2015 2016 2017 2018 2019	Malawsky, Curt Malawsky, Curt Malawsky, Curt Malawsky, Curt Malawsky, Curt Malawsky, Curt Malawsky, Curt Total	9 12 7 8 8 8 8 10 62	7 6 11 10 10 10 8 62	.563 .667 .389 .444 .444 .444 .556 .500	1 4 2 1 - 1 4 13	1 3 2 2 - 1 0 9	.500 .571 .500 .333 - .500 1.000 .500
	Grand Total	165	135	.550	21	17	.553



NATIONAL LACROSSE LEAGUE

2019-20 MEDIA GUIDE & RECORD BOOK

CALGARY ROUGHNECKS ALL-TIME SCHEDULE & RESULTS

2002 Season		2005 Seas	on		2008 Seas	on	
Date Opponent	Result	Date	Opponent	Result	Date	Opponent	Result
11/24/2001 vs. Montreal	L 17-32	1/1/2005	@ Colorado	L 7-12		@ Colorado	L 9-10
11/29/2001 @ Montreal	L 16-23	1/7/2005	vs. San Jose	L 10-12		vs. San Jose	L 12-13
12/2/2001 @ Ottawa	W 17-11	1/8/2005	@ San Jose	W 14-10	1/25/2008	@ San Jose	W 16-13
12/8/2001 @ NY Saints	L 14-20	1/22/2005	vs. Arizona	W 15-14		vs. Portland	W 13-6
12/14/2001 vs. Columbus	W 20-13	1/29/2005	@ Anaheim	W 13-12	2/8/2008	vs. Buffalo	L 9-17
12/21/2001 vs. NJ Storm	W 20-11	2/4/2005	vs. Colorado	W 18-16	2/16/2008	@ Rochester	L 12-15
12/28/2001 @ NJ Storm	W 14-13	2/12/2005	@ Toronto	L 10-16	2/22/2008	•	L 9-13
12/29/2001 @ Rochester	L 13-14	2/18/2005	vs. Anaheim	W 18-15		vs. Colorado	W 12-9
1/12/2002 vs. Toronto	L 12-15	3/13/2005	@ Colorado	W 13-10	3/1/2008	@ Toronto	L 7-9
1/18/2002 vs. Buffalo	L 12-13	3/18/2005	vs. San Jose	W 15-11	3/8/2008	vs. Portland	W 15-12
1/27/2002 vs. Albany	L 7-12	3/19/2005	@ San Jose	W 11-10		vs. Colorado	L 6-11
2/2/2002 @ Washington Power		3/25/2005	@ Arizona	L 16-18	3/22/2008	@ San Jose	L 12-13
2/9/2002 vs. Ottawa	L 15-20	4/1/2005	@ Toronto	L 10-16	4/5/2008	@ Edmonton	L 9-11
2/23/2002 @ Toronto	L 13-14	4/3/2005	vs. Arizona	W 17-10	4/12/2008	0	W 18-7
3/16/2002 @ Vancouver Ravens		4/9/2005	vs. Buffalo	L 9-14	4/19/2008	vs. Toronto	W 12-11
3/23/2002 vs. Vancouver Ravens		4/17/2005	vs. Toronto	W 20-12	4/26/2008	@ Edmonton	W 12-8
		4/30/2005	vs. Arizona	L 15-19*	5/3/2008	@ Colorado	W 15-13*
2003 Season					5/10/2008	•	L 12-16*
Date Opponent	Result	2006 Seas	on				
12/28/2002 @ Ottawa	W 14-9	Date	Opponent	Result	2009 Seas	on	
1/12/2003 vs. NJ Storm	W 14-9	1/13/2006	vs. Edmonton	W 11-9	Date	Opponent	Result
1/17/2003 vs. Toronto	L 10-13	1/20/2006	vs. Minnesota	L 8-12	1/9/2009	@ San Jose	W 12-10
1/24/2003 @ Columbus	L 9-14	1/21/2006	@ Edmonton	W 12-9	1/10/2009	vs. Edmonton	W 10-9
1/25/2003 @ Buffalo	L 17-23	1/27/2006	@ Arizona	L 10-11	1/17/2009	@ Toronto	W 16-9
1/31/2003 vs. Vancouver Ravens	W 13-12	1/28/2006	@ Portland	W 12-8	1/24/2009	vs. San Jose	W 16-13
2/2/2003 @ Vancouver Ravens	W 14-11	2/5/2006	vs. Toronto	L 10-14	2/6/2009	vs. Minnesota	W 13-8
2/7/2003 vs. Columbus	W 11-7	2/17/2006	vs. Edmonton	L 11-12	2/14/2009	@ Colorado	L 12-13
2/14/2003 @ Colorado	W 14-13	2/18/2006	@ Arizona	W 13-7	2/22/2009	vs. Boston	L 10-11
2/28/2003 @ Toronto	L 6-15	3/11/2006	vs. Colorado	W 15-14	2/28/2009	@ NY Titans	W 12-10
3/2/2003 vs. NY Saints	W 12-8	3/17/2006	@ Edmonton	W 16-9	3/13/2009	@ Edmonton	W 22-10
3/22/2003 @ Philadelphia	L 13-19	3/18/2006	@ San Jose	L 13-14	3/21/2009	vs. Colorado	W 13-10
3/23/2003 @ NY Saints	L 9-10	3/25/2006	@ Toronto	W 11-9	3/27/2009	vs. Toronto	L 10-12
3/30/2003 vs. Ottawa	W 26-16	4/1/2006	vs. San Jose	W 12-10	3/28/2009	@ Minnesota	W 13-10
4/5/2003 vs. Colorado	L 11-14	4/8/2006	vs. Arizona	W 14-12	4/4/2009	vs. Rochester	W 12-9
4/11/2003 vs. Buffalo	W 16-14	4/14/2006	@ Colorado	L 8-11	4/10/2009	vs. Portland	L 9-11
4/19/2003 @ Buffalo	L 9-16*	4/15/2006	vs. Colorado	L 7-17	4/11/2009	@ Edmonton	W 14-13
		4/22/2006	@ Colorado	L 17-18*	4/17/2009	@ Portland	W 12-9
2004 Season					5/3/2009	vs. Colorado	W 15-8*
Date Opponent	Result	2007 Seas	on		5/9/2009	vs. San Jose	W 17-5*
1/9/2004 @ Vancouver Ravens	W 10-8	Date	Opponent	Result	5/15/2009	vs. NY Titans	W 12-10*\$
1/16/2004 @ Toronto	L 12-18		vs. San Jose	L 16-17			
1/25/2004 vs. Vancouver Ravens		1/13/2007	@ Edmonton	W 13-12	2010 Seas	on	
1/30/2004 @ Colorado	W 14-13	1/20/2007		W 17-13	Date	Opponent	Result
1/31/2004 vs. Arizona	W 15-6		vs. Minnesota	W 15-14		vs. Minnesota	W 12-7
2/9/2004 @ Anaheim	W 14-13		@ San Jose	W 15-11		@ Minnesota	L 10-12
2/14/2004 vs. Colorado	L 12-13		vs. Philadelphia	L 7-10		vs. Washington Stealth	
2/20/2004 vs. San Jose	L 12-19	2/18/2007	@ Colorado	L 12-15	1/30/2010	0	L 11-14
2/27/2004 vs. Vancouver Ravens		2/23/2007		L 9-12	2/5/2010	vs. Edmonton	W 13-8
2/29/2004 @ Arizona	W 14-4	2/24/2007	-	W 17-13		vs. Toronto	W 10-8
3/13/2004 @ San Jose	W 17-14	3/16/2007	@ Arizona	L 10-14	2/19/2010		W 13-9
3/21/2004 vs. Colorado	L 8-11	3/24/2007		W 14-12	3/6/2010	vs. Philadelphia	W 15-7
3/28/2004 @ Vancouver Ravens	W 19-12	3/30/2007	@ Portland	L 12-13		vs. Washington Stealth	
4/2/2004 vs. Toronto	W 11-10	3/31/2007	vs. Portland	W 21-11	3/20/2010	@ Orlando	W 13-6
4/3/2004 @ San Jose	L 13-14	4/6/2007	vs. Edmonton	L 12-13		vs. Minnesota	L 13-17
4/9/2004 vs. Anaheim	W 19-11	4/13/2007	@ Arizona	W 12-11	4/2/2010	@ Toronto	L 8-9
4/18/2004 @ San Jose	W 15-14*	4/14/2007	@ Edmonton	W 17-11	4/3/2010	@ Rochester	W 11-9
4/24/2004 @ Colorado	W 13-11*	4/21/2007	vs. Arizona	L 9-13*		vs. Colorado	W 12-11
5/7/2004 vs. Buffalo	W 14-11*\$				4/16/2010	@ Edmonton	W 15-14
					4/23/2010	@ Colorado	W 11-10
					5/1/2010	vs. Edmonton	L 7-11*

CALGARY ROUGHNECKS ALL-TIME SCHEDULE & RESULTS 2014 Season

2011 Seaso	n	
Date 1/8/2011 1/9/2011 1/15/2011 1/22/2011 1/28/2011 1/29/2011 2/20/2011 3/13/2011 3/13/2011 3/12/2011 4/1/2011 4/12/2011 4/15/2011 4/30/2011 5/7/2011	Opponent vs. Buffalo @ Washington Stealth vs. Colorado vs. Washington Stealth @ Edmonton ws. Edmonton @ Philadelphia @ Washington Stealth vs. Edmonton vs. Toronto vs. Minnesota ws. Colorado ws. Colorado vs. Colorado vs. Washington Stealth	Result W 10-9 W 13-11 L 7-8 L 14-19 W 15-11 W 12-11 W 12-11 W 12-11 W 13-7 W 17-13 W 17-13 W 17-13 W 19-14 W 14-19 W 15-12 L 8-13 W 14-13 L 7-11 W 10-6* L 8-10*
2012 Seaso	on	
Date 1/8/2012 1/14/2012 1/14/2012 1/21/2012 2/10/2012 2/10/2012 2/18/2012 3/3/2012 3/3/2012 3/3/2012 3/30/2012 3/30/2012 3/31/2012 4/6/2012 4/21/2012 5/5/2012	Opponent @ Toronto @ Washington Stealth vs. Colorado vs. Toronto @ Washington Stealth vs. Edmonton @ Colorado vs. Minnesota @ Edmonton vs. Buffalo @ Minnesota vs. Washington Stealth vs. Rochester @ Rochester @ Edmonton vs. Edmonton vs. Edmonton	Result W 12-9 W 13-10 L 12-13 L 13-14 W 12-11 W 12-8 W 21-10 L 11-15 W 13-10 W 16-9 W 17-6 W 15-10 W 15-10 W 13-11 W 15-14 L 12-14 W 9-6 L 11-19*
2013 Seaso	on	
Date 1/12/2013 1/19/2013 1/25/2013 2/2/2013 2/9/2013 2/15/2013 2/15/2013 2/15/2013 3/2/2013 3/2/2013 3/2/2013 3/30/2013 4/6/2013 4/13/2013 4/27/2013 5/4/2013	Opponent vs. Toronto vs. Colorado @ Colorado @ Philadelphia @ Edmonton vs. Edmonton @ Toronto @ Minnesota @ Washington Stealth vs. Edmonton vs. Colorado @ Washington Stealth vs. Rochester @ Edmonton vs. Colorado vs. Colorado vs. Colorado vs. Washington Stealth	Result L 11-13 L 12-13 W 19-12 W 16-8 W 9-8 L 12-17 W 17-16 L 14-16 L 13-18 W 19-15 W 12-11 W 13-11 L 11-12 L 14-15 W 12-11 W 12-11 W 12-11 W 12-11 W 12-11 W 12-11 W 12-11

2014 Seas	on	
2014 Sease Date 1/3/2014 1/10/2014 1/17/2014 1/17/2014 1/17/2014 1/15/2014 2/8/2014 2/8/2014 2/15/2014 2/15/2014 3/1/2014 3/21/2014 3/21/2014 4/2/2014 4/12/2014 4/12/2014 4/12/2014 5/3/2014 5/16/2014 5/24/2014	Opponent @ Toronto vs. Colorado @ Edmonton vs. Vancouver Stealth vs. Colorado @ Minnesota vs. Vancouver Stealth vs. Rochester vs. Toronto @ Colorado vs. Edmonton @ Vancouver Stealth vs. Minnesota @ Philadelphia @ Buffalo vs. Edmonton @ Edmonton @ Vancouver Stealth vs. Colorado vs. Edmonton @ Edmonton @ Edmonton @ Edmonton @ Edmonton @ Edmonton @ Edmonton @ Edmonton Ws. Rochester @ Rochester	$\begin{array}{c} \textbf{Result} \\ L \ 11-16 \\ W \ 13-11 \\ L \ 8-15 \\ W \ 15-12 \\ L \ 13-14 \\ W \ 15-13 \\ W \ 20-9 \\ W \ 11-10 \\ W \ 19-13 \\ L \ 9-10 \\ L \ 7-15 \\ W \ 19-13 \\ L \ 9-10 \\ L \ 7-15 \\ W \ 13-8 \\ W \ 15-11 \\ W \ 13-9 \\ W \ 16-13 \\ L \ 11-15 \\ W \ 14-13 \\ W \ 14-13 \\ W \ 14-13 \\ W \ 14-13 \\ W \ 16-15^* \\ W \ 12-11^* \\ L \ 13-15^* \\ W \ 2-1^*m \\ W \ 10-7^*\$ \\ L \ 10-16^*\$ \end{array}$
5/31/2014	@ Rochester	L 2-3*\$m
2015 Sease	-	L Z-Ə ƏIII
Date 1/3/2015 1/10/2015 1/24/2015 1/24/2015 2/7/2015 2/21/2015 2/21/2015 2/28/2015 3/28/2015 3/24/2015 3/24/2015 3/28/2015 4/3/2015 4/3/2015 4/10/2015 5/2/2015 5/23/2015 5/23/2015 5/23/2015	Opponent vs. Vancouver Stealth @ Colorado vs. Edmonton @ Toronto vs. Buffalo @ Vancouver Stealth vs. Vancouver Stealth @ Rochester @ Edmonton vs. Rochester vs. NE Black Wolves vs. Toronto @ Colorado vs. Colorado vs. Edmonton @ Edmonton @ Minnesota @ Vancouver Stealth @ Colorado @ Edmonton ws. Edmonton vs. Edmonton vs. Edmonton vs. Edmonton vs. Edmonton vs. Edmonton vs. Edmonton vs. Edmonton	$\begin{array}{c} \textbf{Result} \\ L 14-18 \\ L 16-17 \\ L 8-16 \\ L 11-12 \\ L 14-15 \\ L 9-13 \\ W 16-13 \\ L 11-12 \\ W 12-11 \\ L 7-13 \\ W 20-9 \\ L 10-12 \\ L 8-9 \\ W 14-9 \\ W 9-8 \\ L 9-11 \\ W 10-6 \\ W 14-13 \\ W 11-6^* \\ L 8-10^* \\ W 12-9^* \\ L 1-4^*m \end{array}$

2016 Seas		Desult
Date 1/2/2016	Opponent vs. Saskatchewan	Result L 8-10
1/9/2016	@ Buffalo	L 9-10
1/15/2016	@ NE Black Wolves	W 9-8
1/30/2016	vs. Vancouver Stealth	W 15-13
2/5/2016	@ Saskatchewan	L 12-19
2/6/2016	vs. Georgia	W 12-11
2/13/2016	vs. Colorado	L 8-13
2/20/2016	@ Vancouver Stealth	L 13-14
2/28/2016	vs. Saskatchewan	L 11-12
3/5/2016	vs. Rochester	L 8-9
3/11/2016 3/19/2016	@ Toronto vs. Colorado	W 15-10 W 13-9
3/25/2016	@ Georgia	W 15-9 W 16-12
3/26/2016	@ Colorado	L 12-13
4/2/2016	@ Saskatchewan	L 9-11
4/9/2016	vs. Vancouver Stealth	W 16-12
4/16/2016	@ Vancouver Stealth	L 12-13
4/30/2016	vs. Toronto	W 18-17
5/7/2016	@ Colorado	W 11-10*
5/14/2016	vs. Saskatchewan	L 10-16*
5/21/2016	@ Saskatchewan	L 9-12*
2017 Seas	on	
Date	Opponent	Result
1/6/17	vs. Vancouver Stealth	L 11-12
1/14/17	@ Vancouver Stealth	W 14-10
1/20/17	@ Colorado	W 14-12
1/28/17	vs. Colorado	L 8-12
2/4/17	vs. Saskatchewan	L 11-15 L 7-11
2/12/17 2/18/17	vs. Toronto vs. Vancouver Stealth	L 10-13
2/25/17	@ Saskatchewan	L 11-12
3/3/17	@ Colorado	L 9-18
3/4/17	vs. Georgia	W 18-11
3/11/17	@ Toronto	L 10-16
3/17/17	@ Georgia	L 8-17
3/24/17	@ Saskatchewan	L 10-13
3/25/17	vs. NE Black Wolves	W 18-13
4/1/17	@ Rochester	W 11-9
4/8/17 4/15/17	vs. Buffalo @ Vancouver Stealth	W 13-8 L 11-15
4/29/17	vs. Saskatchewan	W 14-7
Date	2018 Seaso Opponent	n Result
12/9/17	@ Rochester	L 6-17
12/15/17	vs. Vancouver Stealth	W 15-12
12/29/17	vs. Colorado	L 7-11
1/6/18	@ Buffalo	L 8-13
1/13/18	vs. Georgia	L 12-15
1/27/18	vs. Saskatchewan	L 12-13
2/3/18	@ Toronto	W 16-8
2/10/18	vs. Colorado	W 13-9
2/16/18 2/24/18	vs. Vancouver Stealth	W 20-12 L 6-10
3/10/18	@ Saskatchewan @ Colorado	L 7-8
3/17/18	vs. Rochester	W 14-13
3/24/18	vs. Toronto	L 14-17
3/31/18	@ Vancouver Stealth	W 13-9
4/8/18	@ NE Black Wolves	L 12-13
4/14/18	vs. Buffalo	W 16-9
4/21/18	@ Vancouver Stealth	W 26-11
4/28/18	@ Saskatchewan	L 10-11
5/5/18 5/13/18	@ Colorado @ Saskatobowan	W 15-12'
5/13/18	@ Saskatchewan	L 13-15*

CALGARY ROUGHNECKS ALL-TIME SCHEDULE & RESULTS

2019 Season

2010 00000	///	
Date	Opponent	Result
12/15/2018	vs. Vancouver Warriors	L 13-14
12/21/2018	@ Vancouver Warriors	W 14-8
12/28/2018	vs. San Diego	W 9-5
1/6/2019	@ Colorado	W 11-8
1/12/2019	vs. NE Black Wolves	L 10-16
1/18/2019	@ San Diego	L 9-15
1/20/2019	@ Colorado	L 7-12
2/2/2019	vs. Vancouver Warriors	W 8-5
2/9/2019	@ Saskatchewan	W 17-12
2/16/2019	@ Buffalo	L 10-12
3/2/2019	@ Saskatchewan	L 9-15
3/9/2019	vs. Toronto	W 15-9
3/16/2019	vs. Colorado	L 9-11
3/23/2019	@ Rochester	W 12-9
3/30/2019	vs. San Diego	L 9-16
4/6/2019	@ Philadelphia	W 18-13
4/12/2019	vs. Georgia	W 14-13
4/20/2019	vs. Saskatchewan	W 18-8
5/6/2019	@ San Diego	W 12-11*
5/10/2019	vs. Colorado	W 8-4*
5/18/2019	@ Buffalo	W 10-7*\$
5/25/2019	vs. Buffalo	W 14-13*\$




NATIONAL LACROSSE LEAGUE

2019-20 MEDIA GUIDE & RECORD BOOK



COLORADO MAMMOTH TEAM INFORMATION



PAT COYLE Head Coach & General Manager



BRAD SELF Assistant General Manager & Alternate Governor



ADAM BOETTGER Director, Business Operations

TEAM INFORMATION

Owner:	E. Stanley Kroenke
COO & EVP of KSE & Governor:	Matt Hutchings
General Manager & Head Coachr:	Pat Coyle
Assistant General Manager & Alternate Governor:	Brad Self
Director of Business Operations:	Adam Boettger
Team Operations Manager:	Cody Moll
Head Coach:	Pat Coyle
Assistant Coaches: And	drew McBride & Shawn Williams
Head of Sport Performance:	Joel Raether
Athletic Trainer:	Scott Long
Broadcast Partner:	Altitude Sports

TEAM INFORMATION

Home Arena/Seating Capacity:	Pepsi Center/17,809
NLL Team Established:	1986 (Relocated from Washington in 2002)
Colors:	Burgundy, Black, Silver and White

2019-20 Schedule

DATE	AWAY	HOME	TIME ET
11/29/19	Saskatchewan	Colorado	9:30PM
12/21/19	Colorado	Calgary	9:30PM
12/28/19	Colorado	Georgia	7:00PM
1/4/20	Vancouver	Colorado	9:30PM
1/11/20	Colorado	Halifax	6:00PM
1/17/20	Colorado	Vancouver	10:00PM
1/18/20	Colorado	Saskatchewan	8:30PM
1/25/20	Buffalo	Colorado	9:30PM
2/1/20	Colorado	San Diego	10:00PM
2/8/20	Colorado	Saskatchewan	8:30PM
2/15/20	San Diego	Colorado	9:30PM
2/29/20	Philadelphia	Colorado	9:30PM
3/8/20	Rochester	Colorado	7:00PM
3/20/20	Calgary	Colorado	9:30PM
3/27/20	Colorado	Toronto	7:30PM
3/28/20	Colorado	New York	7:30PM
4/4/20	New England	Colorado	9:30PM
4/17/20	Vancouver	Colorado	9:30PM

	2019 Season	
Date	Opponent	Result
12/22/2018	vs. San Diego	L 12-17
1/6/2019	vs. Calgary	L 8-11
1/12/2019	vs. Toronto	L 10-11
1/20/2019	vs. Calgary	W 12-7
1/26/2019	@ Vancouver Warriors	L 10-11
2/2/2019	@ Buffalo	L 12-15
2/9/2019	@ Philadelphia	W 12-10
2/16/2019	vs. Georgia	W 10-8
2/22/2019	@ Saskatchewan	L 7-9
3/3/2019	@ NE Black Wolves	L 11-17
3/9/2019	vs. San Diego	L 10-13
3/16/2019	@ Calgary	W 11-9
3/22/2019	@ Vancouver Warriors	W 11-7
3/23/2019	vs. Vancouver Warriors	W 14-4
4/6/2019	vs. Saskatchewan	L 7-9
4/12/2019	vs. Rochester	L 9-10
4/19/2019	@ San Diego	L 7-12
4/27/2019	@ Saskatchewan	L 8-13
5/3/2019	@ Saskatchewan	W 11-10*
5/10/2019	@ Calgary	L 4-8*

COLORADO MAMMOTH 2019 REGULAR SEASON STATISTICS

RUNNERS

#	PLAYER	POS	GP	G	Α	PTS	PIM	PPG	PPA S	HG S	SHA	GWG	LB	то	FT	S	SPCT	SOG	FO
51	McLaughlin, Eli	F	16	35	41	76	8	8	10	0	0	4	58	60	9	208	.168	134	0-0
16	Lee, Ryan	F	18	27	32	59	4	0	3	3	0	0	72	47	3	161	.168	112	0-0
20	Ruest, Jacob	F	18	14	39	53	6	1	2	0	1	0	97	34	2	155	.090	109	0-0
67	Killen, Kyle	F	15	28	21	49	2	10	3	0	0	0	35	22	2	175	.160	110	0-0
	X Benesch, Ryan	F	10	17	30	47	2	4	14	0	0	0	55	31	1	125	.136	89	0-0
26	Vitarelli, Cory	F	6	8	6	14	0	1	2	0	0	0	19	4	3	58	.138	45	0-0
17	Wardle, Chris	F	18	14	19	33	2	2	4	0	1	0	46	27	9	91	.154	52	0-0
35	Noble, Jeremy	F	11	5	26	31	13	1	7	0	0	0	36	21	5	95	.053	66	0-0
71	Wittig, Jeff	F	8	8	13	21	4	0	2	0	0	1	16	10	1	51	.157	38	0-0
82	Cupido, Joey	Т	18	3	14	17	4	0	0	0	0	0	98	13	33	20	.150	18	0-0
11	Stuart, Taylor	D	18	5	10	15	6	1	2	0	0	1	99	15	20	23	.217	17	0-0
37	Coates, Dan	D	18	1	10	11	10	0	0	0	0	0	68	12	18	15	.067	11	41-91
45	Ward, Dillon	G	17	0	9	9	0	0	0	0	2	0	16	0	0	2	.000	0	0-0
25	Self, Brad	Т	6	4	3	7	0	1	0	0	0	0	23	9	2	23	.174	17	0-0
	X Keogh, Stephen	F	4	3	3	6	0	1	0	0	0	0	8	2	0	37	.081	23	0-0
18	Hope, Robert	D	18	1	4	5	16	0	0	0	0	0	138	12	13	5	.200	5	0-0
23	Gilles, Jordan	D	18	3	1	4	2	0	0	0	0	0	78	11	12	23	.130	17	0-0
	X Adams, Brent	D	5	3	1	4	0	0	0	1	0	0	19	6	0	13	.231	9	0-0
3	Edwards, Tim	D	18	0	4	4	2	0	0	0	0	0	76	8	21	8	.000	6	189-353
4	Sullivan, Josh	D	12	1	1	2	2	0	0	0	0	0	28	1	8	2	.500	2	0-0
94	Garritano, Julian	D	8	1	0	1	0	0	0	0	0	0	19	3	8	3	.333	2	0-0
86	Lintz, John	D	18	0	1	1	10	0	0	0	0	0	43	5	13	1	.000	0	0-0
	X Llord, Ian	D	6	0	1	1	4	0	0	0	0	0	21	0	3	1	.000	1	0-0
27	Carnegie, Scott	D	18	0	0	0	25	0	0	0	0	0	50	11	15	3	.000	1	0-0
39	Fryer, Steve	G	5	0	0	0	0	0	0	0	0	0	4	0	0	0	.000	0	0-0
54	Lee, Steven	D	1	0	0	0	0	0	0	0	0	0	1	0	1	1	.000	1	1-2
7	St. John, John	F	0	0	0	0	0	0	0	0	0	0	0	0	0	0	.000	0	0-0
	X Kelly, Rowan	D	0	0	0	0	0	0	0	0	0	0	0	0	0	0	.000	0	0-0
	X MacGrotty, Matt	D	0	0	0	0	0	0	0	0	0	0	0	0	0	0	.000	0	0-0
	TOTALS:	-	18	181	289	470	142	30	52	4	5	6	1223	390	209	1299	.139	885	231-446

GOALTENDERS

#	GOALTENDER	GP MIN	W	L	GA	GAA	SV SV%
39	Fryer, Steve	18119:52	1	1	13	6.51	78 .857
45	Ward, Dillon	18963:01	5	11	174	10.84	599 .775
	TOTALS:	18 -	6	12	193	10.72	677 .778

COLORADO MAMMOTH 2019 PLAYOFF STATISTICS

RUNNERS

#	PLAYER	POS	GP	G	Α	PTS	PIM	PPG F	PPA S	HG S	SHA	GWG	LB	то	FT	S	SPCTS	SOG	FO
16	Lee, Ryan	F	2	5	3	8	0	1	0	0	0	0	4	2	1	26	.192	18	0-0
51	McLaughlin, Eli	F	2	3	5	8	0	0	1	0	0	0	2	8	0	29	.103	22	0-0
20	Ruest, Jacob	F	2	3	2	5	0	0	0	0	0	0	9	8	0	15	.200	10	0-0
17	Wardle, Chris	F	2	1	4	5	2	0	0	0	0	0	2	1	0	7	.143	4	0-0
26	Vitarelli, Cory	F	2	1	2	3	4	0	0	0	0	0	3	8	0	9	.111	7	0-0
82	Cupido, Joey	Т	2	1	1	2	0	0	0	0	0	1	13	0	2	6	.167	6	0-0
11	Stuart, Taylor	D	2	0	2	2	0	0	0	0	0	0	3	0	0	2	.000	0	0-0
35	Noble, Jeremy	F	2	1	0	1	0	0	0	0	0	0	1	5	0	15	.067	11	0-0
3	Edwards, Tim	D	2	0	1	1	0	0	0	0	0	0	7	1	1	0	.000	0	16-37
18	Hope, Robert	D	2	0	1	1	0	0	0	0	0	0	14	1	1	0	.000	0	0-0
23	Gilles, Jordan	D	2	0	0	0	0	0	0	0	0	0	2	1	2	0	.000	0	0-0
25	Self, Brad	Т	2	0	0	0	0	0	0	0	0	0	8	0	2	1	.000	1	0-0
27	Carnegie, Scott	D	2	0	0	0	17	0	0	0	0	0	7	0	2	0	.000	0	0-0
29	Llord, lan	D	2	0	0	0	4	0	0	0	0	0	3	2	0	0	.000	0	0-0
37	Coates, Dan	D	2	0	0	0	2	0	0	0	0	0	9	3	2	3	.000	2	1-4
45	Ward, Dillon	G	2	0	0	0	0	0	0	0	0	0	3	1	0	0	.000	0	0-0
67	Killen, Kyle	F	2	0	0	0	2	0	0	0	0	0	4	4	0	15	.000	11	0-0
86	Lintz, John	D	2	0	0	0	2	0	0	0	0	0	5	1	0	0	.000	0	0-0
4	Sullivan, Josh	D	0	0	0	0	0	0	0	0	0	0	0	0	0	0	.000	0	0-0
39	Fryer, Steve	G	0	0	0	0	0	0	0	0	0	0	0	0	0	0	.000	0	0-0
71	Wittig, Jeff	F	0	0	0	0	0	0	0	0	0	0	0	0	0	0	.000	0	0-0
94	Garritano, Julian	D	0	0	0	0	0	0	0	0	0	0	0	0	0	0	.000	0	0-0
	X St. John, John	F	0	0	0	0	0	0	0	0	0	0	0	0	0	0	.000	0	0-0
	X Lee, Steven	D	0	0	0	0	0	0	0	0	0	0	0	0	0	0	.000	0	0-0
	TOTALS:	-	2	15	21	36	37	1	1	0	0	1	99	46	13	128	.117	92	17-41

GO	ALTENDERS							
#	GOALTENDER	GP	MIN	W	L	GA	GAA	SV SV%
39	Fryer, Steve	2	0:00	0	0	0	.00	0.000
45	Ward, Dillon	2 1	24:04	1	1	18	8.70	90.833
	TOTALS:	2	-	1	1	18	9.00	90.833

COLORADO MAMMOTH REGULAR SEASON CAREER RECORDS

Games Played	GP	Assists	А	Faceoff Wins	FOW	Penalty Minutes	PIM	Goalie Minutes	MIN
John Gallant	196	Gavin Prout	459	Jamie Hanford	1301	Brian Reese	298	Dillon Ward	5325
Brian Langtry	132	Gary Gait	335	Paul Cantabene	765	John Gallant	283	Gee Nash	3842
Gavin Prout	127	John Grant	317	Bob Snider	473	Gavin Prout	209	Chris Levis	3293
Joey Cupido	121	Brian Langtry	273	Dan Coates	456	Nick Carlson	197	Erik Miller	1486
Nick Carlson	118	Adam Jones	180	Tim Edwards	413	Rich Catton	171	Devin Dalep	1303
Dan Coates	116	Jeremy Noble	173	Rodney Tapp	365	Paul Cantabene	171	Andrew Leyshon	1124
Gary Gait	113	Paul Cantabene	157	Ilija Gajic	268	Hugh Donovan	168	Derek Collins	1045
Josh Sims	112	Dan Carey	147	Matt Leveque	236	Dave Stilley	149	Alex Buque	768
Tom Ethington	104	Eli McLaughlin	146	Fred Haas	206	Jay Jalbert	147	Chris Sanderson	663
Dillon Ward	104	Jamie Shewchuk	145	Brad Richardson	167	Ilija Gajic	141	Tye Belanger	619
		Callum Crawford	145						
Goals	G			Loose Balls	LB	Forced Turnovers	FT	Goalie Saves	Saves
Gary Gait	387	Points	PTS	John Gallant	891	(Official Since 2011)		Dillon Ward	3526
John Gran t	235	Gary Gait	722	Josh Sims	770	Joey Cupido	171	Gee Nash	2438
Brian Langtry	230	Gavin Prout	664	Joey Cupido	705	Dan Coates	134	Chris Levis	2069
Gavin Prout	205	John Grant	552	Paul Cantabene	683	Robert Hope	124	Erik Miller	947
Adan Jones	194	Brian Langtry	503	Gary Gait	655	Cameron Holding	119	Devin Dalep	900
Eli McLaughlin	129	Adam Jones	374	Gavin Prout	647	Creighton Reid	88	Andrew Leyshon	677
Matt Shearer	115	Eli McLaughlin	275	Cameron Holding	639	Greg Downing	80	Derek Collins	666
Jamie Shewchuk	112	Jamie Shewchuk	257	Robert Hope	611	Ilija Gajic	79	Alex Bugue	489
Paul Gait	111	Jeremy Noble	251	Brian Langtry	604	Jordan Gilles	65	J.J. Pearl	399
Del Halladay	96	Paul Cantabene	245	Ilija Gajic	512	Adam Jones	61	Chris Sanderson	388
,		Dan Carey	236			Taylor Stuart	53		
		,						Goalie Wins	Wins

Win
45
42
26
14
14
9
8
7
7
7

COLORADO MAMMOTH PLAYOFF CAREER RECORDS

Games Played John Gallant Josh Sims Gary Gait	GP 13 12 11	Assists Gavin Prout Gary Gait John Grant	A 33 29 16	Faceoff Wins Jamie Hanford Paul Cantabene Dan Coates	FOW 133 65 45	Penalty Minutes Dave Stilley Nick Carlson Brian Reese	PIM 32 20 18	Goalie Minutes Dillon Ward Gee Nash Erik Miller	MIN 516 379 205
Brian Langtry	11	Brian Langtry	14	Tim Edwards	45 35	Scott Carnegie	17	Chris Levis	176
Gavin Prout	10	Paul Cantabene	13	Ilija Gajic	22	Jamie Hanford	15	Devin Dalep	135
Dan Coates	10	Jay Jalbert13		Werner Krueger	21	Bryce Sweeting	15	Derek Collins	117
Joey Cupido	10	Callum Crawford	12	Fred Haas	16	John Gallant	14		
Nick Carlson	9	Nick Carlson	11	Bob Snider	14	Tony Millon	14	Goalie Saves	Saves
Dillon Ward	9	Eli McLaughlin	10	Rodney Tapp	13	Paul Cantabene	12	Dillon Ward	346
Eight players with	8	Chris Wardle	10	Jim Moss	9	Eric Gervais	12	Gee Nash Erik Miller	231 132
Goals	G	Points	PTS	Loose Balls	LB	Forced Turnovers	FT	Devin Dalep	112
Gary Gait	28	Gary Gait	57	Josh Sims	94	(Official Since 2011)		Chris Levis	108
Brian Langtry	27	Gavin Prout	51	Gary Gait	71	Dan Coates	13		
Gavin Prout	18	Brian Langtry	41	John Gallant	62	Joey Cupido	12	Goalie Wins	Wins
Adam Jones	16	John Grant	29	Paul Cantabene	57	Robert Hope	12	Dillon Ward	2
Jeremy Noble	15	Josh Sims	22	Gavin Prout	56	Cameron Holding	8	Gee Nash	2
Josh Sims	14	Eli McLaughlin	22	Joey Cupido	56	Creighton Reid	7	Erik Miller	1
John Grant	13	Jeremy Noble	21	Brad Self	49	Brad Self	6	Derek Collins	1
Eli McLaughlin	12	Paul Cantabene	19	Cameron Holding	48	Scott Carnegie	5	Devin Dalep	1
Del Halladay	8	Jay Jalbert	17	Brian Langtry	47	Greg Downing	4	Chris Levis	1
Zack Greer	8	Adam Jones	17	Erik Miller Robert Hope	40 40	Five players with	3		



NATIONAL LACROSSE LEAGUE

37

2019-20 MEDIA GUIDE & RECORD BOOK

COLORADO MAMMOTH SINGLE SEASON RECORDS

Goals Gary Gait Gary Gait Paul Gait Adam Jones Gary Gait Gary Gait John Grant Gary Gait John Grant	G 61 57 55 54 51 50 50 43 43	Season 2003 1998 2004 2002 2015 1999 2002 2012 2001 2001 2013	Penalty Minutes Brian Reese Dave Stilley Jay Jalbert Mac Allen Rich Catton Hugh Donovan John Gallant Chet Koneczny John Gallant Three tied with	PIM 98 64 55 55 55 54 54 54 53 52	Season 2002 2006 2011 2008 2002 2003 2013 2002
Assists Callum Crawford Gavin Prout John Grant Gavin Prout Gary Gait Callum Crawford Gavin Prout Paul Gait Gavin Prout Four players with	A 83 67 66 64 62 62 61 60 59 57	Season 2016 2008 2012 2006 2002 2017 2012 2002 2007	Faceoffs Won Jamie Hanford Bob Snider Jamie Hanford Jamie Hanford Jamie Hanford Tim Edwards Jamie Hanford Dan Coates Bob Snider Paul Cantabene	FOW 280 279 275 271 267 224 208 201 194 191	Season 2005 2014 2007 2003 2006 2018 2004 2017 2015 2002
Points John Grant Callum Crawford Paul Gait Gary Gait Callum Crawford Gary Gait Gary Gait Gavin Prout Adam Jones Ryan Benesch	Pts 116 115 114 112 98 96 93 93 93 93 93	Season 2012 2016 2002 2002 2017 2003 2004 2006 2015 2018	Forced Turnovers Joey Cupido Joey Cupido Robert Hope Dan Coates Robert Hope Greg Downing Robert Hope Cameron Holding Dan Coates Greg Downing	FT 40 33 31 29 28 28 28 28 27 27 27 27	Season 2015 2019 2018 2017 2015 2017 2015 2015 2015 2016
Loose Balls Devin Dalep Erik Miller Paul Cantabene Bob Snider Cameron Holding Jay Jalbert Robert Hope Jay Jalbert Josh Sims Robert Hope	LB 193 186 163 161 160 152 151 141 136 128	Season 2002 2003 2002 2014 2017 2006 2018 2005 2007 2016	Saves Dillon Ward Dillon Ward Chris Levis Gee Nash Dillon Ward Dillon Ward Gee Nash Erik Miller Devin Dalep Dillon Ward	Svs 645 632 603 601 592 547 539 529 515 511	Season 2018 2017 2012 2005 2014 2015 2004 2003 2002 2016

COLORADO MAMMOTH ALL-TIME RECORDS VS. OPPONENTS

	GP	ROA W	D	REGU GP	LAR HON W			VER. W	ALL L	GP	ROA W	D L		LAYO <i>HOM</i> W		о _{GP}	VERA W	ALL L
Buffalo Calgary	20 25	7 12	13 13	14 22	7 14	7 8	34 47	14 26	20 21	1 5	1 0	0 5	6	-	- 5	1 11	1 1	0 10
Georgia (as Georgia) (as Minnesota)	14 3 11	8 0 8	6 3 3	13 4 9	9 4 5	4 0 4	27 7 20	17 4 13	10 3 7	-	-	-	1	0	1	1	0	1
Halifax (as Halifax) (as Rochester '95-'19)	13 13	5 5	8 8	18 18	10 10	8 8	31 31	15 15	16 16	-	-	-	2 2	1 1	1 1	2 2	1 1	1 1
NE Black Wolves (as NE Black Wolves) (as Philadelphia '87-'14	29 5) 24	11 4 7	18 1 17	27 3 24	11 2 9	16 1 15	56 8 48	22 6 16	34 2 32	3	1	2	1	0	1	4	1	3
Philadelphia '19 San Diego	1 1	1 0	0 1	-2	0	-2	1 3	1 0	0 3									
Saskatchewan (as Saskatchewan) (as Edmonton)	20 7 13	7 0 7	13 7 6	23 7 16	10 2 8	13 5 8	43 14 29	17 2 15	26 12 14	2 2	1 1	1 1	1 1	0 0	1 1	3 3	1 1	2 2
Toronto (as Toronto) (as Ontario)	10 9 1	5 5 0	5 4 1	11 10 1	8 7 1	3 3 0	21 19 2	13 12 1	8 7 1	3 3	0 0	3 3	-	-	-	3 3	0 0	3 3
Vancouver (as Van. Warriors) (as Van. Stealth)	27 2 10	9 1 6	18 1 4	27 1 10	16 1 6	11 0 4	54 3 20	25 2 12	29 1 8	1 1	1 1	0 0	1	0	1	2 1	1 1	1 0
(as Was.Stealth) (as San Jose) (as Albany)	5 8 2	0 2 0	5 6 2	6 9 1	1 7 1	5 2 0	20 11 17 3	1 9 1	10 8 2	-	-	-	1	0	1	1	0	1
Anaheim (as Anaheim) (as NJ Storm)	4 2 2	3 2 1	1 0 1	6 4 2	5 3 2	1 1 0	10 6 4	8 5 3	2 1 1									
Arizona (as Arizona) (as Columbus)	8 6 2	5 4 1	3 2 1	6 5 1	3 3 0	3 2 1	14 11 3	8 7 1	6 4 2	1 1	0 0	1 1	1 1	1 1	0 0	2 2	1 1	1 1
Boston Detroit New England	1 4 5	0 1 4	1 3 1	2 4 9	1 1 5	1 3 4	3 8 14	1 2 9	2 6 5	1	0	1	-	-	-	1	0	1
New York (as NY Saints) (as NJ Saints)	15 13 2	6 6 0	9 7 2	17 14 3	12 11 1	5 3 2	32 27 5	18 17 1	14 10 4	2 1 1	1 0 1	1 1 0	- -	- - -	- - -	2 1 1	1 0 1	1 1 0
Orlando (as Orlando) (as NY Titans)	1 - 1	0 - 0	1 - 1	2 1 1	1 0 1	1 1 0	3 1 2	1 0 1	2 1 1									
Ottawa (as Ottawa) (as Syracuse)	5 2 3	3 2 1	2 0 2	4 1 3	4 1 3	0 0 0	9 3 6	7 3 4	2 0 2									
Pittsburgh Bulls Portland Vancouver Ravens Washington Wave	3 6 3 3	2 3 2 1	1 3 1 2	2 5 2 3	1 3 2 1	1 2 0 2	5 11 5 6	3 6 4 2	2 5 1 4	- 1	- 1	- 0	1	1	0	1 1	1 1	0 0

COLORADO MAMMOTH ALL-TIME DRAFT HISTORY

2019 Entry Draft	2019	Entry	Draft
------------------	------	-------	-------

Rd(overall)	Player Chosen						
2(31)	Jake McNabb						
3(39)	Dylan Kinnear						
5(69)	Dan Bucaro						
5(76)	Cordell Hastings						
6(82)	Liam Osborne						

From

From

Burlington

From

RIT

From Loyola (Md.)

From

From

From

From

From Duke University University of Virginia Barrie, ON Peterborough, ON

Coquitlam

Pfeiffer University

Bellarmine

Marquette

Mimico Jr. A

Peterborough Florida Southern Delta Jr. A

St. Catherine's Jr. A

Towson University

Georgetown University

Calgary Shamrocks Jr. B

Belmont Abbey College

Roch. Institute of Tech.

Sacred Heart University

Lee Burlington Chiefs

University of Denver

Providence University Toronto Beaches

Coquitlam Adanacs

2018 Entry Draft

Rd(overall)	Player Chosen
2(22)	Kyle Killen
3(30)	Dennon Armstron
3(35)	Julian Garritano
4(48)	Dylan Laprade
6(72)	Steven

2017 Entry Draft

Rd(overall)	Player Chosen
3(25)	Ryan Lee
3(28)	Connor Cannizaro
4(38)	Jarrod Neumann
6(55)	Rowan Kelly

2016 Entry Draft

Rd(overall)	Player Chosen
1(9)	Zach Herreweyers
4(35)	Taylor Stuart
5(46)	Kyle Whitlow
6(55)	Jahmal Shears

2015 Entry Draft

Rd(overall)	Player Chosen	
4(32)	Bryce Sweeting	
5(45)	Dane Sorensen	
6(52)	Jordan Gilles	

2014 Entry Draft

Rd(overall)	Player Chosen	
1(4)	Eli McLaughlin	
1(7)	Robert Hope	
2(17)	Alex Buque	
4(32)	Zach Rogers	
5(41)	DJ Giacobbo	
5(42)	Terry Ellis	
6(50)	Mike Crampton	

2013 Entry Draft

Rd(overall)	Player Chosen
1(3)	Dillon Ward
4(31)	Cody McMahon
4(32)	Cameron Mann
5(40)	Dom Sebastiani
6(49)	Jake Weidner

2012 Entry Draft

Rd(overall)	Player Chosen
1(9)	Colton Clark
5(44)	Jaden Gastaldo
6(53)	Alex Demopoulos
-()	· · · · · · · · · · · · · · · · · · ·

2011 Entry Draft

Rd(overall)	Player Chosen
1(3)	Adam Jones
1(8)	Dan Coates
2(13)	Jordan McBride
2(14)	Jamie Lincoln
2(16)	Tye Belanger
4(30)	Craig England
5(38)	Joey Cupido
6(47)	Jovan Miller

2011 Dispersal Draft

Rd(overall)	Player Chosen	
2(12)	Ryan Hotaling	
3(21)	Greg Peyser	
4(29)	Gary Bining	
5(35)	Sean Morris	
6	Pass	

2010 Entry Draft

itu(overall)	r layer onosen
2(11)	Ned Crotty
3(22)	Ken Clausen
5(42)	John Rae
6(52)	Mark Farthing

2010 Dispersal Drait		
Rd(overall)	Player Chosen	
1(1)	Matt Vinc	
2(11)	Jarrett Park	
3(21)	Chad Thompson	
4(31)	Marc Burton	
5(38)	Bryant Barrett	

NATIONAL LACROSSE LEAGUE

2009 Entry Draft

2

3

4

5

6

1(5)

d(overall)	Player Chosen
(4)	Cliff Smith
(5)	Alex Gajic
(17)	Brad Richardson
(32)	Shaun Dhaliwal
(35)	Ryan McFadyen
(46)	Ben Davis
(55)	Neil Tyacke
(56)	Rocco Romero

2009 Dispersal Draft Rd(overall)

Player Chosen Cory Conway 2(16) David Morgan 3(27) Dallas Eliuk

2008 Entry Draft Rd(overall) Player Chosen Matt Danowski 1(7) 3(31) Mike Ward 4(43) Terry Kimener 6(69) Ryan McFadyen

2008 Dispersal Draft (CHI) Player Chosen Rd(overall) Brad Self 1(6) 2(17) Steven Brooks

2008 Dispersal Draft (AZ) Rd(overall) Player Chosen 1(7) Bruce Murray 2(20) Matt Ward

2007 Entry Draft Player Chosen Rd(overall)

```
2(26)
               Nathan Sanderson
3(30)
               Dylan Llord
               Matt Wilson
3(40)
4(54)
               Andrew Spack
6(82)
               Ryan Clark
```

2007 Dispersal Draft Player Chosen Rd(overall) Bruce Murray 1(11) 2(14) Matt Brown 3(35) Jed Prossner

2006 Entry Draft

Rd(overall) Player Chosen 1(13) Gary Bining 2(25) Jamie Shewchuk Matt Poskay 3(34) 4(51) 5(64) Curtis Morwick Casev Cittadino Sean Morris 6(77)

2005 Entry Draft

Rd(overall)	Player Chosen
1(7)	Dan Carey
2(16)	Ryan Marshall
3(28)	Shawn Williams
4(49)	Scott Davidson
5(50)	Andy Glen
6(62)	Adam Hughes

2005 Dispersal Draft Rd(overall) Player Chosen

1(6) Bill Green

2004 Entry Draft Rd

3 4

5

6

(doverall)	Player Chosen
(29)	Lee Zink
(40)	Cory Vann
(52)	Andrew Huelskoette
(63)	Mark Plonke

2004 Dispersal Draft Player Chosen Rd(overall) 1(8) Randy Daly

From Denver University Denver University Denver University Burnaby, BC Duke University New Westminster, B New Westminster, BC Cornell University

From

UMBC

From

From

From

Ohio State University

University of Virginia

Towson University

Canisius College

Duke University

Surrey, BC University of Denver

Peterborough, ON

Cortland State University

University of Massachusetts

Burnaby, BC

Victoria, BC

Rutgers University

St. Catharines, ON

Coquitlam, BC

Loyola College

Nanaimo, BC

Duke University

Duke University

Duke University

3(31) Brian Potter 4(35) Dan Cocchi

2003 Entry Draft

Rd(overall)

3(24)

2003 Dispersal Draft Rd(overall) Plaver Chosen		
ł	8(76)	Mike Frissora
1	7(65)	Pat Meyers
1	6(55)	Devon Spilker
ł	5(45)	Graham Palmer
	.(00)	Barr 0000in

Player Chosen

Curtis Smith

Brad Self 1(8) 2(19) Mike Henderson

2002 Entry Draft	
Rd(overall)	Player Chosen
2(21)	Ryan Soliday
5(57)	Billy St. George
6(69)	Kevin Smithies
7(81)	Tom Ethington
8(93)	Chase Jaeger
9(104)	Brad Reppert
9(105)	Mike Nappolilli

2001 Expansion Draft		
Rd(overall)	Player Chosen	
5(62)	Bobby Horsey	
6(75)	Roger Vyse	
7(88)	Mike Talarico	
8(101)	Tom Tamberrino	
9(114)	Jen Adams	

2001 Entry Draft	
Rd(overall)	Player Chosen
4(22)	Joe High
4(31)	Chris Turner
5(40)	Steven Card
6(49)	Casey Connor
7(58)	Peter Valepec
8(67)	Brian Zeller
9(76)	Todd Paradise

1999 Entry Draft		
Rd(overall)	Player Chosen	
2	Scott Diggs	
3	Tim O'Hara	
4	Todd Vizcarrondo	
5	Dylan Schlott	
6	Chris Lamy	
7	Chris Turner	
8	Kevin Sturm	
8	Jason Quenzer	
9	Dan Ross	

1998 Entry Draft

2

3

5

6

9

Rd(overall)	Player Chosen
1	Chris Sanderson
2	Jesse Hubbard
3	Matt Hahn
4	Dudley Dixon
5	Andrew Whipple
6	Brian Reese
9	A.T. Bailey

From Ohio State University Victoria.BC Towson University Victoria, Bc Limestone College Ohio State University Middlebury University

From Syracuse University Svracuse University Bucknell University University of Denver Delta, BC Towson University Colorado State University

From Loyola College Six Nations, ON Drew College Georgetown University University of Maryland

From Salisbury University Salisbury University Duke University University of Maryland Georgetown University University of Maryland Towson University

From Duke University Loyola College Loyola College Johns Hopkins University University of Maryland UMBC Townson University UMBC Towson University

From

University of Virginia Princeton University University of Maryland Johns Hopkins University University of Maryland University of Maryland John Hopkins University

From University of Maryland University of Denver University of Denver

Colorado State University

40

American Int. College Providence College Canisius College University of Denver U.S. Air Force Army Bellarmine Orangeville, ON Jacksonville Delaware Brampton, ON

From Bellarmine Burnaby, BC University of Denver

Peterborough, ON

Orangeville, ON

Six Nations, ON

Svracuse University

Canisius College Canisius College Stony Brook University Hofstra University

COLORADO MAMMOTH ALL-TIME DRAFT HISTORY

From Loyola College University of Virginia US Naval Academy Johns Hopkins University University of Virginia University of Virginia Mt. Washington College Loyola College From University of Maryland University of Maryland University of Maryland University Salisbury Univesity Loyola College From Loyola University University of Maryland John Hopkins University	<image/>
Townson University Salisbury University British Columbia University of North Carolina	
From Loyola College Loyola College Johns Hopkins University Hobart College	
From Johns Hopkins University Towson University Washington College Washington College Johns Hopkins University	THE REAL PROPERTY OF THE REAL
From Towson University Loyola University Loyola University Loyola University Towson University	
From Loyola College Cornell University Loyola College Johns Hopkins University Syracuse University	
From University of Delaware University of Delaware University of Maryland Syracuse University Hampden Sydney College	
From Loyola College Duke University University of Massachusetts Hampden Syndney College Towson University Towson University	

1997 Entry Draft Rd(overall) Player Chosen Matt Shearer Michael Watson 1 2 3 Andy Ross 4 Billy Evans 5 Doug Knight

6	Jason Wade
na	
7	David Curry
8	Milford Marchant
9	Brian Volpe

1996 Entry Draft

Rd(overall) Player Chosen Brian Dougherty 2 Tim Whiteley 3 David Evans Sean Radebaugh 4 5 Brendan Fry

1995 Entry Draft

Rd(overall)	Player Chosen
2	Del Halladay
4	Dan Radebaugh
5	Tom Roszko

1994 Entry Draft

Rd(overall)	Player Chosen
2	Stewart Crotty
3	Ryan Murphy
4	Dan Stroup
5	Billy Daye

1993 Entry Draft

Rd(overall)	Player Chosen
2	Paul Cantabene
3	Kevin Anderson
4	Brian Kelly
5	Tom Gravante

1992 Supplemental Draft

Rd(overall)	Player Chosen
1	Dave Pietramala
2	Lindsay Dixon
3	Bob Martino
4	Tim Hormes
5	Adam Wright
	0

1991 Entry Draft

Rd(overall)	Player Chosen
1	Tony Millon
2	Fred Haas
3	Sean Smith
4	Tom Johnson
5	Glenn Smith

1990 Entry Draft

Rd(overall)	Player Chosen
1	Brian Kroneberge
2	Vince Angotti
3	Chris Gunkle
4	Greg Gunning
5	Joe Bonaci

1989 Entry Draft

Rd(overall)	Player Chosen
1	Bart Aldridge
2	Matt Lewandowski
3	Pat Gugerty
4	Mark Brannigan
5	Brad Johnson

1988 Entry Draft

Rd(overall)	Player Chosen
1	Tom McCelland
2	Peter Rubin
2	Brooks Sweet
3	Jeff Jackson
4	Ron Klausner
5	Steve Egan

COLORADO MAMMOTH ALL-TIME COACHING HISTORY

Regular Season Playoffs							
Season 1987	Coach Griebe, Bob	Won 2	Lost 4	Win Pct. .333	Won 2	Lost 0	Win Pct. 1.000
1988	Griebe, Bob	2	6	.250	-	-	-
	Total	4	10	.286	2	0	1.000
1989	Stewart, John	4	4	.500	-	-	-
1990 1991	Stewart, John Stewart, John	4 6	4 4	.500 .600	0	- 1	-000
1992	Stewart, John	3	5	.375	0	1	.000
1993	Stewart, John	2	6	.250	0	1	.000
	Total	19	23	.452	0	3	.000
1994	Lichtfuss, Ernest "Skip		7	.125	-	-	-
1995 1996	Lichtfuss, Ernest "Skip		5 6	.375 .400	-	-	-
1990	Lichtfuss, Ernest "Skip Total	8	18	.400	0	0	.000
1007	Tueker John	0	0	200			
1997 1998	Tucker, John Tucker, John	2 8	8 4	.200 .667	- 1	- 2	.333
1999	Tucker, John	8	4	.667	0	1	.000
2000	Tucker, John Total	6 24	6 22	.500 .522	- 1	- 3	- .250
	IUldi			.322	I	5	.200
2001	Kilgour, Darris	9	5	.643	0	1	.000
2002	Kilgour, Darris Total	9 18	7 12	.563 .600	1 1	1 2	.500 .333
						-	
2003	Jensen, Rod Total	4 4	5 5	.444 .444	- 0	0	- .000
0004	Batley, Jamie	5	2	.714	1	1	.500
2004 2005	Batley, Jamie Batley, Jamie	13 8	3 8	.813 .500	0 0	1 1	.000 .000
2000	Total	26	13	.667	1	3	.250
2006	Gait, Gary	10	6	.625	3	0	1.000
2007	Gait, Gary	12	4	.750	0	1	.000
	Total	22	10	.688	3	1	.750
2008	McMahon, Bob	9	7	.563	0	1	.000
2009	McMahon, Bob	7	9	.438	0	1	.000
2010	McMahon, Bob Total	0 16	2 18	.000 .471	-0	- 2	000
	Govett, Steve Total	2 2	5 5	.286 .286	-0	- 0	- .000
					Ŭ	0	.000
2011	Hamley, Bob Hamley, Bob	2 5	5 11	.286 .313	-0	- 1	- .000
2012	Hamley, Bob	11	5	.688	0	1	.000
2013	Hamley, Bob	7	9	.438	0	1	.000
2014	Hamley, Bob Total	4 29	7 37	.364 .439	-0	- 3	- .000
0011							
2014 2015	Coyle, Gill & Stroup Coyle, Gill & Stroup	4 9	3 9	.571 .500	0 0	1 1	.000 .000
2015	Coyle, Gill & Stroup	12	6	.667	0	1	.000
2017	Coyle, Gill & Stroup	4	3	.571	-	-	-
	Total	29	21	.580	0	3	.000
2017	Coyle, Pat	5	6	.455	1	2	.333
2018 2019	Coyle, Pat Coyle, Pat	11 6	7 12	.611 .333	0 1	1 1	.000 .500
2013	Total	22	25	.468	2	4	.333
	Grand Total	223	219	.505	10	24	.294
		223	213	.000	10	24	.234

1987 Sease	on	
Date 1/10/1987 1/24/1987 2/7/1987 2/15/1987 2/22/1987 2/26/1987 3/7/1987 3/21/1987	Opponent @ Washington Wave vs. Philadelphia @ NJ Saints vs. NJ Saints @ Philadelphia vs. Washington Wave @ NJ Saints @ Washington Wave	Result L 13-16 W 20-19 L 11-14 L 10-13 W 14-8 L 11-12 W 14-9* W 11-10*\$
1988 Sease	on	
Date 1/3/1988 1/9/1988 1/24/1988 1/30/1988 2/6/1988 2/20/1988 2/20/1988 2/27/1988	Opponent @ NJ Saints vs. NJ Saints vs. Washington Wave @ Philadelphia @ Washington Wave vs. NJ Saints @ Philadelphia vs. Philadelphia	Result L 10-16 L 14-18 W 17-15 L 7-12 L 12-15 W 16-15 L 13-14 L 9-17
1989 Sease		
Date 1/15/1989 1/20/1989 1/21/1989 2/4/1989 2/12/1989 2/12/1989 3/11/1989	Opponent @ Washington Wave @ NY Saints vs. Philadelphia vs. Washington Wave vs. NY Saints @ Philadelphia vs. New England @ New England	Result W 14-12 W 10-9 L 13-14 L 14-16 L 11-12 L 9-14 W 15-9 W 13-10
1990 Seaso	on	
Date 1/13/1990 1/21/1990 2/3/1990 2/17/1990 3/3/1990 3/11/1990 3/24/1990 12/29/1990	Opponent vs. Detroit vs. NY Saints @ Pittsburgh Bulls vs. Philadelphia vs. New England @ Philadelphia @ NY Saints @ Detroit vs. Detroit	Result W 14-13 W 11-8 W 15-13 L 12-13 L 6-13 L 9-10 L 11-16 W 18-9 L 16-20
1991 Sease		
Date 1/5/1991 1/19/1991 2/9/1991 2/15/1991 2/23/1991 3/2/1991 3/17/1991 3/23/1991 4/6/1991	Opponent @ Pittsburgh Bulls vs. New England @ New England vs. NY Saints @ NY Saints @ Detroit vs. Pittsburgh Bulls @ Philadelphia vs. Philadelphia @ Detroit ws. Philadelphia	Result L 10-19 W 19-15 W 21-10 W 15-14 W 14-10 L 14-22 W 14-12 W 14-12 W 17-14 L 16-21 L 12-14*\$

1992 Season			
Date	Opponent	Result	
1/4/1992	@ Detroit	L 13-20	
1/25/1992	vs. NY Saints	W 12-11	
2/8/1992	@ Boston	W 18-17	
2/14/1992	@ Philadelphia	L 12-16	
2/29/1992	vs. Detroit	L 13-22	
3/13/1992	@ Buffalo	L 20-27	
3/14/1992	vs. Philadelphia	L 8-20	
3/29/1992	@ Philadelphia	L 12-14*	
1993 Seas	on		
Date	Opponent	Result	
1/9/1993	vs. Boston	W 18-17	
1/15/1993	@ Philadelphia	L 14-17	
1/23/1993	@ Buffalo	L 13-23	
1/29/1993	@ NY Saints	L 15-18	
1/30/1993	vs. Philadelphia	L 9-23	
2/20/1993	vs. Buffalo	L 18-19	
2/27/1993	@ Pittsburgh Bulls	W 16-14	
3/12/1993	vs. Pittsburgh Bulls	L 9-16	
3/28/1993	@ NY Saints	L 9-10*	
1994 Seas	on		
Date	Opponent	Result	
1/8/1994	vs. Detroit	L 8-15	
1/23/1994	@ Buffalo	L 12-17	
1/29/1994	vs. Boston	L 11-17	
2/13/1994	@ Philadelphia	L 9-25	
2/19/1994	vs. Philadelphia	L 10-20	
3/5/1994	@ Detroit	L 13-14	
3/12/1994	vs. NY Saints	W 12-10	
3/26/1994	@ NY Saints	L 11-15	
1995 Seas			
Date	Opponent	Result	
1/7/1995	vs. Boston	L 11-16	
1/14/1995	@ Rochester	L 13-16	
1/27/1995	@ NY Saints	W 17-15	
1/28/1995	vs. NY Saints	W 9-7	
2/11/1995	vs. Rochester	W 14-10	
2/25/1995	vs. Philadelphia	L 10-15	
3/4/1995	@ Buffalo	L 12-23	
3/11/1995	@ Philadelphia	L 12-15	
1996 Season			
Date	Opponent	Result	
12/30/1995		W 15-11	
1/13/1996	vs. Philadelphia	L 12-17	
1/20/1996	@ Buffalo	L 16-18	
1/27/1996	@ Charlotte	W 16-6	
2/10/1996	vs. Charlotte	W 14-10	
2/17/1996	@ NY Saints	L 11-18	
3/2/1996	vs. Buffalo	L 17-25	
3/9/1996	@ Rochester	L 17-18	
3/23/1996	@ Boston	L 13-28	
3/30/1996	vs. NY Saints	W 13-12	

1997 Seas Date 1/4/1997 1/25/1997 2/7/1997 2/8/1997 2/22/1997 3/1/1997 3/7/1997 3/22/1997 3/29/1997	Deponent vs. Boston (a) Philadelphia vs. Rochester vs. Buffalo (a) Boston vs. Philadelphia vs. NY Saints (a) NY Saints (a) Rochester (a) Buffalo	Result L 11-17 L 11-16 L 16-18 L 15-22 W 11-10 W 11-10 L 12-16 L 13-15 L 11-22 L 14-19
1998 Seas	~	
1996 Seeas Date 1/3/1998 1/16/1998 1/17/1998 1/30/1998 1/31/1998 2/14/1998 2/28/1998 3/7/1998 3/28/1998 3/28/1998 4/4/1998 4/11/1998 4/26/1998 4/28/1998 4/28/1998	Opponent vs. Syracuse @ Philadelphia vs. Ontario @ Syracuse vs. Philadelphia vs. Buffalo vs. Rochester @ Buffalo @ Ontario @ NY Saints vs. NY Saints @ Rochester vs. Rochester @ Philadelphia vs. Philadelphia	Result W 23-13 W 12-9 W 11-10 W 20-11 L 9-15 W 20-15 L 14-15 W 12-10 L 14-17 L 16-17 W 17-15 W 16-13 W 15-14* L 12-16*\$ L 12-17*\$
1999 Seas	on	
Date 1/2/1999 1/9/1999 1/16/1999 1/23/1999 2/5/1999 2/5/1999 2/27/1999 3/13/1999 3/27/1999 4/2/1999 4/3/1999	Opponent vs. Rochester vs. Toronto @ Buffalo @ NY Saints vs. Philadelphia @ Syracuse vs. NY Saints vs. Buffalo @ Philadelphia @ Rochester @ Toronto vs. Syracuse	Result W 20-13 W 21-10 W 22-15 W 15-14 W 18-17 L 14-15 U 18-15 L 15-16 L 13-16 W 14-11 L 15-16 W 26-17
4/17/1999	vs. Rochester	L 12-14*
4/17/1999 2000 Seas		L 12-14*

W 21-14

12/27/1991 vs. Boston

2001 Seaso		
Date 12/30/2000 12/31/2000 1/7/2001 1/13/2001 1/14/2001 1/26/2001 2/10/2001 2/18/2001 3/3/2001 3/17/2001 3/31/2001 4/1/2001	Opponent	Result L 19-20 W 13-12 W 18-16 W 19-11 W 18-14 L 7-9 W 16-13 W 21-17 W 18-15 L 16-18 L 11-13 W 17-13 L 13-14 W 20-19 L 9-10*
2002 Sease Date 11/24/2001 12/1/2001 12/15/2002 1/13/2002 1/13/2002 1/19/2002 1/25/2002 2/2/2002 2/10/2002 2/15/2002 3/7/2002 3/9/2002 3/23/2002 3/30/2002 4/5/2002	Deponent @ Buffalo vs. Rochester vs. NJ Storm vs. Toronto @ Columbus @ Vancouver Ravens @ NY Saints vs. Calgary @ Toronto @ NJ Storm vs. Albany @ Ottawa vs. Philadelphia @ Philadelphia @ Philadelphia @ Toronto	Result L 15-17 W 13-12 W 21-9 W 12-11 L 15-19 W 17-12 W 17-12 W 23-15 W 19-15 L 14-17 L 8-15 L 9-17 W 18-15 W 19-12 L 11-12 L 22-23 W 12-11* L 11-12*
2003 Seaso Date	Opponent	Result
1/4/2003 1/11/2003 1/18/2003 1/25/2003 2/6/2003 2/6/2003 2/21/2003 3/1/2003 3/1/2003 3/16/2003 3/22/2003 3/28/2003 4/5/2003 4/13/2003 4/19/2003 4/26/2003	vs. Toronto @ Ottawa vs. Philadelphia @ Philadelphia vs. NY Saints @ NY Saints vs. NJ Storm vs. Calgary @ Albany vs. Vancouver Ravens vs. Rochester @ NJ Storm vs. Albany @ Calgary @ Toronto vs. Vancouver Ravens @ Toronto	W 13-12 L 11-13 W 13-9 L 11-13 W 19-13 L 12-20 W 16-14 L 13-14 L 15-19 W 18-12 L 9-14 L 12-16 W 18-17 W 19-16 W 14-11 W 13-10 W 15-12* L 11-15*

2004 Seas	on	
Date	Opponent	Result
1/2/2004	vs. San Jose	W 17-8
1/9/2004	@ Arizona	W 12-11
1/10/2004 1/18/2004	 @ San Jose @ Vancouver Ravens 	L 12-13 W 13-12
1/25/2004	vs. Arizona	W 14-13
1/30/2004	vs. Calgary	L 13-14
2/7/2004	vs. Vancouver Ravens	W 11-10
2/14/2004	@ Calgary	W 13-12
2/27/2004 2/28/2004	@ Anaheim vs. Anaheim	W 13-8 W 15-10
3/6/2004	vs. Philadelphia	W 13-10 W 13-12
3/13/2004	@ Rochester	W 18-12
3/19/2004	@ Arizona	L 13-14
3/21/2004	@ Calgary	W 11-8
3/26/2004 4/3/2004	vs. San Jose vs. Anaheim	W 18-6 W 17-10
4/24/2004	vs. Calgary	L 11-13*
	0,1	
2005 Seas		Decult
Date 1/1/2005	Opponent vs. Calgary	Result W 12-7
1/8/2005	vs. Arizona	L 15-16
1/22/2005	vs. Buffalo	W 11-8
1/29/2005	@ San Jose	L 10-12
2/4/2005 2/13/2005	@ Calgary vs. Arizona	L 16-18 W 13-12
2/13/2005	@ San Jose	W 13-12 W 14-6
2/24/2005	vs. San Jose	W 14-8
3/4/2005	@ Anaheim	W 13-12
3/13/2005	vs. Calgary	L 10-13
3/18/2005	@ Philadelphia	L 12-15
3/19/2005 4/1/2005	vs. Anaheim @ Minnesota	W 16-8 W 15-9
4/2/2005	vs. Anaheim	L 6-10
4/9/2005	@ Arizona	L 12-15
4/15/2005	@ Rochester	L 12-13
4/22/2005	@ Arizona	L 13-16*
2006 Seas	on	
Date	Opponent	Result
12/30/2005 1/7/2006	vs. Philadelphia vs. Rochester	L 11-13
1/13/2006	vs. San Jose	W 12-11 W 9-7
1/14/2006	@ San Jose	L 7-10
1/21/2006	@ Portland	L 11-12
2/3/2006	@ Arizona	W 18-17
2/11/2006 3/3/2006	vs. San Jose vs. Edmonton	W 8-7 W 15-10
3/11/2006	@ Calgary	L 14-15
3/12/2006	vs. Portland	L 11-12
3/18/2006	@ Arizona	W 15-11
3/25/2006	@ Edmonton	W 13-7
4/2/2006 4/8/2006	vs. Arizona @ Buffalo	W 16-11 L 12-14
4/0/2006	ws. Calgary	W 11-8
4/15/2006	@ Calgary	W 17-7
4/22/2006	vs. Calgary	W 18-17*
4/29/2006	vs. Arizona	W 13-12*
5/13/2006	@ Buffalo	W 16-9*\$

2007 Seaso Date 12/30/2006 1/5/2007 1/13/2007 1/20/2007 1/25/2007 2/3/2007 2/15/2007 2/18/2007 3/17/2007 3/30/2007 3/31/2007 3/31/2007 4/13/2007 4/13/2007	Arizona Vs. Rochester (@ Arizona vs. Buffalo (@ Edmonton (@ Calgary vs. Portland vs. Edmonton (@ Portland vs. Calgary vs. Portland (@ Toronto (@ Buffalo vs. Arizona (@ Minnesota vs. San Jose (@ San Jose vs. San Jose	Result W 20-15 W 10-6 W 11-10 W 16-9 L 13-17 W 15-11 W 16-7 W 10-8 W 15-12 W 13-7 W 13-12 L 15-19 L 8-14 W 11-9 W 13-12 L 10-11 L 14-15*
2008 Seaso Date 12/29/2007 1/12/2008 1/24/2008 2/7/2008 2/7/2008 2/24/2008 3/8/2008 3/14/2008 3/20/2008 4/3/2008 4/12/2008 4/18/2008 4/18/2008 4/19/2008 4/19/2008 5/3/2008	Deponent vs. Calgary vs. Edmonton @ Portland vs. San Jose vs. Portland vs. Philadelphia @ Calgary vs. San Jose @ Calgary @ Portland vs. Rochester @ Buffalo @ NY Titans vs. Edmonton @ Edmonton @ San Jose vs. Calgary	Result W 10-9 W 14-11 W 12-11 W 11-6 W 15-12 L 3-15 L 9-12 L 8-12 W 11-6 L 15-16 W 11-8 L 11-12 L 10-14 W 15-4 W 13-8 L 6-11 L 13-15*
2009 Sease Date 1/9/2009 1/10/2009 1/24/2009 2/7/2009 2/14/2009 2/21/2009 2/21/2009 3/14/2009 3/21/2009 3/22/2009 3/28/2009 4/3/2009 4/3/2009 4/11/2009 4/11/2009 5/3/2009	Opponent @ Portland vs. Portland vs. Portland vs. Edmonton vs. NY Titans @ Minnesota vs. Calgary @ San Jose @ Edmonton @ San Jose @ Calgary vs. Minnesota @ Philadelphia vs. Rochester @ Portland vs. San Jose vs. Edmonton @ Calgary	Result W 12-10 L 5-14 L 9-11 W 12-8 W 13-8 W 13-12 L 9-14 L 9-10 W 14-11 L 10-13 W 13-11 L 13-17 L 8-12 L 12-13 L 10-11 W 10-9 L 8-15*

2013 Season

2010 Seas	on	
Date 1/9/2010 1/16/2010 1/22/2010 1/23/2010 2/5/2010 2/20/2010 2/27/2010 3/13/2010 3/26/2010 3/27/2010 4/3/2010 4/9/2010 4/10/2010 4/16/2010 4/23/2010	Opponent @ Washington Stealth vs. Edmonton @ Minnesota @ Philadelphia vs. Washington Stealth vs. Orlando @ Minnesota vs. Minnesota vs. Edmonton vs. Washington Stealth @ Washington Stealth @ Buffalo @ Edmonton @ Calgary vs. Boston vs. Calgary	$\begin{array}{c} \textbf{Result} \\ L 8-17 \\ L 13-14 \\ W 15-14 \\ W 12-11 \\ L 11-12 \\ L 5-12 \\ L 5-15 \\ L 12-13 \\ L 9-13 \\ L 14-15 \\ L 9-12 \\ W 12-11 \\ W 14-10 \\ L 11-12 \\ L 7-9 \\ L 10-11 \end{array}$
2011 Seas	on	
Date 1/8/2011 1/15/2011 1/22/2011 2/5/2011 2/12/2011 2/18/2011 2/20/2011 3/4/2011 3/26/2011 4/1/2011 4/2/2011 4/9/2011 4/9/2011 4/23/2011 4/30/2011	Opponent vs. Washington Stealth @ Calgary vs. Philadelphia @ Philadelphia vs. Washington Stealth @ Boston @ Washington Stealth vs. Minnesota vs. Minnesota vs. Boston @ Edmonton vs. Edmonton vs. Calgary @ Minnesota @ Calgary	$\begin{array}{c} \textbf{Result} \\ L \ 10-11 \\ W \ 8-7 \\ L \ 10-11 \\ L \ 11-12 \\ L \ 8-10 \\ L \ 6-11 \\ L \ 7-20 \\ L \ 10-12 \\ L \ 10-11 \\ W \ 9-8 \\ L \ 10-11 \\ W \ 9-8 \\ L \ 10-14 \\ W \ 7-6 \\ L \ 13-14 \\ W \ 13-6 \\ W \ 11-7 \\ L \ 8-12 \\ L \ 6-10^* \end{array}$
2012 Seas Date 1/14/2012 1/20/2012 1/21/2012 2/4/2012 2/4/2012 2/24/2012 3/3/2012 3/31/2012 3/25/2012 3/31/2012 4/14/2012 4/20/2012 4/28/2012 5/5/2012	on Opponent vs. Minnesota @ Edmonton @ Calgary vs. Rochester vs. Edmonton @ Minnesota vs. Calgary @ Buffalo vs. Washington Stealth @ Washington Stealth @ Washington Stealth @ Philadelphia @ Philadelphia @ Rochester vs. Toronto vs. Edmonton @ Minnesota vs. Minnesota	Result W 20-14 W 13-12 W 13-12 W 14-11 W 11-7 W 12-7 L 10-21 W 16-13 W 13-11 L 2-13 W 16-15 W 16-12 W 19-12 L 11-14 L 13-16 L 10-14*

2013 Seaso	n	
Date 1/12/2013 1/19/2013 2/2/2013 2/9/2013 2/16/2013 2/24/2013 3/2/2013 3/8/2013 3/8/2013 3/9/2013 3/30/2013 3/30/2013 4/6/2013 4/20/2013 4/20/2013 4/20/2013	Opponent vs. Washington Stealth @ Calgary vs. Calgary vs. Minnesota @ Washington Stealth vs. Edmonton @ Philadelphia vs. Rochester @ Toronto @ Buffalo vs. Buffalo @ Calgary vs. Philadelphia @ Edmonton vs. Minnesota @ Minnesota @ Calgary	Result L 13-17 W 13-12 L 12-19 W 15-9 L 6-13 L 12-14 L 12-14 L 11-12 L 10-14 W 10-9 W 9-7 L 12-17 W 10-14 L 10-15*
2014 Seaso Date 12/28/2013 1/4/2014 1/10/2014 1/11/2014 1/17/2014 1/18/2014 2/1/2014 2/1/2014 2/14/2014 3/1/2014 3/1/2014 3/1/2014 3/1/2014 4/5/2014 4/5/2014 4/19/2014 4/26/2014 2/3/2014 2/3/2014	Opponent vs. Edmonton vs. Vancouver Stealth @ Calgary @ Edmonton @ Vancouver Stealth vs. Buffalo @ Calgary vs. Minnesota @ Vancouver Stealth vs. Vancouver Stealth vs. Vancouver Stealth vs. Rochester vs. Calgary @ Buffalo vs. Philadelphia @ Edmonton vs. Edmonton @ Minnesota @ Philadelphia @ Calgary	Result L 10-13 W 13-12 L 11-13 L 6-17 L 13-14 L 9-16 W 14-13 W 14-12 W 10-9 L 9-19 L 9-11 W 10-9 L 9-12 L 12-14 L 11-12 W 10-8 W 18-12 W 13-12 L 15-16*
2015 Seaso Date 1/3/2015 1/10/2015 1/24/2015 2/13/2015 2/13/2015 2/21/2015 2/22/2015 2/28/2015 3/6/2015 3/15/2015 3/29/2015 4/3/2015 4/11/2015 4/11/2015 5/2/2015 5/9/2015	n Opponent @ Minnesota vs. Calgary vs. Vancouver Stealth @ Vancouver Stealth ws. Edmonton @ Edmonton @ NE Black Wolves @ Buffalo vs. Toronto vs. Minnesota @ Vancouver Stealth vs. Vancouver Stealth vs. Calgary @ Calgary @ Calgary @ Rochester vs. Rochester ws. Rochester @ Edmonton vs. Edmonton vs. Calgary	Result W 20-13 W 17-16 W 20-9 L 13-16 L 7-11 L 7-13 W 14-12 L 11-14 L 9-17 W 12-8 W 14-11 W 12-6 W 9-8 L 9-14 L 5-14 W 11-10 L 12-13 L 10-13 L 6-11*

	5	
2016 Seaso		
Date	Opponent	Result
1/1/2016	vs. Georgia	W 16-15
1/9/2016	@ Rochester	W 16-14
1/16/2016	vs. Buffalo	W 15-14 W 14-5
1/23/2016	@ Vancouver Stealth	VV 14-5 L 10-12
1/29/2016 2/6/2016	 @ Saskatchewan @ Vancouver Stealth 	L 10-12 L 7-15
2/0/2010	vs. Saskatchewan	W 9-7
2/13/2016	@ Calgary	W 13-8
2/27/2016	vs. Vancouver Stealth	W 13-0 W 11-10
3/5/2016	vs. NE Black Wolves	W 14-13
3/19/2016	@ Calgary	L 9-13
3/26/2016	vs. Calgary	W 13-12
4/2/2016	@ NE Black Wolves	W 12-10
4/10/2016	@ Georgia	L 10-17
4/15/2016	vs. Saskatchewan	L 5-11
4/16/2016	@ Saskatchewan	L 8-11
4/23/2016	vs. Toronto	W 10-5
4/29/2016	vs. Vancouver Stealth	W 11-10
5/7/2016	vs. Calgary	L 10-11*
2017 Seaso	n	
Date	Opponent	Result
12/30/16	@ Buffalo	W 12-8
1/7/17	vs. Vancouver	L 9-15
1/14/17	vs. NE Black Wolves	W 11-10
1/20/17	vs. Calgary	L 12-14
1/28/17	@ Calgary	L 8-12
2/4/17	vs. Georgia	W 14-10
2/12/17	@ Vancouver Stealth	W 10-9
2/18/17		L 7-8
2/26/17	@ NE Black Wolves	W 14-9
3/3/17	vs. Calgary	W 18-9
3/11/17	@ Saskatchewan	L 11-12
3/12/17	vs. Vancouver Stealth	L 6-10
3/17/17	@ Toronto	W 14-11
3/25/17	vs. Saskatchewan	W 14-11 L 13-21
4/1/17 4/15/17	@ Georgia vs. Rochester	W 13-7
4/13/17	@ Vancouver Stealth	L 7-13
4/28/17	vs. Saskatchewan	L 9-10
5/6/17	@ Vancouver Stealth	W 13-12*
5/13/17	vs. Saskatchewan	L 9-18*
5/20/17	@ Saskatchewan	L 10-11*
	-	
2018 Seaso	-	
Date	Opponent	Result
12/8/17	@ Vancouver Stealth	W 15-8
12/23/17	vs. Georgia	W 14-11 W 11-7
12/29/17 1/13/18	@ Calgary vs. Saskatchewan	L 12-17
1/26/18	vs. Vancouver Stealth	W 14-13
2/2/18	vs. Saskatchewan	L 10-13
2/10/18	@ Calgary	L 9-13
2/18/18	@ NE Black Wolves	W 19-11
3/2/18	@ Georgia	W 11-10
3/3/18	vs. Buffalo	W 8-7
3/10/18	vs. Calgary	W 8-7
3/17/18	@ Vancouver Stealth	W 13-10
3/24/18	vs. Vancouver Stealth	L 12-13
3/30/18	@ Toronto	W 11-7
3/31/18	@ Rochester	L 14-16
4/7/18	@ Saskatchewan	L 8-11
4/14/18	vs. NE Black Wolves	L 6-10
4/28/18 5/5/18	vs. Toronto	W 19-15 L 12-15*
5/5/18	vs. Calgary	L 12-10

2019 Season

2019 36920	211	
Date	Opponent	Result
12/22/2018	vs. San Diego	L 12-17
1/6/2019	vs. Calgary	L 8-11
1/12/2019	vs. Toronto	L 10-11
1/20/2019	vs. Calgary	W 12-7
1/26/2019	@ Vancouver Warriors	L 10-11
2/2/2019	@ Buffalo	L 12-15
2/9/2019	@ Philadelphia	W 12-10
2/16/2019	vs. Georgia	W 10-8
2/22/2019	@ Saskatchewan	L7-9
3/3/2019		L 11-17
3/9/2019	vs. San Diego	L 10-13
3/16/2019	@ Calgary	W 11-9
3/22/2019	@ Vancouver Warriors	W 11-7
3/23/2019	vs. Vancouver Warriors	W 14-4
4/6/2019	vs. Saskatchewan	L7-9
4/12/2019	vs. Rochester	L 9-10
4/19/2019	@ San Diego	L 7-12
4/27/2019	@ Saskatchewan	L 8-13
5/3/2019		W 11-10*
5/10/2019	@ Calgary	L 4-8*



NATIONAL LACROSSE LEAGUE



GEORGIA SWARM TEAM INFORMATION



JOHN ARLOTTA Owner & General Manager



ED COMEAU Head Coach



DAN LEVAK Senior Director of Marketing & Communications

Owner, General Manager & Governor:	John Arlotta
Co-Owner & President	Andy Arlotta
Head Coach:	Ed Comeau
Assistant Coaches: Sean Ferris	, Dan Ladouceur
Senior Director of Marketing & Communications:	Dan Levak
Phone:	770-530-8587
E-Mail: dlevak@ge	orgiaswarm.com
Broadcast Partner:	680 the FAN

TEAM INFORMATION

Home Arena/Seating Capacity:	Infinite Energy Arena/10,500
NLL Team Established:	2005 (as Minnesota Swarm)
Colors:	Blue, Yellow & Gray

DATE	AWAY	HOME	TIME ET
11/30/19	Georgia	Rochester	7:00PM
12/14/19	Philadelphia	Georgia	7:00PM
12/28/19	Colorado	Georgia	7:00PM
1/11/20	Buffalo	Georgia	7:00PM
1/18/20	Georgia	New York	7:30PM
1/26/20	Georgia	New England	1:00PM
1/31/20	Georgia	Philadelphia	7:00PM
2/15/20	New York	Georgia	7:00PM
2/22/20	Calgary	Georgia	7:00PM
2/29/20	Georgia	Vancouver	10:00PM
3/7/20	Georgia	New York	7:30PM
3/8/20	Philadelphia	Georgia	4:00PM
3/20/20	Georgia	Saskatchewan	10:00PM
3/27/20	New England	Georgia	7:30PM
4/4/20	Georgia	San Diego	10:00PM
4/11/20	Toronto	Georgia	7:00PM
4/18/20	Georgia	New England	7:00PM
4/19/20	Halifax	Georgia	5:00PM

2019-20 Schedule

	2019 Season	
Date	Opponent	Result
12/15/2018	vs. NE Black Wolves	W 16-12
12/28/2018	@ Toronto	W 12-11
1/5/2019	vs. Vancouver Warriors	W 10-8
1/12/2019	@ Philadelphia	W 13-11
1/18/2019	@ Toronto	L 9-14
1/19/2019	@ NE Black Wolves	L 12-13
1/27/2019	vs. Saskatchewan	W 13-10
2/1/2019	vs. NE Black Wolves	W 10-8
2/2/2019	@ Rochester	W 16-12
2/9/2019	vs. Buffalo	L 9-19
2/16/2019	@ Colorado	L 8-10
3/2/2019	vs. Rochester	W 15-11
3/9/2019	@ Buffalo	W 14-9
3/15/2019		W 15-14
3/22/2019	vs. Toronto	W 14-5
4/5/2019	vs. San Diego	W 17-10
4/12/2019	@ Calgary	L 13-14
4/20/2019	vs. Philadelphia	L 14-19
5/6/2019	vs. Toronto	L 14-16*

GEORGIA SWARM 2019 REGULAR SEASON STATISTICS

RUI	NNERS																		
#	PLAYER	POS	GP	G	Α	PTS	PIM	PPG	PPA S	SHG \$	SHA	GWG	LB	то	FT	S	SPCT	SOG	FO
4	Thompson, Lyle	F	18	43	62	105	6	8	13	1	1	4	94	32	16	220	.195	158	4-9
83	Staats, Randy	F	17	37	59	96	12	3	15	0	3	2	45	44	4	229	.162	160	0-0
32	Jackson, Shayne	F	18	31	49	80	13	8	9	4	0	3	69	31	0	151	.205	112	0-0
9	Cattoni, Holden	F	18	27	53	80	13	8	14	1	0	1	59	38	3	182	.148	119	0-0
28	Williams, Zed	Т	18	22	23	45	11	0	0	0	2	0	69	23	4	124	.177	86	0-0
2	Thompson, Miles	F	18	23	20	43	12	7	7	0	0	0	39	38	1	157	.146	100	0-0
55	Cole, Bryan	Т	15	10	14	24	14	0	0	1	0	0	63	14	11	40	.250	29	0-0
24	MacIntosh, Jordan	Т	15	12	11	23	4	0	0	3	2	0	121	22	10	39	.308	34	143-318
21	Bomberry, Brendan	Т	17	7	10	17	31	1	0	0	0	1	61	12	10	25	.280	23	0-1
27	Wiedemann, Adam	D	17	4	9	13	2	0	1	0	1	0	91	8	10	17	.235	13	0-0
22	Thompson, Jerome	F	9	3	9	12	6	0	0	0	0	1	28	19	2	36	.083	22	2-6
44	Tutton, Chad	Т	18	4	7	11	17	0	0	1	0	0	77	10	16	28	.143	22	0-0
30	Poulin, Mike	G	16	0	10	10	0	0	0	0	2	0	17	0	0	0	.000	0	0-0
13	Sellars, Connor	D	18	3	5	8	2	0	0	0	0	0	65	5	12	6	.500	4	58-150
33	Dunn, Matt	D	16	1	5	6	8	0	1	0	0	0	36	3	5	8	.125	6	0-0
10	Crepinsek, Alex	D	18	1	4	5	4	0	0	1	0	0	76	3	12	1	1.000	1	0-0
	X Ranagan, John	D	13	1	4	5	4	0	0	0	0	0	25	4	10	10	.100	6	6-28
5	Tinney, Joel	F	5	1	4	5	4	0	0	0	0	0	20	5	0	24	.042	16	0-0
25	Stouros, Leo	D	18	0	3	3	13	0	0	0	1	0	58	3	6	3	.000	1	0-0
45	Noble, Jason	D	18	0	1	1	18	0	0	0	0	0	52	4	22	2	.000	1	0-0
29	Orleman, Kevin	G	5	0	1	1	0	0	0	0	0	0	3	0	0	0	.000	0	0-0
17	Ferreira, Tyler	D	2	0	1	1	2	0	0	0	0	0	2	1	2	0	.000	0	0-0
	X Halftown, LeRoy	F	0	0	0	0	0	0	0	0	0	0	0	0	0	0	.000	0	0-0
	TOTALS:	-	18	230	364	594	210	35	60	12	12	12	1170	319	156	1302	.177	913	213-512

GO	GOALTENDERS													
#	GOALTENDER	GP MIN	W	L	GA	GAA	SV SV%							
30	Poulin, Mike	17899:32	11	4	164	10.94	621 .791							
29	Orleman, Kevin	18162:32	1	1	39	14.40	103 .725							
1	Wende, Craig	1 17:54	0	1	5	16.76	12 .706							
	TOTALS:	18 -	12	6	210	11.67	736 .778							

GEORGIA SWARM 2019 PLAYOFF STATISTICS

RUNNERS

#	PLAYER	POS	GP	G	Α	PTS	PIM	PPG F	PPA S	HG S	SHA	GWG	LB	то	FT	S	SPCTS	SOG	FO
32	Jackson, Shayne	F	1	2	6	8	0	0	1	0	0	0	0	4	0	7	.286	6	0-0
4	Thompson, Lyle	F	1	3	4	7	0	0	1	0	0	0	7	3	1	15	.200	11	0-0
83	Staats, Randy	F	1	3	3	6	0	1	0	0	0	0	0	5	0	15	.200	9	0-0
9	Cattoni, Holden	F	1	2	3	5	0	0	2	0	0	0	0	3	0	13	.154	9	0-0
24	MacIntosh, Jordan	Т	1	1	2	3	0	0	0	0	0	0	13	4	0	3	.333	2	23-31
2	Thompson, Miles	F	1	1	1	2	0	1	0	0	0	0	0	1	1	5	.200	3	0-0
55	Cole, Bryan	Т	1	0	2	2	0	0	0	0	0	0	3	2	0	4	.000	3	0-0
21	Bomberry, Brendan	Т	1	1	0	1	0	0	0	0	0	0	2	0	0	1	1.000	1	0-0
28	Williams, Zed	Т	1	1	0	1	0	0	0	0	0	0	2	3	0	5	.200	3	0-0
25	Stouros, Leo	D	1	0	1	1	2	0	0	0	0	0	1	0	0	0	.000	0	0-0
27	Wiedemann, Adam	D	1	0	1	1	0	0	0	0	0	0	10	0	0	0	.000	0	0-0
30	Poulin, Mike	G	1	0	1	1	0	0	0	0	0	0	5	0	0	0	.000	0	0-0
10	Crepinsek, Alex	D	1	0	0	0	0	0	0	0	0	0	6	1	0	0	.000	0	0-0
13	Sellars, Connor	D	1	0	0	0	0	0	0	0	0	0	5	1	0	1	.000	0	2-3
17	Ferreira, Tyler	D	1	0	0	0	0	0	0	0	0	0	2	0	0	1	.000	1	0-0
33	Dunn, Matt	D	1	0	0	0	0	0	0	0	0	0	1	0	0	0	.000	0	0-0
44	Tutton, Chad	Т	1	0	0	0	2	0	0	0	0	0	4	0	1	2	.000	1	0-0
45	Noble, Jason	D	1	0	0	0	2	0	0	0	0	0	6	0	3	0	.000	0	0-0
5	Tinney, Joel	F	0	0	0	0	0	0	0	0	0	0	0	0	0	0	.000	0	0-0
22	Thompson, Jerome	F	0	0	0	0	0	0	0	0	0	0	0	0	0	0	.000	0	0-0
29	Orleman, Kevin	G	0	0	0	0	0	0	0	0	0	0	0	0	0	0	.000	0	0-0
	TOTALS:	-	1	14	24	38	6	2	4	0	0	0	67	27	6	72	.194	49	25-34

GOALTENDERS

#	GOALTENDER	GP	MIN	W	L	GA	GAA	SV SV%
29	Orleman, Kevin	1	0:00	0	0	0	.00	0.000
	X Wende, Craig	0	0:00	0	0	0	.00	0.000
30	Poulin, Mike	1	59:59	0	1	15	15.00	32 .681
	TOTALS:	1	-	0	1	16	16.00	32 .667

GEORGIA SWARM REGULAR SEASON CAREER RECORDS

Games Played	GP	Assists A		Faceoff Wins	FOW	Penalty Minutes	PIM	Goalie Minutes	MIN
Name	No.	Callum Crawford	316	Jordan MacIntosh	1536	Andrew Suitor	222	Nick Patterson	4244
Jordan MacIntosh	134	Shayne Jackson	309	Travis Hill	339	Sean Pollock	184	Mike Poulin	2864
Shayne Jackson	124	Kiel Matisz	207	Mark Miyashita	247	Travis Hill	176	Tyler Carlson	1662
Alex Crepinsek	122	Lyle Thompson	206	Jay Thorimbert	180	Ryan Cousins	167	Zach Higgins	1584
Nick Patterson	107	Randy Staats	202	D'Arcy Berthiaume	148	Jason Noble	160	Matt Disher	1516
Jason Noble	107	Sean Pollock	200	Andrew Suitor	132	Ryan Sharp	140	Brodie MacDonald	1239
Sean Pollock	105	Ryan Ward	196	Connor Sellars	117	Eric Pacey	133	Kevin Croswell	952
Jon Sullivan	104	Ryan Benesch	193	Craig Conn	79	Mike Kilby	119	Evan Kirk	809
Kiel Matisz	98	Jordan MacIntosh	190	Darren Halls	59	Jon Sullivan	105	Kevin Orleman	162
Noah Talbot	94	Chad Culp 137		Kevin Fines	50	Mitch Belisle	102		
Callum Crawford	92			Lyle Thompson	50			Goalie Saves	Saves
		Points PTS		· ·		Forced Turnovers	FT	Nick Patterson	2667
		Shayne Jackson	524	Loose Balls	LB	(Official Since 2011)		Mike Poulin	1959
Goals	G	Callum Crawford	477	Jordan MacIntosh	1294	Jordan MacIntosh	159	Zach Higgins	994
Shayne Jackson	215	Lyle Thompson	367	Alex Crepinsek	517	Alex Crepinsek	94	Tyler Carlson	949
Lyle Thompson	161	Randy Staats	336	Shayne Jackson	481	Jason Noble	91	Matt Disher	947
Callum Crawford	161	Ryan Benesch	334	Ryan Cousins	448	Andrew Suitor	87	Brodie MacDonald	800
Ryan Benesch	141	Sean Pollock	331	Andrew Suitor	428	David Earl	81	Kevin Croswell	623
Jordan MacIntosh	138	Jordan MacIntosh	328	Lyle Thompson	424	Chad Tutton	72	Evan Kirk	546
Randy Staats	134	Kiel Matisz	325	Jon Sullivan	385	Greg Downing	66	Kevin Orleman	103
Sean Pollock	131	Ryan Ward	310	Callum Crawford	382	Jeff Gilbert	65		
Miles Thompson	122	Miles Thompson	241	Sean Pollock	377	Lyle Thompson	64	Goalie Wins	Wins
Kiel Matisz	118			Kiel Matisz	373	Joel White	62	Nick Patterson	38
Ryan Ward	114							Mike Poulin	34
								Tyler Carlson	11
								Zach Higgins	9
									-

8

7

5

Matt Disher

Evan Kirk Kevin Croswell

Brodie Macdonald 8

GEORGIA SWARM PLAYOFF CAREER RECORDS

FOW

Games Played Jordan MacIntosh 11 Alex Crepinsek 9 Shayne Jackson 9 Mitch Belisle 8 Kiel Matisz 7 Jason Noble 7 Randy Staats 7 Lyle Thompson 7 Miles Thompson 7 Six players with 6

GP

G

17

16

14

13

12

12

9

8

7

7

Goals

Shayne Jackson Randy Staats Lyle Thompson Miles Thompson Jordan Hall Ryan Benesch Kiel Matisz Jordan MacIntosh Callum Crawford Johnny Powless

Assists	A
Shayne Jackson	30
Lyle Thompson	23
Randy Staats	22
Ryan Benesch	20
Callum Crawford	19
Kiel Matisz	16
Jordan MacIntosh	11
Chad Culp	9
Johnny Powless	9
Joel White	8
Points Shayne Jackson Randy Staats Lyle Thompson Ryan Benesch Callum Crawford Kiel Matisz Jordan Hall Miles Thompson Jordan MacIntosh Johnny Powless	PTS 47 38 37 32 26 25 19 19 19 16

Faceoff Wins Jordan MacIntosh	FOV 145
Travis Hill	22
Andrew Suitor	16
Jay Thorimbert	16
Mark Miyashita	11
Loose Balls	LB
Jordan MacIntosh	84
Joel White	47
Lyle Thompson	45
Ethan O'Connor	35
Callum Crawford	33
Andrew Suitor	32
Alex Crepinsek	32
Jason Noble	30
Miles Thompson	30
Mitch Belisle	29
Ryan Benesch	29

r enalty minutes	1 114
Andrew Suitor	33
Jordan MacIntosh	32
Jason Noble	11
Jon Sullivan	9
Jamie Taylor	7
Tyler Hass	7
Randy Staats	6
Mitch Belisle	6
Jeff Gilbert	6
David Earl	6
Chad Tutton	6
Forced Turnovers (Official Since 2011) Joel White Tyler Hass Lyle Thompson Jason Noble David Earl Jordan MacIntosh Jeff Gilbert	FT 14 8 7 7 7 7 6
(Official Since 2011) Joel White Tyler Hass Lyle Thompson Jason Noble David Earl Jordan MacIntosh Jeff Gilbert Leo Stouros	14 8 7 7 7 7 6 5
(Official Since 2011) Joel White Tyler Hass Lyle Thompson Jason Noble David Earl Jordan MacIntosh Jeff Gilbert Leo Stouros Dan Ball	14 8 7 7 7 6 5 4
(Official Since 2011) Joel White Tyler Hass Lyle Thompson Jason Noble David Earl Jordan MacIntosh Jeff Gilbert Leo Stouros Dan Ball Miles Thompson	14 8 7 7 7 6 5 4 4
(Official Since 2011) Joel White Tyler Hass Lyle Thompson Jason Noble David Earl Jordan MacIntosh Jeff Gilbert Leo Stouros Dan Ball	14 8 7 7 7 6 5 4

Penalty Minutes

PIM

Goalie Minutes	MIN
Mike Poulin	361
Nick Patterson	217
Tyler Carlson	128
Evan Kirk	111
Goalie Saves	Saves
Mike Poulin	232
Nick Patterson	130
Goalie Wins	Wins
Mike Poulin	4
Tyler Carlson	1
Evan Kirk	1



GEORGIA SWARM SINGLE SEASON RECORDS

Goals Ryan Benesch Lyle Thompson Lyle Thompson Lyle Thompson Aaron Wilson Shayne Jackson Shayne Jackson Randy Staats Logan Schuss Randy Staats	G 46 45 43 40 40 39 37 36 36	Season 2011 2018 2017 2019 2010 2016 2017 2019 2014 2016	Penalty Minutes Travis Hill Andrew Suitor Andrew Suitor Ryan Sharp Mike Kilby Rory Smith Sean Pollock Ryan Cousins Mike Kilby Andrew Suitor	PIM 86 74 73 72 56 47 46 45 45 45 44	Season 2008 2012 2014 2008 2007 2011 2010 2005 2005 2005 2011
Assists Lyle Thompson Callum Crawford Callum Crawford Lyle Thompson Jordan Hall Randy Staats Randy Staats Callum Crawford Ryan Benesch Jesse King	A 71 64 63 62 60 59 59 58 55 55	Season 2017 2010 2013 2019 2017 2016 2019 2012 2010 2016	Faceoffs Won Jordan MacIntosh Jordan MacIntosh Jordan MacIntosh Jordan MacIntosh Jordan MacIntosh Jordan MacIntosh Jordan MacIntosh Jordan MacIntosh Mark Miyashita	FOW 241 213 198 185 180 164 151 143 129	Season 2013 2016 2017 2014 2018 2010 2015 2012 2019 2007
Points Lyle Thompson Lyle Thompson Callum Crawford Randy Staats Ryan Benesch Callum Crawford Randy Staats Aaron Wilson Lyle Thompson Shayne Jackson	Pts 116 105 96 95 95 95 95 89 86 85	Season 2017 2019 2010 2019 2011 2013 2016 2010 2018 2018	Forced Turnovers Joel White Andrew Suitor Greg Downing Jordan MacIntosh Jeff Gilbert Jordan MacIntosh Andrew Suitor Jordan MacIntosh Jason Noble Jordan MacIntosh Chad Tutton	FT 32 31 28 27 26 26 25 25 25 24 24 24	Season 2016 2014 2017 2012 2016 2012 2014 2014 2015 2016
Loose Balls Jordan MacIntosh Jordan MacIntosh Jordan MacIntosh Jordan MacIntosh Jordan MacIntosh Jordan MacIntosh Jay Thorimbert Joel White Lyle Thompson Lyle Thompson	LB 204 197 182 171 153 153 152 143 126 123	Season 2014 2013 2016 2015 2012 2017 2010 2016 2017 2018	Saves Mike Poulin Mike Poulin Mike Poulin Nick Patterson Zach Higgins Brodie MacDonald Matt Disher Nick Patterson Nick Patterson Nick Patterson	Svs 692 646 621 598 526 526 512 497 459 430	Season 2018 2017 2019 2008 2015 2016 2005 2011 2010 2007

GEORGIA SWARM ALL-TIME RECORDS VS. OPPONENTS

	REGULAR SEASON								PLAYOFFS									
		ROA	D		ном	E	(OVER	4 <i>LL</i>		ROAL	ס		ном	E	C) VER/	ALL
	GP	W	L	GP	W	L	GP	W	L	GP	W	L	GP	W	L	GP	W	L
Buffalo	19	6	13	16	6	10	35	12	23	2	0	2	-	-	-	2	0	2
Calgary	13	4	9	9	3	6	22	7	15									
Colorado	13	4	9	14	5	9	27	9	18	1	1	0	-	-	-	1	1	0
Halifax	16	7	9	17	8	9	33	15	18	1	0	1	1	0	1	2	0	2
(as Halifax)																		
(as Rochester '95-'19)	16	7	9	17	8	9	33	15	18	1	0	1	1	0	1	2	0	2
NE Black Wolves	20	10	10	20	14	6	40	24	16	1	0	1	-	-	-	1	0	1
(as NE Black Wolves)	9	4	5	9	7	2	18	11	7	1	0	1	-	-	-	1	0	1
(as Philadelphia '87-'14)	11	6	5	11	7	4	22	13	9									
Philadelphia '19	1	1	0	1	0	1	2	1	1									
San Diego	-	-	-	1	1	0	1	1	0									
Saskatchewan	8	4	4	10	5	5	18	9	9	1	1	0	2	1	1	3	2	1
(as Saskatchewan)	2	1	1	3	2	1	5	3	2	1	1	0	1	1	0	2	2	0
(as Edmonton)	6	3	3	7	3	4	13	6	7	-	-	-	1	0	1	1	0	1
Toronto	13	7	6	13	7	6	26	14	12	2	2	0	2	1	1	4	3	1
Vancouver	13	6	7	10	10	0	23	16	7	1	0	1	1	0	1	2	0	2
(as Van. Warriors)	-	-	-	1	1	0	1	1	0									
(as Van. Stealth)	4	2	2	2	2	0	5	4	2									
(as Was.Stealth)	6	2	4	5	5	0	11	7	4	1	0	1	1	0	1	2	0	2
(as San Jose)	3	2	1	2	2	0	5	4	1									
Anaheim	1	1	0	1	0	1	2	1	1									
Arizona	1	0	1	1	1	0	2	1	1									
Boston	1	0	1	2	0	2	3	0	3									
Chicago	3	2	1	3	1	2	6	3	3									
Orlando	1	1	0	5	3	2	6	4	2	-	-	-	1	0	1	1	0	1
(as Orlando)	-	-	-	1	0	1	1	0	1									
(as NY Titans)	1	1	0	4	3	1	5	4	1	-	-	-	1	0	1	1	0	1
Portland	3	3	0	3	1	2	6	4	2									

GEORGIA SWARM ALL-TIME DRAFT HISTORY

From

Rochester Inst. Of Tech.

Robert Morris University

Hobart College

2019	Entry	Draft
------	-------	-------

Rd(overall)	Player Chosen
1(11)	Kason Tarbell
1(13)	Ryan MacSpadyen
2(21)	Matt Marinier
2(22)	Marshal King
3(44)	TJ Comizio
4(54)	Braiden Davis
4(59)	Gunnar Schimoler
5(74)	Jordan Gillis
5(75)	Mikey Herring
6(87)	No Pick

From

UMBC

From

Hamilton Jr B

Cornell University

Burlington Chiefs Jr. A

Villanova University

University of Vermont

University of Virginia

Syracuse University

Belmont Abbey College

Brampton Excelsiors

Whitby Warriors

Lehigh University

Limestone College New Westminster

Whitby Warriors Hobart University

Orangeville

From

Seneca War Chiefs

University of Albany

University of Albany

University of Maryland

University of Maryland

Belmont Abbey College Colgate University

University of Notre Dame Marquette University

Syracuse University

University of Albany

Syracuse University

Robert Morris University

Notre Dame University

Ohion State University

University of Albany

New England College

Trent University

Ohio State University University of North Carolina

Burlington Chiefs

Six Nations

From

From

Brampton Six Nations

Brampton

From Ohio State

Cornell

Denver

UMBC

Lovola

Detroit

Ohio State

Stony Brook

Robert Morris University Limestone College

Minnesota

From Ohio State University

RIT Salisbury College Adrian College Brock University Yale University

Johns Hopkins

Peterborough

Barrie Jr A

Mimico Jr A

From University of Virginia

Johns Hopkins University

NY Institute of Technology

University of Notre Dame

Mercy College

Drexel University

2018 Entry Draft

Rd(overall)	Player Chosen
1(7)	Brendan Bomberr
1(8)	Adam Wiedemann
2(18)	Joel Tinney
2(19)	Steven Orleman
2(20)	LeRoy Halftown
4(46)	Justin Lemcke
4(47)	John Sexton
5(60)	Tanner Poole
5(61)	Nolan Apers
6(71)	Sawyer Howell

2017 Entry Draft

Rd(overall)	Player Chosen
1(4)	Zed Williams
1(7)	Colton Watkinson
2(15)	Drew Belgrave
2(20)	Ethan Schott
3(24)	Frank Brown
3(32)	Mason Jones
4(42)	Nick Farrus
5(47)	Bennett Drake
5(50)	Isaiah Davia-Allen
6(59)	Adam Osika

2016 Entry Draft

Rd(overall)	Player Chosen
1(4)	Bryan Cole
1(10)	Connor Sellars
2(17)	Leo Stouros
2(20)	Warren Hill
3(22)	Lachlan Elder
3(25)	Brayden Hill
3(28)	Matt Kavanagh
5(44)	Liam Byrnes

2015 Entry Draft

Rd(overall)	Player Chosen
1(1)	Lyle Thompson
1(3)	Jesse King
1(5)	Chad Tutton
1(6)	Randy Staats
2(20)	Thomas Hoggarth
3(29)	Michael Seidel
5(43)	Nick Ossello
6(50)	Rick Lewis

2014 Entry Draft

Rd(overall)	Player Chosen
1(3)	Miles Thompson
1(5)	Shane MacDonald
2(10)	Joe Maracle
4(29)	Eric Guiltinan
5(38)	Pat Miles
5(40)	Paxton Leroux

2013 Entry Draft

Rd(overall)	Player Chosen
1(1)	Logan Schuss
1(2)	Jason Noble
1(4)	Cameron Flint
1(7)	Scott Jones
3(21)	Reid Acton
3(23)	Zach Palmer
4(29)	Jordan Houtby
5(39)	Dominique Alexander
5(42)	JJ Laforet
6(52)	Nicholas Jones

2012 Entry Draft

Rd(overall)	Player Chosen
1(2)	Brock Sorensen
1(3)	Kiel Matisz
1(4)	Shayne Jackson
1(10)	Alex Crepinsek
3(24)	Sam Bradman
4(37)	Tyler Tanguay
5(42)	Bryan Campbell
5(16)	Matt Gibson

2011 Entry Draft Rd(ove

1(4) 1(6)

2(12)

3(19)

3(27)

4(29)

4(31)

5(39)

6(48)

1(3)

1(4)

1(9)

2(13)

3(22)

4(30)

2(19)

2(20)

3(23)

3(25) 4(33)

5(43)

6(53)

1(8)

2(12)

3(22)

4(32) 5(39)

1(4)

2(15)

3(26)

5

erall)	Player Chosen
	Jordan McIntosh
	Evan Kirk
	Corbyn Tao
	Jay Card
	David Earl
	Brian Karalunas
	Patrick Smith
	Jeremy Boltus
	Todd Baxter

2011 Dispersal Draft Rd(or

verall)	Player Chosen
	Anthony Cosmo
	Josh Sanderson
	Greg Downing
	Mitch Belisle
	Jason Duboe
	Tyler Collins
	Pass

2010 Entry Draft Rd(over

all)	Player Chosen
	Brodie MacDonald
	Max Quinzani
	Christian Scuderi
	Justin Pennington
	Ryan Nizolek
	Parker McKee
	Max Poomper

2010 Dispersal Draft Rd(ov

verall)	Player Chosen
	Brendan Mundorf
	Stephen Peyser
	Jeff Bigas
	San Cocoziello
	Pass

2009 Entry Draft Rd(c

Rd(overall)	Player Chosen
2(16)	Bobby Snider
3(26)	John Glynn
4(37)	Peet Poillon
4(40)	Mike Timms
5(45)	PT Ricci

2009 Dispersal Draft Rd(ov

erall)	Player Chosen
	Peter Jacobs
	Matt Flindell
	Derek Malawsky

2008 Entry Draft

Rd(overall)	Player Chosen
1(9)	Sean Thomson
2(25)	Matt Bocklet
3(36)	Mike Leveille
4(45)	Matt Lalli
4(47)	Jordan Levine
5(58)	Jerry Lambe
5(60)	Tony McDevitt
6(71)	Steve Grossi

2008 Dispersal Draft (CHI) . Rd(overall) Player Chosen Mat Giles 1(8)

2008 Dispersal Draft (AZ) Player Chosen Rd(overall)

Rob Blasdell Luke Pinder

2007 Entry Draft Rd(o

1(9)

2(22)

1(3)

2(22)

3(27)

Rd(overall)	Player Chosen
1(2)	Merrick Thomson
2(25)	David Mitchell
3(37)	Drew Westervelt
3(41)	Jim Borell
6(74)	Adam Crystal
6(77)	Brian Hubschmann

2007 Dispersal Draft

Rd(overall) Player Chosen Rob Blasdell Jamie Rooney Brenden Thenhaus

Notre Dame
Villanova University
Robert Morris University
U.S. Military Academy
University of Denver
From
Coquitlam, BC
Duke University
Hofstra University
Rutgers University
University of Virginia Duke University
University of Virginia
onivorony or virginia

From Bellarmine University Cornell University UMBC University of Virginia Loyola College

From Bellarmine University Johns Hopkins University Syracuse University Colgate University University of Albany Georgetown University Duke University

Drexel University

From
University of Albany
Cornell University
UMBC
University of Maryland
Drexel University
University of Notre Dame

U

2006 Entry Draft Rd(overall) Dlav

Rd(overall)	Player Chosen
1(4)	Geoff Snider
1(5)	lan Llord
1(8)	Athan lanucci
4(43)	Kyle Dixon
5(56)	Pat Walsh
6(69)	Mike Culver
2005 Entry Dr	aft
Rd(overall)	Player Chosen

1(3)	Sean Greenhalgh
1(4)	Luke Wiles
1(90	Chad Thompson
2(22)	Kyle Harrison
3(27)	Benson Erwin
5(49)	John Christmas

2004 Entry Draft

Rd(overall)	Player Chosen	
1(5)	Rob Van Beek	
2(14)	Dan Fink	
3(25)	Scott Paterson	
4(36)	Brian Nee	
4(42)	Andy Murray	
5(48)	Kris Davis	
6(59)	Stephen Berger	
2004 Dispersal Draft		
Rd(overall)	Player Chosen	
1(7)	Matt Dwane	

2(14)	lan Hawksbee
2003 Entry D	
Rd(overall)	Player Chosen
1(3)	Ryan Ward
1(9)	Tom Haiek

1(0)	Torritiojok
3(30)	Michael Howley
4(41)	Kevin Brennan
5(51)	Pat Collins
6(61)	Michael Springer
7(72)	Michael Pape
10(83)	Kyle Sweeney

2003 Dispersal Draft		
Rd(overall)	Player Chosen	
1(4)	Kevin Howard	
2(15)	Jake Lawson	
3(26)	DJ Serr	

2002 Entry Draft

2002 Liniy Dian		
Rd(overall)	Player Chosen	
3(35)	Ashton McLean	
4(44)	Rob Coscia	
5(56)	Will Driscoll	
6(68)	Drew Cavadias	
7(80)	Paul Chamoun	
8(92)	Mike Lamonica	

2001 ExpansionDraft Player Chosen . Rd(overall) 9(33) Dan Martin

2001 Entry Draft			
Rd(overall)	Player Chosen		
3(36)	Mike Hominuck		
4(52)	Matt Striebel		
5(65)	Chris Campbell		
6(78)	Andrew Combs		
7(91)	Rodger Combs		
8(104)	Greg Patchuk		
9(117)	Matt Bailer		

2000 Entry Draft

Rd(overall)	Player Chose
1(4)	Jeff Ratcliffe
2(16)	Jay Jalbert
3(24)	Sam Bassett
4(33)	John Ciliberto
5(42)	Jeff Shirk
7(60)	Richard Brzes
8(69)	Scott Ward
9(78)	Doug Hill

From University of Denver St. Catharines, ON Hofstra University University of Virginia University of Notre Dame University of Virginia

From Cornell University University of Delaware Orillia, ON Johns Hopkins University Johns Hopkins University University of Virginia

From

Port Coquitlam, BC Whittier College Orangeville, ON Syracuse University Salisbury University Roanoke College Washington College

From Butler University Victoria, BC University of Maryland Duke University Georgetown University Syracuse University Cabrini Georgetown University

From Toronto, ON C.W. Post Penn State University C.W. Post Lemoyne College University of Maryland

From Washington

aii)	Player Chosen	
	Mike Hominuck	
	Matt Striebel	
	Chris Campbell	
	Andrew Combs	
	Rodger Combs	
	Greg Patchuk	
	Matt Bailer	

erall)	Player Chosen
	Jeff Ratcliffe
	Jay Jalbert
	Sam Bassett
	John Ciliberto
	Jeff Shirk
	Richard Brzeski
	Scott Ward
	Doug Hill

Princeton University Limestone University of Maryland Georgetown University Duke University Princeton University From

From St. Catharine, ON

UMBC Virginia Syracuse University University of Delaware University of Maryland Flmira Widner Peterborough, ON

GEORGIA SWARM ALL-TIME DRAFT HISTORY

1999 Entry D	raft		1997 Entry D	raft		1991 Entry Dr
Rd(overall)	Player Chosen	From	Rd(overall)	Player Chosen	From	Rd(overall)
1 ΄	Greg McCavera	Georgetown University	1 ΄	Rusty Kruger	Orangeville, ON	1
1	Gewas Schindler	Loyola University	2	Verigin Tutty	Vanouver	2
2	Matt Cutia	Syracuse University	3	Brad Downey	Coquitlam, BC	3
3	Jim Bruder	University of Delaware	4	David Stilley	Duke University	4
4	Brody Bush	Rutgers University	5	Jake Bergey	Salisbury State	5
5	Tucker Radebaugh	University of Virginia	6	George Atterbury	Washington College	•
6	Kurt Lunkenheimer	Princeton University	7	Jude Collins	North Carolina	1990 Entry Dra
-			8	Werner Krueger Johns Hopkins	University	Rd(overall)
1998 Entry D	raft		9	Tim Lucky	Mt. Washington	2
Rd(overall)	Player Chosen	From	-			3
1	Jamie Hanford	Loyola College	1996 Entry D	raft		4
2	Nathan Roost	Hobart College	Rd(overall)	Player Chosen	From	5
4	Todd Rassas	University of Notre Dame	1	Greg Traynor	Virginia	0
5	Andy Lopatin	Washington College	2	Mike Busza	Penn State	1989 Entry Dra
6	Marc Shaffer	St. Joseph's University	3	Ryan Traynor	Randolph-Macon	Rd(overall)
7	Steve Hettrich	Denison Universi-	0	Ryun nuynor		1
ty		Benicon eniversi	1995 Entry D	raft		2
7	Todd Evans	University of Maryland	Rd(overall)	Player Chosen	From	3
8	Vince Ferraro	Yale University	1	Matt Dwan	Loyola College	1
8	Todd Snellenburg	Drexel University	1	Peter Jacobs	Johns Hopkins University	5
9	Steve Phipps	Salisbury State	2	Scott Conklin	Princeton University	5
3	Steve Flihhe	Salisbury State	2	Erik Miller		4000 Entry Dr
			3		Salisbury College	1988 Entry Dra
			3	Joe Christie	Drexel	Rd(overall)

Draft Player Chosen Rob Shek John Dick Matt Panetta Bill Miller Brian Voelker

1990 Entry Draft				
Rd(overall)	Player Chosen			
2	Andy DeCicco			
3	Ted Nichols			
1	Tony Pavlik			
5	Brian Willard			

1989 Entry Di Rd(overall)	Player Chosen			
1	Chris Flynn			
2	Brett Davy			
3	Tom Goldstein			
4	Phill Willard			
5	John Holghaud			
1988 Entry Draft				

1 3

4 5

Rd(overall) Player Chosen Andy Wilson

Bill Dirrigl
Ricky Fried
Chris Dent

From Towson State Pennsylvania Johns Hopkins University Hobart Johns Hopkins University

From Rutgers University Loyola College Loyola College Maryland

From Pennsylvania North Carolina Cornell Maryland Loyola College

From Loyola College Syracus University UMBC Penn State



GEORGIA SWARM ALL-TIME COACHING HISTORY

		Red	gular Seas	son		Playoffs	
Season	Coach	Won	Lost	Win Pct.	Won	Lost	Win Pct.
2005	Simpson, Mike	5	11	.313	-	-	-
	Total	5	11	.313	0	0	.000
2006	Mueller, Adam	8	8	.500	0	1	.000
	Total	8	8	.500	0	1	.000
2007	Jacobs, Duane	9	7	.563	0	1	.000
2008	Jacobs, Duane	10	6	.625	0	1	.000
2009	Jacobs, Duane	6	10	.375	-	-	-
	Total	25	23	.521	0	2	.000
2010	Lines, Mike	5	11	.313	0	1	.000
2011	Lines, Mike	8	8	.500	0	1	.000
2012	Lines, Mike	3	3	.500	1	1	.500
	Total	16	22	.421	1	3	.250
	Sullivan, Joe	6	4	.600	1	1	.500
2013	Sullivan, Joe	7	9	.438	-	-	-
2014	Sullivan, Joe	4	14	.222	-	-	-
2015	Sullivan, Joe	6	12	.333	-	-	-
	Total	23	39	.371	1	1	.500
2016	Comeau, Ed	8	10	.444	0	1	.000
2017	Comeau, Ed	13	5	.722	4	0	1.000
2018	Comeau, Ed	11	7	.611	0	1	.000
2019	Comeau, Ed	12	6	.667	0	1	.000
	Total	44	28	.611	4	3	.571
	Grand Total	121	131	.480	6	10	.375

GEORGIA SWARM ALL-TIME SCHEDULE & RESULTS

2005 Seasor	ı		2008 Seas	on		2011 Seaso	on	
Date (Opponent	Result	Date	Opponent	Result	Date	Opponent	Result
1/1/2005 (@ Rochester	W 12-11	1/11/2008	@ Toronto	W 17-16	1/8/2011	vs. Rochester	L 10-11
1/15/2005 (@ Toronto	L 15-19	1/12/2008	vs. Toronto	W 11-4	1/14/2011	@ Washington Stealth	W 16-8
1/21/2005	vs. Buffalo	L 10-15	1/26/2008	@ Rochester	W 18-17	1/22/2011	vs. Edmonton	W 9-8
1/22/2005 (@ San Jose	W 9-8	2/2/2008	@ San Jose	W 14-12	1/29/2011	vs. Washington Stealth	W 11-10
1/28/2005	vs. Anaheim	L 7-8	2/8/2008	vs. NY Titans	W 16-9	2/4/2011	@ Buffalo	L 12-15
2/11/2005	vs. Toronto	L 9-15	2/10/2008	vs. Portland	W 14-13	2/12/2011	@ Rochester	L 10-12
2/18/2005 (@ Arizona	L 16-17	2/16/2008	@ Buffalo	L 14-16	2/19/2011	vs. Boston	L 11-14
	vs. Philadelphia	L 17-18	2/22/2008	@ Philadelphia	L 8-17	2/20/2011	@ Colorado	W 12-10
	@ Philadelphia	L 8-15	3/8/2008	@ Buffalo	L 7-11	3/4/2011	@ Colorado	W 11-10
	vs. Buffalo	L 16-23	3/14/2008		W 13-9	3/25/2011	@ Edmonton	L 13-14
	@ Buffalo	L 11-13	3/29/2008	@ Chicago	L 10-15	3/27/2011	vs. Buffalo	L 9-12
	vs. Rochester	W 12-11	4/5/2008	vs. NY Titans	W 12-9	4/1/2011	@ Calgary	L 12-15
	@ Rochester	L 11-20	4/12/2008		W 15-14	4/2/2011	vs. Calgary	W 13-8
	vs. Colorado	L 9-15	4/19/2008	vs. Rochester	L 8-11	4/9/2011	0,	L 15-16
	@ Anaheim	W 12-11	4/25/2008	vs. Chicago	L 10-12	4/16/2011	vs. Philadelphia	W 11-9
	vs. Philadelphia	W 14-12	4/26/2008	@ Chicago	W 12-11	4/23/2011	vs. Colorado	W 12-8
4/13/2003		VV 1 1 -12	5/3/2008	vs. NY Titans	L 8-11*		vs. Washington Stealth	
2006 Seasor	n		3/3/2000	vs. INT TILd115	L 0-11	4/30/2011	vs. washington Stealth	L 0-14
	Opponent	Result	2009 Seas	on		2012 Sease	on	
1/6/2006	vs. Philadelphia	L 11-15	Date	Opponent	Result	Date	Opponent	Result
	@ Philadelphia	W 13-10	1/3/2009	@ Portland	W 11-7	1/14/2012	@ Colorado	L 14-20
	@ Calgary	W 12-8	1/10/2009	0	W 10-7		vs. Buffalo	W 19-11
	vs. Rochester	L 6-12	1/24/2009	vs. Buffalo	L 9-10	2/4/2012	@ Rochester	L 14-16
	vs. Rochester	L 9-10	2/6/2009	@ Calgary	L 8-13		vs. Edmonton	W 10-9
	@ Edmonton	W 7-6	2/7/2009	vs. Colorado	L 8-13		vs. Rochester	W 9-6
	vs. Philadelphia	W 11-10	2/20/2009	vs. Boston	L 12-16		vs. Colorado	L 7-12
	@ Buffalo	L 9-14	2/21/2009	@ Philadelphia	L 12-13			W 15-7
	@ Toronto	L 8-13	2/27/2009	@ Toronto	W 13-10	3/3/2012	@ Calgary	W 15-11
	@ Buffalo	W 11-8	2/28/2009	@ Buffalo	W 16-15	3/17/2012		L 10-13
	@ Portland	W 14-12	3/14/2009	@ Philadelphia	W 13-12		0	
	vs. Buffalo	L 11-13	3/22/2009	@ Colorado	L 11-13		vs. Calgary	L 10-15
	vs. Toronto	W 10-9	3/28/2009	•	L 10-13		@ Edmonton	L 8-9
		L 9-10	4/3/2009	@ San Jose	L 8-18	3/31/2012 4/6/2012	@ Philadelphia	W 13-9
	@ Rochester /s. San Jose	W 9-8	4/3/2009	vs. Edmonton	W 9-7			
				vs. Portland	L 14-19		vs. Washington Stealth vs. Philadelphia	
	vs. Portland	L 8-13	4/11/2009					W 15-10
4/23/2006 (@ Buffalo	L 10-11*	4/10/2009	vs. NY Titans	L 10-12		vs. Colorado	W 16-13
2007 6			2040 0			5/5/2012	@ Colorado	W 14-10*
2007 Seasor Date			2010 Sease		Result	5/12/2012	vs. Edmonton	L 3-15*
	Opponent Result /s. Chicago	L 10-11	Date 1/10/2010	Opponent @ Calgary	L 7-12	2013 Seaso	on	
	vs. Rochester	W 11-10	1/15/2010		W 12-10			Decult
				• •		Date	Opponent	Result
	@ Buffalo	L 13-22	1/22/2010	vs. Colorado	L 14-15	1/12/2013	0	L 12-13
	@ Calgary	L 14-15	1/30/2010	@ Buffalo	L 7-11	1/25/2013	@ Toronto	L 12-13
	@ Portland	W 11-8	2/5/2010	@ Washington Stealth			vs. Washington Stealth	
2/17/2007 (W 15-14		vs. Washington Stealth			@ Colorado	
2/18/2007		W 17-14		vs. Colorado	W 15-5	2/8/2013	vs. Toronto	W 13-12
	@ Chicago	W 19-11	2/27/2010	@ Colorado	W 13-12		vs. Calgary	L 16-17
	vs. Buffalo	L 15-16	3/13/2010	0	L 11-20	2/22/2013	@ Edmonton	W 13-8
	vs. Philadelphia	W 11-9	3/26/2010		W 17-13		vs. Edmonton	L 9-14
	vs. Toronto	L 6-13	3/27/2010	@ Edmonton	L 14-16	3/3/2013	@ Washington Stealth	
	vs. Colorado	L 9-11	4/3/2010	vs. Edmonton	L 12-13	3/8/2013	@ Calgary	L 15-19
	@ Toronto	W 13-11	4/9/2010	vs. Rochester	L 11-12	3/16/2013	vs. Washington Stealth	
	@ Rochester	L 9-19	4/10/2010	@ Boston	L 8-13	3/29/2013	vs. Philadelphia	W 20-11
	Philadelphia	W 11-8	4/17/2010	vs. Philadelphia	L 12-13	4/6/2013	vs. Buffalo	W 21-7
4/14/2007	vs. Arizona	W 16-15	4/24/2010	vs. Orlando	L 11-12	4/7/2013	@ Philadelphia	L 13-15
4/22/2007 (@ Buffalo	L 8-14*	5/1/2010	@ Washington Stealth	L 10-14*	4/13/2013	@ Colorado	W 17-12
						4/20/2013	vs. Colorado	L 14-16
						1/28/2013	@ Toronto	\M/ 20_11*

4/28/2013 @ Toronto

5/4/2013 @ Rochester

W 20-11*

L 10-12*

GEORGIA SWARM ALL-TIME SCHEDULE & RESULTS

2014 Seaso		
Date 12/28/2013 1/11/2014 1/18/2014 2/1/2014 2/1/2014 2/1/2014 2/2/2014 2/22/2014 2/22/2014 3/8/2014 3/23/2014 3/23/2014 3/23/2014 4/4/2014 4/12/2014 4/12/2014 4/26/2014	Opponent @ Rochester @ Vancouver Stealth @ Philadelphia ws. Philadelphia @ Colorado ws. Calgary ws. Edmonton @ Philadelphia @ Buffalo ws. Toronto ws. Buffalo @ Calgary ws. Rochester ws. Buffalo ws. Colorado ws. Colorado ws. Toronto	Result L 6-8 L 5-8 W 11-10 L 8-15 L 12-14 L 13-15 L 9-14 L 12-14 W 15-14 L 9-12 L 8-9 W 10-9 L 11-15 L 14-15 L 9-12 W 10-9 L 12-18 L 6-8
2015 Seaso	on	
Date 1/3/2015 1/10/2015 1/24/2015 2/6/2015 2/13/2015 2/14/2015 2/14/2015 3/14/2015 3/15/2015 3/29/2015 4/3/2015 4/3/2015 4/11/2015 4/12015 5/2/2015 5/2/2015	Opponent vs. Colorado @ Edmonton @ NE Black Wolves @ Buffalo vs. Rochester vs. Toronto @ Toronto @ Vancouver Stealth vs. NE Black Wolves @ Colorado @ Buffalo @ NE Black Wolves vs. NE Black Wolves vs. NE Black Wolves ws. Suffalo vs. Calgary vs. Edmonton vs. Rochester	Result L 13-20 W 14-10 W 19-13 L 12-15 W 7-6 L 4-16 L 9-14 L 15-21 L 9-10 L 8-12 U 13-9 W 12-8 L 2-10 L 9-12 L 6-10 L 12-16 W 13-12
2016 Seaso Date	on Opponent	Result
1/1/2016 1/9/2016 1/17/2016 1/30/2016 2/6/2016 2/20/2016 2/20/2016 2/28/2016 3/12/2016 3/12/2016 3/12/2016 4/10/2016 4/15/2016 4/22/2016 4/30/2016 5/6/2016	 @ Colorado L 15-16 vs. Toronto vs. NE Black Wolves @ Toronto @ Rochester @ Calgary vs. Buffalo @ NE Black Wolves @ Saskatchewan vs. Rochester vs. Colorado vs. NE Black Wolves @ Rochester @ NE Black Wolves W Rochester @ NE Black Wolves vs. Vancouver Stealth @ NE Black Wolves 	W 12-7 L 6-11 W 20-17 W 13-9 L 11-12 L 14-21 W 19-15 L 15-16 L 8-14 L 4-11 L 12-16 L 14-18 W 17-10 W 16-9 W 16-9 W 17-11 L 11-21 W 14-6 L 13-14*

2017 Season							
Date	Opponent	Result					
1/7/17	vs. Saskatchewan	W 18-10					
1/14/17	@ Buffalo	W 18-14					
1/20/17	vs. NE Black Wolves	W 14-9					
1/28/17	@ Vancouver Stealth	W 14-12					
2/4/17	@ Colorado	L 10-14					
2/11/17	vs. NE Black Wolves	W 17-15					
2/17/17	@ Toronto	W 13-12					
2/19/17	vs. Rochester	W 15-9					
3/4/17	@ Calgary	L 11-18					
3/12/17	@ NE Black Wolves	L 8-13					
3/17/17	vs. Calgary	W 17-8					
3/24/17	vs. Toronto	L 11-12					
4/1/17	vs. Colorado	W 21-13					
4/7/17	@ NE Black Wolves	W 21-12					
4/15/17	vs. Buffalo	W 17-16					
4/22/17	@ Buffalo	W 20-7					
4/28/17		W 13-10					
4/29/17	vs. Rochester	L 8-9					
5/13/17	@ Toronto	W 11-8*					
5/20/17	vs. Toronto	W 13-9*					
6/4/17	vs. Saskatchewan	W 18-14*\$					
6/10/17	@ Saskatchewan	W 15-14*\$					
0, 10, 11	e						
2018 Seas	0						
	0						
2018 Seas	son	L 11-13					
2018 Seas Date	son Opponent Result						
2018 Seas Date 12/8/17	son Opponent Result @ NE Black Wolves	L 11-13					
2018 Seas Date 12/8/17 12/23/17	son Opponent Result @ NE Black Wolves @ Colorado vs. Rochester vs. Saskatchewan	L 11-13 L 11-14 W 14-11 L 9-13					
2018 Seas Date 12/8/17 12/23/17 12/30/17	son Opponent Result @ NE Black Wolves @ Colorado vs. Rochester vs. Saskatchewan @ Calgary	L 11-13 L 11-14 W 14-11 L 9-13 W 15-12					
2018 Seas Date 12/8/17 12/23/17 12/30/17 1/6/18	son Opponent Result @ NE Black Wolves @ Colorado vs. Rochester vs. Saskatchewan @ Calgary @ Vancouver Stealth	L 11-13 L 11-14 W 14-11 L 9-13					
2018 Seas Date 12/8/17 12/23/17 12/30/17 1/6/18 1/13/18	son Opponent Result @ NE Black Wolves @ Colorado vs. Rochester vs. Saskatchewan @ Calgary	L 11-13 L 11-14 W 14-11 L 9-13 W 15-12 W 16-12 L 9-18					
2018 Seas Date 12/8/17 12/23/17 12/30/17 1/6/18 1/13/18 1/27/18 2/10/18 2/11/18	son Opponent Result @ NE Black Wolves @ Colorado vs. Rochester vs. Saskatchewan @ Calgary @ Vancouver Stealth @ Buffalo vs. Rochester	L 11-13 L 11-14 W 14-11 L 9-13 W 15-12 W 16-12 L 9-18 L 10-17					
2018 Seas Date 12/8/17 12/23/17 12/30/17 1/6/18 1/13/18 1/27/18 2/10/18 2/11/18 2/17/18	son Opponent Result @ NE Black Wolves @ Colorado vs. Rochester vs. Saskatchewan @ Calgary @ Vancouver Stealth @ Buffalo vs. Rochester vs. Toronto	L 11-13 L 11-14 W 14-11 L 9-13 W 15-12 W 16-12 L 9-18 L 10-17 W 14-13					
2018 Seas Date 12/8/17 12/23/17 12/30/17 1/6/18 1/13/18 1/27/18 2/10/18 2/11/18 2/17/18 3/2/18	Son Opponent Result @ NE Black Wolves @ Colorado vs. Rochester vs. Saskatchewan @ Calgary @ Vancouver Stealth @ Buffalo vs. Rochester vs. Toronto vs. Colorado	L 11-13 L 11-14 W 14-11 L 9-13 W 15-12 W 16-12 L 9-18 L 10-17 W 14-13 L 10-11					
2018 Seas Date 12/8/17 12/23/17 12/30/17 1/6/18 1/13/18 1/27/18 2/10/18 2/11/18 2/17/18 3/2/18 3/2/18 3/3/18	Son Opponent Result @ NE Black Wolves @ Colorado vs. Rochester vs. Saskatchewan @ Calgary @ Vancouver Stealth @ Buffalo vs. Rochester vs. Toronto vs. Colorado @ Toronto	L 11-13 L 11-14 W 14-11 L 9-13 W 16-12 L 9-18 L 10-17 W 14-13 L 10-11 W 12-7					
2018 Seas Date 12/8/17 12/23/17 12/30/17 1/6/18 1/13/18 1/27/18 2/10/18 2/11/18 2/17/18 3/2/18 3/2/18 3/3/18 3/10/18	Son Opponent Result @ NE Black Wolves @ Colorado vs. Rochester vs. Saskatchewan @ Calgary @ Vancouver Stealth @ Buffalo vs. Rochester vs. Toronto vs. Colorado @ Toronto @ Rochester	L 11-13 L 11-14 W 14-11 L 9-13 W 15-12 W 16-12 L 9-18 L 10-17 W 14-13 L 10-11 W 12-7 L 10-11					
2018 Seas Date 12/8/17 12/23/17 12/30/17 1/6/18 1/13/18 1/27/18 2/10/18 2/17/18 3/2/18 3/2/18 3/2/18 3/3/18 3/10/18 3/18/18	Son Opponent Result @ NE Black Wolves @ Colorado vs. Rochester vs. Saskatchewan @ Calgary @ Vancouver Stealth @ Buffalo vs. Rochester vs. Toronto vs. Colorado @ Toronto @ Rochester vs. Buffalo	L 11-13 L 11-14 W 14-11 L 9-13 W 15-12 W 16-12 L 9-18 L 10-17 W 14-13 L 10-11 W 12-7 L 10-11 W 14-10					
2018 Seas Date 12/8/17 12/23/17 12/30/17 1/6/18 1/13/18 1/27/18 2/10/18 2/11/18 2/17/18 3/2/18 3/3/18 3/10/18 3/18/18 3/24/18	Son Opponent Result @ NE Black Wolves @ Colorado vs. Rochester vs. Saskatchewan @ Calgary @ Vancouver Stealth @ Buffalo vs. Rochester vs. Toronto ws. Colorado @ Toronto @ Rochester vs. Buffalo vs. NE Black Wolves	L 11-13 L 11-14 W 14-11 L 9-13 W 15-12 W 15-12 L 9-18 L 10-17 W 14-13 L 10-17 W 12-7 L 10-11 W 12-7 L 10-11 W 14-10 W 17-12					
2018 Seas Date 12/8/17 12/23/17 12/30/17 1/6/18 1/13/18 1/27/18 2/10/18 2/11/18 2/17/18 3/2/18 3/3/18 3/10/18 3/18/18 3/24/18 4/8/18	Son Opponent Result @ NE Black Wolves @ Colorado vs. Rochester vs. Saskatchewan @ Calgary @ Vancouver Stealth @ Buffalo vs. Rochester vs. Toronto ws. Colorado @ Toronto @ Rochester vs. Buffalo vs. NE Black Wolves vs. Toronto	L 11-13 L 11-14 W 14-11 L 9-13 W 15-12 W 15-12 L 9-18 L 10-17 W 14-13 L 10-17 W 12-7 L 10-11 W 12-7 L 10-11 W 14-10 W 17-12 W 11-10					
2018 Seas Date 12/8/17 12/23/17 12/30/17 1/6/18 1/13/18 1/27/18 2/10/18 2/11/18 2/17/18 3/2/18 3/3/18 3/10/18 3/18/18 3/24/18 4/8/18 4/14/18	Son Opponent Result @ NE Black Wolves @ Colorado vs. Rochester vs. Saskatchewan @ Calgary @ Vancouver Stealth @ Buffalo vs. Rochester vs. Toronto @ Rochester vs. Colorado @ Toronto @ Rochester vs. Buffalo vs. NE Black Wolves vs. Toronto @ Saskatchewan	L 11-13 L 11-14 W 14-11 L 9-13 W 15-12 W 15-12 L 9-18 L 10-17 W 14-13 L 10-11 W 12-7 L 10-11 W 14-10 W 17-12 W 11-10 W 16-10					
2018 Seas Date 12/8/17 12/23/17 12/30/17 1/6/18 1/13/18 1/27/18 2/10/18 2/11/18 2/17/18 3/2/18 3/3/18 3/10/18 3/18/18 3/24/18 4/8/18 4/14/18 4/28/18	Son Opponent Result @ NE Black Wolves @ Colorado vs. Rochester vs. Saskatchewan @ Calgary @ Vancouver Stealth @ Buffalo vs. Rochester vs. Toronto @ Toronto @ Rochester vs. Buffalo vs. NE Black Wolves vs. Toronto @ Saskatchewan vs. Vancouver Stealth	L 11-13 L 11-14 W 14-11 L 9-13 W 15-12 W 16-12 L 9-18 L 10-17 W 14-13 L 10-11 W 12-7 L 10-11 W 14-10 W 17-12 W 11-10 W 11-10					
2018 Seas Date 12/8/17 12/23/17 12/30/17 1/6/18 1/13/18 1/27/18 2/10/18 2/11/18 2/17/18 3/2/18 3/3/18 3/10/18 3/18/18 3/24/18 4/8/18 4/14/18	Son Opponent Result @ NE Black Wolves @ Colorado vs. Rochester vs. Saskatchewan @ Calgary @ Vancouver Stealth @ Buffalo vs. Rochester vs. Toronto @ Rochester vs. Colorado @ Toronto @ Rochester vs. Buffalo vs. NE Black Wolves vs. Toronto @ Saskatchewan	L 11-13 L 11-14 W 14-11 L 9-13 W 15-12 W 15-12 L 9-18 L 10-17 W 14-13 L 10-11 W 12-7 L 10-11 W 14-10 W 17-12 W 11-10 W 16-10					

2019 Season					
Date	Opponent	Result			
12/15/2018	vs. NE Black Wolves	W 16-12			
12/28/2018	@ Toronto	W 12-11			
1/5/2019	vs. Vancouver Warriors	W 10-8			
1/12/2019	@ Philadelphia	W 13-11			
1/18/2019	@ Toronto	L 9-14			
1/19/2019	@ NE Black Wolves	L 12-13			
1/27/2019	vs. Saskatchewan	W 13-10			
2/1/2019	vs. NE Black Wolves	W 10-8			
2/2/2019	@ Rochester	W 16-12			
2/9/2019	vs. Buffalo	L 9-19			
2/16/2019	@ Colorado	L 8-10			
3/2/2019	vs. Rochester	W 15-11			
3/9/2019	@ Buffalo	W 14-9			
3/15/2019	@ Rochester	W 15-14			
3/22/2019	vs. Toronto	W 14-5			
4/5/2019	vs. San Diego	W 17-10			
4/12/2019	@ Calgary	L 13-14			
4/20/2019	vs. Philadelphia	L 14-19			
5/6/2019	vs. Toronto	L 14-16*			



HALIFAX THUNDERBIRDS TEAM INFORMATION



CURT STYRES Owner/General Manager



MIKE ACCURSI Head Coach



DANA JACKSON Media Relations

2019-20 Schedule							
DATE	AWAY	HOME	TIME ET				
12/7/19	New York	Halifax	6:00PM				
12/21/19	Rochester	Halifax	6:00PM				
12/28/19	Halifax	Buffalo	7:00PM				
1/11/20	Colorado	Halifax	6:00PM				
1/18/20	San Diego	Halifax	6:00PM				
1/25/20	Halifax	Calgary	9:30PM				
1/31/20	Halifax	Toronto	7:00PM				
2/15/20	Saskatchewan	Halifax	6:00PM				
2/21/20	Toronto	Halifax	6:00PM				
2/29/20	Halifax	Buffalo	7:00PM				
3/1/20	Halifax	New England	5:00PM				
3/8/20	Buffalo	Halifax	2:00PM				
3/14/20	Halifax	Rochester	7:00PM				
3/28/20	Halifax	Rochester	7:00PM				
4/3/20	Halifax	Vancouver	10:00PM				
4/18/20	Philadelphia	Halifax	12:00PM				
4/19/20	Halifax	Georgia	5:00PM				
4/25/20	Toronto	Halifax	6:00PM				

	2019 Season	
Date	Opponent	Result
12/29/18	vs. Philadelphia	W 13-9
1/5/2019	@ Buffalo	L 4-13
1/12/19	@ San Diego	L 10-12
1/19/19	@ Saskatchewan	L 7-12
1/26/19	vs. Buffalo	W 18-13
2/1/19	@ Philadelphia	L 14-15
2/2/19	vs. Georgia	L 12-16
2/9/19	@ NE Black Wolves	L 13-16
2/22/19	vs. Buffalo	L 9-16
3/2/19	@ Georgia	L 11-15
3/15/19	vs. Georgia	L 14-15
3/16/19	@ Toronto	L 13-15
3/23/19	vs. Calgary	L 9-12
3/31/19	@ NE Black Wolves	W 13-8
4/6/19	vs. Toronto	W 12-10
4/12/19	@ Colorado	W 10-9
4/20/19	vs. Vancouver Warriors	W 18-6
4/27/19	vs. NE Black Wolves	L 12-14

Owner & General Manager: Curt Styres
President & CEO: John Catalano
Vice President Operations: Tracy Johnson
Vice President Marketing & Corporate Partnerships: Avery Light
Director of Business Development & Digital Media: Charlie Ragusa
Relations: Dana Jackson
Phone:
Email: dana@halifaxthunderbirds.com
Head Coach: Mike Accursi
Assistant Coaches:
Athletic Trainer: Jamie Carlson
Athletic Performance Coach: Dan Noble
Equipment Manager: Dave Sowden

TEAM INFORMATION

Home Arena/Seating Capacity:	 Scotiaban	c Centre/11,903
NLL Team Established:	 1995	o(as Rochester)
Colors:	 	Orange, Purple

HALIFAX THUNDERBIRDS 2019 REGULAR SEASON STATISTICS

RUNNERS

INC.																			
#	PLAYER	POS	GP	G	Α	PTS	PIM	PPG	PPA S	SHG S	SHA	GWG	LB	то	FT	S	SPCT	SOG	FO
88	Jamieson, Cody	F	18	30	57	87	32	9	16	0	0	2	80	58	3	186	.161	125	0-0
17	Benesch, Ryan	F	8	18	15	33	0	3	4	0	2	0	42	23	0	95	.189	67	0-0
47	Jackson, Kyle	F	18	30	33	63	38	6	4	2	2	1	66	37	5	196	.153	136	0-0
11	Shanks, Austin	F	13	23	25	48	8	4	8	0	1	1	58	28	0	138	.167	91	0-0
	X Resetarits, Joe	F	10	15	28	43	4	2	9	0	0	1	45	26	0	113	.133	86	0-0
16	Burke, Mike	F	14	15	27	42	11	3	2	0	2	1	47	22	1	108	.139	84	0-0
21	Boushy, Chris	F	8	14	8	22	6	2	3	2	0	0	36	26	0	96	.146	59	0-0
	X Vitarelli, Cory	F	9	15	11	26	4	3	1	0	1	0	32	22	4	77	.195	55	0-0
4	Hossack, Graeme	D	18	8	16	24	12	1	2	1	0	0	164	16	25	48	.167	34	0-0
18	Withers, Jake	D	14	6	10	16	24	0	1	1	1	0	166	15	10	19	.316	15	275-367
	X Saunders, Pat	F	4	8	5	13	0	2	0	1	0	0	5	5	2	36	.222	25	0-0
10	Gillies, Brad	Т	18	4	8	12	0	0	1	0	1	0	89	9	9	30	.133	24	0-0
9	Robertson, Darryl	D	15	2	10	12	15	0	0	0	0	0	55	8	8	18	.111	12	0-0
13	Robinson, Brandon	F	10	4	6	10	6	0	1	0	0	0	36	4	3	24	.167	16	0-0
15	Theede, Dawson	F	8	3	7	10	13	0	0	0	0	0	29	17	2	42	.071	21	0-0
25	Barclay, James	D	16	1	7	8	16	0	0	0	0	0	60	10	15	5	.200	5	38-106
	X Campbell, Scott	D	10	4	3	7	13	0	0	1	0	0	46	8	7	18	.222	12	0-0
28	Keogh, Stephen	F	3	1	0	1	4	1	0	0	0	0	9	5	1	17	.059	9	0-0
12	Triolo, Mike	D	6	3	4	7	0	0	0	0	0	0	33	10	0	37	.081	24	0-0
45	Magnan, Luc	D	16	2	5	7	8	0	0	0	1	0	108	18	11	8	.250	5	0-0
44	Armstrong, Colton	D	7	3	3	6	7	0	0	0	0	0	14	6	5	13	.231	12	0-0
	X Powless, Quinn	F	3	1	4	5	0	0	0	0	0	0	5	3	1	7	.143	6	0-0
	X Milligan, Cam	F	3	1	2	3	0	0	0	0	0	0	5	7	0	6	.167	4	0-0
	X Dawson, Paul	D	10	0	3	3	18	0	1	0	0	0	34	7	5	5	.000	5	10-41
20	Van Schepen, Luke	D	13	0	2	2	4	0	0	0	0	0	39	9	9	4	.000	3	0-0
55	Goodleaf, Angus	G	13	0	2	2	5	0	0	0	0	0	9	2	0	0	.000	0	0-0
66	Fannell, Eric	F	2	1	0	1	2	0	0	0	0	0	7	6	0	9	.111	6	0-0
42	Horn, Oran	T	10	0	1	. 1	2	0	0	0	0	0	26	1	2	6	.000	4	0-0
5	Manley, Mike	D	7	0	1	1	4	0	1	0	0	0	31	1	2	1	.000	1	0-0
Ŭ	X Riley, Dylan	D	2	0	1	1	0	0	0	0	0	0	3	2	0	7	.000	4	0-0
	X Llord, Ian	D	9	0	0	0	8	0	0	0	0	0	24	3	8	2	.000	1	0-0
	X Smith, Billy Dee	D	2	0	0	0	16	0	0	0	0	0	0	0	1	0	.000	0	0-0
	X Simpson, Cameron	F	1	0	0	0	0	0	0	0	0	0	0	1	1	0	.000	0	0-0
	X Shewell, Eric	D	1	0	0	0	0	0	0	0	0	0	2	0	0	0	.000	0	0-0
22		D	0	0	0	0	0	0	0	0	0	0	0	0	0	0	.000	0	0-0
~~~	X Puskuldjian, Greg	F	0	0	0	0	0	0	0	0	0	0	0	0	0	0	.000	0	0-0
	X Teichroeb, Cody	D	0	0	0	0	0	0	0	0	0	0	0	0	0	0	.000	0	0-0
	X Lee, Matthew	F	0	0	0	0	0	0	0	0	0	0	0	0	0	0	.000	0	0-0
	X Powless, Leland	F	0	0	0	0	0	0	0	0	0	0	0	0	0	0	.000	0	0-0
	X Damude, Nick	G	0	0	0	0	0	0	0	0	0	0	0	0	0	0	.000	0	0-0
	X Dunidad, Nick	Ŭ	Ū	Ŭ	Ū	Ū	Ū	Ū	Ŭ	Ŭ	Ŭ	0	Ŭ	Ū	Ŭ	Ŭ	.000	Ū	00
	TOTALS:	-	18	212	311	523	304	36	75	8	13	6	1410	521	143	1372	.155	951	323-514
	DALTENDERS																		
#	GOALTENDER		MIN	W	L	GA	GAA	SVS											
76	Hill, Warren		37:53	4	2	67	10.36	286											
55	Goodleaf, Angus	1869	93:52	2	10	154	13.32	463	.750										
	TOTALS:	18	-	6	12	226	12.56	749	.768										
N/	ATIONAL LACROSSE	LEAG	UE					6	0				2	019-2	O ME	DIA GUI	DE & R	ECO	RD BOOK

# HALIFAX THUNDERBIRDS REGULAR SEASON CAREER RECORDS

Games Played Name	GP No.	Assists Name	A No.	Faceoff Wins Name	FOW No.	Penalty Minutes Name	PIM No.	Goalie Minutes Name	MIN No.
Regy Thorpe	193	Shawn Williams	492	Dylan Evans	949	Regy Thorpe	385	Pat O'Toole	9119
Pat O'Toole	173	John Grant	461	Stephen Hoar	891	Casey Zaph	291	Matt Vinc	7531
Shawn Williams	160	Cody Jamieson	449	Jake Withers	554	Scott Evans	279	Steve Dietrich	2530
John Grant	140	Dan Dawson	294	Cory Bomberry	534	Shawn Evans	279	Angus Goodleaf	1424
Scott Campbell	140	Mike Accursi	222	Regy Thorpe	344	John Grant	245	Derek General	486
Sid Smith	138	Shawn Evans	220	Tim Soudan	316	Paul Dawson	231	Warren Hill	387
Matt Vinc	138	Cory Bomberry	219	Craig Point	199	Kyle Laverty	223	Pat Campbell	344
Cody Jamieson	138	Duane Jacobs	185	Tyler Burton	169	Cody Jamieson	197	Aaron Bold	343
Chris Schiller	138	Scott Evans	179	Brad MacArthur	154	Mike Hasen	193	Derek Collins	189
Tim Soudan	125	Joe Resetarits	170	Brian Silcott	149	Chris Schiller	180	Phil Wetherup	187
Goals	G	Points	PTS	Loose Balls	LB	Forced Turnovers	FT	Goalie Saves	Saves
John Grant	433	John Grant	894	Regy Thorpe	966	(Official Since 2011)		Pat O'Toole	5754
Shawn Williams	309	Shawn Williams	801	John Grant	902	Sid Smith	129	Matt Vinc	4915
Cody Jamieson	255	Cody Jamieson	704	Steve Toll	826	Graeme Hossack	109	Steve Dietrich	1749
Cory Vitarelli	184	Dan Dawson	426	Shawn Williams	742	Scott Campbell	103	Angus Goodleaf	933
Duane Jacobs	169	Mike Accursi	364	Chris Schiller	715	Brad Self	93	Derek General	339
Scott Evans	163	Shawn Evans	363	Tim Soudan	665	lan Llord	79	Warren Hill	286
Tim Soudan	155	Duane Jacobs	354	Pat O'Toole	663	Paul Dawson	75	Aaron Bold	219
Shawn Evans	143	Scott Evans	342	Sid Smith	622	Scott Self	41	Pat Campbell	202
Mike Accursi	142	Cory Bomberry	338	Scott Campbell	610	Dylan Evans	39	Phil Wetherup	119
Curt Malawsky	134	Tim Soudan	316	Shawn Evans	594	Jon Sullivan	37	Derek Collins	116
· ····,						Mike Kirk	35		

Goalie Wins	Wins
Pat O'Toole	102
Matt Vinc	67
Steve Dietrich	12
Angus Goodleaf	10
Pat Campbell	4
Derek General	4
Warren Hill	4

# HALIFAX THUNDERBIRDS PLAYOFF CAREER RECORDS

Games Played	GP	Assists	Α	Faceoff Wins	FOW	Penalty Minutes	PIM	<b>Goalie Minutes</b>	MIN
Regy Thorpe	24	Cody Jamieson	52	Dylan Evans	111	Regy Thorpe	55	Matt Vinc	1165
Matt Vinc	22	Shawn Williams	37	Stephen Hoar	101	Pat McCready	20	Pat O'Toole	1064
Scott Campbell	22	Joe Walters	37	Jake Withers	88	Mike Hasen	20	Steve Dietrich	354
Cory Vitarelli	21	John Grant	35	Cory Bomberry	71	Cory Vitarelli	20		
Cody Jamieson	20	Dan Dawson	27	Regy Thorpe	41	Sid Smith	18	Goalie Saves	Saves
Sid Smith	19	Randy Mearns	26	Brian Silcott	33	Scott Ditzell	16	Matt Vinc	749
Pat O'Toole	18	Tim Soudan	25	Tim Soudan	32	Scott Evans	15	Pat O'Toole	687
Paul Dawson	18	Pat O'Toole	22	Tyler Burton	18	Chris Schiller	14	Steve Dietrich	262
Angus Goodleaf	18	Scott Evans	19	Brad MacArthur	15	John Grant	14		
lan Llord	17	Cory Bomberry	18	Matt Riter	11	Andrew Turner	12		
		Cory Vitarelli	18			Curt Malawsky	12	-	
Goals	G	5		Loose Balls	LB	Duane Jacobs	12		
John Grant	47	Points	PTS	Regy Thorpe	114				
Cody Jamieson	33	Cody Jamieson	85	Brad Self	91	Forced Turnovers	FT		
Mike Accursi	28	John Grant	82	Pat O'Toole	83	(Official Since 2011)			
Paul Gait	22	Shawn Williamsn	58	Scott Campbell	83	Sid Smith	16		
Shawn Williams	21	Joe Walters	49	John Grant	80	Brad Self	13		
Craig Point	21	Mike Accursi	43	Steve Toll	76	Scott Self	13		
Cory Vitarelli	21	Dan Dawson	42	Randy Mearns	76	Paul Dawson	11		
Curt Malawsky	19	Cory Vitarelli	39	Sid Smith	74	lan Llord	10		
Stephen Keogh	18	Craig Point	38	Tim Soudan	72	Dylan Evans	9		
Duane Jacobs	16	Paul Gait	36	Chris Schiller	66	Pat McCready	7		
		Tim Soudan	36	Dylan Evans	66	Graeme Hossack	7		
				,		Scott Campbell	6		



NATIONAL LACROSSE LEAGUE

## HALIFAX THUNDERBIRDS SINGLE SEASON RECORDS

Goals John Grant John Grant John Grant John Grant John Grant Scott Evans Shawn Williams Scott Evans John Grant	<b>G</b> 54 52 51 49 47 46 45 45 45 44 42	Season 2006 2002 2007 2005 2008 2003 2007 2004 2008 2001	Penalty Minutes Kyle Laverty Scott Evans Paul Dawson Scott Ditzell Shawn Evans Shawn Evans Shawn Evans Casey Zaph Scott Ditzell Casey Zaph	PIM 83 79 73 68 63 61 59 59 59 58 58	Season 2009 2010 2015 2007 2008 2010 2006 2003 2008 2008 2005
Assists Cody Jamieson Dan Dawson Shawn Williams Cody Jamieson Cody Jamieson Joe Resetarits Dan Dawson Cody Jamieson John Grant Cody Jamieson	A 72 72 67 64 63 63 63 62 61 60 57	Season 2014 2014 2009 2016 2018 2018 2018 2015 2013 2007 2019	Faceoffs Won Jake Withers Jake Withers Stephen Hoar Dylan Evans Dylan Evans Stephen Hoar Dylan Evans Dylan Evans Dylan Evans Brad MacArthur	FOW 279 275 240 221 213 205 204 191 188 148	Season 2018 2019 2007 2006 2015 2014 2008 2017 2016 2001
Points John Grant Cody Jamieson John Grant John Grant Joe Resetarits John Grant Cody Jamieson John Grant Dan Dawson Shawn Williams	Pts 111 108 105 105 100 99 99 99 97 95 93	Season 2007 2014 2005 2002 2018 2003 2016 2006 2016 2009	Forced Turnovers (Official since 2017 Graeme Hossack Sid Smith Graeme Hossack Graeme Hossack Scott Campbell Brad Self Scott Self Graeme Hossack Brad Self Sid Smith		Season 2018 2015 2017 2019 2014 2015 2014 2016 2012 2016
Loose Balls Steve Toll Steve Toll Jake Withers Graeme Hossack Graeme Hossack Steve Toll Pat O'Toole Jake Withers Brad Self	LB 178 177 166 166 164 163 153 151 148 133	Season 2009 2007 2008 2019 2019 2018 2010 2003 2018 2015	Saves Matt Vinc Matt Vinc Pat O'Toole Matt Vinc Matt Vinc Matt Vinc Matt Vinc Matt Vinc Pat O'Toole	Svs 662 655 651 598 595 592 592 592 585 583 579	Season 2013 2015 2018 2006 2014 2016 2017 2011 2012 2005

## HALIFAX THUNDERBIRDS ALL-TIME RECORDS VS. OPPONENTS

		ROA	D	REGU	ILAR HON			) VER	ALL		ROA	D		AYO		c	VER	ALL
Buffalo Calgary	GP 32 7	W 16 3	L 16	GP 37 4	W 24 8	L 13 5	GP 69 3	W 40 15	L 29 8	GP 6 7	W 3 1	L 3 0	GP 6 1	W 5 2	L 1 2	GP 12 0	W 8 3	L 4 2
Colorado (as Colorado) (as Was. Power) (as Pit. C.Fire) (as Baltimore)	18 11 2 1 4	8 5 0 1 2	10 6 2 0 2	13 6 1 1 5	8 3 1 1 3	5 3 0 2	31 17 3 2 9	16 8 1 2 5	15 9 2 0 4	2	1	1	-	-	-	2	1	1
Georgia (as Georgia) (as Minnesota)	16 6 11	9 3 6	7 3 5	14 6 10	9 1 8	5 5 2	30 12 21	18 4 14	12 8 7	1 1 -	1 1 -	0 0 -	1 - 1	1 - 1	0 _ 0	2 1 1	2 1 1	0 0 0
NE Black Wolves (as NE Black Wolves) (as Philadelphia '87-'14	32 9 1) 23	16 3 13	16 6 10	32 8 24	22 4 18	10 4 6	64 17 47	38 7 31	26 10 16	3 - 3	1 - 1	2 - 2	3 1 2	3 1 2	0 0 0	6 1 5	4 1 3	2 0 2
Philadelphia '19 San Diego	1 1	0 0	1 1	1 -	1 -	0	2 1	1 0	1 1									
Saskatchewan (as Saskatchewan) (as Edmonton)	7 4 3	1 1 0	6 3 3	8 3 5	2 1 1	6 2 4	15 7 8	3 2 1	12 5 7	2 2 -	0 0 -	2 2 -	2 1 1	2 1 1	0 0 0	4 3 1	2 1 1	2 2 0
Toronto (as Toronto) (as Ontario)	28 28 1	11 10 1	17 18 0	28 28 1	20 19 1	8 9 0	56 56 2	31 29 2	25 27 0	7 7	1 1	6 6	4 4	3 3	1 1	11 11	4 4	7 7
Vancouver (as Van. Warriors) (as Van. Stealth) (as Was.Stealth) (as San Jose) (as Albany)	11 - 2 3 3 3	8 - 2 1 2 3	3 0 2 1 0	11 1 2 2 2 4	9 1 2 1 3	2 0 0 1 1	22 1 4 5 5 7	17 1 3 3 6	5 0 2 2 1	2 1 1	1 1 0	1 0 1	-	-	-	2 1 1	1 1 0	1 0 1
Anaheim (as Anaheim) (as NJ Storm)	2 2 -	1 1 -	1 1 -	1 - 1	0 - 0	1 - 1	3 2 1	1 1 0	2 1 1									
Arizona (as Arizona) (as Columbus)	3 1 2	2 0 2	1 1 0	6 3 3	5 2 3	1 1 0	9 4 5	7 2 5	2 2 0	1 1	1 1	0 0	-	-	-	1 1	1 1	0 0
Boston Chicago Montreal New England New York Saints	4 2 1 3 7	2 2 1 0 5	2 0 0 3 2	3 2 1 2 7	2 1 1 1 4	1 1 0 1 3	7 4 2 5 14	4 3 2 1 9	3 1 0 4 5	-	-	-	1	1	0	1	1	0
Orlando (as Orlando) (as NY Titans)	4 1 3	1 0 1	3 1 2	5 1 4	2 0 2	3 1 2	9 2 7	3 0 3	6 2 4	1 1	0 0	1 1	-	-	-	1 1	0 0	1 1
Ottawa (as Ottawa) (as Syracuse)	5 2 3	4 2 2	1 0 1	4 1 3	4 1 3	0 0 0	9 3 6	8 3 5	1 0 1									
Portland Vancouver Ravens	1 1	1 1	0 0	1 1	1 0	0 1	2 2	2 1	0 1	-	-	-	1	1	0	1	1	0

1

## HALIFAX THUNDERBIRDS ALL-TIME DRAFT HISTORY

From

From

Syracuse University

University of Notre Dame

University of Maryland

Colgate University

Cornell University

Svracuse University

Syracuse University

Peterborough, ON

Onondoga C.C.

Six Nations, ON

Denver University Six Nations, ON

Brampton, ON

### 2019 Entry Draft

Rd(overall)	Player Chosen	From							
1(5)	Clarke Petterson	Cornell University							
1(14)	Trevor Smyth	RIT							
2(30)	Clay Scanlan	Six Nations							
3(38)	Showahnonkon "Nonkon" The	ompson Awkesasne Jr A							
5(68)	Matt Dziama	The University of Virginia							
6(81)	Brad Fannell	St. Catherine's Jr. A							
2018 Entry Draft									

From

From

From

From

RIT

RIT

Providence College

St. Catharines Athletics

Whitby Warriors Davenport University

Six Nations Arrows

Ohio State University

Ohio State University Ohio State University

Whitby Warriors

Six Nations Arrows

Six Nations Arrows

Virginia Wesleyan College

University of Michigan

Robert Morris University

Lindenwood University

Toronto Beaches Jr. A

University of Denver

Six Nations Rebels

Southern Maine

Six Nations, ON

Mercyhurst University

Stony Brook University

Mercyhurst University

St. Catherines, ON Orangeville, ON

Syracuse University

Syracuse University

Six Nations, ON

Brampton, ON

Calgary, AB

Brampton, ON

Six Nations, ON

University of Maryland

Six Nations, ON

High Point University

Lovola University

Onondoga C.C.

Onondoga C.C.

Six Nations

Six Nations

Six Nations

Six Nations

From

From

From

Delta, BC

Delta, BC

From

Siena College Mercyhurst University

## 2018 Entry Draft

Rd(overall)	Player Chosen
1(9)	James Barclay
2(16)	Luke Van Shepen
3(36)	Oran Horn
4(40)	Nick Demude
4(49)	Dawson Theede
5(62)	Dylan Riley
6(73)	Leeland Powless

### 2017 Entry Draft

Rd(overall)	Player Chosen
1(2)	Jake Withers
1(5)	Austin Shanks
1(6)	Eric Fannell
2(14)	Adam Perroni
5(44)	Trevor Stacey
6(52)	Kessler Doolittle

### 2016 Entry Draft

Rd(overall)	Player Chosen
1(6)	Josh Currier
1(7)	Kyle Jackson
2(16)	Dan Lomas
4(34)	Tyler Albrecht
5(43)	Luke Laszkiewicz
6(51)	Brine Rice

## 2015 Entry Draft

Rd(overall)	Player Chosen
1(2)	Graeme Hossack
1(9)	Brad Gillies
2(14)	Derek Searle
2(16)	Adam Bomberry
3(26)	John St. John
4(38)	Greg Longboat

## 2014 Entry Draft

Rd(overall)	Player Chosen
1(2)	Jeremy Noble
3(27)	Brier Jonathan
4(37)	lan Martin
5(46)	Anthony Patterson
6(55)	Zach Williams

### 2013 Entry Draft

Rd(overall)	Player Chosen
3(27)	Mark White
4(37)	Taylor Northway
5(46)	Zac Reid
6(55)	Brandon Styres

## 2012 Entry Draft

Rd(overall)	Player Chosen
3(26)	Robbie Campbell
3(29)	Cody Hawkins
4(38)	Matt Hummel
5(47)	Chris Attwood
6(56)	Cody McLeod

### 2011 Entry Draft

Rd(overall)	Player Chosen
1(2)	Stephen Keogh
1(5)	Johnny Powless
2(10)	Joel White
3(23)	Kyle Andrews
4(32)	Shane Carter
5(36)	Aaron Tackaberry
5(40)	Cal Kitson
6(45)	Kraig Maracle
6(49)	Grant Catalino

## 2011 Dispersal Draft (BOS)

Lott Dispersal Drait (Doo)	
Rd(overall)	Player Chosen
1(5)	Mike Kirk
2(14)	Casey Powell
3(23)	Jack Reid
4	Pass

### 2010 Entry Draft

Rd(overall) Player Chosen Cody Jamieson 1(1) 1(5) Jarret Davis 2(12) Josh Ruvs

### From Syracuse University Bellarmine University Burlington, ON

#### 2010 Dispersal Draft Rd(c

verall)	Player Chosen
	Jordan Hall
	Dan Hardy
)	Kenny Nims
)	Mike Evans
)	Bobby Horsey

#### 2009 Entry Draft Rd(

1(3)

2(2) 3(23

4(33

5(40

Rd(o

2(18)

3(29)

3(30)

4(41)

5(54)

6(67)

2(16) 3(24)

4(25)

5(26)

1(8)

1(14)

5(70)

6(83)

6(84)

Rd(overall)	Player Chosen
1(1)	Sid Smith
1(2)	Ilija Gajic
2(18)	Holdon Vyse
3(28)	Brendan Doran
3(34)	Ryan Hoff
5(47)	Dan Groot
6(57)	Brandon Corp

### 2009 Dispersal Draft

Player Chosen Rd(overall) Dan Stroup 2(17) 3(28) Pass

## 2008 Entry Draft

verall)	Player Chosen
	Joel McCready
	Kyle Guadagnolo
	Brendan Loftus
	Jesse Guerin
	Logan Kane
	Mitch Nanticoke

#### 2008 Dispersal Draft (CHI) Player Chosen Mike Kirk Rd(overall) 1(4)

Bobby McBride Craig Robinson Pat Saunders Brock Boyle

#### 2008 Dispersal Draft (AZ) Rd(overall) Plaver Chosen Lindsay Plunkett 1(5) 2(18) Matt Brown

### 2007 Entry Draft Rd(overall)

Player Chosen Mat MacLeod Andrew Potter Lucas Miller Chad Amidon Cody Richardson

## 2007 Dispersal Draft

Player Chosen Jack Reid Rd(overall) 1(12) Matt Lyons 2(13) 3(36)

### 2006 Entry Draft Rd(

Rd(overall)	Player Choser
1(10)	Jack Reid
2(22)	Ashton McLear
3(38)	Matt Currie
4(48)	Greg Gurenlian
5(61)	Cory Vitarelli
6(74)	Kyle Hagel
6(75)	Dave Thering
	-

## Rd(overall)

1(2)

2(12) Scott Ditzell 3(26) 4(41) 5(52)

### Rd(overall) 1(8) 3(26) 4(32) 4(37) 5(49) 6(60)

2004 Dispersa	I Draft
Rd(overall)	Player Chose
1(5)	Chris McKay
2(15)	Peter Morgan
2002 Entry Dr	-4

2003 Entry Draft		
Rd(overall)	Player Chosen	
1(5)	Scott Evans	
2(16)	Buck Stobert	
3(26)	Tim Booth	
3(32)	Kevin Cassese	
4(37)	Solomon Bliss	
5(47)	Jon Sullivan	
6(57)	Chris Rotelli	
7(67)	Kevin Eansor	
8(78)	Mike Mollot	

Chosen

#### 2003 Dispersal Draft Rd(overall) 1(10) 2(21) Mat Giles

2(21)	Snawn Zellei		
2002 Entry Draft			
Rd(overall)	Player Chosen		
1(11)	Peter Benedict		
2(18)	Ryan Avery		
2(22)	Steve Jennings		
2(23)	Steve Hoar		
3(32)	John Glatzel		
4(47)	Corey Graziano		
5(59)	Chad DeBolt		
6(71)	Marvin Barr		
7(83)	Nick Reed		
8(95)	Brandon Cullen		
9(107)	Asher Flaum		
2001 Entry Dr	aft		
Rd(overall)	Player Chosen		
1(11)	Ted Jenner		
2(23)	Sean Wilkins		
3(37)	Eric Wedin		
4(50)	Paul Sallie		
5(63)	Eric Goodberlet		
7(89)	Joel Cocarell		
8(102)	Justin Kohlbrenner		

Shawn Zettel

## 2000 Entry Draft

9(115)

Looo Lindy Drait		
Rd(overall)	Player Chosen	
1(8)	Lindsay Plunkett	
2(11)	Josh Sims	
2(17)	Sean Steinwald	
3(23)	Marc Landriault	
3(26)	Scott Urick	
4(34)	Jeff Franey	
4(35)	Kevin Howard	
5(44)	Craig Whipple	
6(53)	Chris Corcoran	
7(62)	Patrick Sullivan	
8(71)	Ron Cogan	
9(80)	Rick Boza	

Dan Stessen

## 1999 Entry Draft

6

8

q

2

3

3

4

5

5

6

q

Rd(overall) Player Chosen John Grant Jr Ben Hunt Billy Serino Travis Johnson Joe Tuschona Chris Nadelen Marc Heagney

### 1998 Entry Draft Player Chosen Rd(overall) Casey Powell Brad MacArthur Andrew Turner Anthony Cosmo Brandon Piccarreto Mike Ferruci Peter Morgan Kevin Stewardson Tom Haiek Ira Vanterpool David Robinson Gary Rosyski

## From Peterborough, ON Victoria, BC Hobart College Duke University Syracuse University St. Catherines, ON University of Virginia University of Rhode Island University of Maryland

## From Onondoga C.C. Burlington, ON Orangeville, ON Whitby, ON Syracuse, ON Toronto, ON Notre Dame Clarington, ON Toronto, ON St. Catherines, ON Syracuse University

From Mercyhurst College RIT Johns Hopkins University Whitby, ON Nazareth College Peterborough, ON LeMoyne College Syracuse University

## From

Burnaby, BC Princeton University Cornell University Burlington, ON Georgetown University Elmira College Orangeville, ON RIT Nazareth College

Elmira College Six Nations, ON Canisius College

### From

University of Delaware Rochester Int. of Tech. Nazareth College Rochester Int. of Tech. Rochester Int. of Tech. Nazareth College Rochester Int. of Tech.

### From

Syracuse University Brooklin, ON St. Catharine's, ON Burnaby, BC Nazareth College Harvard University Port Coquitlam, BC Maple Ridge, BC St. Catharine's, BC Syracuse University Orangeville, ON Brooklin, ON

Alex Smith

6(7 2005 Entry Draft

## Player Chosen Shawn Evans

Jonathan Durno Ryan Dryburgh Greg McIntyre

2005 Dispersal Draft Player Chosen Rd(overall) 1(8) Cam Bergman

## 2004 Entry Draft

Player Chosen Mike Morrison Sean Lindsay Danny Walters Matt Moulson T.J. Rogers Justin Wahl

Nazareth College Orangeville, ON

From

Orangeville, ON

Six Nations, ON

St. Catherines, ON

From Elmira College Peterborough, ON

Peterborough, ON Oakville, ON RIT

Kitchener, ON Peterborough, ON

Svracuse University Brampton, ON Mississauga, ON Nazareth College Nazareth College

Penn State University

From Brooklin, ON

University of Massachusetts

Syracuse University Brooklin, ON

## From Bellarmine University

## HALIFAX THUNDERBIRDS ALL-TIME DRAFT HISTORY

#### 1997 Entry Draft r Chase

Rd(overall)	Player Chosen
2	Josh Sanderson
3	Kevin Dance
4	Bob Fisher St.
5	Pat Cougevan
6	Dan Garrett
7	Phillip Sanderson
8	Rory Thorpe
9	Matt Kerwick

From

Orangeville, ON

Brampton, ON Catharines, ON

Syracuse University

Nazareth College Orangeville, ON Syracuse University Hobart College

From Six Nations, ON

Kitchener, ON Nazareth College Nazareth College

### 1996 Entry Draft Rd(overall)

Player Chosen Cory Bomberry Colin Doyle Neal Powless Terry Goetz Ben Wineburg 2 3 4 5

### 1995 Entry Draft Rd(ov

2 3

4 5

Entry Draft		
verall)	Player Chosen	
	Derek Collins	
	Roy Colsey	
	John Brady	
	Mark Fietta	
	Matt Hunt	

## 1994 Entry Draft

Rd(overall)	Player Chosen
1	Cam Bomberry
2	Dallas Squire
3	Matt Riter
4	Jeremy Hollenbeck
5	Dom Fin

From Scarborough, ON Syracuse University Rochester Inst. Of Tech Syracuse University Rochester Inst. Of Tech.

From Nazareth College McMaster Syracuse University Nazareth College Syracuse University

# HALIFAX THUNDERBIRDS ALL-TIME COACHING HISTORY

		Re	gular Seas	on		Playoffs	
Season	Coach	Won	Lost	Win Pct.	Won	Lost	Win Pct.
1995	Powless, Barry	4	4	.500	1	1	.500
1996	Powless, Barry	6	4	.600	0	1	.000
1997	Powless, Barry	5	5	.500	2	0	1.000
	Total	15	13	.536	3	2	.600
1998	Day, Paul	6	6	.500	0	1	.000
1999	Day, Paul	8	4	.667	1	1	.500
2000	Day, Paul	8	4	.667	1	1	.500
2001	Day, Paul	10	4	.714	0	1	.000
2002	Day, Paul	13	3	.813	1	1	.500
2003	Day, Paul	12	4	.750	1	1	.500
2004	Day, Paul	8	8	.500	0	1	.000
2005	Day, Paul	10	6	.625	1	1	.500
	Total	75	39	.658	5	8	.385
2006	Comeau, Ed	9	7	.563	1	1	.500
2007	Comeau, Ed	14	2	.875	3	0	1.000
2008	Comeau, Ed	8	8	.500	-	-	-
	Total	31	17	.646	4	1	.800
2009	Gait, Paul	7	9	.438	0	1	.000
2010	Gait, Paul	7	9	.438	-	-	-
	Total	14	18	.438	0	1	.000
2011	Hasen, Mike	10	6	.625	0	1	.000
2012	Hasen, Mike	7	9	.438	3	0	1.000
2013	Hasen, Mike	8	8	.500	3	0	1.000
2014	Hasen, Mike	14	4	.778	4	2	.667
2015	Hasen, Mike	12	6	.667	2	2	.500
2016	Hasen, Mike	7	11	.389	-	-	-
2017	Hasen, Mike	7	11	.389	-	-	-
2018	Hasen, Mike	10	8	.556	3	2	.600
2019	Hasen, Mike	6	12	.333	-	-	-
	Total	81	75	.519	15	7	.682
	Grand Total	216	162	.571	27	19	.587

## HALIFAX THUNDERBIRDS ALL-TIME SCHEDULE & RESULTS

## 1995 Season

1995 Season			
Date 1/7/1995 1/14/1995 1/20/1995 1/28/1995 2/11/1995 2/18/1995 2/25/1995 3/26/1995 4/8/1995	Opponent vs. NY Saints vs. Baltimore @ Philadelphia @ Boston @ Baltimore vs. Boston @ Buffalo vs. Buffalo vs. Boston @ Philadelphia	Result W 12-8 W 16-13 L 17-18 L 9-11 L 10-14 L 8-11 W 13-8 W 12-11 W 10-8* L 14-15*\$	
1996 Seas	on		
Date 1/6/1996 1/13/1996 1/20/1996 2/2/1996 2/10/1996 2/17/1996 3/9/1996 3/16/1996 3/23/1996 4/6/1996	Opponent vs. NY Saints @ NY Saints vs. Charlotte @ Boston @ Philadelphia vs. Buffalo vs. Baltimore @ Buffalo @ Charlotte @ Buffalo	<b>Result</b> W 17-11 L 14-15 W 15-10 L 9-12 L 14-17 L 9-14 W 18-15 W 18-17 W 17-14 W 17-12 L 10-18*	
<b>1997 Seas</b> <b>Date</b> 1/4/1997 1/11/1997 1/24/1997 1/25/1997 2/9/1997 2/15/1997 3/11997 3/22/1997 3/29/1997 4/5/1997 4/12/1997	On Opponent @ Buffalo vs. NY Saints @ NY Saints vs. Boston @ Baltimore @ Philadelphia vs. Buffalo @ Boston vs. Baltimore vs. Philadelphia @ Philadelphia @ Buffalo	<b>Result</b> W 19-17 L 12-14 L 12-13 W 21-11 W 18-16 W 17-12 L 15-16 L 11-12 W 22-11 L 9-13 W 15-13* W 15-12*\$	
<b>1998 Seas</b> <b>Date</b> 1/3/1998 1/10/1998 1/16/1998 1/17/1998 2/7/1998 2/20/1998 2/20/1998 2/28/1998 3/14/1998 4/4/1998 4/11/1998 4/19/1998	On Opponent @ Ontario vs. Syracuse @ NY Saints @ Syracuse vs. Buffalo vs. Ontario @ Buffalo @ Baltimore vs. NY Saints @ Philadelphia vs. Baltimore @ Baltimore @ Baltimore	<b>Result</b> W 15-14 W 17-12 W 11-9 L 12-14 W 15-6 W 14-9 L 15-16 W 15-14 L 10-16 L 12-13 L 19-20 L 13-16 L 14-15*	

1999 Season			
Date 12/26/1998 1/2/1999 1/22/1999 1/23/1999 2/6/1999 2/6/1999 2/26/1999 3/13/1999 3/20/1999 3/27/1999 4/10/1999 4/17/1999 4/23/1999	<b>Opponent</b> vs. NY Saints @ Baltimore @ Philadelphia vs. Syracuse @ Toronto ws. Toronto @ Syracuse @ NY Saints @ Buffalo vs. Baltimore vs. Buffalo vs. Philadelphia @ Baltimore @ Toronto	Result L 11-12 L 13-20 W 15-12 W 20-13 L 9-16 W 11-10 W 17-15 W 20-15 W 17-11 L 11-14 W 15-13 W 10-9 W 14-12* L 10-13*\$	
2000 Seaso	on		
Date 1/8/2000 1/15/2000 2/5/2000 2/11/2000 2/18/2000 2/18/2000 3/10/2000 3/18/2000 3/18/2000 4/15/2000 4/15/2000 5/6/2000	Opponent         @ Syracuse         vs. PIT CrosseFire         @ Philadelphia         vs. Toronto         @ Toronto         @ Buffalo         vs. Albany         @ PIT CrosseFire         vs. Buffalo         @ NY Saints         vs. Syracuse         vs. Philadelphia         @ Buffalo         @ Toronto	Result W 16-6 W 18-14 L 12-15 W 14-9 L 10-11 L 14-18 L 15-17 W 17-12 W 16-13 W 12-10 W 23-10 W 20-14 W 15-11* L 13-14*\$	
2001 Seaso	on		
Date 12/30/2000 1/7/2001 1/12/2001 1/27/2001 2/3/2001 2/17/2001 3/2/2001 3/2/2001 3/17/2001 3/12/2001 3/31/2001 4/5/2001 4/5/2001 4/20/2001	Opponent vs. Philadelphia @ Washington Power @ NY Saints @ Albany vs. NY Saints @ Philadelphia vs. Toronto vs. Columbus @ Ottawa vs. Washington Power @ Buffalo vs. Buffalo vs. Buffalo @ Toronto vs. Albany @ Philadelphia	Result L 16-17 L 16-18 W 14-13 W 21-12 L 12-14 W 12-7 W 18-6 W 17-11 W 13-11 W 10-9 W 19-12 L 4-11 W 14-7 L 11-12*	

2002 Seaso	n	
Date 11/24/2001 12/1/2001 12/15/2001 12/21/2001 12/29/2001 1/5/2002 1/12/2002 1/12/2002 2/1/2002 2/1/2002 2/1/2002 2/23/2002 3/16/2002 3/30/2002 4/6/2002	Opponent vs. Albany @ Washington Power vs. Philadelphia @ Ottawa vs. Calgary @ Buffalo @ Albany vs. Columbus @ Toronto @ Philadelphia vs. Montreal @ Montreal ws. NY Saints vs. Buffalo vs. Toronto @ Columbus vs. Vancouver Ravens @ Albany	Result W 22-16 L 12-13 W 15-10 W 14-10 W 14-13 W 22-11 W 17-14 W 24-9 L 9-14 L 13-21 W 13-10 W 21-16 W 20-9 W 12-7 W 16-14 W 14-13 W 11-10* L 10-14*
2003 Seaso		
Date 12/28/2002 1/12/2003 1/18/2003 2/1/2003 2/1/2003 2/8/2003 2/8/2003 2/22/2003 3/7/2003 3/21/2003 3/21/2003 3/29/2003 4/12/2003 4/12/2003 5/3/2003	Opponent vs. NJ Storm @ Vancouver Ravens vs. Vancouver Ravens @ NY Saints vs. Albany @ Albany @ Albany @ Philadelphia vs. Columbus @ Toronto vs. Ottawa @ Buffalo vs. Toronto @ Colorado @ Colombus vs. Buffalo vs. Buffalo vs. Buffalo vs. Buffalo vs. Buffalo vs. Buffalo vs. Toronto L 6-8*\$	Result L 11-13 W 18-11 L 14-15 W 18-17 W 12-9 W 14-13 W 12-9 W 12-5 L 10-11 W 12-5 U 10-11 W 13-7 L 10-12 W 13-10 W 16-12 W 11-10 W 18-9 W 12-10 W 16-13*
2004 Seaso Date	Opponent	Result
12/27/2003 1/3/2004 1/10/2004 1/17/2004 1/31/2004 2/6/2004 2/14/2004 2/28/2004 3/5/2004 3/5/2004 3/5/2004 3/12/2004 3/22/2004 3/27/2004 4/3/2004 4/3/2004	vs. Philadelphia @ Buffalo vs. Toronto @ Philadelphia vs. Toronto @ Buffalo vs. San Jose vs. Buffalo @ Anaheim @ Arizona @ Toronto vs. Colorado vs. Buffalo @ Philadelphia vs. Philadelphia @ Toronto vs. Buffalo	

## HALIFAX THUNDERBIRDS ALL-TIME SCHEDULE & RESULTS

		/ \
2005 Seas Date 1/1/2005 1/22/2005 1/22/2005 1/29/2005 2/18/2005 2/18/2005 2/19/2005 3/12/2005 3/12/2005 3/12/2005 3/25/2005 3/26/2005 4/1/2005 4/12/2005 4/15/2005 4/23/2005 4/29/2005	on Opponent vs. Minnesota vs. Arizona @ Anaheim @ Toronto vs. Toronto vs. Philadelphia ws. Buffalo @ Toronto @ Philadelphia vs. Buffalo @ Minnessota vs. Buffalo @ San Jose vs. Colorado @ Buffalo @ Buffalo @ Buffalo @ Toronto	$\begin{array}{c} \textbf{Result} \\ L \ 11-12 \\ L \ 8-9 \\ W \ 15-11 \\ W \ 15-6 \\ W \ 12-11 \\ W \ 16-15 \\ W \ 14-13 \\ L \ 7-11 \\ L \ 9-15 \\ W \ 13-12 \\ W \ 12-11 \\ L \ 11-12 \\ W \ 20-11 \\ L \ 9-11 \\ W \ 8-7 \\ W \ 13-12 \\ W \ 19-14^* \\ L \ 10-12^* \end{array}$
2006 Seas Date 1/7/2006 1/14/2006 1/21/2006 1/29/2006 2/10/2006 2/10/2006 2/11/2006 3/4/2006 3/4/2006 3/10/2006 3/12/2006 4/15/2006 4/22/2006 4/29/2006	Opponent @ Colorado vs. Toronto @ Minnesota vs. Buffalo @ Minnesota @ Toronto vs. Arizona vs. San Jose @ Portland vs. Philadelphia vs. Buffalo @ Buffalo ws. Toronto ws. Toronto @ Buffalo	<b>Result</b> L 11-12 W 14-9 W 12-6 W 11-10 W 10-9 L 10-11 W 16-14 L 12-13 W 18-16 W 17-8 L 12-16 L 13-14 L 13-18 L 7-8 W 10-9 W 10-7 W 10-7 W 16-8* L 10-15*
2007 Seas Date 12/30/2006 1/5/2007 1/13/2007 1/19/2007 1/27/2007 2/3/2007 2/17/2007 2/24/2007 3/31/2007 3/31/2007 4/13/2007 4/13/2007 4/12/2007 4/20/2007 5/12/2007	Opponent	Result L 15-20 W 14-11 W 10-6 L 10-11 W 19-15 W 22-18 W 13-8 W 13-8 W 13-8 W 13-12 W 19-16 W 14-13 W 15-12 W 21-15 W 12-10 W 19-9 W 14-10 W 14-8 W 10-6* W 14-13* W 13-11*\$

2008 Seas	on	
Date 1/11/2008 1/12/2008 1/18/2008 2/9/2008 2/16/2008 2/16/2008 3/1/2008 3/1/2008 3/15/2008 3/29/2008 4/3/2008 4/3/2008 4/12/2008 4/12/2008 4/12/2008 4/12/2008	Opponent @ Buffalo vs. Buffalo @ Philadelphia vs. Minnesota vs. Toronto vs. Calgary vs. NY Titans @ Chicago @ Edmonton vs. Chicago vs. Philadelphia @ Colorado @ Toronto vs. Buffalo @ Minnesota @ NY Titans	Result W 12-9 L 9-14 L 14-15 L 17-18 W 11-4 W 15-12 L 11-14 W 18-8 L 9-10 L 11-12 W 20-12 L 8-11 W 9-6 W 11-6 W 11-8 L 11-12
2009 Sease Date 1/10/2009 1/16/2009 1/18/2009 1/24/2009 2/15/2009 2/21/2009 2/28/2009 3/14/2009 3/21/2009 3/21/2009 4/3/2009 4/3/2009 4/10/2009 4/11/2009 5/1/2009	Opponent vs. Philadelphia @ Buffalo @ San Jose vs. NY Titans vs. Toronto @ NY Titans vs. NY Titans vs. Toronto vs. Buffalo @ Toronto vs. Boston @ Calgary @ Buffalo @ Boston vs. Philadelphia @ NY Titans	<b>Result</b> L 13-16 L 6-23 L 6-16 L 7-8 W 13-11 L 9-15 W 15-7 W 18-10 W 15-14 L 10-16 W 11-10 W 12-8 L 9-12 L 9-13 L 5-10 W 11-8 L 10-11*
2010 Sease Date 1/9/2010 1/16/2010 1/23/2010 1/29/2010 2/6/2010 2/13/2010 2/20/2010 2/27/2010 3/13/2010 3/27/2010 4/3/2010 4/9/2010 4/16/2010 4/24/2010	on Opponent vs. Buffalo @ Buffalo @ Toronto @ Orlando vs. Toronto @ Boston vs. Boston vs. Boston @ Philadelphia vs. Edmonton vs. Orlando vs. Calgary @ Minnesota vs. Philadelphia @ Toronto @ Washington Stealth	Result W 10-5 W 13-11 L 3-17 L 8-13 W 16-8 L 8-14 W 11-9 W 12-6 L 11-12 L 4-9 L 7-14 L 9-11 W 12-11 W 12-11 W 12-12 L 7-15 L 9-14

2011 Season				
Date	Opponent	Result		
1/8/2011	@ Minnesota	W 11-10		
1/15/2011	vs. Toronto	L 9-12		
1/22/2011	@ Boston	W 11-10		
1/29/2011	vs. Boston	L 7-16		
2/5/2011	vs. Philadelphia	W 11-6		
2/12/2011	vs. Minnesota	W 12-10		
2/18/2011	@ Toronto	L 5-10		
2/19/2011	vs. Toronto	L 6-13		
2/26/2011	vs. Edmonton	W 13-9		
3/5/2011	@ Buffalo	L 8-11		
3/26/2011	vs. Philadelphia	W 13-10		
4/2/2011	@ Boston	W 19-8		
4/9/2011	vs. Buffalo	L 8-9		
4/10/2011	@ Philadelphia	W 10-6		
4/16/2011	@ Washington Stealth	W 18-10		
4/23/2011	@ Buffalo	W 15-9		
5/1/2011	@ Toronto	L 8-10*		
2012 Seaso	on			
Date	Opponent	Result		
1/14/2012	@ Philadelphia	W 22-12		
1/21/2012	vs. Buffalo	L 9-12		
1/27/2012	@ Toronto	L 11-13		
1/28/2012	@ Colorado	L 11-14		
2/4/2012	vs. Minnesota	W 16-14		
2/12/2012	@ Minnesota	L 6-9		
2/18/2012	vs. Washington Stealth	W 15-12		
2/24/2012	@ Toronto	L 12-16		
3/3/2012	<ul> <li>Philadelphia</li> <li>vs. Buffalo</li> </ul>	W 11-8		
3/10/2012 3/24/2012	vs. Toronto	W 13-10 L 7-13		
3/31/2012	vs. Colorado	L 12-16		
4/6/2012	@ Calgary	L 12-10 L 14-15		
4/14/2012	vs. Calgary	W 14-12		
4/21/2012	@ Buffalo	L 9-14		
4/28/2012	vs. Philadelphia	W 9-7		
5/4/2012	vs. Philadelphia	W 14-13*		
5/12/2012	@ Toronto	W 17-13*		
5/19/2012	vs. Edmonton	W 9-6*\$		
2013 Seaso	n			
Date	Opponent	Result		
1/5/2013	@ Washington Stealth	L 12-13		
1/19/2013	vs. Buffalo	L 13-14		
1/26/2013	vs. Toronto	L 7-11		
2/2/2013	vs. Washington Stealth	W 7-6		
2/8/2013	@ Philadelphia	W 20-10		
2/9/2013	@ Buffalo	W 15-7		
2/16/2013	vs. Buffalo	L 6-10		
2/23/2013	vs. Philadelphia	L 8-10		
3/2/2013	@ Colorado	W 12-11		
3/16/2013	vs. Edmonton	L 9-11		
3/30/2013	vs. Toronto	W 12-8		
4/6/2013	vs. Philadelphia	W 14-7 L 9-10		
4/7/2013 4/13/2013	<ul><li>@ Toronto</li><li>@ Calgary</li></ul>	W 15-14		
4/13/2013	@ Edmonton	L 10-14		
4/20/2013	@ Buffalo	W 10-9		
4/27/2013	vs. Philadelphia	W 10-8*		
5/4/2013	vs. Minnesota	W 12-10*		
5/11/2013	@ Washington Stealth	W 11-10*\$		

## HALIFAX THUNDERBIRDS ALL-TIME SCHEDULE & RESULTS

2014 Season				
Date	Opponent	Result		
12/28/2013	vs. Minnesota	W 8-6		
1/11/2014	vs. Philadelphia	W 13-9		
1/18/2014	vs. Toronto	W 12-8		
1/25/2014	@ Buffalo	L 10-11		
2/1/2014	@ Edmonton	L 7-8		
2/8/2014	vs. Buffalo	W 9-6		
2/15/2014	@ Toronto	W 17-9		
2/22/2014	@ Calgary	L 10-11		
3/1/2014	@ Colorado	W 11-9		
3/8/2014	vs. Philadelphia	W 13-8		
3/15/2014 3/16/2014	<ul><li>@ Toronto</li><li>@ Philadelphia</li></ul>	W 17-12 W 11-7		
3/29/2014	vs. Edmonton	L 11-15		
4/4/2014	@ Minnesota	W 15-14		
4/5/2014	vs. Minnesota	W 12-9		
4/12/2014	vs. Vancouver Stealth	W 10-7		
4/19/2014	vs. Buffalo	W 8-4		
4/26/2014	@ Buffalo	W 16-14		
5/10/2014	@ Buffalo	L 8-12*		
5/17/2014	vs. Buffalo	W 13-8*		
5/17/2014	vs. Buffalo	W 2-1*m		
5/24/2014	@ Calgary	L 7-10*\$		
5/31/2014	vs. Calgary	W 16-10*\$		
5/31/2014	vs. Calgary	W 3-2*\$m		
0045 0				
2015 Sease Date	on Opponent	Result		
1/3/2015	vs. Toronto	L 12-13		
1/10/2015	@ NE Black Wolves	L 7-17		
1/24/2015	vs. Toronto	W 8-6		
1/31/2015	vs. Buffalo			
		VV 17-11		
2/0/2013		W 17-11 L 6-7		
2/6/2015 2/14/2015	@ Minnesota	L 6-7		
2/14/2015	<ul><li>@ Minnesota</li><li>@ Buffalo</li></ul>	L 6-7 W 15-10		
	@ Minnesota @ Buffalo @ NE Black Wolves	L 6-7 W 15-10 W 15-10		
2/14/2015 2/15/2015	<ul><li>@ Minnesota</li><li>@ Buffalo</li><li>@ NE Black Wolves</li><li>vs. Buffalo</li></ul>	L 6-7 W 15-10		
2/14/2015 2/15/2015 2/21/2015	@ Minnesota @ Buffalo @ NE Black Wolves	L 6-7 W 15-10 W 15-10 W 13-12		
2/14/2015 2/15/2015 2/21/2015 2/28/2015	<ul> <li>@ Minnesota</li> <li>@ Buffalo</li> <li>@ NE Black Wolves</li> <li>vs. Buffalo</li> <li>vs. Calgary</li> </ul>	L 6-7 W 15-10 W 15-10 W 13-12 W 12-11		
2/14/2015 2/15/2015 2/21/2015 2/28/2015 3/14/2015	<ul> <li>@ Minnesota</li> <li>@ Buffalo</li> <li>@ NE Black Wolves</li> <li>vs. Buffalo</li> <li>vs. Calgary</li> <li>@ Calgary</li> </ul>	L 6-7 W 15-10 W 15-10 W 13-12 W 12-11 W 13-7		
2/14/2015 2/15/2015 2/21/2015 2/28/2015 3/14/2015 3/28/2015	<ul> <li>@ Minnesota</li> <li>@ Buffalo</li> <li>@ NE Black Wolves</li> <li>vs. Buffalo</li> <li>vs. Calgary</li> <li>@ Calgary</li> <li>vs. Edmonton</li> </ul>	L 6-7 W 15-10 W 15-10 W 13-12 W 12-11 W 13-7 L 3-16		
2/14/2015 2/15/2015 2/21/2015 2/28/2015 3/14/2015 3/28/2015 4/3/2015 4/4/2015 4/11/2015	<ul> <li>@ Minnesota</li> <li>@ Buffalo</li> <li>@ NE Black Wolves</li> <li>vs. Buffalo</li> <li>vs. Calgary</li> <li>@ Calgary</li> <li>ws. Edmonton</li> <li>@ Toronto</li> <li>vs. Minnesota</li> <li>vs. Colorado</li> </ul>	L 6-7 W 15-10 W 15-10 W 13-12 W 12-11 W 13-7 L 3-16 W 11-7 W 10-2 W 14-5		
2/14/2015 2/15/2015 2/21/2015 2/28/2015 3/14/2015 3/28/2015 4/3/2015 4/4/2015 4/11/2015 4/17/2015	<ul> <li>@ Minnesota</li> <li>@ Buffalo</li> <li>@ NE Black Wolves</li> <li>vs. Buffalo</li> <li>vs. Calgary</li> <li>@ Calgary</li> <li>ws. Edmonton</li> <li>@ Toronto</li> <li>vs. Minnesota</li> <li>vs. Colorado</li> <li>@ Colorado</li> </ul>	L 6-7 W 15-10 W 15-10 W 13-12 W 12-11 W 13-7 L 3-16 W 11-7 W 10-2 W 14-5 L 10-11		
2/14/2015 2/15/2015 2/21/2015 2/28/2015 3/14/2015 3/28/2015 4/3/2015 4/4/2015 4/11/2015 4/17/2015 4/18/2015	<ul> <li>@ Minnesota</li> <li>@ Buffalo</li> <li>@ NE Black Wolves</li> <li>vs. Buffalo</li> <li>vs. Calgary</li> <li>@ Calgary</li> <li>ws. Edmonton</li> <li>@ Toronto</li> <li>vs. Minnesota</li> <li>vs. Colorado</li> <li>@ Colorado</li> <li>@ Vancouver Stealth</li> </ul>	L 6-7 W 15-10 W 15-10 W 13-12 W 12-11 W 12-7 L 3-16 W 11-7 W 10-2 W 14-5 L 10-11 W 13-9		
2/14/2015 2/15/2015 2/21/2015 2/28/2015 3/14/2015 3/28/2015 4/3/2015 4/4/2015 4/11/2015 4/17/2015 4/18/2015 4/25/2015	<ul> <li>@ Minnesota</li> <li>@ Buffalo</li> <li>@ NE Black Wolves</li> <li>vs. Buffalo</li> <li>vs. Calgary</li> <li>@ Calgary</li> <li>ws. Edmonton</li> <li>@ Toronto</li> <li>vs. Minnesota</li> <li>vs. Colorado</li> <li>@ Colorado</li> <li>@ Vancouver Stealth</li> <li>vs. NE Black Wolves</li> </ul>	L 6-7 W 15-10 W 15-10 W 13-12 W 12-11 W 12-11 W 12-21 L 3-16 W 11-7 W 10-2 W 14-5 L 10-11 W 13-9 W 14-6		
2/14/2015 2/15/2015 2/21/2015 2/28/2015 3/14/2015 3/28/2015 4/3/2015 4/4/2015 4/11/2015 4/17/2015 4/18/2015 4/25/2015 5/2/2015	<ul> <li>@ Minnesota</li> <li>@ Buffalo</li> <li>@ NE Black Wolves</li> <li>vs. Buffalo</li> <li>vs. Calgary</li> <li>@ Calgary</li> <li>vs. Edmonton</li> <li>@ Toronto</li> <li>vs. Minnesota</li> <li>vs. Colorado</li> <li>@ Colorado</li> <li>@ Colorado</li> <li>@ Vancouver Stealth</li> <li>vs. NE Black Wolves</li> <li>@ Minnesota</li> </ul>	L 6-7 W 15-10 W 15-10 W 13-12 W 12-11 W 13-7 L 3-16 W 11-7 W 10-2 W 14-5 L 10-11 W 13-9 W 14-6 L 12-13		
2/14/2015 2/15/2015 2/21/2015 2/28/2015 3/14/2015 3/28/2015 4/3/2015 4/17/2015 4/17/2015 4/18/2015 5/2/2015 5/2/2015	<ul> <li>@ Minnesota</li> <li>@ Buffalo</li> <li>@ NE Black Wolves</li> <li>vs. Buffalo</li> <li>vs. Calgary</li> <li>@ Calgary</li> <li>vs. Edmonton</li> <li>@ Toronto</li> <li>vs. Minnesota</li> <li>vs. NE Black Wolves</li> <li>@ Minnesota</li> <li>vs. NE Black Wolves</li> <li>@ Minnesota</li> <li>vs. Buffalo</li> </ul>	L 6-7 W 15-10 W 15-10 W 13-12 W 12-11 W 13-7 L 3-16 W 11-7 W 10-2 W 14-5 L 10-11 W 13-9 W 14-6 L 12-13 W 14-11*		
2/14/2015 2/15/2015 2/21/2015 2/28/2015 3/14/2015 3/28/2015 4/3/2015 4/4/2015 4/17/2015 4/17/2015 5/2/2015 5/2/2015 5/8/2015 5/8/2015	<ul> <li>@ Minnesota</li> <li>@ Buffalo</li> <li>@ NE Black Wolves</li> <li>vs. Buffalo</li> <li>vs. Calgary</li> <li>@ Calgary</li> <li>vs. Edmonton</li> <li>@ Toronto</li> <li>vs. Minnesota</li> <li>vs. NE Black Wolves</li> <li>@ Minnesota</li> <li>vs. NE Black Wolves</li> <li>@ Minnesota</li> <li>vs. Buffalo</li> <li>vs. Toronto</li> </ul>	L 6-7 W 15-10 W 15-10 W 13-12 W 12-11 W 13-7 L 3-16 W 11-7 W 10-2 W 14-5 L 10-11 W 13-9 W 14-6 L 12-13 W 14-11* W 10-9*		
2/14/2015 2/15/2015 2/21/2015 2/28/2015 3/14/2015 3/28/2015 4/3/2015 4/17/2015 4/17/2015 4/18/2015 5/2/2015 5/2/2015	<ul> <li>@ Minnesota</li> <li>@ Buffalo</li> <li>@ NE Black Wolves</li> <li>vs. Buffalo</li> <li>vs. Calgary</li> <li>@ Calgary</li> <li>vs. Edmonton</li> <li>@ Toronto</li> <li>vs. Minnesota</li> <li>vs. NE Black Wolves</li> <li>@ Minnesota</li> <li>vs. NE Black Wolves</li> <li>@ Minnesota</li> <li>vs. Buffalo</li> </ul>	L 6-7 W 15-10 W 15-10 W 13-12 W 12-11 W 13-7 L 3-16 W 11-7 W 10-2 W 14-5 L 10-11 W 13-9 W 14-6 L 12-13 W 14-11*		

2016 Season				
Date	Opponent	Result		
1/9/2016	vs. Colorado	L 14-16		
1/14/2016	@ Toronto	W 12-7		
1/16/2016	vs. Toronto	W 12-5		
1/30/2016	vs. Georgia	L 9-13		
2/13/2016	vs. Vancouver Stealth	W 16-15		
2/19/2016	@ Saskatchewan	L 8-11		
2/27/2016	@ Toronto	L 6-17		
3/5/2016	@ Calgary	W 9-8		
3/11/2016	@ Buffalo	L 10-13		
3/12/2016	vs. NE Black Wolves	W 17-13		
3/18/2016	@ Georgia	W 11-4		
3/25/2016	@ NE Black Wolves	L 13-16		
3/26/2016	vs. NE Black Wolves	L 8-10		
4/9/2016	@ Buffalo	L 12-14		
4/16/2016	vs. Georgia	L 11-17		
4/23/2016	vs. Buffalo	L 13-15		
4/30/2016	vs. Saskatchewan	L 9-13		
5/1/2016	@ NE Black Wolves	W 10-8		
	-			
2017 Saasan				
2017 Seas	on			
2017 Seas		Result		
Date	Opponent	Result		
<b>Date</b> 12/29/16	Opponent vs. Toronto	L 5-12		
<b>Date</b> 12/29/16 1/7/17	<b>Opponent</b> vs. Toronto vs. NE Black Wolves	L 5-12 W 15-8		
Date 12/29/16 1/7/17 1/21/17	Opponent vs. Toronto vs. NE Black Wolves @ Saskatchewan	L 5-12 W 15-8 L 8-16		
Date 12/29/16 1/7/17 1/21/17 1/28/17	Opponent vs. Toronto vs. NE Black Wolves @ Saskatchewan @ Toronto	L 5-12 W 15-8 L 8-16 L 8-9		
Date 12/29/16 1/7/17 1/21/17 1/28/17 2/3/17	Opponent vs. Toronto vs. NE Black Wolves @ Saskatchewan @ Toronto @ NE Black Wolves	L 5-12 W 15-8 L 8-16 L 8-9 L 9-10		
Date 12/29/16 1/7/17 1/21/17 1/28/17 2/3/17 2/11/17	Opponent vs. Toronto vs. NE Black Wolves @ Saskatchewan @ Toronto @ NE Black Wolves vs. Saskatchewan	L 5-12 W 15-8 L 8-16 L 8-9 L 9-10 L 12-21		
Date 12/29/16 1/7/17 1/21/17 1/28/17 2/3/17 2/11/17 2/18/17	Opponent vs. Toronto vs. NE Black Wolves @ Saskatchewan @ Toronto @ NE Black Wolves vs. Saskatchewan vs. Toronto	L 5-12 W 15-8 L 8-16 L 8-9 L 9-10 L 12-21 L 6-10		
Date 12/29/16 1/7/17 1/21/17 1/28/17 2/3/17 2/11/17	Opponent vs. Toronto vs. NE Black Wolves @ Saskatchewan @ Toronto @ NE Black Wolves vs. Saskatchewan vs. Toronto @ Georgia	L 5-12 W 15-8 L 8-16 L 8-9 L 9-10 L 12-21		
Date 12/29/16 1/7/17 1/21/17 1/28/17 2/3/17 2/11/17 2/18/17 2/19/17	Opponent vs. Toronto vs. NE Black Wolves @ Saskatchewan @ Toronto @ NE Black Wolves vs. Saskatchewan vs. Toronto @ Georgia @ Vancouver Stealth	L 5-12 W 15-8 L 8-16 L 8-9 L 9-10 L 12-21 L 6-10 L 9-15		
Date 12/29/16 1/7/17 1/21/17 1/28/17 2/3/17 2/11/17 2/18/17 2/19/17 2/25/17	Opponent vs. Toronto vs. NE Black Wolves @ Saskatchewan @ Toronto @ NE Black Wolves vs. Saskatchewan vs. Toronto @ Georgia	L 5-12 W 15-8 L 8-16 L 8-9 L 9-10 L 12-21 L 6-10 L 9-15 W 12-8		
Date 12/29/16 1/7/17 1/21/17 1/28/17 2/3/17 2/11/17 2/18/17 2/19/17 2/25/17 3/3/17	Opponent vs. Toronto vs. NE Black Wolves @ Saskatchewan @ Toronto @ NE Black Wolves vs. Saskatchewan vs. Toronto @ Georgia @ Vancouver Stealth @ Buffalo vs. Buffalo	L 5-12 W 15-8 L 8-16 L 8-9 L 9-10 L 12-21 L 6-10 L 9-15 W 12-8 L 9-13		
Date 12/29/16 1/7/17 1/21/17 1/28/17 2/3/17 2/11/17 2/18/17 2/19/17 2/25/17 3/3/17 3/4/17	Opponent vs. Toronto vs. NE Black Wolves @ Saskatchewan @ Toronto @ NE Black Wolves vs. Saskatchewan vs. Toronto @ Georgia @ Vancouver Stealth @ Buffalo	L 5-12 W 15-8 L 8-16 L 9-10 L 12-21 L 6-10 L 9-15 W 12-8 L 9-13 W 9-8		
Date 12/29/16 1/7/17 1/21/17 1/28/17 2/3/17 2/11/17 2/18/17 2/19/17 2/25/17 3/3/17 3/4/17 3/17/17	Opponent vs. Toronto vs. NE Black Wolves @ Saskatchewan @ Toronto @ NE Black Wolves vs. Saskatchewan vs. Toronto @ Georgia @ Vancouver Stealth @ Buffalo vs. Buffalo @ NE Black Wolves vs. Buffalo	L 5-12 W 15-8 L 8-16 L 8-9 L 9-10 L 12-21 L 6-10 L 9-15 W 12-8 L 9-13 W 9-8 L 11-12		
Date 12/29/16 1/7/17 1/21/17 1/28/17 2/3/17 2/11/17 2/18/17 2/25/17 3/3/17 3/4/17 3/25/17	Opponent vs. Toronto vs. NE Black Wolves @ Saskatchewan @ Toronto @ NE Black Wolves vs. Saskatchewan vs. Toronto @ Georgia @ Vancouver Stealth @ Buffalo vs. Buffalo @ NE Black Wolves	L 5-12 W 15-8 L 8-16 L 8-9 L 9-10 L 12-21 L 6-10 L 9-15 W 12-8 L 9-13 W 9-8 L 11-12 W 11-10		
Date 12/29/16 1/7/17 1/21/17 1/28/17 2/3/17 2/11/17 2/18/17 2/19/17 2/25/17 3/3/17 3/4/17 3/25/17 4/1/17	Opponent vs. Toronto vs. NE Black Wolves @ Saskatchewan @ Toronto @ NE Black Wolves vs. Saskatchewan vs. Toronto @ Georgia @ Vancouver Stealth @ Buffalo vs. Buffalo ws. Buffalo ws. Buffalo vs. Buffalo vs. Buffalo vs. Buffalo vs. Buffalo vs. Buffalo	L 5-12 W 15-8 L 8-16 L 8-9 L 9-10 L 12-21 L 6-10 L 9-15 W 12-8 L 9-13 W 9-8 L 11-12 W 11-10 L 9-11		

4/28/17

4/29/17

vs. Georgia

@ Georgia

L 10-13

W 9-8

2018 Season				
Date	Opponent	Result		
12/9/17	vs. Calgary	W 17-6		
12/23/17	vs. Buffalo	W 21-11		
12/30/17	@ Georgia	L 11-14		
1/12/18	@ Toronto	L 9-17		
1/13/18	vs. NE Black Wolves	L 8-9		
1/21/18	@ NE Black Wolves	L 9-11		
2/3/18	vs. Buffalo	L 14-16		
2/10/18	vs. Toronto	L 9-12		
2/11/18	@ Georgia	W 17-10		
2/17/18	vs. Saskatchewan	W 16-11		
2/24/18	@ Buffalo	W 17-10		
3/10/18	vs. Georgia	W 11-10		
3/17/18	@ Calgary	L 13-14		
3/24/18	@ Saskatchewan	W 13-10		
3/31/18	vs. Colorado	W 16-14		
4/13/18	@ Toronto	W 14-11		
4/21/18	vs. NE Black Wolves	L 6-11		
4/28/18	@ Bufalo	W 15-13		
5/4/18	vs. NE Black Wolves	W 15-11*		
5/12/18	@ Georgia	W 9-8*		
5/26/18	@ Saskatchewan	L 9-16*\$		
6/2/18	vs. Saskatchewan	W 13-8*\$		
6/9/18	@ Saskatchewan	L 10-15*\$		
2019 Seaso	on			
Date	Opponent	Result		
12/29/2018	vs. Philadelphia	W 13-9		
1/5/2019	@ Buffalo	L 4-13		
1/12/2019	@ San Diego	L 10-12		
1/19/2019	@ Saskatchewan	L 7-12		
1/26/2019	vs. Buffalo	W 18-13		
2/1/2019	@ Philadelphia	L 14-15		
2/2/2019	vs. Georgia	L 12-16		
2/9/2019	@ NE Black Wolves	L 13-16		
2/22/2019	vs. Buffalo	L 9-16		
3/2/2019	@ Georgia	L 11-15		
3/15/2019	vs. Georgia	L 14-15		
3/16/2019	@ Toronto	L 13-15		
3/23/2019	vs. Calgary	L 9-12		
3/31/2019	@ NE Black Wolves	W 13-8		
4/6/2019	vs. Toronto	W 12-10		
4/12/2019	@ Colorado	W 10-9		
4/20/2019	vs. Vancouver Warriors	W 18-6		
4/27/2019	vs. NE Black Wolves	L 12-14		



# **NEW ENGLAND BLACK WOLVES** TEAM INFORMATION



RICH LISK General Manager



GLENN CLARK Head Coach



ANNETTE HOGAN Public Relations Specialist

Owner:	The Mohegan Tribe
Co-Owners: Brad Brewster, N	lichael French, Ted Goldthorpe
CEO:	Mitchell Etess
Vice President:	Amber Cox
General Manager:	Richard Lisk
Head Coach:	Glenn Clark
Assistant Coaches:	Jim Veltmna, Clem D'Orazio
Head Athletic Trainer:	Rosemary Ragle
Game Operations Manager:	Brad Campbell
Public Relations Specialist:	Annette Hogan
Phone:	
Email:	ahogan@blackwolves.com

### **TEAM INFORMATION**

Home Arena/Seating Capacity:	Mohegan Sun Arena/7,074
NLL Team Established:	. 1986 (as Philadelphia Wings)
Colors:	Orange, Black & Gray

### 2018-19 Schedule

DATE	AWAY	HOME	TIME ET
12/7/19	New England	Toronto	7:00PM
12/14/19	New England	Saskatchewan	8:30PM
12/27/19	New York	New England	7:30PM
1/18/20	Philadelphia	New England	7:00PM
1/26/20	Georgia	New England	1:00PM
2/1/20	Vancouver	New England	7:00PM
2/16/20	Philadelphia	New England	5:00PM
2/22/20	Rochester	New England	7:00PM
2/28/20	New England	New York	7:30PM
3/1/20	Halifax	New England	5:00PM
3/7/20	New England	Philadelphia	1:00PM
3/14/20	New England	Buffalo	7:00PM
3/15/20	Calgary	New England	3:00PM
3/20/20	New England	San Diego	10:00PM
3/27/20	New England	Georgia	7:30PM
4/4/20	New England	Colorado	9:30PM
4/11/20	New England	New York	7:30PM
4/18/20	Georgia	New England	7:00PM

Date 12/15/18 12/28/18 1/12/19 1/19/19 1/27/19 2/1/19 2/9/19	2019 Season Opponent @ Georgia vs. Saskatchewan @ Calgary vs. Georgia vs. Buffalo @ Georgia vs. Rochester	<b>Result</b> L 12-16 W 12-11 W 16-10 W 13-12 L 5-15 L 8-10 W 16-13
2/16/19 2/17/19	@ Philadelphia vs. Philadelphia	L 10-14 W 17-11
2/24/19	vs. Toronto	W 13-11
3/3/19 3/16/19	vs. Colorado @ Vancouver Warrior	W 17-11 sL 9-12
3/23/19		L 8-13
3/31/19 4/6/19	vs. Rochester vs. San Diego	L 8-13 W 17-14
4/12/19 4/20/19 4/27/19 5/4/19	<ul> <li>@ Toronto</li> <li>@ Buffalo</li> <li>@ Rochester</li> <li>@ Buffalo</li> </ul>	L 12-13 L 6-12 W 14-12 L 6-13*

### **NEW ENGLAND BLACK WOLVES** 2019 REGULAR SEASON STATISTICS

### RUNNERS

#	PLAYER	POS	GP	G	Α	PTS	PIM	PPG	PPA S	SHG S	6HA	GWG	LB	то	FT	S	SPCTS	SOG	FO
98	Crawford, Callum	F	16	48	61	109	33	8	11	2	1	1	78	57	8	275	.175	192	1-1
86	Leblanc, Stephan	F	18	27	66	93	13	4	13	1	0	0	58	48	8	210	.129	150	2-6
9	OConnor, Reilly	F	18	27	49	76	8	4	8	1	0	2	58	27	1	176	.153	138	0-0
23	Digby, Tyler	F	17	27	45	72	14	6	10	0	0	2	49	33	3	104	.260	79	0-0
15	Resetarits, Joe	F	7	13	11	24	0	2	3	1	0	0	25	14	0	81	.160	65	0-0
77	Downs, Dereck	F	15	16	7	23	2	0	0	0	1	0	46	22	3	79	.203	61	0-0
4	Brock, David	D	18	10	7	17	20	0	1	0	2	0	104	9	34	38	.263	28	1-4
17	Watkinson, Colton	Т	18	8	5	13	22	0	0	1	1	1	56	9	9	38	.211	27	0-0
14	Emala, Dave	F	7	7	6	13	10	2	0	0	0	1	15	6	1	24	.292	17	0-0
	X Kealey, JP	F	6	3	10	13	0	0	1	0	0	0	19	4	1	34	.088	25	0-0
	X Oakes, Seth	F	6	4	7	11	0	1	1	0	0	0	11	11	1	36	.111	28	0-0
20	Suitor, Andrew	D	18	3	7	10	40	0	0	0	0	0	84	17	21	21	.143	17	17-53
10	Bomberry, Adam	D	16	3	6	9	24	0	0	0	2	0	85	7	13	21	.143	15	4-17
22	Chaykowsky, Nick	D	16	2	7	9	2	0	0	0	1	1	60	8	2	23	.087	16	0-0
13	Manney, Brett	D	18	2	6	8	20	0	0	1	0	0	51	8	13	10	.200	8	0-0
27	Buchanan, Kevin	F	4	2	6	8	2	1	1	0	0	0	4	1	1	16	.125	14	0-0
26	Nishimura, Jackson	D	13	3	4	7	4	0	0	0	0	1	71	11	8	15	.200	14	0-0
8	Downing, Greg	D	18	1	5	6	10	0	0	0	0	0	118	13	26	15	.067	9	0-0
33	LaFontaine, John	Т	15	1	5	6	0	0	0	0	0	0	42	4	5	11	.091	6	0-0
24	Coyle, Joel	D	18	0	5	5	17	0	0	0	1	0	75	13	16	9	.000	1	0-0
81	Fournier, Ryan	D	17	3	0	3	22	0	0	0	0	0	80	14	12	12	.250	8	195-409
	X Powless, Quinn	F	2	2	1	3	0	0	1	0	0	0	3	3	0	9	.222	6	0-0
21	Mitchell, Mackenzie	D	2	0	1	1	0	0	0	0	0	0	4	2	0	0	.000	0	0-0
30	Jamieson, Doug	G	13	1	1	2	0	0	0	0	0	0	6	0	0	0	.000	0	0-0
29	Buque, Alex	G	7	0	1	1	0	0	0	0	0	0	2	0	0	1	.000	1	0-0
	X Perroni, Adam	D	2	0	0	0	0	0	0	0	0	0	4	0	0	0	.000	0	0-1
	X Byrne, Mike	D	1	0	0	0	0	0	0	0	0	0	2	1	0	0	.000	0	3-15
	X Mariano, Nick	F	0	0	0	0	0	0	0	0	0	0	0	0	0	0	.000	0	0-0
	TOTALS:	-	18	213	329	542	287	28	62	7	9	9	1210	388	189	1258	.169	925	223-506

### GOALTENDERS

#	GOALTENDER	GP	MIN	W	L	GA	GAA	SV	SV%
29	Buque, Alex	18	381:29	3	3	75	11.80	242	.763
30	Jamieson, Doug	18	698:26	6	6	143	12.28	520	.784
	TOTALS:	18	-	9	9	223	12.39	762	.774

### **NEW ENGLAND BLACK WOLVES** 2019 PLAYOFF STATISTICS

### RUNNERS

#	PLAYER	POS	GP	G	Α	PTS	PIM	PPG F	PPA S	HGS	SHA	GWG	LB	то	FT	S	SPCTS	SOG	FO
98	Crawford, Callum	F	1	4	2	6	0	2	0	1	0	0	5	5	0	20	.200	12	0-0
9	OConnor, Reilly	F	1	1	1	2	0	0	0	0	0	0	6	0	0	13	.077	11	0-0
23	Digby, Tyler	F	1	1	1	2	2	0	1	0	0	0	1	1	0	8	.125	8	0-0
86	Leblanc, Stephan	F	1	0	2	2	0	0	2	0	0	0	5	2	0	12	.000	11	0-0
4	Brock, David	D	1	0	1	1	0	0	1	0	0	0	7	0	0	2	.000	2	0-0
8	Downing, Greg	D	1	0	1	1	4	0	0	0	1	0	10	1	1	1	.000	1	0-0
26	Nishimura, Jackson	D	1	0	1	1	2	0	0	0	0	0	6	0	1	0	.000	0	0-0
81	Fournier, Ryan	D	1	0	1	1	0	0	0	0	0	0	3	0	2	1	.000	0	8-22
10	Bomberry, Adam	D	1	0	0	0	6	0	0	0	0	0	3	0	1	1	.000	1	0-1
13	Manney, Brett	D	1	0	0	0	0	0	0	0	0	0	3	0	0	1	.000	0	0-0
15	Resetarits, Joe	F	1	0	0	0	0	0	0	0	0	0	7	2	0	10	.000	6	0-0
17	Watkinson, Colton	Т	1	0	0	0	0	0	0	0	0	0	1	0	2	1	.000	1	0-0
20	Suitor, Andrew	D	1	0	0	0	4	0	0	0	0	0	4	0	1	0	.000	0	0-0
22	Chaykowsky, Nick	D	1	0	0	0	0	0	0	0	0	0	4	0	0	1	.000	1	0-0
24	Coyle, Joel	D	1	0	0	0	7	0	0	0	0	0	4	0	1	0	.000	0	0-0
29	Buque, Alex	G	1	0	0	0	0	0	0	0	0	0	1	0	0	0	.000	0	0-0
30	Jamieson, Doug	G	1	0	0	0	0	0	0	0	0	0	1	0	0	0	.000	0	0-0
33	LaFontaine, John	Т	1	0	0	0	0	0	0	0	0	0	2	0	0	0	.000	0	0-0
77	Downs, Dereck	F	1	0	0	0	0	0	0	0	0	0	1	0	0	2	.000	0	0-0
14	Emala, Dave	F	0	0	0	0	0	0	0	0	0	0	0	0	0	0	.000	0	0-0
27	Buchanan, Kevin	F	0	0	0	0	0	0	0	0	0	0	0	0	0	0	.000	0	0-0
	X Mitchell, Mackenzie	D	0	0	0	0	0	0	0	0	0	0	0	0	0	0	.000	0	0-0
	TOTALS:	-	1	6	10	16	27	2	4	1	1	0	74	11	9	73	.082	54	8-23

### GOALTENDERS

#	GOALTENDER	GP	MIN	W	L	GA	GAA	SV	SV%
29	Buque, Alex	1	4:04	0	0	0	.00	0	.000
30	Jamieson, Doug	1	55:54	0	1	11	11.81	46	.807
	TOTALS:	1	-	0	1	13	13.00	46	.780

## **NEW ENGLAND BLACK WOLVES** REGULAR SEASON CAREER RECORDS

Games Played Dallas Eliuk Brett Manney Tom Marechek Peter Jacobs Jake Bergey Kyle Sweeney Thomas Hajek Kevin Crowley Kevin Finneran Jeff Ratcliffe	GP 168 148 146 146 133 126 120 114 110 107	Assists Tom Marechek Jake Bergey Kevin Finneran Kevin Crowley Dan Marohl Kevin Buchanan Keith Cromwell Kyle Buchanan Shawn Evans Jeff Ratcliffe	A 374 301 283 270 215 183 181 181 181 166 152	Faceoff Wins Peter Jacobs Geoff Snider Jeff Reynolds Jay Thorimbert Ryan Hotaling Scott Gabrielsen Chris Flynn Jamie Hanford Paul Cantabene Ryan Fournier	FOW 1774 1074 552 547 411 337 315 279 217 195	Penalty Minutes Thomas Hajek Geoff Snider Brett Manney Rob Van Beek Tom Marechek Bill O'Brien Jeff Ratcliffe Jake Bergey Taylor Wray Bryan Barrett	<b>PIM</b> 390 297 181 180 178 172 134 122 118 118	Goalie Minutes Dallas Eliuk Brandon Miller Evan Kirk Matt Roik Rob Blasdell Aaron Bold Doug Jamieson Andrew Piazza Nick Schroeder Chris Sanderson	MIN 8124 4476 3546 1553 1129 993 943 679 593 440
Goals Tom Marechek Jake Bergey Kevin Crowley Jeff Ratcliffe Kevin Finneran Drew Westervelt Athan Iannucci Gary Gait Kyle Buchanan Pat Saunders	<b>G</b> 399 256 251 228 192 164 153 150 127 118	Points Tom Marechek Jake Bergey Kevin Crowley Kevin Finneran Jeff Ratcliffe Kyle Buchanan Dan Marohl Drew Westervelt Kevin Buchanan Keith Cromwell	PTS 773 557 521 475 380 308 306 302 280 275	Loose Balls Pater Jacobs Dallas Eliuk Geoff Snider Kyle Sweeney Tom Marechek Thomas Hajek Jake Bergey Kyle Buchanan Kevin Finneran Kevin Crowley	LB 996 955 889 709 698 616 577 537 515 475	Forced Turnovers (Official Since 2011) Brett Manney David Brock Kevin Crowley Brodie Merrill Joel White Kyle Buchanan Sheldon Burns Joel Coyle Ryan Hotaling Steve Holmes	FT 107 59 57 50 49 49 48 41 35 34	Goalie Saves Dallas Eliuk Brandon Miller Evan Kirk Matt Roik Rob Blasdell Aaron Bold Doug Jamieson Andrew Piazza Nick Schroeder Chris Sanderson	<b>Saves</b> 5372 2905 2385 944 738 712 664 410 327 278

Goalie Wins	Wins
Dallus Eliuk	60
Brandon Miller	32
Evan Kirk	26
Matt Roik	14
Aaron Bold	9
Rob Blasdell	9
Doug Jamieson	6

### NEW ENGLAND BLACK WOLVES PLAYOFF CAREER RECORDS

Games Played	GP	Assists	Α	Faceoff Wins	FOW	Penalty Minutes	PIM	<b>Goalie Minutes</b>
Dallas Eliuk	20	Kevin Finneran	49	Chris Flynn	90	Steve Govett	29	Dallas Eliuk
Kevin Finneran	17	Tom Marechek	46	Scott Gabrielsen	88	Shawn Evans	23	Evan Kirk
Tom Marechek	15	Gary Gait	20	Peter Jacobs	86	Paul Deniken	13	Brandon Miller
Billy Miller	15	John Nostrant	17	Jeff Reynolds	40	Gary Martin	13	
Scott Gabrielsen	15	Jake Bergey	17	Jay Thorimbert	36	Brian Voelker	12	Goalie Saves
Chris Flynn	14	Kevin Crowley	17	Ryan Hotaling	35	Billy Miller	12	Dallas Eliuk
Brian Voelker	14	Scott Gabrielsen	16	Jamie Hanford	29	Joel Coyle	11	Evan Kirk
Jim Rogers	11	Jim Rogers	14	Geoff Snider	28	Fred Jenner	10	
Chris Bates	11	Paul Deniken	14			Rob Shek	10	Goalie Wins
John Nostrant	11	Dallas Eliuk	13	Loose Balls	LB	Tom Marechek	10	Dallas Eliuk
		Billy Miller	13	Dallas Eliuk	155	Brett Manney	10	Evan Kirk
Goals	G	-		Kevin Finneran	88	Bill O'Brien	10	
Gary Gait	35	Points	PTS	Tom Marechek	80			
Kevin Finneran	27	Kevin Finneran	76	Chris Flynn	72	Forced Turnovers	FT	
Tom Marechek	23	Tom Marechek	69	Scott Gabrielsen	70	(Official Since 2011)		
Paul Deniken	21	Gary Gait	55	Billy Miller	68	Kevin Crowley	5	
Paul Gait	18	Paul Deniken	35	Peter Jacobs	53	Jordan Hall	5	
Steve Govett	15	Kevin Crowley	31	Brian Voelker	50	Sheldon Burns	4	
Kevin Crowley	14	Jake Bergey	30	Matt Ogelsby	47	Brett Manney	4	
Jake Bergey	13	Paul Gait	30	John McEvoy	46	Shawn Evans	4	
Chris Flynn	12	Billy Miller	24			Ryan Hotaling	4	
Billy Miller	11	John Nostrant	24			Brett Bucktooth	3	
		Chris Flynn	23			John Ranagan	3	
		Steve Govett	23			Kyle Buchanan	3	



MIN

1118

207

149

705

156

Wins

12 1

Saves

### **NEW ENGLAND BLACK WOLVES** SINGLE SEASON RECORDS

Goals Athan lannucci Kevin Crowley Shawn Evans Tom Marechek Jeff Ratcliffe Tom Marechek Kevin Crowley Pat Saunders Jake Bergey Gary Gait	<b>G</b> 71 50 48 47 45 45 44 43 43	Season 2008 2018 2016 2001 2002 2002 2017 2016 2001 1996	<b>Penalty Minutes</b> Geoff Snider Thomas Hajek Rob Van Beek Thomas Hajek Bill O'Brien Paul Dawson Geoff Snider Bill O'Brien Mike Manley	<b>PIM</b> 103 79 77 72 68 68 68 67 62 59 58	Season 2008 2010 2008 2006 2006 2015 2012 2007 2017 2015
Assists Dan Dawson Shawn Evans Shawn Evans Dan Marohl Kevin Crowley Tom Marechek Dan Marohl Kevin Buchanan Mat Giles Kyle Buchanan Ryan Ward	A 78 65 57 57 53 52 49 47 46 46	Season 2012 2016 2017 2005 2016 2002 2006 2017 2009 2014 2014	Faceoffs Won Geoff Snider Peter Jacobs Jay Thorimbert Geoff Snider Peter Jacobs Geoff Snider Jay Thorimbert Jeff Reynolds Ryan Hotaling Peter Jacobs	FOW 318 302 295 280 260 245 244 217 215	Season 2008 2005 2017 2010 2006 2009 2018 2012 2015 2002
Points Shawn Evans Callum Crawford Dan Dawson Shawn Evans Athan Iannucci Tom Marechek Stephan LeBlanc Kevin Crowley Tom Marechek Jake Bergey	Pts 118 109 103 103 100 98 93 90 87 86	Season 2016 2019 2012 2017 2008 2002 2019 2016 2003 2001	Forced Turnovers David Brock Greg Downing Brodie Merrill Mike McNamara Sheldon Burns Andrew Suitor Steve Holmes Brett Manney Adam Bomberry Joel White Joel Coyle	FT 34 26 23 21 21 21 18 18 18 18 17 17	Season 2019 2019 2014 2015 2016 2019 2012 2015 2018 2014 2018
Loose Balls Geoff Snider Geoff Snider Jay Thorimbert Brodie Merrill Geoff Snider Peter Jacobs Jeff Reynolds Brodie Merrill Peter Jacobs	LB 245 244 220 192 189 180 180 166 157 147	Season 2010 2008 2009 2017 2014 2007 2005 2012 2012 2006	Saves Aaron Bold Evan Kirk Evan Kirk Dallas Eliuk Brandon Miller Evan Kirk Brandon Miller Brandon Miller Brandon Miller Matt Roik	<b>Svs</b> 712 676 620 608 580 571 556 549 548 521	Season 2018 2017 2016 2003 2010 2015 2013 2011 2012 2006

### **NEW ENGLAND BLACK WOLVES** ALL-TIME RECORDS VS OPPONENTS

		ROA			HON		(	OVER			ROAL			LAYO HOM	E		)VER4	
Buffalo Calgary	GP 34 5	W 14 2	L 20	GP 32 3	W 16 6	L 16 2	GP 66 4	W 30 11	L 36 4	GP 7 7	W 2	L 5	GP 3	W 1	L 2	GP 10	W 3	L 7
Colorado	27 11	16 6	11	29 13	18	11 7	56 24	34 12	22 12	1	1	0	3	2	1	4	3	1
(as Colorado) (as Was. Power)	2	0	5 2	2	6 2	0	24 4	2	2	-	-	-	1	0	1	1	0	1
(as Pit. C.Fire)	1	0	1	1	0	1	2	0	2									
(as Baltimore)	13	10	3	13	10	3	26	20	6	1	1	0	2	2	0	3	3	0
Georgia	20	6	14	20	10	10	40	16	24	-	-	-	1	1	0	1	1	0
(as Georgia) (as Minnesota)	7 13	1 5	6 8	7 13	5 5	2 8	14 26	6 10	8 16	-	-	-	1	1	0	1	1	0
Halifax	32	10	22	32	16	16	64	26	38	3	0	3	3	2	1	6	2	4
(as Halifax)																		7
(as Rochester '95-'19)	32	10	22	32	16	16	64	26	38	3	0	3	3	2	1	6	2	4
Philadelphia '19	2	0	2	1	1	0	3	1	2									
San Diego	-	-	-	1	1	0	1	1	0									
Saskatchewan	6	2	4	4	3	1	10	5	5									
(as Saskatchewan) (as Edmonton)	2 4	1 1	1 3	2 2	2 1	0 1	4 6	3 2	1 4									
	00											2						2
Toronto (as Toronto)	26 25	9 8	17 17	26 25	12 12	14 13	52 50	21 20	31 30	4 4	1 1	3 3	-	-	-	4 4	1 1	3 3
(as Ontario)	1	1	0	1	0	1	2	1	1									
Vancouver	11	6	5	11	8	3	22	14	8									
(as Van. Warriors)	1	0	1	-	-	-	1	0	1									
(as Van. Stealth) (as Was.Stealth)	3 1	3 0	0 1	4 2	2 1	2 1	7 3	5 1	2 2									
(as San Jose)	2	1	1	3	3	0	5	4	1									
(as Albany)	4	2	2	2	2	0	6	4	2									
Anaheim	3	2 0	1	3 1	2 1	1 0	6 2	4 1	2 1									
(as Anaheim) (as NJ Storm)	1 2	2	1 0	2	1	1	2 4	3	1									
Arizona	2	2	0	4	2	2	6	4	2									
(as Arizona)	1	1	0	2	1	1	3	2	1									
(as Columbus)	1	1	0	2	1	1	3	2	1									
Boston	4	1	3	5	2	3	9	3	6									
Chicago Detroit	2 3	0 1	2 2	2 5	2 4	0 1	4 8	2 5	2 3									
New England	7	5	2	5	4	1	12	9	3	1	1	0	1	1	0	2	2	0
New York	16	9	7	16	12	4	32	21	11	2	1	1	4	4	0	6	5	1
(as NY Saints)	14	9	5	14	11	3	28	20	8	1	1	0	4	4	0	5	5	0
(as NJ Saints)	2	0	2	2	1	1	4	1	3	1	0	1	-	-	-	1	0	1
Orlando	6	2	4	5	2	3	11	4	7									
(as Orlando) (as NY Titans)	2 4	0 2	2 2	1 4	0 2	1 2	3 8	0 4	3 4									
Ottawa (as Ottawa)	4 1	2 0	2 1	4 2	4 2	0 0	8 3	6 2	2 1									
(as Syracuse)	3	2	1	2	2	0	5	4	1									
/																		
Pittsburgh Bulls	3	2	1	4	3	1	7	5	2									
Portland	2	1	1	2	0	2	4	1	3									
Vancouver Ravens	2	1		-	-	-	2	1	1						201	0 20 5		
NATIONAL LACR	039F	LEA	GUE						77						201	9-20 N	ועשוי	A GUI

### **NEW ENGLAND BLACK WOLVES** ALL-TIME DRAFT HISTORY

From

Coquitlam, BC

Duke University

Hofstra University

Rutgers University

Duke University

University of Virginia

University of Virginia

### 2019 Entry Draft

Rd(overall)	Player Chosen
1(3)	Andrew Kew
1(17)	Zach Goodrich
4(61)	Bailey Brown
5(70)	Tristan Rai
6(83)	Travis Brown

From

University of Tampa

Towson University

Toronto Beaches

Lehigh University

Toronto Beaches

Barrie Lakeshore

Johns Hopkins University

Wheeling Jesuit University

Wheeling Jesuit University

St. Joseph's University

Robert Morris University

Barrie Lakeshore Jr. A Brown University

University of Maryland

University of Vermont

University of Albany

Orangeville Northmen

Brampton Excelsions

University of Notre Dame

Onondaga C.C.

Duke University

Trent University

Toronto Beaches

Cornell University

Brampton Jr, A

Brampton Jr. A

Whitby Jr. A

From

Six Nations

Six Nations

Six Nations

Brampton

From

Vermont

Seton Hill

Cornell

From

From

Johns Hopkins

Six Nations, ON

Duke University

Duke University

University of Notre Dame

Stony Brook University Coquitlam, AB

University of Delaware

Princeton University

Toronto Beaches Jr. A

University of Virginia

Dowling College University of Albany

Sacred Heart University

University of Virginia

Syracuse University

Orangeville

From

From

From

From

### 2018 Entry Draft

Rd(overall)	Player Chosen
2(26)	Jackson Nishimura
3(31)	Ethan Woods
3(34)	Tal Bruno
5(59)	Dereck Downs
6(70)	Matthew Lee

#### 2017 Entry Draft

Rd(overall)	Player Chosen
1(8)	Anthony Joaquim
1(10)	JP Kealey
2(17)	Nick Chaykowsky
3(27)	Larken Kemp
4(37)	Nick Marino
5(46)	Matt Rambo
6(54)	Cam Milligan

### 2016 Entry Draft

Rd(overall)	Player Chosen
1(8)	Seth Oakes
2(19)	Doug Jamieson
3(24)	Joel Coyle
3(29)	Kyle Trolley
4(33)	Brandon Robinson
4(37)	Myles Jones
4(38)	Dan Michel
6(54)	Garrett Lewis
6(56)	Andrew Mullen

#### 2015 Entry Draft

Rd(overall)	Player Chosen
1(8)	Dan Litner
3(22)	Mike MacDonald
3(29)	Phil Caputo
4(37)	Brooker Muir
5(41)	Ryan MacSpayden
6(48)	Jordi Jones-Smith

### 2014 Entry Draft

Rd(overall)	Player Chosen
1(6)	Mark Cockerton
1(8)	Quinn Powless
2(11)	Rodd Squire
3(20)	Josh Johnson
3(22)	Sheldon Burns
3(26)	Ty Thompson
3(28)	Connor Campbell
4(31)	Mike Mawdsley

#### 2013 Entry Draft

Rd(overall)	Player Chosen
2(12)	A.J. Masson
2(18)	James Delaney
3(19)	Tucker Durkin
4(33)	Don Alton
6(50)	Rob Pannell

### 2012 Entry Draft

Rd(overall)	Player Chosen
4(32)	Michael Manley
5(39)	CJ Costabile
5(41)	Kevin Randall

#### 2011 Entry Draft

ZUTT EIIITY DIAIL			
Player Chosen			
Kevin Crowley			
Steve Fryer			
Matt Stefurak			

### 2011 Dispersal Draft (BOS)

. Rd(overall) Player Chosen Dan Dawson John Orson Nick Cotter Brett Queener Pass

### 2010 Entry Draft

1(1)

2(10)

3(19)

4(28)

1(8)

2(12)

3(22)

4(32)

5(39)

5

Rd(overall) 2(19) Player Chosen Brodie MacDonald Max Quinzani 2(20) 3(23) Christian Scuderi 3(25) Justin Pennington 4(33) Ryan Nizolek 5(43) Parker McKee 6(53) Max Poomper

#### 2010 Dispersal Draft

Rd(overall) Player Chosen Brendan Mundorf Stephen Peyser Jeff Bigas Dan Cocoziello Pass

#### 2009 Entry Draft Rd(overall)

Player Chosen Bobby Snider 2(16)3(26) John Glynn 4(37) Peet Poillon 4(40) Mike Timms PT Ricci 5(45)

#### 2009 Dispersal Draft Player Chosen Rd(overall) Peter Jacobs 1(4)2(15)

Matt Flindell 3(26) Derek Malawsky

#### 2008 Entry Draft Rd(overall)

1(9)

2(25)

3(36)

4(45)

4(47)

5(58

5(60)

6(71)

1(2)

2(25)

1(3)

Player Chosen Sean Thomson Matt Bocklet Mike Leveille Matt Lalli Jordan Levine Jerry Lambe Tony McDevitt Steve Grossi

2008 Dispersal Draft (CHI) Rd(overall) **Player Chosen** Mat Giles 1(8)

#### 2008 Dispersal Draft (AZ) . Rd(overall) Player Chosen 1(9) Rob Blasdell 2(22) Luke Pinder

2007 Entry Draft

Player Chosen Rd(overall) Merrick Thomson David Mitchell 3(37) 3(41) Drew Westervelt Jim Borell 6(74) Adam Crystal 6(77) Brian Hubschmann

### 2007 Dispersal Draft

Player Chosen Rd(overall) Rob Blasdell 2(22) Jamie Roonev 3(27) Brenden Thenhaus

#### 2006 Entry Draft Rd(

Rd(overall)	Player Chosen
1(4)	Geoff Snider
1(5)	lan Llord
1(8)	Athan lanucci
4(43)	Kyle Dixon
5(56)	Pat Walsh
6(69)	Mike Culver

_
From Bellarmine University
Cornell University UMBC
University of Virginia Loyola College
Loyola College

#### From Bellarmine University Johns Hopkins University Syracuse University Colgate University University of Albany Georgetown University Duke University Drexel University

### From University of Albany Cornell University UMBC University of Maryland Drexel University

University of Notre Dame

From University of Denver St. Catharines, ON Hofstra University University of Virginia University of Notre Dame University of Virginia

#### 2005 Entry Draft

Ru(overall)	Flayer Gliosell
1(3)	Sean Greenhalgh
1(4)	Luke Wiles
1(90	Chad Thompson
2(22)	Kyle Harrison
3(27)	Benson Erwin
5(49)	John Christmas
2004 Entry E	Draft
Rd(overall)	Player Chosen
1(5)	Rob Van Beek
2(14)	Dan Fink
3(25)	Scott Paterson

or Chocor

3(25)	Scott Paterson
4(36)	Brian Nee
4(42)	Andy Murray
5(48)	Kris Davis
6(59)	Stephen Berger

2004 Dispersal	Draft
Rd(overall)	<b>Player Chosen</b>
1(7)	Matt Dwane
2(14)	lan Hawksbee

2003 Entry Draft		raft
	Rd(overall)	Player Chosen
	1(3)	Ryan Ward
	1(9)	Tom Hajek
	3(30)	Michael Howley
	4(41)	Kevin Brennan
	5(51)	Pat Collins
	6(61)	Michael Springer
	7(72)	Michael Pape
	10(83)	Kyle Sweeney

2003 Dispersal Draft		
Rd(overall)	Player Chosen	
1(4)	Kevin Howard	
2(15)	Jake Lawson	
3(26)	DJ Serr	

#### 2002 Entry Draft R

Rd(overall)	Player Chosen
3(35)	Ashton McLear
4(44)	Rob Coscia
5(56)	Will Driscoll
6(68)	Drew Cavadias
7(80)	Paul Chamoun
8(92)	Mike Lamonica

#### 2001 ExpansionDraft Player Chosen Rd(overall) 9(33) Dan Martin

2001 Entry Draft			
Rd(overall)	Player Chosen		
3(36)	Mike Hominuck		
4(52)	Matt Striebel		
5(65)	Chris Campbell		
6(78)	Andrew Combs		
7(91)	Rodger Combs		
8(104)	Greg Patchuk		
9(117)	Matt Bailer		

#### 2000 Entry Draft

Rd(overall)	Player Chosen
1(4)	Jeff Ratcliffe
2(16)	Jay Jalbert
3(24)	Sam Bassett
4(33)	John Ciliberto
5(42)	Jeff Shirk
7(60)	Richard Brzeski
3(69)	Scott Ward
9(78)	Doug Hill

#### 1999 Entry Draft Rd(overall)

3

4

5

6

)	Player Chosen
	Greg McCavera
	Gewas Schindler
	Matt Cutia
	Jim Bruder
	Brody Bush
	Tucker Radebaugh
	Kurt Lunkenheimer

#### From Cornell University University of Delaware Orillia, ON Johns Hopkins University Johns Hopkins University University of Virginia

#### From Port Coquitlam, BC Whittier College Orangeville, ON Syracuse University Salisbury University Roanoke College Washington College

#### From Butler University Victoria, BC University of Maryland Duke University Georgetown University Syracuse University Cabrini Georgetown University

#### From Toronto, ON C.W. Post Penn State University C.W. Post Lemoyne College University of Maryland

From Washington

### From

St. Catharine, ON Princeton University Limestone University of Maryland Georgetown University Duke University Princeton University

From UMBC Virginia Syracuse University University of Delaware University of Maryland Elmira Widne Peterborough, ON

### From

Georaetown University Loyola University Syracuse University University of Delaware Rutgers University University of Virginia Princeton University

### **NEW ENGLAND BLACK WOLVES** ALL-TIME DRAFT HISTORY

1998 Entry Draft	
------------------	--

1998 Entry Draft	
Rd(overall)	Player Chosen
1	Jamie Hanford
2	Nathan Roost
4	Todd Rassas
5	Andy Lopatin
6	Marc Shaffer
7	Steve Hettrich
ty	
7	Todd Evans
8	Vince Ferraro
8	Todd Snellenburg
9	Steve Phipps

### 1997 Entry Draft

Rd(overall)	Player Chosen
1	Rusty Kruger
2	Verigin Tutty
3	Brad Downey
4	David Stilley
5	Jake Bergey
6	George Atterbury
7	Jude Collins
8	Werner Krueger
9	Tim Lucky

### 1996 Entry Draft

Rd(overall)	Player Chosen
1	Greg Traynor
2	Mike Busza
3	Ryan Traynor

#### 1995 Entry Draft

Rd(overall)	Player Chosen
1	Matt Dwan
1	Peter Jacobs
2	Scott Conklin
3	Erik Miller
3	Joe Christie

### 1994 Entry Draft

Rd(overall)	Player Chosen
1	Ryan Wade
1	Scott Reinhardt
2	Gabby Roe
4	Paul Gilhool
5	Taylor Simmers

### 1993 Entry Draft

2

3

2

3

4 5

2

3

4 5

2

3

4

5

3 4

5

From

Loyola College

Hobart College

University of Notre Dame

Washington College

Denison Universi-

Drexel University Salisbury State

From Orangeville, ON

Coquitlam, BC

Duke University

Salisbury State

Mt. Washington

From Virginia

From Loyola College

From North Carolina Princeton University Virginia Penn State University Princeton University

Penn State

Randolph-Macon

Johns Hopkins University

Princeton University

Salisbury College Drexel

Washington College

North Carolina Johns Hopkins University

Vanouver

St. Joseph's University

University of Maryland Yale University

Rd(overall) Player Chosen David Webster Kevin Morrow Kevin Beach

1992 Entry Draft Defoverall) Player Chosen From Waived participation in draft with acquisition of Paul and Gary Gait.

1991 Entry Draft Player Chosen Rd(overall) Rob Shek John Dick Matt Panetta Bill Miller Brian Voelker

### 1990 Entry Draft

Player Chosen Rd(overall) Andy DeCicco Ted Nichols Tony Pavlik Brian Willard

### 1989 Entry Draft

Rd(overall) Player Chosen Chris Flynn Brett Davy Tom Goldstein Phill Willard John Holghaud

#### 1988 Entry Draft Rd(overall) Player Chosen Andy Wilson

Bill Dirrigl Ricky Fried Chris Dent

From North Carolina Princeton University Loyola College

From Towson State Pennsylvania

Johns Hopkins University Hobart Johns Hopkins University

From Rutgers University Loyola College Loyola College Maryland

From Pennsylvania North Carolina Cornell Marvland Loyola College

From Loyola College Syracus University UMBC Penn State



### NEW ENGLAND BLACK WOLVES ALL-TIME COACHING HISTORY

		Reg	ular Seaso	on	Pla	ayoffs	
<b>Season</b> 1987 1988	<b>Coach</b> Wey, Steve Wey, Steve Total	<b>Won</b> 3 3 6	<b>Lost</b> 3 5 8	Win Pct. .500 .375 .429	<b>Won</b> 0 0 0	Lost 1 1 2	Win Pct. .000 .000 .000
1989 1990 1991 1992 1993	Evans, Dave Evans, Dave Evans, Dave Evans, Dave Evans, Dave Total	6 6 5 3 7 27	2 2 5 5 1 15	.750 .750 .500 .375 .875 .643	1 2 - 2 1 6	0 0 - 1 1 2	1.000 1.000 - .667 .500 .750
1994	French, Mike Total	6 6	2 2	.750 .750	2 2	0 0	1.000 1.000
1995 1996 1997 1998 1999 2000 2001	Resch, Tony Resch, Tony Resch, Tony Resch, Tony Resch, Tony Resch, Tony Resch, Tony Total	7 8 7 9 5 7 10 53	1 2 3 7 5 4 25	.875 .800 .700 .750 .417 .583 .714 .679	2 1 0 3 0 0 2 8	0 1 0 1 1 0 4	1.000 .500 .000 1.000 .000 1.000 1.000 .667
2002 2003 2004	Mueller, Adam Mueller, Adam Mueller, Adam Total	8 8 7 23	8 8 9 25	.500 .500 .438 .479	0 - - 0	1 - - 1	.000 - - .000
2005 2006 2007	Sanderson, Lindsay Sanderson, Lindsay Sanderson, Lindsay Total		10 8 10 28	.375 .500 .375 .417	- - - 0	- - - 0	- - .000
2008 2009 2010	Huntley, Dave Huntley, Dave Huntley, Dave Total	10 7 5 22	6 9 11 26	.625 .438 .313 .458	0 - - 0	1 - - 1	.000 - - .000
2011	Tucker, John Total	5 5	11 11	.313 .313	- 0	- 0	.000
2012 2013	Mouradian, Johnny Mouradian, Johnny Total	7 7 14	9 9 18	.438 .438 .438	0 0 0	1 1 2	.000 .000 .000
2014 2015	Harrison, Blane Harrison, Blane Total	6 4 10	12 14 26	.333 .222 .278	- - 0	- - 0	- - .000
2016 2017 2018 2019	Clark, Glenn Clark, Glenn Clark, Glenn Clark, Glenn Total	10 8 9 9 36	8 10 9 9 36	.556 .444 .500 .500 .500	1 0 0 1	2 1 1 5	.333 .000 .000 .000 .167
	Grand Total	222	220	.502	17	17	.500

### 1987 Season

1987 Season				
Date	Opponent	Result		
1/10/1987	@ NJ Saints	L 8-11		
1/24/1987	@ Baltimore	L 19-20		
1/31/1987 2/14/1987	vs. NJ Saints vs. Washington Wave	W 17-11 W 15-12		
2/14/1907	vs. Baltimore	L 8-14		
2/25/1987	@ Washington Wave	W 19-14		
3/8/1987	vs. Washington Wave	L 15-20*		
1988 Seas Date	on Opponent	Result		
1/9/1988	@ Washington Wave	L 13-14		
1/16/1988	vs. Washington Wave	L 10-11		
1/30/1988	vs. Baltimore	W 12-7		
2/6/1988	vs. NJ Saints	L 7-10		
2/14/1988	@ Washington Wave	L 12-13		
2/20/1988 2/21/1988	vs. Baltimore @ NJ Saints	W 14-13 L 12-13		
2/27/1988	@ Baltimore	W 17-9		
3/6/1988	@ NJ Saints	L 10-12*		
1989 Seas Date	on Opponent	Result		
1/14/1989	vs. New England	W 19-8		
1/21/1989	@ Baltimore	W 14-13		
1/28/1989	O NY Saints     O	L 16-20		
2/12/1989	vs. Baltimore	W 14-9		
2/18/1989	vs. Detroit	W 19-10		
2/24/1989 3/4/1989	@ New England @ Detroit	W 16-11 L 11-16		
3/10/1989	vs. Washington Wave	W 13-9		
4/7/1989	vs. NY Saints	W 11-10*\$		
1990 Seas	on			
Date	Opponent	Result		
1/12/1990	@ NY Saints	W 9-4		
1/13/1990	vs. Pittsburgh Bulls	W 11-8		
2/11/1990 2/17/1990	vs. Detroit @ Baltimore	W 21-19 W 13-12		
3/3/1990	@ Pittsburgh Bulls	W 9-8		
3/11/1990	vs. Baltimore	W 10-9		
3/16/1990	@ New England	L 11-14		
3/24/1990	vs. NY Saints	L 5-8		
4/7/1990	vs. NY Saints	W 9-8*		
4/13/1990	@ New England	W 17-7*\$		
1991 Seas Date	on Opponent	Result		
1/5/1991	@ Detroit	L 8-18		
1/11/1991	vs. New England	W 11-10		
1/19/1991	@ NY Saints	L 13-19		
1/26/1991	vs. NY Saints	W 13-8		
2/10/1991	vs. Detroit	L 12-14		
2/22/1991 2/28/1991	@ New England vs. Pittsburgh Bulls	L 11-13 W 11-9		
3/9/1991	@ Pittsburgh Bulls	W 11-9 W 15-7		
3/17/1991	vs. Baltimore	L 14-17		
3/23/1991	@ Baltimore	W 21-16		

1992 Season				
Date	Opponent	Result		
1/11/1992	vs. Boston	L 11-12		
1/24/1992	@ Pittsburgh Bulls	L 9-14		
2/2/1992 2/8/1992	vs. NY Saints @ Detroit	L 8-9 W 16-15		
2/14/1992	vs. Baltimore	W 16-12		
2/28/1992	@ Buffalo	L 11-20		
3/7/1992	vs. Pittsburgh Bulls	L 15-19		
3/14/1992	@ Baltimore	W 20-8		
3/29/1992	vs. Baltimore	W 14-12*		
4/4/1992 4/11/1992	@ NY Saints vs. Buffalo	W 8-6* L 10-11*\$		
1993 Seaso	n			
Date	Opponent Result			
1/15/1993	vs. Baltimore	W 17-14		
1/22/1993	@ Boston	W 12-9		
1/23/1993	vs. Detroit	W 22-15		
1/30/1993	@ Baltimore	W 23-9		
2/6/1993	vs. NY Saints	W 13-8		
2/20/1993 2/27/1993	<ul><li>@ NY Saints</li><li>@ Buffalo</li></ul>	W 13-10 L 12-13		
3/21/1993	vs. Pittsburgh Bulls	W 9-8		
4/3/1993	vs. NY Saints	W 17-9*		
4/10/1993	@ Buffalo	L 12-13*\$		
1994 Seaso	on			
Date	Opponent	Result		
1/23/1994	vs. NY Saints	W 20-7		
2/5/1994	@ Buffalo	L 11-15		
2/13/1994	vs. Baltimore	W 25-9		
2/19/1994	@ Baltimore	W 20-10 L 4-13		
2/26/1994 3/11/1994	@ NY Saints vs. Detroit	L 4-13 W 15-6		
3/19/1994	vs. Buffalo	W 15-0 W 16-12		
3/26/1994	@ Boston	W 16-10		
4/10/1994	vs. NY Saints	W 17-7*		
4/16/1994	@ Buffalo	W 26-15*\$		
1995 Seaso	on			
Date	Opponent	Result		
1/7/1995	@ Buffalo	L 13-17		
1/14/1995	@ NY Saints vs. Rochester	W 11-10		
1/20/1995 1/28/1995	vs. Buffalo	W 18-17 W 17-10		
2/11/1995	@ Boston	W 17-10 W 15-10		
2/17/1995	vs. NY Saints	W 11-8		
2/25/1995	@ Baltimore	W 15-10		
3/11/1995	vs. Baltimore	W 15-12		
3/25/1995	@ Buffalo	W 19-16*		
4/8/1995	vs. Rochester	W 15-14*\$		
1996 Seaso		D !!		
Date	Opponent vs. Buffalo	Result L 12-15		
1/12/1996 1/13/1996	@ Baltimore	W 17-12		
1/27/1996	vs. NY Saints	W 23-8		
2/2/1996	vs. Rochester	W 17-14		
2/3/1996	@ NY Saints	W 15-6		
2/17/1996	@ Rochester	L 15-18		
2/24/1996	vs. Boston	W 12-10		
3/2/1996	@ Charlotte	W 14-8		
3/9/1996	vs. Charlotte	W 26-11		
3/23/1996 4/6/1996	@ Buffalo vs. Boston	W 14-12 W 10-8*		
4/0/1996	@ Buffalo	L 10-15*\$		
.,, 1000	E Banaio	_ ισ ισ ψ		

1997 Season					
Date	Opponent	Result			
1/4/1997	@ NY Saints	W 17-14			
1/11/1997	@ Boston	W 12-11			
1/18/1997	vs. Baltimore	W 16-11			
1/25/1997	vs. NY Saints	W 10-9			
2/9/1997	vs. Rochester	L 12-17			
2/14/1997	vs. Boston	W 18-11			
2/22/1997	@ Baltimore	L 10-11			
3/15/1997	@ Buffalo	W 16-8			
3/22/1997	vs. Buffalo	L 13-14			
3/29/1997	@ Rochester	W 13-9			
4/5/1997	vs. Rochester	L 13-15*			
1998 Seas	on				
Date	Opponent	Result			
1/3/1998	@ Buffalo	W 14-12			
1/9/1998	@ NY Saints	W 15-8			
1/16/1998	vs. Baltimore	L 9-12			
1/24/1998	@ Syracuse	W 17-15			
1/31/1998	@ Baltimore	W 15-9			
2/7/1998	vs. Buffalo	W 15-9			
2/13/1998	vs. Syracuse	W 14-11			
2/28/1998	@ Ontario	W 12-11			
3/21/1998	vs. NY Saints	L 14-15			
3/28/1998	vs. Rochester	W 13-12			
4/4/1998	@ Rochester	W 20-19			
4/11/1998	vs. Ontario	L 8-15			
4/18/1998	vs. Buffalo	W 17-12*			
4/26/1998	vs. Baltimore	W 16-12*\$			
4/28/1998	@ Baltimore	W 17-12*\$			
4/20/1990		VV 17-12 φ			
1999 Season					
1999 Seas	on				
1999 Sease Date	on Opponent	Result			
_		Result L 17-18			
Date	<b>Opponent</b> vs. Buffalo	L 17-18			
<b>Date</b> 1/8/1999 1/9/1999	<b>Opponent</b> vs. Buffalo @ Syracuse	L 17-18 L 12-19			
Date 1/8/1999 1/9/1999 1/22/1999	Opponent vs. Buffalo @ Syracuse vs. Rochester	L 17-18 L 12-19 L 12-15			
Date 1/8/1999 1/9/1999 1/22/1999 1/30/1999	Opponent vs. Buffalo @ Syracuse vs. Rochester @ Baltimore	L 17-18 L 12-19 L 12-15 L 17-18			
Date 1/8/1999 1/9/1999 1/22/1999 1/30/1999 2/5/1999	Opponent vs. Buffalo @ Syracuse vs. Rochester @ Baltimore @ Buffalo	L 17-18 L 12-19 L 12-15 L 17-18 W 13-11			
Date 1/8/1999 1/9/1999 1/22/1999 1/30/1999 2/5/1999 2/19/1999	Opponent vs. Buffalo @ Syracuse vs. Rochester @ Baltimore @ Buffalo @ Toronto	L 17-18 L 12-19 L 12-15 L 17-18 W 13-11 L 7-9			
Date 1/8/1999 1/9/1999 1/22/1999 1/30/1999 2/5/1999 2/19/1999 2/27/1999	Opponent vs. Buffalo @ Syracuse vs. Rochester @ Baltimore @ Buffalo @ Toronto vs. Toronto	L 17-18 L 12-19 L 12-15 L 17-18 W 13-11 L 7-9 W 12-11			
Date 1/8/1999 1/9/1999 1/22/1999 1/30/1999 2/5/1999 2/19/1999 2/27/1999 3/6/1999	Opponent vs. Buffalo @ Syracuse vs. Rochester @ Baltimore @ Buffalo @ Toronto vs. Toronto vs. Syracuse	L 17-18 L 12-19 L 12-15 L 17-18 W 13-11 L 7-9 W 12-11 W 15-6			
Date 1/8/1999 1/9/1999 1/22/1999 1/30/1999 2/5/1999 2/19/1999 2/27/1999 3/6/1999 3/13/1999	Opponent vs. Buffalo @ Syracuse vs. Rochester @ Baltimore @ Buffalo @ Toronto vs. Toronto vs. Syracuse vs. Baltimore	L 17-18 L 12-19 L 12-15 L 17-18 W 13-11 L 7-9 W 12-11 W 15-6 W 16-13			
Date 1/8/1999 1/9/1999 1/22/1999 1/30/1999 2/5/1999 2/19/1999 2/27/1999 3/6/1999	Opponent vs. Buffalo @ Syracuse vs. Rochester @ Baltimore @ Buffalo @ Toronto vs. Toronto vs. Syracuse	L 17-18 L 12-19 L 12-15 L 17-18 W 13-11 L 7-9 W 12-11 W 15-6			
Date 1/8/1999 1/9/1999 1/22/1999 1/30/1999 2/5/1999 2/19/1999 2/27/1999 3/6/1999 3/13/1999	Opponent vs. Buffalo @ Syracuse vs. Rochester @ Baltimore @ Buffalo @ Toronto vs. Toronto vs. Syracuse vs. Baltimore	L 17-18 L 12-19 L 12-15 L 17-18 W 13-11 L 7-9 W 12-11 W 15-6 W 16-13			
Date 1/8/1999 1/9/1999 1/22/1999 1/30/1999 2/5/1999 2/19/1999 3/6/1999 3/13/1999 3/26/1999	Opponent vs. Buffalo @ Syracuse vs. Rochester @ Baltimore @ Buffalo @ Toronto vs. Toronto vs. Syracuse vs. Baltimore @ NY Saints	L 17-18 L 12-19 L 12-15 L 17-18 W 13-11 L 7-9 W 12-11 W 15-6 W 16-13 L 13-14			
Date 1/8/1999 1/9/1999 1/22/1999 2/5/1999 2/5/1999 2/27/1999 3/6/1999 3/13/1999 3/26/1999 4/3/1999	Opponent vs. Buffalo @ Syracuse vs. Rochester @ Baltimore @ Buffalo @ Toronto vs. Toronto vs. Syracuse vs. Baltimore @ NY Saints vs. NY Saints	L 17-18 L 12-19 L 12-15 L 17-18 W 13-11 L 7-9 W 12-11 W 15-6 W 16-13 L 13-14 W 10-9			
Date 1/8/1999 1/9/1999 1/22/1999 1/30/1999 2/5/1999 2/27/1999 3/6/1999 3/13/1999 3/26/1999 4/3/1999 4/10/1999 4/16/1999	Opponent vs. Buffalo @ Syracuse vs. Rochester @ Baltimore @ Buffalo @ Toronto vs. Toronto vs. Syracuse vs. Baltimore @ NY Saints vs. NY Saints @ Rochester @ Toronto	L 17-18 L 12-19 L 12-15 L 17-18 W 13-11 L 7-9 W 12-11 W 15-6 W 16-13 L 13-14 W 10-9 L 9-10			
Date 1/8/1999 1/9/1999 1/22/1999 1/30/1999 2/5/1999 2/27/1999 3/6/1999 3/26/1999 4/3/1999 4/3/1999 4/10/1999 4/16/1999 2000 Sease	Opponent vs. Buffalo @ Syracuse vs. Rochester @ Baltimore @ Buffalo @ Toronto vs. Toronto vs. Syracuse vs. Baltimore @ NY Saints @ Rochester @ Toronto	L 17-18 L 12-19 L 12-15 L 17-18 W 13-11 L 7-9 W 12-11 W 15-6 W 16-13 L 13-14 W 10-9 L 9-10 L 2-13*			
Date 1/8/1999 1/9/1999 1/22/1999 1/30/1999 2/5/1999 2/27/1999 3/6/1999 3/13/1999 3/26/1999 4/3/1999 4/10/1999 4/16/1999 2000 Sease Date	Opponent vs. Buffalo @ Syracuse vs. Rochester @ Baltimore @ Buffalo @ Toronto vs. Toronto vs. Syracuse vs. Baltimore @ NY Saints vs. NY Saints @ Rochester @ Toronto	L 17-18 L 12-19 L 12-15 L 17-18 W 13-11 L 7-9 W 12-11 W 15-6 W 16-13 L 13-14 W 10-9 L 9-10 L 2-13* <b>Result</b>			
Date 1/8/1999 1/9/1999 1/22/1999 1/30/1999 2/5/1999 2/27/1999 3/6/1999 3/13/1999 3/26/1999 4/3/1999 4/10/1999 4/10/1999 2000 Sease Date 1/7/2000	Opponent vs. Buffalo @ Syracuse vs. Rochester @ Baltimore @ Buffalo @ Toronto vs. Toronto vs. Syracuse vs. Baltimore @ NY Saints @ Rochester @ Toronto Opponent vs. Albany	L 17-18 L 12-19 L 12-15 L 17-18 W 13-11 L 7-9 W 12-11 W 15-6 W 16-13 L 13-14 W 10-9 L 9-10 L 2-13* <b>Result</b> W 12-11			
Date 1/8/1999 1/9/1999 1/22/1999 1/30/1999 2/5/1999 2/27/1999 3/6/1999 3/13/1999 3/26/1999 4/3/1999 4/10/1999 4/10/1999 2000 Sease Date 1/7/2000 1/22/2000	Opponent vs. Buffalo @ Syracuse vs. Rochester @ Baltimore @ Buffalo @ Toronto vs. Toronto vs. Syracuse vs. Baltimore @ NY Saints @ Rochester @ Toronto Opponent vs. Albany @ Pittsburgh CrosseFire	L 17-18 L 12-19 L 12-15 L 17-18 W 13-11 L 7-9 W 12-11 W 15-6 W 16-13 L 13-14 W 10-9 L 9-10 L 2-13* <b>Result</b> W 12-11 e L 15-16			
Date 1/8/1999 1/9/1999 1/22/1999 2/5/1999 2/5/1999 2/27/1999 3/6/1999 3/13/1999 3/13/1999 4/3/1999 4/10/1999 2000 Sease Date 1/7/2000 1/22/2000 1/22/2000	Opponent vs. Buffalo @ Syracuse vs. Rochester @ Baltimore @ Buffalo @ Toronto vs. Toronto vs. Syracuse vs. Baltimore @ NY Saints vs. NY Saints @ Rochester @ Toronto Opponent vs. Albany @ Pittsburgh CrosseFire vs. Rochester	L 17-18 L 12-19 L 12-15 L 17-18 W 13-11 L 7-9 W 12-11 W 15-6 W 16-13 L 13-14 W 10-9 L 9-10 L 2-13* <b>Result</b> W 12-11 e L 15-16 W 15-12			
Date 1/8/1999 1/9/1999 1/22/1999 2/5/1999 2/5/1999 2/27/1999 3/6/1999 3/13/1999 3/26/1999 4/3/1999 4/10/1999 4/10/1999 2000 Sease Date 1/7/2000 1/22/2000 2/5/2000	Opponent vs. Buffalo @ Syracuse vs. Rochester @ Baltimore @ Buffalo @ Toronto vs. Toronto vs. Syracuse vs. Baltimore @ NY Saints vs. NY Saints @ Rochester @ Toronto Opponent vs. Albany @ Pittsburgh CrosseFire vs. Rochester vs. NY Saints	L 17-18 L 12-19 L 12-15 L 17-18 W 13-11 L 7-9 W 12-11 W 15-6 W 16-13 L 13-14 W 10-9 L 9-10 L 2-13* <b>Result</b> W 12-11 e L 15-16 W 15-12 W 15-13			
Date 1/8/1999 1/9/1999 1/22/1999 2/5/1999 2/5/1999 2/27/1999 3/6/1999 3/13/1999 3/13/1999 4/3/1999 4/10/1999 2000 Sease Date 1/7/2000 1/22/2000 2/5/2000 2/5/2000 2/11/2000	Opponent vs. Buffalo @ Syracuse vs. Rochester @ Baltimore @ Buffalo @ Toronto vs. Toronto vs. Syracuse vs. Baltimore @ NY Saints ws. NY Saints @ Rochester @ Toronto Opponent vs. Albany @ Pittsburgh CrosseFire vs. Rochester vs. NY Saints @ NY Saints @ NY Saints @ NY Saints @ NY Saints	L 17-18 L 12-19 L 12-15 L 17-18 W 13-11 L 7-9 W 12-11 W 15-6 W 16-13 L 13-14 W 10-9 L 9-10 L 2-13* <b>Result</b> W 12-11 e L 15-16 W 15-12 W 15-13 W 17-11			
Date 1/8/1999 1/9/1999 1/22/1999 2/5/1999 2/5/1999 2/27/1999 3/6/1999 3/13/1999 3/26/1999 4/3/1999 4/10/1999 4/10/1999 2000 Sease Date 1/7/2000 1/22/2000 2/5/2000	Opponent vs. Buffalo @ Syracuse vs. Rochester @ Baltimore @ Buffalo @ Toronto vs. Toronto vs. Syracuse vs. Baltimore @ NY Saints vs. NY Saints @ Rochester @ Toronto Opponent vs. Albany @ Pittsburgh CrosseFire vs. Rochester vs. NY Saints	L 17-18 L 12-19 L 12-15 L 17-18 W 13-11 L 7-9 W 12-11 W 15-6 W 16-13 L 13-14 W 10-9 L 9-10 L 2-13* <b>Result</b> W 12-11 e L 15-16 W 15-12 W 15-13 W 17-11			
Date 1/8/1999 1/9/1999 1/22/1999 2/5/1999 2/5/1999 2/27/1999 3/6/1999 3/13/1999 3/13/1999 4/3/1999 4/10/1999 2000 Sease Date 1/7/2000 1/22/2000 2/5/2000 2/5/2000 2/11/2000	Opponent vs. Buffalo @ Syracuse vs. Rochester @ Baltimore @ Buffalo @ Toronto vs. Toronto vs. Syracuse vs. Baltimore @ NY Saints ws. NY Saints @ Rochester @ Toronto Opponent vs. Albany @ Pittsburgh CrosseFire vs. Rochester vs. NY Saints @ NY Saints @ NY Saints @ NY Saints @ NY Saints	L 17-18 L 12-19 L 12-15 L 17-18 W 13-11 L 7-9 W 12-11 W 15-6 W 16-13 L 13-14 W 10-9 L 9-10 L 2-13* <b>Result</b> W 12-11 L 15-16 W 15-12 W 15-13 W 17-11 e L 8-14 W 17-14			
Date 1/8/1999 1/9/1999 1/22/1999 1/30/1999 2/5/1999 2/27/1999 3/6/1999 3/6/1999 3/3/1999 4/3/1999 4/10/1999 4/10/1999 4/10/1999 4/10/1999 4/10/1999 4/10/2000 2/5/2000 2/5/2000 2/26/2000 3/18/2000 3/25/2000	Opponent vs. Buffalo @ Syracuse vs. Rochester @ Baltimore @ Buffalo @ Toronto vs. Toronto vs. Syracuse vs. Baltimore @ NY Saints ws. NY Saints @ Rochester @ Toronto Opponent vs. Albany @ Pittsburgh CrosseFire vs. NY Saints @ NY Saints ws. NY Saints ws. NY Saints ws. Pittsburgh CrosseFire	L 17-18 L 12-19 L 12-15 L 17-18 W 13-11 L 7-9 W 12-11 W 15-6 W 16-13 L 13-14 W 10-9 L 9-10 L 2-13* <b>Result</b> W 12-11 E L 15-16 W 15-12 W 15-13 W 17-11 e L 8-14			
Date 1/8/1999 1/9/1999 1/22/1999 1/30/1999 2/5/1999 2/27/1999 3/6/1999 3/6/1999 3/3/1999 4/3/1999 4/10/1999 4/10/1999 4/10/1999 4/10/1999 4/10/1999 4/10/2000 2/5/2000 2/5/2000 2/26/2000 3/18/2000 3/25/2000	Opponent vs. Buffalo @ Syracuse vs. Rochester @ Baltimore @ Buffalo @ Toronto vs. Toronto vs. Syracuse vs. Baltimore @ NY Saints ws. NY Saints @ Rochester @ Toronto Opponent vs. Albany @ Pittsburgh CrosseFire vs. Ry Saints ws. Pittsburgh CrosseFire ws. Pittsburgh CrosseFire ws. Pittsburgh CrosseFire ws. Pittsburgh CrosseFire ws. Pittsburgh CrosseFire ws. Toronto	L 17-18 L 12-19 L 12-15 L 17-18 W 13-11 L 7-9 W 12-11 W 15-6 W 16-13 L 13-14 W 10-9 L 9-10 L 2-13* <b>Result</b> W 12-11 L 15-16 W 15-12 W 15-13 W 17-11 e L 8-14 W 17-14			
Date 1/8/1999 1/9/1999 1/22/1999 1/22/1999 2/5/1999 2/5/1999 2/27/1999 3/6/1999 3/6/1999 3/3/1999 4/3/1999 4/3/1999 4/10/1999 4/10/1999 4/16/1999 2000 Sease Date 1/7/2000 1/29/2000 2/5/2000 2/11/2000 2/26/2000 3/18/2000 3/25/2000 4/1/2000	Opponent vs. Buffalo @ Syracuse vs. Rochester @ Baltimore @ Buffalo @ Toronto vs. Toronto vs. Syracuse vs. Baltimore @ NY Saints @ Rochester @ Toronto Opponent vs. Albany @ Pittsburgh CrosseFire vs. NY Saints @ NY Saints @ NY Saints ws. Pittsburgh CrosseFire vs. NY Saints vs. Pittsburgh CrosseFire vs. NY Saints vs. Pittsburgh CrosseFire @ Syracuse vs. Toronto @ Buffalo	L 17-18 L 12-19 L 12-15 L 17-18 W 13-11 L 7-9 W 12-11 W 15-6 W 16-13 L 13-14 W 10-9 L 9-10 L 2-13* <b>Result</b> W 12-11 e L 15-16 W 15-12 W 15-13 W 17-14 L 13-15 L 11-16			
Date 1/8/1999 1/9/1999 1/22/1999 1/30/1999 2/5/1999 2/5/1999 2/27/1999 3/6/1999 3/13/1999 3/26/1999 4/3/1999 4/3/1999 4/3/1999 4/10/1999 4/16/1999 2000 Sease Date 1/7/2000 1/22/2000 2/5/2000 2/11/2000 3/18/2000 3/25/2000 4/1/2000 4/2/2000	Opponent vs. Buffalo @ Syracuse vs. Rochester @ Baltimore @ Buffalo @ Toronto vs. Toronto vs. Syracuse vs. Baltimore @ NY Saints @ Rochester @ Toronto Opponent vs. Albany @ Pittsburgh CrosseFire vs. NY Saints @ NY Saints @ NY Saints @ NY Saints W Saints ws. Pittsburgh CrosseFire vs. NY Saints @ NY Saints W Saints ws. Pittsburgh CrosseFire W S. Toronto @ Buffalo @ Albany	L 17-18 L 12-19 L 12-15 L 17-18 W 13-11 L 7-9 W 12-11 W 15-6 W 16-13 L 13-14 W 10-9 L 9-10 L 2-13* <b>Result</b> W 12-11 L 15-16 W 15-12 W 15-12 W 15-13 W 15-13 W 15-13 W 15-13 W 15-14 L 15-16 W 15-12 W 15-13 W 15-13 L 11-13 W 15-13 W 17-11 W 15-14 W 17-14 L 13-15 L 11-16 W 13-15 L 11-16 W 13-15 L 11-16 W 13-13			
Date 1/8/1999 1/9/1999 1/22/1999 1/30/1999 2/5/1999 2/5/1999 2/27/1999 3/6/1999 3/13/1999 3/26/1999 4/3/1999 4/3/1999 4/10/1999 4/10/1999 4/16/1999 2000 Sease Date 1/7/2000 1/22/2000 2/5/2000 2/11/2000 2/26/2000 3/18/2000 4/1/2000 4/2/2000 4/8/2000	Opponent vs. Buffalo @ Syracuse vs. Rochester @ Baltimore @ Buffalo @ Toronto vs. Toronto vs. Syracuse vs. Baltimore @ NY Saints @ Rochester @ Toronto Opponent vs. Albany @ Pittsburgh CrosseFire vs. NY Saints @ NY Saints @ NY Saints @ NY Saints ws. Pittsburgh CrosseFire vs. NY Saints @ NY Saints vs. Pittsburgh CrosseFire @ Syracuse vs. Toronto @ Buffalo @ Albany vs. Buffalo	L 17-18 L 12-19 L 12-15 L 17-18 W 13-11 L 7-9 W 12-11 W 15-6 W 16-13 L 13-14 W 10-9 L 9-10 L 2-13* <b>Result</b> W 12-11 L 15-16 W 15-12 W 15-12 W 15-13 W 15-13 W 15-13 L 11-16 W 13-12 W 22-11			
Date 1/8/1999 1/9/1999 1/22/1999 1/30/1999 2/5/1999 2/27/1999 3/6/1999 3/13/1999 3/26/1999 4/3/1999 4/3/1999 4/3/1999 4/10/1999 4/16/1999 2000 Sease Date 1/7/2000 1/22/2000 2/5/2000 2/11/2000 3/18/2000 3/25/2000 4/1/2000 4/2/2000 4/3/2000 4/15/2000	Opponent vs. Buffalo @ Syracuse vs. Rochester @ Baltimore @ Buffalo @ Toronto vs. Toronto vs. Syracuse vs. Baltimore @ NY Saints @ Rochester @ Toronto @ Pittsburgh CrosseFire vs. Albany @ Pittsburgh CrosseFire vs. Rochester vs. NY Saints @ NY Saints ws. Pittsburgh CrosseFire vs. NY Saints ws. Pittsburgh CrosseFire @ Syracuse vs. Toronto @ Buffalo @ Albany vs. Buffalo @ Rochester	L 17-18 L 12-19 L 12-15 L 17-18 W 13-11 L 7-9 W 12-11 W 15-6 W 16-13 L 13-14 W 10-9 L 9-10 L 2-13*			
Date 1/8/1999 1/9/1999 1/22/1999 2/5/1999 2/5/1999 2/27/1999 3/6/1999 3/3/1999 3/26/1999 4/3/1999 4/3/1999 4/10/1999 4/10/1999 4/16/1999 2000 Sease Date 1/7/2000 1/22/2000 2/5/2000 2/5/2000 2/5/2000 3/18/2000 3/18/2000 4/1/2000 4/2/2000 4/2/2000	Opponent vs. Buffalo @ Syracuse vs. Rochester @ Baltimore @ Buffalo @ Toronto vs. Toronto vs. Syracuse vs. Baltimore @ NY Saints @ Rochester @ Toronto Opponent vs. Albany @ Pittsburgh CrosseFire vs. Rochester vs. NY Saints @ Pittsburgh CrosseFire vs. Rochester vs. NY Saints @ NY Saints ws. Pittsburgh CrosseFire vs. Pittsburgh CrosseFire @ Syracuse vs. Toronto @ Buffalo @ Albany vs. Buffalo	L 17-18 L 12-19 L 12-15 L 17-18 W 13-11 L 7-9 W 12-11 W 15-6 W 16-13 L 13-14 W 10-9 L 9-10 L 2-13* <b>Result</b> W 12-11 L 15-16 W 15-12 W 15-12 W 15-13 W 15-13 W 15-13 L 11-16 W 13-12 W 22-11			

2001 Seaso	on
Date	Opponent
12/30/2000	@ Rochest
1/12/2001	ve Ottawa

Result

Date	Opponent	Result
12/30/2000	@ Rochester	W 17-16
1/12/2001	vs. Ottawa	W 17-8
1/20/2001	@ Buffalo	L 18-26
1/27/2001	vs. Albany	W 18-9
2/3/2001	vs. Rochester	W 14-12
2/9/2001	@ Toronto	L 11-17
2/10/2001	@ NY Saints	W 13-12
2/24/2001	vs. Buffalo	W 17-12
3/10/2001	vs. Toronto	L 7-11
		W 14-10
3/17/2001	vs. NY Saints	W 14-10 W 14-13
3/31/2001	vs. Washington Power	
4/1/2001	@ Washington Power	L 19-20
4/7/2001	@ Columbus	W 17-7
4/14/2001	@ Albany	W 9-4
4/20/2001	vs. Rochester	W 12-11*
4/27/2001	@ Toronto	W 9-8*\$
2002 Seaso	on	
Date	Opponent	Result
12/1/2001	@ Albany	L 16-20
12/9/2001	@ Vancouver Ravens	W 18-14
12/15/2001	@ Rochester	L 10-15
1/12/2002	@ NY Saints	L 18-21
1/18/2002	vs. NY Saints	W 11-10
1/20/2002	@ NJ Storm	W 17-15
1/25/2002	vs. Buffalo	W 8-7
2/1/2002	vs. Rochester	W 21-13
2/16/2002	vs. NJ Stom	L 11-13
2/22/2002	@ Buffalo	L 14-19
2/23/2002	vs. Columbus	L 14-15
3/2/2002	vs. Ottawa	W 19-17
3/9/2002	@ Washington Power	L 12-19
3/16/2002	vs. Washington Power	W 12-11
3/22/2002	@ Toronto	L 9-17
3/23/2002	vs. Toronto	W 12-11
3/30/2002	vs. Washington Power	L 11-12*
5/50/2002	vs. washington i owei	L 11-12
2003 Seaso	n -	
Date	Opponent	Result
1/3/2003	@ Vancouver Ravens	L 10-14
1/18/2003	@ Colorado	L 9-13
	0	
1/25/2003	vs. Colorado	W 13-11
2/1/2003	vs. Toronto	L 9-13
2/6/2003	@ NJ Storm	W 16-15
2/8/2003	vs. Rochester	L 9-12
2/15/2003	@ Ottawa	L 9-11
2/22/2003	vs. NJ Storm	W 16-14
3/1/2003	vs. Columbus	W 13-12
3/6/2003	@ NY Saints	W 18-17
3/8/2003	vs. NY Saints	W 15-14
3/15/2003	vs Buffalo	W/ 15_12

2004 Seaso	'n		2007 Seas	on	
Date	Opponent	Result	Date	Opponent	Result
	@ Rochester	W 13-7	1/6/2007	@ Edmonton	L 12-13
1/10/2004	@ Buffalo	W 16-13	1/13/2007	vs. Portland	L 12-14
	vs. Rochester	L 11-17	1/20/2007	vs. San Jose	W 9-8
1/23/2004	@ San Jose	L 10-12	1/26/2007	@ NY Titans	W 16-11
1/23/2004	vs. Buffalo	L 10-12 L 10-18	1/27/2007	vs. Toronto	W 10-11 W 10-9
2/7/2004	@ Toronto	W 10-8	2/10/2007	@ Calgary	W 10-9 W 10-7
	vs. Arizona	W 16-12	2/10/2007	vs. Buffalo	L 8-12
	vs. Buffalo	L 8-12	2/24/2007	@ Buffalo	L 0-12 L 12-13
2/21/2004		L 15-18	3/3/2007	vs. Rochester	L 12-13 L 13-14
	@ Toronto vs. Toronto	L 10-11	3/18/2007	@ Minnesota	L 13-14 L 9-11
3/6/2004	@ Colorado	L 12-13	3/24/2007	vs. Chicago	W 12-11
	vs. Toronto	L 12-13 L 10-12	3/30/2007	@ Toronto	L 6-15
	vs. Anaheim	W 14-9	3/30/2007	@ Rochester	L 10-15
3/27/2004	vs. Rochester	W 12-8	4/7/2007	vs. NY Titans	W 20-8
4/3/2004	@ Rochester	L 8-12	4/13/2007	vs. Minnesota	L 8-11
4/4/2004	@ Buffalo	W 17-15	4/14/2007	@ Chicago	L 11-17
2005 Seaso	n		2008 Seas	on	
Date	Opponent	Result	Date	Opponent	Result
1/7/2005	@ Arizona	W 10-9	1/12/2008	vs. Chicago	W 19-11
1/8/2005	@ Anaheim	L 10-13	1/18/2008	vs. Rochester	W 15-14
1/28/2005	vs. Buffalo	L 10-15	1/26/2008	vs. Buffalo	W 15-14
1/29/2005	@ Buffalo	L 16-20	2/15/2008	@ Colorado	W 15-13
2/5/2005	vs. San Jose	W 14-13	2/22/2008	vs. Minnesota	W 17-8
2/12/2005	@ Rochester	L 15-16	2/29/2008	vs. NY Titans	W 16-12
2/18/2005	vs. Rochester	L 13-14	3/1/2008	@ Buffalo	L 12-21
2/20/2005	@ Minnesota	W 18-17	3/14/2008	vs. San Jose	W 16-13
2/25/2005	@ Buffalo	W 14-8	3/22/2008	@ NY Titans	L 13-20
3/5/2005	vs. Minnesota	W 15-8	3/29/2008	@ Rochester	L 12-20
3/12/2005	vs. Rochester	L 12-13	4/5/2008	@ Chicago	L 14-15
3/18/2005	vs. Colorado	W 15-12	4/6/2008	vs. Toronto	W 11-9
4/2/2005	vs. Toronto	L 15-17	4/11/2008	@ Portland	W 13-10
4/9/2005	vs. Toronto	L 11-15	4/12/2008	@ Minnesota	L 14-15
4/10/2005	@ Toronto	L 13-14	4/19/2008	vs. NY Titans	L 8-11
4/15/2005	Ø Minnesota	L 12-14	4/27/2008	@ Toronto	W 15-14
	-		5/2/2008	@ Buffalo	L 12-14*
2006 Seaso Date	on Opponent	Result	2009 Seas	<b>n</b>	
	@ Colorado	W 13-11	Date	Opponent	Result
1/6/2006	@ Minnesota	W 15-11	1/3/2009	@ Buffalo	L 11-15
	vs. Minnesota	L 10-13	1/10/2009	@ Rochester	W 16-13
	@ San Jose			vs. Boston	L 11-13
	@ Minnesota	W 10-7	1/23/2009 1/24/2009	@ Boston	L 7-11
2/10/2006 2/11/2006	vs. Buffalo	L 10-11 W 10-9	2/6/2009	vs. Buffalo	W 13-11
	vs. Portland	L 12-15	2/8/2009	@ NY Titans	L 12-15
2/24/2006	@ Toronto	L 11-12	2/13/2009	vs. Boston	L 4-8
3/4/2006	vs. Toronto	W 14-12	2/21/2009	vs. Minnesota @ Edmonton	W 13-12
3/10/2006	@ Rochester vs. Rochester	L 8-17	2/27/2009 2/28/2009	0	W 14-9
3/11/2006		W 16-12		@ Portland vs. Minnesota	L 10-12
3/25/2006	vs. Arizona	L 12-13	3/14/2009		L 12-13
4/1/2006	vs. Rochester	W 8-7	3/28/2009	vs. Colorado	W 17-13
4/8/2006	@ Toronto	L 14-15	4/4/2009	@ NY Titans	W 11-7
4/14/2006	@ Buffalo	L 7-8 W 14 11	4/5/2009	vs. NY Titans	L 13-16
4/15/2006	vs. Buffalo	W 14-11	4/11/2009	vs. Toronto	W 16-14

3/15/2003 vs. Buffalo

3/21/2003 @ Toronto

3/22/2003 vs. Calgary

4/12/2003 @ Rochester

4/4/2003 @ Albany

W 15-12

W 19-13

L 13-14

L 10-12

L 9-12

L 8-11

4/18/2009 @ Rochester


2010 Seas	on	
Date 1/8/2010 1/16/2010 1/23/2010 2/5/2010 2/13/2010 2/2012010 2/2012010 3/12/2010 3/12/2010 3/12/2010 3/13/2010 4/3/2010 4/10/2010 4/17/2010 4/23/2010	Opponent @ Orlando vs. Boston vs. Colorado @ Boston @ Toronto vs. Buffalo @ Calgary @ Orlando vs. Minnesota vs. Boston vs. Toronto @ Rochester @ Minnesota vs. Orlando	$\begin{array}{c} \textbf{Result} \\ L 8-13 \\ W 12-8 \\ L 11-12 \\ L 9-11 \\ L 11-19 \\ L 11-13 \\ L 6-12 \\ W 15-11 \\ L 7-15 \\ L 9-11 \\ W 20-11 \\ W 20-11 \\ W 13-7 \\ L 6-13 \\ L 12-15 \\ W 13-12 \\ L 5-11 \end{array}$
2011 Seas	on	
Date 1/8/2011 1/15/2011 1/22/2011 1/29/2011 2/5/2011 2/12/2011 2/12/2011 2/12/2011 3/4/2011 3/26/2011 4/2/2011 4/10/2011 4/16/2011	Opponent vs. Boston vs. Buffalo @ Colorado @ Boston vs. Colorado @ Rochester vs. Buffalo @ Buffalo vs. Toronto @ Toronto vs. Calgary @ Rochester vs. Toronto @ Boston vs. Rochester @ Minnesota	Result L 6-10 L 6-9 W 11-10 W 11-5 W 12-11 L 6-11 L 7-16 W 10-9 L 13-16 L 10-15 L 7-13 L 10-13 W 12-11 L 7-9 L 6-10 L 9-11
2012 Seas		
Date 1/14/2012 1/21/2012 2/4/2012 2/12/2012 2/12/2012 2/12/2012 2/24/2012 3/3/2012 3/9/2012 3/9/2012 3/17/2012 3/25/2012 4/6/2012 4/6/2012 4/21/2012 4/28/2012 5/4/2012	Opponent vs. Rochester vs. Washington Stealth @ Buffalo vs. Toronto vs. Buffalo @ Toronto @ Edmonton vs. Rochester @ Toronto vs. Edmonton @ Colorado vs. Colorado vs. Colorado vs. Colorado vs. Minnesota @ Buffalo @ Minnesota @ Rochester @ Rochester	Result L 12-22 W 10-9 W 13-10 L 6-15 W 14-13 W 14-8 L 10-12 L 8-11 W 12-10 W 16-15 W 13-12 L 15-16 L 9-13 L 7-17 L 10-15 L 7-9 L 13-14*

2013 Seaso		D
Date	Opponent	Result
1/11/2013	vs. Buffalo	W 13-8
1/19/2013	@ Toronto	W 8-7
1/26/2013	@ Buffalo	L 13-14
1/27/2013	vs. Calgary	L 8-16
2/8/2013	vs. Rochester	L 10-20
2/23/2013	@ Rochester	W 10-8
2/24/2013	vs. Colorado	W 14-12
3/1/2013	@ Buffalo	W 11-10
3/9/2013	vs. Washington Stealth	L 10-16
3/16/2013	vs. Toronto	L 8-13
3/29/2013	@ Minnesota	L 11-20
3/30/2013	@ Colorado	L 9-10
4/6/2013	@ Rochester	L 7-14
4/7/2013	vs. Minnesota	W 15-13
4/13/2013	vs. Toronto	W 10-9
4/20/2013	@ Washington Stealth	L 13-17
4/27/2013	@ Rochester	L 8-10*
4/21/2013	@ Rochester	L 0-10
2014 Seaso	on	
Date	Opponent	Result
12/28/2013		W 17-13
1/11/2014	@ Rochester	L 9-13
1/12/2014	vs. Buffalo	L 11-12
1/18/2014	vs. Minnesota	L 10-11
1/19/2014	@ Minnesota	W 15-8
2/1/2014	vs. Vancouver Stealth	W 15-9
2/7/2014	@ Toronto	L 10-20
2/8/2014	vs. Edmonton	L 6-8
2/15/2014	@ Buffalo	L 7-13
2/23/2014	vs. Minnesota	L 14-15
3/8/2014		L 8-13
	@ Rochester	
3/16/2014	vs. Rochester vs. Toronto	L 7-11 W 14-13
3/22/2014		
3/29/2014	@ Colorado	W 14-12
4/4/2014	vs. Calgary	L 9-13
4/12/2014	@ Toronto	L 9-10
4/19/2014	@ Vancouver Stealth	W 15-11
4/26/2014	vs. Colorado	L 12-13
2015 Seaso	n .	
Date	Opponent	Result
1/2/2015	vs. Buffalo	W 12-8
1/10/2015	vs. Rochester	W 12-0
1/24/2015	vs. Minnesota	L 13-19
	0.51	
1/30/2015 2/15/2015	@ Edmonton vs. Rochester	L 9-18 L 10-15
	@ Toronto	
2/20/2015 2/22/2015		L 12-13 L 12-14
3/14/2015	vs. Colorado	
	@ Minnesota	W 10-9
3/20/2015	@ Calgary	L 9-20
3/29/2015	vs. Minnesota	L 9-13
4/3/2015	@ Minnesota	L 8-12
4/4/2015	@ Buffalo	W 12-11
4/12/2015	vs. Vancouver Stealth	L 9-11
4/17/2015	@ Toronto	L 12-15
4/25/2015	@ Rochester	L 6-14
4/26/2015	vs. Buffalo	L 9-20
5/1/2015	vs. Toronto	L 7-10
5/2/2015	@ Buffalo	L 10-20

2016 Sease Date 1/9/2016 1/15/2016 1/15/2016 1/17/2016 2/6/2016 2/14/2016 2/28/2016 3/5/2016 3/25/2016 3/25/2016 3/25/2016 4/2/2016 4/2/2016 4/9/2016 4/30/2016 5/1/2016 5/1/2016 5/21/2016 2/21/2016	on Opponent @ Vancouver Stealth vs. Calgary @ Georgia vs. Buffalo @ Buffalo vs. Toronto vs. Georgia @ Colorado @ Rochester vs. Rochester vs. Colorado vs. Saskatchewan @ Toronto @ Georgia vs. Georgia vs. Georgia vs. Georgia vs. Rochester vs. Colorato ws. Georgia vs. Georgia vs. Georgia vs. Georgia vs. Georgia vs. Buffalo @ Buffalo @ Buffalo	Result W 17-7 L 8-9 W 11-6 W 15-11 L 10-12 W 17-16 W 16-15 L 13-14 L 13-17 W 16-13 W 10-8 L 10-12 W 14-13 W 14-10 L 9-16 W 21-11 L 7-12 L 8-10 W 14-13* L 10-15* L 15-20*
		Desult
Date 1/7/17 1/14/17 1/20/17 1/28/17 2/3/17 2/17/17 2/17/17 2/26/17 3/3/17 3/12/17 3/12/17 3/12/17 3/12/17 4/217 4/217 4/22/17 4/29/17 5/6/17	Opponent @ Rochester @ Colorado @ Georgia vs. Buffalo vs. Rochester @ Georgia @ Buffalo vs. Buffalo vs. Colorado @ Toronto vs. Georgia vs. Rochester @ Calgary vs. Toronto vs. Georgia @ Saskatchewan @ Rochester vs. Vancouver Stealth @ Toronto	Result L 8-15 L 10-11 L 9-14 W 10-9 L 15-17 W 14-11 L 15-16 L 9-14 W 10-9 W 13-8 W 12-11 L 13-18 W 15-14 L 12-21 W 13-12 L 13-15 L 16-17 L 10-18*
2018 Seas	on	
Date 12/8/17 12/23/17 12/29/17 1/13/18 1/27/18 2/9/18 2/18/18 2/24/18 3/11/18 3/16/18 3/23/18 3/24/18 3/24/18 3/21/18 4/8/18 4/14/18 4/21/18 4/29/18 5/4/18	Opponent vs. Georgia @ Saskatchewan vs. Vancouver @ Rochester vs. Rochester @ Toronto vs. Buffalo ws. Colorado @ Vancouver Stealth @ Toronto vs. Buffalo ws. Toronto vs. Buffalo @ Georgia @ Buffalo vs. Calgary @ Colorado @ Rochester vs. Georgia @ Rochester	Result W 13-11 L 11-24 W 13-9 W 9-8 W 11-9 L 9-21 L 13-18 L 11-19 W 12-11 W 8-7 L 9-14 L 7-20 L 12-17 L 11-14 W 13-12 W 10-6 W 11-6 L 11-15*

### 2019 Season

Date	Opponent	Result
12/15/2018	@ Georgia	L 12-16
12/28/2018	vs. Saskatchewan	W 12-11
1/12/2019	@ Calgary	W 16-10
1/19/2019	vs. Georgia	W 13-12
1/27/2019	vs. Buffalo	L 5-15
2/1/2019	@ Georgia	L 8-10
2/9/2019	vs. Rochester	W 16-13
2/16/2019	@ Philadelphia	L 10-14
2/17/2019	vs. Philadelphia	W 17-11
2/24/2019	vs. Toronto	W 13-11
3/3/2019	vs. Colorado	W 17-11
3/16/2019	@ Vancouver Warriors	L 9-12
3/23/2019	@ Philadelphia	L 8-13
3/31/2019	vs. Rochester	L 8-13
4/6/2019	vs. San Diego	W 17-14
4/12/2019	@ Toronto	L 12-13
4/20/2019	@ Buffalo	L 6-12
4/27/2019		W 14-12
5/4/2019	@ Buffalo	L 6-13*



NATIONAL LACROSSE LEAGUE



# **NEW YORK RIPTIDE** TEAM INFORMATION



JIM BURDA Chief Business Officer



REGY THORPE General Manager & Head Coach



JEN HILDEBRAND Director of Marketing

Chief Business Officer	Jim Burda
General Manager & Head Coach:	Regy Thorpe
Assistant Coaches:	Marshall Abrams & Joe Smith
Assistant General Manager& Director of Lacrosse Operations	Lance Basler
Director of Player Development	Jake Henhawk
Director of Scouting	Brian Hobart
Director of Marketing:	Jen Hildebrand
Phone:	
Email:	lebrand@gfsportsholdings.com
Broadcast Partners:	MSG Networks

### **TEAM INFORMATION**

Home Arena/Seating Capacity:	NYCB LIVE, home of the Nassau
	Veterans Memorial Coliseum/13,900
NLL Team Established:	
Colors:	Navy, Seafoam, Orange

### 2019-20 Schedule

DATE	AWAY	HOME	TIME ET
12/7/19	New York	Halifax	6:00PM
12/14/19	New York	Vancouver	10:00PM
12/27/19	New York	New England	7:30PM
12/28/19	Saskatchewan	New York	7:30PM
1/4/20	Philadelphia	New York	7:30PM
1/18/20	Georgia	New York	7:30PM
1/24/20	New York	Philadelphia	7:00PM
1/25/20	San Diego	New York	7:30PM
2/8/20	New York	Calgary	9:30PM
2/15/20	New York	Georgia	7:00PM
2/28/20	New England	New York	7:30PM
2/29/20	New York	Rochester	7:00PM
3/7/20	Georgia	New York	7:30PM
3/15/20	New York	Philadelphia	7:00PM
3/28/20	Colorado	New York	7:30PM
4/5/20	Toronto	New York	3:00PM
4/11/20	New England	New York	7:30PM
4/18/20	New York	Buffalo	7:00PM

### **NEW YORK RIPTIDE** ALL-TIME DRAFT HISTORY

### 2019 Entry Draft

Rd(overall)	Player Chosen
1(1)	Tyson Gibson
1(10)	Tyson Bomberry
2(19)	Jake Fox
2(24)	Connor Farrell
2(33)	Gale Thorpe
3(34)	John Wagner
3(47)	Travis Longboat
4(50)	Jack Rowlett
4(63)	Matthew Borges
5(64)	Daylen Hill
6(78)	Brad McKinney

#### 2019 Expansion Draft

Rd(overall)	Player Chosen
1(2)	Jordan Durston
2(2)	John Ranagan
3(2)	Connor Kelly
4(2)	Dan MacRae
5(2)	Jeff Cornwall
6(2)	Kieran McArdle
7(2)	Mike Manley
8(2)	Dawson Theede
9(2)	Tyler Digby
10(2)	Alex Buque
11(2)	Jean-Luc Chetne

From Robert Morris University Syracuse University Johns Hopkins University Long Island University The Ohio State University Six Nations Arrows University of North Carolina The Ohio State University Six Nations Syracuse University



NATIONAL LACROSSE LEAGUE

2019-20 MEDIA GUIDE & RECORD BOOK



# PHILADELPHIA WINGS TEAM INFORMATION



PAUL DAY General Manager & Head Coach



LINDSEY MASCIANGELO Chief Operating Officer



MIKE SHANE Chief Business Officer, Philadelphia Flyers & Wells

Chief Operating Officer:	Lindsey Masciangelo
Chief Business Officer, Philadelphia Flyers & We	Ils Fargo Center Mike Shane
General Manager Head Coach:	Paul Day
Assistant Coaches:	Tracey Kelusky & Ian Rubel
Communications:	Lindsey Masciangelo
Phone:	
Email:	lindsey_masciangelo@comcastspectacor.com
Broadcast Partners:	B/R Live

### **TEAM INFORMATION**

Home Arena/Seating Capacity: Wells Fai	rgo Center/19,306
NLL Team Established:	
Colors:	Gray, Gold, Red

### 2019-20 Schedule

DATE	AWAY	HOME	TIME ET
12/14/19	Philadelphia	Georgia	7:00PM
12/28/19	Philadelphia	Calgary	9:30PM
1/4/20	Philadelphia	New York	7:30PM
1/10/20	Vancouver	Philadelphia	7:00PM
1/18/20	Philadelphia	New England	7:00PM
1/19/20	Rochester	Philadelphia	7:00PM
1/24/20	New York	Philadelphia	7:00PM
1/31/20	Georgia	Philadelphia	7:00PM
2/15/20	Philadelphia	Buffalo	7:00PM
2/16/20	Philadelphia	New England	5:00PM
2/22/20	Saskatchewan	Philadelphia	7:00PM
2/29/20	Philadelphia	Colorado	9:30PM
3/7/20	New England	Philadelphia	1:00PM
3/8/20	Philadelphia	Georgia	4:00PM
3/15/20	New York	Philadelphia	7:00PM
3/28/20	San Diego	Philadelphia	7:00PM
4/4/20	Toronto	Philadelphia	7:00PM
4/18/20	Philadelphia	Halifax	12:00PM

	2019 Season						
Date	Opponent	Result					
12/15/18	vs. Buffalo	L 15-17					
12/29/18	@ Rochester	L 9-13					
1/4/19	@ Toronto	L 10-11					
1/12/19	vs. Georgia	L 11-13					
1/19/19	@ Buffalo	L 10-14					
1/26/19	vs. Toronto	L 12-13					
2/1/19	vs. Rochester	W 15-14					
2/9/19	vs. Colorado	L 10-12					
2/16/19	vs. NE Black Wolves	W 14-10					
2/17/19	@ NE Black Wolves	L 11-17					
3/8/2019	vs. Buffalo	L 11-12					
3/16/19	@ San Diego	L 11-13					
3/23/19	vs. NE Black Wolves	W 13-8					
3/30/19	@ Toronto	L 11-12					
4/6/19	vs. Calgary	L 13-18					
4/13/19	@ Saskatchewan	L 11-16					
4/14/19	@ Vancouver Warriors	L 12-19					
4/20/19	@ Georgia	W 19-14					

## PHILADELPHIA WINGS 2019 REGULAR SEASON STATISTICS

### RUNNERS

#	PLAYER	POS	GP	G	Α	PTS	PIM	PPG	PPA S	SHG S	SHA	GWG	LB	TO	FT	S	SPCT	SOG	FO
21	Crowley, Kevin	F	15	35	47	82	13	6	11	1	0	0	54	37	11	261	.134	183	0-0
46	Matisz, Kiel	Т	18	27	55	82	10	3	8	1	1	0	127	31	19	163	.166	123	0-0
44	Hall, Jordan	F	18	19	48	67	10	5	10	0	0	0	92	34	10	111	.171	80	0-0
27	Currier, Josh	F	18	34	28	62	10	2	4	0	1	0	66	25	4	194	.175	147	0-0
1	Rambo, Matt	F	17	26	30	56	17	4	4	0	1	0	36	28	2	137	.190	97	0-0
10	Riorden, Blaze	F	17	23	31	54	6	7	5	0	0	2	51	27	5	113	.204	91	0-0
28	Harris, Vaughn	F	13	11	15	26	12	0	0	0	1	0	42	16	7	115	.096	68	1-5
	X Cloutier, Chris	F	7	7	17	24	2	1	1	0	0	0	33	12	2	78	.090	48	0-0
18	Charbonneau, Steph	D	18	9	11	20	27	0	1	2	0	0	104	13	20	23	.391	20	0-0
83	Brown, Frank	Т	14	6	6	12	6	0	0	1	0	1	36	7	6	23	.261	19	0-0
14	Guterding, Justin	F	4	3	8	11	0	0	0	1	0	1	10	9	1	23	.130	17	0-0
12	Patten, Liam	D	17	5	5	10	58	0	0	0	0	0	70	17	11	13	.385	10	0-0
	X Hickey, Brett	F	3	4	6	10	8	0	1	0	0	0	10	3	0	37	.108	27	0-0
	X Joaquim, Anthony	D	14	5	4	9	4	0	0	1	0	0	69	6	15	15	.333	15	0-0
3	Evans, Dylan	D	16	1	8	9	6	0	0	0	1	0	63	8	6	14	.071	11	0-2
15	Bennett, Matthew	D	7	2	4	6	6	0	0	0	1	0	29	1	2	4	.500	4	0-0
9	Baptiste, Trevor	Т	18	0	7	7	2	0	0	0	0	0	179	17	12	16	.000	16	362-532
57	Buchan, Doug	G	17	0	5	5	0	0	0	0	0	0	8	1	0	0	.000	0	0-0
34	Osika, Adam	Т	8	0	4	4	4	0	0	0	0	0	17	1	1	2	.000	2	0-0
	X Wagner, Ryan	D	7	1	1	2	4	0	0	0	0	0	29	6	4	4	.250	3	0-0
29	Byrnes, Liam	D	12	0	2	2	4	0	0	0	0	0	40	4	8	6	.000	4	0-0
	X Reid, Zac	D	8	0	2	2	4	0	0	0	0	0	26	3	5	3	.000	2	0-0
	X Miller, Joakim	D	6	0	2	2	2	0	0	0	0	0	13	5	2	2	.000	1	0-0
2	Shewell, Eric	D	12	0	0	0	16	0	0	0	0	0	20	1	4	6	.000	3	0-0
17	Koneczny, Chet	D	10	0	0	0	26	0	0	0	0	0	32	4	5	3	.000	2	0-0
	X DiRuscio, Davide	G	6	0	0	0	2	0	0	0	0	0	1	0	0	0	.000	0	0-0
26	Davis-Allen, Isaiah	D	4	0	0	0	2	0	0	0	0	0	23	0	0	2	.000	2	0-0
	X Hill, Brayden	D	4	0	0	0	2	0	0	0	0	0	10	0	2	1	.000	1	0-0
96	Resch, Patrick	D	1	0	0	0	0	0	0	0	0	0	1	0	0	0	.000	0	0-0
	TOTALS:	-	18	218	346	564	277	28	45	7	7	4	1294	318	171	1369	.159	996	363-539

### GOALTENDERS

#	GOALTENDER	GP	MIN	W	L	GA	GAA	SV	SV%
57	Buchan, Doug	17	810:46	2	11	178	13.17	532	.749
	X DiRuscio, Davide	12	167:40	1	3	37	13.24	113	.753
65	Abrams, Gowah	6	110:35	1	0	27	14.65	77	.740
	TOTALS:	18	-	4	14	246	13.67	722	.746

NATIONAL LACROSSE LEAGUE

88

### PHILADELPHIA WINGS **REGULAR SEASON CAREER RECORDS**

### **Games Played**

GP **Trevor Baptiste** 18 Steph Charbonneau 18 Josh Currier 18 Davide DiRuscio 18 Jordan Hall 18 Kiel Matisz 18 G Goals 35

Kevin Crowley Josh Currier Kiel Matisz Matt Rambo Blaze Riorden Jordan Hall Vaughn Harris

34

27

26

23

19

11

Assists	A
Kiel Matisz	55
Jordan Hall	48
Kevin Crowley	47
Blaze Riorden	31
Matt Rambo	30
Josh Currier	28
Chris Cloutier	17
Vaughn Harris	15
Steph Charbonneau	11
Deinte	
Points	PTS
Kevin Crowley	82
Kevin Crowley	82
Kevin Crowley	82
Kiel Matisz	82
Kevin Crowley	82
Kiel Matisz	82
Jordan Hall	67
Kevin Crowley	82
Kiel Matisz	82
Jordan Hall	67
Josh Currier	62
Kevin Crowley	82
Kiel Matisz	82
Jordan Hall	67
Josh Currier	62
Matt Rambo	56
Kevin Crowley	82
Kiel Matisz	82
Jordan Hall	67
Josh Currier	62
Matt Rambo	56
Blaze Riorden	54
Kevin Crowley	82
Kiel Matisz	82
Jordan Hall	67
Josh Currier	62
Matt Rambo	56
Blaze Riorden	54
Vaughn Harris	26

Faceoff Wins Trevor Baptiste	<b>FOW</b> 362
Loose Balls	LB
Trevor Baptiste	179
Kiel Matisz	127
Steph Charbonneau	104
Jordan Hall	92
Liam Patten	70
Anthony Joaquim	69
Josh Currier	66
Dylan Evans	63
Kevin Crowley	54
Blaze Riorden	51

Liam Patten	58
Steph Charbonneau	27
Chet Koneczny	26
Matt Rambo	17
Eric Shewell	16
Kevin Crowley	13
Vaughn Harris	12
Kiel Matisz	10
Jordan Hall	10
Josh Currier	10
Forced Turnovers	FT
Steph Charbonneau	20
Kiel Matisz	19
Anthony Joaquim	15
Trevor Baptiste	12
Kevin Crowley	11
Kevin Crowley Liam Patten	11 11
,	

Penalty Minutes

PIM

Goalie Minutes	<b>MIN</b>
Doug Buchan	810
Davide DiRuscio	167
Gowah Abrams	110
<b>Goalie Saves</b>	<b>Saves</b>
Doug Buchan	532
Davide DiRuscio	113
Gowah Abrams	77
<b>Goalie Wins</b>	<b>Wins</b>
Doug Buchan	2
Gowah Abrams	1

## PHILADELPHIA WINGS SINGLE SEASON RECORDS

Goals	G	Season	Penalty Minutes	PIM	Season
Kevin Crowley	35	2019	Liam Patten	58	2019
Josh Currier	34	2019	Steph Charbonneau	27	2019
Kiel Matisz	27	2019	Chet Koneczny	26	2019
Matt Rambo	26	2019	Matt Rambo	17	2019
Blaze Riorden	23	2019	Eric Shewell	16	2019
Jordan Hall	19	2019			
Vaughn Harris	11	2019			

Assists	Α	Season	Faceoffs Won	FOW	Season
Kiel Matisz	55	2019	Trevor Baptiste	362	2019
Jordan Hall	48	2019			
Kevin Crowley	47	2019			
Blaze Riorden	31	2019			
Matt Rambo	30	2019			
Josh Currier	28	2019			

Points	Pts	Season	Forced Turnovers	FT	Season
Kevin Crowley	82	2019	Steph Charbonneau	20	2019
Kiel Matisz	82	2019	Kiel Matisz	19	2019
Jordan Hall	67	2019	Anthony Joaquim	15	2019
Josh Currier	62	2019			
Matt Rambo	56	2019			

2019


Loose Balls	LB	Season	Saves	Svs	Season
Trevor Baptiste	179	2019	Doug Buchan	532	2019
Kiel Matisz	127	2019	Davide DiRuscio	113	2019
Steph Charbonneau	104	2019			
Jordan Hall	92	2019			

Blaze Riorden

54

### **PHILADELPHIA WINGS** ALL-TIME RECORDS VS OPPONENTS

				REGU	LAR S	EASO	Ν						F	PLAYO	FFS			
		ROAI	D		ном	E	0	OVERA	LL		ROA	D		ном	E	0	OVERA	LL
	GP	W	L	GP	W	L	GP	W	L	GP	W	L	GP	W	L	GP	W	L
Buffalo	1	0	1	2	0	2	3	0	3									
Calgary	-	-	-	1	0	1	1	0	1									
Colorado	-	-	-	1	0	1	1	0	1									
Georgia	1	1	0	1	0	1	2	1	1									
Halifax (as Halifax)	1	0	1	1	1	0	2	1	1									
(as Rochester '95-'19)	1	0	1	1	1	0	2	1	1									
New England	1	0	1	2	2	0	3	2	1									
San Diego	1	0	1	-	-	-	1	0	1									
Saskatchewan	1	0	1	-	-	-	1	0	1									
Toronto	2	0	2	1	0	1	3	0	3									
Vancouver	1	0	1	-	-	-	1	0	1									



NATIONAL LACROSSE LEAGUE

### PHILADELPHIA WINGS ALL-TIME DRAFT HISTORY

### 2019 Entry Draft

Rd(overall)	Player Chosen
2(20)	Alex Pace
3(36)	Pat Spencer
4(51)	Kyle Marr
4(53)	Dave Smith
5(66)	Jordan Krug
6(78)	Austin Fusco

#### 2018 Entry Draft

Rd(overall)	Player Chosen
1(2)	Chris Cloutier
2(14)	Trevor Baptiste
2(25)	James Leary
3(28)	Justin Guterding
3(39)	Kyle Staveley
4(51)	Christian Cuccinello
5(54)	Connor Keating
6(64)	Michael Rexrode

### 2018 Expansion Draft

Rd(overall)	Player Chosen
1(1)	Brett Hickey
2(3)	Kiel Matisz
3(5)	Jordan Hall
4(7)	Josh Currier
5(9)	Frank Brown
6(11)	Anthony Joaquim
7(13)	Matt Rambo
8(15)	Vaughn Harris
9(17)	Davide DiRuscio

NATIONAL LACROSSE LEAGUE

From University of North Carolina

University of North Carolina University of Denver University of Vermont Duke University Orangeville Northmen Villanova University University of Pennsylvania Rutgers University


## PHILADELPHIA WINGS ALL-TIME COACHING HISTORY

		Regular Season		Playoffs				
Season	Coach	Won	Lost	Win Pct.	Won	Lost	Win Pct.	
2019	Day, Paul	4	14	.222	-	-	-	
	Total	4	14	.222	-	-	-	
	Grand Total	4	14	.222	-	-	-	

### **PHILADELPHIA WINGS** ALL-TIME SCHEDULE & RESULTS

2019 Season

2019 Seasc	211	
Date	Opponent Result	
12/15/2018	vs. Buffalo L 15-17	
12/29/2018	@ Rochester	L 9-13
1/4/2019	@ Toronto L 10-11	
1/12/2019	vs. GeorgiaL 11-13	
1/19/2019	@ Buffalo L 10-14	
1/26/2019	vs. Toronto L 12-13	
2/1/2019	vs. Rochester	W 15-14
2/9/2019	vs. Colorado	L 10-12
2/16/2019	vs. NE Black Wolves	W 14-10
2/17/2019	@ NE Black Wolves	L 11-17
3/8/2019	vs. Buffalo L 11-12	
3/16/2019	@ San Diego	L 11-13
3/23/2019	vs. NE Black Wolves	W 13-8
3/30/2019	@ Toronto L 11-12	
4/6/2019	vs. Calgary L 13-18	
4/13/2019	@ Saskatchewan	L 11-16
4/14/2019	@ Vancouver Warriors	L 12-19
4/20/2019	@ Georgia W 19-14	





# ROCHESTER KNIGHTHAWKS TEAM INFORMATION



TERRENCE M. PEGULA Owner



DAN CAREY General Manager



MIKE HASEN Head Coach

Owner:	Terrence M. Pegula
President:	Kim Pegula
General Manager and Vice President of Lacrosse Operations:	Dan Carey
Director of Scouting:	Jody Gage
Lacrosse Operations Manager and Broadcaster:	Craig Rybczynski
Head Coach:	
Assistant Coaches:	Pat O'Toole, Mat Giles
Operations Assistant:	Tom Cincebox
Equipment Manager:	
Assistant Equipment Manager:	Thomas Cincebox
Athletic Trainer:	Stephen Lobsinger
Strength and Conditioning Coach:	Josh Gillam
Vice President of Business Operations:	Robert Minter
Senior Director of Public and Media Relations:	Warren Kosel
Public and Media Relations Coordinator:	Ryan Harr

### **TEAM INFORMATION**

Home Arena/Seating Capacity:	Blue Cross Arena/10,662
NLL Team Established:	
Colors:	Military Green, Silver, White, Black

DATE	AWAY	HOME	TIME ET
11/30/19	Georgia	Rochester	7:00PM
12/21/19	Rochester	Halifax	6:00PM
12/28/19	Toronto	Rochester	7:00PM
1/11/20	Rochester	Toronto	7:00PM
1/18/20	Calgary	Rochester	7:00PM
1/19/20	Rochester	Philadelphia	7:00PM
1/31/20	Rochester	Buffalo	7:30PM
2/9/20	Vancouver	Rochester	3:00PM
2/22/20	Rochester	New England	7:00PM
2/29/20	New York	Rochester	7:00PM
3/7/20	Rochester	San Diego	10:30PM
3/8/20	Rochester	Colorado	7:00PM
3/14/20	Halifax	Rochester	7:00PM
3/28/20	Halifax	Rochester	7:00PM
4/4/20	Rochester	Saskatchewan	9:30PM
4/11/20	Buffalo	Rochester	7:00PM
4/17/20	Rochester	Toronto	7:30PM
4/25/20	Buffalo	Rochester	7:00PM

### **ROCHESTER KNIGHTHAWKS** ALL-TIME DRAFT HISTORY

#### 2019 Entry Draft

Player Chosen
Ryland Rees
Cory Highfield
Dustyn Pratt
Thomas Whitty
Matt Van Galen
Sean Darroch
Tyler Biles
Bradley Voigt
Carter Badour
Alec Simons

#### 2019 Expansion Draft

Rd(overall)	Player Chosen
1(1)	Shawn Evans
2(3)	Holden Cattoni
3(5)	Rylan Hartley
4(7)	Shane Simpson
5(9)	Curtis Knight
6(11)	Dan Lintner
7(13)	Frank Brown
8(15)	Matt Bennett
9(17)	Steve Fryer
10(19)	Chris Wardle
11(21)	Brandon Goodwin

From Stony Brook University UMass – Lowell Orangeville Northmen St. Catherine's Jr. A University of Detroit Mercy Lindenwood University Brampton Jr. A Syracuse University The College of Saint Rose Mimico Jr A



NATIONAL LACROSSE LEAGUE

2019-20 MEDIA GUIDE & RECORD BOOK



# SAN DIEGO SEALS TEAM INFORMATION



STEVE GOVETT President & Governor



PATRICK MERRILL General Manager & Head Coach



HANNAH KOSH Public Relations

Owner:	Joe Tsai
President & Governor:	Steve Govett
Vice President, Business Operations:	Josh Gross
General Manager & Head Coach:	Patrick Merrill
Assistant General Manager:	Sean Walsh
Assistant Coaches:	Josh Sanderson, Bill Greer
Manager of Public Relations & Brand Narrative:	Hannah Kosh
Phone:	. 858-956-9373
Email:	hannah.kosh@sealslax.com
Broadcast Partners:	FOX 5 San Diego, B/R Live

### **TEAM INFORMATION**

Home Arena/Seating Capacity:	Pechanga Arena San Diego/12,920
NLL Team Established:	
Colors:	Black, Gold, Purple

DATE	AWAY	HOME	TIME ET	
12/7/19	San Diego	Buffalo	7:00PM	
12/14/19	Toronto	San Diego	10:00PM	
12/27/19	Calgary	San Diego	10:00PM	
12/29/19	San Diego	Vancouver	4:00PM	
1/12/20	Saskatche- wan	San Diego	4:00PM	
1/18/20	San Diego	Halifax	6:00PM	
1/25/20	San Diego	New York	7:30PM	
2/1/20	Colorado	San Diego	10:00PM	
2/15/20	San Diego	Colorado	9:30PM	
2/22/20	Vancouver	San Diego	4:00PM	
2/29/20	San Diego	Calgary	9:30PM	
3/7/20	Rochester	San Diego	10:30PM	
3/13/20	San Diego	Vancouver	10:00PM	
3/20/20	New England	San Diego	10:00PM	
3/28/20	San Diego	Philadelphia	7:00PM	
4/4/20	Georgia	San Diego	10:00PM	
4/11/20	San Diego	Saskatchewan	9:30PM	
4/25/20	Calgary	San Diego	10:00PM	

2019-20 Schedule

	2019 Season	
Date	Opponent	Result
12/22/18	@ Colorado	W 17-12
12/28/18		L 5-9
1/5/19		L 12-16
1/12/19	vs. Rochester	W 12-10
1/18/19	vs. Calgary	W 15-9
1/19/19	@ Vancouver	W 11-10
2/8/19	vs. Vancouver	L 6-14
2/15/19	@ Toronto	L 11-12
3/2/19	vs. Vancouver	W 13-10
3/9/19	@ Colorado	W 13-10
3/16/19	vs. Philadelphia	W 13-11
3/22/19	vs. Saskatchewan	W 13-12
3/30/19	@ Calgary	W 16-9
4/5/19	@ Georgia	L 10-17
4/6/19	@ New England	L 17-14
4/12/19	vs. Saskatchewan	L 8-14
4/19/19	vs. Colorado	W 12-7
4/27/19	vs. Buffalo	L 7-18
5/6/19	vs. Calgary	L 11-12*

## SAN DIEGO SEALS 2019 REGULAR SEASON STATISTICS

### RUNNERS

#	PLAYER	POS	GP	G	Α	PTS	PIM	PPG	PPA S	SHG S	6HA	GWG	LB	TO	FT	S	SPCT	SOG	FO
6	Dawson, Dan	F	18	29	59	88	8	8	18	0	1	1	49	37	2	156	.186	127	0-0
13	Billings, Garrett	F	16	18	65	83	0	7	21	0	2	1	59	42	3	158	.114	102	0-0
91	Buchanan, Kyle	F	17	28	39	67	4	6	9	1	1	2	98	27	6	164	.171	115	0-0
21	Jackson, Casey	F	18	37	26	63	5	8	4	1	2	3	49	29	3	196	.189	135	0-0
	X Staats, Austin	F	14	32	29	61	25	8	10	0	0	2	81	45	5	231	.139	159	0-0
15	Evans, Turner	F	18	19	26	45	5	4	4	0	0	0	63	31	3	112	.170	81	0-0
81	Kearnan, Connor	F	12	6	12	18	4	0	0	1	0	0	29	19	2	63	.095	45	0-1
1	Kelly, Connor	F	7	9	8	17	0	0	0	1	0	0	20	12	3	61	.148	43	0-0
17	Merrill, Brodie	Т	16	3	11	14	24	0	2	1	0	0	123	20	24	19	.158	17	0-0
7	Reinholdt, Tor	D	18	1	11	12	13	0	0	0	0	1	106	16	21	18	.056	14	0-0
19	Holding, Cameron	D	18	5	6	11	4	0	0	1	0	0	157	10	20	17	.294	14	0-0
72	Sorichetti, Adrian	D	18	5	6	11	21	0	0	0	0	0	60	11	13	22	.227	19	0-0
3	McIntosh, Garrett	D	14	3	7	10	38	0	0	0	0	0	68	7	9	9	.333	7	1-6
63	Clelland, Brandon	Т	18	4	2	6	12	0	0	0	0	0	65	5	14	10	.400	8	234-476
5	Fields, Connor	F	2	2	3	5	0	0	0	0	0	0	8	1	0	13	.154	11	0-0
2	Belgrave, Drew	D	18	1	4	5	16	0	1	0	1	0	50	5	17	6	.167	5	0-1
	X Pearson, Johnny	Т	10	2	1	3	8	0	0	0	0	0	28	10	2	15	.133	13	0-0
22	Walters, Joe	F	2	2	1	3	0	0	0	0	1	0	3	1	0	11	.182	10	0-0
26	Dawson, Paul	D	8	0	0	0	4	0	0	0	0	0	25	2	5	1	.000	1	0-3
92	Scigliano, Frank	G	18	0	3	3	0	0	0	0	0	0	23	0	0	1	.000	0	0-0
4	Schott, Ethan	D	9	0	3	3	12	0	0	0	0	0	28	4	9	1	.000	1	0-0
11	Hartzell, Kyle	D	10	1	1	2	6	0	0	0	0	0	53	6	10	6	.167	5	0-0
	X Miller, Zach	F	1	0	2	2	0	0	0	0	0	0	1	0	0	0	.000	0	0-2
77	Heningburg, Jules	F	1	1	0	1	5	0	0	0	0	0	0	0	0	2	.500	2	0-0
52	Epple, Garrett	D	8	0	1	1	6	0	0	0	0	0	26	2	4	1	.000	1	0-0
	X MacKay, Quinn	D	6	0	1	1	0	0	0	0	0	0	19	0	4	1	.000	1	0-2
	X Bradley, Graydon	Т	3	0	1	1	2	0	0	0	0	0	9	1	1	2	.000	2	0-0
	X Ossello, Nick	Т	2	0	1	1	0	0	0	0	0	0	7	0	0	0	.000	0	3-7
10	Ranford, Brendan	D	3	0	0	0	0	0	0	0	0	0	8	1	5	0	.000	0	0-0
59	Schlosser, Mike	Т	1	0	0	0	0	0	0	0	0	0	3	1	0	1	.000	1	0-0
49	Hartley, Rylan	G	0	0	0	0	0	0	0	0	0	0	0	0	0	0	.000	0	0-0
	X Kavanagh, Matt	F	0	0	0	0	0	0	0	0	0	0	0	0	0	0	.000	0	0-0
	X Messenger, Evan	D	0	0	0	0	0	0	0	0	0	0	0	0	0	0	.000	0	0-0
	X Dubenski, Peter	G	0	0	0	0	0	0	0	0	0	0	0	0	0	0	.000	0	0-0
	TOTALS:	-	18	208	329	537	248	41	70	6	8	10	1319	354	195	1297	.160	939	238-498

### GOALTENDERS

#	GOALTENDER	GP	MIN	w	L	GA	GAA	SV	SV%
92	Scigliano, Frank	18	997:54	10	7	200	12.03	707	.779
85	Carlson, Tyler	17	82:06	0	1	17	12.42	53	.757
44	Dubenski, Peter	1	0:00	0	0	0	-	0	-
	TOTALS:	18	-	10	8	217	12.06	760	.778

## SAN DIEGO SEALS 2019 PLAYOFF STATISTICS

### RUNNERS

#	PLAYER	POS	GP	G	Α	PTS	PIM	PPG F	PPA S	HG S	<b>SHA</b>	GWG	LB	то	FT	S	SPCTS	SOG	FO
91	Buchanan, Kyle	F	1	2	4	6	0	0	0	0	1	0	2	1	0	8	.250	7	0-0
6	Dawson, Dan	F	1	1	4	5	0	0	0	0	0	0	1	3	0	7	.143	7	0-0
15	Evans, Turner	F	1	3	1	4	0	0	0	0	0	0	1	2	0	5	.600	4	0-0
21	Jackson, Casey	F	1	1	2	3	0	0	0	0	0	0	3	0	1	9	.111	9	0-0
81	Kearnan, Connor	F	1	1	1	2	0	0	0	1	0	0	2	1	0	6	.167	5	0-0
13	Billings, Garrett	F	1	0	2	2	0	0	0	0	0	0	3	1	0	11	.000	10	0-0
19	Holding, Cameron	D	1	0	2	2	0	0	0	0	1	0	11	0	2	0	.000	0	0-0
5	Fields, Connor	F	1	1	0	1	0	0	0	0	0	0	4	0	0	9	.111	6	0-0
7	Reinholdt, Tor	D	1	1	0	1	4	0	0	0	0	0	5	0	1	2	.500	2	0-0
63	Clelland, Brandon	Т	1	1	0	1	0	0	0	0	0	0	1	0	0	1	1.000	1	9-27
2	Belgrave, Drew	D	1	0	0	0	5	0	0	0	0	0	3	1	1	0	.000	0	0-0
3	McIntosh, Garrett	D	1	0	0	0	5	0	0	0	0	0	4	1	2	0	.000	0	0-0
11	Hartzell, Kyle	D	1	0	0	0	2	0	0	0	0	0	2	0	1	1	.000	0	0-0
17	Merrill, Brodie	Т	1	0	0	0	0	0	0	0	0	0	7	0	4	0	.000	0	0-0
22	Walters, Joe	F	1	0	0	0	0	0	0	0	0	0	1	0	1	4	.000	3	0-0
26	Dawson, Paul	D	1	0	0	0	0	0	0	0	0	0	4	0	1	0	.000	0	0-0
72	Sorichetti, Adrian	D	1	0	0	0	0	0	0	0	0	0	8	1	1	0	.000	0	0-0
92	Scigliano, Frank	G	1	0	0	0	0	0	0	0	0	0	2	0	0	0	.000	0	0-0
1	Kelly, Connor	F	0	0	0	0	0	0	0	0	0	0	0	0	0	0	.000	0	0-0
4	Schott, Ethan	D	0	0	0	0	0	0	0	0	0	0	0	0	0	0	.000	0	0-0
10	Ranford, Brendan	D	0	0	0	0	0	0	0	0	0	0	0	0	0	0	.000	0	0-0
49	Hartley, Rylan	G	0	0	0	0	0	0	0	0	0	0	0	0	0	0	.000	0	0-0
52	Epple, Garrett	D	0	0	0	0	0	0	0	0	0	0	0	0	0	0	.000	0	0-0
59	Schlosser, Mike	Т	0	0	0	0	0	0	0	0	0	0	0	0	0	0	.000	0	0-0
	X Heningburg, Jules	F	0	0	0	0	0	0	0	0	0	0	0	0	0	0	.000	0	0-0
	TOTALS:	-	1	11	16	27	16	0	0	1	2	0	64	11	15	63	.175	54	9-27

### GOALTENDERS

#	GOALTENDER	GP	MIN	W	L	GA	GAA	SV	SV%
85	Carlson, Tyler	1	0:00	0	0	0	.00	0	.000
49	Hartley, Rylan	0	0:00	0	0	0	.00	0	.000
92	Scigliano, Frank	1	60:00	0	1	12	12.00	31	.721
	TOTALS:	1	-	0	1	12	12.00	31	.721

### SAN DIEGO SEALS REGULAR SEASON CAREER RECORDS

Games Played	GP	Assists
Drew Belgrave	18	Garrett Billings
Turner Evans	18	Dan Dawson
Adrian Sorichetti	18	Kyle Buchanar
Brandon Clelland	18	Austin Staats
Frank Scigliano	18	Casey Jacksor
Dan Dawson	18	Turner Evans
Casey Jackson	18	Connor Kearna
Cameron Holding	18	Brodie Merrill
Tor Reinholdt	18	Tor Reinholdt
Goals	G	Points
Casey Jackson	37	Dan Dawson
Austin Staats	32	Garrett Billings
Dan Dawson	29	Kyle Buchanar
Kyle Buchanan	28	Casey Jacksor
Turner Evans	19	Austin Staats
Garrett Billings	18	Turner Evans
		Connor Kearna
		Connor Kelly
		Brodie Merrill

	Α	Fa
lings	65	Br
on	59	
anan	39	Lo
ats	29	Ca
kson	26	Br
ans	26	To
earnan	12	Ky
rrill	11	Aι
oldt	11	Ga
		Br
	PTS	Τι
on	88	Ac
lings	83	Ga
anan	67	
kson	63	
ats	61	
ans	45	
earnan	18	
elly	17	
rrill	14	

12

Tor Reinholdt

Faceoff Wins	<b>FOW</b>
Brandon Clelland	234
Loose Balls	LB
Cameron Holding	157
Brodie Merrill	123
Tor Reinholdt	106
Kyle Buchanan	98
Austin Staats	81
Garrett McIntosh	68
Brandon Clelland	65
Turner Evans	63
Adrian Sorichetti	60
Garrett Billings	59

Garrett McIntosh	38	
Austin Staats	25	
Brodie Merrill	24	
Adrian Sorichetti	21	
Drew Belgrave	16	
Tor Reinholdt	13	
Brandon Clelland	12	
Ethan Schott	12	
Forced Turnovers	FT	
Forced Turnovers Brodie Merrill	<b>FT</b> 24	
Brodie Merrill	24	
Brodie Merrill Tor Reinholdt	24 21	
Brodie Merrill Tor Reinholdt Cameron Holdin	24 21 20	
Brodie Merrill Tor Reinholdt Cameron Holdin Drew Belgrave	24 21 20 17	
Brodie Merrill Tor Reinholdt Cameron Holdin Drew Belgrave Brandon Clelland	24 21 20 17 14	

**Penalty Minutes** 

PIM

**Goalie Minutes** 

Frank Scigliano

**Goalie Saves** 

Goalie Wins

Frank Scigliano

Frank Scigliano

MIN

997

707

Wins

10

Saves

## PLAYOFF CAREER RECORDS

Games Played	GP	Points	PTS	Faceoff Wins	FOW	Penalty Minutes	PIM	Goalie Minutes	MIN
19 players with	1	Kyle Buchanan	6	Brandon Clelland	9	Garrett McIntosh	5	Frank Scigliano	60
		Dan Dawson	5			Drew Belgrave	5		
Goals	G	Turner Evans	4	Loose Balls	LB	Tor Reinholdt	4	Goalie Saves	Saves
Turner Evans	3	Casey Jackson	3	Cameron Holding	11	Kyle Hartzell	2	Frank Scigliano	31
Kyle Buchanan	2	Connor Kearnan	2	Adrian Sorichetti	8			·	
		Cameron Holding	2	Brodie Merrill	7	Forced Turnovers	FT		
		Garrett Billings	2	Tor Reinholdt	5	Brodie Merrill	4		
Assists	Α	· ·		Connor Fields	4	Garrett McIntosh	2		
Dan Dawson	4			Garrett McIntosh	4	Cameron Holding	2		
Kyle Buchanan	4			Paul Dawson	4	5			
Cameron Holding	2			Drew Belgrave	3				
Casey Jackson	2			Garret Billings	3				
Garrett Billings	2			Casey Jackson	3				

## SAN DIEGO SEALS SINGLE SEASON RECORDS

Goals	G	Season	Penalty Minutes	PIM	Season
Casey Jackson	37	2019	Garrett McIntosh	38	2019
Austin Staats	32	2019	Austin Staats	25	2019
Dan Dawson	29	2019	Brodie Merrill	24	2019
Kyle Buchanan	28	2019	Adrian Sorichetti	21	2019
Turner Evans	19	2019			
Garrett Billings	18	2019			

Assists	Α	Season	Faceoffs Won	FOW	Season
Garrett Billings	65	2019	Brandon Clelland	234	2019
Dan Dawson	59	2019			
Kyle Buchanan	39	2019			
Austin Staats	29	2019			
Casey Jackson	26	2019			
Turner Evans	26	2019			

Points	Pts	Season	Forced Turnovers	FT	Season
Dan Dawson	88	2019	Brodie Merrill	24	2019
Garrett Billings	83	2019	Tor Reinholdt	21	2019
Kyle Buchanan	67	2019	Cameron Holding	20	2019
Casey Jackson	63	2019			
Austin Staats	61	2019			

Loose Balls	LB	Season	Saves	Svs	Season
Cameron Holding	157	2019	Frank Scigliano	707	2019
Brodie Merrill	123	2019			
Tor Reinholdt	106	2019			
Kyle Buchanan	98	2019			

### SAN DIEGO SEALS ALL-TIME RECORDS VS OPPONENTS

				REGU	LAR S	EASO	N						P	LAYO	FFS			
		ROAL	ROAD HON		НОМ	ME OVERALL		\LL	ROAD		HOME			OVERALL				
	GP	W	L	GP	W	L	GP	W	L	GP	W	L	GP	W	L	GP	W	L
Buffalo	-	-	-	1	0	1	1	0	1									
Calgary	2	1	1	1	1	0	3	2	1	-	-	-	1	0	1	1	0	1
Colorado	2	2	0	1	1	0	3	3	0									
Georgia	1	0	1	-	-	-	1	0	1									
Halifax (as Halifax)	-	-	-	1	1	0	1	1	0									
(as Rochester '95-'19)	-	-	-	1	1	0	1	1	0									
New England	1	0	1	-	-	-	1	0	1									
Philadelphia	-	-	-	1	1	0	1	1	0									
Saskatchewan	1	0	1	2	1	1	3	1	2									
Toronto	1	0	1	-	-	-	1	0	1									
Vancouver	1	1	0	2	1	1	3	2	1									



### SAN DIEGO SEALS ALL-TIME DRAFT HISTORY

### 2019 Entry Draft

Rd(overall)	Player Chosen
2(25)	Matthew Sykes
2(28)	Devyn Mayea
3(41)	Kyle Dawson
4(56)	Oliver Bolisteri
5(71)	Ryan Jones
6(84)	Russ Oakes

### 2018 Entry Draft

2016 Entry Draft					
Player Chosen					
Austin Staats					
Connor Fields					
Connor Kearnan					
Rylan Hartley					
Graydon Bradley					
Derek Lloyd					
Connor Kelly					
Jules Heningburg					
Austin Divitcos					
Zach Bryant					
Zac Christiansen					
Sean Mayle					
Jake Cook					

2018 Expansion Draft

Rd(overall)	Player Chosen
1(2)	Turner Evans

Delta Jr. A Onondaga Community College From Onondoga C.C. University of Albany Canisius College Orangeville Northmen, Jr A Coquitlam Stony Brook University University of Maryland Rutgers University Rutgers University Robert Morris University Robert Morris University University of Denver Providence College

From Mimico Burlington Chiefs Nanaimo Jr. A Six Nations Jr. A

## SAN DIEGO SEALS ALL-TIME COACHING HISTORY

		Re	gular Seas	son		Playoffs	
<b>Season</b> 2019	<b>Coach</b> Merrill, Patrick Total	<b>Won</b> 10 10	Lost 8 8	Win Pct. .556 .556	<b>Won</b> 0 0	Lost 1 1	<b>Win Pct.</b> .000 .000
	Grand Total	10	8	.556	0	1	.000

- -



### SAN DIEGO SEALS ALL-TIME SCHEDULE & RESULTS

### 2019 Season

Date 12/22/2018 12/28/2018 1/5/2019 1/12/2019 1/18/2019 2/8/2019 2/8/2019 3/2/2019 3/2/2019 3/2/2019 3/3/2019 3/30/2019 4/5/2019 4/12/2019 4/12/2019	Opponent @ Colorado @ Calgary @ Saskatchewan vs. Rochester vs. Calgary @ Vancouver ws. Vancouver @ Toronto vs. Vancouver @ Colorado vs. Philadelphia vs. Saskatchewan @ Calgary @ Georgia @ New England vs. Saskatchewan vs. Colorado vs. Buffalo	Result W 17-12 L 5-9 L 12-16 W 12-10 W 15-9 W 11-10 L 6-14 L 11-12 W 13-10 W 13-10 W 13-10 W 13-11 W 13-12 W 16-9 L 10-17 L 17-14 L 8-14 W 12-7 L 7-18
4/19/2019	vs. Colorado	W 12-7
4/27/2019	vs. Buffalo	L 7-18
5/62019	vs. Calgary	L 11-12*



# **SASKATCHEWAN RUSH TEAM INFORMATION**



**BRUCE URBAN Owner/General Manager** 



**DEREK KEENAN** Head Coach



**BRANDON URBAN** Media Relations

Owner / Governor:	
Director of Operations:	Myrna Januario
Vice President, Partnerships and Marketing:	Andrea Glieheisen
Media Realtions:	Brandon Urban
Phone:	403-966-7445
Email:	brandon@saskrush.com
General Manager/Head Coach:	Derek Keenan
Assistant Coaches: Jeff	McComb, Jeremy Tallevi
Athletic Trainer:	Tahisha Naidu
Equipment Manager:	Marc Bourret
Broadcast Partners:	B/R Live, 92.9 The Bull

### **TEAM INFORMATION**

Home Arena/Seating Capacity:	SaskTel Centre/15,195
NLL Team Established: 200	6 (as Edmonton Rush)
Colors:	Black, Green, White

### 2019-20 Schedule

DATE	AWAY	HOME	TIME ET
11/29/19	Saskatchewan	Colorado	9:30PM
12/14/19	New England	Saskatchewan	8:30PM
12/28/19	Saskatchewan	New York	7:30PM
1/12/20	Saskatchewan	San Diego	4:00PM
1/18/20	Colorado	Saskatchewan	8:30PM
2/8/20	Colorado	Saskatchewan	8:30PM
2/15/20	Saskatchewan	Halifax	6:00PM
2/22/20	Saskatchewan	Philadelphia	7:00PM
2/29/20	Toronto	Saskatchewan	8:30PM
3/7/20	Vancouver	Saskatchewan	8:00PM
3/13/20	Saskatchewan	Calgary	9:30PM
3/20/20	Georgia	Saskatchewan	10:00PM
3/28/20	Saskatchewan	Buffalo	7:00PM
4/4/20	Rochester	Saskatchewan	9:30PM
4/11/20	San Diego	Saskatchewan	9:30PM
4/17/20	Saskatchewan	Calgary	9:30PM
4/18/20	Calgary	Saskatchewan	9:30PM
4/24/20	Saskatchewan	Vancouver	10:00PM

	2019 Season	
Date	Opponent	Result
12/28/2018	@ NE Black Wolves	L 11-12
1/5/2019	vs. San Diego	W 16-12
1/12/2019	@ Vancouver Warriors	W 14-10
1/19/2019	vs. Rocheseter	W 12-7
1/27/2019	@ Georgia	L 10-13
2/1/2019	@ Toronto	L 13-16
2/9/2019	vs. Calgary	L 12-17
2/16/2019	@ Vancouver Warriors	W 15-13
2/22/2019	vs. Colorado	W 9-7
3/2/2019	vs. Calgary	W 15-9
3/16/2019	vs. Buffalo	L 11-12
3/22/2019	@ San Diego	L 12-13
3/30/2019	vs. Vancouver Warriors	W 12-9
4/6/2019	@ Colorado	W 9-7
4/12/2019	@ San Diego	W 14-8
4/13/2019	vs. Philadelphia	W 16-11
4/20/2019	@ Calgary	L 8-18
4/27/2019	vs. Colorado	W 13-8
5/3/2019	vs. Colorado	L 10-11*

# **SASKATCHEWAN RUSH** 2019 REGULAR SEASON STATISTICS

## RUNNERS

#	PLAYER	POS	GP	G	Α	PTS	PIM	PPG	PPA S	SHG S	НА	GWG	LB	TO	FT	S	SPCT	SOG	FO
42	Matthews, Mark	F	18	41	64	105	8	9	17	0	1	0	70	55	3	204	.201	140	0-0
90	McIntosh, Ben	F	18	41	36	77	4	8	5	0	0	2	65	36	6	206	.199	163	0-0
77	Shattler, Jeff	F	18	34	39	73	14	5	4	2	0	5	86	41	7	168	.202	129	0-0
17	Church, Robert	F	17	25	42	67	2	6	13	0	0	2	66	24	6	195	.128	138	0-0
25	Keenan, Ryan	F	18	20	42	62	11	3	10	0	0	0	52	28	3	141	.142	93	0-0
9	Knight, Curtis	F	18	13	35	48	2	0	0	0	1	1	76	22	6	100	.130	69	0-0
32	Dinsdale, Matthew	F	18	20	27	47	6	0	1	1	1	1	41	30	3	117	.171	94	0-0
94	Hossack, Matt	D	18	3	14	17	10	0	0	0	2	0	93	20	18	28	.107	17	0-0
8	Messenger, Mike	Т	18	9	6	15	17	0	0	1	0	0	115	9	31	23	.391	21	17-34
16	Corbeil, Chris	Т	17	4	10	14	8	0	0	1	1	0	97	15	24	26	.154	21	0-0
37	Campbell, Scott	D	8	1	3	4	0	0	0	0	0	0	19	5	8	7	.143	4	0-0
74	Thompson, Jeremy	Т	18	3	7	10	28	0	0	1	0	0	208	33	25	29	.103	18	263-464
4	Rubisch, Kyle	D	18	2	6	8	18	0	0	1	1	0	144	9	45	5	.400	5	0-0
20	Cornwall, Travis	Т	18	0	6	6	2	0	1	0	0	0	45	7	9	11	.000	7	0-0
2	Mydske, Brett	D	18	2	3	5	12	0	0	0	1	0	43	10	12	8	.250	7	0-0
79	Bilic, Nik	D	16	0	5	5	61	0	0	0	0	0	47	7	11	5	.000	3	0-0
3	Robinson, Connor	F	3	1	3	4	0	0	0	0	0	0	7	1	1	12	.083	9	0-0
	X MacGrotty, Matt	D	6	1	2	3	0	0	0	0	0	0	9	2	2	2	.500	2	0-0
19	Jones-Smith, Jordi	Т	17	1	0	1	6	0	0	0	0	0	19	4	5	4	.250	2	0-0
61	Finlay, Nick	D	6	1	0	1	0	0	0	0	0	0	15	0	4	3	.333	2	0-0
35	Kirk, Evan	G	12	0	0	0	0	0	0	0	0	0	5	0	0	0	.000	0	0-0
	X Gaulton, Tyler	D	0	0	0	0	0	0	0	0	0	0	0	0	0	0	.000	0	0-0
	X Pynn, Mason	Т	0	0	0	0	0	0	0	0	0	0	0	0	0	0	.000	0	0-0
	X Dubenski, Peter	G	0	0	0	0	0	0	0	0	0	0	0	0	0	0	.000	0	0-0
	X McLean, Ryan	D	0	0	0	0	0	0	0	0	0	0	0	0	0	0	.000	0	0-0
	X Dilks, Ryan	D	0	0	0	0	0	0	0	0	0	0	0	0	0	0	.000	0	0-0
	TOTALS:	-	18	222	352	574	213	31	51	7	8	11	1325	371	244	1294	.172	944	280-498

# GOALTENDERS

GOALTENDER	GP	MIN	W	L	GA	GAA	SV	SV%
Carlson, Tyler	17	96:25	1	1	15	9.33	59	.797
X Shute, Adam	1	60:00	1	0	10	10.00	33	.767
Kirk, Evan	18	926:05	12	3	167	10.82	583	.777
TOTALS:	18	-	14	4	196	10.89	675	.775
	Carlson, Tyler X Shute, Adam Kirk, Evan	Carlson, Tyler 17 X Shute, Adam 1 Kirk, Evan 18	Carlson, Tyler         17         96:25           X Shute, Adam         1         60:00           Kirk, Evan         18         926:05	Carlson, Tyler1796:251X Shute, Adam160:001Kirk, Evan18926:0512	Carlson, Tyler1796:2511X Shute, Adam160:0010Kirk, Evan18926:05123	Carlson, Tyler1796:251115X Shute, Adam160:001010Kirk, Evan18926:05123167	Carlson, Tyler1796:2511159.33X Shute, Adam160:00101010.00Kirk, Evan18926:0512316710.82	Carlson, Tyler         17         96:25         1         1         15         9.33         59           X Shute, Adam         1         60:00         1         0         10         10.00         33           Kirk, Evan         18         926:05         12         3         167         10.82         583

# **SASKATCHEWAN RUSH** 2019 PLAYOFF STATISTICS

## RUNNERS

<u>#</u>	PLAYER	POS	GP	G	Α	PTS	PIM	PPG F	PPA S	HGS	SHA	GWG	LB	то	FT	S	SPCTS	SOG	FO
77	Shattler, Jeff	F	1	2	3	5	0	0	1	0	0	0	5	0	1	10	.200	6	0-0
90	McIntosh, Ben	F	1	3	1	4	0	0	0	0	1	0	6	4	1	16	.188	13	0-0
42	Matthews, Mark	F	1	1	3	4	0	0	1	0	0	0	2	4	0	14	.071	9	0-0
9	Knight, Curtis	F	1	2	1	3	2	0	0	0	0	0	4	0	0	5	.400	4	0-0
17	Church, Robert	F	1	2	0	2	0	1	0	1	0	0	4	3	0	10	.200	7	0-0
25	Keenan, Ryan	F	1	0	2	2	0	0	0	0	0	0	1	3	0	8	.000	7	0-0
16	Corbeil, Chris	Т	1	0	1	1	0	0	0	0	0	0	5	0	5	2	.000	1	0-0
32	Dinsdale, Matthew	F	1	0	1	1	0	0	0	0	0	0	5	0	0	3	.000	1	0-0
35	Kirk, Evan	G	1	0	1	1	0	0	0	0	0	0	1	0	0	0	.000	0	0-0
37	Campbell, Scott	D	1	0	1	1	0	0	0	0	0	0	4	1	1	0	.000	0	0-0
2	Mydske, Brett	D	1	0	0	0	0	0	0	0	0	0	6	0	0	1	.000	1	0-0
4	Rubisch, Kyle	D	1	0	0	0	2	0	0	0	0	0	8	2	1	0	.000	0	0-0
8	Messenger, Mike	Т	1	0	0	0	2	0	0	0	0	0	8	0	0	1	.000	1	1-1
19	Jones-Smith, Jordi	Т	1	0	0	0	0	0	0	0	0	0	0	0	0	0	.000	0	0-0
20	Cornwall, Travis	Т	1	0	0	0	0	0	0	0	0	0	2	1	0	0	.000	0	0-0
74	Thompson, Jeremy	Т	1	0	0	0	0	0	0	0	0	0	8	1	0	1	.000	1	12-24
79	Bilic, Nik	D	1	0	0	0	0	0	0	0	0	0	1	0	1	1	.000	1	0-0
94	Hossack, Matt	D	1	0	0	0	0	0	0	0	0	0	12	1	3	2	.000	2	0-0
3	Robinson, Connor	F	0	0	0	0	0	0	0	0	0	0	0	0	0	0	.000	0	0-0
61	Finlay, Nick	D	0	0	0	0	0	0	0	0	0	0	0	0	0	0	.000	0	0-0
	TOTALS:	-	1	10	14	24	6	1	2	1	1	0	82	20	13	74	.135	54	13-25

# GOALTENDERS

<u>#</u>	GOALTENDER	GP		MIN	W	L GA	GAA	SV	SV%
31	Shute, Adam	1	0:00	0	0	0	.00	0	.000
35	Kirk, Evan 1	64:04	0	1	11	10.30	30	.732	
	TOTALS: 1	-	0	1	11	11.00	30	.732	

# SASKATCHEWAN RUSH REGULAR SEASON CAREER RECORDS

Games Played	GP	Assists	A	Faceoff Wins	FOW	Penalty Minutes	PIM	Goalie Minutes	MIN
Brett Mydske	170	Matt Matthews	430	Jeremy Thompson	1646	Nik Bilic	213	Aaron Bold	5,815
Kyle Rubisch	137	Robert Church	281	Pat Jones	216	Brett Mydske	202	Matt Disher	1,902
Chris Corbeil	133	Curtis Knight	185	Mac Allen	168	Kyle Rubisch	188	Evan Kirk	1,524
Jim Quinlan	127	Ryan Ward	168	Rob Williams	153	Jeremy Thompson	174	Curtis Palidwor	1,401
Jeremy Thompson	124	Ben McIntosh	167	Jarrett Toll	148	Jim Quinlan	143	Pat Campbell	928
Mark Matthews	124	Zack Greer	133	Brad Dairon	113	Chris McElroy	129	Chris Levis	596
Ryan Dilks	120	Corey Small	129	Mike Messenger	96	Scott Evans	106	Adam Shute	543
Jeff Cornwall	116	Jim Quinlan	119	Shayne Bennett	71	Mark Matthews	98	Tyler Carlson	365
Robert Church	105	Ryan Keenan	118	Scott Stewart	70	John Lintz	91	Steve Dietrich	295
Aaron Bold	103	Jarrett Davis	115	Scott Self	68	Chris Corbeil	84	Brandon Atherton	264
Goals Mark Matthews Robert Church Ben McIntosh Zack Greer Curtis Knight Jim Quinlan Ryan Ward Corey Small Matthew Dinsdale Chris Corbeil	<b>G</b> 275 200 192 184 122 100 96 88 67 60	Points Mark Matthews Robert Church Ben McIntosh Zack Greer Curtis Knight Ryan Ward Jim Quinlan Corey Small Ryan Keenan Jarrett Davis	<b>PTS</b> 705 481 359 317 307 264 219 217 177 168	Loose Balls Jeremy Thompson Kyle Rubisch Chris Corbeil Brett Mydske Jim Quinlan Jeff Cornwall Ryan Dilks Ian Hawksbee Mark Matthews Robert Church	LB 1202 1063 806 560 544 461 449 447 439 419	Forced Turnovers (Official Since 2011) Kyle Rubisch Chris Corbeil Ryan Dilks Brett Mydske Jeremy Thompson Jeff Cornwall Nik Bilic John Lintz Mike Messenger Adrian Sorichetti	FT 326 189 175 171 131 118 100 82 74 74	Goalie Saves Aaron Bold Matt Disher Evan Kirk Curtis Palidwor Pat Campbell Chris Levis Adam Shute Tyler Carlson Steve Dietrich Brandon Atherton	<b>Saves</b> 3268 1194 953 834 610 386 314 210 198 160

Goalie Wins	Wins
Aaron Bold	64
Evan Kirk	18
Matt Disher	13
Curtis Palidwor	9
Adam Shute	6
Tyler Carlson	4
Chris Levis	4

# SASKATCHEWAN RUSH PLAYOFF CAREER RECORDS

Games Played	GP	Assists
Brett Mydske	27	Mark Matthews
Kyle Rubisch	25	Robert Church
Jeff Cornwall	24	Ben McIntosh
Ryan Dilks	24	Ryan Ward
Chris Corbeil	23	Curtis Knight
Jeremy Thompson	22	Matthew Dinsdale
Mark Matthews	22	Zack Greer
John LaFontaine	20	Jarrett Davis
Aaron Bold	20	Ryan Keenan
Robert Church	20	Chris Corbeil
Goals	G	Points
Goals Mark Mat thews	<b>G</b> 40	<b>Points</b> Mark Matthews
	-	1 onite
Mark Mat thews	40	Mark Matthews
Mark Mat thews Robert Church	40 38	Mark Matthews Robert Church
Mark Mat thews Robert Church Ben McIntosh	40 38 35	Mark Matthews Robert Church Ben McIntosh
Mark Mat thews Robert Church Ben McIntosh Zack Greer	40 38 35 27	Mark Matthews Robert Church Ben McIntosh Zack Greer
Mark Mat thews Robert Church Ben McIntosh Zack Greer Curtis Knight	40 38 35 27 14	Mark Matthews Robert Church Ben McIntosh Zack Greer Ryan Ward
Mark Mat thews Robert Church Ben McIntosh Zack Greer Curtis Knight Corey Small	40 38 35 27 14 14	Mark Matthews Robert Church Ben McIntosh Zack Greer Ryan Ward Curtis Knight
Mark Mat thews Robert Church Ben McIntosh Zack Greer Curtis Knight Corey Small Adam Jones	40 38 35 27 14 14 13	Mark Matthews Robert Church Ben McIntosh Zack Greer Ryan Ward Curtis Knight Matthew Dinsdale
Mark Mat thews Robert Church Ben McIntosh Zack Greer Curtis Knight Corey Small Adam Jones Ryan Keenan	40 38 35 27 14 14 13 13	Mark Matthews Robert Church Ben McIntosh Zack Greer Ryan Ward Curtis Knight Matthew Dinsdale Ryan Keenan

Faceoff Wins	FOW
Jeremy Thompson	250
Jarrett Toll	40
Mike Messenger	26
Pat Jones	22
Loose Balls Jeremy Thompson Kyle Rubisch Chris Corbeil Ryan Dilks Jeff Cornwall Ben McIntosh Brett Mydske Mark Matthews Robert Church Adrian Sorichetti	LB 178 150 116 100 86 69 66 65 59 59 59

**A** 

PTS

Penalty Minutes	<b>PIM</b>
Adrian Sorichetti	25
Jeremy Thompson	21
Jeff Cornwall	14
Brett Mydske	12
Kyle Rubisch	12
Mark Matthews	10
Zack Greer	8
Ian Crashley	8
Jarrett Davis	8
Derrek Suddons	8
Forced Turnovers (Official Since 2011) Kyle Rubisch Ryan Dilks Chris Corbeil Brett Mydske Jeff Cornwall Jeremy Thompson Matt Hossack John LaFontaine Mik Bilic Adrian Sorichetti John Lintz	FT 48 43 26 25 21 18 11 11 10 9 9

<b>Goalie Minutes</b>	<b>MIN</b>
Aaron Bold	1098
Evan Kirk	301
Matt Disher	120
<b>Goalie Saves</b>	<b>Saves</b>
Aaron Bold	646
Evan Kirk	175
Matt Disher	104
<b>Goalie Wins</b>	<b>Wins</b>
Aaron Bold	13
Evan Kirk	3
Matt Disher	1



# SASKATCHEWAN RUSH SINGLE SEASON RECORDS

Goals Mark Matthews Robert Church Ben McIntosh Zack Greer Zack Greer Mark Matthews Ben McIntosh Mark Matthews Mark Matthews Mark Matthews	<b>G</b> 53 47 46 44 42 41 41 40 40 38	Season 2015 2018 2018 2015 2016 2019 2019 2016 2017 2013	Penalty Minutes Jamie Floris Trent Smalley Nic Bilic Scott Evans Scott Evans Nik Bilic Ian Crashley Ian Hawksbee Nik Bilic Buck Stobart Ryan McNish	<b>PIM</b> 67 64 61 54 52 52 50 47 46 44 44	Season 2009 2006 2019 2011 2012 2016 2010 2008 2014 2008 2009
Assists Mark Matthews Mark Matthews Mark Matthews Mark Matthews Mark Matthews Robert Church Robert Church Ryan Ward Shawn Williams Cory Conway Robert Church	A 84 73 69 64 62 60 55 54 52 51 51	Season 2018 2017 2016 2019 2015 2018 2015 2013 2012 2014 2016	Faceoffs Won Jeremy Thompson Jeremy Thompson Jeremy Thompson Jeremy Thompson Jeremy Thompson Jeremy Thompson Pat Jones Jarrett Toll Mac Allen	FOW 279 263 246 235 234 225 164 132 129 115	Season 2016 2019 2015 2014 2018 2017 2013 2010 2012 2007
Points Mark Matthews Mark Matthews Mark Matthews Robert Church Mark Matthews Robert Church Ben McIntosh Robert Church Zack Greer Ben McIntosh	Pts 116 115 113 109 107 105 92 86 86 80 80	Season 2018 2015 2017 2016 2018 2019 2015 2015 2016 2015 2015 2018	Forced Turnovers (Official since 2011) Kyle Rubisch Ryan Dilks Kyle Rubisch Kyle Rubisch Kyle Rubisch Kyle Rubisch Kyle Rubisch Ryan Dilks Chris Corbeil Brett Mydske	FT 51 45 44 36 36 36 33 32 32	Season 2014 2016 2019 2013 2012 2015 2016 2017 2015 2015 2015 2016
Loose Balls Jeremy Thompson Brodie Merrill Brodie Merrill Jeremy Thompson Jeremy Thompson Jeremy Thompson Jeremy Thompson Kyle Rubisch Kyle Rubisch	LB 208 190 187 181 179 174 165 164 156 151	Season 2019 2010 2011 2015 2017 2016 2014 2018 2014 2012	Saves Evan Kirk Aaron Bold Aaron Bold Aaron Bold Aaron Bold Matt Disher Matt Disher Curtis Palidwor Pat Campbell	<b>Svs</b> 583 571 570 565 565 558 541 527 465 456	Season 2018 2012 2016 2015 2017 2014 2011 2010 2007 2006

# **SASKATCHEWAN RUSH** ALL-TIME RECORDS VS. OPPONENTS

		ROA	D	REGULAR SEASON HOME OVERALL							PLAYOFFS ROAD HOME OVERALL							
	GP	W	L	GP	W	L	GP	W	L	GP	W	L	GP	W	L	GP	W	L
Buffalo Calgary	4 22	3 10	1 12	7 28	3 11	4 17	11 50	6 21	5 29	1 6	1 4	0 2	1 5	1 4	0 1	2 11	2 8	0 3
Colorado	22 23	13	10	20	13	7	43	26	29 17	1	4	0	2	4	1	3	8 2	1
Georgia	10	5	5	8	4	4	18	9	9	2	1	1	1	0	1	3	1	2
(as Georgia)	3	1	2	2	1	1	5	2	3	1	0	1	1	0	1	2	0	2
(as Minnesota)	7	4	3	6	3	3	13	7	6	1	1	0	-	-	-	1	1	0
Halifax (as Halifax)	8	6	2	7	6	1	15	12	3	2	0	2	2	2	0	4	2	2
(as Rochester '95-'19)	8	6	2	7	6	1	15	12	3	2	0	2	2	2	0	4	2	2
NE Black Wolves	4	1	3	6	4	2	10	5	5									
(as NE Black Wolves)	2	0	2	3	2	1	5	2	3									
(as Philadelphia '87-'14)	2	1	1	3	2	1	5	3	2									
Philadelphia '19	-	-	-	1	1	0	1	1	0									
San Diego Toronto	2 13	1 5	1 8	1 12	1 7	0 5	3 25	2 12	1 13	1	1	0	1	1	0	2	2	0
Ιστοπιο	15	5	0	12	'	5	20	12	15	I	1	0	I	1	0	Z	Ζ	
Vancouver (as Van. Warriors)	20 2	11 2	9 0	20 1	14 1	6 0	40 3	25 3	15 0	2	0	2	-	-	-	2	0	2
(as Van. Stealth)	7	5	2	9	8	1	16	13	3									
(as Was.Stealth)	5	4	1	6	4	2	11	8	3	2	0	2	-	-	-	2	0	2
(as San Jose)	6	0	6	4	1	3	10	1	9									
Arizona	2	0	2	2	1	1	4	1	3									
Boston	1	0	1	1	0	1	2	0	2									
Chicago	2	1	1	-	-	-	2	1	1									
Orlando	1	0	1	-	-	-	1	0	1									
(as NY Titans)	1	0	1	-	-	-	1	0	1									
Portland	6	1	5	5	3	2	11	4	7									

# SASKATCHEWAN RUSH ALL-TIME DRAFT HISTORY

From

University of Albany

New Westminster, BC

St. Catharines, BC

Brampton, ON

Brampton, ON

Edmonton, AB

Kitchener, ON

From

Bellarmine University

New Westminster, BC

Dowling College

Coquitlam, BC

Victoria, BC

### 2019 Entry Draft

2019 EIIII y D	Idil	
Rd(overall)	Player Chosen	From
1(4)	Holden Garlent	Canisius College
1(9)	Justin Robinson Robert Mo	orris University
1(16)	Tanner Thomson	Marquette University
3(42)	Cameron Dunkerley	Victoria Jr. A
4(57)	Colin Berglof	Saskatchewan Jr A
5(72)	Luke Keenan	Princeton University
6(85)	Jordan Getz	Wheeling University
. ,		

From

From

From

High Point University

Calgary Mountaineers

Saskatchewan Jr A

Peterborough, ON

Wingate University

Quinnipiac University

Saskatchewan SWAT

Limestone College RIT

Drexel University

McGill University

Lehigh University

Burlington Chiefs Lake Erie College New Westminster Jr. A

Mars Hills University

Drexel University New England College Marquette University Bryan University Bellarmine University Mercyhurst University Edmonton Outlaws

Lake Erie College

Whitby Jr. A

From

From

From Drexel Limestone Hofstra New Westminster, BC Delta, BC

From Denver University Whitby, ON University of Hartford Brampton, ON Canisius College Okotokes, AB University of Hatford

From

Duke University

From Whitby, ON Six Nations, ON Florida Southern New Westminster BC New Westminster, BC

Saskatchewan Swat Jr. A

Burlington Jr. A

Ohio State University

Wheeling Jesuit University Limestone College

## 2018 Entry Draft

Rd(overall)	Player Chosen
1(5)	Connor Robinson
3(37)	Ryan McLean
5(63)	Dalton Lupul
6(67)	Tyler Gaulton
6(74)	Zach Gould

## 2017 Entry Draft

Rd(overall)	Player Chosen	
2(16)	Nick Finlay	
2(19)	Johnny Pearson	
3(31)	Chris Boushy	
4(41)	Austin Murphy	
6(58)	Anthony Hallborg	

## 2016 Entry Draft

Rd(overall)	Player Chosen
1(1)	Ryan Keenan
1(3)	Mike Messanger
2(14)	Matthew Hossack
3(30)	Mason Pynn
4(40)	Mike Kaminski
5(48)	Spencer Bromley
6(57)	Rylee McKinnon

## 2015 Entry Draft

Player Chosen
Dan Taylor
Doug Buchan
Justin Goodwin
Luke Gillespie
Jimmy McBride
Reagan Harding

### 2014 Entry Draft

Player Chosen
Ben McIntosh
Adam Shute
Tyler Melnyk
Matt MacGrotty
Chad Mitchell
Mitch McAvoy
Mike De Girolamo

### 2013 Entry Draft

Rd(overall)	Player Chosen
1(5)	Robert Church
2(11)	Riley Loewen
2(13)	Adrian Sorichetti
4(30)	Reid Mydske
6(51)	Ben Snider

# 2012 Entry Draft

Rd(overall)	Player Chosen
1(1)	Mark Matthews
1(8)	Curtis Knight
2(15)	Michael Cudmore
3(28)	Michael Burke
4(33)	Simon Giourmetakis
4(35)	Mitchell Bannister
6(55)	Kyle Goodchild

#### 2011 Entry Draft Player Chosen Rd(overall)

3(20) Jesse Feh

#### 2011 Dispersal Draft Rd(c . ....

itu(overall)	i layer onosei
1(2)	Kyle Rubisch
2(11)	Ryan Dilks
3	Pass

## 2010 Entry Draft

Rd(overall)	Player Chosen
3(28)	John LaFontaine
3(29)	Alexander Kedoh Hill
4(38)	Cameron Holding
5(48)	Jarrett Toll
6(58)	Eric Lewthwaite

## 2010 Dispersal Draft

Player Chosen Bill Greer Rd(overall) 1(7)2(17) Matt Alrich 3(27) Pass

### 2009 Entry Draft

Rd(overall) Player Chosen 1(9) Corey Small Scott Tinning 1(12) 2(14) Dane Stevens 3(25) Brett Mydske Geoff McNulty 5(42) 5(48) Shane Lopatvnski Craig Zeeh 6(52)

## 2009 Dispersal Draft

1(1)

3(23)

Rd(overall) Player Chosen Brodie Merrill 2(12) Matt Disher 3(23) Pat Jones

#### 2008 Entry Draft Rd(o

Rd(overall)	Player Chose
1(4)	Jamie Floris
1(10)	Ryan Campbel
3(27)	Kelly Kilpatrick
5(51)	Myles Kenny
6(64)	Adam Foss

2008 Dispersal Draft (CHI) Rd(overall) Player Chosen Scott Self 1(2) Callum Crawford 2(14)

2008 Dispersal Draft (AZ) Player Chosen Andy Secore Rd(overall) 1(2) 2(15) Chris Seller

Darryl Gibson

## 2007 Entry Draft

2007 Entry Draft	
Rd(overall)	Player Chosen
2(15)	Steve Hutchins
3(34)	John Lintz
4(45)	Steve Conrad
4(48)	Dan Hartzell
5(62)	Calvin Craig
6(76)	Joran Coffey

#### 2007 Dispersal Draft Rd(overall) Player Chosen 2(20)

Chris Seller Chris McKay 3(29) 2006 Entry Draft

Rd(overall)	Player Chosen
3(28)	Kurtis Wagner
4(46)	Cory Melville
5(54)	Kris Hartzell

## 2005 Entry Draft

Rd(overall)	Player Chosen
2(14)	Mike McLellan
3(24)	Greg Whitenect
3(30)	Shane Pederson
4(35)	Brad Rennie
5(46)	Jon Maresse
6(57)	Kyle Dupont
6(60)	Aaron Davis

#### 2005 Expansion Draft Rd(overall) Plaver Chosen Rob Blasdell 2 Λ Kevin Howard 6 Sandy Chapman 8 Pat Campbell 10 Brad Dairon 12 14 Randy Daly Scott Campbell 16 Cory Bomberry 18 Jeff Spano

## 2005 Entry Draft

Rd(overall)	Player Chosen
1(1)	Rory Glaves
2(12)	Damien Davis

### From Whitby, ON Coquitlam, BC Clarington, ON St. Andrews College Coquitlam, BC Brampton, ON

From St. Catharines, ON Burnaby, BC St. Andrew's College

#### From Mercyhurst College

Edmonton, AB Victoria, BC Elmira College Edmonton, AB Peterborough, ON Coquitlam, BC

#### From San Jose Calgary Toronto Rochester San Jose Colorado Minnesota Arizona Philadelphia



# **SASKATCHEWAN RUSH** ALL-TIME COACHING HISTORY

		Re	gular Seas	son		Playoffs	
Season	Coach	Won	Lost	Win Pct.	Won	Lost	Win Pct.
2006	Day, Paul	1	15	.063	-	-	-
2007	Day, Paul	6	10	.375	-	-	-
2008	Day, Paul	0	5	.000	-	-	-
	Total	7	30	.189	0	0	.000
	Hamley, Bob	4	7	.364	-	-	-
2009	Hamley, Bob	5	11	.313	-	-	-
	Total	9	18	.333	0	0	.000
2010	Keenan, Derek	10	6	.625	1	1	.500
2011	Keenan, Derek	5	11	.313	-	-	-
2012	Keenan, Derek	6	10	.375	2	1	.667
2013	Keenan, Derek	9	7	.563	0	1	.000
2014	Keenan, Derek	16	2	.889	1	2	.333
2015	Keenan, Derek	13	3	.813	4	1	.800
2016	Keenan, Derek	13	5	.722	4	0	1.000
2017	Keenan, Derek	12	6	.667	2	2	.500
2018	Keenan, Derek	14	4	.778	3	1	.750
2019	Keenan, Derek	11	7	.611	0	1	.000
	Total	109	61	.641	17	10	.630
2015	McComb & Quinlan	0	2	.000	-	_	-
2010			2		0	0	000
	Total	0	Z	.000	0	0	.000
	Grand Total	125	111	.530	17	10	.630

# **SASKATCHEWAN RUSH** ALL-TIME SCHEDULE & RESULTS

2006 Seas	on	
Date 1/6/2006 1/13/2006 1/21/2006 2/3/2006 2/11/2006 3/3/2006 3/4/2006 3/10/2006 3/11/2006 3/17/2006 3/17/2006 3/12/2006 4/2/2006 4/14/2006	Opponent vs. San Jose @ Calgary vs. Calgary @ Toronto vs. Minnesota vs. Toronto @ Calgary @ Colorado vs. Arizona @ Arizona @ Arizona @ San Jose vs. Calgary vs. Colorado vs. Portland @ Portland @ Portland	$\begin{array}{c} \textbf{Result} \\ L 9-10 \\ L 9-11 \\ L 9-12 \\ L 8-14 \\ L 6-7 \\ L 11-13 \\ W 12-11 \\ L 10-15 \\ L 11-15 \\ L 9-13 \\ L 11-15 \\ L 9-16 \\ L 7-13 \\ L 11-15 \\ L 10-14 \\ L 7-11 \end{array}$
2007 Seas	on	
Date 1/6/2007 1/13/2007 1/13/2007 2/3/2007 2/10/2007 2/18/2007 3/25/2007 3/25/2007 3/25/2007 3/25/2007 4/1/2007 4/13/2007 4/14/2007	Opponent vs. Philadelphia vs. Calgary vs. Colorado @ Colorado vs. Arizona @ Arizona vs. Portland vs. San Jose vs. Toronto @ San Jose @ NY Titans @ Chicago @ Calgary @ San Jose @ Portland vs. Calgary	Result W 13-12 L 12-13 L 9-16 L 7-16 W 11-9 L 11-12 W 9-8 L 9-11 W 12-9 L 7-14 L 10-11 W 8-6 W 13-12 L 8-9 L 10-14 L 11-17
2008 Seas Date 1/12/2008 1/19/2008 2/2/2008 2/17/2008 2/17/2008 3/11/2008 3/21/2008 3/21/2008 4/5/2008 4/12/2008 4/12/2008 4/13/2008 4/19/2008 4/19/2008	on Opponent @ Colorado vs. Toronto @ Chicago vs. Portland @ Portland vs. San Jose @ Portland vs. Rochester @ Toronto vs. San Jose vs. Calgary @ Calgary @ San Jose @ Colorado vs. Colorado vs. Calgary	Result L 11-14 L 9-14 L 11-17 L 10-11 L 8-14 L 8-11 W 9-7 W 10-9 L 9-14 W 12-5 W 11-9 L 7-18 L 6-14 L 4-15 L 8-13 L 8-12

2009 Seas	on	
2009 Seas Date 1/10/2009 1/16/2009 1/23/2009 1/24/2009 1/29/2009 2/27/2009 2/27/2009 2/27/2009 3/13/2009 3/13/2009 3/28/2009 4/3/2009 4/3/2009 4/11/2009 4/17/2009	Opponent @ Calgary vs. Portland @ Portland @ Colorado vs. Buffalo @ San Jose @ Toronto vs. Colorado vs. Colorado vs. Calgary @ San Jose vs. Toronto vs. Portland @ Minnesota vs. Calgary @ Colorado	Result L 9-10 W 11-10 L 10-15 W 11-9 L 8-13 L 6-16 L 9-16 W 10-9 L 9-14 L 10-22 L 10-11 W 16-12 W 11-10 L 7-9 L 13-14 L 9-10
2010 Seas	on	
Date 1/15/2010 1/16/2010 1/23/2010 2/5/2010 2/12/2010 2/27/2010 3/13/2010 3/20/2010 3/27/2010 4/2/2010 4/3/2010 4/3/2010 4/16/2010 4/17/2010 5/8/2010	Opponent @ Washington Stealth @ Colorado vs. Buffalo vs. Calgary @ Calgary @ Toronto vs. Toronto @ Rochester @ Colorado vs. Boston vs. Minnesota vs. Washington Stealth @ Minnesota vs. Colorado vs. Calgary @ Washington Stealth @ Calgary @ Washington Stealth	$\begin{array}{c} \textbf{Result} \\ L7-15 \\ W14-13 \\ W11-7 \\ W14-11 \\ L8-13 \\ L7-16 \\ W14-13 \\ W12-11 \\ W13-9 \\ L5-12 \\ W16-14 \\ W14-13 \\ W10-14 \\ L10-14 \\ L10-14 \\ L14-15 \\ W14-13 \\ W11-7^* \\ L11-12^* \end{array}$
2011 Sease Date 1/8/2011 1/15/2011 1/22/2011 1/29/2011 2/11/2011 2/12/2011 2/20/2011 3/19/2011 3/19/2011 3/25/2011 4/1/2011 4/2/2011 4/16/2011	Deponent @ Toronto @ Boston @ Minnesota vs. Calgary @ Calgary @ Calgary ws. Washington Stealth @ Washington Stealth @ Washington Stealth @ Calgary vs. Washington Stealth @ Calgary vs. Minnesota vs. Colorado @ Colorado vs. Colorado vs. Toronto	Result L 7-13 L 7-10 L 8-9 L 11-15 L 11-12 W 14-12 W 14-12 U 9-13 L 10-18 L 14-19 W 14-13 W 14-10 L 6-7 L 6-13 W 18-14

	•	
2012 Sease Date 1/20/2012 2/4/2012 2/4/2012 2/10/2012 2/18/2012 2/24/2012 3/10/2012 3/10/2012 3/10/2012 3/17/2012 3/17/2012 4/7/2012 4/20/2012 4/20/2012 4/20/2012 5/12/2012 5/12/2012 5/19/2012	Opponent vs. Colorado @ Washington Stealth @ Colorado @ Minnesota @ Calgary ws. Philadelphia vs. Calgary @ Philadelphia vs. Washington Stealth vs. Minnesota @ Toronto vs. Buffalo @ Colorado vs. Calgary vs. Toronto @ Calgary @ Minnesota @ Rochester	$\begin{array}{l} \textbf{Result} \\ L 12-13 \\ W 16-5 \\ L 7-11 \\ L 9-10 \\ L 8-12 \\ W 12-10 \\ L 10-13 \\ L 9-16 \\ L 15-16 \\ W 10-9 \\ W 9-8 \\ L 8-12 \\ W 11-8 \\ W 14-11 \\ L 6-9 \\ L 11-12 \\ W 19-11* \\ W 15-3* \\ L 6-9* \\ \end{array}$
2013 Sease Date 1/13/2013 1/20/2013 2/2/2013 2/2/2013 2/15/2013 2/15/2013 2/16/2013 2/22/2013 3/2/2013 3/2/2013 3/23/2013 3/23/2013 4/6/2013 4/14/2013 4/20/2013 4/27/2013	Deponent vs. Toronto @ Washington Stealth vs. Washington Stealth vs. Calgary @ Calgary ws. Washington Stealth @ Colorado vs. Minnesota @ Minnesota @ Calgary @ Rochester @ Buffalo @ Toronto vs. Colorado vs. Rochester vs. Calgary @ Washington Stealth	Result L 9-10 W 18-10 L 10-12 L 15-18 L 8-9 W 15-10 W 14-7 L 8-13 W 14-9 W 14-7 W 14-7 W 14-7 W 11-9 W 14-7 W 14-7 W 14-7 U 17-12 L 7-9 W 14-10 L 11-12 L 11-12*
2014 Sease Date 12/28/2013 1/11/2014 1/17/2014 2/1/2014 2/1/2014 2/15/2014 2/28/2014 3/8/2014 3/21/2014 3/21/2014 3/21/2014 4/12/2014 4/12/2014 4/12/2014 4/12/2014 4/12/2014 5/10/2014 5/16/2014	Opponent	Result W 17-6 W 15-8 W 9-8 W 8-7 W 8-6 W 14-9 W 14-9 W 15-7 W 14-5 W 15-7 W 14-5 W 15-11 L 3-10 W 15-11 L 3-14 W 10-5 L 11-12* W 15-13* L 1-2*m

# **SASKATCHEWAN RUSH** ALL-TIME SCHEDULE & RESULTS

2015 Seas	on	
Date	Opponent	Result
1/3/2015	@ Buffalo	L 8-9
1/10/2015	vs. Minnesota	L 10-14
1/24/2015	@ Calgary	W 16-8
1/30/2015	vs. NE Black Wolves	W 18-9
2/13/2015	@ Colorado	W 11-7
2/15/2015	vs. Colorado	W 13-7
2/27/2015	vs. Toronto	L 15-16
3/8/2015	vs. Calgary	L 11-12
3/14/2015	vs. Vancouver Stealth	W 19-7
3/21/2015	@ Toronto	W 11-9
3/28/2015	@ Rochester	W 16-3
4/3/2015	vs. Vancouver Stealth	W 15-14
4/4/2015	@ Vancouver Stealth	W 17-10
4/10/2015	@ Calgary	L 8-9
4/11/2015	vs. Calgary	W 11-9
4/18/2015	vs. Colorado	W 13-12
4/25/2015	@ Minnesota	W 16-12
5/2/2015	@ Colorado	W 13-10
5/15/2015	vs. Calgary	W 10-8*
5/23/2015	@ Calgary	L 9-12*
5/23/2015	@ Calgary	W 4-1*m
5/30/2015	@ Toronto	W 15-9*\$
6/5/2015	vs. Toronto	W 11-10*\$
2016 Seas	on	
2016 Seas Date		Result
	Opponent	Result W 10-8
Date		
<b>Date</b> 1/2/2016	Opponent @ Calgary	W 10-8 L 11-13
<b>Date</b> 1/2/2016 1/15/2016	Opponent @ Calgary vs. Vancouver Stealth vs. Colorado	W 10-8 L 11-13 W 12-10
Date 1/2/2016 1/15/2016 1/29/2016	Opponent @ Calgary vs. Vancouver Stealth vs. Colorado vs. Calgary	W 10-8 L 11-13
Date 1/2/2016 1/15/2016 1/29/2016 2/5/2016	Opponent @ Calgary vs. Vancouver Stealth vs. Colorado	W 10-8 L 11-13 W 12-10 W 19-12
Date 1/2/2016 1/15/2016 1/29/2016 2/5/2016 2/11/2016 2/19/2016	Opponent @ Calgary vs. Vancouver Stealth vs. Colorado vs. Calgary @ Colorado vs. Rochester	W 10-8 L 11-13 W 12-10 W 19-12 L 7-9 W 11-8
Date 1/2/2016 1/15/2016 2/5/2016 2/11/2016 2/19/2016 2/26/2016	Opponent @ Calgary vs. Vancouver Stealth vs. Colorado vs. Calgary @ Colorado vs. Rochester vs. Buffalo	W 10-8 L 11-13 W 12-10 W 19-12 L 7-9
Date 1/2/2016 1/15/2016 1/29/2016 2/5/2016 2/11/2016 2/19/2016	Opponent @ Calgary vs. Vancouver Stealth vs. Colorado vs. Calgary @ Colorado vs. Rochester vs. Buffalo @ Calgary	W 10-8 L 11-13 W 12-10 W 19-12 L 7-9 W 11-8 L 18-19
Date 1/2/2016 1/15/2016 1/29/2016 2/5/2016 2/11/2016 2/19/2016 2/26/2016 2/28/2016	Opponent @ Calgary vs. Vancouver Stealth vs. Colorado vs. Calgary @ Colorado vs. Rochester vs. Buffalo @ Calgary vs. Georgia	W 10-8 L 11-13 W 12-10 W 19-12 L 7-9 W 11-8 L 18-19 W 12-11 W 14-8
Date 1/2/2016 1/15/2016 1/29/2016 2/5/2016 2/11/2016 2/19/2016 2/26/2016 2/28/2016 3/12/2016	Opponent @ Calgary vs. Vancouver Stealth vs. Colorado vs. Calgary @ Colorado vs. Rochester vs. Buffalo @ Calgary vs. Georgia @ Vancouver Stealth	W 10-8 L 11-13 W 12-10 W 19-12 L 7-9 W 11-8 L 18-19 W 12-11
Date 1/2/2016 1/15/2016 1/29/2016 2/5/2016 2/11/2016 2/19/2016 2/26/2016 2/28/2016 3/12/2016 3/19/2016	Opponent @ Calgary vs. Vancouver Stealth vs. Colorado vs. Calgary @ Colorado vs. Rochester vs. Buffalo @ Calgary vs. Georgia @ Vancouver Stealth @ Toronto	W 10-8 L 11-13 W 12-10 W 19-12 L 7-9 W 11-8 L 18-19 W 12-11 W 14-8 W 24-16
Date 1/2/2016 1/15/2016 2/5/2016 2/11/2016 2/11/2016 2/26/2016 2/28/2016 3/12/2016 3/12/2016 3/25/2016	Opponent @ Calgary vs. Vancouver Stealth vs. Colorado vs. Calgary @ Colorado vs. Rochester vs. Buffalo @ Calgary vs. Georgia @ Vancouver Stealth @ Toronto vs. Toronto	W 10-8 L 11-13 W 12-10 W 19-12 L 7-9 W 11-8 L 18-19 W 12-11 W 14-8 W 24-16 W 11-9
Date 1/2/2016 1/15/2016 2/5/2016 2/11/2016 2/19/2016 2/26/2016 2/28/2016 3/12/2016 3/12/2016 3/25/2016 3/26/2016	Opponent @ Calgary vs. Vancouver Stealth vs. Colorado vs. Calgary @ Colorado vs. Rochester vs. Buffalo @ Calgary vs. Georgia @ Vancouver Stealth @ Toronto vs. Toronto vs. Calgary	W 10-8 L 11-13 W 12-10 W 19-12 L 7-9 W 11-8 L 18-19 W 12-11 W 14-8 W 24-16 W 11-9 W 13-8
Date 1/2/2016 1/15/2016 2/5/2016 2/11/2016 2/19/2016 2/26/2016 2/28/2016 3/12/2016 3/12/2016 3/25/2016 3/26/2016 4/2/2016	Opponent @ Calgary vs. Vancouver Stealth vs. Colorado vs. Calgary @ Colorado vs. Rochester vs. Buffalo @ Calgary vs. Georgia @ Vancouver Stealth @ Toronto vs. Toronto	W 10-8 L 11-13 W 12-10 W 19-12 L 7-9 W 11-8 L 18-19 W 12-11 W 12-11 W 14-8 W 24-16 W 11-9 W 13-8 W 11-9 L 13-14
Date 1/2/2016 1/15/2016 2/5/2016 2/1/2016 2/19/2016 2/26/2016 3/12/2016 3/12/2016 3/25/2016 3/25/2016 4/2/2016 4/2/2016	Opponent @ Calgary vs. Vancouver Stealth vs. Colorado vs. Calgary @ Colorado vs. Rochester vs. Buffalo @ Calgary vs. Georgia @ Vancouver Stealth @ Toronto vs. Toronto vs. Calgary @ NE Black Wolves	W 10-8 L 11-13 W 12-10 W 19-12 L 7-9 W 11-8 L 18-19 W 12-11 W 14-8 W 24-16 W 11-9 W 13-8 W 11-9
Date 1/2/2016 1/15/2016 2/5/2016 2/11/2016 2/14/2016 2/26/2016 3/12/2016 3/12/2016 3/25/2016 3/26/2016 4/2/2016 4/2/2016 4/8/2016	Opponent @ Calgary vs. Vancouver Stealth vs. Colorado vs. Calgary @ Colorado vs. Rochester vs. Buffalo @ Calgary ws. Georgia @ Vancouver Stealth @ Toronto vs. Toronto vs. Calgary @ AE Black Wolves @ Colorado vs. Colorado	W 10-8 L 11-13 W 12-10 W 19-12 L 7-9 W 11-8 L 18-19 W 12-11 W 12-11 W 14-8 W 24-16 W 11-9 W 13-8 W 11-9 L 13-14 W 11-5
Date 1/2/2016 1/15/2016 2/5/2016 2/11/2016 2/19/2016 2/26/2016 3/12/2016 3/12/2016 3/25/2016 3/25/2016 4/2/2016 4/8/2016 4/15/2016 4/16/2016	Opponent @ Calgary vs. Vancouver Stealth vs. Colorado vs. Calgary @ Colorado vs. Rochester vs. Buffalo @ Calgary vs. Georgia @ Vancouver Stealth @ Toronto vs. Calgary ws. Calgary @ NE Black Wolves @ Colorado	W 10-8 L 11-13 W 12-10 W 19-12 L 7-9 W 11-8 L 18-19 W 12-11 W 12-11 W 14-8 W 24-16 W 11-9 W 13-8 W 11-9 L 13-14 W 11-5 W 11-8
Date 1/2/2016 1/15/2016 2/5/2016 2/11/2016 2/19/2016 2/26/2016 2/28/2016 3/12/2016 3/25/2016 3/25/2016 4/2/2016 4/8/2016 4/15/2016 4/16/2016 4/23/2016	Opponent @ Calgary vs. Vancouver Stealth vs. Colorado vs. Calgary @ Colorado vs. Rochester vs. Buffalo @ Calgary vs. Georgia @ Vancouver Stealth @ Toronto vs. Calgary @ NE Black Wolves @ Colorado vs. Colorado @ Vancouver Stealth	W 10-8 L 11-13 W 12-10 W 19-12 L 7-9 W 11-8 L 18-19 W 12-11 W 12-11 W 14-8 W 24-16 W 11-9 W 13-8 W 11-9 L 13-14 W 11-5 W 11-8 L 12-14
Date 1/2/2016 1/15/2016 2/5/2016 2/11/2016 2/19/2016 2/26/2016 2/28/2016 3/12/2016 3/25/2016 3/25/2016 4/2/2016 4/8/2016 4/15/2016 4/15/2016 4/23/2016 4/30/2016	Opponent @ Calgary vs. Vancouver Stealth vs. Colorado vs. Calgary @ Colorado vs. Rochester vs. Buffalo @ Calgary @ Vancouver Stealth @ Toronto vs. Calgary @ NE Black Wolves @ Colorado vs. Colorado @ Vancouver Stealth @ Tonoto	W 10-8 L 11-13 W 12-10 W 19-12 L 7-9 W 11-8 L 18-19 W 12-11 W 14-8 W 24-16 W 11-9 W 13-8 W 11-9 L 13-14 W 11-5 W 11-8 L 12-14 W 13-9
Date 1/2/2016 1/15/2016 2/5/2016 2/19/2016 2/19/2016 2/26/2016 2/28/2016 3/12/2016 3/12/2016 3/25/2016 4/2/2016 4/2/2016 4/15/2016 4/15/2016 4/23/2016 4/23/2016 4/30/2016 5/14/2016	Opponent @ Calgary vs. Vancouver Stealth vs. Colorado vs. Calgary @ Colorado vs. Rochester vs. Buffalo @ Calgary vs. Georgia @ Vancouver Stealth @ Toronto vs. Calgary @ NE Black Wolves @ Colorado vs. Colorado @ Vancouver Stealth @ Rochester @ Calgary	W 10-8 L 11-13 W 12-10 W 19-12 L 7-9 W 11-8 L 18-19 W 12-11 W 14-8 W 24-16 W 11-9 W 13-8 W 11-9 L 13-14 W 11-5 W 11-8 L 12-14 W 13-9 W 16-10*
Date 1/2/2016 1/15/2016 2/5/2016 2/19/2016 2/19/2016 2/26/2016 2/28/2016 3/12/2016 3/12/2016 3/25/2016 4/2/2016 4/15/2016 4/15/2016 4/15/2016 4/12/2016 4/30/2016 5/14/2016 5/14/2016	Opponent @ Calgary vs. Vancouver Stealth vs. Colorado vs. Calgary @ Colorado vs. Rochester vs. Buffalo @ Calgary vs. Georgia @ Vancouver Stealth @ Toronto vs. Calgary @ NE Black Wolves @ Colorado ws. Colorado @ Vancouver Stealth @ Rochester @ Calgary vs. Calgary vs. Calgary vs. Calgary	W 10-8 L 11-13 W 12-10 W 19-12 L 7-9 W 11-8 L 18-19 W 12-11 W 12-11 W 14-8 W 24-16 W 11-9 W 13-8 W 11-9 L 13-14 W 11-5 W 11-8 L 12-14 W 13-9 W 16-10* W 12-9*

2018 Seaso		
Date	Opponent	Result
12/16/17	@ Toronto	W 17-9
12/23/17	vs. NE Black Wolves	W 24-11
1/6/18	@ Georgia	W 13-9
1/13/18	@ Colorado	W 17-12
1/19/18	vs. Buffalo	L 15-16
1/27/18	@ Calgary	W 13-12
2/2/18	@ Colorado	W 13-10
2/3/18	vs. Vancouver Stealth	W 11-9
2/10/18	@ Vancouver Stealth	W 16-9
2/17/18	@ Rochester	L 11-16
2/24/18	vs. Calgary	W 10-6
3/3/18	vs. Vancouver Stealth	W 16-10
3/16/18	@ Buffalo	W 16-10
3/24/18	vs. Rochester	L 10-13
4/7/18	vs. Colorado	W 11-8
4/13/18	@ Vancouver Stealth	W 20-10
4/14/18	vs. Georgia	L 10-16
4/28/18	vs. Calgary	W 11-10
5/13/18	vs. Calgary	W 15-13*
5/26/18	vs. Rochester	W 16-9*\$
6/2/18	@ Rochester	L 8-13*\$
6/9/18	vs. Rochester	W 15-10*\$
2019 Seaso		
Date	Opponent Result	
12/28/2018	@ NE Black Wolves	L 11-12
1/5/2019	vs. San Diego	W 16-12
1/12/2019	@ Vancouver Warriors	W 14-10
1/19/2019	vs. Rocheseter	W 12-7
1/27/2019	@ Georgia L 10-13	
2/1/2019	@ Toronto L 13-16	
2/9/2019	vs. Calgary L 12-17	
2/16/2019	@ Vancouver Warriors	W 15-13
2/22/2019	vs. Colorado	W 9-7
3/2/2019	vs. Calgary W 15-9	
3/16/2019	vs. Buffalo L 11-12	
3/22/2019	@ San Diego	L 12-13
	0 0	W 12-13
3/30/2019	vs. Vancouver Warriors	VV 12-9
4/6/2019	@ Colorado W 9-7	
4/12/2019	@ San Diego	W 14-8
4/13/2019	vs. Philadelphia	W 16-11
4/20/2019	@ Calgary L 8-18	
4/27/2019	vs. Colorado	W 13-8
5/3/2019	vs. Colorado	L 10-11*

2018 Season			
Date	Opponent	Result	
12/16/17	@ Toronto	W 17-9	
12/23/17	vs. NE Black Wolves	W 24-11	
1/6/18	@ Georgia	W 13-9	
1/13/18	@ Colorado	W 17-12	
1/19/18	vs. Buffalo	L 15-16	
1/27/18	@ Calgary	W 13-12	
2/2/18	@ Colorado	W 13-12	
2/3/18	vs. Vancouver Stealth	W 11-9	
2/10/18	@ Vancouver Stealth	W 16-9	
	•	L 11-16	
2/17/18	@ Rochester		
2/24/18	vs. Calgary	W 10-6	
3/3/18	vs. Vancouver Stealth	W 16-10	
3/16/18	@ Buffalo	W 16-10	
3/24/18	vs. Rochester	L 10-13	
4/7/18	vs. Colorado	W 11-8	
4/13/18	@ Vancouver Stealth	W 20-10	
4/14/18	vs. Georgia	L 10-16	
4/28/18	vs. Calgary	W 11-10	
5/13/18	vs. Calgary	W 15-13*	
5/26/18	vs. Rochester	W 16-9*\$	
6/2/18	@ Rochester	L 8-13*\$	
6/9/18	vs. Rochester	W 15-10*\$	
2019 Seaso	on		
Date	Opponent	Result	
12/28/2018	@ NE Black Wolves	L 11-12	
1/5/2019	vs. San Diego	W 16-12	
1/12/2019	@ Vancouver Warriors	W 14-10	
1/19/2019	vs. Rocheseter	W 12-7	
1/27/2019	@ Georgia	L 10-13	
2/1/2019	@ Toronto	L 13-16	
2/9/2019	vs. Calgary	L 12-17	
2/16/2019	@ Vancouver Warriors	W 15-13	
2/22/2019	vs. Colorado	W 9-7	
3/2/2019	vs. Calgary	W 15-9	
3/16/2019	vs. Buffalo	L 11-12	
3/22/2019	@ San Diego	L 12-13	
3/30/2019	vs. Vancouver Warriors	W 12-9	
4/6/2019	@ Colorado	W 12-9 W 9-7	
4/0/2019		W 14-8	
	@ San Diego		
4/13/2019	vs. Philadelphia	W 16-11	
4/20/2019	@ Calgary	L 8-18	
4/27/2019	vs. Colorado	W 13-8	
5/3/2019	vs. Colorado	L 10-11*	



# **TORONTO ROCK TEAM INFORMATION**



**JAMIE DAWICK** Owner/President/GM



MATT SAWYER Head Coach



**MIKE HANCOCK** Communications

President, Owner & General Manager:	Jamie Dawick
Assistant General Manager:	Bruce Codd
Head Coach:	Matt Sawyer
Assistant Coaches:	Bruce Codd, Blaine Manning
Director of Business Operations:	Terri Giberson
Director of Communications and Lacrosse Operations:	Mike Hancock
Phone:	
Email:	mhancock@torontorock.com
Athletic Therapist:	Dave Murray
Broadcast Partners:	Rogers

# **TEAM INFORMATION**

Home Arena/Seating Capacity:	Scotiabank Arena/18,800
NLL Team Established:	1998 (as Ontario Raiders)
Colors:	Blue, Red, White

HOME DATE AWAY TIME ET New 12/7/19 7:00PM England Toronto 12/14/19 Toronto San Diego 10:00PM 12/28/19 Toronto Rochester 7:00PM 1/11/20 Rochester Toronto 7:00PM 1/18/20 Toronto Buffalo 7:00PM 1/31/20 Halifax Toronto 7:00PM 2/9/20 Buffalo Toronto 3:00PM 2/15/20 Vancouver Toronto 7:00PM Halifax 2/21/20 Toronto 6:00PM 2/29/20 Toronto Saskatchewan 8:30PM 3/8/20 Calgary Toronto 3:00PM 3/13/20 Buffalo Toronto 7:30PM 3/27/20 Colorado Toronto 7:30PM 4/4/20 Toronto Philadelphia 7:00PM 4/5/20 Toronto New York 3:00PM 4/11/20 7:00PM Toronto Georgia 4/17/20 Rochester Toronto 7:30PM 4/25/20 Toronto Halifax 6:00PM

2019-20 Schedule

	2019 Season	
Date	Opponent	Result
12/21/2018	@ Buffalo	W 17-12
12/28/2018	vs. Georgia	L 11-12
1/4/2019	vs. Philadelphia	W 11-10
1/12/2019	@ Colorado	W 11-10
1/18/2019	vs. Georgia	W 14-9
1/26/2019	@ Philadelphia	W 13-12
2/1/2019	vs. Saskatchewan	W 16-13
2/15/2019	vs. San Diego	W 12-11
2/24/2019	@ NE Black Wolves	L 11-13
3/9/2019	@ Calgary	L 9-15
3/16/2019	vs. Rochester	W 15-13
3/22/2019	@ Georgia	L 5-14
3/23/2019	@ Buffalo	L 6-8
3/30/2019	vs. Philadelphia	W 12-11
4/5/2019	vs. Buffalo	W 12-11
4/6/2019	@ Rochester	L 10-12
4/12/2019	vs. NE Black Wolves	W 13-12
4/26/2019	@ Vancouver Warriors	W 15-9
5/6/2019	@ Georgia	W 16-14*
5/11/2019	@ Buffalo	L 8-12*

# **TORONTO ROCK** 2019 REGULAR SEASON STATISTICS

# RUNNERS

#	PLAYER	POS	GP	G	Α	PTS	PIM	PPG	PPA S	SHG S	SHA	GWG	LB	то	FT	S	SPCT	SOG	FO
26	Schreiber, Tom	F	18	29	65	94	2	7	17	2	1	0	61	40	5	245	.118	175	0-0
10	Hellyer, Rob	F	18	36	50	86	6	4	6	1	2	3	74	44	2	243	.148	166	0-0
16	Jones, Adam	F	12	25	31	56	2	6	11	1	1	3	63	17	4	141	.177	105	0-0
25	Craig, Dan	F	18	20	28	48	0	4	2	1	3	1	50	17	2	140	.143	89	0-0
18	Powless, Johnny	F	18	23	21	44	0	8	8	0	0	0	32	18	3	125	.184	87	0-0
6	McArdle, Kieran	F	17	12	28	40	22	0	0	1	1	1	45	28	5	115	.104	87	0-0
41	Lintner, Dan	F	18	20	17	37	4	3	2	2	0	2	60	22	8	114	.175	88	0-0
23	Rogers, Challen	D	18	16	15	31	13	3	3	3	2	0	114	15	19	77	.208	51	0-0
20	Kri, Brad	D	18	0	14	14	18	0	0	0	2	0	133	12	31	18	.000	12	25-46
91	Hostrawser, Billy	D	17	5	8	13	28	1	0	0	3	0	112	6	17	14	.357	10	0-0
66	Rose, Nick	G	18	0	12	12	0	0	0	0	1	0	17	0	0	1	.000	0	0-0
61	Slade, Brandon	D	18	11	0	11	2	0	0	0	0	2	68	10	10	33	.333	29	0-0
93	Harris, Latrell	D	18	3	7	10	2	0	0	0	1	0	114	13	22	17	.176	12	2-4
45	Edwards, Damon	D	17	4	3	7	24	0	0	1	0	0	46	5	11	25	.160	18	0-0
3	Sorensen, Brock	D	13	4	2	6	12	0	0	0	0	0	63	6	10	17	.235	13	1-1
8	Reid, Creighton	D	18	3	3	6	4	0	0	0	0	0	55	10	18	10	.300	9	0-0
75	Thorimbert, Jay	D	16	1	4	5	0	0	0	0	0	0	105	12	4	12	.083	7	203-422
71	Burns, Sheldon	D	11	0	4	4	6	0	0	0	0	0	44	5	4	12	.000	10	0-0
15	Tulett, Alec	D	9	0	2	2	2	0	0	0	0	0	26	0	4	2	.000	2	0-1
	X Dominey, Scott	D	1	1	0	1	0	0	0	0	0	0	1	0	0	1	1.000	1	0-0
47	Jay, Adam	D	8	0	1	1	4	0	0	0	0	0	14	2	2	1	.000	1	0-0
	X Magnuson, Jordan	D	3	0	1	1	4	0	0	0	0	0	7	1	1	0	.000	0	5-19
22	Caputo, Phil	F	2	0	0	0	22	0	0	0	0	0	3	0	0	3	.000	2	0-0
	TOTALS:	-	18	213	316	529	189	36	49	12	17	12	1307	283	182	1366	.156	974	236-493

# GOALTENDERS

#	GOALTENDER	GP	MIN	W	L	GA	GAA	SV	SV%
1	Hutchcraft, Riley	18	56:55	0	0	5	5.27	31	.861
66	Rose, Nick	18	1028:03	12	6	201	11.73	675	.771
	TOTALS:	18	-	12	6	207	11.50	706	.773

# **TORONTO ROCK** 2019 PLAYOFF STATISTICS

# RUNNERS

#	PLAYER	POS	GP	G	Α	PTS	PIM	PPG F	PPA S	HGS	6HA	GWG	LB	то	FT	S	SPCT	SOG	FO
16	Jones, Adam	F	2	7	9	16	2	2	2	0	0	0	5	2	1	26	.269	17	0-0
26	Schreiber, Tom	F	2	4	6	10	0	0	2	0	0	1	6	4	0	22	.182	15	0-0
10	Hellyer, Rob	F	2	2	7	9	0	0	0	0	0	0	8	1	0	26	.077	19	0-0
6	McArdle, Kieran	F	2	3	3	6	2	0	0	1	0	0	4	1	0	11	.273	7	0-0
25	Craig, Dan	F	2	2	4	6	0	0	0	0	1	0	7	4	0	16	.125	13	0-0
23	Rogers, Challen	D	2	2	2	4	0	2	2	0	0	0	12	4	2	12	.167	8	1-1
3	Sorensen, Brock	D	2	2	1	3	0	0	0	0	0	0	12	2	4	5	.400	4	0-0
20	Kri, Brad	D	2	0	3	3	2	0	0	0	1	0	16	2	2	0	.000	0	16-44
61	Slade, Brandon	D	2	1	1	2	2	0	0	0	0	0	11	1	1	3	.333	3	0-0
18	Powless, Johnny	F	2	1	0	1	2	0	0	0	0	0	0	0	0	7	.143	7	0-0
41	Lintner, Dan	F	2	0	1	1	0	0	0	0	0	0	1	3	1	6	.000	3	0-0
45	Edwards, Damon	D	2	0	1	1	2	0	0	0	0	0	4	1	0	3	.000	2	0-1
47	Jay, Adam	D	2	0	1	1	0	0	0	0	0	0	2	0	0	1	.000	0	0-0
93	Harris, Latrell	D	2	0	1	1	0	0	0	0	0	0	5	0	6	1	.000	0	3-12
15	Tulett, Alec	D	2	0	0	0	2	0	0	0	0	0	10	1	0	0	.000	0	0-0
66	Rose, Nick	G	2	0	0	0	0	0	0	0	0	0	5	0	0	0	.000	0	0-0
71	Burns, Sheldon	D	2	0	0	0	0	0	0	0	0	0	6	0	0	2	.000	1	0-0
91	Hostrawser, Billy	D	2	0	0	0	0	0	0	0	0	0	11	1	3	0	.000	0	0-0
8	Reid, Creighton	D	0	0	0	0	0	0	0	0	0	0	0	0	0	0	.000	0	0-0
22	Caputo, Phil	F	0	0	0	0	0	0	0	0	0	0	0	0	0	0	.000	0	0-0
75	Thorimbert, Jay	D	0	0	0	0	0	0	0	0	0	0	0	0	0	0	.000	0	0-0
	TOTALS:	-	2	24	40	64	14	4	6	1	2	1	125	27	20	141	.170	99	20-58

## GOALTENDERS

#	GOALTENDER	GP	MIN	W	L	GA	GAA	SV	SV%
1	Hutchcraft, Riley	2	0:00	0	0	0	.00	0	.000
66	Rose, Nick	2	119:59	1	1	25	12.50	80	.762
	TOTALS:	2	-	1	1	26	13.00	80	.755

# **TORONTO ROCK** REGULAR SEASON CAREER RECORDS

Games Played	GP	Assists	Α	Faceoff Wins	FOW	Penalty Minutes	PIM	Goalie Minutes	MIN
Colin Doyle	218	Colin Doyle	664	Patrick Merrill	813	Patrick Merrill	436	Bob Watson	10174
Bob Watson	208	Blaine Manning	526	Stephen Hoar	675	Dan Ladouceur	428	Nick Rose	6269
Sandy Chapman	194	Josh Sanderson	458	Brad Kri	512	Billy Hostrawser	315	Brandon Miller	1372
Blaine Manning	181	Jim Veltman	380	Steve Toll	317	Pat Coyle	305	Anthony Cosmo	1139
Rob Marshall	159	Stephan Leblanc	352	Ken Millin	306	Colin Doyle	267	Matt Roik	546
Kasey Beirnes	156	Garrett Billings	315	Rory Graham	302	Damon Edwards	193	Steve Dietrich	345
Jim Veltman	154	Rob Hellyer	305	Jay Thorimbert	203	Jim Veltman	170	Rob Blasdell	310
Patrick Merrill	150	Kasey Beirnes	179	Peter Lough	190	Glenn Clark	162	Pat Campbell	268
Dan Ladouceur	136	Tom Schreiber	165	Jordan Magnuson	178	Blaine Manning	156	Mike Poulin	249
Josh Sanderson	135	Aaron Wilson	144	Sandy Chapman	144	Rob Marshall	149	Phil Wetherup	118
						Brodie Merrill	149		
- ·	-								0
Goals	G	Points	PTS	Loose Balls	LB			Goalie Saves	Saves
Goals Colin Doyle	<b>G</b> 440	Points Colin Doyle	PTS 1104	Loose Balls Jim Veltman	LB 1958	Forced Turnovers	FT	Bob Watson	<b>Saves</b> 6316
	-					Forced Turnovers (Official Since 2011)	FT		
Colin Doyle	440	Colin Doyle	1104	Jim Veltman	1958		<b>FT</b> 106	Bob Watson	6316
Colin Doyle Blaine Manning	440 307	Colin Doyle Blaine Manning	1104 833	Jim Veltman Colin Doyle	1958 857	(Official Since 2011)		Bob Watson Nick Rose	6316 4051
Colin Doyle Blaine Manning Stephan Leblanc	440 307 249	Colin Doyle Blaine Manning Josh Sanderson	1104 833 675	Jim Veltman Colin Doyle Blaine Manning	1958 857 847	(Official Since 2011) Brodie Merrill	106	Bob Watson Nick Rose Brandon Miller	6316 4051 896
Colin Doyle Blaine Manning Stephan Leblanc Kasey Beirnes	440 307 249 245	Colin Doyle Blaine Manning Josh Sanderson Stephan Leblanc	1104 833 675 601	Jim Veltman Colin Doyle Blaine Manning Sandy Chapman	1958 857 847 783	(Official Since 2011) Brodie Merrill Sandy Chapman	106 94	Bob Watson Nick Rose Brandon Miller Anthony Cosmo	6316 4051 896 687
Colin Doyle Blaine Manning Stephan Leblanc Kasey Beirnes Josh Sanderson	440 307 249 245 217	Colin Doyle Blaine Manning Josh Sanderson Stephan Leblanc Rob Hellyer	1104 833 675 601 485	Jim Veltman Colin Doyle Blaine Manning Sandy Chapman Rob Marshall	1958 857 847 783 759	(Official Since 2011) Brodie Merrill Sandy Chapman Brad Kri	106 94 87	Bob Watson Nick Rose Brandon Miller Anthony Cosmo Matt Roik	6316 4051 896 687 300
Colin Doyle Blaine Manning Stephan Leblanc Kasey Beirnes Josh Sanderson Aaron Wilson	440 307 249 245 217 190	Colin Doyle Blaine Manning Josh Sanderson Stephan Leblanc Rob Hellyer Jim Veltman Garrett Billings	1104 833 675 601 485 482	Jim Veltman Colin Doyle Blaine Manning Sandy Chapman Rob Marshall Josh Sanderson	1958 857 847 783 759 666	(Official Since 2011) Brodie Merrill Sandy Chapman Brad Kri Latrell Harris	106 94 87 85	Bob Watson Nick Rose Brandon Miller Anthony Cosmo Matt Roik Steve Dietrich Rob Blasdell	6316 4051 896 687 300 206
Colin Doyle Blaine Manning Stephan Leblanc Kasey Beirnes Josh Sanderson Aaron Wilson Rob Hellyer	440 307 249 245 217 190 180	Colin Doyle Blaine Manning Josh Sanderson Stephan Leblanc Rob Hellyer Jim Veltman	1104 833 675 601 485 482 473	Jim Veltman Colin Doyle Blaine Manning Sandy Chapman Rob Marshall Josh Sanderson Stephan Leblanc	1958 857 847 783 759 666 648	(Official Since 2011) Brodie Merrill Sandy Chapman Brad Kri Latrell Harris Damon Edwards	106 94 87 85 76	Bob Watson Nick Rose Brandon Miller Anthony Cosmo Matt Roik Steve Dietrich	6316 4051 896 687 300 206 177
Colin Doyle Blaine Manning Stephan Leblanc Kasey Beirnes Josh Sanderson Aaron Wilson Rob Hellyer Garrett Billings Brett Hickey	440 307 249 245 217 190 180 158 137	Colin Doyle Blaine Manning Josh Sanderson Stephan Leblanc Rob Hellyer Jim Veltman Garrett Billings Kasey Beirnes	1104 833 675 601 485 482 473 424	Jim Veltman Colin Doyle Blaine Manning Sandy Chapman Rob Marshall Josh Sanderson Stephan Leblanc Jesse Gamble Brodie Merrill	1958 857 847 783 759 666 648 636	(Official Since 2011) Brodie Merrill Sandy Chapman Brad Kri Latrell Harris Damon Edwards Jesse Gamble	106 94 87 85 76 69	Bob Watson Nick Rose Brandon Miller Anthony Cosmo Matt Roik Steve Dietrich Rob Blasdell Pat Campbell	6316 4051 896 687 300 206 177 153
Colin Doyle Blaine Manning Stephan Leblanc Kasey Beirnes Josh Sanderson Aaron Wilson Rob Hellyer Garrett Billings	440 307 249 245 217 190 180 158	Colin Doyle Blaine Manning Josh Sanderson Stephan Leblanc Rob Hellyer Jim Veltman Garrett Billings Kasey Beirnes Aaron Wilson	1104 833 675 601 485 482 473 424 334	Jim Veltman Colin Doyle Blaine Manning Sandy Chapman Rob Marshall Josh Sanderson Stephan Leblanc Jesse Gamble	1958 857 847 783 759 666 648 636 629	(Official Since 2011) Brodie Merrill Sandy Chapman Brad Kri Latrell Harris Damon Edwards Jesse Gamble Billy Hostrawser	106 94 87 85 76 69 69	Bob Watson Nick Rose Brandon Miller Anthony Cosmo Matt Roik Steve Dietrich Rob Blasdell Pat Campbell	6316 4051 896 687 300 206 177 153

Goalle Wins	WI
Bob Watson	105
Nick Rose	60
Anthony Cosmo	13
Brandon Miller	12
Matt Roik	4
Rob Blasdell	4

Stephen Hoar

54

# TORONTO ROCK PLAYOFF CAREER RECORDS

FOW

LB

# Games Played

GP

G

Colin Doyle Sandy Chapman Bob Watson Patrick Merrill Blaine Manning Kasey Beirnes Stephan Leblanc Rob Marshall Jim Veltman Dan Ladouceur Jeff Gilbert Nick Rose

# Goals

Colin Doyle Kasey Beirnes Stephan Leblanc Blaine Manning Dan Stroup Josh Sanderson Garrett Billings Kim Squire Rob Hellyer Jim Veltman

Assists	
Colin Doyle	
Stephan Leblanc	
Blaine Manning	
Jim Veltman	
Garrett Billings	
Rob Hellyer	
Josh Sanderson	
Steve Toll	
Brett Hickey	
Kim Squire	
· ····· · · · · · · · · · · · · · · ·	
Points	
Colin Doyle	
0 0 m i 2 0 j i 0	
Stephan Leblanc	
Stephan Leblanc	
Blaine Manning	
Blaine Manning Jim Veltman	
Blaine Manning Jim Veltman Garrett Billings	
Blaine Manning Jim Veltman Garrett Billings Josh Sanderson	
Blaine Manning Jim Veltman Garrett Billings Josh Sanderson Kasey Beirnes	
Blaine Manning Jim Veltman Garrett Billings Josh Sanderson Kasey Beirnes Rob Hellyer	
Blaine Manning Jim Veltman Garrett Billings Josh Sanderson Kasey Beirnes Rob Hellyer Steve Toll	
Blaine Manning Jim Veltman Garrett Billings Josh Sanderson Kasey Beirnes Rob Hellyer	


Α

PTS

Faceoff Wins Patrick Merrill Stephen Hoar Brad Kri Rory Graham Ken Millin Steve Toll
Loose Balls Jim Veltman Colin Doyle Sandy Chapman Blaine Manning Glenn Clark Kasey Beirnes Pat Coyle Patrick Merrill Rob Marshall Steve Toll

Penalty Minutes	PIM
Pat Coyle	59
Patrick Merrill	29
Damon Edwards	27
Dan Ladouceur	19
Glenn Clark	19
Scott Evans	19
Colin Doyle	16
Stephen Hoar	15
Ian Rubel	14
Jim Veltman	14
Brett Hickey	14
Sandy Chapman	14
Forced Turnovers	FT
	FT
Forced Turnovers (Official Since 2011) Latrell Harris	<b>FT</b> 13
(Official Since 2011) Latrell Harris	
(Official Since 2011)	13 9
(Official Since 2011) Latrell Harris Sandy Chapman	13
(Official Since 2011) Latrell Harris Sandy Chapman Jesse Gamble	13 9 8 7
(Official Since 2011) Latrell Harris Sandy Chapman Jesse Gamble Damon Edwards Brad Kri	13 9 8 7 6
(Official Since 2011) Latrell Harris Sandy Chapman Jesse Gamble Damon Edwards Brad Kri Billy Hostrawser	13 9 8 7 6 6
(Official Since 2011) Latrell Harris Sandy Chapman Jesse Gamble Damon Edwards Brad Kri	13 9 8 7 6
(Official Since 2011) Latrell Harris Sandy Chapman Jesse Gamble Damon Edwards Brad Kri Billy Hostrawser Stephen Hoar	13 9 8 7 6 6 6 5
(Official Since 2011) Latrell Harris Sandy Chapman Jesse Gamble Damon Edwards Brad Kri Billy Hostrawser Stephen Hoar Bill Greer	13 9 8 7 6 6 6

Goalie Minutes	<b>MIN</b>
Bob Watson	1213
Brandon Miller	405
Nick Rose	370
<b>Goalie Saves</b>	<b>Saves</b>
Bob Watson	749
Brandon Miller	280
Nick Rose	225
<b>Goalie Wins</b>	<b>Wins</b>
Bob Watson	16
Brandon Miller	3
Nick Rose	2



# **TORONTO ROCK** SINGLE SEASON RECORDS

<b>Goals</b> Brett Hickey Colin Doyle Stephan Leblanc Rob Hellyer Brett Hickey Colin Doyle Colin Doyle Aaron Wilson Blaine Manning Colin Doyle Blaine Manning Aaron Wilson	<b>G</b> 50 47 45 45 45 43 42 41 40 39 39 39	Season 2015 2002 2014 2016 2017 2006 2005 2005 2005 2003 2003 2003 2005 2005	Penalty Minutes Billy Hostrawser Cam Woods Patrick Merrill Pat Coyle Pat Coyle Dan Ladouceur Brock Sorensen Dan Ladouceur Billy Hostrawser	<b>PIM</b> 90 85 78 73 65 60 60 60 55 55	Season 2015 2016 2008 2015 2001 2002 2001 2018 2002 2014
Assists Josh Sanderson Garrett Billings Josh Sanderson Garrett Billings Colin Doyle Josh Sanderson Garrett Billings Rob Hellyer Blaine Manning Tom Schreiber	A 83 82 71 70 69 69 69 68 66 65	Season 2015 2012 2005 2013 2005 2006 2014 2016 2005 2019	Faceoffs Won Jay Thorimbert Bradley Kri Stephen Hoar Patrick Merrill Brad Kri Peter Lough Rory Graham Stephen Hoar Patrick Merrill Rory Graham	FOW 203 196 185 179 172 160 158 146 145 144	Season 2019 2016 2009 2006 2018 2008 2000 2012 2005 1999
Points Garrett Billings Rob Hellyer Colin Doyle Blaine Manning Josh Sanderson Josh Sanderson Garrett Billings Garrett Billings Josh Sanderson Colin Doyle	Pts 114 113 111 105 102 102 101 100 98 96	Season 2012 2016 2005 2005 2005 2015 2014 2013 2006 2006	Forced Turnovers (Official since 2011 Latrell Harris Brodie Merrill Brad Kri Brodie Merrill Brad Kri Brodie Merrill Latrell Harris Stephen Hoar Phil Sanderson Latrell Harris		Season 2018 2015 2018 2016 2019 2017 2017 2017 2011 2011 2019
Loose Balls Jim Veltman Jim Veltman Jim Veltman Jim Veltman Brodie Merrill Jim Veltman Brodie Merrill Jim Veltman Jim Veltman	LB 226 207 203 194 193 180 179 171 166 164	Season 2006 2003 2002 1998 2005 2016 2004 2017 1999 2000	Saves Nick Rose Nick Rose Nick Rose Bob Watson Bob Watson Nick Rose Bob Watson Bob Watson Bob Watson Bob Watson Bob Watson	<b>Svs</b> 675 650 631 607 586 575 543 542 530 525 513	Season 2019 2018 2017 2013 2007 2006 2005 2014 2011 2009 2008

# **TORONTO ROCK** ALL-TIME RECORDS VS. OPPONENTS

				REGL		SEASC							Р	LAYO				
		ROA			HOM			OVER/			ROAL			НОМ			VER/	
D (( )	GP	W	L	GP	W	L	GP	W	L	GP	W	L	GP	W	L	GP	W	L
Buffalo	32 18	17 10	15 8	27 18	16 12	11 6	59 35	33 22	26 13	2	1	1	4	2	2	6	3	3
Calgary	10	10	0	10	12	0	55	22	15									
Colorado	11	3	8	10	5	5	21	8	13	-	-	-	3	3	0	3	3	0
(as Colorado)	6	2	4	5	1	4	11	3	8	-	-	-	1	1	0	1	1	0
(as Was. Power)	2	0	2	2	1	1	4	1	3	-	-	-	2	2	0	2	2	0
(as Pit. C.Fire)	1	1	0	1	1	0	2	2	0									
(as Baltimore)	2	0	2	2	2	0	4	2	2									
Georgia	13	6	7	13	6	7	26	12	14	2	1	1	2	0	2	4	1	3
(as Georgia)	5	1	4	5	1	4	10	2	8	2	1	1	1	0	1	3	1	2
(as Minnesota)	8	5	3	8	5	3	16	10	6	-	-	-	1	0	1	1	0	1
()																		
Halifax	29	8	21	29	18	11	58	26	32	4	1	3	7	6	1	11	7	4
(as Halifax)	00	•			40		-0	00	~~			•	-	0			-	
(as Rochester '95-'19)	29	8	21	29	18	11	58	26	32	4	1	3	7	6	1	11	7	4
NE Black Wolves	26	14	12	26	17	9	52	31	21	-	-	-	4	3	1	4	3	1
(as NE Black Wolves)	5	2	3	7	4	3	12	6	6	-	-	-	1	1	0	1	1	0
(as Philadelphia '87-'14)	21	12	9	19	13	6	40	25	15	-	-	-	3	2	1	3	2	1
Dhiladalahia	1	1	0	2	2	0	2	2	0									
Philadelphia San Diego	-	-	0	2 1	2 1	0	3 1	3 1	0 0									
oan Diego				1	1	0	I	'	0									
Saskatchewan	12	5	7	13	8	5	25	13	12									
(as Saskatchewan)	2	0	2	4	2	2	6	2	4									
(as Edmonton)	10	5	5	9	6	3	19	11	8	1	0	1	1	0	1	2	0	2
Vancouver	9	7	2	10	8	2	19	15	4	2	1	1	1	1	0	3	1	1
(as Van. Warriors)	1	1	0	-	-	-	1	1	0	2	1	'		1	0	0	1	'
(as Van. Stealth)	5	4	1	4	4	0	9	8	1									
(as Was.Stealth)	1	1	0	2	1	1	3	2	1	1	0	1	1	1	0	2	1	1
(as San Jose)	-	-	-	1	1	0	1	1	0									
(as Albany)	2	1	1	3	2	1	5	3	2	1	1	0	-	-	-	1	1	0
Anchaim	1	1	0				1	1	0									
Anaheim	I	I	0	-	-	-	I	I	0									
Arizona	1	1	0	3	2	1	4	3	1	-	-	-	1	1	0	1	1	0
(as Arizona)	-	-	-	2	1	1	2	1	1	-	-	-	1	1	0	1	1	0
(as Columbus)	1	1	0	1	1	0	2	2	0									
Boston	3	2	1	3	2	1	6	4	2									
Chicago	2	1	1	2	1	1	4	2	2									
Montreal	1	0	1	1	1	0	2	1	1									
NY Saints	3	2	1	5	5	0	8	7	1									
<b>.</b>			_			_					-	_						_
Orlando	3	1	2	4	1	3	7	2	5	1	1	0	-	-	-	1	1	0
(as Orlando)	1	0	1	1	0	1	2	0	2	1	1	0	-	-	-	1	1	0
(as NY Titans)	2	1	1	3	1	2	5	2	3									
Ottawa	6	6	0	6	6	0	12	12	0									
(as Ottawa)	3	3	0	3	3	0	6	6	0									
(as Syracuse)	3	3	0	3	3	0	6	6	0									
/																		
Vancouver Ravens	3	2	1	3	3	0	6	5	1									

# **TORONTO ROCK** ALL-TIME DRAFT HISTORY

From

From

From

From

Whitby, ON

Barrie, ON

Ottawa ON

From

Orangeville, ON

Owen Sound, ON

Six Nations ON

Kitchener, ON

Brampton, ON

Kitchener, ON

Orangeville, ON

Six Nations, ON

Brampton, ON

Spartan, ON

Spartan, ON

Whitby, ON

Orangeville, ON Elora, ON

Salisbury University

Six Nations, ON

Cornell University

Orangeville, ON

Adelphia University

Brock, ON Barrie, ON

Milton, ON

Barrie, ON

From

From

Orangeville, ON

University of Hartford

Robert Morris University

Notre Dame de Namur

Orangeville, ON

Hobart College

Roanoke College

Orangeville, ON Robert Morris University

Whitby, ON

Orangeville, ON Orillia, ON

Burlington, ON

University of Virginia

Ohio State University

Queens University

Orangeville, ON

Orangeville, ON

Orangeville, ON

#### 2019 Entry Draft

Player Chosen
Aaron Forster
Zach Manns
Jamison Dilks
Troy Holowchuk
Ryan Conrad
Jordan Caskenette

From

NJIT

From

From

Mimico

From

From

RIT

From

Whitby

Whitby

From

Hobart

Albany

Denver

From

Whitby, ON

Kitchner, ON

Orangeville, ON

Brampton, ON

Stony Brook University

Orangeville, ON Georgetown University

Whitby, ON

London, ON

Cornell University

Peterborough, ON

Peterborough, ON

Mars Hills College

Brampton, ON

Kitchener, ON

From

From Orangeville, ON

RIT

Hobart College

Orangeville, ON

Dowling College

Six Nations, ON Coquitlam, BC

Drexel University

Six Nations Jr A

Six Nations Jr A

Orangeville Jr A

University of Virginia

Peterborough Lakers University of Albany

Orangeville Northmen

Orangeville Northmen

Brown University

Six Nations Arrows

University of Denver

Penn State University

Stony Brook University

St. Catharines

Coguitlam Adanacs

University of Waterloo

Ohio State University

Halton Hills Jr. A

Peterborough Jr. A

Robert Morris University

Johns Hopkins University

Mercyhurst University

New Westminster, BC

Burlington Chiefs

Toronto Beaches

## 2018 Entry Draft

Rd(overall)	Player Chosen
2(24)	Brad Lyons
4(44)	AJ Kluck
5(57)	Scott Dominey
6(68)	Mitch Gustavsen

## 2017 Entry Draft

Rd(overall)	Player Chosen
2(18)	Zac Masson
3(30)	Riley Hutchcraft
4(35)	Alex Tulett
4(40)	Josh Jubenville
5(49)	Christian Burgdorf
6(57)	Dan Craig

## 2016 Entry Draft

Rd(overall)	Player Chosen
1(2)	Challen Rogers
2(12)	Latrell Harris
3(23)	Jordan Magnuson
5(42)	Jackson Hullbert
6(50)	Jamie McMahon

### 2015 Entry Draft

Rd(overall)	Player Chosen
2(10)	Turner Evans
2(17)	Luc Magnan
4(34)	Kyle Aquin
6(53)	Jamie Batten
6(54)	Tyler Roche

#### 2014 Entry Draft

Player Chosen
Brandon Benn
Jordan Robertson
Brady Heseltine
Darryl Robertson

### 2013 Entry Draft

Rd(overall)	Player Chosen
1(9)	Ethan O'Connor
2(16)	Mike Woods
3(25)	Keegan Bal
3(28)	Eric Law
4(35)	Emerson Clark
5(44)	Alex Lubczuk

## 2012 Entry Draft

Rd(overall)	Player Chosen
2(14)	Bradley Kri
2(20)	Mike Lum-Walker
3(25)	Kyle Pereira
3(27)	Kyle Belton
4(34)	Dustin Caravello
5(43)	Robert Koger
6(52)	Tyler Glebe

## 2011 Entry Draft

Rd(overall)	Player Chosen
2(17)	Jesse Gamble
3(26)	Pete Rennie
4(35)	Eric Bissell
5(44)	Kyle Davis
6(50)	Phil Rawn
6(53)	Mark Burnett

## 2011 Dispersal Draft

Rd(overall) Player Chosen 2(18) 3 Jon Durno Pass

### 2010 Entry Draft

Rd(overall)	Player Chosen
2(14)	Glen Bryan
2(16)	Sean Robinson
3(30)	Rob Hellyer
4(34)	Kyle O'Brien
4(40)	Michael McNamara
5(50)	Ryan Dilks
6(59)	Sean Gillies

# NATIONAL LACROSSE LEAGUE

## 2010 Dispersal Draft

1(9)

1(6)

1(7)

1(11)

3(31)

5(43)

6(53)

Player Chosen Mike McLellan Rd(overall) 2(19) Mat MacLeod 3(29) Pass

#### 2009 Entry Draft Rd(ov

erall)	Player Chosen
	Garrett Billings
	Joel Dalgarno
	Stephen Lebland
	Damon Edwards
	Anthony Lackey
	John Quarrie

2009 Dispersal Draft Rd(overall) Player Chosen Tyler Codron 1(2) 2(13) Joel Weber 3(24) Pass

2008 Dispersal Draft (CHI) Player Chosen Bill McGlone Rd(overall) 1(3)2(15) Josh Wasson

#### 2008 Entry Draft Player Chosen Rd(overall) 2(17) Mike Fleming 3(28) Nick Rose

5(53) Derrick Gordon 6(66) Tommy Hurley 2007 Entry Draft

Player Chosen Rd(overall) 2(21) Mark Scherman 3(35) Matt Baker 4(49) Tyler Worden Wes McDonald 4(54) 5(63) Wes McFarlane

#### 2007 Dispersal Draft . Rd(overall) Player Chosen Curtis Ptolemy 2(19) 3(30) Jon Harasym

```
2006 Entry Draft
Rd(overall)
               Player Chosen
               Mike MacLeod
               Jeff Gilbert
               Matt Carroll
               Bryan Riddell
               Joe Hall
               Brady Campbell
```

### 2005 Entry Draft

2(15)

3(23)

3(32)

4(44)

5(55)

6(67)

2(16)

3(22)

3(27)

4(38)

5(50)

6(61)

Rd(overall) Tyler Gibbons Cam Monroe Chet Koneczny 3(33) Sean Felstead Nick Inch 6(61) Travis Gault Ben Powless

## 2004 Entry Draft

Player Chosen Jeff Summerfield Andrew Burkholder Donevan Ruesen David Campbell Kris Bryan

#### 2003 Entry Draft Rd

Rd(overall)	Player Choser
1(8)	Josh Bergey
2(13)	Stew Monture
2(17)	Ryan McClay
4(38)	Matt Marchildo
5(48)	Chad Francis
6(58)	Chris McElory
7(68)	Cal Smith
8(79)	Joshua Arnold
8(80)	Justin Kennedy

#### 2003 Dispersal Draft Player Chosen Rd(overall) 1(11) Ryan Painter 2(22)

Kevin Lunnie 3(33) Rvan McNish

## 2002 Entry Draft

2002 Entry Dra	art
Rd(overall)	Player Chosen
1(1)	Patrick Merrill
1(10)	Brian Croswell
1(13)	John McLellan
2(25)	Bobby McBride
3(37)	Garret Kikot
4(49)	Scott Stapleford
5(61)	Craig Seibel
6(73)	Mark Craig
7(85)	Tom Montour
8(97)	Matt Marchildon
9(109)	Brian LaMastro
2001 Entry Dra	
Rd(overall)	Player Chosen
1(12)	Sandy Chapman
2(21)	Barrett Church
2(25)	Kevin Fines
3(38)	John Preece
4(51)	Charles Doxtater
5(64)	Chris Durno
6(77)	Matt Skinne
7(90)	Bill Taylor
8(103)	Rich Dommer
9(116)	Russ Davis
2000 Entry Dra	-4
Rd(overall)	Player Chosen
1(9)	Jamie Taylor
2(18)	Drew Candy
3(27)	Matt Dwane
3(27) 4(36)	Carter Livingstor
+(30)	Carter LIVINGSION

an ter n ston Chris MacKay Nick Schroeder Wes Suddons Mike McLellan

J.J. Dickie

#### 1999 Entry Draft Rd(overall) Player Chosen John Olson Kevin Langdale

5(45)

6(54)

7(63)

8(72)

9(81)

3

5

6

8

9

2

3

4

5

6

8

9

2

3

4

5

6

8

9

2

3

Adam Bysouth
Ryan Okada
Brad Reed
Niall Maynard
Jayme Bryde
Mike Kennedy
Matt Roik

#### 1998 Entry Draft Player Chosen Rd(overall) Kaleb Toth Rory Graham Cam Sedgewick Brad Dairon Jason Crosbie Ryan Gray Craig Fotopoulos Jamie Yale Scott Forbes Peter Lough 1997 Entry Draft Rd(overall) Player Chosen Ken Millin Derek Malawsky Chris Langdale Glenn Clark lins

5	Ryan Phillips		
6	Steve Toll		
7	Pat Jones		
8	Kris Bryde		
9	Chad Squire		
1997 Western Canadian Draft			

#### Rd(overall) Player Chosen Chris Gill 2 Dan Stroup 3 Pat Coyle 1997 Expansion and Supplemental Draft Rd(

(overall)	Player Chosen	
	Bill Callan	
	Dallas Squire	
	Jonas Derks	

### From Mercyhurst Cpllege Peterborough, ON Toronto, ON Toronto, ON Toronto, ON Whitby, ON Kitchener, ON Whitby, ON Six Nations, ON Orangeville, ON University of Hartford

From Brampton, ON Whitby, ON Burnaby, ON Victoria, BC Burlington, ON Toronto, ON St. Catharines. ON Wallaceburg, ON Adelphi University Six Nations, ON

### From Bulington, ON Mississauga, ON Burnaby, ON Toronto, ON Victoria, BC Soth Fraiser, BC Whitby, ON Toronto, ON Orangeville, ON

From Burnaby, BC Rochester Inst. Of Tech. Burnaby, BC South Fraser. BC Whitby, BC Whitby, BC South Fraser, BC New Westminster. BC St. Catharines, BC

#### From Burnaby, BC Burnaby, BC Burnaby, BC Burnaby, BC Brooklin, ON Toronto, ON Kitchener, ON Peterborough, ON Whitby, ON Brooklin, ON

From Six Nations, ON New Westminster, BC Cornell University Brooklin, ON Peterborough, BC Niagara Falls, ON Whitby, ON Coquitlam, BC Six Nations, ON

From Maple Ridge, BC Burnaby, BC Coquitlam, BC

From
Buffalo, NY
Six Nations, ON Brooklin, ON

2(15) 2(19) 3(35) 4(45) 5(58) 6(71) 6(73) Tim Chisolm

Player Chosen Nathan Gilchrist

# Rd(overall)

Jordan Bosomworth

n n

# TORONTO ROCK ALL-TIME COACHING HISTORY

		Reg	gular Seas	on		Playoffs	
Season	Coach	Won	Lost	Win Pct.	Won	Lost	Win Pct.
1998	Bartley, Les	6	6	.500	- 2	- 0	-
1999 2000	Bartley, Les Bartley, Les	9 9	3 3	.750 .750	2	0	1.000 1.000
2000	Bartley, Les	9 11	3	.786	1	1	.500
2002	Bartley, Les	11	5	.688	2	0	1.000
2003	Bartley, Les	11	5	.688	2	Ő	1.000
	Total	57	25	.695	9	1	.900
2004	Comeau, Ed	2	4	.333	-	-	-
	Total	2	4	.333	0	0	.000
	Sanderson, Terry	8	2	.800	0	1	.000
2005	Sanderson, Terry	12	4	.750	2	0	1.000
2006	Sanderson, Terry	8	8	.500	0	1	.000
	Total	28	14	.667	2	2	.500
2007	Clark, Glenn	6	10	.375	0	1	.000
2008	Clark, Glenn	5	7	.417	-	-	-
2009	Clark, Glenn	1 12	2 19	.333 .387	- 0	- 1	- .000
	Total			.307	0	I	.000
2008	Bullen, Terry	2	2	.500	-	-	-
	Total	2	2	.500	0	0	.000
2009	Batley, Jamie	5	8	.385	-	-	-
	Total	5	8	.385	0	0	.000
2010	Cordingley, Troy	9	7	.563	2	1	.667
2011	Cordingley, Troy	10	6	.625	3	0	1.000
2012	Cordingley, Troy	9	7	.563	1	1	.500
2013	Cordingley, Troy	10	6	.625	0	1	.000
	Total	38	26	.594	6	3	.667
2014	Lovell, John	9	9	.500	0	1	.000
2015	Lovell, John	14	4	.778	2	3	.400
2016	Lovell, John Total	5 28	13 26	.278 .519	- 2	- 4	- .333
	IUIdi						
2017	Sawyer, Matt	9	9	.500	1	2	.333
2018	Sawyer, Matt	8	10	.444	-	-	-
2019	Sawyer, Matt	12 29	6 25	.667	1 2	1 3	.500
	Total	29	20	.537	Z	3	.400

# **TORONTO ROCK** ALL-TIME SCHEDULE & RESULTS

2001 Season

# 1998 Season

1998 Seas	on	
Date	Opponent	Result
1/3/1998	vs. Rochester	L 14-15
1/17/1998	@ Baltimore	L 10-11
1/24/1998	vs. NY Saints	W 13-11
2/7/1998	@ Rochester	L 9-14
2/13/1998		L 10-11
2/21/1998	vs. Buffalo	W 17-15
2/28/1998	vs. Philadelphia	L 11-12
3/7/1998	vs. Syracuse	W 15-11
3/13/1998	vs. Baltimore	W 17-14
3/14/1998	@ Buffalo	L 12-14
3/27/1998	@ Syracuse	W 22-21
4/11/1998	@ Philadelphia	W 15-8
1999 Seas	on	
Date	Opponent	Result
1/9/1999	@ Baltimore	L 10-21
1/22/1999	vs. Buffalo	W 11-10
1/29/1999	vs. Rochester	W 16-9
2/6/1999	@ Rochester	L 10-11
2/19/1999	vs. Philadelphia	W 9-7
2/26/1999	vs. NY Saints	W 13-9
2/27/1999	@ Philadelphia	L 11-12
3/13/1999	@ Syracuse	W 19-12
3/26/1999	vs. Syracuse	W 19-12
3/27/1999	@ Buffalo	W 13-12
4/2/1999	vs. Baltimore	W 16-15
4/9/1999	@ NY Saints	W 10-9
4/16/1999	vs. Philadelphia	W 13-2*
4/23/1999	vs. Rochester	W 13-10*\$
2000 Seas	on	
Date	Opponent	Result
1/8/2000	@ Buffalo	W 17-14
1/21/2000	vs. NY Saints	W 9-5
1/28/2000	@ PIT CrosseFireW	11-9
2/5/2000	@ Rochester	L 9-14
2/11/2000	vs. Rochester	W 11-10
2/26/2000	vs. Buffalo	L 12-18
3/3/2000	vs. Syracuse	W 15-10
3/11/2000	@ Albany	L 7-8
3/25/2000	@ Philadelphia	W 15-13
3/31/2000	vs. PIT CrosseFire	W 14-10
4/8/2000	vs. Albany	W 17-8
4/15/2000	@ Syracuse	W 25-11
4/22/2000	vs. Philadelphia	W 14-10*
5/6/2000	vs. Rochester	W 14-13*\$

2001 Season				
Date 12/21/2000 12/31/2000 1/5/2001 1/11/2001 1/26/2001 2/3/2001 2/9/2001 2/17/2001 2/17/2001 3/10/2001 3/10/2001 3/31/2001 4/5/2001 4/21/2001 4/27/2001	Opponent vs. Ottawa @ Washington Power @ Ottawa vs. Albany vs. Washington Power @ Buffalo @ NY Saints vs. Philadelphia @ Rochester vs. NY Saints @ Philadelphia @ Columbus vs. Columbus vs. Columbus vs. Rochester vs. Washington Power vs. Philadelphia	Result W 17-7 L 12-13 W 16-7 W 7-4 L 13-16 W 14-13 W 14-9 W 17-11 L 7-12 W 10-9 W 11-7 W 8-5 W 11-8 W 11-4 W 10-9* L 8-9*\$		
2002 Sease Date 11/17/2001 12/1/2001 1/5/2002 1/12/2002 2/3/2002 2/10/2002 2/10/2002 2/16/2002 3/2/2002 3/2/2002 3/15/2002 3/15/2002 3/22/2002 3/23/2002 4/5/2002 4/13/2002	n Opponent vs. Vancouver Ravens @ Vancouver Ravens vs. Ottawa @ Washington Power @ Calgary vs. Rochester vs. Montreal vs. Washington Power @ Ottawa vs. Calgary @ Buffalo @ Montreal vs. NY Saints @ Rochester vs. Philadelphia vs. Washington Power @ Albany	Result W 16-11 L 12-13 W 12-6 L 11-12 W 15-12 W 17-12 W 17-14 W 15-8 W 17-14 W 15-8 W 17-14 W 15-8 W 17-14 W 15-8 W 17-14 U 15-8 W 17-15 W 21-7 L 14-16 W 17-9 L 11-12 W 12-11* W 13-12*\$		
2003 Sease Date 12/27/2002 1/4/2003 1/11/2003 1/17/2003 1/24/2003 2/1/2003 2/1/2003 2/14/2003 2/22/2003 2/28/2003 3/7/2003 3/14/2003 3/21/2003 4/13/2003 4/13/2003 5/3/2003	Opponent	Result W 13-9 L 12-13 L 9-12 W 13-10 W 15-6 W 17-13 W 13-9 W 13-10 L 8-14 W 12-10 W 11-10 W 15-6 W 11-7 L 10-13 W 12-9 L 10-13 W 12-11* W 8-6*\$		

2004 Seaso		
Date	Opponent	Result
1/10/2004	@ Rochester	L 8-13
1/16/2004	vs. Calgary	W 18-12
1/23/2004	vs. Vancouver Ravens	W 17-12
1/31/2004	@ Rochester	L 10-11
2/7/2004	vs. Philadelphia	L 8-10
2/13/2004	vs. Buffalo	L 9-13
2/20/2004	@ Vancouver Ravens	W 15-6
2/27/2004	vs. Philadelphia	W 18-15
2/28/2004	@ Philadelphia	W 11-10
3/5/2004	@ Buffalo	W 13-11
3/12/2004	vs. Rochester	W 13-9
3/13/2004	@ Philadelphia	W 12-10
3/26/2004	vs. Buffalo	W 14-11
3/27/2004	@ Buffalo	W 15-9
4/2/2004	0	L 10-11
	@ Calgary	
4/9/2004	vs. Rochester	L 11-13
4/25/2004	vs. Buffalo	L 10-19*
2005 Seaso	on	
Date	Opponent	Result
1/7/2005	@ Buffalo	W 15-13
1/15/2005	vs. Minnesota	W 19-15
1/28/2005	vs. Rochester	L 6-15
1/29/2005	@ Rochester	L 11-12
2/11/2005	@ Minnesota	W 15-9
2/12/2005	vs. Calgary	W 16-10
2/25/2005	vs. Rochester	W 15-9
3/4/2005	vs. Buffalo	L 12-14
3/13/2005	@ Anaheim	W 14-6
3/18/2005	vs. Arizona	W 18-10
3/26/2005	@ Buffalo	W 12-8
4/1/2005	vs. Calgary	W 12-0
4/2/2005	@ Philadelphia	W 17-15
	<b>U</b>	
4/9/2005	@ Philadelphia	W 15-11
4/10/2005	vs. Philadelphia	W 14-13
4/17/2005	@ Calgary	L 12-20
4/29/2005	vs. Rochester	W 12-10*
5/14/2005	vs. Arizona	W 19-13*\$
2006 Seaso	on	
Date	Opponent	Result
1/7/2006	vs. Arizona	L 13-14
1/13/2006	vs. Buffalo	L 11-13
1/14/2006	@ Rochester	L 9-14
1/21/2006	@ Buffalo	L 10-13
1/27/2006	vs. Edmonton	W 14-8
2/5/2006	@ Calgary	W 14-10
2/10/2006	vs. Rochester	W 11-10
2/11/2006	@ Edmonton	W 13-11
2/24/2006	vs. Philadelphia	W 12-11
3/3/2006	vs. Minnesota	W 13-8
3/4/2006	@ Philadelphia	L 12-14
3/4/2006		W 10-8
3/25/2006	@ Buffalo	L 9-11
	vs. Calgary	
4/1/2006	@ Minnesota	L 9-10
4/8/2006	vs. Philadelphia	W 15-14
4/15/2006	@ Rochester	L 7-10
4/22/2006	@ Rochester	L 8-16*

# **TORONTO ROCK** ALL-TIME SCHEDULE & RESULTS

2007 Seas	<b>a</b> n	
Date 1/13/2007 1/20/2007 2/2/2007 2/3/2007 2/3/2007 2/23/2007 3/3/2007 3/16/2007 3/16/2007 3/3/2007 3/3/2007 3/3/2007 3/3/2007 3/3/2007 4/6/2007 4/14/2007 4/14/2007	Opponent @ Rochester ws. Rochester @ Philadelphia @ Buffalo vs. Buffalo vs. Chicago @ Calgary ws. Calgary @ NY Titans @ Edmonton vs. Colorado @ Minnesota vs. Philadelphia vs. Minnesota @ Chicago vs. NY Titans @ Rochester	Result L 6-10 L 15-19 L 9-10 W 14-10 W 13-8 W 11-10 W 12-9 L 13-17 L 10-13 L 9-12 L 12-13 W 13-6 W 15-6 L 11-13 L 13-15 L 11-12 L 6-10*
2008 Seas Date 1/5/2008 1/11/2008 1/11/2008 1/12/2008 2/9/2008 2/15/2008 3/1/2008 3/1/2008 3/2/2008 4/5/2008 4/6/2008 4/12/2008 4/12/2008 4/19/2008	on Opponent @ Chicago vs. Minnesota @ Edmonton vs. NY Titans @ Rochester vs. Buffalo vs. Calgary vs. NY Titans vs. Edmonton @ Buffalo vs. Rochester @ Philadelphia vs. Chicago @ Calgary vs. Philadelphia	<b>Result</b> W 11-9 L 16-17 L 4-11 W 14-9 W 14-10 L 4-11 W 11-8 W 9-7 L 10-14 W 14-9 W 13-9 L 6-9 L 9-11 L 12-13 L 11-12 L 14-15
2009 Seas Date 1/3/2009 1/10/2009 1/17/2009 2/17/2009 2/20/2009 2/20/2009 2/27/2009 3/14/2009 3/21/2009 3/27/2009 3/27/2009 3/28/2009 4/3/2009 4/11/2009	on Opponent @ NY Titans vs. Buffalo vs. Calgary @ Rochester vs. Edmonton @ Buffalo vs. Buffalo vs. Buffalo vs. Minnesota @ Rochester @ Boston vs. Rochester @ Calgary @ Edmonton vs. Boston vs. Boston ws. Boston vs. Boston vs. Boston ws. Boston ws. Boston	<b>Result</b> W 15-14 L 6-8 L 9-16 L 11-13 W 16-9 L 10-25 L 16-17 L 10-13 L 10-13 L 10-18 W 9-8 W 16-10 W 12-10 L 12-16 L 13-14 L 14-16 W 15-11

2010 5		
2010 Sease Date 1/9/2010 1/15/2010 1/23/2010 2/5/2010 2/5/2010 2/1/2/2010 2/12/2010 2/14/2010 2/27/2010 3/12/2010 4/2/2010 4/3/2010 4/10/2010 5/1/2010 5/15/2010	Opponent @ Boston vs. Boston vs. Rochester @ Rochester vs. Philadelphia @ Buffalo vs. Edmonton @ Calgary @ Edmonton vs. Orlando vs. Buffalo @ Orlando vs. Calgary @ Philadelphia @ Buffalo vs. Rochester vs. Buffalo @ Orlando @ Orlando @ Orlando @ Orlando @ Washington Stealth	Result W 17-7 W 8-7 W 17-3 L 8-16 W 19-11 W 14-10 W 16-7 L 8-10 L 13-14 L 12-16 L 10-11 L 8-10 W 9-8 W 13-6 L 10-13 W 15-7 W 13-11* W 15-10* L 11-15*\$
2011 Seaso		
Date 1/8/2011 1/15/2011 1/21/2011 1/22/2011 2/5/2011 2/12/2011 2/19/2011 2/19/2011 3/4/2011 4/1/2011 4/2/2011 4/2/2011 5/1/2011 5/15/2011	Opponent vs. Edmonton @ Rochester vs. Boston @ Buffalo vs. Buffalo @ Boston vs. Calgary vs. Rochester @ Rochester @ Philadelphia vs. Philadelphia @ Calgary vs. Washington Stealth @ Philadelphia vs. Buffalo @ Edmonton vs. Rochester @ Buffalo vs. Washington Stealth	Result W 13-7 W 12-9 W 15-14 L 14-15 W 8-5 L 7-9 W 9-8 W 10-5 W 13-6 W 10-5 W 13-6 W 10-13 W 15-10 L 9-14 W 13-12 L 11-12 L 8-11 L 14-18 W 10-8* W 10-8* W 12-11* W 8-7*\$
2012 Sease	on	
Date 1/8/2012 1/4/2012 1/27/2012 1/28/2012 2/4/2012 2/4/2012 3/3/2012 3/3/2012 3/3/2012 3/46/2012 3/24/2012 3/1/2012 4/14/2012 4/14/2012 4/28/2012 5/5/2012 5/12/2012	Opponent vs. Calgary @ Buffalo vs. Rochester @ Calgary @ Philadelphia vs. Philadelphia vs. Rochester vs. Washington Stealth vs. Philadelphia vs. Buffalo @ Rochester @ Buffalo vs. Edmonton @ Colorado @ Washington Stealth @ Edmonton vs. Buffalo vs. Buffalo vs. Buffalo vs. Buffalo vs. Rochester	Result L 9-12 L 10-14 W 13-11 W 14-13 W 15-6 L 8-14 W 16-12 L 9-14 L 10-12 L 14-21 W 13-7 W 15-9 W 12-8 L 12-19 W 16-13 W 12-11 W 7-6* L 13-17*

0 - 1 0		
2013 Seas Date 1/12/2013 1/13/2013 1/19/2013 1/25/2013 2/2/2013 2/2/2013 2/28/2013 2/28/2013 3/24/2013 3/24/2013 3/24/2013 3/30/2013 4/7/2013 4/13/2013 4/28/2013	on Opponent @ Calgary @ Edmonton vs. Philadelphia vs. Minnesota @ Rochester @ Buffalo @ Minnesota vs. Calgary vs. Buffalo @ Philadelphia vs. Edmonton vs. Buffalo @ Rochester vs. Rochester @ Philadelphia vs. Minnesota	Result W 13-11 W 10-9 L 7-8 W 13-12 W 11-7 W 14-12 L 12-13 W 17-12 L 13-15 W 14-10 W 13-8 L 12-17 W 18-11 L 8-12 W 10-9 L 9-10 L 11-20*
2014 Seas	on	
Date 1/3/2014 1/3/2014 1/10/2014 1/18/2014 2/1/2014 2/1/2014 2/1/2014 2/22/2014 2/22/2014 3/1/2014 3/1/2014 3/15/2014 3/16/2014 3/22/2014 4/12/2014 4/12/2014 4/12/2014 4/26/2014	Opponent vs. Calgary @ Buffalo @ Rochester vs. Vancouver Stealth @ Buffalo vs. Philadelphia vs. Rochester vs. Minnesota @ Edmonton @ Calgary vs. Rochester @ Minnesota @ Philadelphia vs. Edmonton @ Vancouver Stealth vs. Philadelphia vs. Buffalo @ Minnesota vs. Buffalo	Result W 16-11 L 10-12 L 8-12 W 17-12 L 10-12 W 20-10 L 9-17 W 14-12 L 10-11 L 13-19 L 12-17 W 9-8 L 13-14 L 10-13 W 17-9 W 10-9 W 13-9 W 8-6 L 13-15*
2015 Seas	on	
Date 1/3/2015 1/10/2015 1/23/2015 1/24/2015 2/13/2015 2/13/2015 2/27/2015 2/27/2015 3/6/2015 3/13/2015 3/13/2015 3/21/2015 3/21/2015 5/1/2015 5/16/2015 5/23/2015 5/30/2015 5/30/2015	Opponent         @ Rochester         @ Vancouver Stealth         vs. Buffalo         @ Rochester         vs. Calgary         @ Minnesota         vs. NE Black Wolves         @ Edmonton         @ Colorado         @ Buffalo         vs. Rochester         vs. Nacouver Stealth         vs. NE Black Wolves         @ NE Black Wolves         @ Rochester         vs. Rochester         vs. Rochester         vs. Rochester         vs. Edmonton         @ Edmonton	Result W 13-12 W 20-11 W 13-11 L 6-8 W 12-11 W 16-4 W 14-9 W 13-12 W 16-15 W 17-9 L 12-15 W 11-10 L 9-11 W 12-10 L 7-11 W 14-7 W 15-12 W 10-7 L 9-10* W 11-8* W 8-2*m L 9-15*\$ L 10-11*\$

# **TORONTO ROCK** ALL-TIME SCHEDULE & RESULTS

## 2016 Season

2016 Seas	on	
Date	Opponent	Result
1/9/2016	@ Georgia	L 7-12
1/14/2016	vs. Rochester	L 7-12
1/16/2016	@ Rochester	L 5-12
1/23/2016	@ Buffalo	L 6-12
1/29/2016	vs. Georgia	L 17-20
2/14/2016	@ NE Black Wolves	L 16-17
2/19/2016	vs. Buffalo	W 14-12
2/27/2016	vs. Rochester	W 17-6
3/11/2016	vs. Calgary	L 10-15
3/13/2016	vs. Vancouver Stealth	W 9-6
3/25/2016	vs. Saskatchewan	L 9-11
3/26/2016	@ Saskatchewan	L 8-13
4/2/2016	@ Vancouver Stealth	W 13-11
4/9/2016	vs. NE Black Wolves	L 10-14
4/15/2016	vs. Buffalo	W 12-9
4/16/2016	@ Buffalo	L 8-14
4/23/2016	@ Colorado	L 5-10
4/30/2016	@ Calgary	L 17-18
1/00/2010	( ouigui)	211 10
2017 Seas	on	
Date	Opponent	Result
12/29/16	@ Rochester	W 12-5
1/14/17	vs. Saskatchewan	W 13-11
1/28/17	vs. Rochester	L 8-9
2/3/17	vs. Buffalo	W 18-10
2/12/17	@ Calgary	W 11-7
2/17/17	vs. Georgia	L 12-13
2/18/17	@ Rochester	W 10-6
2/25/17	@ Buffalo	L 12-15
3/3/17	vs. NE Black Wolves	L 9-10
3/11/17	vs. Calgary	W 16-10
3/17/17	vs. Colorado	L 11-14
3/24/17	@ Georgia	W 12-11
3/25/17	vs. Vancouver Stealth	W 13-7
3/31/17	@ Vancouver Stealth	L 11-14
4/2/17	@ NE Black Wolves	L 14-15
4/14/17	vs. Buffalo	L 8-13
4/22/17	@ Saskatchewan	L 10-15
4/29/17	@ Buffalo	W 19-15
5/6/17	vs. NE Black Wolves	W 18-10*
5/13/17	vs. Georgia	L 8-11*
5/20/17	@ Georgia	L 9-13*
0/20/11	C COOIGIA	2010
2018 Seas	on	
Date	Opponent	Result
12/8/17	@ Buffalo	L 9-13
12/16/17	vs. Saskatchewan	L 9-17
12/30/17	vs. Buffalo	W 20-13
1/6/18	@ Vancouver Stealth	W 24-7
1/12/18	vs. Rochester	W 17-9
1/27/18	vs. NE Black Wolves	W 21-9
2/3/18	vs. Calgary	L 8-16
2/10/18	@ Rochester	W 12-9
2/17/18	@ Georgia	L 13-14
3/3/18	vs. Georgia	L 7-12
3/11/18	vs. NE Black Wolves	L 7-8
3/16/18	@ NE Black Wolves	W 14-9
3/24/18	@ Calgary	W 17-14
3/30/18	vs. Colorado	L 7-11
4/8/18	@ Georgia	L 10-11
4/13/18	vs. Rochester	L 11-14
4/13/10	@ Puffalo	W 16 11

# 2019 Season

Date	Opponent	Result
12/21/2018	@ Buffalo	W 17-12
12/28/2018	vs. Georgia	L 11-12
1/4/2019	vs. Philadelphia	W 11-10
1/12/2019	@ Colorado	W 11-10
1/18/2019	vs. Georgia	W 14-9
1/26/2019	@ Philadelphia	W 13-12
2/1/2019	vs. Saskatchewan	W 16-13
2/15/2019	vs. San Diego	W 12-11
2/24/2019	@ NE Black Wolves	L 11-13
3/9/2019	@ Calgary	L 9-15
3/16/2019	vs. Rochester	W 15-13
3/22/2019	@ Georgia	L 5-14
3/23/2019	@ Buffalo	L 6-8
3/30/2019	vs. Philadelphia	W 12-11
4/5/2019	vs. Buffalo	W 12-11
4/6/2019	@ Rochester	L 10-12
4/12/2019	vs. NE Black Wolves	W 13-12
4/26/2019	@ Vancouver Warriors	W 15-9
5/6/2019	@ Georgia	W 16-14*
5/11/2019	@ Buffalo	L 8-12*
	-	



@ Buffalo

@ Colorado

W 16-11

L 15-19

4/21/18

4/28/18



# VANCOUVER WARRIORS TEAM INFORMATION



TRENT CARROLL COO/Governor



DAN RICHARDSON General Manager



CHRIS GILL Head Coach

Ownership: Aquilini Group
COO/Governor, NLL: Trent Carroll
General Counsel/Alternate Governor: Chris Gear
Sr. Director of Lacrosse Business Operations: David Comuzzi
General Manager: Dan Richardson
Assistant General Manager: Ken Thomas
Head Coach: Chris Gill
Assistant Coaches: Rory McDade, Clayton Richardson, Dan Perreault, Dwight Maetche
Scouts: Darryl Gibson, Todd Lorenz
Team Operations Manager: Dave Sheldon
Phone:
Email: dave.sheldon@vancouverwarriors.com
Broadcast Partners: B/R Live

# **TEAM INFORMATION**

Home Arena/Seating Capacity:	Rogers Arena/18,910
NLL Team Established:	1999 (as Albany Attack)
Colors:	. Black, Gold & White

# 2019-20 Schedule

DATE	AWAY	HOME	TIME ET
11/29/19	Calgary	Vancouver	10:00PM
12/14/19	New York	Vancouver	10:00PM
12/29/19	San Diego	Vancouver	4:00PM
1/4/20	Vancouver	Colorado	9:30PM
1/10/20	Vancouver	Philadelphia	7:00PM
1/17/20	Colorado	Vancouver	10:00PM
2/1/20	Vancouver	New England	7:00PM
2/7/20	Buffalo	Vancouver	10:00PM
2/9/20	Vancouver	Rochester	3:00PM
2/15/20	Vancouver	Toronto	7:00PM
2/22/20	Vancouver	San Diego	4:00PM
2/29/20	Georgia	Vancouver	10:00PM
3/7/20	Vancouver	Saskatchewan	8:00PM
3/13/20	San Diego	Vancouver	10:00PM
3/28/20	Vancouver	Calgary	9:30PM
4/3/20	Halifax	Vancouver	10:00PM
4/17/20	Vancouver	Colorado	9:30PM
4/24/20	Saskatchewan	Vancouver	10:00PM

	2019 Season	
Date	Opponent	Result
12/15/2018	@ Calgary	W 14-13
12/21/2018	vs. Calgary	L 8-14
12/28/2018	@ Buffalo	L 10-16
1/5/2019	@ Georgia	L 8-10
1/12/2019	vs. Saskatchewan	L 10-14
1/19/2019	vs. San Diego	L 10-11
1/26/2019	vs. Colorado	W 11-10
2/2/2019	@ Calgary	L 5-8
2/8/2019	@ San Diego	W 14-6
2/16/2019	vs. Saskatchewan	L 13-15
3/2/2019	@ San Diego	L 10-13
3/16/2019	vs. NE Black Wolves	W 12-9
3/22/2019	vs. Colorado	L 7-11
3/23/2019	@ Colorado	L 4-14
3/30/2019	@ Saskatchewan	L 9-12
4/14/2019	vs. Philadelphia	W 19-12
4/20/2019	@ Rochester	L 6-18
4/26/2019	vs. Toronto	L 9-15

# VANCOUVER WARRIORS 2018 REGULAR SEASON STATISTICS

# RUNNERS

#	PLAYER	POS	GP	G	Α	PTS	PIM	PPG	PPA S	SHG S	SHA	GWG	LB	то	FT	S	SPCT	SOG	FO
16	Jones, Mitch	F	18	35	48	83	23	5	16	1	2	0	93	71	3	270	.130	185	0-0
45	Bal, Keegan	F	17	32	42	74	2	11	11	4	2	1	64	41	2	164	.195	131	0-0
18	Schuss, Logan	F	17	24	48	72	8	4	11	2	1	1	74	43	3	241	.100	172	0-1
11	McBride, Jordan	F	16	31	22	53	4	9	3	0	1	2	56	30	3	153	.203	105	0-0
44	Malcom, Tony	F	17	13	25	38	6	2	1	1	2	0	58	19	3	112	.116	80	1-2
22	Rahe, James	F	15	7	9	16	2	0	0	0	0	0	78	14	7	43	.163	31	0-0
15	Chetner, Jean-Luc	F	11	5	11	16	13	0	1	0	1	0	19	15	0	52	.096	35	0-0
19	Salt, Justin	DT	17	8	6	14	8	0	0	2	2	0	74	10	14	30	.267	29	0-0
2	Beers, Matt	D	17	2	11	13	43	0	0	0	3	1	134	12	21	13	.154	9	0-0
	X McCready, Joel	F	5	4	7	11	4	1	0	0	0	0	18	10	2	32	.125	19	0-0
14	Goodwin, Brandon	Т	15	4	5	9	28	0	0	0	0	0	36	8	6	21	.190	18	0-0
12	Eastwood, Brody	F	6	3	5	8	0	1	1	0	1	0	10	5	0	27	.111	16	0-0
29	Porter, Colton	D	18	2	6	8	25	0	0	0	1	0	80	7	13	5	.400	5	0-0
27	Barker, Owen	D	16	3	4	7	41	0	0	0	0	0	45	18	20	13	.231	12	7-22
88	Hawksbee, lan	D	18	0	7	7	9	0	0	0	1	0	153	7	24	4	.000	2	1-1
26	Porter, Zack	D	15	2	2	4	21	0	0	1	0	0	61	12	12	7	.286	5	101-305
	X Lomas, Dan	F	4	2	2	4	0	0	0	0	0	0	5	3	1	29	.069	15	0-0
77	Bold, Aaron	G	12	0	4	4	0	0	0	0	0	0	10	2	0	0	.000	0	0-0
7	Codron, Tyler	D	18	1	2	3	14	0	0	0	0	0	36	2	2	4	.250	4	0-1
28	Wade, Dallas	D	15	1	1	2	0	0	0	0	0	0	32	5	8	5	.200	3	0-0
61	Penney, Eric	G	11	0	2	2	2	0	0	0	1	0	8	0	0	0	.000	0	0-0
	X Mitchell, Mackenzie	D	6	0	2	2	2	0	0	0	0	0	16	4	3	3	.000	3	0-0
3	Toll, Jarrett	D	16	0	1	1	12	0	0	0	0	0	40	4	2	1	.000	1	53-142
41	Mydske, Reid	D	6	0	0	0	2	0	0	0	0	0	2	2	1	0	.000	0	0-0
21	Wade, Nate	D	2	0	0	0	2	0	0	0	0	0	1	0	0	0	.000	0	1-1
34	Christianson, Zac	D	1	0	0	0	0	0	0	0	0	0	1	2	1	1	.000	1	0-0
	X Goff, Ty	D	0	0	0	0	0	0	0	0	0	0	0	0	0	0	.000	0	0-0
	X Burton, Travis	D	0	0	0	0	0	0	0	0	0	0	0	0	0	0	.000	0	0-0
	X Gallant, Andrew	G	0	0	0	0	0	0	0	0	0	0	0	0	0	0	.000	0	0-0
	X Tremblay, Tony		0	0	0	0	0	0	0	0	0	0	0	0	0	0	.000	0	0-0
	TOTALS:	-	18	179	272	451	295	33	44	11	18	5	1204	346	151	1230	.146	881	164-475

## GOALTENDERS

<u>#</u>	GOALTENDER GP		Μ	IN	W	L GA	GAA	SV	SV%
	X Gallant, Andrew	1	0:00	0	0	0	.00	0	.000
61	Penney, Eric	18	577:12	3	7	109	11.33	371	.773
77	Bold, Aaron	17	507:45	2	6	108	12.76	355	.767
	TOTALS: 18	-	5	13	221	12.28	726	.767	

# **VANCOUVER WARRIORS REGULAR SEASON CAREER RECORDS**

Games Played	GP	Assists	Α	Faceoff Wins	FOW	Penalty Minutes	PIM	Goalie Minutes	MIN
Curtis Hodgson	211	Rhys Duch	523	Bob Snider	807	Matt Beers	488	Tyler Richards	5388
Rhys Duch	166	Gary Rosyski	280	Steve Fannell	528	Eric Martin	401	Rob Blasdell	3966
Matt Beers	145	Josh Sanderson	246	Mitch McMichael	396	Shaydon Santos	254	Anthony Cosmo	3021
Gary Rosyski	132	Cam Sedgwick	236	Tim Booth	358	Gary Rosyski	249	Eric Penney	2039
Tyler Richards	131	Lewis Ratcliff	219	Jamison Koesterer	351	Kyle Sorensen	243	Matt Roik	1655
Cam Sedgwick	120	Logan Schuss	208	Jarrett Toll	240	Cam Woods	229	Tye Belanger	989
Justin Salt	116	Jeff Zywicki	203	Chris Cercy	212	Jim Moss	212	Brandon Miller	921
Eric Martin	114	Corev Small	201	Tyler Garrison	189	Chris O'Dougherty	185	Aaron Bold	907
Chris O'Dougherty	114	Colin Doyle	193	Brendan Fowler	181	Phil Sanderson	159	Brodie MacDonald	239
Shaydon Santos	111	Luke Wiles	155	Shaydon Santos	164	Cliff Smith	136	Kevin Croswell	149
- · <b>,</b> · · · · · ·				- · <b>,</b> · · · · · · ·		Joel McCready	136		
Goals	G	Points	PTS	Loose Balls	LB	····,		Goalie Saves	Saves
Rhys Duch	370	Rhys Duch	893	Eric Martin	848	Forced Turnovers	FT	Tyler Richards	3649
Gary Rosyski	250	Gary Rosyski	530	Cam Woods	799	(Official Since 2011)		Rob Blasdell	2493
Jeff Zywicki	191	Lewis Ratcliff	402	lan Hawksbee	767	Matt Beers	158	Anthony Cosmo	1942
Lewis Ratcliff	183	Jeff Zywicki	394	Rhys Duch	759	Justin Salt	116	Eric Penney	1392
Corey Small	142	Josh Sanderson	382	Matt Beer s	748	Mike Grimes	80	Matt Roik	988
Josh Sanderson	136	Cam Sedgwick	358	Curtis Hodgson	708	lan Hawksbee	78	Tye Belanger	711
Mike Regan	128	Corey Small	343	Gary Rosyski	636	Tyler Garrison	75	Aaron Bold	615
Dan Teat	125	Logan Schuss	330	Phil Sanderson	524	Chris O'Dougherty	73	Brandon Miller	514
Logan Schuss	122	Colin Doyle	280	Mike Grimes	512	Curtis Hodgson	69	Brodie MacDonald	160
Cam Sedgwick	122	Luke Wiles	271	Rob Blasdell	508	Jeff Moleski	68		
ea oouginoit			2		500	Kyle Sorensen	51	Goalie Wins	Wins
						Ilija Gajic	47	Rob Blasdell	40
						inja Oajio		Tidan Diakanda	07

Goalie Wins	Wins
Rob Blasdell	40
Tyler Richards	37
Anthony Cosmo	23
Matt Roik	13
Eric Penney	8
Tye Belanger	7
Brandon Miller	5
Aaron Bold	5

# **VANCOUVER WARRIORS** PLAYOFF CAREER RECORDS

Games Played Name Curtis Hodgson Kyle Sorensen Rhys Duch Tyler Richards Jeff Zywicki Cam Sedgwick	<b>GP</b> <b>No.</b> 15 14 12 12 11 11	Assists Name Rhys Duch Gary Rosyski Colin Doyle, Lewis Ratcliff Cam Sedgwick Jeff Zywicki	A No. 37 25 25 25 25 23 20	Faceoff Wins Name Bob Snider Tim Booth Jamison Koesterer Steve Fannell Andrew Biers Chris Cercys	FOW No. 82 47 45 32 13 11	Penalty Minutes Name Eric Martin Kyle Sorensen Paul Rabil Matt Beers Shaydon Santos Rhys Duch	<b>PIM</b> <b>No.</b> 33 20 18 16 10 8	Goalie Minutes Name Tyler Richards Anthony Cosmo Rob Blasdell	<b>MIN</b> <b>No.</b> 620 166 161
Mike Grimes Matt Roik Eric Martin Matt Beers	11 11 11 10	Luke Wiles Josh Sanderson Brett Bucktooth Mike Grimes Tyler Richards	15 12 10 10 10	Jarrett Toll Loose Balls Name	10 LB No.	Mike Grimes Jim Moss Luke Wiles	8 7 7	Goalie Saves Name Tyler Richards Anthony Cosmo Rob Blasdell	<b>Saves</b> <b>No.</b> 439 103 100
Goals Name Jeff Zywicki Rhys Duch Lewis Ratcliff Gary Rosyski Cam Sedgwick Josh Sanderson Luke Wiles Paul Rabil Dan Teat Six players tied with	<b>G</b> No. 32 30 17 13 10 9 9 8 7 6	Points Name Rhys Duch Jeff Zywicki Lewis Ratcliff Gary Rosyski Cam Sedgwick Colin Doyle Luke Wiles Josh Sanderson Paul Rabil Cliff Smith	PTS No. 67 52 42 38 33 31 24 21 17 15	Eric Martin Kyle Sorensen Mike Grimes Rhys Duch Jeff Zywicki Paul Rabil Curtis Hodgson Bob Snider Matt Beers Cam Sedgwick	83 75 67 58 50 50 48 45 41 33	Forced Turnovers Name Mike Grimes Curtis Hodgson Matt Beers Paul Rabil Chris O'Dougherty Craig Conn Justin Salt	FT No. 10 7 6 5 3 3 3 3		



NATIONAL LACROSSE LEAGUE

2019-20 MEDIA GUIDE & RECORD BOOK

# VANCOUVER WARRIORS SINGLE SEASON RECORDS

Goals Jeff Zywicki Rhys Duch Lewis Ratcliff Corey Small Rhys Duch Mike Regan Gary Rosyski Rhys Duch Ted Dowling Lewis Ratcliff Rhys Duch	G 48 46 46 45 44 44 42 41 41 41	Season 2008 2016 2010 2017 2013 2004 2002 2011 2000 2011 2015	Penalty Minutes Eric Martin Eric Martin Matt Beers Matt Beers Matt Beers Matt Beers Gary Rosyski Matt Beers Kyle Sorensen 3x, last Eric Martin	PIM 89 71 70 67 60 58 56 55 53	Season 2009 2008 2017 2014 2010 2013 2000 2016 2008 2010
Assists Colin Doyle Josh Sanderson Corey Small Rhys Duch Rhys Duch Josh Sanderson Colin Doyle Colin Doyle Logan Schuss Rhys Duch	A 73 68 65 63 62 61 61 59 57 56	Season 2009 2002 2017 2016 2015 2004 2008 2007 2016 2017	Faceoffs Won Bob Snider Jamison Koesterer Bob Snider Mitch McMichael Bob Snider Steve Fannell Chris Cercy Tim Booth Tyler Garrison Tim Booth	FOW 319 265 262 241 226 215 212 191 176 167	Season 2012 2010 2013 2015 2011 2001 2004 2008 2014 2007
Points Colin Doyle Rhys Duch Corey Small Josh Sanderson Rhys Duch Lewis Ratcliff Rhys Duch Rhys Duch	Pts 111 111 103 103 97 96	Season 2009 2016 2017 2002 2015 2010 2013	Forced Turnovers (Official since 2011 Tyler Garrison Matt Beers Justin Salt Mike Grimes Ilija Gajic	) 36 36 35 27 26	Season 2014 2017 2017 2011 2014 2014
Lewis Ratcliff Rhys Duch Jeff Zywicki	94 92 90 90	2017 2011 2011 2008	Tyler Hass Mike Grimes Ian Hawksbee Kyle Sorensen Matt Beers Jeff Moleski	26 25 24 23 23 23	2015 2014 2019 2013 2014 2014

# VANCOUVER WARRIORS ALL-TIME RECORDS VS. OPPONENTS

		ROA	0	REGL	JLAR -HON	SEASO		OVER			ROAD		Р	LAYOF			) VERA	
	GP	W	L	GP	W	L	GP	W	L	GP	W	L	GP	W	L	GP	W	L
Buffalo	12	4	8	12	3	9	24	7	17									
Calgary	25	13	12	27	8	19	52	21	31	3	2	1	1	0	1	4	2	2
Colorado	28	12	16	28	18	10	56	30	26	1	1	0	1	0	1	2	1	1
(as Colorado)	27	11	16	26	17	9	53	28	25	1	1	0	1	0	1	2	1	1
(as Was. Power) (as Pit. C.Fire)	1	1	0	1 1	0 1	1 0	2 1	1 1	1 0									
(43111.0.1110)	-	-	-	I	I	0	I	I	0									
Georgia	10	0	10	13	7	6	23	7	16									
(as Georgia)	3	0	3	2	0	2	5	0	5			^	4		~	0	0	0
(as Minnesota)	7	0	7	11	7	4	18	7	11	1	1	0	1	1	0	2	2	0
Halifax	11	2	9	11	3	8	22	5	17	-	-	-	2	1	1	2	1	1
(as Halifax)		0	•		0	•	00	-	47				0			0		
(as Rochester '95-'19)	11	2	9	11	3	8	22	5	17	-	-	-	2	1	1	2	1	1
NE Black Wolves	11	3	8	11	5	6	22	8	14									
(as NE Black Wolves)	3	2	1	3	1	2	6	3	3									
(as Philadelphia '87-'14)	8	1	7	8	4	4	16	5	11									
Philadelphia	-	-	-	1	1	0	1	1	0									
San Diego	2	1	1	1	0	1	3	1	2									
Saskatchewan	20	6	14	20	9	11	40	15	25									
(as Saskatchewan)	6	1	5	7	2	5	13	3	10									
(as Edmonton)	14	5	9	13	7	6	27	12	15	-	-	-	2	2	0	2	2	0
Toronto	10	2	8	9	2	7	19	4	15	1	0	1	2	1	1	3	1	2
Anaheim	5	4	1	3	3	0	8	7	1									
(as Anaheim)	3	2	1	2	2	0	5	4	1									
(as NJ Storm)	2	2	0	1	1	0	3	3	0									
Arizona	8	4	4	8	4	4	16	8	8	1	0	1		_	_	1	0	1
(as Arizona)	5	1	4	5	2	3	10	3	7	1	0	1	-	-	-	1	0	1
(as Columbus)	3	3	0	3	2	1	6	5	1									
Boston	2	0	2	1	1	0	3	1	2									
Chicago	-	-	-	2	1	1	2	1	1									
Montreal	1	1	0	1	1	0	2	2	0									
NY Saints	4	2	2	4	4	0	8	6	2									
Orlando	4	3	1	-	-	-	4	3	1									
(as Orlando)	1	1	0	-	-	-	1	1	0									
(as NY Titans)	3	2	1	-	-	-	3	2	1									
Ottawa	2	2	0	3	3	0	5	5	0									
(as Ottawa)	1	1	0	2	2	0	3	3	0									
(as Syracuse)	1	1	0	1	1	0	2	2	0									
Portland	6	4	2	6	1	5	12	5	7	1	1	0	1	0	1	2	1	1
Vancouver Ravens	2	1	1	2	2	0	4	3	1									

# VANCOUVER WARRIORS ALL-TIME DRAFT HISTORY

From

Delta, BC

Brampton, ON

Robert Morris

Windsor, ON

2019	Entry	Draft
------	-------	-------

Rd(overall)	Player Chosen
4(52)	Derek Lloyd
5(67)	Keegan Bell
6(80)	Gord Phillips

From

From

Stony Brook University

Langley Thunder

Monmouth University

Brampton Excelsiors

Tusculum University

Towson University

Tusculum University

Brampton Excelsiors

Tusculum University

Towson University

Tusculum University

Victoria Jr A

From

UMass Lowell

Loyola University

New Westminster

Robert Morris University

University of Detroit Mercy

Port Coquitlam

St. Catharines

Windsor

From

From

Delta Sr. A

Six Nations

Langley Thunder

Victoria Jr A

UMass Lowell

From

## 2018 Entry Draft

Rd(overall)	Player Chosen
2(21)	Travis Burton
3(29)	Nate Wade
3(32)	Jean-Luc Chetner
4(42)	Dallas Wade
5(55)	Braylon Lumb
6(66)	Jon Phillips

#### 2017 Entry Draft

Rd(overall) Player Chosen 2(21) Travis Burton 3(29) Nate Wade Jean-Luc Chetner 3(32) 4(42) Dallas Wade 5(55) Braylon Lumb Jon Phillips 6(66)

## 2017 Entry Draft

Rd(overall)	Player Chosen
2(12)	Ryan Fournier
3(29)	Sam Degroot
4(39)	Jeff Wittio
5(48)	Erik Kratz
6(56)	Andrew Garant

### 2016 Entry Draft

Rd(overall)	Player Chosen
2(11)	James Rahe
4(32)	Adam Jay
5(41)	Cody Teichroeb
6(49)	Danton Miller

## 2015 Entry Draft

Rd(overall)	Player Chosen
2(19)	Jordan Durston Six Nations
2(21)	Shayne Adams
3(23)	Connor Brown
4(33)	Riley Campbell
4(39)	Evan Messanger
5(42)	Ryan Wagner
5(46)	Keegan Letourneau
6(49)	Marvin Curry

### 2014 Entry Draft

Rd(overall)	Player Chosen
2(12)	Conrad Chapman
3(21)	Brandon Clelland
3(23)	Dan Keane
3(25)	Jakob Doucet
4(30)	Matt Delmonico
5(39)	DJ Saari
6(48)	Steve Ferdinandi

## 2013 Entry Draft

Rd(overall)	Player Chosen
1(8)	Cody Bremner
2(17)	Nick Weiss
3(20)	Tyler Digby
3(22)	Kevin Neufeld
3(36)	Brett Dobray
4(36)	Blair Goss
5(41)	Josh Hawkins
5(45)	Brendan Rouse
6(54)	Chris Wardle

### 2012 Entry Draft

Rd(overall)	Player Chosen
2(11)	Tyler Garrison
2(12)	Billy Hostrawser
2(19)	Justin Pychel
3(21)	Mitch Jones
3(23)	Tim Henderson
4(30)	TJ Crowx
6(48)	Kyle Buchanan

### 2011 Entry Draft

Player Chosen Rd(overall) 3(21) Mike Mallory 3(22) 4(34) Adam McGourty Trevor Moore Brett Hickey 5(43) 6(52) Justin Salt

#### 2011 Dispersal Draft Player Chosen Rd(overall)

Jamie Roonev Josh Wasson 2(17) 3(26) Dan Teat

#### 2009 Entry Draft Rd(overall)

1(8)

4

2(23)

3(24)

3(29)

3(30)

5(49)

1(7)

2(18)

3(29)

Player Chosen 2(13) Matt Beers Erik Sage Ben Hunt Rhys Jones Ray Hodgkinson Chris Taylor Chris O'Dougherty 6(58)

## 2009 Dispersal Draft

Rd(overall) Player Chosen Peter Morgan Brad MacDonald Derek Lowe

## 2008 Entry Draft

Rd(overall) Player Chosen Paul Rabil 1(2) 1(3) Rhys Duch 1(5) Kevin Huntley 3(32) Alex Turner Trevor Wagar 5(57) 6(70) Nick O'hara

#### 2008 Dispersal Draft (CHI) Rd(overall) Player Chosen 1(7)

Steve McKinley 2(18) Jake Byrne

#### 2008 Dispersal Draft Player Chosen Rd(overall) 1(8) Mike Grimes

### 2007 Entry Draft

1(5)

1(7)

1(7) 2(18)

3(31)

1(1)

1(2)

1(7) 2(16)

4(42)

5(55)

6(68)

1(6)

1(8)

1(11

Rd(overall) Player Chosen Frank Resetarits Tom Johnson Steve Panarelli 3(31) 4(46) 5(64) Tyler Richards Trevor Scott 6(73) Ray Megill 6(78 Andrew Recchione

## 2007 Dispersal Draft

Rd(overall) Player Chosen Peter Veltman Sean Morris Keegan Davidson

#### 2006 Entry Draft Player Chosen Rd(overall)

Ryan Benesch Kyle Sorensen Paul Dawson Wes Green Brad Trottier Joe Vasold Steve Holmes

## 2005 Entry Draft

Rd(overall) Player Chosen Matt Vinc Jeff Zywicki Ed Brown 2(19) Jarett Park Tony Frick 3(25) 4(36) Daryl Seymour 5(47) Grant Halford 6(58) Will Patton

## 2005 Disperal Draft

Rd(overall) Player Chosen Matt Roik 1(3) 2(14) Mike Law

New Westminster, ON
From Coquitlam, BC Victoria, BC University of North Carolina Victoria, BC Burnaby, BC Georgetown University Rutgers University
From Johns Hopkins University University of Stony Brook Johns Hopkins University Simon Fraser University University of Vermont Duke University
From University of Albany Bellarmine University Syracuse University Coquitam, BC Victoria, BC University of Maryland Univ. of Massachusetts

n	
ersity of Albany	
rmine University	
cuse University	
uitlam, BC	
ria, BC	
ersity of Maryland	
of Massachusetts	

## From Kitchener, ON Bellarmine University Brampton, ON Adelphi University Barrie, ON New York Tech University of Virginia

### From Canisius College Univ. of Massachusetts Middlebury College Syracuse University Brown University Bucknell University

Loyola College Univ. of Cal. Santa Barbara

#### Player Chosen Rd(overall) Ryan Boyle Fric Martin Mike Powell Matt Alrich Andrew Roth Nenad Gaiic Drew Virk Walid Hajj Corv O'Neill 2004 Dispersal Draft Rd(overall) Player Chosen Kevin Olson Rich Catton 2003 Entry Draft Rd(overall) Player Chosen

2004 Entry Draft

1(3)

2(12)

2(17)

3(24)

3(28)

4(39)

5(51)

6(62)

6(66)

1(4)

2(17)

1(

1(7)	Scott Ranger
1(10)	Kelly Hall
2(15)	Derek Lowe
2(18)	Andrew Biers
2(21)	Kyle McEwen
4(42)	Kitan Gbadebo
5(52)	Luke Gilbert
6(62)	Matt Bontaites
7(73)	Kevin Reid

# 2003 Dispersal Draft

Ru(overall)	Flayer Glioser
1(5)	Brennan Day
2(16)	Chris Konopliff
3(27)	Rick Matthews

2002 Entry Draft		
Rd(overall)	Player Chosen	
1(8)	Josh Coffman	
2(11)	Brock Boyle	
3(11)	Mark Morley	
4(48)	Josh McNaughton	
5(60)	Jamie Dowdell	
6(72)	Michael McKay	
7(84)	Tyler Harris	
8(96)	Pat Magee	
9(108)	Mike Mastriani	

## 2001 Entry Draft

Rd(overall)	Player Chosen
1(7)	Brian Kazarian
2(20)	Chris White
3(32)	Jeff Sonke
3(33)	Doug Shanahan
4(46)	Stuart Schwartz
5(59)	Brock Robertson
6(72)	John Madigan
7(85)	Kyle Szymaczyk
8(98)	Bobby Gormsen
9(111)	Steve Field

## 2000 Entry Draft

Rd(overall)	Player Chosen
2(10)	Mike Regan
2(14)	Aaron Wilson
3(25)	Mark Steenhuis
6(50)	Charlie Parsons
6(51)	Willy Buckland
7(59)	Greg Tregunno
8(68)	Darryl McDonald
9(77)	Jake Henhawk

#### 1999 Entry Draft Rd(ove

1(6) 3(18)

4(26)

5(34)

6(42)

7(50)

erall)	Player Chosen
	Scott Stewart
	Rob Kirby
	Ken Montour
	Hamilton Pollard
	Kevin Howard
	Dennis DeBusschere

#### From Princeton University Salisbury University Syracuse University University of Delaware Cortland State Burnaby, BC University of Maryland Georgetown University

Salisbury University

## From Victoria, BC Whittier College Port Coquitlam, BC Whittier College New Westminster, BC Coquitlam, BC Whittier College Svracuse University Coquitlam, BC

From Syracuse University Mississauga, ON University of Massachusetts Halton Hills, ON Orangeville, ON Whitby, ON Clarington, ON Toronto, ON Siena College

#### From Orangeville, ON Peterborough, ON University of North Carolina Hofstra University Duke University Orillia, ON Univ. of Massachusetts Johns Hopkins University University of North Carolina Marymount College

From Butler University Kitchener, ON St. Catharines, ON Kitcheners, ON Bulinaton, ON Burlington, ON St. Catharines, ON Six Nations, ON

# From

Burlington, ON Whitby, ON Six Nations, ON Penn State University Edmonton, AB University of Delaware

Halton Hills Jr B Peterborough Jr. A Delta Jr. A Niagara Jr. B Six Nations Potomac State College

From Nanaimo Orangeville University of Delaware New Westminster Seton Hill Coquitlam New Westminster

### From Cornell Peterborough, ON

Robert Morris Robert Morris Langley, BC Orangeville, BC Lovola New Westminster, BC Victoria, BC

#### From Coquitlam, BC Orangeville, ON

Six Nations, ON Orangeville, ON Armv Mars Hill Robert Morris

# VANCOUVER WARRIORS ALL-TIME COACHING HISTORY

<b>Season</b> 2000 2001	<b>Coach</b> Sanderson, Terry Sanderson, Terry Total	<b>Reg</b> Won 6 5 11	<b>Jular Seas</b> Lost 6 9 15	on Win Pct. .500 .357 .423	<b>Won</b> - - 0	Playoffs Lost - 0	Win Pct. - - .000
2002 2003	McMahon, Bob McMahon, Bob Total	14 8 22	2 8 10	.875 .500 .688	1 - 1	1 - 1	.500 - .500
2004 2005	Mouradian, Johnny Mouradian, Johnny Total	11 4 15	5 12 17	.688 .250 .469	0 - 0	1 - 1	.000. - 000.
2006 2007 2008	Christianson, Walt Christianson, Walt Christianson, Walt Total	5 9 9 23	11 7 7 25	.313 .563 .563 .479	- 1 0 1	- 1 1 2	.500 .000 .333
2009	Dowling, Jeff Total	3 3	7 7	.300 .300	0	0	- 000.
2010 2011 2012 2013 2014	Hall, Chris Hall, Chris Hall, Chris Hall, Chris Hall, Chris Hall, Chris Total	4 11 8 3 9 4 39	2 5 8 7 7 14 43	.667 .688 .500 .300 .563 .222 .476	1 3 2 - 2 - 8	1 0 1 - 1 3	.500 1.000 .667 .667 .727
2012	Webster, Art Total	1 1	5 5	.167 .167	-0	0	- .000
2015 2016	Perreault, Dan Perreault, Dan Total	5 3 8	13 7 20	.278 .300 .286	- - 0	- - 0	- - 000.
2016 2017 2018	Batley, Jamie Batley, Jamie Batley, Jamie Total	2 9 2 13	6 9 16 31	.250 .500 .111 .295	0 - 0	- 1 - 1	.000. - 000.
2019	Gill, Chris Total	5 5	13 13	.278 .278	-	-	-
	Grand Total	140	186	.429	10	8	.556

# VANCOUVER WARRIORS ALL-TIME SCHEDULE & RESULTS

2000 Sease Date 1/7/2000 1/14/2000 2/5/2000 2/5/2000 2/11/2000 3/11/2000 3/17/2000 4/2/2000 4/8/2000 4/15/2000	Opponent @ Philadelphia vs. PIT CrosseFire @ NY Saints @ Buffalo vs. Syracuse @ Rochester vs. Toronto vs. NY Saints @ Syracuse vs. Philadelphia @ Toronto vs. Buffalo	Result L 11-12 W 21-19 L 16-17 L 17-21 W 13-12 W 17-15 W 8-7 W 16-6 W 17-6 L 12-13 L 8-17 L 13-15
2001 Sease Date 12/29/2000 1/5/2001 1/11/2001 1/20/2001 2/9/2001 2/16/2001 2/16/2001 2/18/2001 3/9/2001 3/17/2001 4/7/2001 4/14/2001	Opponent Result	W 11-10 L 4-7 L 11-12 L 9-18 W 13-10 W 15-8 L 15-18 L 11-13 W 11-8 L 13-18 L 13-18 L 14-17 L 7-14 L 4-9
2002 Sease Date 11/16/2001 11/24/2001 12/1/2001 12/21/2001 12/21/2002 1/19/2002 2/2/2002 2/8/2002 2/9/2002 2/16/2002 2/23/2002 3/9/2002 3/15/2002 3/15/2002 4/6/2002 4/13/2002	Diponent Result vs. NJ Storm @ Rochester vs. Philadelphia @ NJ Storm vs. NY Saints vs. Rochester vs. Ottawa @ Calgary @ NY Saints vs. Columbus @ Buffalo @ Washington Power vs. Buffalo @ Columbus @ Montreal vs. Montreal vs. Rochester vs. Toronto	W 20-16 L 16-22 W 20-16 W 13-5 W 20-8 L 14-17 W 18-17 W 12-7 W 13-8 W 13-12 W 11-9 W 17-9 W 15-14 W 20-15 W 14-13 W 14-6 W 14-10* L 12-13*\$

2003 Season			
Date	Opponent	Result L 9-13 W 10-8 L 10-11 W 12-9 L 13-14 L 9-12 L 13-14 L 11-16 W 19-15 W 11-8 W 11-7 W 13-8 L 15-16 L 16-19 W 14-13 W 12-8	
2004 Seaso	on		
Date 1/2/2004 1/10/2004 1/23/2004 1/25/2004 2/8/2004 2/8/2004 2/14/2004 2/20/2004 3/13/2004 3/20/2004 3/27/2004 4/2/2004 4/2/2004 4/10/2004 4/18/2004	Opponent @ Colorado vs. Colorado vs. Philadelphia @ Anaheim @ Arizona @ Vancouver Ravens @ Rochester @ Calgary vs. Arizona vs. Calgary vs. Vancouver Ravens @ Colorado vs. Anaheim @ Anaheim vs. Calgary vs. Arizona vs. Calgary vs. Arizona vs. Calgary	Result L 8-17 W 13-12 W 12-10 W 8-7 L 13-16 W 13-11 L 9-10 W 19-12 W 13-12 L 14-17 W 15-11 L 6-18 W 16-13 W 12-9 W 14-13 W 19-13 L 14-15*	
2005 Sease Date 1/7/2005 1/8/2005 1/21/2005 1/22/2005 2/5/2005 2/4/2005 3/12/2005 3/12/2005 3/12/2005 3/19/2005 3/25/2005 3/26/2005 4/8/2005 4/16/2005	Deponent @ Calgary vs. Calgary @ Arizona vs. Minnesota vs. Colorado @ Philadelphia vs. Colorado @ Colorado @ Colorado @ Arizona vs. Arizona @ Calgary vs. Calgary vs. Calgary vs. Calgary vs. Anaheim @ Anaheim vs. Rochester @ Buffalo	Result W 12-10 L 10-14 W 14-13 L 8-9 W 12-10 L 13-14 L 6-14 L 8-14 L 12-13 L 10-12 L 11-15 L 10-11 W 15-14 L 12-13 L 7-8 L 10-13	

2006 Seas	on	
Date 1/6/2006 1/13/2006 1/13/2006 1/21/2006 2/11/2006 2/11/2006 3/11/2006 3/25/2006 3/31/2006 4/1/2006 4/1/2006 4/1/2006 4/15/2006	Opponent         @ Edmonton         @ Colorado         vs. Colorado         vs. Philadelphia         vs. Portland         @ Colorado         @ Rochester         vs. Edmonton         vs. Calgary         @ Portland         ws. Buffalo         @ Calgary         vs. Portland         @ Arizona         ws. Arizona	Result W 10-9 L 7-9 W 10-7 L 7-10 L 8-15 L 7-8 W 13-12 W 12-11 W 14-13 L 10-11 L 9-11 L 10-12 L 6-9 L 8-9 L 8-9 L 13-16 L 7-12
2007 Seas	on	
Date 1/5/2007 1/12/2007 1/13/2007 1/26/2007 2/3/2007 2/24/2007 3/22/2007 3/22/2007 3/25/2007 3/25/2007 3/31/2007 4/6/2007 4/12/2007 4/13/2007 4/21/2007 4/28/2007	Opponent vs. Rochester @ Calgary vs. Arizona @ Philadelphia vs. Chicago vs. Calgary @ NY Titans @ Edmonton vs. Portland @ Portland vs. Edmonton @ Arizona @ Portland vs. Edmonton @ Colorado ws. Colorado @ Colorado @ Arizona	Result L 11-14 W 17-16 L 11-14 L 8-9 L 10-11 L 11-15 W 12-11 W 11-9 W 17-8 W 9-7 W 14-7 L 9-10 W 9-8 W 9-8 L 12-13 W 11-10 W 15-14* L 7-9*
2008 Seas Date 1/12/2008 1/25/2008 1/26/2008 2/2/2008 2/9/2008 2/23/2008 3/8/2008 3/22/2008 3/22/2008 3/29/2008 4/5/2008 4/5/2008 4/13/2008 4/13/2008 4/18/2008 5/4/2008	on Opponent @ Calgary vs. Calgary @ Colorado @ NY Titans vs. Minnesota vs. Chicago @ Edmonton @ Colorado @ Philadelphia vs. Calgary @ Edmonton @ Portland vs. Portland vs. Portland vs. Colorado vs. Portland vs. Colorado vs. Portland	Result W 13-12 L 13-16 L 6-11 W 12-7 L 12-14 W 17-11 W 11-8 W 12-8 L 13-16 W 13-12 L 5-12 W 12-9 L 10-12 W 14-6 L 11-12 W 11-6 L 16-18*

# VANCOUVER WARRIORS ALL-TIME SCHEDULE & RESULTS

2009 Sease Date 1/9/2009 1/10/2009 1/18/2009 1/24/2009 2/7/2009 2/27/2009 2/28/2009 3/12/009 3/14/2009 3/28/2009 3/29/2009 4/3/2009 4/3/2009 4/11/2009 5/1/2009 5/9/2009	on Opponent vs. Calgary @ Minnesota vs. Rochester @ Calgary vs. Edmonton @ Portland vs. Colorado @ NY Titans vs. Colorado vs. Edmonton vs. Portland @ Portland @ Portland ws. Minnesota @ Colorado @ Toronto @ Portland @ Portland @ Calgary	<b>Result</b> L 10-12 L 7-10 W 16-6 L 13-16 W 16-6 L 13-16 W 14-9 L 10-16 L 14-15 L 11-14 W 11-10 L 12-14 W 13-8 W 18-8 W 18-8 W 11-10 L 11-15 W 20-16* L 5-17*
2010 Seas Date 1/9/2010 1/15/2010 1/22/2010 1/23/2010 2/5/2010 2/13/2010 2/13/2010 2/19/2010 3/13/2010 3/27/2010 3/27/2010 4/2/2010 4/17/2010 4/17/2010 5/8/2010 5/8/2010	on Opponent vs. Colorado vs. Edmonton vs. Buffalo @ Calgary @ Colorado vs. Minnesota vs. Calgary @ Boston @ Calgary @ Colorado vs. Colorado vs. Colorado vs. Colorado @ Edmonton @ Orlando vs. Edmonton vs. Rochester vs. Minnesota vs. Edmonton vs. Edmonton vs. Rochester vs. Minnesota vs. Edmonton vs. Toronto	<b>Result</b> W 17-8 W 15-7 W 13-11 W 16-15 W 12-11 W 12-9 L 12-16 L 9-13 L 9-11 W 12-11 W 12-11 W 15-14 W 12-9 L 13-14 W 17-7 L 13-14 W 14-9 W 14-10* W 12-11* W 15-11*\$
2011 Sease Date 1/8/2011 1/9/2011 1/14/2011 1/22/2011 2/5/2011 2/5/2011 2/12/2011 3/13/2011 3/25/2011 4/1/2011 4/2/2011 4/9/2011 4/9/2011 4/30/2011 5/7/2011 5/7/2011	Deponent @ Colorado vs. Calgary vs. Minnesota @ Calgary @ Minnesota @ Colorado @ Edmonton vs. Colorado @ Edmonton vs. Colorado @ Edmonton vs. Colorado @ Edmonton vs. Calgary vs. Boston @ Toronto @ Buffalo vs. Ninnesota vs. Rochester @ Minnesota @ Calgary @ Toronto	<b>Result</b> W 11-10 L 11-13 L 8-16 W 19-14 L 10-11 W 10-8 L 12-14 L 14-15 W 20-7 W 18-10 L 13-17 W 9-8 L 12-13 W 10-9 W 16-15 L 10-18 W 14-8* W 10-8* L 7-8*\$


012 Seas		Result
Date 1/14/2012	Opponent vs. Calgary	L 10-13
1/21/2012	@ Philadelphia	L 10-13 L 9-10
1/28/2012	vs. Edmonton	L 5-16
2/4/2012	@ Buffalo	W 11-10
2/10/2012	vs. Calgary	L 11-12
2/18/2012	@ Rochester	L 12-15
2/24/2012	vs. Minnesota	L 7-15
3/3/2012	@ Toronto	W 14-9
3/10/2012	@ Colorado	L 11-13
3/11/2012	vs. Colorado	W 11-8
3/24/2012	@ Edmonton	L 9-10
3/25/2012	vs. Minnesota	W 20-13
3/31/2012		L 11-13
4/14/2012		L 9-14
4/20/2012	0	L 13-16
4/28/2012	vs. Buffalo	L 16-17
2013 Seas	<b>a</b> n	
Date	Opponent	Result
1/5/2013	vs. Rochester	W 13-12
1/12/2013	@ Colorado	W 17-13
1/20/2013	vs. Edmonton	L 10-18
1/25/2013	@ Edmonton	W 12-10
1/26/2013	@ Minnesota	L 14-15
2/2/2013	@ Rochester	L 6-7
2/9/2013	vs. Colorado	W 13-6
2/15/2013	@ Edmonton	L 10-15
2/23/2013	vs. Calgary	W 16-14
3/3/2013	vs. Minnesota	W 11-8
3/9/2013	@ Philadelphia	W 16-10
3/16/2013	@ Minnesota	L 5-12
3/30/2013	vs. Calgary	L 11-13 W 12-11
4/6/2013 4/13/2013	@ Calgary vs. Buffalo	L 10-15
4/13/2013	vs. Philadelphia	W 17-13
4/27/2013	vs. Edmonton	W 12-11*
5/4/2013	@ Calgary	W 14-13*
5/11/2013	vs. Rochester	L 10-11*\$
2014 Seas	on	
Date	Opponent	Result
1/4/2014	@ Colorado	L 12-13
1/11/2014		W 8-5
1/17/2014	vs. Colorado	W 14-13
	@ Calgary	L 12-15
1/25/2014	vs. Edmonton	L 8-9
1/31/2014	@ Toronto	L 12-17
2/1/2014	@ Philadelphia	L 9-15
2/8/2014	vs. Colorado	L 9-10
2/14/2014	@ Colorado	W 19-9
2/15/2014	@ Calgary	L 9-20
3/8/2014	@ Edmonton	L 9-10
3/21/2014	vs. Calgary vs. Buffalo	L 8-13 W 12-8
3/29/2014		
4/5/2014 4/12/2014	vs. Toronto @ Rochester	L 9-17 L 7-10
4/12/2014 4/19/2014	vs. Philadelphia	L 11-15
4/19/2014	@ Edmonton	L 5-10
4/26/2014	vs. Calgary	L 8-14

2015 Season				
Date	Opponent	Result		
1/3/2015	@ Calgary	W 18-14		
1/10/2015	vs. Toronto	L 11-20		
1/17/2015	vs. Buffalo	L 13-14		
1/24/2015	@ Colorado	L 9-20		
1/31/2015	vs. Colorado	W 16-13		
2/14/2015	vs. Calgary	W 13-9		
2/21/2015	@ Calgary	L 13-16		
2/28/2015	vs. Minnesota	W 21-15		
3/14/2015	@ Edmonton	L 7-19		
3/21/2015	vs. Colorado	L 11-14		
3/29/2015 4/3/2015	@ Colorado @ Edmonton	L 6-12 L 14-15		
4/4/2015	vs. Edmonton	L 10-17		
4/10/2015	@ Toronto	L 7-14		
4/12/2015	@ NE Black Wolves	W 11-9		
4/18/2015	vs. Rochester	L 9-13		
4/25/2015	@ Buffalo	L 9-17		
5/2/2015	vs. Calgary	L 13-14		
2016 Seas Date	on Opponent	Result		
1/9/2016	vs. NE Black Wolves	L 7-17		
1/15/2016	@ Saskatchewan	W 13-11		
1/23/2016	vs. Colorado	L 5-14		
1/30/2016	@ Calgary	L 13-15		
2/6/2016	vs. Colorado	W 15-7		
2/13/2016	@ Rochester	L 15-16		
2/20/2016	vs. Calgary	W 14-13		
2/27/2016	@ Colorado	L 10-11		
3/5/2016	vs. Buffalo	L 8-13		
3/13/2016	@ Toronto	L 6-9		
3/19/2016 3/25/2016	vs. Saskatchewan @ Buffalo	L 16-24 L 10-17		
4/2/2016	vs. Toronto	L 11-13		
4/9/2016	@ Calgary	L 12-16		
4/16/2016	vs. Calgary	W 13-12		
4/23/2016	vs. Saskatchewan	W 14-12		
4/29/2016	@ Colorado	L 10-11		
4/30/2016	@ Georgia	L 6-14		
2017 Season				
Date	Opponent	Result		
1/6/17	@ Calgary	W 12-11		
1/7/17	@ Colorado	W 15-9		
1/14/17	vs. Calgary	L 10-14		
1/21/17	@ Buffalo	L 15-21		
1/27/17	@ Saskatchewan	L 12-16		
1/28/17 2/12/17	vs. Georgia vs. Colorado	L 12-14 L 9-10		
2/12/17	@ Calgary	W 13-10		
2/25/17	vs. Rochester	L 8-12		
3/4/17	vs. Saskatchewan	W 13-9		
3/12/17	@ Colorado	W 10-6		
3/17/17	vs. Buffalo	L 11-15		
3/25/17	@ Toronto	L 7-13		
3/31/17	vs. Toronto	W 14-11		
4/8/17	@ Saskatchewan	L 12-16		
4/15/17	vs. Calgary	W 15-11		
4/22/17 4/29/17	vs. Colorado @ NE Black Wolves	W 13-7 W 17-16		
4/2 <i>3/11</i> 5/6/17	vs. Colorado	L 12-13*		
515111		21210		

# VANCOUVER WARRIORS ALL-TIME SCHEDULE & RESULTS

# 2017 Season

2017 Season				
Date 1/6/17 1/7/17 1/2/17 1/2/17 1/28/17 2/12/17 2/12/17 2/12/17 2/25/17 3/4/17 3/12/17 3/12/17 3/25/17 3/31/17 4/8/17 4/22/17 4/29/17 5/6/17	Opponent @ Calgary @ Colorado vs. Calgary @ Buffalo @ Saskatchewan vs. Georgia vs. Colorado @ Calgary vs. Rochester vs. Saskatchewan @ Colorado vs. Buffalo @ Toronto vs. Toronto @ Saskatchewan vs. Calgary vs. Colorado @ NE Black Wolves vs. Colorado	Result W 12-11 W 15-9 L 10-14 L 15-21 L 12-16 L 12-14 L 9-10 W 13-10 L 8-12 W 13-9 W 10-6 L 11-15 L 7-13 W 10-6 L 11-15 L 7-13 W 10-11 L 12-16 W 13-7 W 13-7 W 17-16 L 12-13*		
2018 Sease	n			
Date 12/8/17 12/15/17 12/29/17 1/6/18 1/13/18 1/26/18 1/27/18 2/3/18 2/10/18 2/16/18 2/24/18 3/31/18 3/24/18 3/31/18 4/13/18 4/21/18	<b>Opponent</b> vs. Colorado @ Calgary @ NE Black Wolves vs. Toronto @ Buffalo @ Colorado vs. Georgia @ Saskatchewan vs. Saskatchewan vs. NE Black Wolves @ Saskatchewan vs. Colorado @ Colorado ws. Calgary vs. Saskatchewan vs. Calgary vs. Saskatchewan vs. Calgary @ Georgia	$\begin{array}{c} \textbf{Result} \\ L 8-15 \\ L 12-15 \\ L 9-13 \\ L 7-24 \\ W 11-10 \\ L 13-14 \\ L 12-16 \\ L 9-11 \\ L 9-16 \\ L 12-20 \\ L 11-12 \\ L 10-16 \\ L 10-13 \\ W 13-12 \\ L 9-13 \\ L 10-20 \\ L 11-26 \\ L 10-11 \end{array}$		
2019 Sease Date 12/15/2018 12/21/2018 12/28/2018 1/12/2019 1/12/2019 1/26/2019 2/2/2019 2/16/2019 3/22/2019 3/16/2019 3/22/2019 3/30/2019 4/14/2019 4/20/2019	Opponent @ Calgary	Result W 14-13 L 8-14 L 10-16 L 8-10 L 10-14 L 10-11 W 11-10 L 5-8 W 14-6 L 13-15 L 10-13 W 12-9 L 7-11 L 4-14 L 9-12 W 19-12 L 6-18 L 9-15		



# HISTORY AND RECORDS PRO LACROSSE TIMELINES

# 1986

**3-13-86:** Chris Fritz and Russ Cline incorporate the Eagle Pro Box Lacrosse League. Fritz is named President and Cline Executive Vice President. The League was to play in 1987 with four teams: Washington Wave at the Capital Centre; Baltimore Thunder at the Baltimore Arena; Philadelphia Wings at the Spectrum; and the New Jersey Saints at the Meadowlands Arena.

## 1987

**1-9-87:** The League makes final preparations to begin its first season with each of the four teams playing a six-game schedule, with three games at home and three on the road.

**1-10-87:**The first game in the League features Philadelphia at New Jersey in which the Saints defeat the Wings by the score of 11-8 before a crowd of 5,976 fans.

**1-31-87:**The Philadelphia Wings defeat the New Jersey Saints 17-11 at the Spectrum before a crowd of 14,903, the largest of 1987.

**2-26-87:**The Baltimore Thunder defeat the New Jersey Saints 14-9 in first round playoff action before a crowd of 8,586 at the Meadowlands. The Thunder advances to the championship game.

**3-8-87:** The Washington Wave advances to the championship game by defeating the Philadelphia Wings, 20-15.

**3-21-87**:The Baltimore Thunder, coached by Bob Griebe, defeat the Washington Wave by a score of 11-10 to capture the first League Championship. A crowd of 7.019 was on hand at the Capital Centre.

**3-22-87:** The League announces a total of 124,536 fans attend Eagle Pro Box Lacrosse League games in its first year.

**5-13-87:** The League announces that Darrell Russell has been named Commissioner of the League.

# 1988

**1-2-88:** The League begins its second year with each of the four teams playing an eight-game schedule.

**1-3-88:** The New Jersey Saints and the defending champion Baltimore Thunder open the season in New Jersey. The Saints downed the defending champs 16-10 in front of 7,130 fans at the Meadowlands.

**3-6-88:** The New Jersey Saints eliminate the Philadelphia Wings from the playoffs with a 12-10 victory in front of a crowd of 4,118.

3-20-88: The New Jersey Saints become the second League champions by defeating the Washington Wave, 17-16 before 8,125 fans at the Capital Centre. For the Wave, it was the second time in as many years they reached the championship game, only to come away on the short end of a one-goal game.
5-15-88: The league becomes known as the Major Indoor Lacrosse League. (MILL)

**10-18-88:** The League announces that it will award expansion teams to Detroit and Boston. The teams will begin play in the 1989 season. The Detroit team will be named the Turbos and play in the Joe Louis Arena. Their team colors will be purple, silver and black. The Boston entry will be called the New England Blazers and play their home games at the Worcester Centrum. The Blazers team colors will be green, orange, and white.

**10-27-88:** The League announces that the Saints will relocate to the Nassau Coliseum on Long Island beginning in the 1989 season. The team name will be changed to the New York Saints to reflect their new home.

# 1989

**1-6-89:** The League prepares to open its third season with six teams – Baltimore Thunder, Detroit Turbos, New England Blazers, New York Saints, Philadelphia Wings and Washington Wave. Each of the six teams will play an eight-game schedule, with four home games and four road games.

**1-7-89:** In its first ever regular season game, 12,171 Detroit fans watch the expansion Turbos defeat the Washington Wave, 11-9, in the 1989 League opener. **2-4-89:** The New York Saints defeat the Baltimore Thunder, 12-11, in the lone overtime game of the 1989 season.

**3-19-89:** Regular season attendance figures for the League total 230,724 for 24 regular season games, an average of 9,614 per game.

**4-1-89:** The New York Saints knock the Detroit Turbos out of the playoffs with a 9-8 win.

**4-7-89:** The Philadelphia Wings became the third different team to capture the League Championship. In front of a record post-season crowd of 16,042 Philadelphia fans at the Spectrum, the Wings defeat the New York Saints, 11-10, to win the title.

**4-8-89:** The League announces its attendance figures for the 1989 regular and post-season games. Attendance reached 255,088 in 1989, an average of 9,811 per game.

**6-14-89:** The League announces a new expansion team, the Pittsburgh Bulls. The Bulls will call the Civic Arena home and sport the traditional Pittsburgh colors of black and gold.

## 1990

**1-4-90:** The League prepares to open its fourth season with six teams – Baltimore Thunder, Detroit Turbos, New England Blazers, New York Saints, Philadelphia Wings and Pittsburgh Bulls. Each of the six teams will once again play an eight-game schedule featuring four home and away games.

**1-5-90:** In its first ever-regular season game, 9,213 Pittsburgh fans watch the expansion Bulls defeat the New England Blazers, 14-11, in the League's regular season opener.

**2-17-90:** A crowd of 10,904 witnessed the first regular season double overtime game in League history, as the Philadelphia Wings edge the Baltimore Thunder 13-12.

**3-24-90:** The New York Saints defeat the Philadelphia Wings, 8-5, before the first sellout and largest crowd in League history - 17,177 at the Spectrum in Philadelphia. The Saints victory forces a rematch the next week in the playoffs.

**3-25-90:** The League announces that the 1990 regular season attendance figures reached 262,554.

**3-26-90:** The League announces its first All-Pro teams. First team honors go to Rick Sowell of the Baltimore Thunder, Brad Kotz and John Tucker of the Philadelphia Wings, Brian Nikula of the Pittsburgh Bulls, Jay Fay of the New England Blazers and Ted Sawicki of the Detroit Turbos. Second team honors go to Toby Boucher and Dan O'Neill of the New England Blazers, Tim Welsh of the Baltimore Thunder, Don Borges of the New York Saints, Dave Pietramala of the Pittsburgh Bulls and Ron Martinello of the Detroit Turbos.

**4-7-90:** The Philadelphia Wings become the first team to win two League Championship Games, as the defeat the New England Blazers 17-7, in front of 11,479 fans at the Spectrum.

**4-14-90:** The League announces that attendance for the 26 games were 287,585, an average of 11,060 per game.

**5-27-90:** The League announces that identical twins Paul and Gary Gait, who earned three-time All-American status at Syracuse University, were drafted and signed to play with the Detroit Turbos. The Gaits were the leaders on the Syracuse NCAA Championship teams of 1988, 1989, and 1990.

**12-4-90:** The season schedule is increased from eight games to ten, with each team playing five games at home and on the road.

**12-29-90:** The professional debuts of Detroit rookie twin brothers Paul and Gary Gait was successful, as they paced the Turbos to a 20-16 victory over the Baltimore Thunder.

# HISTORY AND RECORDS PRO LACROSSE TIMELINES

# 1991

**2-8-91:** Rick Nichols is appointed as Vice President and General Manager of the League.

**2-10-91:**The Detroit Turbos outpace the Philadelphia Wings, 14-12, at the Spectrum before 16,642 fans, the largest crowd of the season.

**3-27-91:** 1991 was a record-breaking year, especially in Detroit. Rookies Paul and Gary Gait set new standards in most offensive categories. Paul

scored a record 47 goals, while Gary was second in the league with 32. Gary established new records with 36 assists and 68 points. Both Gait brothers are named First Team All-Pro. As a team, the Turbos set records for goals scored with 184, assists with 227 and total points with 411.

**4-6-91:** The Detroit Turbos defeat the Baltimore Thunder, 14-12, to claim the League's fifth title and the Turbos first. The World Championship Game was attended by 10,814 at the Baltimore Arena.

**4-20-91:** The National Division All-Stars defeat the American Division All-Stars, 25-20, in the inaugural League All-Star Game. A crowd of 7,658 wittesses the All-Star gala at the Spectrum in Philadelphia.

**10-1-91:** The League announces the Buffalo Bandits as an expansion team to join the league for the 1992 season. The Bandits name Bob "Buff" McCready as head coach, Johnny Mouradian as General Manager, and Peter Crawford as assistant coach.

**10-15-91:** The League announces the New England Blazers will move their home games to the historic Boston Garden, and will be known as the Boston Blazers.

## 1992

1-4-92: The expansion Buffalo Bandits lose to the New York Saints, 21-17, in their debut with 9,052 in attendance at the Memorial Auditorium in Buffalo.
2-28-92: The Buffalo Bandits defeat the Philadelphia Wings, 20-11, in their first ever sellout of 16,325 in Memorial Auditorium. It marks the second sellout in League history.

**4-11-92:** For the first time since the League's inaugural season, an expansion team wins the League's World Championship, as the Buffalo Bandits defeat the Philadelphia Wings, 11-10, in an exciting overtime game. The game was broadcast live in Buffalo on Empire Sports Network.

## 1993

**1-9-93:** The League begins its seventh season of indoor lacrosse when the Baltimore Thunder defeats the Boston Blazers, 18-17, before 8,134 fans at the Baltimore Arena.

**2-6-93:** Paul Gait becomes the first League player to score 100 career goals during a six-goal, two-assist night in helping his new team, the Philadelphia Wings, defeat the arch-rival New York Saints, 13-8, before 16,731 at the Spectrum.

**3-13-93:** The "Blizzard of the Century" slams the Northeastern United States, forcing the first cancellations in League history, when three venues (Buffalo, Boston and Philadelphia) are closed because of severe weather conditions. **3-20-93:** The defending champion Buffalo Bandits become the first team to sell out every regular season home game, defeating the Detroit Turbos, 20-14, before 16,325 fans.

**4-10-93:** Buffalo wins their second consecutive League Championship with a 13-12 comeback victory over the Philadelphia Wings before 16,325 in sold out Memorial Auditorium. The Bandits keep their 18-game winning streak alive, the longest in league history. Buffalo joins the Wings as the only team to win back-to-back championships.

6-7-93: Bruce Lucker joins the League as its third owner, heading a minority investment consortium.

**11-30-93:** ESPN signs a six-year agreement, making them the network of the League. Regular season games will be shown on ESPN2, as well as the playoff broadcasts on both ESPN and ESPN2.

**12-8-93:** The League and the Players Association announce a three-year contract agreement.

## 1994

**1-8-94:** The League begins its eighth season when the Detroit Turbos defeat the Baltimore Thunder, 15-8, at the Baltimore Arena.

**1-17-94:** ESPN2's first Monday night broadcast features the Detroit Turbos against the Baltimore Thunder.

**2-26-94:**The record for fewest goals in a game was broken by the Philadelphia Wings when they scored only four goals against the New York Saints, in a 13-4 loss at Nassau Coliseum.

**3-26-94:** Paul Gait of the Philadelphia Wings breaks his own League record of eight goals in a game by scoring ten against the Boston Blazers at BostonGarden.

**4-16-94:** The Philadelphia Wings deny the Buffalo Bandits a third consecutive World Championship by defeating the Bandits, 26-15, in front of a sellout crowd of 16,284 at Memorial Auditorium. The win gives the Wings their third League Championship, the most of any team in the league. ESPN broadcasts the game live from Buffalo, marking the first live telecast by ESPN of a League game.

**8-1-94:** The League announces the Detroit Turbos will discontinue operations for future seasons.

**10-4-94:** The League announces the an expansion team in Rochester, New York will be named the Knighthawks, wear the colors white, teal, purple, and black and will play at the Rochester War Memorial.

## 1995

**1-7-95:** The expansion Rochester Knighthawks won their inaugural game, 12-8, against the New York Saints in the War Memorial.

**1-20-95:** For the first time in League history, Paul Gait (Rochester) played against his twin brother Gary Gait (Philadelphia).

3-11-95: Philadelphia breaks the League's attendance record as 17,380 fans witness the Wings defeat of the Baltimore Thunder in the regular season finale.
4-8-95: The Philadelphia Wings win back-to-back championships by defeating the Rochester Knighthawks, 15-14, in a thrilling overtime game. The Wings have won four League titles in their nine-year history.

**10-3-95:** The League announced the addition of the Charlotte Cobras for the 1996 season. The team will play at the Independence Arena and will wear the colors red, bronze and black.

**10-10-95:** The League announced its 1996 schedule with an expanded 10-game regular season. In addition, the Boston Blazers announced they will play at the new Fleet Center in 1996.

**12-1-95:** The 1996 television schedule was announced with the ESPN2 Game of the Week to be broadcast Monday nights from 7:30 p.m.-9:30 p.m. ET during the season.

**12-30-95:** The League kicks off its 10th Anniversary celebration season as the Baltimore Thunder defeat the Boston Blazers 15-11, before 5,122 fans at the Baltimore Arena

# HISTORY AND RECORDS PRO LACROSSE TIMELINES

# 1996

**1-12-96:** The expansion Charlotte Cobras open their inaugural season at the Independence Arena with a 17-4 loss to the Boston Blazers.

**2-24-96:** The fourth largest crowd in League history (16,818) watched the Philadelphia Wings defeat the Charlotte Cobras 26-11, at the CoreStates Spectrum in Philadelphia.

**4-6-96:** The Philadelphia Wings advance to their fifth consecutive World Championship Game by defeating the Boston Blazers 10-8, in the CoreStates Spectrum. This game marks the final game to be played in the Spectrum building, as the Wings move to the brand new CoreStates Center in 1997.

**4-12-96:** The Buffalo Bandits deny the Philadelphia Wings a third consecutive League World Championship by defeating the Wings 15-10, in front of a soldout Memorial Auditorium in Buffalo. The win gives the Bandits their third League Championship in their history. The game also marks the final League game to be played in the historical Auditorium.

**8-19-96:** The League announces the Charlotte Cobras will discontinue operations for future seasons.

**9-11-96:** The League conducts its annual Entry Draft for the 1997 season via conference call with each team's head coach selecting players over five rounds. The New York Saints selected forward Tim Langton of Towson State as the number one pick in the draft.

## 1997

**1-4-97:** The eleventh season opens with three games, including Rochester playing Buffalo at the Bandits' new home, Marine Midland Arena, in front of a new League record (sellout) crowd of 18,595.

**1-18-97:** The League plays at another new facility as the Philadelphia Wings defeat the visiting Baltimore Thunder 16-11 at the CoreStates Center. **3-15-97:** The Bandits match their opening night league attendance record, taking

on the rival Wings before another capacity crowd of 18,595.

**4-5-97:** Rochester and Buffalo post semi-final playoff victories, marking the first time since 1991 that the League's World Championship Game will not include the Philadelphia Wings.

**4-12-97:** The Rochester Knighthawks claim their first World Championship in the league's final title game during the time it was known as the MILL. The visitors won before the third largest crowd in league history, with 18,055 in attendance at Marine Midland Arena.

7-21-97: A new entity, combining the tradition of the Major Indoor Lacrosse League with two expansion teams and individual team ownership is an-

nounced – the National Lacrosse League. Syracuse, New York (nicknamed Smash and playing at the Onondaga County War Memorial) and Hamilton, Ontario (nicknamed Raiders and playing at Copps Coliseum) are the new professional indoor lacrosse entries.

9-11-97: John Livsey, Jr. is named as the first Commissioner of the National Lacrosse League.

**9-18-97:** A blockbuster trade sees seven-time All-Pro Paul Gait go to the expansion Syracuse Smash in exchange for draft picks and player compensation.

**11-8-97:** A three-year collective bargaining agreement between the NLL and the Professional Lacrosse Players Association (PLPA) is announced.

**11-24-97:** The 1998 regular season schedule is announced, with teams now playing 12 games (six at home and six on the road) and facing their six opponents twice each (once at home and once on the road). In addition, the playoff format will see a best-of-three Championship Series with Semifinal playoff action to still take place in a single-game elimination format.

## 1998

**1-3-98:** The league plays its first ever game in Canada, as the expansion Ontario Raiders make their debut at Copps Coliseum in Hamilton. In the game, Rochester defeated Ontario in overtime, 15-14.

**1-9-98:** A television schedule providing game coverage over regional sports networks Comcast SportsNet, Empire Sports Network, and Home Team Sports is announced.

**1-17-98:** The Smash make their debut in Syracuse, defeating Thruway rival Rochester 14-12 at the Onondaga County War Memorial after starting off the season with two road losses.

**3-21-98:** The largest crowd of the season, 17,077, watch the host Philadelphia Wings drop a 15-14 decision to the New York Saints.

**4-19-98:** Baltimore plays their first post-season contest since 1993 and defeat Rochester to advance to the Championship Series against Philadelphia, who had defeated Buffalo one night earlier.

**4-28-98:** The Philadelphia Wings sweep the best-of-three Championship Series with a 17-12 win over the Thunder after having won 16-12 two days earlier. Game Two marks the first title game appearance by Baltimore since 1991 and the win is Philadelphia's fifth in franchise history. Wings goaltender Dallas Eliuk is named Championship Series MVP.

**7-7-98:** Over 40 players, coaches, and staff members from NLL teams represent their countries at the World Lacrosse Championships in Baltimore.

**9-14-98:** The League announces that for the first time the annual entry draft will be taken out of the office and held on-site, with Empire Sports Network providing coverage from the proceedings at the ESL Sports Centre in Rochester, New York.

**9-22-98:** Syracuse University all-time points leader Casey Powell is the first player chosen overall in the draft, selected by Rochester.

**9-30-98:** The League announces that the Board of Governors have approved the sale of the Ontario Raiders, who will be moved to Toronto where they will play their home games at Maple Leaf Gardens. The 1999 schedule is released; featuring seven teams playing 12 games each (six home, six away). **11-12-98:** Ron Wicks, a former National Hockey League referee, is hired as the League's Director of Officials.

**12-3-98:** Toronto announces that their nickname will be "Rock" and unveils their logo and uniforms.

# 1999

**1-9-99:** Gary Gait of Baltimore scores ten times to tie the record for most goals in one game set by his twin brother Paul almost five years earlier.

**1-22-99:** Casey Powell makes his pro debut with one goal and three assists as Rochester wins in Philadelphia.

**2-20-99:** The All-Star Game is played, with the Canadians defeating the Americans 25-24 in overtime after a dramatic comeback by the Canadians. A crowd of 9,070 at the Blue Cross Arena in Rochester watches the game.

**4-3-99:** The largest crowd of the season, and fifth largest in the almost 13 years of pro indoor lacrosse, 17,573, watch the Philadelphia Wings edge the visiting New York Saints 10-9 at the First Union Center.

**4-9-99:** Three games close out the regular season, with a total of 384,761 fans attending the 42 League games in 1998-99, an average of 9,161 per game, a figure which is 1,400 more than the previous year.

**4-14-99:** Gary Gait is named Most Valuable Player for the fifth straight season. **4-16-99:** A new record is set for fewest goals in a game by one team as the Philadelphia Wings beat Toronto goaltender Bob Watson just twice in a 13-2 Rock win at Maple Leaf Gardens in a Semifinal Playoff Game. The victory, coupled with Rochester's win in Baltimore the next day, sets the stage for a Championship Game in Toronto.

**4-23-99:** The Toronto Rock finish the season with a perfect home record, going a combined 8-0 (regular season and playoffs) after a 13-10 win over the Rochester Knighthawks in the Championship Game before a sellout crowd of 15,691 in Maple Leaf Gardens. The game is televised throughout Canada by CTV SportsNet, and in the United States on ESPN2.

7-1-99: A press conference is held at the Pepsi Arena to announce Albany, New York as an expansion team, the Albany Attack, to be owned by Herb Chorbajian.
8-2-99: A press conference is held at the Civic Arena in Pittsburgh, Pennsylvania to announce that the Baltimore Thunder have moved there and will bere-named.
9-21-99: The Entry Draft is held at Marine Midland Arena in Buffalo, with the Rochester Knighthawks making a trade which enables them to make the first selection overall – 1999 NCAA Division I Outstanding Player and Outstanding Attackman of the Year, John Grant, Jr. from the University of Delaware.

### 2000

**2-12-00:** The Pittsburgh CrosseFire acquire Paul Gait in a mid-season trade with the Syracuse Smash that reunites Paul with his brother Gary Gait for the first time in their pro careers since 1994.

**2-26-00:**18,911 fans pack the First Union Center in Philadelphia to watch their Philadelphia Wings defeat the Pittsburgh CrosseFire 14-8. This is the largest single-game crowd to ever see a professional indoor lacrosse game.

**4-19-00:** Buffalo Bandits Captain and team leading scorer John Tavares, is named the 2000 Most Valuable Player. This marks the first time since 1994 that Gary Gait does not receive MVP honor. John Grant Jr. caps off his breakoutrookie season by capturing the 2000 Rookie of the Year Award.

**4-21-00:** The Rochester Knighthawks defeat the Buffalo Bandits 15-11 in their Semifinal Game to earn their second straight berth in the Championship Game.

**4-22-00:**The Toronto Rock hold off the Philadelphia Wings 14-10 in their Semifinal Game for the right to defend their 1999 title, and set up a rematch of last year's final against Rochester.

**5-6-00:** Kaleb Toth beats Knighthawks goaltender Pat O'Toole with 1.1 seconds remaining in regulation time to give the Toronto Rock a 14-13 victory, and their second straight Championship. Dubbed the "Greatest Professional Indoor Lacrosse Game of All-Time", the 2000 Final is the last sporting event to be held in the historic Maple Leaf Gardens.

9-16-00: The city of Columbus, Ohio is granted an Expansion team.

**9-17-00:** At a press conference at the ESPNZone in New York City, Jim Jennings is named the new Commissioner of the National Lacrosse League. Jennings announces that League's Headquarters will be relocated from Buffalo, New York to Lyndhurst, New Jersey.

**9-20-00:** Commissioner Jim Jennings appoints George Daniel to the position of Deputy Commissioner and General Counsel for the NLL

**1-21-00:** The League holds it 2000 Entry Draft at the Air Canada Centre. The Columbus Landsharks drafted Tracey Kelusky from the University of Hartford as the first overall selection.

**10-16-00:** The sale of the Syracuse Smash is complete and the franchise will be relocated to Ottawa, Ontario. The Ottawa Rebel will begin play in the Core Center in the 2000-2001 season.

**10-25-00:** The Pittsburgh CrosseFire are sold and relocated to Washington D.C., and the franchise is later re-named the Washington Power.

**12-21-00:** The season opens up with the Back-to-Back World Champion Toronto Rock hosting the Ottawa Rebel at the Air Canada Centre. The Rock won by a score of 17-7 in front of a crowd of 13,333.

**12-30-00:** The Washington Power mark the League's return to Washington DC. The Power loses to the Buffalo Bandits by a score of 20-19 at the MCI Center in Washington.

**12-30-00:** The expansion Columbus Landsharks play their first ever game on their home floor at the Nationwide Arena. Columbus loses to New York, 17-12, in front of 8,123.

## 2001

**1-5-01:** The League expands its growth in Canada as the Ottawa Rebel play their first-ever home game at the Corel Centre in Kanata, Ontario. The Rebel loses to the Toronto Rock, 16-7 in front of 12,193 fans.

**3-17-01:** Buffalo Bandits forward John Tavares collected his 86th point to break the League's single season scoring record at the HSBC Arena against the Albany Attack.

**3-28-01:** A press conference is held in Calgary, Alberta to announce the Calgary Roughnecks as the tenth League franchise. The Roughnecks are owned by Calgary businessman Brad Banister. The Roughnecks will play their home games at the Penngrowth Saddledome, starting in the 2001-2002 season.

**3-31-01:** The Toronto Rock sells out the Air Canada Centre. 19,059 fans pack the ACC as the Rock defeat the Columbus Landsharks 11-8. The crowd sets a new League single-game attendance record.

4-9-01: A press conference is held in Vancouver, British Columbia to announce the Vancouver Ravens as the eleventh League franchise. The Ravens will play their home games at General Motors Place, starting in the 2001-2002 season.
4-27-01: In front of the League's largest crowd in history, the Philadelphia Wings won their sixth League Championship Title with a 9-8 win over the Toronto Rock at the Air Canada Centre in front of 19,409 fans. Wings goaltender Dallas Eliuk is named Most Valuable Player.

**5-2-01:** A press conference is held in East Rutherford, New Jersey to announce the New Jersey Storm as the twelfth League franchise. The Storm is owned by former New Jersey Nets All-Star Jayson Williams. The Storm will play their home games at the Continental Airlines Arena in East Rutheford, New Jersey, starting in the 2001-2002 season.

**5-4-01:** A press conference is held in Montreal to announce the Montreal Express as the thirteenth League franchise. Randy Gilles and Michael Holliday are the principal owners. The Express will play their home games at the Molson Centre, starting in the 2001-2002 season.

**8-13-01:** The League relocates its office from Lyndhurst, NJ to New York City. The offices are located in the heart of midtown Manhattan.

**8-20-01:** The League announces a two-year agreement with CNN/Sports Illustrated to be the League's national broadcast partner in the United States for the 2001-02 and 2002-03 seasons. CNN/SI will broadcast 23 games throughout each season, including 17 "Game of the Week" broadcasts and all five playoff games, including the Championship Game in April of 2002.

**8-25-01:** The 2001 Entry Draft is held at the HSBC Arena in Buffalo. The New York Saints use the number one pick to draft Gavin Prout, a high-scoring forward from Whitby, Ontario.

**9-5-01:** The League announces a second national television partner in the United States. HDNet, the world's first all high-definition sports and entertainment network, announces it will carry 34 games during the upcoming season.

**9-11-01:**The terrorist attacks on the World Trade Center claim thousands of lives, including a former member of the New York Saints. John Salerno of Port Washington, New York played for the Saints in 1993. Salerno was an employee of Cantor Fitzgerald Securities, one of the hardest hit firms on September 11th.

**9-20-01:** The League announces Rogers Sportsnet to be the league's national broadcast partner in Canada. Sportsnet will broadcast 26 games during the 2001-2002 regular season. Sportsnet will also carry the 2001-2002 Playoffs, including the Championship Game in April of 2002

**11-16-01:** The 2001-2002 regular season opens with the New Jersey Storm playing their inaugural game. The Storm fall to the Albany Attack by a score of 20-16 at the Pepsi Arena in Albany, New York.

**11-24-01:** The Calgary Roughnecks host the Montreal Express in the inaugural game for both clubs. History is made at the Penngrowth Saddledome in Calgary as the Express defeat the Roughnecks by a score of 32-17. The game sets new League records for most combined goals scored in one game (49), and most goals scored by one team in a single game (32). A crowd of 9,517 saw the historic game.

**11-26-01:** Paul Gait announces that his twelfth season in the League will be his last, set to retire following the 2001-2002 season. The Washington Power forward comes into the season as the League's second-leading goal scorer of all time, trailing only his brother Gary. The eight teams hosting home games against the Washington Power this season begin planning events as part of Paul Gait's Farewell Tour.

**11-29-01:** The Montreal Express hosted their first ever home-game. The Express beat Calgary 23-16 in front of 7,634 at the Molson Centre in Montreal. **11-30-01:** The New Jersey Storm play their inaugural home game. The Storm fall to the New York Saints, 14-9 in front of 7,634 at the Continental Airlines Arena in East Rutherford, New Jersey.

**12-1-01:** The Vancouver Ravens play their inaugural home game at General Motors Place in Vancouver. The Ravens give the crowd of 13,772 much to cheerabout, beating the Toronto Rock 13-12. The crowd makes history as the largest ever to attend the first home game of a new League franchise.

### 2002

**1-12-02:** The league holds its first-ever "Scoop n' Shoot" event. Scoop n' Shoot is a skills competition for children ages 6-14. The first Scoop n' Shoot participants test their skills during halftime of the New York Saints home game against the Philadelphia Wings. The program is an instant success – hundreds of youngsters would take part at Scoop n' Shoot events throughout the season.

**1-26-02:** The Toronto Rock fans make history again. A crowd of 18,543 fill the Air Canada Centre as the Rock defeat the Rochester Knighthawks, 14-9. The crowd is the sixth-largest in League history, and gives Toronto three of the top six single-game attendance records of all-time.

**2-3-02:** In Toronto, fans rally for a young lacrosse player recovering from a tragic accident. 15-year old Dustin Sanderson of Orangeville, Ontario was paralyzed from the waist down after being injured while playing lacrosse. The crowd of 14,515 join the team's corporate sponsors in raising thousands of dollars to assist in paying the medical bills for Dustin's recovery. Dustin conducted the ceremonial opening face-off, and the Toronto Rock defeated the Montreal Express, 17-12.

**3-7-02:** The Ottawa Rebel play for the first time at their new home, the Ottawa Civic Centre. The Rebel had played their first season and half of their second season at the Corel Centre in Kanata, Ontario. In the game, Ottawa loses to the Washington Power by a score of 18-15.

**3-24-02:** A new individual player record is set for assists in a single-season. Albany Attack forward Josh Sanderson tallies four assists, giving him a final total of 68 for the season. Sanderson breaks the previous record of 64, set by Buffalo Bandits forward John Tavares during the 2000-2001 season. The Tavares mark is still the highest for all seasons with fourteen regular season games or less. **3-24-02:** Washington Power forward Paul Gait wins the League scoring title in his final regular season before retirement. Gait tallied 54 goals and 60 assists for 114 points.

**3-24-02:** The 2001-2002 regular season is complete. For the first time in League history, the Champions Cup Playoffs will feature six teams. Albany is the top seed, followed by Toronto, Washington, Rochester, Vancouver and Philadelphia.

**3-28-02:** The League's Board of Governors vote unanimously to raise the price of expansion franchises to three million dollars, U.S. funds. The previous price was one million.

**4-5-02:** In the first semi-final, the Toronto Rock defeat the Washington Power, 12-11 in double overtime. The loss eliminates Washington, and marks the end of Paul Gait's twelve-year career in the League. Gait retires with 404 regular-season goals (second highest of all time), 299 assists (fourth) for a total of 703 points (third). Gait was awarded with the League MVP Award for the 2001-2002 season.

**4-13-02:** The Albany Attack host the Toronto Rock in the 2002 Champion's Cup Final. The Rock defeat the Attack by a score of 13-12 to capture their third title, all won in the past four seasons. 9,289 fans watch the game at the Pepsi Arena in Albany. Toronto forward Colin Doyle was voted Championship Game MVP, scoring three goals and one assist.

**4-21-02:** The 2002 All-Star Game is played at the Mohegan Sun Arena in Uncasville, Connecticut. The All-Stars of the North Team, composed of players from Calgary, Montreal, Ottawa, Rochester, Toronto and Vancouver defeat the All-Stars of the South Team, composed of players from Albany, Buffalo, Columbus, New Jersey, New York, Philadelphia and Washington by a score of 14-10. Toronto Rock forward Steve Toll wins the All-Star Game MVP Award, scoring three goals and adding one assist.

**7-9-02:** The League announces the sale and relocation of the Washington Power franchise to the city of Denver, Colorado. The franchise will play its home games at the Pepsi Center. The team is now owned by Kroenke Sports Enterprises, whose holdings include the Colorado Avalanche, Denver Nuggets, Pepsi Center, and the yet-to-be-named Colorado NLL team. The new team marks the League's first United States team west of the Mississippi River.

8-16-02: The League grants a one-year suspension of operations to the Montreal Express franchise. The Express players will be dispersed to the other twelve NLL clubs via Dispersal Draft, to be held on the day of the 2002 Entry Draft.
9-17-02: The 2002 Entry Draft is held at the Air Canada Centre in Toronto. The Toronto Rock use the first selection to draft defenseman Patrick Merrill of Orangeville, Ontario and Mercyhurst College.

**9-17-02:** A Dispersal Draft of Montreal Express players is held prior to the Entry Draft. The Calgary Roughnecks use the first selection to draft forward Tracey Kelusky, a former number one Entry Draft selection and Rookie of the Year Winner in 2001.

**10-16-02:** The League introduces Labatt Blue as the official beer sponsor of the NLL.

**10-24-02:** Kroenke Sports Enterprises introduces the name and logo of the Colorado Mammoth.

**12-6-02:** New Jersey Storm goaltender Ginny Capicchoni becomes the first woman to play in the NLL. Capicchoni stops ten out of fifteen shots faced in helping the Storm defeat the Buffalo Bandits 14-12 in a preseason contest at HSBC Arena in Buffalo.

## 2003

**1-3-03:** The Colorado Mammoth play their inaugural home game at the Pepsi Center in Denver. The Mammoth treated the home crowd of 16,121 fans to a thrilling 13-12 win in double overtime against the Toronto Rock. The crowd broke the previous record for an inaugural home game attendance, previously held by the Vancouver Ravens (13,772 in 2001).

1-31-03: In front of a sellout crowd of 18,207 at the Pepsi Center, the Colorado Mammoth defeat the New York Saints by a score of 19-13. The crowd was the first of two sellout crowds the Mammoth would host during their first season.
4-11-03: In front of a season high crowd of 13,869 at the Saddledome, the Calgary Roughnecks defeat the Buffalo Bandits 16-14 in their final regular season game. The win propels the Roughnecks to their first franchise playoff appearance.

**5-2-03:** Colorado Forward Gary Gait is named the Most Valuable Player for the 2002-03 season while scoring 61 goals and picking up 35 assists for 96 points. Gait's teammate, Mammoth forward Brian Langtry, also earned Rookie of the Year honors.

**5-3-03:** The Rochester Knighthawks host the Toronto Rock in the 2003 Champion's Cup Final. The Rock defeated the Knighthawks by a score of 8-6 to capture their fourth title, all won in the past five seasons. 11,051 fans attend the game at the Blue Cross Arena in Rochester. Toronto goalie Bob Watson earns Championship Game MVP honors with his 40 saves.

**6-9-03:** The League announces the sale and relocation of the Albany Attack franchise to the city of San Jose, California. The franchise will play its home games at the HP Pavilion. The team will be owned and operated by a partnership consisting of two entities: Silicon Valley Sports and Enter-tainment, themarketing and business arm of the San Jose Sharks of the National Hockey League; the second partnership is a group of investors, lead by John Bergsma and Peter Wendell. The new team marks the League's first United States team on the west coast of the United States.

7-24-03: The League announces the sale and relocation of the New Jersey Storm to Anaheim, California. Home games will be played at the Arrowhead Pond of Anaheim. The team will be operated by the management and staff of the Arrowhead Pond. The new Anaheim team gives the league a presence in the second largest population and television market in the United States.
7-30-03: The League grants a one-year suspension of operations to the Ottawa Rebel franchise. The Ottawa players are dispersed to the other eleven teams via Dispersal Draft. The Anaheim, California franchise selects veteran goaltender Matt Disher with the first selection in the Dispersal Draft.

8-11-03: The League awards the 2004 All-Star Game to the city of Denver. The Colorado Mammoth and Pepsi Center are designated as the host team and arena for the All-Star Game, to be played on February 22nd, 2004.
8-22-03: The League grants a one-year suspension of operations to the New York Saints franchise. The Saints players are declared free agents. The teamplayed its games at the Nassau Coliseum on Long Island.
8-28-03: The League announces the sale and relocation of the Columbus Landsharks to the city of Phoenix, Arizona. The Arizona team will be partially owned and operated by the Phoenix Coyotes of the National Hockey League. The team will join the Coyotes in playing at the brand new Glendale Arena, located in suburban Phoenix.

**9-8-03:** A new divisional format is announced for the regular season. The first ever Western Division will consist of Anaheim, Arizona, Calgary, Colorado, San Jose and Vancouver. The East will consist of Buffalo, Philadelphia, Rochester and Toronto. The top three teams in each division shall earn playoff berths, with the division champions receiving byes. The second and third place finish ers shall face each other in the opening round with the winners facing their respective division champions in the semi-final round. The semi-final winners shall meet in the 2004 Champion's Cup Final with the higher seed hosting. **9-10-03:** The Score network becomes the league's new national broadcast partner in Canada. The Score will consist of fifteen live regular season game broad casts, spread across a "Game of the Week" format. The Score will also carry the 2002-2003 All-Star Game and Playoffs, including the Championship's Cup Game in April of 2003.

9-16-03: Bay Area Lacrosse introduces the name and logo of the San Jose Stealth.

**9-17-03:** Anaheim Lacrosse announces that the team will retain the same Storm logo and colors as used in their previous two seasons in New Jersey. **10-25-03:** The 2003 Entry Draft is held at the Westin Harbour Castle in Toronto. The Vancouver Ravens use the first selection to draft Mark Miyashitafrom Canisius College.

**11-15-03:** Arizona Lacrosse introduces the name and logo of the Arizona Sting. **12-17-03:** League announces a new partnership with Fox Sports Net to broad-cast NLL games to over 50 million homes during the 2003-04 season.

**12-18-03:** Toronto Rock forward Kevin Finneran announced his retirement from the National Lacrosse League after 13 seasons. Coined as the "Iron Man", Finneran holds the record for most consecutive indoor lacrosse games played in league history (138). In his career he accumulated 644 points on 262 goals and 382 assists.

**12-22-03:** The National Lacrosse League announces a return to the YES Network (Yankees Entertainment and Sports Network) for the 2003-04 season. The YES Network will carry eight regular season games with an emphasis on the league's two New York teams, the Buffalo Bandits and the Rochester Knighthawks.

**12-26-03:** The Arizona Sting play their inaugural game at the Glendale Arena against the Vancouver Ravens. The Sting defeated the Ravens 16-12. The Vancouver-Arizona game was part of the Grand Opening Weekend of the Arena, which also serves as home of the Phoenix Coyotes of the National Hockey League.

## 2004

**1-10-04:** The Arizona Sting defeated the Anaheim Storm in triple-overtime, 19-18, in front of 6,476 fans at the Arrowhead Pond in the NLL's first ever regular season game in Southern California. The game marked the first time an NLL game was decided in triple overtime.

**1-10-04:** The San Jose Stealth played their inaugural home opener. The Stealth defeated Colorado by score of 13-12 in front of 8,137 fans at HP Pavilion in San Jose. The Stealth went on to post a regular season home record of 7-1 in their inaugural season.

**1-30-04:** The Colorado Mammoth host a sellout crowd of 18,305 at Pepsi Center in a 14-13 loss to the Calgary Roughnecks. The Mammoth went on to record five sellout crowds on the season.

**2-22-04:** The 2004 All-Star Game was played in front of 16,742 fans at Pepsi Center in Denver, home of the Colorado Mammoth. The crowd was the largestAll-Star Game crowd in league history. The East Division All-Stars defeated the West Division All-Stars by a score of 19-15.

**2-29-04:** Calgary Roughnecks goaltender Curtis Palidwor ties the goals against record for a single regular season game by holding the Arizona Sting to four goals in a 14-4 win. It was the eight time in league history that a team was held to four goals.

**3-6-04:** Arizona Sting goaltender Mike Miron ties the goals against record for a single regular season game by holding the Rochester Knighthawks to four goals in a 14-4 win. Miron tied the record only one week after Curtis Palidworof the Roughnecks tied the same record against the Sting. It is the ninth time in league history that a team was held to four goals.

**3-25-04:** Gary Gait became the first player in league history to reach 1,000 career points. Gait scored six goals and added two assists for eight points to reach the milestone in an 18-6 victory over the San Jose Stealth in front of a sellout crowd of 18,305 at Pepsi Center in Denver.

**5-6-04:** Jim Veltman of the Toronto Rock was named the league MVP for the 2003-04 season. The award was Veltman's first league MVP award. Veltman totaled 12 goals and 53 assists for 65 points and led that league in loose balls for the twelfth time with 179. He has led the league in loose balls for each of his twelve seasons played.

**5-7-04:** The Calgary Roughnecks won their first ever Champion's Cup by defeating the Buffalo Bandits 14-11 at Pengrowth Saddledome in Calgary. The game was played in front of 19,289 fans. The sellout crowd is the largest in Roughnecks history and the second high single game attendance total in NLL history.

**5-15-**05: Legendary coach Les Bartley passes away after an 18 month battle with colon cancer. Bartley served as Head Coach and General Manager of the Toronto Rock between 1999 and 2003. He posted a 51-19 regular season record and 9-1 post-season record in five seasons. He also led the team to a 37-5 regular season home record in the same time. Bartley began his coaching career in 1991 and would go on to lead his teams to eleven Championship games, winning seven League Championships. Four of those seven were with the Rock; back-to-back titles in 1999/2000 and 2002/2003. Prior to coming to Toronto, Bartley coached the Bandits to titles in 1992, 1993 and 1996.

**8-10-04:** The league announces the placement of a franchise in Minnesota. The new team will be owned and operated by Minnesota Sports and Entertain ment, owners of the Minnesota Wild of the National Hockey League. The Minnesota team will enter the league for the 2005 season and play its home games at the Xcel Energy Center in St. Paul.

**10-01-04:** The National Lacrosse League reached a new three-year Collective Bargaining Agreement with the Professional Lacrosse Player's Association (PLPA). The agreement covers the league's 2005, 2006 and 2007 seasons. 10-25-04:Minnesota Lacrosse introduces the name and logo of the Minnesota Swarm.

**12-11-04:** A new pre-season attendance record is set as 14,084 fans come to the Xcel Energy Center in St. Paul for the first home exhibition game of the expansion Minnesota Swarm. The game marks the first professional lacrosse game ever played in the state of Minnesota. The Swarm lose to Colorado by a score of 16-6.

#### 2005

**1-1-05:** The Minnesota Swarm defeated the Rochester Knighthawks, 12-11, in front of 8,532 fans at the Blue Cross Arena in Rochester, to open the 2005 season. The expansion Swarm became only the third expansion team to win their inaugural game.

1-30-05: The league announced a historic television agreement with NBC Sports that would bring the game of lacrosse to network television for the first time in history of the sport. The announcement was made by Ken Schanzer, President, NBC Sports and NLL Commissioner Jim Jennings. NBC would provide live broadcasts of the NLL All-Star Game and Champion's Cup Final.
2-1-05: The league announced a weekly television broadcast schedule in the United States for the remainder of the 2005 season. The league would broadcast the "NLL Game of the Week" into millions of homes each week through its new broadcast partnerships with the America One Television Network and a host of regional sports networks across the country, including Cox Sports Television and Comcast stations across the country.

**2-2-05:** The league announced that the 2005 All-Star Game and Champion's Cup Final would each air on the CNBC Europe and CNBC Asia networks. The two networks, members of the NBC Universal family of stations, reach a combined 50 million homes throughout Europe and Asia.

**2-11-05:** Buffalo Bandits forward John Tavares tallied his 500th career assist in a 20-9 win over the Anaheim Storm as part of an eleven point performance (2G, 9A) that evening. The veteran forward was the first player to ever tally 500 career assists in league history.

**2-19-05:** Buffalo Bandits forward John Tavares reached another career milestone tallying his 1,000th career point in an 11-7 win over the Rochester Knighthawks. Tavares scored seven points on the evening (3 goals, 4 assists) and became just the second ever player to reach the 1,000 career point mile stone. He reached the milestone in his 154th career regular season game, three games quicker than the only other player to reach the milestone, Colorado Mammoth forward Gary Gait. Gait tallied his 1,000th point on March 26, 2004 in his 157th career regular season game.

**2-23-05:** The league announced the television broadcast team for the 2005 All-Star Game, on NBC. Veteran National Hockey League announcer Mike "Doc" Emrick would handle the play-by-play, while Brian Shanahan from the Score would serve as the color analyst. NBC's Mark Morgan would be the sideline reporter.

**2-26-05:** The National Lacrosse League All-Star Game aired live on NBC at 2pm Eastern. The game became the first live broadcast of lacrosse on national U.S. network television. The game was also televised in Canada on The Score, and internationally via CNBC International, CNBC Asia and on Armed Forces Network. The East Division (Buffalo, Minnesota, Philadelphia, Rochester, Toronto) defeated the West Division (Anaheim, Arizona, Calgary, Colorado, San Jose) 11-10 in overtime in front of 11,511 fans at Pengrowth Saddledome in Calgary.

**3-11-05:** Buffalo Bandits veteran forward John Tavares scored his 500th career goal and was just the second ever player to reach the milestone. Tavares netted five goals on the evening and added five assists for ten points in a 23-16 victory over the Minnesota Swarm. After reaching the 500 goals mark, Tavares became the first ever player to reach all three major career milestones - 500 goals, 500 assists, and 1,000 points.

**3-14-05:** The NLL announced an agreement with Bell Express Vu, Canada's leading direct-to-home satellite television company to broadcast games to out-of-market fans on its pay-per-view channels to regions of Canada that are outside of the regional broadcast territories.

**3-24-05:** Legendary lacrosse superstars and twin brothers Paul and Gary Gait were reunited when Paul ended his retirement signing with the Colorado Mammoth. Paul Gait would join his brother, Mammoth captain Gary, for the remaining four games of the regular season and the team's playoff run. He would make his Mammoth debut on April 1 at Minnesota and then returned to Denver for the team's final regular-season home game on April 2 against the Anaheim Storm at Pepsi Center.

**3-31-05:** Veteran Philadelphia Wings forward and all-time franchise scoring leader Tom "Hollywood" Marechek announced he would retire at the end of the 2005 season after 12 seasons in the league, all with the Wings.

**4-11-05:** The league awarded its 2006 All-Star Game to the Toronto Rock, at the Air Canada Centre on Saturday, February 25th, 2006 and the 2006 All-Star Game logo was unveiled.

4-15-05: NLL greats and twin brothers Gary and Paul Gait played their final regular season game in a 13-12 road loss to the Rochester Knighthawks. Gary scored six points (5g, 1a) and Paul scored two points (1g, 1a) in the game.
4-15-05: Veteran Philadelphia Wings forward and all-time franchise scoring leader Tom Marechek played his final NLL game in a 14-12 loss to the Minnesota Swarm and had five points (3g, 2a) in the contest. He retired from the NLL after twelve seasons all with the Wings and as the league's third all-time leading scorer with 773 career points, as the league's fourth all-time goal scorer with 399, and as the league's fourth all-time assists leader with 373.
4-25-05: The Arizona Sting defeat the Colorado Mammoth 16-13 in the franchise's first ever playoff game. The Sting would go on to advance to their first ever appearance in the Champion's Cup Final against the Toronto Rock. Colorado Mammoth veteran forwards Gary and Paul Gait played their final NLL game in the loss to the Sting. Gary scored five points (1g, 4a) and Paul scored a goal in the loss.

**5-6-05:** The league awards a franchise to the city of Edmonton, Alberta to begin play in the 2006 season. The Edmonton franchise plays its home games at Rexall Place, also the home arena of the Edmonton Oilers of the National Hockey League.

**5-11-05:** The league awards a franchise to the City of Portland, Oregon to begin play in the 2006 season. Portland will play their home games at the Global Spectrum-managed Rose Garden home of the NBA's Trail Blazers.

**5-12-05:** Colin Doyle of the Toronto Rock was name the league's Most Valuable Player for the 2005 season. The award was Doyle's first league MVP award. Doyle led the league in scoring during the regular season with 111 points on 42 goals and 69 assists.

**5-14-05:** The 2005 Edge NLL Championship Game is played in front of an NLL record 19,432 fans at the Air Canada Centre in Toronto and in front of a national network television audience in the US on NBC and in Canada on the Score. The Toronto Rock defeated the Arizona Sting 19-13 capturing their fifth title in seven seasons. Colin Doyle was named MVP of the game after leasing the Rock with five goals and three assists.

**5-23-05:** The league announces that the 2005 attendance average was 10,400, a 3% increase over 2004's average of 10,088.

**6-3-05:** The NLL announces that the league will consist of eleven teams for the 2006 season. The eleven-team league will include expansion teams in Edmottton, Alberta and Portland, Oregon. The league announces that Anaheim Storm lacrosse club has suspended operations.

**6-9-05:** The expansion Edmonton team announces the team name to be the Edmonton Rush.

**6-15-05:** The league announces the divisional alignments and an expanded Champion's Cup Playoffs format for the 2006 season. The league continues playing with two divisions, the East (Buffalo, Minnesota, Philadelphia, Rochester, Toronto) and West (Arizona, Calgary, Colorado, Edmonton, Portland, San Jose). The divisional alignments were expanded so the top four teams in each division will advance to the playoffs.

**6-16-05:** The league announces the establishment of the National Lacrosse League Hall of Fame. The Hall of Fame opens with five charter members who have made immeasurable contributions to the league and the sport of lacrosse. The five charter members are league founders Russ Cline and Chris Fritz; legendary lacrosse stars Gary Gait and Paul Gait, and the late Les Bartley, the winningest coach in league history.

**6-21-05:** The Colorado Mammoth announce Hall of Fame forward Gary Gait as Head Coach.

**7-12-05:** The expansion Portland team announces the team name to be the Portland LumberJax and unveils the team logo and colors.

**8-29-05:** The 2005 NLL Entry Draft is held at Rexall Place in Edmonton, home of the Edmonton Rush. The Portland LumberJax selected Georgetown University graduate Brodie Merrill with the first overall selection.

**11-14-05:** The NLL unveils a special logo commemorating the league's 20th season.

**11-15-05:** The NLL and Reebok announce a multi-year exclusive partnership in which all NLL players will use Reebok equipment and will be exclusively outfitted in the brand's footwear and apparel. The partnership makes the brand the official equipment, uniform and footwear provider of the league. The agreement makes Reebok the exclusive licensee of official NLL apparel including authentic and replica jerseys, caps, shirts and additional clothing. **12-30-05:** The league's 20th season begins as the Colorado Mammoth host the Philadelphia Wings at Pepsi Center in Denver, Colorado. The Wings went on to defeat the Mammoth 13-11 in the contest. The game also marked Hall of Fame player Gary Gait's first game as a coach in the league, serving as Colorado Mammoth Head Coach. Prior to the game, the Mammoth retired Gait's #22 jersey.

## 2006

**1-6-06:** The Edmonton Rush play their inaugural game and home opener in front of 11,385 fans at Rexall Place in Edmonton, Alberta. The Rush lost 10-9 in overtime to the San Jose Stealth. The game was only the second time in league history that an expansion team forced overtime in their inaugural game. **1-13-06:** The Portland LumberJax play their inaugural game on the road against the Arizona Sting. The LumberJax fell 12-7 to the Sting.

**1-21-06:** The Portland LumberJax win their inaugural home game 12-11 over the Colorado Mammoth at Rose Garden in Portland, Oregon in front of 9,916 fans.

**2-5-06:** Toronto Rock veteran and team captain Jim "Scoop" Veltman collected his 2,000th loose ball in a 14-10 win over the Calgary Roughnecks. Veltman is the first player in league history to reach the milestone.

**2-16-06:** The NLL announces it has awarded a franchise to the city of Chicago for the 2007 season. The Chicago team becomes the league's twelfth franchise, and it will play its home games at the Sears Centre, a brand new, state-of-theart, indoor arena in Hoffman Estates, a northwest suburb of Chicago.

**2-18-06:** Buffalo Bandits veteran forward John Tavares tied the NLL All-Time Career Points record held by Gary Gait at 1,091 points. Tavares scored the historic point at 8:02 into the third period on an assist to Cory Bomberry in a 14-9 win over the Minnesota Swarm.

**2-23-06:** The Inaugural Class of the National Lacrosse League Hall of Fame was officially inducted into the Hall of Fame. The ceremony was held in Toronto, Ontario as part of the 2006 Hall of Fame and All-Star Game weekend. League founders Russ Cline and Chris Fritz, legendary players Paul and Gary Gait, and the late Les Bartley, the winningest coach in league history, were all enshrined as the first members of the National Lacrosse League Hall of Fame.

**2-24-06:** The Toronto Rock host the Philadelphia Wings in the inaugural Hall of Fame Game, a regular season game played in honor of the first class of the NLL Hall of Fame. The Rock defeated the Wings 12-11 in overtime in front of 16,164 fans at Air Canada Centre.

**2-25-06:** The 2006 National Lacrosse League All-Star Game was held at the Air Canada Centre in Toronto, Ontario, home of the Toronto Rock. The West Division (Arizona Sting, Calgary Roughnecks, Colorado Mammoth, Edmonton Rush, Portland LumberJax, San Jose Stealth) defeated the East Division (Buffalo Bandits, Minnesota Swarm, Philadelphia Wings, Rochester Knighthawks, Toronto Rock) by a score of 14-13 in front of 15,924 fans. Calgary Roughnecks forward Lewis Ratcliff scored the game winning goal with 4.4 seconds remaining. Ratcliff was named the Game MVP.

**3-4-06:** Buffalo Bandits veteran forward John Tavares broke the all-time career points record passing Gary Gait (1,091 points). Tavares scored the record breaking 1,092nd point of his career on an assist to Mark Steenhuis at 11:57 into the second quarter against the Minnesota Swarm. Tavares dished a pass to Steenhuis on the power play, and Steenhuis scored a goal past Minnesota Swarm goaltender Matt Disher.

**4-15-06:** The Portland LumberJax defeated the Minnesota Swarm 13-8 to complete an 11-5 regular season record and winning the West Division regular season title. The LumberJax became the first expansion team in league history to win a regular season title.

**4-28-06:** The National Lacrosse League sets a new attendance record as more than 1 million fans attend NLL games during the 2006 season. The NLL reached the milestone for the first time in the league's 20-year existence hitting the one million mark at the West Division final playoff game between the Colorado Mammoth and Arizona Sting at Pepsi Center.

**5-8-06:** Portland LumberJax Managing Partner Angela Batinovich is named the NLL's Executive of the Year for the 2006 season for successfully introducing the sport of professional lacrosse to Portland and the Pacific Northwest. Batinovich, 25, becomes the leagues first female recipient of the award, and the youngest ever recipient of the award.

**5-11-06:** Buffalo Bandits goaltender Steve Dietrich wins the NLL's 2006 Jet Blue Most Valuable Player award. Dietrich becomes the first goaltender in league history to win season MVP honors. Dietrich led the Bandits to an 11-5 record and to the top overall seed in the 2006 playoffs.

**5-13-06:** The Colorado Mammoth defeat the Buffalo Bandits 16-9 in front of 16,104 fans at HSBC Arena in Buffalo to secure the first championship Colorado Mammoth history. Mammoth forward Gavin Prout is named game MVP scoring four goals and adding three assist for seven points in the win.

**5-13-06:** The National Lacrosse League finishes its 20th season by setting an all-ime single season attendance mark, reaching a total of 1,037,147 fans for the 2006 season, including 88 regular season games, six playoff games, the 2006 All-Star Game in Toronto, and the 2006 RBK NLL Championship Game presented by Edge Active Care. The league season average attendance was 10,804.

**6-12-06:** The National Lacrosse League and OLN announce a historic partnership bringing the NLL to live national television every week throughout the 2007 season. The telecasts will air primarily in primetime on Saturday nights, starting in January and running through mid-April on OLN, which, as of September of 2006 will be known as VERSUS.

**7-11-06**:The National Lacrosse League announces the awarding of a franchise to New York City for the 2007 season. The official announcement was made during a press conference at East River Park in Manhattan by the honorable Michael Bloomberg, Mayor of New York City and National Lacrosse League Commissioner Jim Jennings. The New York team becomes the league's thirteenth franchise and will play it's games at Madison Square Garden.

**7-18-06:** The NLL awards the 2007 All-Star Game to the Portland LumberJax, who will host the contest at Rose Garden on Saturday, March 10th at 10PM Eastern/7 PM Pacific. The announcement was made at Portland City Hall, by NLL Commissioner Jim Jennings, LumberJax Managing Partner Angela Batinovich and Portland Mayor Tom Potter. The league also announced a live national telecast of the 2007 All-Star Game on OLN, which will be changing its name to Versus in September 2006. Versus will telecast NLL games weekly throughout the league's 2007 regular season.

**9-13-06:** The expansion New York franchise announces the team name to be the "New York Titans". The team also unveiled its logo, website and inaugural season schedule. The team will play four home games at Madison Square Garden and four home games at Nassau Coliseum.

**9-13-06:** The 2006 NLL Entry Draft is held at the Theater Lobby at Madison Square Garden in New York City. Ryan Benesch is taken with the first overall selection by the San Jose Stealth.

## 2007

**1-6-07:** The expansion Chicago Shamrox and expansion New York Titans each play their inaugural game as the Shamrox hosted the Titans at Sears Centre in Illinois. Chicago defeated New York 15-12.

**1-20-07:** The expansion New York Titans play their home opener at Madison Square Garden in the first ever professional lacrosse game at the World's Most Famous Arena. The Titans defeated the expansion Chigaco Shamrox 11-9 in front of 13,127 fans.

**1-27-07:** Rochester Knighthawks veteran forward John Grant sets an NLL single game points record. Grant broke out with 15 points on nine goals and six assists in Rochester's 22-18 win over the New York Titans.

**2-1-07:** The NLL & SIRIUS Satellite Radio sign a multi-year broadcasting agreement that makes SIRIUS the exclusive Official Satellite Radio Partner of the NLL. SIRIUS also debuted a weekly one-hour show later in the 2007 season featuring highlights, news and analysis.

**2-16-07:** The NLL inducts the second class into the National Lacrosse League Hall of Fame at a ceremony at the Racquet Club in Philadelphia. Darris Kilgour (Buffalo Bandits), Tom Marechek (Philadelphia Wings) and Mike French (Philadelphia Wings) are officially inducted into the hall. Tom Borrelli (Buffalo News) was officially recognized by the Hall of Fame, becoming the first member of the National Lacrosse League media to be recognized with the honor. **2-17-07:** The Buffalo Bandits defeat the Philadelphia Wings 12-8 at Wachovia Center in Philadelphia in the second ever National Lacrosse League Hall of Fame Game.

**3-10-07:** The Eastern Division defeats the Western Division 20-16 in front of 12,856 fans at Rose Garden in Portland, Oregon, home of the Portland Lumber-Jax, in the 2007 National Lacrosse League All-Star Game. Buffalo Bandits forward Mark Steenhuis was named the game's Most Valuable Player, becoming the first player in NLL history to win two All-Star Game MVP honors. Steenhuis also won the award in 2004.

**3-12-07:** The National Lacrosse League awards its 2008 All-Star Game to the Edmonton Rush, who will host the contest at Rexall Place on Sunday, March 16, 2008.

**3-31-07:** The NLL reaches a milestone as the league plays its 1,000th regular season game. The Minnesota Swarm hosted the Colorado Mammoth at Xcel Energy Center in Minneapolis/St Paul in the historic game. The Mammoth beat the Swarm 11-9.

**5-9-07:** The league announced it has awarded a franchise to the city of Boston. The Boston team becomes the league's fourteenth franchise, and will play its home games at TD Banknorth Garden, the home arena of the NHL's Boston Bruins and the NBA's Boston Celtics. The team also announced that former Philadelphia Wings player Tom Ryan will be Head Coach. The expansion Boston team will begin play in January of 2009.

**5-12-07:** The Rochester Knighthawks defeated the Arizona Sting, 13-11, in the 2007 NLL Championship presented by Edge Active Care at Jobing.com Arena. John Grant was named Championship Game MVP with a three goal, five assist performance. The victory marks the first time Rochester has won the title since 1997.

**5-12-07:** The Rochester Knighthawks defeated the Arizona Sting, 13-11, in the 2007 NLL Championship presented by Edge Active Care at Jobing.com Arena. John Grant was named Championship Game MVP with a three goal, five assist performance. The victory marks the first time Rochester has won the title since 1997.

**9-1-07:** The 2007 NLL Entry Draft is held at Pepsi Center in Denver. Jordan Hall is selected first overall by the New York Titans.

**10-5-07:** The league's new Boston team which will begin play in 2009 unveils their name -- the Blazers -- and logo at a press conference at TD Banknorth Garden.

10-25-07: The NLL reaches a new seven-year agreement with the players' union.

## 2008

**1-19-08:** John Tavares breaks Gary Gait's all-time goal scoring record. Tavares, who had already captured the all-time points and assists records, notched his record-breaking 597th career goal in the third quarter of Buffalo's 17-13 victory over New York.

**2-28-08:** The league honors its newest members of the NLL Hall of Fame. The 2008 class consisted of three inductees: Johnny Mouradian, Tony Resch and Sal LoCascio. The league also recognized Neil Stevens, the second member of the media to be recognized by the Hall of Fame.

**4-12-08:** Despite seeing his team lose 15-14 to Minnesota, Philadelphia Forward Athan Iannucci breaks Gary Gait's single season scoring record of 61 goals. His three goals on the night increased his total to 63, and he went on to finish the season with 71 goals.

**5-17-08:** The Buffalo Bandits defeated the Portland Lumberjax by the score of 14-13 in the 2008 Edge NLL Championship game at HSBC Arena. The event, which aired nationally on ESPN2, drew a sellout crowd of 18,690 fans. Mark Steenhuis captured the game's MVP honors with five goals and one assist. **9-7-08:** The expansion Boston Blazers choose Darryl Veltman with the first overall pick in the 2008 entry draft, held in Boston, MA.

**10-14-08:** All-time great Gary Gait comes out of retirement to play for the Rochester Knighthawks. Gait's rights were acquires in a trade with the Colorado Mammoth.

**11-20-08:** Tom Borrelli, the first media member recognized by the NLL Hall of Fame, passes away at the age of 51. A reporter for the Buffalo News, Borrelli died from complications suffered in an accident while covering a high school football game in Buffalo on November 8th.

**11-25-08:** The league announces the addition of instant replay for officials to review disputed goals and crease violations during games.

## 2009

**1-10-09:** George Daniel is appointed Commissioner of the National Lacrosse League.

**1-17-09:** The expansion Boston Blazers play their first home game at TD Banknorth Garden. The Blazers fall to the Titans, 13-9, in front of 9,313 fans. **2-14-09:** Buffalo Bandits transition player Mark Steenhuis sets two single-game records in Buffalo's 25-10 victory over the Toronto Rock at HSBC Arena. Steenhuis recorded 13 assists to break the previous mark of 11 held by Derek Malawsky and added four goals to finish the contest with 17 points, breaking the previous single-game points record of 15 held by John Grant.

**3-5-09:** Dallas Eliuk and Jim Veltman are inducted into the NLL Hall of Fame at a ceremony in Denver. Eliuk was a legendary goaltender, while Veltman was a team captain and picked up more loose balls than any player in league history. **5-15-09:** Calgary wins its second championship, defeating New York 12-10 in front of 13,042 at Pengrowth Saddledome. Josh Sanderson was named Championship Game MVP, finishing with two goals and three assists.

**8-11-09:** The Titans relocate from New York to Orlando. The Orlando Titans will play home games at Amway Arena.

#### 2010

**2-20-10:** The Boston Blazers defeated the Orlando Titans 12-11 at Amway Arena in the longest game in league history. Blazers forward Sean Morris scored the game winner 16:06 into overtime.

**3-12-10:** The Buffalo Bandits defeated the Toronto Rock, 11-10, in overtime. With the win, Buffalo Bandits Head Coach Darris Kilgour passes Les Bartley for most regular season wins all-time with 94. Kilgour finished the season with 98.

**4-27-10:** The first NLL video game in nearly a decade was released as "NLL Lacrosse 2010 presented by Reebok Lacrosse" became available for the Xbox 360 platform. The game would go on to be named "Best Indie Sports Game of the Year" by a leading video gaming website.

**5-15-10:** The Washington Stealth defeated the Toronto Rock 15-11 in the NLL Championship game at Comcast Arena in front of a sellout crowd of 8,609. Lewis Ratcliff was awarded the Reebok Championship game MVP with five goals. Stealth forward Rhys Duch tied the records for most assists (8) and most points (11) in Championship Game history.

**9-8-10:** The 2010 NLL Entry Draft is held at the Westin Harbour Castle in Toronto. Cody Jamieson is selected first overall by the Rochester Knighthawks. **9-9-10:** The NLL inducts Rich Kilgour, Dan Stroup, and John Tucker into the National Lacrosse League Hall of Fame. The ceremony also took place at the Westin Harbour Castle in Toronto.

#### 2011

**1-8-11:** The league begins its 25th Anniversary season with all teams in action. **2-19-11:** John Tavares becomes the first player in league history to reach 1,500 career regular season points. The league's all-time goals and assists leader reached the milestone with an assist on a goal scored by Brendan Thenhaus in the first quarter of a Buffalo Bandits home game agaisnt the Philadelphia Wings.

**5-12-11:** Calgary Roughnecks transition player Jeff Shattler wins the Most Valuable Player Award for the 2011 season. Shattler becomes the first transition player and the first player in Roughnecks franchise history to win the MVP award.

**5-15-11:** The league's 25th Anniversary Season concludes in thrilling fashion, as the Toronto Rock & Washington Stealth meet in the Championship Game for the second consecutive year. Playing his final game before retirement, Rock goaltender Bob Watson makes 46 saves and is named Championship Game MVP as Toronto holds off Washington 8-7 before a crowd of 14,488 fans at Air Canada Centre. The game airs live across North America on VERSUS & TSN.

**9-20-11:** Bob Watson is inducted into the NLL Hall of Fame, the lone member of the Class of 2011. The Toronto goaltender and six-time champion wins induction in his first year of eligibility.

**9-21-11:** At the 2011 Entry Draft, the Philadelphia Wings select Kevin Crowley of Stony Brook University with the first overall selection.

11-14-11: The league and CBS Sports Network announce a two-year broadcast partnership for regular season and playoff games to air live and in primetime on Saturday nights.

### 2012

**1-21-12:** Colorado Mammoth forward John Grant, Jr. becomes the fifth player in NLL history to record 1,000 career points with an assist on the game-winning goal in a 13-12 overtime win over the Calgary Roughnecks.

**1-27-12:** Toronto Rock captain Colin Doyle ties Steve Toll for the NLL ironman record by playing his 188th consecutive game. Doyle's streak was snapped the following week and surpassed by Shawn Williams later in the season.

**2-25-12:** The 2012 NLL All-Star Game is held in Buffalo, NY for the first time at First Niagara Center, home of the Buffalo Bandits. The West All-Stars defeated the East by a score of 20-18 in front of 13,466 fans while Calgary's Geoff Snider was named ASG MVP.

**3-2-12:** Colorado Mammoth forward John Grant, Jr. becomes just the third player in NLL history to score 500 career goals, joining Gary Gait and John Tavares.

**3-10-12:** Edmonton Rush forward Shawn Williams becomes just the sixth player in league history to record 1,000 career points, joining Gary Gait, John Tavares, Colin Doyle, Josh Sanderson and John Grant, Jr.

**3-17-12:** Edmonton Rush forward Shawn Williams passes Colin Doyle and Steve Toll to set the new NLL record for consecutive games played with his 189th consecutive game. Williams finished the season with an active ironman streak of 196 games.

**3-31-12:** Toronto Rock forward Garrett Billings becomes the first player in NLL history to record a point on each of his team's goals (minimum 10 goals) after recording 15 points (4+11) in Toronto's 15-9 win over the Buffalo Bandits. **4-7-12:** The NLL makes its debut on CBS Sports Network with a live telecast of the Buffalo Bandits 17-7 win over the Philadelphia Wings in Buffalo.

**4-28-12:** Two significant NLL records were broken on the same night. Colorado Mammoth forward John Grant, Jr. set the single-season scoring record with his 116th point of the season on his league-high 50th goal to surpass the 115 points recorded by John Tavares in 2001. Toronto's Garrett Billings set the new single-season assist record with his 82nd assist of year, surpassing Philadelphia's Dan Dawson, who finished 2012 with 78 assists. Both players broke Dawson's previous record of 74 assists shared with Josh Sanderson, both set in 2009.

**5-19-12:** The Rochester Knighthawks defeated the Edmonton Rush at home by a score of 9-6 in the 2012 NLL Championship Game at Blue Cross Arena. Knighthawks forward Cody Jamieson was named game MVP after recording four goals and four assists. The game marked the fifth different NLL team to win the championship over the last five years and the fifth consecutive year in which the home team won the title.

**10-1-12:** At the 2012 NLL Entry Draft, the Edmonton Rush selected Mark Matthews from the University of Denver with the first overall pick. With the second, third and fourth overall selections in the first round, the Minnesota Swarm became the first team in NLL history to hold three of the first four draft picks.

**10-2-12:** Steve Dietrich is inducted into the NLL Hall of Fame as the lone member of the Class of 2012. The 18-year veteran goaltender won a champion-ship with Rochester in 1997 and became the first goalie in NLL history to be named league MVP in 2006.

**11-12-12:** The NLL, in partnership with The Lacrosse Network, announces that the league's online game broadcasts will air live on YouTube during the 2013 season.

### 2013

**1-5-13:** The 2013 season, the 27th year of professional indoor lacrosse, begins with the Washington Stealth hosting the defending champion Rochester Knighthawks.

**1-26-13:** Buffalo Bandits forward Shawn Williams plays in his 200th consecutive game. The NLL's ironman finished the 2013 season with an active streak of 212 straight games played.

**3-30-13:** Colorado Mammoth forward John Grant, Jr. surpasses Gary Gait (1,165) to move into third on the league's all-time scoring list behind John Tavares and Colin Doyle.

**4-20-13:** The playoff race concludes in thrilling fashion with a record crowd of 19,070 at sold-out First Niagara Center for the regular season finale between the Buffalo Bandits and Rochester Knighthawks. Rochester goaltender Matt Vinc passes Rob Blasdell (644) to set the new NLL single-season saves record (662). The 12-11 overtime win by the Calgary Roughnecks over the Edmonton Rush in the finale marked the fifth-longest game in NLL history (70:05). One of the most competitive regular seasons in league history, 22 of the 72 games were decided by just one goal (30%).

**5-9-13:** Calgary Roughnecks forward Shawn Evans wins the Most Valuable Player award for the 2013 season. Evans lead the league with 112 points, tied for fifth-most in league history, while his 80 assists were the second-most in NLL single-season history.

**5-11-13:** The Rochester Knighthawks defeat the Washington Stealth in the 2013 NLL Championship Game by a score of 11-10 before a sold-out crowd at Langley Events Centre in British Columbia. The contest, which aired live on CBS Sports Network, marked 12th title game in league's 27-year history decided by just one goal. Knighthawks become just the sixth team to win back-to-back championships and the first team in a decade to do so. Rochester's Cody Jamieson wins second Championship Game MVP award, becomes sixth player to accomplish the feat and only the second to do it consecutively.

8-2-13: NLL returns to British Columbia as the Stealth franchise relocates from its previous home in Everett, Washington to the Langley, B.C. The Vancouver Stealth will begin play at Langley Events Centre during the 2014 NLL season.
8-23-13: First-ever Jr. NLL Tournament takes place at Toronto Rock Athletic Centre in Oakville, Ont. with six of the league's nine teams represented by youth teams during the weekend-long event.

9-16-13: The 2013 NLL Entry Draft at Toronto Rock Athletic Centre is broadcast live on The Lacrosse Network. The Minnesota Swarm selected Logan Schuss from Ohio State University with the first overall pick, in addition to three more first-round picks, while a total of 55 players were drafted.
10-22-13: League reaches accord with PLPA for new seven-year collective bargaining agreement through the 2020 season. Highlights of the CBA included increase to 18-game regular season schedule, expanded playoff format, division realignment and modifications to the free agency system.

**10-24-13:** New Era, the international lifestyle brand rooted in sports, announces the addition of the NLL to its sports headwear collections. The two-year agreement league makes New Era the league's exclusive cap supplier through the 2015 season.

**11-25-13:** NLL announces Under Armour as the league's new exclusive supplier of performance apparel, footwear and equipment starting with the 2014 season through 2016.

**12-5-13:** The NLL announces that the league's online game broadcasts will air live on YouTube via The Lacrosse Network during the 2014 season.

**12-7-13:** Pat O'Toole is inducted into the NLL Hall of Fame as the lone member of the Class of 2013. The goaltender won two championships during his 16-year career and retired in 2010 as the league's all-time saves leader. The 2003 NLL Goaltender of the Year, who spent 12 years with the Rochester Knighthawks, was a two-time All-Pro and won the 1996 Championship Game MVP award with the Buffalo Bandits.

**12-28-13:** The 2014 NLL season commences with three Face Off 2014 openers to begin the league's 28th year featuring an 18-game schedule per team for the first time along with an expanded playoff format.

## 2014

**1-11-14:** League officially returns to British Columbia with the Vancouver Stealth hosting the Minnesota Swarm for its home opener at Langley Events Centre. Vancouver earned an 8-5 win for the team's first-ever victory at the LEC.

**2-1-14:** Toronto Rock forward Josh Sanderson surpasses Gary Gait (1,165 points) for fourth on the NLL all-time scoring list. By the end of the season, Sanderson moved into seventh in league history in career goals (419) by passing Paul Gait (410) and Tom Marechek (399).

**2-22-14:** Toronto Rock forward Colin Doyle joined John Tavares, Gary Gait and John Grant, Jr. as just the fourth player in league history to register 500 career goals by scoring against the Minnesota Swarm.

**3-1-14:** Doyle joined Tavares as just the second player in NLL history to record 1,300 career points. Doyle also recorded his 800th career assist in the same game against the Calgary Roughnecks, joining Tavares as the only other player to reach that plateau as well.

**3-8-14:** Edmonton Rush become the first team in NLL history to start the regular season with nine consecutive wins after a 10-9 victory over the Vancouver Stealth.

**3-20-14:** League announces partnership with Universal Sports Network to broadcast seven NLL games over the remainder of the 2014 regular season. The NLL "Game of the Week" will be showcased live on UniversalSports. com in addition to airing later on Universal Sports Network.

**3-21-14:** Buffalo Bandits forward John Tavares, the league's all-time leader in goals, assists, points and games played, becomes first player in league history to record 1,700 career points with assist at the 9:29 mark of the first quarter against the Edmonton Rush.

**3-23-14:** League-record 185-game point streak dating back to January 2002 ends for Buffalo Bandits forward John Tavares who was held without a point in a game against the Minnesota Swarm. The Buffalo vs. Minnesota game also marked the first game with a scoreless first quarter in the history of the league.

**3-30-14:** Edmonton Rush set new NLL single-season record for consecutive wins by winning their 13th-straight game, a 13-10 victory over the Toronto Rock, surpassing the 12 straight wins posted by the 2007 Rochester Knighthawks. The Rush won its next game with a 12-11 win over the Colorado Mammoth on April 5 to extend the record to 14 consecutive wins.

**4-5-14:** Buffalo Bandits forward John Tavares scores league-record 800th career goal at the 13:49 mark of the third quarter against the Calgary Roughnecks, continuing historic all-time-scoring run in his 23rd season.

**4-11-14:** Historic 14-0 undefeated start by the Edmonton Rush comes to an end with the team's first loss of the season, an 11-9 defeat to the Colorado Mammoth on the road.

**4-12-14:** Edmonton Rush make NLL history with their league-record 15th regular season win after a 15-11 victory over the Calgary Roughnecks. Despite the new 18-game schedule, Edmonton needed only 16 games to set the record. **4-18-14:** Buffalo Bandits goaltender Anthony Cosmo breaks NLL single-season saves record, surpassing previous record of 662 saves set by Rochester Knighthawks goaltender Matt Vinc in 2013. Cosmo extended the mark by finishing the year with 752 saves.

**4-19-14:** Colorado Mammoth forward John Grant, Jr. joined John Tavares and Gary Gait as just the third player in league history to score 600 goals by scoring in a game against the Minnesota Swarm.

4-26-14: The 2014 NLL regular season and playoff race wraps up with five games in Week 18. Edmonton Rush defeat Vancouver Stealth 10-5 on April 25 to finish the season with a record of 16-2, extending the NLL single-season winrecord to 16 games, en route to the team's first-ever home playoff game.
5-3-14: First round of 2014 NLL Playoffs takes place with single-elimination Division Semifinal games. Buffalo Bandits defeat the Toronto Rock to advance

to East Division Finals while the Calgary Roughnecks beat the Colorado Mammoth in overtime to move on to West Finals.

**5-17-14:** East and West Division Finals end in thrilling fashion as the Rochester Knighthawks edged the Buffalo Bandits at home in overtime of the Game 3 mini-game while the Calgary Roughnecks upset the Edmonton Rush on the road in the 10-minute Game 3 tiebreaker.

**5-31-14:** Rochester Knighthawks make league history as the first team to win three-straight championships after Champion's Cup Finals series Game 3 win at home at Blue Cross Arena over the Calgary Roughnecks. Down 1-0 in the series after a 10-7 road loss in Game 1, Rochester won Game 2 decisively 16-10 and used a last-minute comeback in the tiebreaker for a 3-2 mini-game win to capture its third-consecutive title. Knighthawks forward Dan Dawson named Cup Finals Most Valuable Player.

**8-29-14:** Second-annual Jr. NLL Tournament, hosted by the Toronto Rock featuring 21 youth teams representing NLL franchises, returned to Toronto Rock Athletic Centre for the second-straight year. The Jr. Knighthawks (Bantam & Midget) and Jr. Rock (PeeWee) teams won championships in their respective age groups during the Labor Day weekend event.

**9-3-14:** Pat Coyle & Chris Hall inducted into NLL Hall of Fame Class of 2014 as the league's 22nd and 23rd members. The former defenseman Coyle played 12 seasons in the league, seven years with the Toronto Rock from 1998-2004 and four years with the Colorado Mammoth from 2005-2008, where he won a combined five championships. Hall served as a head coach in the league for 12 seasons, first with the Calgary Roughnecks from 2002-2007 before finishing his coaching career with the Stealth franchise from 2009-2014. After winning a championship with Calgary in 2004, Hall became just the second coach in NLL history to win the Champion's Cup with two different teams when he led the Stealth to its first-ever title in 2010.

**9-19-14:** New England Black Wolves franchise officially introduced at Mohegan Sun Arena in Uncasville, Connecticut. Mohegan Sun and the Mohegan Tribal Gaming Authority (MTGA) entered into a partnership with the owners of the former Philadelphia Wings franchise on August 6 with approval from the league's Board of Governors for the team to relocate for the 2015 season and beyond.

**9-21-14:** First-ever NLL Season Awards Ceremony takes place in Toronto during NLL Draft weekend. Along with NLL All-Pro and All-Rookie Teams, the league honored three finalists for the 10 awards and announced winners including Most Valuable Player. Rochester Knighthawks forward Cody Jamieson won the 2014 NLL MVP award after leading the league with 108 points. Minnesota Swarm forward Logan Schuss, the first overall pick from the 2013 NLL Draft, was voted as the 2014 NLL Rookie of the Year. Earlier in the offseason, the league announced IL Indoor co-editor Bob Chavez as the Tom Borrelli Award winner (NLL Media Person of the Year) for 2014.

**9-22-14:** The 2014 NLL Draft returns to Toronto Rock Athletic Centre with 55 players drafted during the six-round event in Oakville, Ont. which was highlighted by trades and high-profile selections. Ben McIntosh from Drexel University was taken with the first overall pick by the Edmonton Rush while Denver University's Jeremy Noble (Rochester Knighthawks) and University at Albany's Miles Thompson (Minnesota Swarm) rounded out the top three. The league also announced the expansion of the Champion's Cup Finals to a full best-of-three format for the championship series, effective for the 2015 post season.

**11-5-14:** League announces New Era as presenting sponsor for NLL Face Off Weekend 2015 set for January 2-3 as the league opens its 29th season with every team in action. Opening weekend features five games starting with the New England Black Wolves hosting the Buffalo Bandits on Friday, Jan. 2 at Mohegan Sun Arena.

### 2015

**1-2-15:** League's 29th season opens with NLL Face Off Weekend 2015 presented by New Era Cap as New England Black Wolves defeat Buffalo Bandits 12-8 at home in first-ever regular season game at Mohegan Sun Arena. Week 1 culminates with four more home openers for the Bandits, Roughnecks, Swarm and Knighthawks the following night.

**2-28-15:** Rochester Knighthawks forward Dan Dawson becomes just ninth player to score 400 career goals, passing Tom Marechek (399) on the all-time goal scoring list. Dawson finished the 2016 NLL season ranked eighth all-time with 411 career goals, one ahead of Paul Gait (410).

**3-21-15:** Colorado Mammoth forward John Grant, Jr. passes Colin Doyle to move into second all-time in league history with 1,335 career points. Grant finished the 2016 NLL season with 1,366 points, trailing only John Tavares (1,749).

4-11-15: Calgary Roughnecks forward Shawn Evans passes John Grant, Jr. (116) to set new NLL single-season points record with 117th point of the year. Evans finished regular season and extended his league record to 130 points, and tied the league's assists record (83) with Josh Sanderson, all en route to the NLL MVP award in 2015, his second in three seasons. Evans became just fourth player in NLL history to win MVP award more than once.
4-17-15: Colorado Mammoth's John Grant, Jr. passes Gary Gait for second on the NLL all-time goal scoring list with 636th career goal, trailing only John Tavares (815).

**5-2-15:** 2015 NLL regular season concludes in thrilling fashion with five Week 18 games including winner-take-all finale for the final playoff spot in West Division between Calgary Roughnecks and Vancouver Stealth, which Calgary won on the road to clinch postseason berth, 14-13. Toronto Rock finish as top overall seed and first in East with 14-4 record with Edmonton Rush on top in West at 13-5.

**5-8-15:** Rochester Knighthawks defeat Buffalo Bandits at home 14-11 in the East Division Semifinal to advance to fourth-straight East Division Final, this time to take on Toronto Rock.

**5-9-15:** Calgary Roughnecks upend Colorado Mammoth on the road 11-6 in West Division Semifinal and move on to take on Edmonton Rush in West Division Final for second-straight year.

**5-23-15:** After Rochester Knighthawks took Game 1 from Toronto Rock by a score of 10-9, Rock bounces back to even series with 11-8 win over Knighthawks in Game 2 and again with decisive 8-2 win in tiebreaker Game 3 at home. Toronto returns to Champion's Cup Finals for first time since title win in 2011, Rochester's historic league-record streak of three-straight championships comes to an end. After Edmonton Rush edged Calgary Roughnecks at home in Game 1 by a score of 10-8, Roughnecks rebound with 12-9 at home in Game 2 to force tiebreaker Game 3 which the Rush won, 4-1 to make the team's first championship appearance since 2012.

**6-5-15:** Edmonton Rush wins team's first-ever Champion's Cup by defeating the Toronto Rock, 11-10, on a goal by Matthew Dinsdale with 1:02 remaining in Game 2 of best-of-three series to cap off franchise's 10th anniversary year. The Rush won Game 1 of the series on the road, 15-9.

**5-29-15:** Swarm announces franchise's relocation from Minnesota to Metro-Atlanta area ahead of team's inaugural season at Infinite Energy Center in Duluth, GA. Georgia Swarm unveils team to media with introductory press conference in Gwinnett County on July 16.

**6-20-15:** Rush franchise announces relocation from Edmonton to Saskatoon with Saskatchewan Rush's inaugural season at new home of 15,000+ seat SaskTel Centre set for 2016 as team begins title defense after first-ever championship.

8-30-15: 3rd Annual Jr. NLL Tournament featuring 21 youth teams representing NLL franchises returns to TRAC with event hosted by Toronto Rock for the third-straight year. Rochester Jr. Knighthawks complete title sweep with championships in Bantam, Midget and Pee Wee levels. League hands out first-ever 'Tucker Williams Award' and 'Braver Than Brave Award' honors in memory of NLL veteran Shawn Williams' late son who passed away in December 2014.
9-2-15: Lacrosse legend John Tavares announces retirement after league-record 24-year career, all with Buffalo Bandits. Four-time NLL champion retired as league's all-time leader in games played (306), goals (815), assists (934) and points (1,749) and second in loose balls (2,169). Tavares played in record 10 NLL All-Star games and was named to All-Pro Teams an NLL-record 19 times and won league's Most Valuable Player award in 1994, 2000 and 2001.

**9-28-15:** League welcomes 55 prospects selected at 2015 NLL Draft at TRAC in Oakville, Ont. Georgia Swarm drafts Lyle Thompson (Albany) with first overall selection, adds Jesse King (Ohio State), Chad Tutton (UNC) and Randy Staats (Syracuse) with third, fifth and six picks, respectively. Rochester Knighthawks draft Graeme Hossack (Lindenwood) with second overall selection and get Brad Gillies (RIT) at ninth overall, Calgary Roughnecks take Wes Berg (Denver) at fourth overall and Reilly O'Connor (Georgetown) with seventh pick. New England Black Wolves take Dan Lintner (Cornell) with eighth pick in star-studded first round.

9-29-15: NLL Season Awards & Hall of Fame Ceremony returns to Toronto as the league honors finalists and announced winners for 13 awards including Most Valuable Player to Calgary Roughnecks forward Shawn Evans, who led the league with an NLL single-season record 130 points. Edmonton Rush forward Ben McIntosh, the first overall selection from the 2014 NLL Draft, earned 2015 NLL Rookie of the Year honors. Rochester Knighthawks goalie Matt Vinc earns third-straight Goaltender of the Year award as only goalie ever to win the award five times while Edmonton Rush defenseman Kyle Rubisch wins fourth-straight Defensive Player of the Year award as first player ever to win the award four times. Vancouver Stealth's Joel McCready wins league's first-ever Teammate of the Year Award. The Province's Steve Ewen was announced as the 2015 Tom Borrelli Award winner (NLL Media Person of the Year) earlier in the offseason. Terry Sanderson inducted posthumously as 24th member of NLL Hall of Fame and lone inductee of Class of 2015. Sanderson became just fifth coach/general manager in history to receive the league's highest honor. Sanderson was an NLL head coach for seven seasons with Albany from 2000-2006, which included a Champion's Cup win with Toronto Rock in 2005. Sanderson served as Rock's GM for five seasons (2010-2014), highlighted by a title in 2011. Sanderson passed away

suddenly in November 2014 at the age of 62, leaving behind an iconic lacrosse legacy.

**12-28-15:** League announces more than 50 games during 2016 NLL season will be live streamed in partnership with FOX Sports including NLL's own branded channel within FOX Sports GO, the app that provides streaming video of FOX Sports at home or on-the-go.

## 2016

**1-1-16:** League opens 30th anniversary year with NLL Face Off Weekend 2016 presented by New Era Cap as Colorado Mammoth defeat Georgia Swarm in 16-15 thriller at Pepsi Center in Denver. NLL 30th Anniversary Team unveiled with John Tavares, Gary Gait, John Grant, Jr., Colin Doyle and Paul Gait rounding out the top five all-time players as voted by the media.

1-7-16: Nick Sakiewicz appointed Commissioner of the National Lacrosse League. Sakiewicz brings over two decades of experience to the NLL after helping launch Major League Soccer, managing two inaugural MLS teams, building two stadiums, launching an expansion team and raising over half a billion dollars in investment capital, stadium funding, sponsorship and ticket sales.

Sakiewicz succeeds George Daniel, who had served as Commissioner since 2009, and now shifts into legal counsel role with the league. **1-9-16:** A crowd of 9,087 witness the first ever box lacrosse game in the State of

Georgia as the Georgia Swarm beat the Toronto Rock, 12-7.

**2-5-16:** The Saskatchewan Rush get a franchise-record seven goals by Zack Greer as they defeat the Calgary Roughnecks, 19-12.

**2-27-16:** Colorado Mammoth's Adam Jones sets the League record for goals in a quarter by scoring six in a come-from-behind 11-10 win over the Vancouver Stealth.

**3-5-16:** Colorado Mammoth's Adam Jones enters the record books again by scoring in his 56th consecutive game in a 14-13 win over the New England Black Wolves. He broke the previous mark of 55 consecutive games set by John Grant during the 2006-2011 seasons.

**3-25-16:** The Saskatchewan Rush and Vancouver Stealth combine for a seasonhigh 40 goals as the Rush prevail, 24-16. The 24 goals by Saskatchewan are the host by a winning road team since the Montreal scored 32 in defeating the Calgary Roughnecks on Nov. 24, 2001.

**4-23-16:** Buffalo Bandits' Dhane Smith establishes a new League record for scoring with his 131st point in a 15-13 win at Rochester; breaking the old mark set by New England Black Wolves' Shawn Evans. Smith would finish the year with 137 points.

**4-30-16:** Buffalo's Dhane Smith found the record books for the second consecutive week as he scored his 72nd goal of the season in front of a sellout crowd of 19,070. The Bandits defeat the New England Black Wolves, 12-7, for the top overall seed.

**6-4-16:** The Saskatchewan Rush win their second consecutive Champions Cup when Jeff Cornwall scores with 12 seconds left to sweep the Buffalo Bandits, 11-10.

**11-28-16:** The league launched its first OTT platform announcing all games would be streamed live via NLLTV.com.

**12-17-16:** The league unveiled its new logo and branding at Mohegan Sun Arena live on NLLTV.com

## 2017

**1-1-16:** League opens 31st anniversary year with NLL Face Off Weekend 2016-17 presented by New Era Cap with the Toronto Rock defeating the Rochester Knighthawks 12-5 and the Colorado Mammoth defeating the Buffalo Banidts 12-8.

**3-15-17:** League announces partnerhip with Twitter for a Game of the Week to stream live on the platform with the first game featuring the Toronto Rock hosting the Colorado Mammoth.

**3-3-17:** Buffalo Bandit's Anthony Cosmo becomes the first NLL goalie to reach 7,000 Career Saves.

## NATIONAL LACROSSE LEAGUE

**4-1-17:** Vancouver Stealth's Rhys Duch hits the 800 Career Points mark. **4-23-17:** Shawn Evans of the New England Black Wolves reaches his 1,000 Career Point in the NLL.

**4-23-17:** Saskatchewan Rush Head Coach Derek Keenan becomes the Legaue's All-Time Leader in Coaching Victories with 122.

**4-29-17:** Buffalo Bandit's Mark Steenhuis notches his 1,000 Career Point against the Toronto Rock.

**6-10-17:** The Georgia Swarm defeated the Saskatchewan Rush a two game Champion's Cup Final to win the franchises first Championship with the Swarm's Lyle Thompson being named the MVP.

**7-17-17:** Colorado Mammoth's John Grant Jr. announces his retirement from the NLL. The two-time MVP and nine-time All-Pro finishes his career second in League history in goals (668) and points (1,446), and fifth in assists (778). In just six-plus seasons with Colorado, he rewrote the record books and now steps away as the team's all-time leader in goals (235), and finishes second in both assists (317) and points (552).

**7-27-17:** The NLL's CMO Ashley Dabb is recognized in the Leaders 40 Under 40 Class of 2017.

**8-30-17:** The League announced its expansion to have San Diego join play in the 2018-19 under the ownership of Joe Tsai. Steve Govett is appointed the team's President and Josh Gross is named VP of Business Operations.

**9-15-17:** The League announces its 12th expansion market, awarding Comcast-Spectacor a team in Philadelphia.

**9-18-17:** The 2017-18 Draft is held in Oakville, ON with the Buffalo Bandits selecting Josh Byrne as the first overall draft pick.

**10-24-17:** The NLL's 10th franchice San Diego reveals their team name and brand as the San Diego Seals.

**11-10-17:** The League announces NLL Productions expansion, with Mia Gordon heading to be the League's West Coast Reporter and the addition of Ashley Docking to oing Tyson Geick as the League's Lead Reporters.

**11-14-17:** The League announces its Twitter Game of The Week Schedule consisting of 21 regular season games plus playoffs.

**10-29-17:** The NLL's 11th franchice Philadelphia reveals their team name and brand as the Philadelphia Wings.

**12-5-17:** The League announces a partnership with CBS Sports Digital to stream NLL Regular Season and Playoff Games.

12-8-17: The League begins play for its 32nd Season with #FaceOffWknd.

## 2018

**6-9-18:** The Saskatchewan Rush defeat the Rochester Knighthawks in a three game NLL Finals series to claim thier third Championship title.

**6-12-18:** The Philadelphia franchise accounces it will brand the team as the Philadelphia Wings.

**6-18-18:** The NLL approves the purchase of the Vancouver Stealth by the Aquilini family moving the team to the Rogers Arena.

**7-16-18:** The NLL holds the 2018 expansion draft for the Philadelphia Wings and San Diego Seals.

**7-24-18:** League relocated and expands NLL Production office to Philadelphia. **9-13-18:** The NLL announces a franchise will begin play in Halifax in the 2019-20 season. Additionally, Pegula Sports and Entertainement is awarded the Rochester franchise beginning in 2019-20.

**9-21-18:** The Vancouver franchise announces its rebranding as the Vancouver Warriors.

**9-25-18:** The 2018 Entry Draft is held at Xfinity Live! in Philadelphia with the San Diego Seals selecting Austin Staats as the first overall pick.

10-10-18: League relocated and expands NLL Production office to Philadelphia.

## 2019

**12/15/18:** The game returns to Philadelphia as the Wings play their first game, losing 17-15 to the Buffalo Bandits in front of 11,023.

**12/15/18:** The rebranded Vancouver Warriors win their first game, 14-13 in overtime, over the Calgary Roughnecks at the Saddledome.

**12/22/18:** The San Diego Seals play their first-ever game, losing a defensive battle 9-5 to the Calgary Roughnecks.

**12/29/18:** The Rochester Knighthawks open their 25th season with a 13-9 win over the Philadelphia Wings in front of 8.144 at the Blue Cross Arena.

**1/5/19:** Georgia Swarm coach Ed Comeau wins his 100th career game (including playoffs) with a 10-8 win over the Vancouver Warriors.

**1/12/19:** The San Diego Seals play their first home game in front of 11,323 as they defeat the Rochester Knighthawks, 12-10.

**2/9/19:** In the New England Black Wolves 16-13 win over the Rochester Knighthawks, two Black Wolves' reach milestones. Callum Crawford recorded his 900th point of his career while Stephan Leblanc registered his 700th point of his career.

**3/2/19:** In the Saskatchewan Rush's 15-9 win over the Calgary Roughnecks, Evan Kirk became the 14th goaltender in league history to win 50 regular-season games.

**3/16/19:** San Diego Seals' Dan Dawson earns his 858th career assist in a 13-11 win over the Philadelphia Wings, moving him past Colin Doyle for third on the all-time assist leaderboard.

**3/16/19:** Calgary Roughnecks' Dane Dobbie becomes the 13th player in league history to score 400 goals in his career in a 11-9 loss to the Colorado Mammoth. **4/20/19:** Philadelphia Wings' Trevor Baptiste becomes the all-time single-season faceoff wins leader with 362, breaking the previous record of 338 set in 2015 by Buffalo Bandits' Jay Thorimbert.

**4/20/19:** The Calgary Roughnecks set a attendance record for a regular-season game, drawing a sellout crowd of 19,289 during an 18-8 win over the Saskatchewan Rush.

**5/25/19:** The Calgary Roughnecks' Rhys Duch scores 1:12 into overtime to complete a two-game sweep in the finals to defeat the Buffalo Bandits, 14-13, and win their third championship.

# HISTORY AND RECORDS 2018-19 RESULTS

• "				• "			
Gm #	Date (Time ET)	Visitor	Home	Gm #	Date (Time ET)	Visitor	Home
8	Sat, Dec 15	Buffalo 17	Philadelphia 15	62	Fri, Mar 08	Buffalo 12	Philadelphia 11
9	Sat, Dec 15	New England 12	Georgia 16		Sat, Mar 09	Georgia 14	Buffalo 9
10	Sat, Dec 15	Vancouver 14	Calgary 13	64	Sat, Mar 09	San Diego 13	Colorado 10
1	Fri, Dec 21	Toronto 17	Buffalo 12	65	Sat, Mar 09	Toronto 9	Calgary 15
11	Fri, Dec 21	Calgary 14	Vancouver 8	66	Fri, Mar 15	Georgia 15	Rochester 14
12	Sat, Dec 22	San Diego 17	Colorado 12	67	Sat, Mar 16	Rochester 13	Toronto 15
13	Fri, Dec 28	Saskatchewan 11	New England 12	68	Sat, Mar 16	Colorado 11	Calgary 9
14	Fri, Dec 28	Georgia 12	Toronto 11	69	Sat, Mar 16	Buffalo 12	Saskatchewan
15	Fri, Dec 28	Vancouver 10	Buffalo 16	11			
16	Fri, Dec 28	San Diego 5	Calgary 9	70	Sat, Mar 16	Philadelphia 11	San Diego 13
17	Sat, Dec 29	Philadelphia 9	Rochester 13	71	Sat, Mar 16	New England 9	Vancouver 12
18	Fri, Jan 04	Philadelphia 10	Toronto 11	72	Fri, Mar 22	Toronto 5	Georgia 14
19	Sat, Jan 05	Vancouver 8	Georgia 10	73	Fri, Mar 22	Colorado 11	Vancouver 7
20	Sat, Jan 05	Rochester 4	Buffalo 13	74	Fri, Mar 22	Saskatchewan 12	San Diego 13
21	Sat, Jan 05	San Diego 12	Saskatchewan 16	75	Sat, Mar 23	New England 8	Philadelphia 13
	Sun, Jan 06	Calgary 11	Colorado 8	76	Sat, Mar 23	Toronto 6	Buffalo 8
22	Sat, Jan 12	Georgia 13	Philadelphia 11	77	Sat, Mar 23	Calgary 12	Rochester 9
23	Sat, Jan 12	Toronto 11	Colorado 10	78	Sat, Mar 23	Vancouver 4	Colorado 14
24	Sat, Jan 12	New England 16	Calgary 10	79	Sat, Mar 30	Philadelphia 11	Toronto 12
25	Sat, Jan 12	Saskatchewan 14	Vancouver 10	80	Sat, Mar 30	San Diego 16	Calgary 9
26	Sat, Jan 12	Rochester 10	San Diego 12	81	Sat, Mar 30	Vancouver 9	Saskatchewan
27	Fri, Jan 18	Georgia 9	Toronto 14	12			
28	Fri, Jan 18	Calgary 9	San Diego 15	82	Sun, Mar 31	Rochester 13	New England 8
29	Sat, Jan 19	Georgia 12	New England 13	83	Fri, Apr 05	Buffalo 11	Toronto 12
30	Sat, Jan 19	Philadelphia 10	Buffalo 14	84	Fri, Apr 05	San Diego 10	Georgia 17
31	Sat, Jan 19	Rochester 7	Saskatchewan 12	85	Sat, Apr 06	Calgary 18	Philadelphia 13
32	Sat, Jan 19	San Diego 11	Vancouver 10	86	Sat, Apr 06	San Diego 14	New England
33	Sun, Jan 20	Calgary 7	Colorado 12	17	Sai, Api 00	Sall Diego 14	New Lingianu
33 34	Sat, Jan 26	Toronto 13	Philadelphia 12	87	Sat, Apr 06	Toronto 10	Rochester 12
34 35	Sat, Jan 26	Buffalo 13	Rochester 18	88	Sat, Apr 06	Saskatchewan 9	Colorado 7
36		Colorado 10	Vancouver 11	89			Toronto 13
30	Sat, Jan 26	Saskatchewan 10		89 90	Fri, Apr 12	New England 12 Rochester 10	Colorado 9
27	Sun, Jan 27		Georgia 13	90 92	Fri, Apr 12		
37	Sun, Jan 27	Buffalo 15	New England 5		Fri, Apr 12	Georgia 13	Calgary 14
39 40	Fri, Feb 01	Saskatchewan 13	Toronto 16	91 93	Fri, Apr 12	Saskatchewan 14	San Diego 8
40	Fri, Feb 01	New England 8	Georgia 10		Sat, Apr 13	Philadelphia 11	Saskatchewan
38	Fri, Feb 01	Rochester 14	Philadelphia 15	16	0	Dhile de la bie 40	1/
41	Sat, Feb 02	Georgia 16	Rochester 12	94	Sun, Apr 14	Philadelphia 12	Vancouver 19
42	Sat, Feb 02	Colorado 12	Buffalo 15	05	Fri, Apr 19	Colorado 7	San Diego 12
43	Sat, Feb 02	Vancouver 5	Calgary 8	95	Sat, Apr 20	Philadelphia 19	Georgia 14
44	Fri, Feb 08	Vancouver 14	San Diego 6	96	Sat, Apr 20	Vancouver 6	Rochester 18
45	Sat, Feb 09	Colorado 12	Philadelphia 10	97	Sat, Apr 20	New England 6	Buffalo 12
46	Sat, Feb 09	Rochester 13	New England 16	98	Sat, Apr 20	Saskatchewan 8	Calgary 18
47	Sat, Feb 09	Buffalo 19	Georgia 9		Fri, Apr 26	Toronto 15	Vancouver 9
48	Sat, Feb 09	Calgary 17	Saskatchewan 12		Sat, Apr 27	New England 14	Rochester 12
49	Fri, Feb 15	San Diego 11	Toronto 12		Sat, Apr 27	Colorado 8	Saskatchewan
50	Sat, Feb 16	New England 10	Philadelphia 14	13	Sat, Apr 27	Buffalo 18	San Diego 7
51	Sat, Feb 16	Calgary 10	Buffalo 12				
52	Sat, Feb 16	Georgia 8	Colorado 10	PLAYOF	FS		
53	Sat, Feb 16	Saskatchewan 15	Vancouver 13	Gm #	Date	Visitor	Home
54	Sun, Feb 17	Philadelphia 11	New England 17	W1	Fri, May 03	Colorado 11	Saskatchewan
55	Fri, Feb 22	Buffalo 16	Rochester 9	10			
56	Fri, Feb 22	Colorado 7	Saskatchewan 9	E1	Sat, May 04	New England 6	Buffalo 13
57	Sun, Feb 24	Toronto 11	New England 13	E2	Mon, May 06	Toronto 16	Georgia 14
61	Sat, Mar 02	Rochester 11	Georgia 15	W2	Mon, May 06	Calgary 12	San Diego 11
58	Sat, Mar 02	Calgary 9	Saskatchewan 15	W3	Fri, May 10	Colorado 4	Calgary 8
59	Sat, Mar 02	Vancouver 10	San Diego 13	E3	Sat, May 11	Toronto 8	Buffalo 12
60	Sun, Mar 03	Colorado 11	New England 17	C1	Sat, May 18	Calgary 10	Buffalo 7
			-	C2	Sat, May 25	Buffalo 13	Calgary 14
					-		

# HISTORY AND RECORDS REGULAR SEASON CAREER RECORDS

Games Played	GP	Faceoff Wins	FOW
John Tavares	306	Geoff Snider	2468
Dan Dawson	287	Jay Thorimbert	2452
Derek Suddons	274	Jamie Hanford	2091
Josh Sanderson	268	Peter Jacobs	1774
Mark Steenhuis	266	Jeremy Thompson	1711
Colin Doyle	266	Stephen Hoar	1650
Shawn Williams	257	Jordan MacIntosh	1536
Anthony Cosmo	256	Bob Snider	1473
Sandy Chapman	252	Pat Jones	1247
Brandon Miller	239	Rodney Tapp	1118
Goals	<b>G</b>	Loose Balls	LB
John Tavares	815	Jim Veltman	2517
John Grant	668	Brodie Merrill	2435
Gary Gait	635	John Tavares	2191
Colin Doyle	527	Geoff Snider	1857
Dan Dawson	509	Mark Steenhuis	1641
Mark Steenhuis	459	Pat McCready	1593
Josh Sanderson	449	Jay Thorimbert	1569
Shawn Williams	444	Steve Toll	1562
Lewis Ratcliff	440	Cam Woods	1371
Ryan Benesch	433	Ian Hawksbee	1365
Assists John Tavares Josh Sanderson Dan Dawson Colin Doyle John Grant Shawn Evans Shawn Williams Gavin Prout Callum Crawford Ryan Benesch	A 934 908 887 857 778 757 708 621 616 577	Penalty Minutes Bille Dee Smith Kyle Laverty Geoff Snider Patrick Merrill Shawn Evans Matt Beers Brodie Merrill Pat McCready Paul Dawson Dan Ladouceur	PIM 685 627 582 570 538 488 488 485 470 455 428
Points John Tavares John Grant Dan Dawson Colin Doyle Josh Sanderson Shawn Evans Gary Gait Shawn Williams Mark Steenhuis Ryan Benesch	<b>PTS</b> 1749 1446 1396 1384 1357 1187 1165 1152 1013 1010	Forced Turnovers (Official Since 2011) Kyle Rubisch Brodie Merrill Chris Corbeil Steve Priolo Greg Downing Ryan Dilks Joey Cupido Brett Mydske Mike Carnegie Dan MacRae	FT 346 210 205 185 183 179 171 171 163 163

Goalie Minutes	MIN
Matt Vinc	12,000
Anthony Cosmo	11,185
Bob Watson	10,442
Pat O'Toole	10,282
Dallas Eliuk	9,714
Steve Dietrich	8,340
Mike Poulin	8,205
Aaron Bold	8,104
Brandon Miller	7,863
Matt Disher	7,475
Goalie Saves	<b>Saves</b>
Matt Vinc	7823
Anthony Cosmo	7222
Bob Watson	6471
Pat O'Toole	6464
Dallas Eliuk	6356
Steve Dietrich	5514
Mike Poulin	5236
Brandon Miller	5073
Matt Disher	4904
Aaron Bold	4844
Goalie Wins Matt Vinc Pat O'Toole Bob Watson Anthony Cosmo Mike Poulin Aaron Bold Dallas Eliuk Rob Blasdell Steve Dietrich Nick Rose 61	Wins 112 107 105 98 87 82 69 67 65

# HISTORY AND RECORDS PLAYOFF CAREER RECORDS

Games Played	GP	Faceoff Wins	FOW	Goa
John Tavares	38	Jeremy Thompson	250	Mat
Colin Doyle	34	Jay Thorimbert	244	Pat
Matt Vinc	33	Geoff Snider	208	Mik
Jeff Shattler	31	Stephen Hoar	199	Dall
Pat McCready	31	Jamie Hanford	189	Bob
Sandy Chapman	31	Jordan MacIntosh	145	Aar
Mark Steenhuis	29	Patrick Merrill	135	Antl
Dan Dawson	29	Tyler Burton	134	Stev
Dane Dobbie	29	Cory Bomberry	118	Eva
Shawn Evans	29	Dylan Evans	111	Tyle
Billy Dee Smith	29	•		
Andrew McBride	29	Loose Balls	LB	Goa
		Jim Veltman	330	Mat
Goals	G	John Tavares	273	Pat
John Tavares	84	Pat McCready	198	Mik
Gary Gait	67	Mark Steenhuis	193	Dall
Dane Dobbie	65	Brodie Merrill	182	Bob
Curtis Dickson	63	Jeremy Thompson	178	Aar
Colin Doyle	61	Kyle Rubisch	162	Ste
John Grant	60	Steve Toll	160	Ant
Mike Accursi	58	Dallas Eliuk	157	Tyle
Dan Dawson	56	Jeff Shattler	150	Eva
Mark Steenhuis	54			
Shawn Evans	53	Penalty Minutes	PIM	Goa
	00	Billy Dee Smith	83	Mat
Assists	Α	Pat Coyle	82	Bob
John Tavares	116	Darris Kilgour	67	Dall
Dan Dawson	96	Patrick Merrill	64	Aar
Colin Doyle	83	Regy Thorpe	55	Mik
Mark Matthews	77	lan Llord	54	Pat
Dane Dobbie	73	Shawn Evans	51	Ste
Shawn Evans	70	Pat McCready	51	Tyle
Jeff Shattler	68	Ted Dowling	47	Antl
Josh Sanderson	65	Scott Carnegie	42	Chr
Jim Veltman	64	Coold Carriogic	12	Eva
Gary Gait	57	Forced Turnovers	FT	Mik
oury our	01	(Official Since 2011)		TVIII (
Points	PTS	Kyle Rubisch	51	
John Tavares	200	Ryan Dilks	44	
Dan Dawson	152	Chris Corbeil	27	
Colin Doyle	144	Brett Mydske	25	
Dane Dobbie	138	Dan MacRae	25	
Gary Gait	124	Jeff Cornwall	21	
Shawn Evans	123	Brad Self	19	
Mark Matthews	117	Jon Harnett	19	
John Grant	111	Jeremy Thompson	18	
Curtis Dickson	108	Steve Priolo	17	
Jeff Shattler	105	Curtis Manning	17	
Son Onution	100		11	

Goalie Minutes	MIN
Matt Vinc	1,805
Pat O'Toole	1,241
Mike Poulin	1,236
Dallas Eliuk	1,224
Bob Watson	1,213
Aaron Bold	1,165
Anthony Cosmo	934
Steve Dietrich	912
Evan Kirk	620
Tyler Richards	620
Goalie Saves	Saves
Matt Vinc	1139
Pat O'Toole	802
Mike Poulin	785
Dallas Eliuk	774
Bob Watson	749
Aaron Bold	697
Steve Dietrich	643
Anthony Cosmo	589
Tyler Richards	439
Evan Kirk	395
Goalie Wins Matt Vinc Bob Watson Dallas Eliuk Aaron Bold Mike Poulin Pat O'Toole Steve Dietrich Tyler Richards Anthony Cosmo Christian Del Bianco Evan Kirk Mike Miron	Wins 21 16 13 12 9 8 8 5 5 5 5 5 5 5 5

# HISTORY AND RECORDS SINGLE SEASON RECORDS

# Goals

Goals Dhane Smith Athan Iannucci Gary Gait Curtis Dickson Gary Gait Gary Gait Ryan Benesch Paul Gait John Grant Curtis Dickson	Buffalo Philadelphia Colorado Calgary Baltimore Colorado Buffalo Washington Rochester Calgary	2016 2008 2003 2016 1998 2004 2015 2002 2006 2017	72 71 61 57 55 55 54 54 54
Assists Mark Matthews Shawn Evans Josh Sanderson Callum Crawford Garrett Billings Shawn Evans Shawn Evans Dan Dawson Dan Dawson Josh Sanderson	Saskatchewan Calgary Toronto Colorado Toronto Calgary Calgary Philadelphia Boston Calgary	2018 2015 2015 2016 2012 2013 2014 2012 2009 2009	84 83 83 83 82 80 79 78 74 74
Points Dhane Smith Shawn Evans Shawn Evans John Grant Lyle Thompson Mark Matthews John Tavares Mark Matthews Callum Crawford Dane Dobbie	Buffalo Calgary New England Colorado Georgia Saskatchewan Buffalo Edmonton Colorado Calgary	2016 2015 2016 2012 2017 2018 2001 2015 2016 2019	137 130 118 116 116 115 115 115 115
Loose Balls Jay Thorimbert Geoff Snider Geoff Snider Geoff Snider Jim Veltman Geoff Snider Brodie Merrill Brodie Merrill Brodie Merrill	Buffalo Philadelphia Philadelphia Calgary Calgary Toronto Philadelphia Portland Portland Portland	2015 2010 2008 2013 2012 2006 2009 2009 2009 2006 2008	246 245 244 235 232 226 220 216 214 211

Penalty Minutes Rory Smith Geoff Snider Brian Reese Billy Hostrawser Eric Martin Travis Hill Billy Hostrawser Tony Millon Kyle Laverty Scott Evans Geoff Snider	Orlando Philadelphia Washington Toronto San Jose Minnesota Toronto Syracuse Rochester Rochester Philadelphia	2010 2008 2002 2015 2009 2008 2016 2000 2009 2010 2010	104 103 98 90 89 86 85 84 83 79 79
Faceoffs Won Trevor Baptiste Jay Thorimbert Bob Snider Peter Jacobs Geoff Snider Geoff Snider Geoff Snider Jay Thorimbert Geoff Snider Jay Thorimbert	Philadelphia Buffalo Washington Philadelphia Philadelphia Calgary Calgary New England Philadelphia Buffalo	2019 2015 2012 2005 2008 2014 2013 2017 2010 2016	362 338 319 318 318 317 310 302 295 289
Forced Turnovers (K Kyle Rubisch Ryan Dilks Kyle Rubisch Kyle Rubisch Joey Cupido Tyler Garrison Kyle Rubisch Kyle Rubisch Matt Beers Kyle Rubisch	Difficial since 2011) Edmonton Saskatchewan Saskatchewan Edmonton Edmonton Colorado Vancouver Edmonton Saskatchewan Vancouver Saskatchewan	2014 2016 2019 2013 2012 2015 2014 2015 2016 2017 2017	61 51 45 44 43 40 36 36 36 36 36
Saves Anthony Cosmo Christian Del Bianco Aaron Bold Frank Scigliano Matt Vinc Mike Poulin Anthony Cosmo Evan Kirk Nick Rose Matt Vinc	Buffalo Calgary New England San Diego Buffalo Georgia Buffalo New England Toronto Rochester	2014 2019 2018 2019 2019 2018 2015 2017 2019 2013	752 716 712 707 705 692 681 676 675 662

# HISTORY AND RECORDS SINGLE SEASON RECORD ROOKIES

## Goals

Paul Gait Ryan Painter Mark Matthews John Grant Jr. Ben McIntosh Stephan Leblanc Kevin Crowley Logan Schuss Randy Staats Rhys Duch	Detroit Ottawa Edmonton Rochester Edmonton Toronto Philadelphia Minnesota Georgia San Jose	1991 2002 2013 2001 2015 2010 2012 2014 2016 2009	47 45 38 37 36 36 36 36 35
Assists Tom Schrieber Randy Staats Jesse King Rhys Duch Gavin Prout Garrett Billings Blaine Manning Ben McIntosh Adam Jones Stephan Leblanc	Toronto Georgia Georgia San Jose New York Saints Toronto Toronto Edmonton Colorado Toronto	2017 2016 2019 2009 2002 2010 2002 2015 2012 2010	61 59 55 54 52 50 50 49 47 46
Points Randy Staats Tom Schrieber Rhys Duch Ben McIntosh Garrett Billings Gavin Prout Stephan Leblanc John Grant Jr. Daryl Veltman Jesse King	Georgia Toronto San Jose Edmonton Toronto New York Saints Toronto Rochester Boston Georgia	2016 2017 2009 2015 2010 2002 2010 2000 2009 2016	95 94 89 86 83 82 82 77 77 77
Loose Balls Brodie Merrill Zach Currier Geoff Snider Trevor Baptiste Jordan MacIntosh Bill Greer Kyle Rubisch Derek Suddons Stephen Peyser Ethan O'Connor	Portland Calgary Philadelphia Philadelphia Minnesota Columbus Boston Columbus New York Titans Toronto	2006 2018 2007 2019 2012 2002 2011 2002 2009 2014	214 200 180 179 153 152 143 138 137 133

Penalty Minutes			
Bill O'Brien	NE Black Wolves	2015	68
Jamie Floris	Edmonton	2009	67
Matt Beers	Washington Stealth	2010	67
Ryan Painter	Ottawa	2002	64
Geoff Snider	Philadelphia	2007	62
Shawn Evans	Rochester	2006	59
Gary Rosyski	Albany	2000	58
Kerry Susheski	New Jersey Storm	2002	56
Thomas Hajek	Philadelphia	2004	55
Tom Phair	Buffalo	1996	53
John Gallant	Washington Power	2002	53
Jesse Phillips	Calgary	2002	53
Faceoffs Won	Distanta la la la	0040	200
Trevor Baptiste	Philadelphia	2019	362
Jake Withers	Rochester	2018	279
Stephen Peyser	New York Titans	2009	239
Jay Thorimbert	Boston	2009	217
Chris Cercy Geoff Snider	San Jose	2004 2007	212 201
Jordan Sundher	Philadelphia	2007	172
Mark Miyashita	Calgary Vancouver Ravens	2002	168
Tim Booth	San Jose	2004	167
Brad Richardson	Colorado	2007	167
		2010	107
Forced Turnovers (			
Zach Currier	Calgary	2018	33
Latrell Harris	Toronto	2017	29
Latrell Harris Robert Hope	Toronto Colorado	2017 2015	29 28
Latrell Harris Robert Hope Mitch de Snoo	Toronto Colorado Buffalo	2017 2015 2016	29 28 26
Latrell Harris Robert Hope Mitch de Snoo Chad Tutton	Toronto Colorado Buffalo Georgia	2017 2015 2016 2016	29 28 26 24
Latrell Harris Robert Hope Mitch de Snoo Chad Tutton Tyler Garrison	Toronto Colorado Buffalo Georgia Washington Stealth	2017 2015 2016 2016 2013	29 28 26 24 21
Latrell Harris Robert Hope Mitch de Snoo Chad Tutton Tyler Garrison Graeme Hossack	Toronto Colorado Buffalo Georgia Washington Stealth Rochester	2017 2015 2016 2016 2013 2016	29 28 26 24 21 21
Latrell Harris Robert Hope Mitch de Snoo Chad Tutton Tyler Garrison Graeme Hossack Mike Messenger	Toronto Colorado Buffalo Georgia Washington Stealth Rochester Saskatchewan	2017 2015 2016 2016 2013 2016 2017	29 28 26 24 21 21 21
Latrell Harris Robert Hope Mitch de Snoo Chad Tutton Tyler Garrison Graeme Hossack Mike Messenger Kyle Rubisch	Toronto Colorado Buffalo Georgia Washington Stealth Rochester Saskatchewan Boston	2017 2015 2016 2016 2013 2016 2017 2017	29 28 26 24 21 21 21 21 20
Latrell Harris Robert Hope Mitch de Snoo Chad Tutton Tyler Garrison Graeme Hossack Mike Messenger Kyle Rubisch Steph Charbonneau	Toronto Colorado Buffalo Georgia Washington Stealth Rochester Saskatchewan Boston Philadelphia	2017 2015 2016 2016 2013 2016 2017 2011 2019	29 28 26 24 21 21 21 20 20
Latrell Harris Robert Hope Mitch de Snoo Chad Tutton Tyler Garrison Graeme Hossack Mike Messenger Kyle Rubisch	Toronto Colorado Buffalo Georgia Washington Stealth Rochester Saskatchewan Boston	2017 2015 2016 2016 2013 2016 2017 2017	29 28 26 24 21 21 21 21 20
Latrell Harris Robert Hope Mitch de Snoo Chad Tutton Tyler Garrison Graeme Hossack Mike Messenger Kyle Rubisch Steph Charbonneau Owen Barker Saves	Toronto Colorado Buffalo Georgia Washington Stealth Rochester Saskatchewan Boston Philadelphia Vancouver	2017 2015 2016 2016 2013 2016 2017 2011 2019 2019	29 28 26 24 21 21 21 20 20 20
Latrell Harris Robert Hope Mitch de Snoo Chad Tutton Tyler Garrison Graeme Hossack Mike Messenger Kyle Rubisch Steph Charbonneau Owen Barker Saves Matt King	Toronto Colorado Buffalo Georgia Washington Stealth Rochester Saskatchewan Boston Philadelphia Vancouver Calgary	2017 2015 2016 2016 2013 2016 2017 2011 2019 2019 2019	29 28 26 24 21 21 21 20 20 20
Latrell Harris Robert Hope Mitch de Snoo Chad Tutton Tyler Garrison Graeme Hossack Mike Messenger Kyle Rubisch Steph Charbonneau Owen Barker Saves Matt King Dillon Ward	Toronto Colorado Buffalo Georgia Washington Stealth Rochester Saskatchewan Boston Philadelphia Vancouver Calgary Colorado	2017 2015 2016 2016 2013 2016 2017 2011 2019 2019 2019 2002 2014	29 28 26 24 21 21 21 20 20 20 603 592
Latrell Harris Robert Hope Mitch de Snoo Chad Tutton Tyler Garrison Graeme Hossack Mike Messenger Kyle Rubisch Steph Charbonneau Owen Barker <b>Saves</b> Matt King Dillon Ward Doug Buchan	Toronto Colorado Buffalo Georgia Washington Stealth Rochester Saskatchewan Boston Philadelphia Vancouver Calgary Colorado Philadelphia	2017 2015 2016 2016 2013 2016 2017 2011 2019 2019 2002 2014 2019	29 28 26 24 21 21 20 20 20 603 592 532
Latrell Harris Robert Hope Mitch de Snoo Chad Tutton Tyler Garrison Graeme Hossack Mike Messenger Kyle Rubisch Steph Charbonneau Owen Barker <b>Saves</b> Matt King Dillon Ward Doug Buchan Matt Roik	Toronto Colorado Buffalo Georgia Washington Stealth Rochester Saskatchewan Boston Philadelphia Vancouver Calgary Colorado Philadelphia New Jersey Storm	2017 2015 2016 2013 2016 2013 2016 2017 2011 2019 2019 2019 2002 2014 2019 2002	29 28 26 24 21 21 20 20 20 603 592 532 430
Latrell Harris Robert Hope Mitch de Snoo Chad Tutton Tyler Garrison Graeme Hossack Mike Messenger Kyle Rubisch Steph Charbonneau Owen Barker <b>Saves</b> Matt King Dillon Ward Doug Buchan Matt Roik Chris Sanderson	Toronto Colorado Buffalo Georgia Washington Stealth Rochester Saskatchewan Boston Philadelphia Vancouver Calgary Colorado Philadelphia New Jersey Storm Baltimore	2017 2015 2016 2013 2016 2013 2016 2017 2011 2019 2019 2019 2002 2014 2019 2002 2014 2002 2014	29 28 26 24 21 21 20 20 20 603 592 532 430 388
Latrell Harris Robert Hope Mitch de Snoo Chad Tutton Tyler Garrison Graeme Hossack Mike Messenger Kyle Rubisch Steph Charbonneau Owen Barker <b>Saves</b> Matt King Dillon Ward Doug Buchan Matt Roik Chris Sanderson Zach Higgins	Toronto Colorado Buffalo Georgia Washington Stealth Rochester Saskatchewan Boston Philadelphia Vancouver Calgary Colorado Philadelphia New Jersey Storm Baltimore Minnesota	2017 2015 2016 2013 2016 2017 2011 2019 2019 2019 2002 2014 2002 2014 2002 1999 2014	29 28 26 24 21 21 20 20 20 603 592 532 430 388 331
Latrell Harris Robert Hope Mitch de Snoo Chad Tutton Tyler Garrison Graeme Hossack Mike Messenger Kyle Rubisch Steph Charbonneau Owen Barker <b>Saves</b> Matt King Dillon Ward Doug Buchan Matt Roik Chris Sanderson Zach Higgins Mike Miron	Toronto Colorado Buffalo Georgia Washington Stealth Rochester Saskatchewan Boston Philadelphia Vancouver Calgary Colorado Philadelphia New Jersey Storm Baltimore Minnesota Columbus	2017 2015 2016 2013 2016 2017 2011 2019 2019 2019 2019 2002 2014 2002 1999 2014 2002	29 28 26 24 21 21 20 20 20 20 603 592 532 430 388 331 319
Latrell Harris Robert Hope Mitch de Snoo Chad Tutton Tyler Garrison Graeme Hossack Mike Messenger Kyle Rubisch Steph Charbonneau Owen Barker <b>Saves</b> Matt King Dillon Ward Doug Buchan Matt Roik Chris Sanderson Zach Higgins Mike Miron Phil Wetherup	Toronto Colorado Buffalo Georgia Washington Stealth Rochester Saskatchewan Boston Philadelphia Vancouver Calgary Colorado Philadelphia New Jersey Storm Baltimore Minnesota Columbus Buffalo	2017 2015 2016 2013 2016 2017 2017 2019 2019 2019 2019 2002 2014 2002 1999 2014 2002 2014 2002	29 28 26 24 21 21 20 20 20 603 592 532 430 388 331 319 318
Latrell Harris Robert Hope Mitch de Snoo Chad Tutton Tyler Garrison Graeme Hossack Mike Messenger Kyle Rubisch Steph Charbonneau Owen Barker <b>Saves</b> Matt King Dillon Ward Doug Buchan Matt Roik Chris Sanderson Zach Higgins Mike Miron	Toronto Colorado Buffalo Georgia Washington Stealth Rochester Saskatchewan Boston Philadelphia Vancouver Calgary Colorado Philadelphia New Jersey Storm Baltimore Minnesota Columbus	2017 2015 2016 2013 2016 2017 2011 2019 2019 2019 2019 2002 2014 2002 1999 2014 2002	29 28 26 24 21 21 20 20 20 20 603 592 532 430 388 331 319

# HISTORY AND RECORDS YEAR-BY-YEAR LEADERS

G	GOALS				ASSIST	S			POINTS			
1	987	M. French	Phi	14	1987	J. Tucker	Phi	14	1987	J. Tucker	Phi	26
1	988	M. Gold	Wsh	22		J. Lamon	Wsh	14	1988	J. Gold	Wsh	34
1	989	B. Kotz	Phi	28	1988	J. Gold	Wsh	14	1989	B. Kotz	Phi	44
1	990	B. Nikula	Pit	20	1989	J. Tucker	Phi	24	1990	T. Martinello	Det	34
1	991	P. Gait	Det	47	1990	T. Martinello	Det	20	1991	G. Gait	Det	68
1	992	P. Gait	Det	33	1991	G. Gait	Det	36	1992	P. Gait	Det	53
1	993	J. Tavares	Buf	35	1992	D. Keenan	Buf	23	1993	J. Tavares	Buf	58
1	994	P. Gait	Phi	31		J. Veltman	Buf	23	1994	J. Tavares	Buf	47
1	995	G. Gait	Phi	30	1993	J. Tavares	Buf	23	1995	G. Gait	Phi	48
1	996	G. Gait	Phi	43	1994	J. Veltman	Buf	24	1996	J. Tavares	Buf	81
1	997	G. Gait	Phi	40	1995	T. Carmean	Bos	27	1997	G. Gait	Phi	72
1	998	G. Gait	Bal	57	1996	J. Tavares	Buf	40	1998	G. Gait	Bal	85
1	999	G. Gait	Bal	50	1997	G. Gait	Phi	32	1999	G. Gait	Bal	82
2	000	T. Dowling	Alb	41	1998	J. Veltman	Ont	40	2000	G. Gait	Pit	83
		T. Marechek	Phi	41	1999	J. Hiltz	Bal	46		J. Tavares	Buf	83
2	001	J. Tavares	Buf	51	2000	J. Tavares	Buf	49	2001	J. Tavares	Buf	115
2	002	P. Gait	Was	54	2001	J. Tavares	Buf	64	2002	P. Gait	Was	114
2	003	G. Gait	Col	61	2002	J Sanderson	Alb	68	2003	J. Tavares	Buf	107
2	004	G. Gait	Col	55	2003	J. Tavares	Buf	58	2004	G. Gait	Col	93
2	005	J. Grant Jr.	Roc	49	2004	J. Sanderson	SJ	61		J. Tavares	Buf	93
2	006	J. Grant Jr.	Roc	54	2005	J. Sanderson	Tor	71	2005	C. Doyle	Tor	111
2	007	J. Grant Jr.	Roc	51	2006	J. Sanderson	Tor	69	2006	J. Sanderson	Tor	98
2	800	A. lannucci	Phi	71	2007	J. Tavares	Buf	61	2007	J. Grant Jr.	Roc	111
2	009	M. Steenhuis	Buf	51	2008	G. Prout	Col	67	2008	A. lannucci	Phi	100
		J. Tavares	Buf	51	2009	D. Dawson	Bos	74	2009	C. Doyle	SJ	111
2	010	L. Ratcliff	Was	46		J. Sanderson	Cal	74	2010	J. Sanderson	Cal	104
	011	R. Benesch	Min	46	2010	J. Sanderson	Cal	70	2011	R. Benesch	Min	95
	012	J. Grant Jr.	Col	50	2011	D. Dawson	Bos	59	2012	J. Grant	Col	116
	013	R. Duch	Was	45	2012	G. Billings	Tor	82	2013	Sh. Evans	Cal	115
	014	D. Dobbie	Cal	51	2013	Sh. Evans	Cal	80	2014	C. Jamieson	Roc	108
	015	R. Benesch	Buf	55	2014	Sh. Evans	Cal	79	2015	Sh. Evans	Cal	130
2	016	D. Smith	Buf	72	2015	Sh. Evans	Cal	83	2016	D. Smith	Buf	137
2	017	C. Dickson	Cgy	54		J. Sanderson	Tor	83	2017	L. Thompson	GA	116
	018	K. Crowley	NE	51	2016	C. Crawford	Col	83	2018	M. Matthews	Sas	116
2	019	C. Crawford	NE	48	2017	M. Matthews	Sas	73	2019	D. Dobbie Cgy	115	
					2018	M. Matthews	Sas	84				
					2019	D. Smith Buf	70					

# HISTORY AND RECORDS YEAR-BY-YEAR LEADERS

LOOSE	BALLS			FACE-O	FFS WON			POWER	R PLAY GOALS		
1992	J. Veltman	Buf	111	1992	P. Talmo	Bos	108	1998	D. Kilgour	Buf	16
1993	J. Veltman	Buf	102	1993	P. Talmo	Bos	97	1999	J. Hiltz	Bal	15
1994	J. Veltman	Buf	130	1994	B. Silcott	Buf	78	2000	R. Colsey	NY	13
1995	J. Veltman	Buf	91	1995	P. Talmo	Bos	75	2000			13
								0004	T. Marechek	Phi	
1996	J. Veltman	Buf	125	1996	R. Tapp	Bos	121	2001	J. Tavares	Buf	22
1997	J. Tavares	Buf	104	1997	R. Tapp	Bos	141		S. Williams	Buf	22
1998	J. Veltman	Ont	194	1998	R. Tapp	Syr	209	2002	R. Painter	Ott	19
1999	J. Veltman	Tor	166	1999	R. Graham	Tor	144	2003	B. Manning	Tor	17
2000	J. Veltman	Tor	164	2000	R. Klausner	Syr	174	2004	B. Manning	Tor	19
2001	J. Veltman	Tor	161	2001	S. Fannell	Alb	215	2005	K. Hall	Min	19
2002	J. Veltman	Tor	203	2002	J. Hanford	NJ	232	2006	C. Gill	Col	17
2002	J. Veltman	Tor	200	2002	J. Hanford	Col	271	2000	G. Rosyski	SJ	18
2004	J. Veltman	Tor	179	2004	C. Cercy	SJ	212	2008	M. McLellan	NY	19
2005	J. Veltman	Tor	193	2005	P. Jacobs	Phi	318	2009	J. Zwyicki	SJ	17
2006	J. Veltman	Tor	226	2006	P. Jacobs	Phi	280	2010	L. Ratclif	Was	13
2007	B. Merrill	Por	196	2007	J. Hanford	Col	275	2011	C. Powell	Bos	14
2008	G. Snider	Phi	244	2008	G. Snider	Phi	318	2012	J. Tavares	Buf	21
2009	G. Snider	Phi	220	2009	G. Snider	Phi	260	2013	G. Billings	Tor	15
2010	G. Snider	Phi	245	2010	G. Snider	Phi	295		D. Dobbie	Cal	15
2011	B. Merrill	Edm	187	2011	G. Snider	Cal	235		J. Grant Jr.	Col	15
2012	G. Snider	Cal	232	2012	B. Snider	Was	319	2014	J. Grant Jr.	Col	15
2012				2012	G. Snider						
	G. Snider	Cal	235			Cal	310	2015	T. Digby	Van	15
2014	G. Snider	Cal	209	2014	G. Snider	Cal	317	0010	D. Dobbie	Cgy	15
2015	J. Thorimbert	Buf	246	2015	J. Thorimbert	Buf	338	2016	R. Church	Sas	17
2016	J. MacIntosh	GA	182	2016	J. Thorimbert	Buf	289	2017	R. Church	Sas	21
2017	J. Thorimbert	NE	192	2017	J. Thorimbert	NE	302	2018	D. Dobbie	Cgy	16
2018	Z. Currier	Cgy	200	2018	J. Withers	Roc	279	2019	C. Small	Buf	14
2019	J. Thompson	Sas	208	2019	T. Baptiste	Phi	362				
	· · · · ·				. [						
PENAL	TY MINUTES			SAVES							
1987	Three tied with		18	1992	D. Eliuk	Phi	312				
1988		NLL		1993		NY	319				
	F. Tashman	NJ	12		S. LoCascio						
1989	J. Goldberg	NY	28	1994	S. LoCascio	NY	300				
1990	K. Forrester	Pit	28	1995	S. Dietrich	Roc	322				
1991	N. Doddridge	Det	39	1996	S. Dietrich	Roc	377				
1992	D. Kilgour	Buf	49	1997	S. Dietrich	Roc	396				
1993	P. Welsh	Bal	38	1998	D. Eliuk	Phi	435				
1994	B. Kroneberger	Bal	25	1999	D. Eliuk	Phi	474				
1995	S. Govett	Phi	39	2000	R. Blasdell	Alb	434				
1996	T. Phair	Buf	53	2001	G. Nash	NY	571				
1997	T. Phair	Buf	58	2002	R. Blasdell	Alb	644				
1998	P. Coyle	Ont	48	2002	D. Eliuk	Phi	608				
	•										
1999	T. Millon	Syr	59	2004	M. Miron	Ari	572				
2000	T. Millon	Syr	84	2005	G. Nash	Col	601				
2001	B.Reese	Was	98	2006	P. O'Toole	Roc	598				
2003	C. Zaph	Roc	59	2007	B. Miller	Chi	602				
2004	T. Bonterre	Arz	73	2008	N. Patterson	Min	598				
2005	J. Phillips	Cal	69	2009	M. Vinc	NYT	609				
2006	R. Van Beek	Phi	72	2010	M. Vinc	NYT	609				
2007	S. Ditzell	Tor	68	2011	M. Vinc	Roc	585				
2008	G. Snider	Phi	103	2012	C. Levis	Col	603				
2009	K. Laverty	Roc	78	2012	M. Vinc	Roc	662				
					A. Cosmo						
2010	R. Smith	Orl	104	2014		Buf	752				
2011	G. Snider	Cal	74	2015	A. Cosmo	Buf	681				
2012	A. Suitor	Min	74	2016	E. Kirk	NE	620				
2013	G. Snider	Cal	69	2017	E. Kirk	NE	676				
2014	A. Suitor	Min	73	2018	A. Bold	NE	712				
2015	B. Hostrawser	Tor	90	2019	C. Del Bianco	Cgy	716				
2016	B. Hostrawser	Tor	85								
2017	M. Beers	Van	71								
2018	B. Sorensen	Tor	60								
2019	N. Bilic Sas	61									

NATIONAL LACROSSE LEAGUE

# HISTORY AND RECORDS YEAR-BY-YEAR LEADERS

#### SHORT HANDED GOALS

SHOKI	HANDED GUALS							
1998	G. Gait	Bal	6					
1999	E. Fay	Syr	7					
2000	C. Gill	Tor	6					
	T. Dowling	Alb	6					
2001	P. Maddalena	Buf	5					
2002	S. Toll	Tor	7					
2003	M. Steenhuis	Buf	6					
	B. Prepchuk	Col	6					
2004	M. Steenhuis	Buf	5					
2005	A. Wilson	Tor	4					
	P. Maddalena	Arz	4					
2006	C. Conn	Arz	5					
	C. Seller	Arz	5					
2007	J. Grant Jr.	Roc	5					
	B. McGlone	Chi	5					
	J. Moleski	Cal	5					
2008	J. Zywicki	SJ	7					
2009	T. Kelusky	CGY	4					
	A. Watt	Min	4					
2010	Six tied with		3					
2011	Four tied with		4					
2012 C.	Jamieson	Roc	4					
	R. Duch	Was	4					
	A. Watt	Min	4					
2013	C. Dickson	Cal	6					
2014	C. Corbeil	Edm	5					
	C. Crawford	Min	5					
2015	Sh. Evans	Cgy	5					
2016	C. Dickson	Cgy	6					
2017	A. Malcom	Buf	5					
2018	C. Dickson	Cgy	5					
	J. Cupido	Col	5					
2019	S. Jackson	GA	4					
	K. Bal	Van	4					
FORCED TURNOVERS								

	2011	B. Merrill	Edm	30
	2012	K. Rubisch	Edm	43
	2013	K. Rubisch	Edm	44
2014 K. Rubisch		K. Rubisch	Edm	61
2015 J. Cupido		J. Cupido	Col	40
	2016	R. Dilks	Sas	51
	2017 M. Beers		Van	36
		K. Rubisch	Sas	36
	2018	G. Hossack	Roc	34
	2019	K. Rubisch	Sas	45

# HISTORY AND RECORDS ALL-TIME HONORS & AWARDS

#### LEAGUE MVP

2010	Dana Dabbia, Calmany Davarbaa-lu-
2019	Dane Dobbie, Calgary Roughnecks
2018	Mark Matthews, Saskatchewan Rush
2017	Lyle Thompson, Georgia Swarm
2016	Dhane Smith, Buffalo Bandits
2015	Shawn Evans, Calgary Roughnecks
2014	Cody Jamieson, Rochester Knighthawks
2013	Shawn Evans, Calgary Roughnecks
2012	John Grant, Jr., Colorado Mammoth
2011	Jeff Shattler, Calgary Roughnecks
2010	Casey Powell, Orlando Titans
2009	Dan Dawson, Boston Blazers
2008	Athan Iannucci, Philadelphia Wings
2007	John Grant Jr., Rochester Knighthawks
2006	Steve Dietrich, Buffalo Bandits
2005	Colin Doyle, Toronto Rock
2004	Jim Veltman, Toronto Rock
2003	Gary Gait, Colorado Mammoth
2002	Paul Gait, Washington Power
2001	John Tavares, Buffalo Bandits
2000	John Tavares, Buffalo Bandits
1999	Gary Gait, Baltimore Thunder
1998	Gary Gait, Baltimore Thunder
1997	Gary Gait, Philadelphia Wings
1996	Gary Gait, Philadelphia Wings
1995	Gary Gait, Philadelphia Wings
1994	John Tavares, Buffalo Bandits
DEFENSI	VE PLAYER OF THE YEAR
2019	Graeme Hossack, Rochester Knighthawks
2018	Graeme Hossack, Rochester Knighthawks
2017	Jason Noble, Georgia Swarm
2016	Ryan Dilks, Saskatchewan Rush
2015	Kyle Rubisch, Edmonton Rush

- 2015 Kyle Rubisch, Edmonton Rush2014 Kyle Rubisch, Edmonton Rush
- 2013 Kyle Rubisch, Edmonton Rush
- 2012 Kyle Rubisch, Edmonton Rush
- 2011 Pat McCready, Rochester Knighthawks
- 2010 Sandy Chapman, Toronto Rock
  2009 Billy Dee Smith, Buffalo Bandits
  2008 Ryan Cousins, Minnesota Swarm
  2007 Ryan Cousins, Minnesota Swarm
  2006 Brodie Merrill, Portland LumberJax
  2005 Andrew Turner, Rochester Knighthawks
  2004 Cam Woods, San Jose Stealth
- Taylor Wray, Calgary Roughnecks 2003 Jim Moss, Albany Attack
- 2002 Pat Coyle, Toronto Rock

### **GOALTENDER OF THE YEAR**

- 2019 Matt Vinc, Rochester Knighthawks 2018 Matt Vinc, Rochester Knighthawks 2017 Dillon Ward, Colorado Mammoth 2016 Evan Kirk, New England Black Wolves 2015 Matt Vinc, Rochester Knighthawks 2014 Matt Vinc, Rochester Knighthawks 2013 Matt Vinc, Rochester Knighthawks Mike Poulin, Calgary Roughnecks 2012 2011 Matt Vinc, Rochester Knighthawks Matt Vinc, Orlando Titans 2010 2009 Ken Montour, Buffalo Bandits 2008 Bob Watson, Toronto Rock 2007 Anthony Cosmo, San Jose Stealth 2006 Steve Dietrich, Buffalo Bandits 2005 Steve Dietrich, Buffalo Bandits 2004 Gee Nash. Colorado Mammoth 2003 Pat O'Toole, Rochester Knighthawks
- 2002 Rob Blasdell, Albany Attack

### **ROOKIE OF THE YEAR**

- 2019 Austin Staats, San Diego Seals 2018 Jake Withers, Rochester Knighthawks Tom Schreiber, Toronto Rock 2017 2016 Randy Staats, Georgia Swarm Ben McIntosh, Edmonton Rush 2015 2014 Logan Schuss, Minnesota Swarm 2013 Mark Matthews, Edmonton Rush 2012 Adam Jones, Colorado Mammoth 2011 Curtis Dickson, Calgary Roughnecks 2010 Stephan LeBlanc, Toronto Rock 2009 Rhys Duch, San Jose Stealth 2008 Craig Point, Minnesota Swarm 2007 Ryan Benesch, Toronto Rock 2006 Brodie Merrill, Portland LumberJax 2005 Ryan Boyle, San Jose Stealth 2004 Taylor Wray, Calgary Roughnecks Brian Langtry, Colorado Mammoth 2003 2002 Blaine Manning, Toronto Rock 2001 Tracey Kelusky, Columbus Landsharks 2000 John Grant Jr., Rochester Knighthawks 1999 Jesse Hubbard, Baltimore Thunder 1998 Colin Doyle, Ontario Raiders 1997 Jeff Wilfong, Boston Blazers 1996 Darren Fridge, Boston Blazers 1995 Charlie Lockwood, New York Saints 1994 Tom Marechek, Philadelphia Wings 1992 Derek Keenan, Buffalo Bandits
- 1991 Gary Gait, Detroit Turbos

# HISTORY AND RECORDS ALL-TIME HONORS & AWARDS

### TRANSITION PLAYER OF THE YEAR

TRANSITION PLAYER OF THE YEAR				
2019	Challen Rogers, Toronto Rock			
2018	Joey Cupido, Colorado Mammoth			
2017	Brodie Merrill, Toronto Rock			
2016	Brad Self, Rochester Knighthawks			
2015	Joey Cupido, Colorado Mammoth			
2014	Jordan MacIntosh, Minnesota Swarm			
2013	Jordan MacIntosh, Minnesota Swarm			
2012	Andrew Suitor, Minnesota Swarm			
2011	Jeff Shattler, Calgary Roughnecks			
2010	Brodie Merrill, Edmonton Rush			
2009	Brodie Merrill, Portland Lumberjax			
2008	Mark Steenhuis, Buffalo Bandits			
2007	Steve Toll, Rochester Knighthawks			
FXFCUTI	VE OF THE YEAR			
	VE OF THE YEAR Terri Giberson, Toronto Rock			
<b>EXECUTI</b> 2019 2018	Terri Giberson, Toronto Rock			
2019	Terri Giberson, Toronto Rock Matt Hutchings, Colorado Mammoth			
2019 2018	Terri Giberson, Toronto Rock			
2019 2018 2017	Terri Giberson, Toronto Rock Matt Hutchings, Colorado Mammoth Amber Cox, New England Black Wolves Lee Genier, Saskatchewan Rush			
2019 2018 2017 2016	Terri Giberson, Toronto Rock Matt Hutchings, Colorado Mammoth Amber Cox, New England Black Wolves Lee Genier, Saskatchewan Rush Bruce Urban, Edmonton Rush			
2019 2018 2017 2016 2015	Terri Giberson, Toronto Rock Matt Hutchings, Colorado Mammoth Amber Cox, New England Black Wolves Lee Genier, Saskatchewan Rush			
2019 2018 2017 2016 2015 2014	Terri Giberson, Toronto Rock Matt Hutchings, Colorado Mammoth Amber Cox, New England Black Wolves Lee Genier, Saskatchewan Rush Bruce Urban, Edmonton Rush John Bean, Calgary Roughnecks			
2019 2018 2017 2016 2015 2014 2013	Terri Giberson, Toronto Rock Matt Hutchings, Colorado Mammoth Amber Cox, New England Black Wolves Lee Genier, Saskatchewan Rush Bruce Urban, Edmonton Rush John Bean, Calgary Roughnecks Jamie Dawick, Toronto Rock			
2019 2018 2017 2016 2015 2014 2013 2012	Terri Giberson, Toronto Rock Matt Hutchings, Colorado Mammoth Amber Cox, New England Black Wolves Lee Genier, Saskatchewan Rush Bruce Urban, Edmonton Rush John Bean, Calgary Roughnecks Jamie Dawick, Toronto Rock Andy Arlotta, Minnesota Swarm			
2019 2018 2017 2016 2015 2014 2013 2012 2011	Terri Giberson, Toronto Rock Matt Hutchings, Colorado Mammoth Amber Cox, New England Black Wolves Lee Genier, Saskatchewan Rush Bruce Urban, Edmonton Rush John Bean, Calgary Roughnecks Jamie Dawick, Toronto Rock Andy Arlotta, Minnesota Swarm Curt Styres, Rochester Knighthawks			
2019 2018 2017 2016 2015 2014 2013 2012 2011 2010	Terri Giberson, Toronto Rock Matt Hutchings, Colorado Mammoth Amber Cox, New England Black Wolves Lee Genier, Saskatchewan Rush Bruce Urban, Edmonton Rush John Bean, Calgary Roughnecks Jamie Dawick, Toronto Rock Andy Arlotta, Minnesota Swarm Curt Styres, Rochester Knighthawks David Takata, Washington Stealth			

Dave Zygaj, Buffalo Bandits

Les Bartley, Toronto Rock

Angela Batinovich, Portland LumberJax

Steve Govett, Colorado Mammoth

Russ Cline, Philadelphia Wings

Brad Banister, Calgary Roughnecks

Tom Mayenknecht, Vancouver Ravens

2007

2006

2005

2004

2003

2002

2001

#### "LES BARTLEY AWARD" HEAD COACH OF THE YEAR

- 2019 John Tavares & Rich Kilgour, Buffalo Bandits
- 2018 Derek Keenan, Edmonton Rush
- 2017 Ed Comeau, Georgia Swarm
- 2016 Glenn Clark, New England Black Wolves
- 2015 John Lovell, Toronto Rock
- 2014 Derek Keenan, Edmonton Rush
- 2013 Troy Cordingley, Toronto Rock2012 Joe Sullivan, Minnesota Swarm
- 2011 Mike Hasen, Rochester Knighthawks
- 2010 Derek Keenan, Edmonton Rush
- Chris Hall, Washington Stealth
- 2009 Troy Cordingley, Calgary Roughnecks
- 2008 Adam Mueller, New York Titans
- 2007 Ed Comeau, Rochester Knighthawks
- 2006 Derek Keenan, Portland LumberJax
- 2005 Bob Hamley, Arizona Sting
- 2004 Paul Day, Rochester Knighthawks
- 2003 Darris Kilgour, Buffalo Bandits
- 2002 Bob McMahon, Albany Attack
- 2001 Tony Resch, Philadelphia Wings

### "TOM BORRELLI AWARD" MEDIA PERSON OF THE YEAR

- 2019 Tyson Geick, Lacrosse Flash
- 2018 Stephen Stamp, Inside Lacrosse
- 2017 Jake Elliot, TSN 1410, NLL TV; co-host of Stealth Classified
- 2016 Teddy Jenner, Inside Lacrosse Indoor (IL Indoor)
- 2015 Steve Ewen, The Province
- 2014 Bob Chavez, Inside Lacrosse
- 2013 Stephen Stamp, Inside Lacrosse
- 2012 Jake Elliott, Minnesota Swarm
- 2011 Budd Bailey, The Buffalo News
- 2010 Paul Tutka, NLLInsider.com/Inside Lacrosse
- 2009 Paul Tutka, NLLInsider.com/Inside Lacrosse
- 2008 Paul Tutka, NLLInsider.com/Inside Lacrosse
- 2007 Ty Pilson, Calgary Sun
- 2006 Sal Maiorana, Rochester D&C
- 2005 Mike Koreen, Toronto Sun

# **HISTORY AND RECORDS ALL-TIME HONORS & AWARDS**

#### SPORTSMANSHIP AWARD

- 2019 Lyle Thompson, Georgia Swarm
- 2018 Lyle Thompson, Georgia Swarm
- 2017 Jordan Hall, Georgia Swarm
- Ben McIntosh, Saskatchewan Rush 2016
- Kyle Buchanan, New England Black Wolves 2015
- 2014 Garrett Billings, Toronto Rock
- 2013 Garrett Billings, Toronto Rock
- 2012 Johnny Powless, Rochester Knighthawks
- Jordan Hall, Rochester Knighthawks 2011
- Shawn Williams, Rochester Knighthawks 2010
- 2009 Dan Dawson, Boston Blazers
- 2008 Dan Carey, Colorado Mammoth
- 2007 Tracey Kelusky, Calgary Roughnecks
- 2006 Sean Greenhalgh, Philadelphia Wings
- 2005 Gary Gait, Colorado Mammoth
- 2004 Gary Gait, Colorado Mammoth
- Peter Lough, Arizona Sting
- 2003 Chris Driscoll, NY Saints/Toronto Rock
- 2002 Jim Veltman, Toronto Rock

## TEAMMATE OF THE YEAR

- 2019 John Ranagan, Georgia Swarm
- 2018 Craig England, Buffalo Bandits
- 2017 Mike Poulin, Georgia Swarm
- 2016 Mike Poulin, Calgary Roughnecks
- Joel McCready, Vancouver Stealth 2015

#### WINGMAN OF THE YEAR

Callum Crawford, Colorado Mammoth 2016

Josh Sanderson, Toronto Rock 2015

#### GENERAL MANAGER OF THE YEAR

- Steve Dietrich. Buffalo Bandits 2019
- 2018 Curt Styres, Rochester Knighthawks
- 2017 John Arlotta, Georgia Swarm
- 2016 Steve Dietrich, Buffalo Bandits
- Terry Sanderson, Toronto Rock 2015
- Derek Keenan, Edmonton Rush 2014
- 2013 Doug Locker, Washington Stealth
- 2012 John Arlotta, Minnesota Swarm
- 2011 Curt Styres, Rochester Knighthawks
- 2010 Derek Keenan, Edmonton Rush 2009
- Ed Comeau, New York Titans 2008
- Marty O'Neill, Minnesota Swarm 2007 Marty O'Neill, Minnesota Swarm
- 2006
- Derek Keenan, Portland LumberJax 2005 Bob Hamley, Arizona Sting
- 2004 Johnny Mouradian, San Jose Stealth
- 2003 Kurt Silcott, Buffalo Bandits
- 2002 Dave Evans, Vancouver Ravens

# 2019

**First Team** Player Dane Dobbie Lyle Thompson Challen Rogers Graeme Hossack Kyle Rubisch Matt Vinc

# Second Team

Player Eli McLaughlin Callum Crawford Zach Currier Steve Priolo Brodie Merrill Christian Del Bianco Goaltender

# 2018

**First Team** Player Position Kevin Cowley Forward Mark Matthews Forward Robert Church Forward Joey Cupido Transition Graeme Hossack Defense Matt Vinc Goaltender

#### Second Team Player

Curtis Dickson Joe Resetarits Lyle Thompson Zach Currier Kyle Rubisch **Dillon Ward** 

- 2017
- First Team Player Lyle Thompson Mark Matthews Corey Small Jason Noble Brodie Merrill Dillon Ward

# Second Team Player

Curtis Dickson Kevin Crowley Shayne Jackson Graeme Hossack Jay Thorimbert Mike Poulin

Position Forward Forward Transition Defense Defense Goaltender

# Position Forward Forward

Transition Defense Defense

Position

Forward

Forward

Forward

Defense

Position

Forward

Forward

Forward

Defense

Transition

Goaltender

Position

Forward

Forward

Forward

Defense

Transition

Goaltender

Transition

Goaltender

Team New England Saskatchewan Saskatchewan Colorado Rochester Rochester

Team

Calgary

Georgia

Toronto

Rochester

Rochester

Team

Colorado

Calgary

Buffalo

Calgary

San Diego

New England

Saskatchewan

Team Calgary Rochester Georgia Calgary Saskatchewan Colorado

## Team Georgia Saskatchewan Vancouver Georgia Toronto Colorado

Team Calgary New England Georgia Rochester New England Georgia

#### 2016 First Team

Player **Dhane Smith** Shawn Evans Mark Matthews Brad Self Ryan Dilks Evan Kirk

# Second Team

Player Curtis Dickson Callum Crawford Rob Hellver Jeremy Thompson Chris Corbeil Dillon Ward

### 2015 **First Team** Player Shawn Evans Ryan Benesch Mark Matthews

Joey Cupido Kyle Rubisch Matt Vinc

# Second Team

Player Josh Sanderson Cody Jamieson Adam Jones **Brodie Merrill** Steve Priolo Aaron Bold

# 2014

First Team Player Cody Jamieson Garrett Billings Shawn Evans Jordan MacIntosh Kyle Rubisch Matt Vinc

# Second Team

Player Dane Dobbie Adam Jones Curtis Dickson Brodie Merrill Chris Corbeil Aaron Bold

Position Forward Forward Forward Transition Defense Goaltender

# Position

Forward Forward Forward Transition Defense Goaltender

## Position Forward Forward Forward Transition Defense Goaltender

- Position Forward Forward Forward Transition Defense Goaltender
- Position Forward Forward Forward Transition Defense Goaltender
  - Position Forward Forward Forward Transition Defense Goaltender

# Team

Buffalo New England Saskatchewan Rochester Saskatchewan New England

# Team

Calgary Colorado Toronto Saskatchewan Saskatchewan Colorado

# Team

Calgary Buffalo Edmonton Colorado Edmonton Rochester

# Team

Toronto Rochester Colorado Toronto Buffalo Edmonton

# Team

Rochester Toronto Calgary Minnesota Edmonton Rochester

# Team

Calgary Colorado Calgary Philadelphia Edmonton Edmonton

# 2013

#### First Team Player Shawn Evans Garrett Billings Rhys Duch Jordan MacIntosh

Second Team Player

Kyle Rubisch

Matt Vinc

Callum Crawford Curtis Dickson John Grant, Jr. Jesse Gamble Mike Grimes Brandon Miller

## 2012 First Team Player John Grant, Jr. Garrett Billings Dan Dawson

Andrew Suitor Kyle Rubisch Mike Poulin Second Team

### Player John Tavares Cody Jamieson Shawn Evans Brodie Merrill Jeff Gilbert Scott Carnegie Aaron Bold

## 2011

First Team Player Ryan Benesch Rhys Duch Dan Dawson Jeff Shattler Pat McCready Matt Vinc

### Second Team Player Lewis Ratcliff

John Tavares Stephen Leblanc Brodie Merrill Mike Carnegie Anthony Cosmo Position Forward Forward Forward Transition Defense Goaltender

> Position Forward Forward Forward Transition Defense Goaltender

Team

Calgary

Toronto

Washington

Minnesota

Edmonton

Rochester

Minnesota

Calgary

Colorado

Washington

Philadelphia

Toronto

Team

PositionTeamForwardColoradoForwardTorontoForwardPhiladelphiaTransitionMinnesotaDefenseEdmontonGoaltenderCalgary

# Team

Buffalo Rochester Calgary Philadelphia Minnesota Calgary Edmonton

## **Team** Minnesota Washington Boston Calgary

Calgary Rochester Rochester

Team Washington Buffalo Toronto Edmonton Calgary Boston

#### 2010 First Team

Player Casey Powell Josh Sanderson Dan Dawson Brodie Merrill Sandy Chapman Matt Vinc

# Second Team

Player Colin Doyle Lewis Ratcliff Rhys Duch Jordan Hall John Orsen Anthony Cosmo

#### 2009 First Team Player Dan Dawson Casey Powell Colin Doyle Prodia Marrill

Casey Powell Colin Doyle Brodie Merrill Billy Dee Smith Ken Montour

# Second Team

Player Josh Sanderson John Taveres Jordan Hall Mark Steenhuis Mac Allen Anthony Cosmo

# 2008

First Team Player Athan lannucci Casey Powell John Tavares Mark Steenhuis Ryan Cousins Bob Watson

# Second Team

Player Colin Doyle Gavin Prout Jeff Zywicki Geoff Snider Scott Self Matt Vinc Position Forward Forward Transition Defense Goaltender

Position Forward Forward Forward Transition Defense

Goaltender

**Position** Forward Forward Forward Transition Defense Goaltender

- Position
  - Forward Forward Forward Transition Defense Goaltender
- Position Forward Forward Forward Transition Defense Goaltender
- Position Forward Forward Forward Transition Defense Goaltender

### Team Orlando Calgary Boston Edmonton Toronto Orlando

Team

Toronto Washington Washington Orlando Orlando Boston

Team Boston

New York San Jose Portland Buffalo Buffalo

# Team

Calgary Buffalo New York Buffalo Rochester Boston

# Team

Philadelphia New York Buffalo Buffalo Minnesota Toronto

# Team

San Jose Colorado San Jose Philadelphia Chicago New York

**Position** Forward Forward Forward Transition Defense Goaltender

Position

Forward

Forward

Forward Transition

Defense

Goaltender

Position

Forward

Forward

Forward

Defense

Defense

Goaltender

Transition

#### 2007 **First Team**

# Player

John Grant Jr. John Tavares Dan Dawson Steve Toll Ryan Cousins Anthony Cosmo

#### Second Team Player

Gavin Prout Colin Doyle Casey Powell Lewis Ratcliff Shawn Williams Nick Patterson

# 2006

**First Team** Player Colin Doyle John Grant Jr. Gavin Prout Josh Sanderson **Brodie Merrill** Steve Dietrich

## Second Team Player

Craig Conn Dan Dawson Lewis Ratcliff John Tavares Jay Jalbert Nick Patterson

## 2005 First Team

Player Colin Doyle John Tavares Dan Dawson John Grant Jr. Andrew Turner Steve Dietrich

# Second Team Player

Tracey Kelusky Josh Sanderson Blaine Manning Jim Veltman Gary Gait Bob Watson

Position Forward Forward Forward Transition Defense Goaltender

Position Team Forward Colorado Forward San Jose Forward New York Forward Calgary Forward Rochester Goaltender Minnesota

Team

Buffalo

Arizona

Rochester

Minnesota

San Jose

Rochester

#### Position Team Forward Toronto Forward Rochester Forward Colorado Forward Toronto Defense Portland Goaltender Buffalo

Position

Forward

Forward

Forward

Forward

Defense

Position

Forward

Forward

Forward

Forward

Defense

Position

Forward

Forward

Forward

Forward Forward

Goaltender

Goaltender

# Team

Arizona Arizona Calgary Buffalo Colorado Goaltender Minnesota

### Team Toronto Buffalo Arizona Rochester Rochester Buffalo

Team Calgary Toronto Toronto Toronto Colorado Toronto

# 2004

**First Team** Player Jim Veltman Gary Gait John Tavares Shawn Williams Taylor Wray Cam Woods Gee Nash

# Second Team

Player Gavin Prout Josh Sanderson Blaine Manning Colin Doyle Tracey Kelusky Pat O'Toole

#### 2003 **First Team** Player Colin Doyle Tracey Kelusky

John Tavares Gary Gait Jim Moss Pat O'Toole

# Second Team

Player **Blaine Manning** John Grant Jr. Tom Marechek Josh Sanderson Jim Veltman Matt Disher

# 2002

First Team Player Paul Gait Pat Coyle Josh Sanderson Gary Gait Tracey Kelusky Rob Blasdell

# Second Team

Player Colin Doyle Chris Gill John Grant Jr. Gavin Prout John Tavares Dwight Maetche Position Forward Forward Forward Forward Defense Defense Goaltender

#### Position Forward Forward Forward Forward Forward Goaltender

Position Forward Forward Forward Forward Defense Goaltender

#### Position Forward Forward Forward Forward Defense Goaltender

Position Forward Defense Forward Forward Forward Goaltender

Position

Forward

Forward

Forward

Forward

Forward

Goaltender

#### Toronto Colorado Buffalo Rochester Calgary San Jose Colorado

Team

Team Colorado San Jose

Toronto Toronto Calgary Rochester

# Team

Toronto Calgary Buffalo Colorado Albany Rochester

# Team

Toronto Rochester Philadelphia Albany Toronto Ottawa

# Team

Washington Toronto Albany Washington Montreal Albany

# Team

Toronto Vancouver Rochester New York Buffalo Vancouver

# 2001

**First Team** Player John Tavares Gary Gait Roy Colsey John Grant Jr Tom Marechek **Bob Watson** 

### Second Team Player

Jake Bergey Jim Veltman Kim Squire Colin Doyle Tracev Keluskv Gee Nash

# 2000

**First Team** Player John Tavares Gary Gait Jim Veltman John Grant Jr. Tom Marechek Bob Watson

# Second Team

Player Josh Sanderson Roy Colsey Ted Dowling Paul Gait Mike Accursi Dallas Eliuk

# 1999

First Team Player Gary Gait Jim Veltman Jake Bergey John Tavares Tom Marechek Dallas Eliuk

## Second Team Player Paul Gait **Duane Jacobs**

Joe Hiltz Matt Panetta Mark Millon Bob Watson

Position Forward Forward Forward Forward Forward Goaltender

Position

Forward

Defense

Forward

Forward

Forward

Position

Forward

Forward

Forward

Forward

Forward

Position

Forward

Defense

Forward

Forward

Forward

Position

Forward

Forward

Forward

Forward

Forward

Position

Forward

Forward

Forward

Forward

Forward

Goaltender

Goaltender

Goaltender

Goaltender

Team Philadelphia Toronto Toronto Toronto Columbus Goaltender New York

Team

Buffalo

Washington

New York

Rochester

Toronto

Philadelphia

Team Buffalo Pittsburgh Toronto Rochester Philadelphia Toronto

# Team

Albany New York Albany Pittsburgh Buffalo Philadelphia

### Team **Baltimore** Toronto Philadelphia Buffalo Philadelphia Philadelphia

Team Syracuse Rochester Baltimore New York New York Toronto

#### 1998 First Team

Player Gary Gait Kevin Finneran Mark Millon Darris Kilgour John Tavares Dallas Eliuk

## Second Team

Player Tom Marechek Jim Veltman Colin Doyle Paul Gait **Duane Jacobs** Bob Watson

#### 1997 **First Team** Player John Tavares Paul Gait Gary Gait Tom Marechek Mark Millon Dallas Eliuk

# Second Team

Player Duane Jacobs Tom Carmean Bob Martino Darris Kilgour Jeff Klodzen Sal LoCascio

# 1996

First Team Player Gary Gait John Tavares Jim Veltman Paul Gait Tom Marechek Dallas Eliuk

# Second Team

Player Tom Carmean **Duane Jacobs** Kevin Finneran Chris Bates Chris Driscoll Steve Dietrich

Position Forward Forward Forward Forward Forward Goaltender

Position Forward Forward Forward Forward Forward Goaltender

Position Forward Forward Forward Forward Forward Goaltender

- Position
- Forward Forward Forward Forward Forward Goaltender
- Position Forward Forward Forward Forward Forward Goaltender
- Position Forward Forward Forward Forward Forward Goaltender

Team Baltimore Philadelphia New York Buffalo Buffalo Philadelphia

# Team

Philadelphia Ontario Ontario Syracuse Rochester Ontario

Team Buffalo Rochester

Philadelphia Philadelphia New York Philadelphia

# Team

Rochester Boston Baltimore Buffalo Baltimore New York

# Team

Philadelphia Buffalo Buffalo Rochester Philadelphia Philadelphia

Team

Boston Rochester Philadelphia Charlotte Rochester Rochester

First Team

**Rick Sowell** 

Paul Gait

Gary Gait

John Tucker

Dave Pietramala

1992

Player

# 1995

**First Team** Player Gary Gait John Tavares Paul Gait Ted Dowling Jim Veltman Dallas Eliuk

#### Second Team Player

Tom Carmean Tim Hormes Tom Marechek Mark Millon **Bob Martino** Steve Dietrich

# 1994

**First Team** Player John Tavares Paul Gait Gary Gait Jim Veltman Tim Soudan Dallas Eliuk

## Second Team Player

Ted Dowling Tom Carmean Stu Aird Kevin Finneran Lindsay Dixon Sal LoCascio

# 1993

First Team Player Paul Gait Gary Gait John Tavares Jim Veltman Dave Pietramala Dallas Eliuk

## Second Team Player John Tucker

Tom Carmean Rob Shek Jeff Jackson Derek Keenan Sal LoCascio

Position Forward Forward Forward Forward Forward Goaltender

Position

Forward

Forward

Forward

Forward

Forward

Goaltender

Goaltender

Goaltender

Goaltender

Position Forward Forward Forward Forward Forward Goaltenderrrr

> Team Buffalo Philadelphia Philadelphia Buffalo Boston Philadelphia

Team

Buffalo

Boston

Buffalo

Team

Boston

Baltimore

Baltimore

Baltimore

Rochester

Rochester

# Team

Detroit Boston Buffalo Philadelphia Baltimore New York

### Team Philadelphia Philadelphia Buffalo Buffalo Pittsburgh Philadelphia

Team Baltimore Boston Philadelphia Baltimore Buffalo New York

Philadelphia Philadelphia Philadelphia

## Sal LoCascio Second Team Player Jeff Jackson Derek Keenan Darris Kilgour Jim Veltman John Nostrant Dallas Eliuk 1991 **First Team** Player **Rick Sowell** Paul Gait Gary Gait John Tucker John Conley Ted Sawicki Second Team Player **Butch Marino** Jeff Jackson Mike Cummings John Nostrant Brian Nikula Sal LoCascio 1990 First Team Player **Rick Sowell** John Tucker Brad Kotz Brian Nikula John Fay **Rvan Painter** Ted Sawicki Second Team Player Toby Boucher Tim Welsh Don Borges Dave Pietramala

Position Forward Forward Forward Forward Forward Goaltender

#### Position Forward Forward Forward Forward Forward Goaltender

Position Forward Forward Forward Forward Forward Goaltender

- Position
- Forward Forward Forward Forward Forward Goaltender
- Position Forward Forward Forward Forward Forward Forward Goaltender
- Position Forward Forward Forward
- Forward Forward Goaltender

### Team Baltimore Detroit Detroit Philadelphia Pittsburgh New York

Team

Baltimore Buffalo Buffalo Buffalo Philadelphia Philadelphia

Team Baltimore Detroit Detroit Philadelphia Philadelphia

# Team

Detroit

Pittsburgh Baltimore New York Philadelphia Pittsburgh New York

Team

**Baltimore** Philadelphia Philadelphia Pittsburgh New England Ottawa Detroit

Team

New England Baltimore New York Pittsburgh Detroit New England

Ron Martinello

Dan O'Neill

## 2019

Player Austin Staats Ian MacKay Matt Rambo Kyle Killen Trevor Baptiste Brendan Bomberry

## 2018

Player Josh Byrne Zach Currier Eric Fannell Austin Shanks Colton Watkinson Jake Withers

### 2017

Player Tom Schreiber Kyle Jackson Latrell Harris Josh Currier Mike Messenger Joel Coyle

### 2016

Player Randy Staats Wesley Berg Jesse King Lyle Thompson Chad Tutton Graeme Hossack

#### 2015

Player Ben McIntosh Miles Thompson Jeremy Noble Eli McLaughlin Robert Hope Alex Buque

## 2014

Player Logan Schuss Dillon Ward Robert Church Karsen Leung Tyler Digby Garrett Thul Position Forward Transition Forward Forward Transition rry Transition

Position

Forward

Transition

Forward

Forward

Transition

Defense

Position

Forward

Forward

Defense

Forward

Defense

Defense

Position

Forward

Forward

Forward

Forward

Forward

Defense

Position

Forward

Forward

Forward

Forward

Defense

Position

Forward

Forward

Forward

Forward

Transition

Goaltender

Goaltender

**Team** San Diego Buffalo Philadelphia Colorado Philadelphia Georgia

Team Buffalo Calgary Rochester Rochester New England Rochester

### Team Toronto Rochester Toronto Rochester Saskatchewan New England

Team Georgia Calgary Georgia Georgia Rochester

Team Edmonton Georgia Colorado Colorado Colorado Colorado

# Team

Minnesota Colorado Edmonton Calgary Vancouver Philadelphia 2013

Player Mark Matthews Shayne Jackson Curtis Knight Joe Resetarits Joey Cupido Kiel Matisz Dhane Smith

# 2012

Player Adam Jones Kevin Crowley Johnny Powless Stephen Keogh Jordan Macintosh Evan Kirk

# 2011

Player Curtis Dickson Cody Jamieson Aaron Pascas Andrew Suitor Tyler Hass Kyle Rubisch

# 2010

Player Stephan Leblanc Garrett Billings Alex Gajic Curtis Manning Matt Beers Chris Corbeil

# 2009

Player Rhys Duch Kevin Buchanan Daryl Veltman Paul Rabil Stephen Peyser Tyler Richards

# 2008

Player Craig Point Tyler Codron Jordan Hall Bobby McBride Jamie Rooney Merrick Thomson

Position Forward Forward Forward Transition Transition Transition

#### Position Forward

Forward Forward Forward Forward sh Transition Goaltender

#### Position Forward Forward Forward Transition Transition

Defense

- Position Forward Forward Defense Defense Defense
- Position Forward Forward Forward Transition Defense Goaltender

## Position Forward Transition Transition Transition Forward Forward

Team Edmonton Minnesota Edmonton Calgary Colorado Minnesota Buffalo

# Team

Colorado Philadelphia Rochester Rochester Minnesota Minnesota

## Team

Calgary Rochester Toronto Minnesota Minnesota Boston

# Team

Toronto Toronto Colorado Calgary Washington Buffalo

## Team

San Jose Minnesota Boston San Jose New York San Jose

# Team

Minnesota Portland New York Chicago Philadelphia Philadelphia

## 2007

Player Ryan Benesch Geoff Snider Athan lannucci Jamie Shewchuk **Bill McGlone** Nenad Gajic

### 2006

Player **Brodie Merrill** Sean Greenhalgh Dan Carey Jeff Zywicki Shawn Evans Luke Wiles

## 2005

Player Ryan Boyle **Delby Powless** Andrew Burkholder Rory Glaves Ryder Bateman Dan Finck

# 2004

Player Taylor Wray Scott Evans Craig Conn Ryan Ward AJ Shannon Thomas Hajek

## 2003

Player Brian Langtry Marc Morley Lewis Ratcliff Chris Schiller Cam Sedgwick Aaron Wilson

# 2002

Player Mike Miron Peter Morgan Gavin Prout Kasey Beirnes Blaine Manning Ryan Painter

Position Forward Transition Forward Forward Forward Transition

Position

Defense

Forward

Forward

Forward

Forward

Forward

Position

Forward

Forward

Forward

Defense

Forward

Forward

Position

Defense

Forward

Forward

Forward

Forward

Defense

Position

Forward

Forward

Forward

Defender

Forward

Forward

Position

Forward

Forward

Goaltender

Colorado Chicago Colorado

Portland

Colorado

San Jose

Rochester

San Jose

Philadelphia

Team

Toronto

Philadelphia

Philadelphia

Team

Player Tracey Kelusky Kris Bryde Jeff Ratcliffe Marshall Abrams Mike Regan Phil Wetherup

2001

Position Forward Forward Forward Defense Forward Goaltender

Team Columbus Ottawa Philadelphia Columbus Albany Buffalo

### Team San Jose Buffalo Philadelphia Anaheim Minnesota Philadelphia

#### Team Calgary Rochester Vancouver Philadelphia Buffalo Philadelphia

#### Team

Colorado New Jersey Calgary Rochester Vancouver Toronto

#### Team Columbus Vancouver New York Columbus Toronto

Ottawa

Forward Forward Forward

# HISTORY AND RECORDS MISCELLANEOUS SINGLE-GAME RECORDS

## Longest overtime games in league history

Time	Date	Final Score	GW Goal
76:06	Feb. 20, 2010	Boston Blazers 12 @ Orlando Titans 11 (2OT)	Sean Morris
72:23	Feb. 10, 2012	Minnesota Swarm 10 @ Edmonton Rush 9	Ryan Benesch
71:42	Jan. 13, 2007	San Jose Stealth 17 @ Calgary Roughnecks 16	Luke Wiles
71:34	Feb. 18, 2005	Arizona Sting 17 vs. Minnesota Swarm 16	Jonas Derks
70:45	Jan. 10, 2004	Arizona Sting 19 @ Anaheim Storm 18 (3OT*)	Peter Lough
70:19	May 2, 2015	Rochester Knighthawks 12 @ Minnesota Swarm 13	Jason Noble
70:17	May 7, 2016 (P)	Calgary Rouchnecks 11 @ Colorado Mammoth 10	Dane Dobbie
70:05	Apr. 20, 2013	Calgary Roughnecks 12 @ Edmonton Rush 11	Shawn Evans

(P) = Playoff game

*Note: Following the 2004 season, the league changed the length of overtime periods from five to fifteen minutes.

## Highest attended games in league history

Attendance	Date	Game and Score		
19,432	May 14, 2005**	Toronto 19 vs. Arizona 13		
19,409	Apr. 27, 2001**	Philadelphia 9 @ Toronto 8		
19,289	May 7, 2004**	Calgary 14 vs. Buffalo 11		
19,070	4x, last 4/28/2018	Rochester 15 @ Buffalo 13		
**Championship Game				

## Quickest goals to start...

A game:		
Time	Date	Scored by:
0:05	Jan. 26, 2008	Geoff Snider, Philadelphia vs. Buffalo

### A quarter:

Time	Date
0:03	Jan. 1, 2005

Scored by: Brad MacDonald, Calgary @ Colorado (2nd quarter)

#### Overtime:

Time	Date
0:07	Apr. 5, 2008

**Scored by:** Bobby McBride, Chicago vs. Philadelphia

# HISTORY AND RECORDS MISCELLANEOUS SINGLE-GAME RECORDS

# Goals scored by goaltenders IN CHRONOLOGICAL ORDER

<b>Date</b> March 10, 2000 2001 season	<b>Goalie, Team</b> Devin Dalep, Pittsburgh Pat O'Toole, Rochester	<b>Opponent</b> vs. Rochester
December 1, 2001	Rob Blasdell, Albany	vs. Philadelphia
January 12, 2002 March 7, 2003	Pat O'Toole, Rochester Rob Blasdell, Albany	at Albany at Columbus
April 26, 2003	Pat O'Toole, Rochester	vs. Buffalo*
April 2, 2004 January 8, 2005	Brandon Miller, San Jose Matt Roik, Anaheim	at Anaheim vs. Philadelphia
December 30, 2005	Gee Nash, Colorado	vs. Philadelphia
January 27, 2006 March 16, 2007	Dallas Eliuk, Portland Rob Blasdell, Arizona	at San Jose vs. Calgary
January 12, 2008	Matt Vinc, New York Titans	at Portland
March 14, 2008	Rob Blasdell, Philadelpha	vs. San Jose
March 28, 2009 May 9, 2009	Brandon Miller, Philadelphia Matt King, Calgary	vs. Colorado vs. San Jose*
February 28, 2015	Tyler Richards, Vancouver	vs. Minnesota
February 19, 2016 February 18, 2017	Nick Rose, Toronto Nick Rose, Toronto	vs. Buffalo at Rochester
March 25, 2017	Nick Rose, Toronto	vs. Vancouver
April 27, 2019	Doug Jamieson, New England	at Rochester

# CAREER LEADERS (WITH SEASONS SCORING A GOAL)

4 - Rob Blasdell (2001, 2003, 2007, 2008)

- 3 Pat O'Toole (2001, 2002, 2003*)
- 3 Nick Rose (2016, 2017-2x)
- 2 Brandon Miller (2004, 2009)
- 1 Devin Dalep (2000)
- 1 Matt Roik (2005)
- 1 Dallas Eliuk (2006)
- 1 Gee Nash (2006)
- 1 Matt Vinc (2008)
- 1 Matt King (2009*)
- 1 Tyler Richards (2015)
- 1 Doug Jamieson (2019)

*Playoff game

# **HISTORY AND RECORDS** CHAMPIONSHIP GAME HISTORY

<b>Year</b> 2019	<b>Game and score</b> Calgary def. Buffalo Two games to none (best-of-three series).	Attendance	MVP
•	Game 1: Calgary (10) @ Buffalo (7) 15,747	Christian Del Bianco (48 svs) Dane Dobbie (4 G + 3 A)	
2018	Saskatchewan Rush def. Rochester Knighthawks		*Jeff Shattler series MVP
• •	Two games to one (best-of-three series). Game 1: Saskatchewan (16) vs. Rochester (9) Game 2: Rochester (13) vs. Saskatchewan (8) Game 3: Saskatchewan (15) vs. Rochester (10)	11,842 9,174 13,645	Robert Church (4 G + 2 A) Matt Vinc (47 saves) Jeff Shattler (4 G + 1 A)
2017	Georgia Swarm def. Saskatchewan Rush Two games to none (best-of-three series).		*Lyle Thompson series MVP
•	Game 1: Georgia (18) vs. Saskatchewan (14) Game 2: Georgia (15) @ Saskatchewan (14) – OT	7,642 14,264	Jordan Hall (5 G + 3 A) Randy Staats (4 G + 3 A)
2016	Saskatchewan Rush def. Buffalo Bandits Two games to none (best-of-three series).		*Aaron Bold series MVP
•	Game 1: Saskatchewan (11) @ Buffalo (9) Game 2: Saskatchewan (11) vs. Buffalo (10)	12,692 15,182	Robert Church (2 G + 3 A) Robert Church (2 G + 4 A)
2015	Edmonton Rush def. Toronto Rock, Two games to none (best-of-three series).		*Mark Matthews series MVP
•	Game 1: Edmonton (15) @ Toronto (9) Game 2: Edmonton (11) vs. Toronto (10)	9,257 12,275	Mark Matthews (3 G + 3 A) Mark Matthews (5 G + 3 A)
2014	Rochester Knighthawks def. Calgary Roughnecks, Two games to one (best-of-three series).		*Dan Dawson series MVP
• •	Game 1: Calgary (10) vs. Rochester (7) Game 2: Rochester (16) vs. Calgary (10) Game 3: Rochester (3) vs. Calgary (2)^	16,541 9,188	Dane Dobbie, Calgary (3 G + 1 A) Dan Dawson, Rochester (3 G + 4 A) Craig Point, Rochester (2 G)
2013 2012 2011 2009 2008 2007 2006 2005 2004 2005 2004 2003 2002 2001 2000 1999 1998	Rochester Knighthawks (11) @ Washington Stealth (10) Rochester Knighthawks (9) vs. Edmonton Rush (6) Toronto Rock (8) vs. Washington Stealth (7) Washington Stealth (15) vs. Toronto Rock (11) Calgary Roughnecks (12) vs. New York Titans (10) Buffalo Bandits (14) vs. Portland LumberJax (13) Rochester Knighthawks (13) @ Arizona Sting (11) Colorado Mammoth (16) @ Buffalo Bandits (9) Toronto Rock (19) vs. Arizona Sting (13) Calgary Roughnecks (14) vs. Buffalo Bandits (11) Toronto Rock (8) @ Rochester Knighthawks (6) Toronto Rock (13) @ Albany Attack (12) Philadelphia Wings (9) @ Toronto Rock (8) Toronto Rock (14) vs. Rochester Knighthawks (13) Toronto Rock (13) vs. Rochester Knighthawks (10) Philadelphia Wings def. Baltimore Thunder, Two games to none (best-of-three series).	9,277 14,488 8,609 13,042 18,690 9,796 16,104 19,432 19,289 11,051 9,289 19,409 14,211 15,691	Cody Jamieson, Rochester (3 G + 3 A) Cody Jamieson, Rochester (4 G + 4 A) Bob Watson, Toronto (46 Svs) Lewis Ratcliff, Washington (5 G + 1 A) Josh Sanderson, Calgary (2 G + 3 A) Mark Steenhuis (5 G + 1 A) John Grant, Rochester (3 G + 5 A) Gavin Prout, Colorado (4 G + 3 A) Colin Doyle, Toronto (5 G + 3 A) Curtis Palidwor, Calgary (41 Svs) Bob Watson, Toronto (40 Svs) Colin Doyle, Toronto (4 G + 2 A) Dallas Eliuk, Philadelphia (40 Svs) Dan Stroup, Toronto (5 G) Colin Doyle, Toronto (4 G + 2 A) *Dallas Eliuk series MVP
• 1997 1996 1995 1994 1993 1992 1991 1990 1989 1988 1987	Game 1: Philadelphia (16) vs. Baltimore (12) Game 2: Philadelphia (17) @ Baltimore (12) Rochester Knighthawks (15) @ Buffalo Bandits (12) Buffalo Bandits (15) vs. Philadelphia Wings (10) Philadelphia Wings (15) vs. Rochester Knighthawks (14 Philadelphia Wings (26) @ Buffalo Bandits (15) Buffalo Bandits (13) vs. Philadelphia Wings (12) Buffalo Bandits (11) @ Philadelphia Wings (10) – OT Detroit Turbos (14) @ Baltimore Thunder (12) Philadelphia Wings (17) @ New England Blazers (7) Philadelphia Wings (11) vs. New York Saints (10) New Jersey Saints (17) @ Washington Wave (16) Baltimore Thunder (11) @ Washington Wave (10)	9,860 3,137 18,055 16,230 4) - OT 14,284 16,325 13,572 10,814 11,479 16,042 8,215 7,019	Dallas Eliuk, Philadelphia (35 Svs) Bill Miller, Philadelphia (3 G + 2 A) Steve Dietrich, Rochester (54 Svs) Pat O'Toole, Buffalo (40 Svs) Gary Gait, Philadelphia (6 G + 1 A) Paul Gait, Philadelphia (8 G + 3 A) John Tavares, Buffalo (4 G + 3 A) John Tavares, Buffalo (4 G + 1 A) Gary Gait, Detroit (3 G + 3 A) Brad Kotz, Philadelphia (3 G + 4 A) John Tucker, Philadelphia (1 G + 4 A) Larry Quinn, New Jersey (32 Svs) & Jeff Goldberg, New Jersey (4 G) Buzz Sheain, Baltimore (46 Svs)

*Game played in Langley, BC. ^ - Mini-game.

## NATIONAL LACROSSE LEAGUE

# HISTORY AND RECORDS CHAMPIONSHIP GAME RECORDS

# Single Championship Game Individual Records

Category Goals	Stat 8	Player, Date and Opponent Paul Gait, Philadelphia vs. Buffalo (Apr. 16, 1994)
Assists	8	Kevin Finneran, Philadelphia vs. Buffalo (Apr. 16, 1994) Rhys Duch, Washington vs. Toronto (May 15, 2010)
Points	11	Paul Gait, Philadelphia vs. Buffalo (Apr. 16, 1994) Rhys Duch, Washington vs. Toronto (May 15, 2010)
Penalty Minutes	30	Jordan MacIntosh, Georgia vs. Saskatchewan (June 4, 2017)
PP Goals	4	Paul Gait, Philadelphia vs. Buffalo (Apr. 16, 1994)
SH Goals	2	Steve Toll, Toronto vs. Rochester (May 3, 2003)
Total Shots	27	Curtis Dickson, Calgary @ Rochester (May 31, 2014 Game 2)
Shots on goal	19	Dhane Smith, Buffalo @ Saskatchewan (June 4, 2016)
Loose Balls (Position player only)	20 )	Jake Withers, Rochester @ Saskatchewan (June 9, 2018)
Forced Turnovers (Official since 2011)	5	Mike Grimes, Washington @ Toronto (May 15, 2011) Ryan Dilks, Saskatchewan @ Buffalo (May 28, 2016)
FO Taken	35	Patrick Merrill, Toronto vs. Arizona (May 14, 2005)
FO Won	23	Patrick Merrill, Toronto vs. Arizona (May 14, 2005)
Shots Faced	66	Steve Dietrich, Rochester @ Buffalo (Apr. 12, 1997)
Saves	54	Steve Dietrich, Rochester @ Buffalo (Apr. 12, 1997)

# Championship Game Individual Career Records

Category Games Played		<b>Stat</b> 11	Matt Vinc	Player
Goals 23 22 21 20 19		Paul Ga John Ta Gary Ga Robert Colin D	ivares ait Church	
Assists	35 26 24 23 23		tman	

# **Overtime Championship Games**

Year	Game and Score	OT Winner (time)
1992	Buffalo Bandits (11) @ Philadelphia Wings (10)	John Tavares (1:45)
1995	Philadelphia Wings (15) vs. Rochester Knighthawks (14)	Gary Gait (0:51)
2017	Georgia Swarm (15) @ Saskatchewan Rush (14)	Miles Thompson (1:17)
2019	Calgary Roughnecks (14) vs. Buffalo Bandits (13) – Game 2	Rhys Duch (1:12)

# HISTORY AND RECORDS SINGLE-GAME & INDIVIDUAL RECORDS

# **Consecutive Games Played Streaks**

Regular Season Only	
Name	Total Games
Dan Dawson	234
Shawn Williams	230
Colin Doyle	188
Steve Toll	188
Lewis Ratcliff	184
Blaine Manning	162
Brett Mydske	152
Sandy Chapman	148
Aaron Wilson	146
Josh Sanderson	141

Player streaks active at end of 2017 season in bold.

### Active streaks of at least five full seasons (not including goaltenders)

Name	2019 Team	Total Games	Date Streak Started (current streaks only)
Jeremy Thompson	SAS	134	Mar. 3, 2012 with Buffalo vs. Colorado
Steve Priolo	BUF	124	Jan. 11, 2013 with Buffalo at Philadelphia
Shayne Jackson	GA	124	Jan. 12, 2013 with Minnesota at Buffalo
Mark Matthews	SAS	124	Jan. 13, 2013 with Edmonton vs. Toronto

## **Single Game Individual Records**

<b>Stat</b> 10 10	Player, Team and Opponent (Date) Paul Gait, Philadelphia @ Boston (Mar. 26, 1994) Gary Gait, Baltimore vs. Toronto (Jan. 9, 1999)
13	Mark Steenhuis, Buffalo vs. Boston (Feb. 14, 2009)
17	Mark Steenhuis, Buffalo vs. Boston (Feb. 14, 2009)
49	Rory Smith, Orlando vs. Philadelphia (Jan. 8, 2010)
5	Joe Hiltz, Baltimore @ Buffalo (Jan. 16, 1999)
3	Done 6x, last by Shawn Evans, Calgary vs. New England (Mar. 20, 2015)
34	Paul Gait, Baltimore vs. Syracuse (Apr. 3, 1999)
30	Paul Gait, Baltimore vs. Syracuse (Apr. 3, 1999)
32	Geoff Snider, Philadelphia @ Minnesota (Apr. 12, 2008)
9	Geoff Snider, Calgary vs. Colorado (Jan. 19, 2013)
51	Todd Katanchik, Calgary vs. Montreal (Nov. 24, 2001)
31	Trevor Baptiste, Philadelphia @ Vancouver (Apr. 14, 2019)
87	Matt King, Calgary @ Toronto (Feb. 23, 2002)
73	Matt King, Calgary @ Toronto (Feb. 23, 2002)
	10 10 13 17 49 5 3 34 30 32 9 51 31 87

# HISTORY AND RECORDS SINGLE-GAME & INDIVIDUAL RECORDS

### **Overtime Games**

#### Most overtime games in a season

- 6 New England (2017)
- 5 Arizona (2005)
- 5 Washington (2011)
- 5 Calgary (2016)

### Most consecutive overtime games:

- 3 Arizona (2005: 2/13, 2/18 & 3/11)
- 3 Minnesota (2010: 4/17, 4/24/10 & 1/8/11)*
- 3 Washington (2011: 4/1, 4/2 & 4/9)
- 3 Calgary (2016: 2/20, 2/28 & 3/5)
- *--Over two seasons.

## Single Game Team Scoring Records

Most goals - Visiting Team 32 - Montreal @ Calgary, November 24, 2001

### Most goals - Home Team

28 - Buffalo vs. Charlotte, February 24, 1996 28 - Boston vs. Baltimore, March 23, 1996

## Most goals - Combined

49 - Montreal (32) @ Calgary (17), November 24, 2001

## Most goals - Road team losing

21 - Syracuse (21) @ Buffalo (22), January 29, 2000

## Most goals - Home team losing

22 - Washington (22) vs. Buffalo (23), March 23, 2002

## Fewest goals - Visiting Team (DOES NOT INCLUDE MINI-GAMES)

- 2 Philadelphia @ Toronto, April 16, 1999*
- 2 Minnesota @ Rochester, April 4, 2015

### Fewest goals - Home Team (DOES NOT INCLUDE MINI-GAMES)

- 3 Pittsburgh vs. Detroit, March 21, 1992
- 3 Minnesota vs. Edmonton, May 12, 2012*
- 3 Rochester vs. Edmonton, March 28, 2015

## Fewest goals - Combined (DOES NOT INCLUDE MINI-GAMES)

11 - Albany (4) @ Toronto (7), January 11, 2001

#### Fewest goals - Road team winning (DOES NOT INCLUDE MINI-GAMES) 7 - Minnesota @ Edmonton, February 3, 2006

### Fewest goals - Home team winning (DOES NOT INCLUDE MINI-GAMES)

- 7 Toronto vs. Albany, January 11, 2001
- 7 Colorado vs. Edmonton, April 2, 2011
- 7 Toronto vs. Buffalo, May 5, 2012*
- 7 Rochester vs. Washington Stealth, February 2, 2013
- 7 Minnesota vs. Rochester, February 6, 2015

## * - Playoff Game

** - Championship Game

# HISTORY AND RECORDS ALL-TIME COACHING RECORDS

### Sorted alphabetically.

Coach	Gms	Won	Lost	Win %	Coach	Gms	Won	Lost	Win %
Alexander, Kevin	12	2	10	.167	Little, Glenn	16	7	9	.438
Bartley, Les	131	93	38	.710	LoCascio, Sal	30	11	19	.367
Batley, Jamie	128	56	72	.438	Lovell, John	54	28	26	.519
Beardmore, Clayton "Bud"	6	2	4	.333	Malawsky, Curt	124	62	62	.500
Brady, Jim 9	2	7	.222		Martinello, Medo	34	21	13	.618
Bucktooth, Freeman	12	3	9	.250	McCabe, Pat	29	4	25	.138
Bullen, Terry	4	2	2	.500	McComb, Jeff	2	0	2	.000
Christianson, Walt	48	23	25	.479	McCready, Bob	3	0	3	.000
Clark, Glenn	103	48	55	.466	McMahon, Bob	66	38	28	.576
Colley, Wayne	7	1	6	.143	Merrill, Patrick	18	10	8	.556
Comeau, Ed	158	98	60	.620	Mouradian, Johnny	64	29	35	.453
Cooper, Marty	19	4	15	.211	Mueller, Adam	96	45	51	.469
Cordingley, Troy	186	103	83	.554	Nielsen, Frank	7	3	4	.429
Coyle, Pat 97	51	46	.526		Perreault, Dan	28	8	20	.286
Dal Monte, Paul	48	24	24	.500	Pfeifer, Vinnie	25	10	15	.400
Day, Paul	169	86	83	.509	Phillips, John	7	4	3	.571
Donahue, Patrick	24	4	20	.167	Powless, Barry	28	15	13	.536
Dougherty, William	24	9	15	.375	Pym, Dave	48	33	15	.688
Dowling, Jeff	17	7	10	.412	Quinlan, Jim	2	0	2	.000
Engelke, Bob	48	30	18	.625	Resch, Tony	78	53	25	.679
Engelke, Norm	7	4	3	.571	Roy, Ron	9	4	5	.444
Evans, Dave	42	27	15	.643	Ryan, Tom	32	18	14	.563
Fraser, Ron	78	34	44	.436	Sanderson, Lindsay	59	23	36	.390
French, Mike	8	6	2	.750	Sanderson, Shane	16	8	8	.500
Gait, Gary	32	22	10	.688	Sanderson, Terry	100	51	49	.510
Gait, Paul	32	14	18	.438	Sawicki, Ted	35	21	14	.600
Gallagher, Chris	7	1	6	.143	Sawyer, Matt	70	37	33	.529
Gill, Chris	68	34	34	.500	Scaramuzzino, Steve	12	3	9	.250
Govett, Steve	7	2	5	.286	Seivold, Joseph	10	0	10	.000
Griebe, Bob	14	4	10	.286	Silcott, Kurt	1	1	0	1.000
Hall, Chris	170	85	85	.500	Simpson, Mike	16	5	11	.313
Hamley, Bob	173	79	94	.457	Stewart, John	42	19	23	.452
Harrison, Blane	36	10	26	.278	Stroup, Dan	50	29	21	.580
Hasen, Mike	156	81	75	.519	Sullivan, Joe	62	23	39	.371
Hinkson, Jim	16	5	11	.313	Tavares, John	18	14	4	.778
Huff, Scott	24	8	16	.333	Tucker, John	62	29	33	.468
Huntley, Dave	48	22	26	.458	Vipond, Peter	10	1	9	.100
Jacobs, Duane	48	25	23	.521	Vitarelli, Mark	14	1	13	.071
Jensen, Rod	9	4	5	.444	Wakeling, Les	24	10	14	.417
Keenan, Derek	250	144	106	.576	Webster, Art	6	1	5	.167
Kilgour, Darris	206	121	85	.587	Wey, Dennis	34	10	24	.294
Kilgour, Rich	18	14	4	.778	Wey, Steve	14	6	8	.429
Lichtfuss, Ernest "Skip"	26	8	18	.308					
Lines, Mike	38	16	22	.421					

178

## HISTORY AND RECORDS ALL-TIME COACHING RECORDS

### Sorted alphabetically.

Coach	Gms	Won	Lost	Win %	Coach	Gms	Won	Lost	Win %
Keenan, Derek	250	144	106	.576	Wakeling, Les	24	10	14	.417
Kilgour, Darris	206	121	85	.587	Merrill, Patrick	18	10	8	.556
Cordingley, Troy	186	103	83	.554	Pfeifer, Vinnie	25	10	15	.400
Comeau, Ed	158	98	60	.620	Wey, Dennis	34	10	24	.294
Bartley, Les	131	93	38	.710	Harrison, Blane	36	10	26	.278
Day, Paul	169	86	83	.509	Dougherty, William	24	9	15	.375
Hall, Chris	170	85	85	.500	Sanderson, Shane	16	8	8	.500
Hasen, Mike	156	81	75	.519	Perreault, Dan	28	8	20	.286
Hamley, Bob	173	79	94	.457	Huff, Scott	24	8	16	.333
Malawsky, Curt	124	62	62	.500	Lichtfuss, Ernest "Skip"	26	8	18	.308
Batley, Jamie	128	56	72	.438	Dowling, Jeff	17	7	10	.412
Resch, Tony	78	53	25	.679	Little, Glenn	16	7	9	.438
Sanderson, Terry	100	51	49	.510	French, Mike	8	6	2	.750
Coyle, Pat	97	51	46	.526	Wey, Steve	14	6	8	.429
Clark, Glenn	103	48	55	.466	Simpson, Mike	16	5	11	.313
Mueller, Adam	96	45	51	.469	Hinkson, Jim	16	5	11	.313
McMahon, Bob	66	38	28	.576	Engelke, Norm	7	4	3	.571
Sawyer, Matt	70	37	33	.529	McCabe, Pat	29	4	25	.138
Gill, Chris	68	34	34	.500	Jensen, Rod	9	4	5	.444
Fraser, Ron	78	34	44	.436	Phillips, John	7	4	3	.571
Pym, Dave	48	33	15	.688	Cooper, Marty	19	4	15	.211
Engelke, Bob	48	30	18	.625	Griebe, Bob	14	4	10	.286
Stroup, Dan	50	29	21	.580	Roy, Ron	9	4	5	.444
Mouradian, Johnny	64	29	35	.453	Donahue, Patrick	24	4	20	.167
Tucker, John	62	29	33	.468	Bucktooth, Freeman	12	3	9	.250
Lovell, John	54	28	26	.519	Scaramuzzino, Steve	12	3	9	.250
Evans, Dave	42	27	15	.643	Nielsen, Frank	7	3	4	.429
Jacobs, Duane	48	25	23	.521	Bullen, Terry	4	2	2	.500
Dal Monte, Paul	48	24	24	.500	Brady, Jim	9	2	7	.222
Christianson, Walt	48	23	25	.479	Alexander, Kevin	12	2	10	.167
Sullivan, Joe	62	23	39	.371	Beardmore, Clayton "Bud"	6	2	4	.333
Sanderson, Lindsay	59	23	36	.390	Govett, Steve	7	2	5	.286
Huntley, Dave	48	22	26	.458	Silcott, Kurt	1	1	0	1.000
Gait, Gary	32	22	10	.688	Colley, Wayne	7	1	6	.143
Martinello, Medo	34	21	13	.618	Webster, Art	6	1	5	.167
Sawicki, Ted	35	21	14	.600	Gallagher, Chris	7	1	6	.143
Stewart, John	42	19	23	.452	Vitarelli, Mark	14	1	13	.071
Ryan, Tom	32	18	14	.563	Vipond, Peter	10	1	9	.100
Lines, Mike	38	16	22	.421	Quinlan, Jim	2	0	2	.000
Powless, Barry	28	15	13	.536	McComb, Jeff	2	0	2	.000
Tavares, John	18	14	4	.778	McCready, Bob	3	0	3	.000
Gait, Paul	32	14	18	.438	Seivold, Joseph	10	0	10	.000
Kilgour, Rich	18	14	4	.778					
LoCascio, Sal	30	11	19	.367					

## HISTORY AND RECORDS ALL-TIME PLAYOFF COACHING RECORDS

Coach

Kilgour, Rich

Lines, Mike

Little, Glenn

Lovell, John

Malawsky, Curt

Martinello, Medo

McMahon, Bob

Merrill, Patrick

Mueller, Adam

Pfeifer, Vinnie

Pym, Dave

Ryan, Tom

Resch, Tony

Sawicki, Ted

Sawyer, Matt

Stewart, John

Stroup, Dan

Sullivan, Joe

Tavares, John

Tucker, John

Wakeling, Les

Wey, Steve

Powless, Barry

Sanderson, Shane

Sanderson, Terry

Mouradian, Johnny

Gms

4

2

1

6

22

3

4

1

3

4

1

5

4

12

2

2

4

1

6

3

3

4

4

4

1

2

Won

2

0

0

2

13

1

1

0

0

1

0

3

1

8

0

0

2

0

2

0

0

2

2

1

0

0

Lost

2

2

1

4

9

2

3

1

3

3

1

2

3

4

2

2

2

1

4

3

3

2

2

3

1

2

Win %

.500

.000

.000

.333

.591

.333

.250

.000

.000

.250

.000

.600

.250

.667

.000

.000

.500

.000

.333

.000

.000

.500

.500

.250 .000

.000

Sorted alphabetically.

Coach	Gms	Won	Lost	Win %
Bartley, Les	22	18	4	.818
Batley, Jamie	5	1	4	.200
Beardmore, Clayton "Bud"	2	1	1	.500
Christianson, Walt	3	1	2	.333
Clark, Glenn	7	1	6	.143
Comeau, Ed	17	11	6	.647
Cordingley, Troy	23	14	9	.609
Coyle, Pat	9	2	7	.222
Dal Monte, Paul	2	0	2	.000
Day, Paul	13	5	8	.385
Dougherty, William	3	1	2	.333
Dowling, Jeff	1	0	1	.000
Engelke, Bob	7	3	4	.429
Evans, Dave	8	6	2	.750
Fraser, Ron	6	1	5	.167
French, Mike	2	2	0	1.000
Gait, Gary	4	3	1	.750
Gait, Paul	1	0	1	.000
Gill, Chris	3	0	3	.000
Griebe, Bob	2	2	0	1.000
Hall, Chris	17	11	6	.647
Hamley, Bob	11	5	6	.455
Hasen, Mike	22	15	7	.682
Huntley, Dave	1	0	1	.000
Jacobs, Duane	2	0	2	.000

Sorted by number of coaching wins.

Coach	Gms	Won	Lost	Win %	Coach	Gms	Won	Lost	Win %
Keenan, Derek	32	19	13	.594	Christianson, Walt	3	1	2	.333
Bartley, Les	22	18	4	.818	McMahon, Bob	1	1	2	.250
Hasen, Mike	22	15	7	.682	Clark, Glenn	7	1	6	.143
Cordingley, Troy	23	14	9	.609	Dougherty, William	3	1	2	.333
Malawsky, Curt	22	13	9	.591	Tucker, John	1	1	2	.250
Kilgour, Darris	22	12	3 11	.522	Beardmore, Clayton "Bud"	2	1	1	.500
Comeau. Ed	17	11	6	.647	Batley, Jamie	5	1	1	.200
Hall, Chris	17	11	6	.647	Mueller, Adam	1	1	3	.250
Resch, Tony	12	8	4	.667	Mouradian, Johnny	3	0	3	.000
Evans, Dave	8	6	2	.750	Stewart, John	2	0	3	.000
Day, Paul	13	5	2	.730	Sawicki. Ted	1	0	1	.000
	13	5	6	.305		ו ס	0	2	.000
Hamley, Bob		3	0	.455 .750	Jacobs, Duane	2 1	· ·	۲ ۱	.000
Gait, Gary	4 5	3	2	.750 .600	Merrill, Patrick	1	0	1	.000
Powless, Barry	э 7				Pfeifer, Vinnie	1	0	1	
Engelke, Bob	1	3	4	.429	Dal Monte, Paul	2	0	2	.000
Tavares, John	4	2	2	.500	Gill, Chris	3	0	3	.000
Sanderson, Terry	4	2	2	.500	Dowling, Jeff	1	0	1	.000
French, Mike	2	2	0	1.000	Gait, Paul	1	0	1	.000
Sawyer, Matt	6	2	4	.333	Stroup, Dan	3	0	3	.000
Griebe, Bob	2	2	0	1.000	Wakeling, Les	1	0	1	.000
Sullivan, Joe	4	2	2	.500	Huntley, Dave	1	0	1	.000
Lovell, John	6	2	4	.333	Ryan, Tom	2	0	2	.000
Coyle, Pat	9	2	7	.222	Sanderson, Shane	2	0	2	.000
Kilgour, Rich	4	2	2	.500	Wey, Steve	2	0	2	.000
Pym, Dave	4	1	3	.250	Lines, Mike	2	0	2	.000
Martinello, Medo	3	1	2	.333	Little, Glenn	1	0	1	.000
Fraser, Ron	6	1	5	.167					

### NATIONAL LACROSSE LEAGUE

## HISTORY AND RECORDS ALL-STAR GAME HISTORY

### February 25, 2012

The 2012 NLL All-Star Game is held in Buffalo, NY for the first time at First Niagara Center, home of the Buffalo Bandits. The West All-Stars defeated the East by a score of 20-18 in front of 13,466 fans while Calgary's Geoff Snider was named ASG MVP.

### February 28, 2011

The East defeated the West 30-26 in the 2011 NLL All-Star Game at the Event Center at the Turning Stone Resort Casino in Verona, NY, presented by the Oneida Indian Nation. Shawn Evans of the Rochester Knighthawks was the game's MVP, with 12 points on 4 goals and 8 assists.

### March 7, 2009

The Colorado Mammoth became the first team in league history to host an All-Star Game for a second time, having also hosted the event in 2004. The East Division defeated the West Division 27-21 in the second highest goal scoring All-Star Game in league history.

### March 16, 2008

The East Division defeated the West Division 17-16 in overtime. It was the league's eighth All-Star Game and the third time the game went into overtime. Shawn Williams of the Rochester Knighthawks scored the game winner, as the game was held at Rexall Place in Edmonton and hosted by the Edmonton Rush.

### March 10, 2007

The East Division defeated the West Division 20-16 in front of 12,856 fans at Rose Garden in Portland, Oregon, home of the Portland LumberJax. Buffalo transition player Mark Steenhuis scored five goals and added an assist en route to winning his second career All-Star Game MVP Award (won first in 2004). Gavin Prout led the West with eight points (3 goals, 5 assists) and home team representative Ryan Powell scored four goals in the game. The game marked the first professional sports All-Star Game ever hosted in the city of Portland.

### February 25, 2006

The West Division defeated the East Division 14-13 in front of 15,924 fans at the Air Canada Centre, home of the Toronto Rock. The game aired on regional sports networks across the US and Canada. The East held a 13-9 lead in the fourth quarter, but Portland LumberJax goaltender Dallas Eliuk and the West defense held their opposition scoreless for the final 12 minutes of the game, as the rest of the West stars rallied for five consecutive goals to win the game. Calgary Roughnecks forward Lewis Ratcliff was named Game MVP, as he scored four goals, including the game-winner with 4.4 seconds remaining in regulation.

### February 26, 2005

The East Division defeated the West Division 11-10 in overtime at Penngrowth Saddledome, home of the Calgary Roughnecks. In front of 11,511 fans at the Saddledome, and a live national television audience on NBC, the East trailed 9-7 heading into the fourth quarter, but scored three straight goals to take a 10-9 lead. Arizona's Dan Dawson fired back for the West scoring with less then three minutes remaining to tie the game and force overtime. In overtime, Buffalo Bandits veteran forward John Tavares scored the game-winning overtime goal at 1:15 into the extra period.

### February 22, 2004

The East Division defeated the West Division by a score of 19-15 in front of 16,742 fans at Pepsi Center in Denver, home of the Colorado Mammoth. The Eastern Division All-Stars used a seven-goal run in the fourth quarter to pull away for a 19-15 victory over the Western Division All-Stars in front of a live television audience on Fox Sports Net. Buffalo Bandits forward Mark Steenhuis was named MVP, leading all scorers with six goals.

### April 21, 2002

The North Division defeated the South Division by a score of 14-10 at the Mohegan Sun Arena in Uncasville, CT. The North reeled off seven straight goals late in the contest to overcome the South. The Toronto Rock's Steve Toll was named the game MVP. Toll scored three goals and added an assist.

### February 20, 1999

Team Canada defeated Team USA, by a score of 25-24 in overtime in front of 9,070 fans at the Blue Cross Arena, in Rochester, NY. The All-Stars were placed into their respective teams by their Nationality.

### April 20, 1991

The National Division defeated the American Division, by a score of 25-20, in front of 7,658 fans at the Spectrum in Philadelphia.



#### 1987 SEASON

1/10/1987 - NJ Saints 11 vs Philadelphia 8 [5,976] 1/10/1987 - Washington Wave 16 vs Baltimore 13 [9,216] 1/18/1987 - NJ Saints 20 vs Washington Wave 17 [3,200] 1/24/1987 - Baltimore 20 vs Philadelphia 19 [6,593] 1/31/1987 - Philadelphia 17 vs NJ Saints 11 [14,189] 2/01/1987 - NJ Saints 19 at Washington Wave 12 [7,600] 2/07/1987 - NJ Saints 14 vs Baltimore 11 [9,000] 2/14/1987 - Philadelphia 15 vs Washington Wave 12 [10,088] 2/15/1987 - NJ Saints 13 at Baltimore 10 [7,512] 2/22/1987 - Baltimore 14 at Philadelphia 8 [11,583] 2/25/1987 - Philadelphia 19 at Washington Wave 14 [8,100] 2/26/1987 - Washington Wave 12 at Baltimore 11 [6,107] 3/07/1987* - Baltimore 14 at NJ Saints 9 [9,015] 3/08/1987* - Washington Wave 20 at Philadelphia 15 [8,027] 3/21/1987*\$ - Baltimore 11 at Washington Wave 10 [7,019]

#### **1988 SEASON**

1/03/1988 - NJ Saints 16 vs Baltimore 10 [7,130] 1/09/1988 - NJ Saints 18 at Baltimore 14 [7,683] 1/09/1988 - Washington Wave 14 vs Philadelphia 13 [6,624] 1/16/1988 - Washington Wave 11 at Philadelphia 10 [13,814] 1/24/1988 - Baltimore 17 vs Washington Wave 15 [6,741] 1/26/1988 - NJ Saints 25 vs Washington Wave 15 [5,872] 1/30/1988 - Philadelphia 12 vs Baltimore 7 [16,028] 1/30/1988 - Washington Wave 17 vs NJ Saints 16 [9,227] 2/06/1988 - NJ Saints 10 at Philadelphia 7 [9,064] 2/06/1988 - Washington Wave 15 vs Baltimore 12 [6,720] 2/13/1988 - Baltimore 16 vs NJ Saints 15 [4,692] 2/14/1988 - Washington Wave 13 vs Philadelphia 12 [6,683] 2/20/1988 - Philadelphia 14 vs Baltimore 13 [10,004] 2/21/1988 - NJ Saints 13 vs Philadelphia 12 [6,427] 2/27/1988 - Philadelphia 17 at Baltimore 9 [5,006] 2/28/1988 - Washington Wave 21 at NJ Saints 14 [4,937] 3/06/1988* - NJ Saints 12 vs Philadelphia 10 [4,118] 3/20/1988*\$ - NJ Saints 17 at Washington Wave 16 [8,215]

### 1989 SEASON

1/07/1989 - Detroit 11 vs Washington Wave 9 [12,171] 1/14/1989 - Philadelphia 19 vs New England 8 [16.269] 1/15/1989 - Baltimore 14 at Washington Wave 12 [10.210] 1/20/1989 - Baltimore 10 at NY Saints 9 [8,662] 1/21/1989 - Philadelphia 14 at Baltimore 13 [6,479] 1/21/1989 - Detroit 15 at New England 9 [10,101] 1/28/1989 - Washington Wave 16 at Baltimore 14 [6,668] 1/28/1989 - NY Saints 20 vs Philadelphia 16 [9,324] 1/29/1989 - Detroit 14 vs New England 7 [12,320] 2/04/1989 - NY Saints 12 at Baltimore 11 [5,949] 2/12/1989 - Philadelphia 14 vs Baltimore 9 [12,220] 2/12/1989 - NY Saints 15 at Washington Wave 9 [8.897] 2/17/1989 - NY Saints 13 vs Washington Wave 10 [8.322] 2/18/1989 - Baltimore 15 vs New England 9 [5,704] 2/18/1989 - Philadelphia 19 vs Detroit 10 [13,982] 2/24/1989 - Philadelphia 16 at New England 11 [8,107] 2/25/1989 - NY Saints 13 at Detroit 9 [14,031] 3/04/1989 - Detroit 16 vs Philadelphia 11 [10,637] 3/04/1989 - New England 10 at Washington Wave 7 [5,863] 3/10/1989 - Philadelphia 13 vs Washington Wave 9 [16,413] 3/11/1989 - Baltimore 13 at New England 10 [7,243] 3/12/1989 - Detroit 16 at NY Saints 11 [8,125] 3/19/1989 - NY Saints 11 at New England 6 [6,702] 3/19/1989 - Detroit 12 at Washington Wave 8 [6.347] 4/01/1989* - NY Saints 9 at Detroit 8 [8,319] 4/07/1989*\$ - Philadelphia 11 vs NY Saints 10 [16,042]

### 1990 SEASON

1/05/1990 - Pittsburgh Bulls 14 vs New England 11 [9,213] 1/12/1990 - Philadelphia 9 at NY Saints 4 [10,126] 1/13/1990 - Baltimore 14 vs Detroit 13 [9,812] 1/13/1990 - NY Saints 10 at New England 9 [8,122] 1/13/1990 - Philadelphia 11 vs Pittsburgh Bulls 8 [16,101] 1/20/1990 - Detroit 12 vs Pittsburgh Bulls 11 [12,327] 1/21/1990 - Baltimore 11 vs NY Saints 8 [9.323] 2/03/1990 - New England 11 at NY Saints 9 [8,472] 2/03/1990 - Baltimore 15 at Pittsburgh Bulls 13 [11,998] 2/10/1990 - New England 12 vs Pittsburgh Bulls 10 [9,242] 2/11/1990 - Philadelphia 21 vs Detroit 19 [15,204] 2/17/1990 - Philadelphia 13 at Baltimore 12 [10,504] 2/17/1990 - New England 12 at Detroit 11 [12,458] 2/17/1990 - Pittsburgh Bulls 13 at NY Saints 9 [7,122] 2/23/1990 - New England 13 vs Detroit 9 [7,813] 3/03/1990 - New England 13 at Baltimore 6 [10,184] 3/03/1990 - NY Saints 13 at Detroit 9 [10,096] 3/03/1990 - Philadelphia 9 at Pittsburgh Bulls 8 [12,121] 3/11/1990 - Philadelphia 10 vs Baltimore 9 [16,711] 3/16/1990 - New England 14 vs Philadelphia 11 [10,551] 3/17/1990 - NY Saints 16 vs Baltimore 11 [7,102] 3/17/1990 - Pittsburgh Bulls 9 vs Detroit 7 [10,027] 3/24/1990 - Baltimore 18 at Detroit 9 [12,848] 3/24/1990 - NY Saints 8 at Philadelphia 5 [17,177] 4/07/1990* - Philadelphia 9 vs NY Saints 8 [13,552] 4/13/1990*\$ - Philadelphia 17 at New England 7 [11,479]

#### 1991 SEASON

12/29/1990 - Detroit 20 at Baltimore 16 [9,927] 1/05/1991 - Detroit 18 vs Philadelphia 8 [6.847] 1/05/1991 - New England 11 vs NY Saints 10 [6,314] 1/05/1991 - Pittsburgh Bulls 19 vs Baltimore 10 [8.910] 1/11/1991 - Philadelphia 11 vs New England 10 [14,789] 1/19/1991 - Baltimore 19 vs New England 15 [7,605] 1/19/1991 - Detroit 26 vs Pittsburgh Bulls 12 [7,122] 1/19/1991 - NY Saints 19 vs Philadelphia 13 [9,081] 1/26/1991 - Baltimore 21 at New England 10 [7,055] 1/26/1991 - Philadelphia 13 vs NY Saints 8 [16,282] 1/26/1991 - Detroit 23 at Pittsburgh Bulls 18 [8,391] 2/01/1991 - Pittsburgh Bulls 16 at NY Saints 14 [8.263] 2/02/1991 - NY Saints 19 at Detroit 13 [8,639] 2/09/1991 - Baltimore 15 vs NY Saints 14 [8,109] 2/10/1991 - Detroit 14 at Philadelphia 12 [16,642] 2/15/1991 - Baltimore 14 at NY Saints 10 [7,182] 2/16/1991 - New England 11 at Pittsburgh Bulls 7 [8,530] 2/22/1991 - New England 13 vs Philadelphia 11 [7,095] 2/23/1991 - Detroit 22 vs Baltimore 14 [8,367] 2/24/1991 - NY Saints 12 vs New England 8 [6,937] 2/28/1991 - Philadelphia 11 vs Pittsburgh Bulls 9 [13,712] 3/02/1991 - Baltimore 14 vs Pittsburgh Bulls 12 [8,727] 3/02/1991 - Detroit 15 at New England 8 [8,071] 3/08/1991 - NY Saints 17 vs Detroit 15 [12,134] 3/09/1991 - Philadelphia 15 at Pittsburgh Bulls 7 [8,589] 3/17/1991 - Pittsburgh Bulls 12 at New England 11 [5,597] 3/17/1991 - Baltimore 17 at Philadelphia 14 [16,289] 3/23/1991 - Philadelphia 21 at Baltimore 16 [10,265] 3/23/1991 - Detroit 18 vs New England 12 [8,294] 3/23/1991 - NY Saints 23 at Pittsburgh Bulls 13 [6,967] 4/06/1991*\$ - Detroit 14 vs Baltimore 12 [10,814]

### 1992 SEASON

12/27/1991 - Baltimore 21 vs Boston 14 [7,671] 1/04/1992 - NY Saints 21 at Buffalo 17 [9.052] 1/04/1992 - Detroit 20 vs Baltimore 13 [8,258] 1/11/1992 - Boston 12 at Philadelphia 11 [15,176] 1/17/1992 - Detroit 25 vs Pittsburgh Bulls 12 [7,248] 1/18/1992 - NY Saints 19 vs Buffalo 16 [11,297] 1/24/1992 - Pittsburgh Bulls 14 vs Philadelphia 9 [6,803] 1/25/1992 - Baltimore 12 vs NY Saints 11 [8,742] 1/25/1992 - Detroit 23 at Buffalo 17 [13.581] 1/25/1992 - Boston 15 vs Pittsburgh Bulls 13 [6,634] 1/31/1992 - Detroit 13 at NY Saints 8 [13,466] 2/02/1992 - NY Saints 9 at Philadelphia 8 [13.697] 2/08/1992 - Philadelphia 16 at Detroit 15 [8,246] 2/08/1992 - Baltimore 18 at Boston 17 [5,598] 2/08/1992 - Buffalo 23 at Pittsburgh Bulls 13 [6,844] 2/14/1992 - Philadelphia 16 vs Baltimore 12 [13,814] 2/21/1992 - NY Saints 12 vs Pittsburgh Bulls 10 [10,176] 2/28/1992 - Buffalo 20 vs Philadelphia 11 [16,325] 2/28/1992 - Boston 15 vs NY Saints 12 [6,970] 2/29/1992 - Detroit 22 at Baltimore 13 [11,063] 2/29/1992 - Pittsburgh Bulls 10 vs Boston 9 [8,497] 3/07/1992 - Buffalo 22 at Detroit 9 [9,673] 3/07/1992 - Pittsburgh Bulls 19 at Philadelphia 15 [16,753] 3/13/1992 - Buffalo 27 vs Baltimore 20 [16,325] 3/14/1992 - Philadelphia 20 at Baltimore 8 [9,776] 3/14/1992 - NY Saints 12 vs Boston 10 [11,306] 3/21/1992 - Buffalo 19 at Boston 9 [8,233] 3/21/1992 - Detroit 13 at Pittsburgh Bulls 3 [9,557] 3/27/1992* - Buffalo 22 vs Boston 16 [15,603] 3/29/1992* - Philadelphia 14 vs Baltimore 12 [10,185] 4/04/1992* - Buffalo 19 at Detroit 16 [4,136] 4/04/1992* - Philadelphia 8 at NY Saints 6 [9,678] 4/11/1992*\$ - Buffalo 11 at Philadelphia 10 [13,017]

#### **1993 SEASON**

1/09/1993 - Baltimore 18 vs Boston 17 [8,134] 1/09/1993 - Buffalo 17 at Pittsburgh Bulls 10 [5.354] 1/15/1993 - Philadelphia 17 vs Baltimore 14 [16,274] 1/16/1993 - Buffalo 18 at Detroit 14 [6,532] 1/16/1993 - NY Saints 11 vs Pittsburgh Bulls 10 [12,301] 1/22/1993 - Philadelphia 12 at Boston 9 [8,186] 1/23/1993 - Buffalo 23 vs Baltimore 13 [16,325] 1/23/1993 - Philadelphia 22 vs Detroit 15 [16,068] 1/29/1993 - NY Saints 18 vs Baltimore 15 [10,326] 1/30/1993 - Philadelphia 23 at Baltimore 9 [11,408] 1/30/1993 - Buffalo 17 at Boston 13 [6.882] 1/30/1993 - Detroit 17 at Pittsburgh Bulls 16 [6.247] 2/06/1993 - Buffalo 16 vs Boston 14 [16,325] 2/06/1993 - Detroit 16 vs Pittsburgh Bulls 13 [6,572] 2/06/1993 - Philadelphia 13 vs NY Saints 8 [16,731] 2/13/1993 - NY Saints 12 at Pittsburgh Bulls 10 [5,176] 2/20/1993 - Buffalo 19 at Baltimore 18 [7,916] 2/20/1993 - Detroit 10 vs Boston 9 [6,132] 2/20/1993 - Philadelphia 13 at NY Saints 10 [13,796] 2/27/1993 - Buffalo 13 vs Philadelphia 12 [16,325] 2/27/1993 - Boston 13 vs Detroit 12 [9,026] 2/27/1993 - Baltimore 16 at Pittsburgh Bulls 14 [6,275] 3/06/1993 - NY Saints 11 at Detroit 10 [9,211] 3/12/1993 - Pittsburgh Bulls 16 at Baltimore 9 [8,114] 3/12/1993 - NY Saints 11 vs Boston 10 [12,120] 3/20/1993 - Buffalo 20 vs Detroit 14 [16,325] 3/21/1993 - Boston 8 vs NY Saints 7 [5,502] 3/21/1993 - Philadelphia 9 vs Pittsburgh Bulls 8 [16,182] 3/28/1993* - Boston 18 vs Detroit 5 [3,182] 3/28/1993* - NY Saints 10 vs Baltimore 9 [5,877] 4/03/1993* - Buffalo 12 vs Boston 10 [16,325] 4/03/1993* - Philadelphia 17 vs NY Saints 9 [13,380] 4/10/1993*\$ - Buffalo 13 vs Philadelphia 12 [16,325]

### 1994 SEASON

1/08/1994 - Detroit 15 at Baltimore 8 [7,879] 1/21/1994 - Buffalo 17 at Detroit 16 [5.147] 1/22/1994 - Detroit 10 at Boston 9 [7.811] 1/23/1994 - Buffalo 17 vs Baltimore 12 [16,284] 1/23/1994 - Philadelphia 20 vs NY Saints 7 [13,196] 1/29/1994 - Boston 17 at Baltimore 11 [8,395] 1/29/1994 - Buffalo 18 at NY Saints 10 [10,375] 2/05/1994 - Buffalo 15 vs Philadelphia 11 [16,284] 2/05/1994 - Detroit 11 vs NY Saints 8 [6,216] 2/12/1994 - Boston 12 vs NY Saints 11 [7,649] 2/13/1994 - Philadelphia 25 vs Baltimore 9 [13,483] 2/19/1994 - Philadelphia 20 at Baltimore 10 [9.707] 2/19/1994 - Boston 14 at Buffalo 10 [16,284] 2/26/1994 - NY Saints 13 vs Philadelphia 4 [9,039] 2/27/1994 - Detroit 12 vs Boston 7 [4,457] 3/04/1994 - Boston 14 at NY Saints 7 [7,530] 3/05/1994 - Detroit 14 vs Baltimore 13 [4,112] 3/11/1994 - Philadelphia 15 vs Detroit 6 [16,349] 3/12/1994 - Baltimore 12 vs NY Saints 10 [7,085] 3/12/1994 - Buffalo 14 at Boston 10 [9,125] 3/19/1994 - Philadelphia 16 vs Buffalo 12 [17,380] 3/26/1994 - Buffalo 18 vs Detroit 10 [16,284] 3/26/1994 - Philadelphia 16 at Boston 10 [8,105] 3/26/1994 - NY Saints 15 vs Baltimore 11 [7,529] 4/09/1994* - Buffalo 16 vs Detroit 10 [15,836] 4/10/1994* - Philadelphia 17 vs NY Saints 7 [10,794] 4/16/1994*\$ - Philadelphia 26 at Buffalo 15 [16,284]

### 1995 SEASON

1/07/1995 - Boston 16 at Baltimore 11 [5,634] 1/07/1995 - Buffalo 17 vs Philadelphia 13 [16,230] 1/07/1995 - Rochester 12 vs NY Saints 8 [7,379] 1/14/1995 - Boston 12 vs Buffalo 11 [5,966] 1/14/1995 - Philadelphia 11 at NY Saints 10 [10.051] 1/14/1995 - Rochester 16 vs Baltimore 13 [7.385] 1/20/1995 - Philadelphia 18 vs Rochester 17 [16.305] 1/27/1995 - Baltimore 17 at NY Saints 15 [8.287] 1/28/1995 - Baltimore 9 vs NY Saints 7 [5,434] 1/28/1995 - Boston 11 vs Rochester 9 [7,127] 1/28/1995 - Philadelphia 17 vs Buffalo 10 [16,515] 2/04/1995 - Boston 16 at Buffalo 13 [15,079] 2/11/1995 - Baltimore 14 vs Rochester 10 [5,684] 2/11/1995 - Philadelphia 15 at Boston 10 [7,800] 2/11/1995 - Buffalo 16 at NY Saints 13 [8,131] 2/17/1995 - Philadelphia 11 vs NY Saints 8 [16,623] 2/18/1995 - Boston 11 at Rochester 8 [7,388] 2/25/1995 - Philadelphia 15 at Baltimore 10 [7,260] 2/25/1995 - Rochester 13 at Buffalo 8 [16,230] 3/03/1995 - NY Saints 12 vs Boston 8 [9,296] 3/04/1995 - Buffalo 23 vs Baltimore 12 [15,767] 3/04/1995 - NY Saints 12 at Boston 9 [9,428] 3/05/1995 - Rochester 12 vs Buffalo 11 [7,383] 3/11/1995 - Philadelphia 15 vs Baltimore 12 [17,380] 3/25/1995* - Philadelphia 19 at Buffalo 16 [10,557] 3/26/1995* - Rochester 10 vs Boston 8 [7,024] 4/08/1995*\$ - Philadelphia 15 vs Rochester 14 [14,284]

#### 1996 SEASON

12/30/1995 - Baltimore 15 vs Boston 11 [5,122] 1/06/1996 - Rochester 17 vs NY Saints 11 [7.328] 1/12/1996 - Boston 17 at Charlotte 4 [3.695] 1/12/1996 - Buffalo 15 at Philadelphia 12 [13,024] 1/13/1996 - Philadelphia 17 at Baltimore 12 [5,989] 1/13/1996 - Boston 19 vs Charlotte 9 [8,081] 1/13/1996 - NY Saints 15 vs Rochester 14 [7,437] 1/20/1996 - Buffalo 18 vs Baltimore 16 [14,122] 1/20/1996 - Rochester 15 vs Charlotte 10 [7,373] 1/27/1996 - Baltimore 16 at Charlotte 6 [3,012] 1/27/1996 - Boston 12 vs Rochester 9 [9,041] 1/27/1996 - Philadelphia 23 vs NY Saints 8 [14.122] 2/02/1996 - Philadelphia 17 vs Rochester 14 [13,014] 2/03/1996 - Buffalo 18 vs Boston 11 [14,047] 2/03/1996 - Philadelphia 15 at NY Saints 6 [9,381] 2/10/1996 - Baltimore 14 vs Charlotte 10 [5,602] 2/10/1996 - Boston 14 vs NY Saints 10 [8,016] 2/10/1996 - Buffalo 14 at Rochester 9 [7,393] 2/16/1996 - NY Saints 20 at Charlotte 9 [2,108] 2/17/1996 - NY Saints 18 vs Baltimore 11 [7,059] 2/17/1996 - Rochester 18 vs Philadelphia 15 [7,394] 2/24/1996 - Buffalo 28 vs Charlotte 6 [15,741] 2/24/1996 - Philadelphia 12 vs Boston 10 [16.818] 3/02/1996 - Buffalo 25 at Baltimore 17 [4,549] 3/02/1996 - Philadelphia 14 at Charlotte 8 [2,813] 3/02/1996 - Boston 12 at NY Saints 11 [7,518] 3/09/1996 - Buffalo 13 at Boston 12 [8,567] 3/09/1996 - Philadelphia 26 vs Charlotte 11 [16,244] 3/09/1996 - Rochester 18 vs Baltimore 17 [7,393] 3/16/1996 - Rochester 17 at Buffalo 14 [15,267] 3/22/1996 - Buffalo 16 at NY Saints 13 [8,184] 3/23/1996 - Philadelphia 14 at Buffalo 12 [15,243] 3/23/1996 - Rochester 17 at Charlotte 12 [2,174] 3/23/1996 - Boston 28 vs Baltimore 13 [8,087] 3/30/1996 - Baltimore 13 vs NY Saints 12 [3.672] 4/06/1996* - Buffalo 18 vs Rochester 10 [14,435] 4/06/1996* - Philadelphia 10 vs Boston 8 [12.092] 4/12/1996*\$ - Buffalo 15 vs Philadelphia 10 [16,230]

#### 1997 SEASON

1/04/1997 - Boston 17 at Baltimore 11 [5,054] 1/04/1997 - Rochester 19 at Buffalo 17 [18.595] 1/04/1997 - Philadelphia 17 at NY Saints 14 [6.585] 1/11/1997 - Philadelphia 12 at Boston 11 [6,110] 1/11/1997 - NY Saints 14 at Rochester 12 [6,714] 1/18/1997 - Buffalo 15 vs Boston 13 [16,380] 1/18/1997 - NY Saints 13 vs Rochester 12 [7,422] 1/18/1997 - Philadelphia 16 vs Baltimore 11 [12,889] 1/24/1997 - Rochester 21 vs Boston 11 [6,052] 1/25/1997 - Rochester 18 at Baltimore 16 [4,803] 1/25/1997 - Boston 16 vs Buffalo 15 [5,463] 1/25/1997 - Philadelphia 10 vs NY Saints 9 [12.464] 2/07/1997 - Buffalo 22 at Baltimore 15 [5,009] 2/08/1997 - Buffalo 16 vs NY Saints 14 [17,348] 2/08/1997 - Baltimore 11 at Boston 10 [6,545] 2/09/1997 - Rochester 17 at Philadelphia 12 [13,583] 2/14/1997 - Philadelphia 18 vs Boston 11 [12,400] 2/15/1997 - Buffalo 16 at Rochester 15 [6,751] 2/21/1997 - NY Saints 18 vs Buffalo 16 [7,113] 2/22/1997 - Baltimore 11 vs Philadelphia 10 [5,407] 3/01/1997 - NY Saints 16 at Baltimore 12 [4,818] 3/01/1997 - Boston 12 vs Rochester 11 [6,125] 3/07/1997 - NY Saints 15 vs Baltimore 13 [7.276] 3/15/1997 - Philadelphia 16 at Buffalo 8 [18,595] 3/22/1997 - Boston 11 vs NY Saints 8 [6.500] 3/22/1997 - Buffalo 14 at Philadelphia 13 [17,575] 3/22/1997 - Rochester 22 vs Baltimore 11 [6,516] 3/29/1997 - Buffalo 19 vs Baltimore 14 [16,747] 3/29/1997 - NY Saints 13 vs Boston 8 [7,942] 3/29/1997 - Philadelphia 13 at Rochester 9 [6,819] 4/05/1997* - Buffalo 19 vs NY Saints 10 [12,155] 4/05/1997* - Rochester 15 at Philadelphia 13 [9,372] 4/12/1997*\$ - Rochester 15 at Buffalo 12 [18,055]

#### 1998 SEASON

1/03/1998 - Baltimore 23 vs Syracuse 13 [2,953] 1/03/1998 - Philadelphia 14 at Buffalo 12 [11.402] 1/03/1998 - Rochester 15 at Ontario 14 [7.536] 1/09/1998 - Philadelphia 15 at NY Saints 8 [6.032] 1/10/1998 - Rochester 17 vs Syracuse 12 [6,836] 1/16/1998 - Rochester 11 at NY Saints 9 [5,096] 1/16/1998 - Baltimore 12 at Philadelphia 9 [12,289] 1/17/1998 - Baltimore 11 vs Ontario 10 [3.815] 1/17/1998 - Buffalo 16 vs NY Saints 12 [11,255] 1/17/1998 - Syracuse 14 vs Rochester 12 [4,671] 1/24/1998 - Ontario 13 vs NY Saints 11 [4,078] 1/24/1998 - Philadelphia 17 at Syracuse 15 [3.755] 1/30/1998 - Baltimore 20 at Syracuse 11 [4,743] 1/31/1998 - Philadelphia 15 at Baltimore 9 [5,818] 1/31/1998 - NY Saints 23 vs Syracuse 10 [7,857] 1/31/1998 - Rochester 15 vs Buffalo 6 [7,353] 2/07/1998 - Philadelphia 15 vs Buffalo 9 [15,065] 2/07/1998 - Rochester 14 vs Ontario 9 [6,265] 2/13/1998 - NY Saints 11 vs Ontario 10 [5,082] 2/13/1998 - Philadelphia 14 vs Syracuse 11 [13,213] 2/14/1998 - Baltimore 20 vs Buffalo 15 [7,268] 2/20/1998 - Buffalo 16 vs Rochester 15 [14,230] 2/21/1998 - Ontario 17 vs Buffalo 15 [5,841] 2/21/1998 - Syracuse 19 vs NY Saints 17 [3,914] 2/28/1998 - Rochester 15 at Baltimore 14 [6,719] 2/28/1998 - Buffalo 14 at NY Saints 13 [7,029] 2/28/1998 - Philadelphia 12 at Ontario 11 [3,446] 3/07/1998 - Baltimore 12 at Buffalo 10 [11,989] 3/07/1998 - Ontario 15 vs Syracuse 11 [3,416] 3/13/1998 - Ontario 17 vs Baltimore 14 [4,545] 3/14/1998 - Buffalo 14 vs Ontario 12 [11,913] 3/14/1998 - NY Saints 16 at Rochester 10 [6,927] 3/21/1998 - NY Saints 15 at Philadelphia 14 [17,077] 3/27/1998 - Ontario 22 at Syracuse 21 [4,211] 3/28/1998 - NY Saints 17 vs Baltimore 16 [9.253] 3/28/1998 - Philadelphia 13 vs Rochester 12 [14,043] 4/04/1998 - Baltimore 17 vs NY Saints 15 [5.695] 4/04/1998 - Philadelphia 20 at Rochester 19 [6,480] 4/04/1998 - Buffalo 20 at Syracuse 16 [4,084] 4/11/1998 - Buffalo 19 vs Syracuse 10 [12,745] 4/11/1998 - Ontario 15 at Philadelphia 8 [13,495] 4/11/1998 - Baltimore 16 at Rochester 13 [6,373] 4/18/1998* - Philadelphia 17 vs Buffalo 12 [9,795] 4/19/1998* - Baltimore 15 vs Rochester 14 [3,427] 4/26/1998*\$ - Philadelphia 16 vs Baltimore 12 [9,860] 4/28/1998*\$ - Philadelphia 17 at Baltimore 12 [3,137]

#### 1999 SEASON

12/26/1998 - NY Saints 12 at Rochester 11 [9,415] 1/02/1999 - Baltimore 20 vs Rochester 13 [4,129] 1/08/1999 - Buffalo 18 at Philadelphia 17 [14,348] 1/09/1999 - Baltimore 21 vs Toronto 10 [5,738] 1/09/1999 - Syracuse 19 vs Philadelphia 12 [5,213] 1/16/1999 - Baltimore 22 at Buffalo 15 [10,216] 1/22/1999 - Rochester 15 at Philadelphia 12 [15,183] 1/22/1999 - Toronto 11 vs Buffalo 10 [11,052] 1/23/1999 - Baltimore 15 at NY Saints 14 [7,437] 1/23/1999 - Rochester 20 vs Syracuse 13 [9,151] 1/29/1999 - Buffalo 17 vs Syracuse 16 [8,129] 1/29/1999 - Toronto 16 vs Rochester 9 [9.691] 1/30/1999 - Baltimore 18 vs Philadelphia 17 [10,125] 1/30/1999 - Buffalo 12 at NY Saints 11 [7,826] 2/05/1999 - Philadelphia 13 at Buffalo 11 [9,205] 2/05/1999 - Syracuse 15 vs Baltimore 14 [4,984] 2/06/1999 - Rochester 11 vs Toronto 10 [9,043] 2/12/1999 - Baltimore 18 vs NY Saints 15 [7,023] 2/19/1999 - Toronto 9 vs Philadelphia 7 [10,166] 2/26/1999 - Rochester 17 at Syracuse 15 [5,347] 2/26/1999 - Toronto 13 vs NY Saints 9 [9,012] 2/27/1999 - Buffalo 16 at Baltimore 15 [8,203] 2/27/1999 - Philadelphia 12 vs Toronto 11 [17,057] 2/28/1999 - NY Saints 13 vs Syracuse 8 [6,337] 3/06/1999 - NY Saints 13 at Buffalo 12 [8,536] 3/06/1999 - Philadelphia 15 vs Syracuse 6 [15.678] 3/13/1999 - Rochester 20 at NY Saints 15 [6,491] 3/13/1999 - Philadelphia 16 vs Baltimore 13 [16,398] 3/13/1999 - Toronto 19 at Syracuse 12 [4,237] 3/20/1999 - Rochester 17 at Buffalo 11 [11,020] 3/26/1999 - NY Saints 14 vs Philadelphia 13 [6,513] 3/26/1999 - Toronto 19 vs Syracuse 12 [13,300] 3/27/1999 - Toronto 13 at Buffalo 12 [10,723] 3/27/1999 - Baltimore 14 at Rochester 11 [9,419] 3/27/1999 - NY Saints 15 at Syracuse 14 [4.044] 4/02/1999 - Toronto 16 vs Baltimore 15 [13,230] 4/03/1999 - Baltimore 26 vs Svracuse 17 [7.132] 4/03/1999 - Philadelphia 10 vs NY Saints 9 [17,573] 4/03/1999 - Rochester 15 vs Buffalo 13 [8,136] 4/09/1999 - Toronto 10 at NY Saints 9 [5,619] 4/10/1999 - Rochester 10 vs Philadelphia 9 [9,236] 4/10/1999 - Syracuse 14 vs Buffalo 11 [3,452] 4/16/1999* - Toronto 13 vs Philadelphia 2 [12,026] 4/17/1999* - Rochester 14 at Baltimore 12 [6,325] 4/23/1999*\$ - Toronto 13 vs Rochester 10 [15,691]

#### 2000 SEASON

1/07/2000 - Philadelphia 12 vs Albany 11 [11,201] 1/08/2000 - Toronto 17 at Buffalo 14 [7.457] 1/08/2000 - Pittsburgh CrosseFire 23 at NY Saints 12 [6,101] 1/08/2000 - Rochester 16 at Syracuse 6 [5,213] 1/14/2000 - Albany 21 vs Pittsburgh CrosseFire 19 [8,044] 1/15/2000 - NY Saints 14 vs Syracuse 13 [4,210] 1/15/2000 - Rochester 18 vs Pittsburgh CrosseFire 14 [9,436] 1/21/2000 - Toronto 9 vs NY Saints 5 [13,426] 1/22/2000 - Pittsburgh CrosseFire 16 vs Philadelphia 15 [4,521] 1/28/2000 - Toronto 11 at Pittsburgh CrosseFire 9 [3,217] 1/29/2000 - Buffalo 22 vs Syracuse 21 [7,311] 1/29/2000 - NY Saints 17 vs Albanv 16 [5.803] 1/29/2000 - Philadelphia 15 vs Rochester 12 [15,550] 2/05/2000 - Buffalo 21 vs Albany 17 [6,742] 2/05/2000 - Philadelphia 15 vs NY Saints 13 [16,750] 2/05/2000 - Rochester 14 vs Toronto 9 [10,181] 2/11/2000 - Albany 13 vs Syracuse 12 [6,402] 2/11/2000 - Philadelphia 17 at NY Saints 11 [5,618] 2/11/2000 - Toronto 11 vs Rochester 10 [13,646] 2/12/2000 - Pittsburgh CrosseFire 17 vs Buffalo 14 [5,218] 2/13/2000 - NY Saints 15 at Syracuse 13 [1,846] 2/18/2000 - Buffalo 18 vs Rochester 14 [7,393] 2/25/2000 - Pittsburgh CrosseFire 20 vs NY Saints 15 [5.074] 2/26/2000 - Pittsburgh CrosseFire 14 at Philadelphia 8 [18,911] 2/26/2000 - Albany 17 at Rochester 15 [6,843] 2/26/2000 - Buffalo 18 at Toronto 12 [14,075] 3/03/2000 - Toronto 15 vs Syracuse 10 [12,012] 3/10/2000 - Rochester 17 at Pittsburgh CrosseFire 12 [5,325] 3/11/2000 - Albany 8 vs Toronto 7 [4,355] 3/11/2000 - Buffalo 19 vs NY Saints 18 [9,817] 3/17/2000 - Albany 16 vs NY Saints 6 [4,330] 3/18/2000 - Rochester 16 vs Buffalo 13 [9,269] 3/18/2000 - Philadelphia 17 at Syracuse 14 [2,421] 3/25/2000 - Buffalo 21 at NY Saints 16 [7,628] 3/25/2000 - Toronto 15 at Philadelphia 13 [16.544] 3/25/2000 - Pittsburgh CrosseFire 21 vs Syracuse 9 [6,140] 3/31/2000 - Rochester 12 at NY Saints 10 [4.659] 3/31/2000 - Albany 17 at Syracuse 6 [1,873] 3/31/2000 - Toronto 14 vs Pittsburgh CrosseFire 10 [15,050] 4/01/2000 - Buffalo 16 vs Philadelphia 11 [10,396] 4/01/2000 - Rochester 23 vs Syracuse 10 [8,102] 4/02/2000 - Philadelphia 13 at Albany 12 [5,933] 4/08/2000 - Philadelphia 22 vs Buffalo 11 [16,187] 4/08/2000 - Syracuse 10 vs Pittsburgh CrosseFire 9 [2,617] 4/08/2000 - Toronto 17 vs Albany 8 [15,078] 4/15/2000 - Buffalo 15 at Albany 13 [5,428] 4/15/2000 - Rochester 20 vs Philadelphia 14 [10,627] 4/15/2000 - Toronto 25 at Syracuse 11 [1,987] 4/21/2000* - Rochester 15 at Buffalo 11 [7,873] 4/22/2000* - Toronto 14 vs Philadelphia 10 [10,561] 5/06/2000*\$ - Toronto 14 vs Rochester 13 [14,211]

### 2001 SEASON

12/21/2000 - Toronto 17 vs Ottawa 7 [13,333] 12/29/2000 - Albany 14 vs Ottawa 7 [N/R] 12/30/2000 - NY Saints 17 at Columbus 12 [8,123] 12/30/2000 - Philadelphia 17 at Rochester 16 [9,870] 12/30/2000 - Buffalo 20 at Washington Power 19 [2,778] 12/31/2000 - Washington Power 13 vs Toronto 12 [1,778] 1/05/2001 - Albany 11 vs NY Saints 10 [3,864] 1/05/2001 - Toronto 16 at Ottawa 7 [12,193] 1/06/2001 - Buffalo 23 vs Columbus 10 [7,328] 1/07/2001 - Washington Power 18 vs Rochester 16 [2,144] 1/11/2001 - Toronto 7 vs Albany 4 [12,222] 1/12/2001 - Rochester 14 at NY Saints 13 [7.642] 1/12/2001 - Philadelphia 17 vs Ottawa 8 [14,386] 1/13/2001 - Washington Power 19 at Columbus 11 [6,600] 1/14/2001 - Washington Power 18 vs Ottawa 14 [N/A] 1/19/2001 - NY Saints 9 at Ottawa 8 [7,893] 1/20/2001 - Rochester 12 at Albany 11 [N/A] 1/20/2001 - Buffalo 26 vs Philadelphia 18 [8,261] 1/21/2001 - Columbus 9 at Washington Power 7 [N/A] 1/26/2001 - Columbus 11 vs Ottawa 10 [6,138] 1/26/2001 - Washington Power 16 at Toronto 13 [16,373] 1/27/2001 - Toronto 14 at Buffalo 13 [8,452] 1/27/2001 - Philadelphia 18 vs Albany 9 [N/A] 1/27/2001 - Rochester 21 vs NY Saints 12 [N/A] 2/03/2001 - Buffalo 25 vs Ottawa 14 [8,111] 2/03/2001 - Toronto 14 at NY Saints 9 [7.638] 2/03/2001 - Philadelphia 14 vs Rochester 12 [N/A] 2/09/2001 - Albany 13 at Ottawa 10 [N/A] 2/09/2001 - Toronto 17 vs Philadelphia 11 [15,497] 2/10/2001 - Washington Power 21 at Buffalo 17 [8,184] 2/10/2001 - Philadelphia 13 at NY Saints 12 [N/A] 2/16/2001 - Albany 15 at Columbus 8 [N/A] 2/16/2001 - Buffalo 21 at Ottawa 12 [7,083] 2/17/2001 - Rochester 12 vs Toronto 7 [9,361] 2/18/2001 - Washington Power 18 at Albany 15 [N/A] 2/24/2001 - NY Saints 13 vs Albany 11 [N/A] 2/24/2001 - Philadelphia 17 vs Buffalo 12 [16.566] 2/24/2001 - Rochester 18 vs Columbus 6 [N/A] 2/25/2001 - Toronto 10 vs NY Saints 9 [17,059] 3/02/2001 - Rochester 17 at Ottawa 11 [N/A] 3/03/2001 - NY Saints 18 at Washington Power 16 [N/A] 3/09/2001 - Albany 11 vs Columbus 8 [N/A] 3/10/2001 - Buffalo 22 at Columbus 19 [6,923] 3/10/2001 - NY Saints 15 vs Columbus 9 [N/A] 3/10/2001 - Toronto 11 at Philadelphia 7 [13,485] 3/16/2001 - Toronto 8 at Columbus 5 [5,120] 3/17/2001 - Buffalo 18 vs Albany 13 [7,620] 3/17/2001 - Philadelphia 14 vs NY Saints 10 [N/A] 3/17/2001 - Rochester 13 vs Washington Power 11 [N/A] 3/18/2001 - Washington Power 17 at Ottawa 13 [N/A] 3/25/2001 - Rochester 10 at Buffalo 9 [8,333] 3/30/2001 - Buffalo 17 at Albany 14 [4,108] 3/30/2001 - Ottawa 15 at NY Saints 14 [N/A] 3/31/2001 - Philadelphia 14 vs Washington Power 13 [N/A] 3/31/2001 - Rochester 19 vs Buffalo 12 [11,016] 3/31/2001 - Toronto 11 vs Columbus 8 [19,059]

#### 2001 SEASON CONTINUED

4/01/2001 - Washington Power 20 vs Philadelphia 19 [N/A] 4/05/2001 - Toronto 11 vs Rochester 4 [16,700] 4/06/2001 - Columbus 11 at Ottawa 8 [N/A] 4/07/2001 - Philadelphia 17 at Columbus 7 [N/A] 4/07/2001 - NY Saints 18 vs Buffalo 13 [4,625] 4/07/2001 - Rochester 14 vs Albany 7 [N/A] 4/14/2001 - Philadelphia 9 at Albany 4 [N/A] 4/20/2001* - Philadelphia 12 vs Rochester 11 [N/A] 4/21/2001* - Toronto 10 vs Washington Power 9 [15,831] 4/27/2001*\$ - Philadelphia 9 at Toronto 8 [19,409]

### 2002 SEASON

11/16/2001 - Albany 20 vs NJ Storm 16 [4,608] 11/17/2001 - Toronto 16 vs Vancouver Ravens 11 [13,049] 11/18/2001 - Ottawa 13 vs Vancouver Ravens 10 [6,230] 11/24/2001 - Buffalo 17 vs Washington Power 15 [6,718] 11/24/2001 - Montreal 32 at Calgary 17 [9,517] 11/24/2001 - Rochester 22 vs Albany 16 [8,343] 11/29/2001 - Montreal 23 vs Calgary 16 [7,634] 11/30/2001 - NY Saints 14 at NJ Storm 9 [7,634] 12/01/2001 - Albany 20 vs Philadelphia 16 [3,114] 12/01/2001 - Montreal 18 at Buffalo 17 [6,118] 12/01/2001 - NJ Storm 13 at Columbus 12 [6,138] 12/01/2001 - Vancouver Ravens 13 vs Toronto 12 [13,772] 12/01/2001 - Washington Power 13 vs Rochester 12 [3,512] 12/02/2001 - Calgary 17 at Ottawa 11 [5,140] 12/08/2001 - Albany 13 at NJ Storm 5 [4,137] 12/08/2001 - NY Saints 20 vs Calgary 14 [5,347] 12/09/2001 - Philadelphia 18 at Vancouver Ravens 14 [8,324] 12/14/2001 - Calgary 20 vs Columbus 13 [4,328] 12/14/2001 - Vancouver Ravens 17 at Montreal 13 [6,590] 12/14/2001 - Toronto 12 vs Ottawa 6 [14,169] 12/15/2001 - Rochester 15 vs Philadelphia 10 [7.864] 12/15/2001 - Washington Power 21 vs NJ Storm 9 [4.834] 12/16/2001 - Buffalo 16 at NY Saints 13 [4,363] 12/21/2001 - Albany 20 vs NY Saints 8 [3,012] 12/21/2001 - Calgary 20 vs NJ Storm 11 [6,548] 12/21/2001 - Rochester 14 at Ottawa 10 [4,654] 12/23/2001 - Vancouver Ravens 22 vs NJ Storm 10 [9,363] 12/28/2001 - NY Saints 17 at Columbus 13 [4,235] 12/28/2001 - Calgary 14 at NJ Storm 13 [5,550] 12/29/2001 - Rochester 14 vs Calgary 13 [8,487] 1/04/2002 - Columbus 15 at Ottawa 11 [5,500] 1/05/2002 - Rochester 22 at Buffalo 11 [8,934] 1/05/2002 - Washington Power 12 vs Toronto 11 [3,512] 1/11/2002 - Columbus 13 at Montreal 12 [9,296] 1/12/2002 - Rochester 17 at Albany 14 [3,758] 1/12/2002 - Toronto 15 at Calgary 12 [9,428] 1/12/2002 - NY Saints 21 vs Philadelphia 18 [6,248] 1/13/2002 - Columbus 19 vs Washington Power 15 [3,029] 1/18/2002 - Buffalo 13 at Calgary 12 [8,271] 1/18/2002 - Philadelphia 11 vs NY Saints 10 [14,013] 1/19/2002 - Albany 18 vs Ottawa 17 [3,027] 1/19/2002 - Rochester 24 vs Columbus 9 [9,840] 1/19/2002 - Washington Power 17 at Vancouver Ravens 12 [12,167] 1/20/2002 - Philadelphia 17 at NJ Storm 15 [4,922] 1/25/2002 - Columbus 12 vs Vancouver Ravens 11 [4,206] 1/25/2002 - Montreal 20 vs Ottawa 15 [7,132] 1/25/2002 - Washington Power 17 at NY Saints 12 [4,786] 1/25/2002 - Philadelphia 8 vs Buffalo 7 [11,785]

1/26/2002 - Buffalo 17 vs Vancouver Ravens 14 [6,176] 1/26/2002 - Toronto 14 vs Rochester 9 [18,543] 1/26/2002 - Washington Power 23 vs NY Saints 15 [2.747] 1/27/2002 - Albany 12 at Calgary 7 [9,217] 1/27/2002 - Montreal 13 at Ottawa 9 [6,304] 2/01/2002 - Montreal 10 vs Buffalo 7 [8,317] 2/01/2002 - Philadelphia 21 vs Rochester 13 [10,236] 2/02/2002 - Buffalo 12 vs Columbus 8 [8,826] 2/02/2002 - Albany 13 at NY Saints 8 [4,533] 2/02/2002 - Vancouver Ravens 21 vs Ottawa 10 [9,613] 2/02/2002 - Washington Power 19 vs Calgary 15 [3,011] 2/03/2002 - Toronto 17 vs Montreal 12 [14,515] 2/08/2002 - Albany 13 vs Columbus 12 [3.027] 2/08/2002 - Vancouver Ravens 13 at NJ Storm 8 [4,135] 2/09/2002 - Albany 11 at Buffalo 9 [7,136] 2/09/2002 - Ottawa 20 at Calgary 15 [8,854] 2/09/2002 - Vancouver Ravens 13 at NY Saints 7 [4,473] 2/09/2002 - Rochester 13 vs Montreal 10 [8,349] 2/10/2002 - Toronto 17 vs Washington Power 14 [13,802] 2/15/2002 - NJ Storm 15 vs Washington Power 8 [5,152] 2/15/2002 - Buffalo 12 at Columbus 10 [3,874] 2/16/2002 - Toronto 15 at Ottawa 8 [7,826] 2/16/2002 - NJ Storm 13 at Philadelphia 11 [17,488] 2/16/2002 - Vancouver Ravens 15 vs NY Saints 8 [7,142] 2/16/2002 - Albany 17 at Washington Power 9 [2,107] 2/17/2002 - Rochester 21 at Montreal 16 [8,101] 2/22/2002 - Buffalo 19 vs Philadelphia 14 [7,526] 2/23/2002 - Albany 15 vs Buffalo 14 [3,958] 2/23/2002 - Columbus 15 at Philadelphia 14 [13,726] 2/23/2002 - Rochester 20 vs NY Saints 9 [8,471] 2/23/2002 - Toronto 14 vs Calgary 13 [17,138] 2/23/2002 - Vancouver Ravens 16 vs Montreal 11 [9,084] 3/02/2002 - Toronto 8 at Buffalo 7 [7,948] 3/02/2002 - Montreal 12 at Columbus 10 [3,122] 3/02/2002 - Philadelphia 19 vs Ottawa 17 [14,016] 3/07/2002 - Washington Power 18 at Ottawa 15 [5.308] 3/08/2002 - Montreal 15 vs Toronto 9 [9,339] 3/09/2002 - Albany 20 at Columbus 15 [3,214] 3/09/2002 - NY Saints 15 vs NJ Storm 9 [6,872] 3/09/2002 - Rochester 12 vs Buffalo 7 [9,724] 3/09/2002 - Washington Power 19 vs Philadelphia 12 [3,586] 3/15/2002 - Albany 14 at Montreal 13 [7,346] 3/15/2002 - Toronto 21 vs NY Saints 7 [16,796] 3/16/2002 - Ottawa 12 at NJ Storm 10 [6,535] 3/16/2002 - Philadelphia 12 vs Washington Power 11 [13,717] 3/16/2002 - Rochester 16 vs Toronto 14 [10,481] 3/16/2002 - Vancouver Ravens 17 vs Calgary 10 [12,224] 3/22/2002 - Rochester 14 at Columbus 13 [5,211] 3/22/2002 - Toronto 17 vs Philadelphia 9 [17,501] 3/23/2002 - Vancouver Ravens 17 at Calgary 7 [14,086] 3/23/2002 - NJ Storm 10 vs Columbus 9 [7,349] 3/23/2002 - Ottawa 17 at NY Saints 16 [5,452] 3/23/2002 - Philadelphia 12 vs Toronto 11 [14,361] 3/23/2002 - Buffalo 23 at Washington Power 22 [3,210] 3/24/2002 - Albany 14 vs Montreal 6 [3,562] 3/24/2002 - NJ Storm 12 at Ottawa 11 [6,536] 3/30/2002* - Washington Power 12 at Philadelphia 11 [10,041] 3/30/2002* - Rochester 11 vs Vancouver Ravens 10 [8.266] 4/05/2002* - Toronto 12 vs Washington Power 11 [14,442] 4/06/2002* - Albany 14 vs Rochester 10 [5,074]

4/13/2002*\$ - Toronto 13 at Albany 12 [9,289]

#### 2003 SEASON

12/27/2002 - Toronto 13 at Albany 9 [5,179] 12/27/2002 - Columbus 15 vs NY Saints 10 [3.022] 12/28/2002 - Calgary 14 at Ottawa 9 [3.642] 12/28/2002 - NJ Storm 13 at Rochester 11 [9,283] 1/02/2003 - Albany 10 at NY Saints 8 [4,683] 1/04/2003 - Colorado 13 vs Toronto 12 [16,125] 1/03/2003 - Columbus 14 vs Ottawa 13 [2,103] 1/03/2003 - Vancouver Ravens 14 vs Philadelphia 10 [10,277] 1/04/2003 - Buffalo 11 vs Albany 10 [5,713] 1/04/2003 - Ottawa 16 at NY Saints 12 [4,274] 1/05/2003 - Columbus 10 at NJ Storm 9 [4,232] 1/10/2003 - NJ Storm 19 vs NY Saints 9 [3.129] 1/11/2003 - Buffalo 15 vs Columbus 6 [5,633] 1/11/2003 - Ottawa 13 vs Colorado 11 [3,586] 1/11/2003 - Albany 12 at Toronto 9 [17,059] 1/12/2003 - Calgary 14 vs NJ Storm 9 [10,149] 1/12/2003 - Rochester 18 at Vancouver Ravens 11 [8,156] 1/17/2003 - Columbus 14 at Albany 13 [4,460] 1/17/2003 - Toronto 13 at Calgary 10 [11,333] 1/18/2003 - Colorado 13 vs Philadelphia 9 [16,606] 1/18/2003 - Vancouver Ravens 15 at Rochester 14 [8,421] 1/19/2003 - Buffalo 10 at NJ Storm 4 [3,011] 1/23/2003 - Toronto 15 at Ottawa 6 [2,794] 1/24/2003 - Columbus 14 vs Calgary 9 [3,124] 1/24/2003 - Toronto 17 vs Buffalo 13 [15,221] 1/25/2003 - Buffalo 23 vs Calgary 17 [5,590] 1/25/2003 - Rochester 18 at NY Saints 17 [4,872] 1/25/2003 - Philadelphia 13 vs Colorado 11 [13,848] 1/31/2003 - Calgary 13 vs Vancouver Ravens 12 [11,659] 1/31/2003 - Colorado 19 vs NY Saints 13 [18,207] 2/01/2003 - Buffalo 19 at Columbus 16 [3,615] 2/01/2003 - Ottawa 12 vs NJ Storm 8 [2,713] 2/01/2003 - Toronto 13 at Philadelphia 9 [13,585] 2/01/2003 - Rochester 12 vs Albany 9 [8,469] 2/02/2003 - Rochester 14 at Albany 13 [3.101] 2/02/2003 - Calgary 14 at Vancouver Ravens 11 [8,322] 2/06/2003 - Philadelphia 16 at NJ Storm 15 [7.037] 2/06/2003 - NY Saints 20 vs Colorado 12 [3,472] 2/07/2003 - Calgary 11 vs Columbus 7 [10,149] 2/07/2003 - Toronto 13 vs Ottawa 10 [16,059] 2/08/2003 - Buffalo 14 vs Toronto 8 [8,414] 2/08/2003 - Colorado 16 vs NJ Storm 14 [14,735] 2/08/2003 - Rochester 12 at Philadelphia 9 [13,707] 2/14/2003 - Calgary 14 at Colorado 13 [15,175] 2/14/2003 - Columbus 12 vs NJ Storm 9 [2,954] 2/14/2003 - Toronto 12 at Vancouver Ravens 10 [7,594] 2/15/2003 - Buffalo 16 at Albany 11 [3,074] 2/15/2003 - Ottawa 11 vs Philadelphia 9 [4,816] 2/15/2003 - Rochester 12 vs Columbus 5 [9,128] 2/16/2003 - Buffalo 16 vs NY Saints 10 [6,631] 2/21/2003 - Albany 19 vs Colorado 15 [3,210] 2/22/2003 - Philadelphia 16 vs NJ Storm 14 [13,344] 2/22/2003 - Toronto 11 vs Rochester 10 [18,209] 2/28/2003 - Albany 11 at NJ Storm 8 [7,115] 2/28/2003 - Rochester 13 vs Ottawa 7 [8,531] 2/28/2003 - Toronto 15 vs Calgary 6 [16,169] 2/28/2003 - Vancouver Ravens 18 vs NY Saints 16 [7,174]

3/01/2003 - Colorado 18 vs Vancouver Ravens 12 [16,032] 3/01/2003 - Philadelphia 13 vs Columbus 12 [14,035] 3/02/2003 - Calgary 12 vs NY Saints 8 [11.596] 3/06/2003 - Philadelphia 18 at NY Saints 17 [2,419] 3/07/2003 - Buffalo 12 vs Rochester 10 [8,124] 3/07/2003 - Albany 11 at Columbus 7 [3,298] 3/07/2003 - Toronto 11 vs Vancouver Ravens 7 [15,723] 3/08/2003 - Vancouver Ravens 13 at Ottawa 10 [6,267] 3/08/2003 - Philadelphia 15 vs NY Saints 14 [12,863] 3/14/2003 - Rochester 13 vs Toronto 10 [9,112] 3/15/2003 - Albany 13 vs NY Saints 8 [3,286] 3/15/2003 - NJ Storm 16 vs Ottawa 15 [6,302] 3/15/2003 - Philadelphia 15 vs Buffalo 12 [15.097] 3/16/2003 - Vancouver Ravens 14 vs Colorado 9 [7,520] 3/21/2003 - Buffalo 12 vs Ottawa 9 [7,943] 3/21/2003 - Rochester 16 at Colorado 12 [16,820] 3/21/2003 - Toronto 12 vs Philadelphia 9 [17,539] 3/21/2003 - Vancouver Ravens 16 vs Albany 15 [8,423] 3/22/2003 - Buffalo 11 at Ottawa 9 [4,512] 3/22/2003 - Philadelphia 19 vs Calgary 13 [15,689] 3/23/2003 - Rochester 11 at Columbus 10 [2,659] 3/23/2003 - Colorado 18 at NJ Storm 17 [6,287] 3/23/2003 - NY Saints 10 vs Calgary 9 [5,388] 3/28/2003 - Colorado 19 vs Albany 16 [18,207] 3/28/2003 - Vancouver Ravens 10 vs Ottawa 7 [9,233] 3/29/2003 - Rochester 18 vs Buffalo 9 [10,379] 3/30/2003 - Calgary 26 vs Ottawa 16 [10,603] 4/04/2003 - Albany 14 vs Philadelphia 13 [2,827] 4/04/2003 - Columbus 18 at NY Saints 13 [3,124] 4/05/2003 - Buffalo 19 vs NJ Storm 12 [7,967] 4/05/2003 - Colorado 14 at Calgary 11 [13,139] 4/06/2003 - Vancouver Ravens 19 at Columbus 7 [4,328] 4/11/2003 - Calgary 16 vs Buffalo 14 [13,869] 4/12/2003 - Albany 12 vs Vancouver Ravens 8 [4,376] 4/12/2003 - NY Saints 13 vs NJ Storm 11 [5,847] 4/12/2003 - Columbus 17 at Ottawa 11 [5.289] 4/12/2003 - Rochester 12 vs Philadelphia 10 [8.551] 4/13/2003 - Vancouver Ravens 18 at NJ Storm 9 [6.761] 4/13/2003 - Colorado 13 at Toronto 10 [17,888] 4/19/2003* - Buffalo 16 vs Calgary 9 [6,761] 4/19/2003* - Colorado 15 vs Vancouver Ravens 12 [17,129] 4/26/2003* - Rochester 16 vs Buffalo 13 [8,834] 4/26/2003* - Toronto 15 vs Colorado 11 [16,733] 5/03/2003*\$ - Toronto 8 at Rochester 6 [11,051]

#### 2004 SEASON

12/26/2003 - Arizona 16 vs Vancouver Ravens 12 [12,789] 12/27/2003 - Philadelphia 13 at Rochester 7 [7.984] 1/02/2004 - Colorado 17 vs San Jose 8 [17,778] 1/03/2004 - Buffalo 12 vs Rochester 11 [8,595] 1/09/2004 - Colorado 12 at Arizona 11 [5,277] 1/09/2004 - Calgary 10 at Vancouver Ravens 8 [8,154] 1/10/2004 - Arizona 19 at Anaheim 18 [6,476] 1/10/2004 - Philadelphia 16 at Buffalo 13 [7,403] 1/10/2004 - Rochester 13 vs Toronto 8 [8,214] 1/10/2004 - San Jose 13 vs Colorado 12 [8,137] 1/16/2004 - Toronto 18 vs Calgary 12 [16,124] 1/16/2004 - Vancouver Ravens 16 vs Buffalo 15 [6.324] 1/17/2004 - Rochester 17 at Philadelphia 11 [14,217] 1/18/2004 - Buffalo 16 at Anaheim 12 [4,102] 1/18/2004 - Colorado 13 at Vancouver Ravens 12 [6,554] 1/23/2004 - San Jose 12 vs Philadelphia 10 [6,052] 1/23/2004 - Toronto 17 vs Vancouver Ravens 12 [15,400] 1/25/2004 - San Jose 8 at Anaheim 7 [4,378] 1/25/2004 - Vancouver Ravens 14 at Calgary 10 [9,265] 1/25/2004 - Colorado 14 vs Arizona 13 [14,857] 1/30/2004 - Arizona 16 vs San Jose 13 [6,043] 1/30/2004 - Calgary 14 at Colorado 13 [18,305] 1/31/2004 - Calgary 15 vs Arizona 6 [8,101] 1/31/2004 - Buffalo 18 at Philadelphia 10 [13,641] 1/31/2004 - Rochester 11 vs Toronto 10 [8,786] 2/06/2004 - Buffalo 10 vs Rochester 9 [9,005] 2/07/2004 - Colorado 11 vs Vancouver Ravens 10 [18,290] 2/07/2004 - Philadelphia 10 at Toronto 8 [17,550] 2/08/2004 - San Jose 13 at Vancouver Ravens 11 [7,454] 2/09/2004 - Calgary 14 at Anaheim 13 [4,426] 2/13/2004 - Buffalo 13 at Toronto 9 [15,107] 2/14/2004 - Buffalo 13 vs Anaheim 11 [8,767] 2/14/2004 - Colorado 13 at Calgary 12 [10,129] 2/14/2004 - Philadelphia 16 vs Arizona 12 [12,557] 2/14/2004 - Rochester 10 vs San Jose 9 [7.469] 2/20/2004 - San Jose 19 at Calgary 12 [9,488] 2/20/2004 - Toronto 15 at Vancouver Ravens 6 [8.824] 2/21/2004 - Arizona 12 vs Anaheim 9 [3,500] 2/21/2004 - Buffalo 12 at Philadelphia 8 [13,686] 2/27/2004 - Colorado 13 at Anaheim 8 [4,249] 2/27/2004 - Calgary 14 vs Vancouver Ravens 7 [10.038] 2/27/2004 - Toronto 18 vs Philadelphia 15 [15,820] 2/28/2004 - Colorado 15 vs Anaheim 10 [18,029] 2/28/2004 - Toronto 11 at Philadelphia 10 [13,606] 2/28/2004 - Rochester 13 vs Buffalo 12 [9,815] 2/28/2004 - San Jose 13 vs Arizona 12 [4,567] 2/29/2004 - Calgary 14 at Arizona 4 [3,200] 3/05/2004 - Anaheim 13 vs Rochester 10 [3,821] 3/05/2004 - Toronto 13 at Buffalo 11 [9,299] 3/06/2004 - Arizona 14 vs Rochester 4 [3,916] 3/06/2004 - Colorado 13 vs Philadelphia 12 [17,385] 3/12/2004 - Toronto 13 vs Rochester 9 [17,625] 3/12/2004 - Vancouver Ravens 16 vs Anaheim 6 [6,772] 3/13/2004 - Vancouver Ravens 13 at Anaheim 12 [4,910] 3/13/2004 - Buffalo 13 vs Arizona 11 [9,230] 3/13/2004 - Toronto 12 at Philadelphia 10 [14,184] 3/13/2004 - Colorado 18 at Rochester 12 [8,527] 3/13/2004 - Calgary 17 at San Jose 14 [5,245] 3/19/2004 - Arizona 14 vs Colorado 13 [5,521]

3/20/2004 - Philadelphia 14 vs Anaheim 9 [13,153] 3/20/2004 - Rochester 13 vs Buffalo 12 [9,783] 3/20/2004 - San Jose 15 vs Vancouver Ravens 11 [4.078] 3/21/2004 - Colorado 11 at Calgary 8 [11,536] 3/26/2004 - Colorado 18 vs San Jose 6 [18,274] 3/26/2004 - Toronto 14 vs Buffalo 11 [18,809] 3/27/2004 - Toronto 15 at Buffalo 9 [10,599] 3/27/2004 - Philadelphia 12 vs Rochester 8 [14,079] 3/27/2004 - San Jose 16 vs Anaheim 13 [4,782] 3/28/2004 - Calgary 19 at Vancouver Ravens 12 [6,472] 4/02/2004 - San Jose 12 at Anaheim 9 [5,635] 4/02/2004 - Calgary 11 vs Toronto 10 [12,454] 4/03/2004 - Arizona 17 vs Vancouver Ravens 10 [5.901] 4/03/2004 - Colorado 17 vs Anaheim 10 [18,024] 4/03/2004 - Rochester 12 vs Philadelphia 8 [9,715] 4/03/2004 - San Jose 14 vs Calgary 13 [4,864] 4/04/2004 - Philadelphia 17 at Buffalo 15 [8,537] 4/04/2004 - Vancouver Ravens 13 vs Arizona 10 [6,438] 4/09/2004 - Calgary 19 vs Anaheim 11 [8,939] 4/09/2004 - Rochester 13 at Toronto 11 [18,821] 4/10/2004 - San Jose 19 vs Arizona 13 [4,931] 4/17/2004* - Buffalo 13 at Rochester 9 [7,029] 4/18/2004* - Calgary 15 at San Jose 14 [4,874] 4/24/2004* - Calgary 13 at Colorado 11 [N/R] 4/25/2004* - Buffalo 19 at Toronto 10 [14,618] 5/07/2004*\$ - Calgary 14 vs Buffalo 11 [19,289]

#### 2005 SEASON

1/01/2005 - Colorado 12 vs Calgary 7 [16,397] 1/01/2005 - Minnesota 12 at Rochester 11 [8.532] 1/07/2005 - Philadelphia 10 at Arizona 9 (OT) [5,903] 1/07/2005 - Toronto 15 at Buffalo 13 [11.067] 1/07/2005 - San Jose 12 at Calgary 10 [10,042] 1/08/2005 - Anaheim 13 vs Philadelphia 10 [5,732] 1/08/2005 - Arizona 16 at Colorado 15 [17,289] 1/08/2005 - Calgary 14 at San Jose 10 [7,028] 1/15/2005 - Arizona 9 at Rochester 8 (OT) [7,508] 1/15/2005 - Toronto 19 vs Minnesota 15 [17,229] 1/21/2005 - San Jose 14 at Arizona 13 [6,216] 1/21/2005 - Buffalo 15 at Minnesota 10 [13,198] 1/22/2005 - Rochester 15 at Anaheim 11 [4,053] 1/22/2005 - Calgary 15 vs Arizona 14 [9,886] 1/22/2005 - Colorado 11 vs Buffalo 8 [18,137] 1/22/2005 - Minnesota 9 at San Jose 8 [5,059] 1/28/2005 - Anaheim 8 at Minnesota 7 [12,514] 1/28/2005 - Buffalo 15 at Philadelphia 10 [8,849] 1/28/2005 - Rochester 15 at Toronto 6 [16,087] 1/29/2005 - Calgary 13 at Anaheim 12 [4,159] 1/29/2005 - Buffalo 20 vs Philadelphia 16 [10,945] 1/29/2005 - Rochester 12 vs Toronto 11 (OT) [8,867] 1/29/2005 - San Jose 12 vs Colorado 10 [5,107] 2/04/2005 - Arizona 17 vs Anaheim 10 [6,313] 2/04/2005 - Calgary 18 vs Colorado 16 [10,031] 2/05/2005 - Philadelphia 14 vs San Jose 13 [10,025] 2/11/2005 - Buffalo 20 vs Anaheim 9 [8,805] 2/11/2005 - Toronto 15 at Minnesota 9 [9,109] 2/12/2005 - Rochester 16 vs Philadelphia 15 [8,061] 2/12/2005 - Toronto 16 vs Calgary 10 [17,240] 2/13/2005 - Colorado 13 vs Arizona 12 (OT) [16,238] 2/18/2005 - Arizona 17 vs Minnesota 16 (OT) [6,448] 2/18/2005 - Calgary 18 vs Anaheim 15 [9,550] 2/18/2005 - Rochester 14 at Philadelphia 13 (OT) [12,311] 2/18/2005 - Colorado 14 at San Jose 6 [5.512] 2/19/2005 - Buffalo 11 at Rochester 7 [9,961] 2/20/2005 - Philadelphia 18 at Minnesota 17 [8.106] 2/24/2005 - Colorado 14 vs San Jose 8 [16,249] 2/25/2005 - Philadelphia 14 at Buffalo 8 [8,912] 2/25/2005 - Toronto 15 vs Rochester 9 [16,372] 3/04/2005 - Colorado 13 at Anaheim 12 [4,500] 3/04/2005 - Buffalo 14 at Toronto 12 [17,756] 3/05/2005 - Philadelphia 15 vs Minnesota 8 [10,846] 3/11/2005 - Arizona 13 vs San Jose 12 (OT) [6,614] 3/11/2005 - Buffalo 23 at Minnesota 16 [8,254] 3/12/2005 - Rochester 13 at Philadelphia 12 [12,731] 3/12/2005 - Arizona 12 at San Jose 10 [5,069] 3/13/2005 - Toronto 14 at Anaheim 6 [4,499] 3/13/2005 - Calgary 13 at Colorado 10 [17,380] 3/18/2005 - Buffalo 13 vs Minnesota 11 [9,116] 3/18/2005 - Calgary 15 vs San Jose 11 [10,517] 3/18/2005 - Philadelphia 15 vs Colorado 12 [11,742] 3/18/2005 - Toronto 18 vs Arizona 10 [18,173] 3/19/2005 - Colorado 16 vs Anaheim 8 [16,270] 3/19/2005 - Rochester 12 vs Buffalo 11 (OT) [10,102] 3/19/2005 - Calgary 11 at San Jose 10 [5,564]

3/25/2005 - Arizona 18 vs Calgary 16 [6,584] 3/25/2005 - Minnesota 12 vs Rochester 11 [7,764] 3/25/2005 - San Jose 15 vs Anaheim 14 [5.022] 3/26/2005 - Anaheim 13 vs San Jose 12 (OT) [4.834] 3/26/2005 - Toronto 12 at Buffalo 8 [11,309] 3/26/2005 - Rochester 20 vs Minnesota 11 [8,557] 4/01/2005 - Buffalo 11 vs Rochester 9 [10,014] 4/01/2005 - Colorado 15 at Minnesota 9 [10,054] 4/01/2005 - Toronto 16 vs Calgary 10 [17,141] 4/02/2005 - Anaheim 10 at Colorado 6 [18,326] 4/02/2005 - Toronto 17 at Philadelphia 15 [12,584] 4/03/2005 - Calgary 17 vs Arizona 10 [10,140] 4/08/2005 - Rochester 8 at San Jose 7 [5,120] 4/09/2005 - Minnesota 12 at Anaheim 11 (OT) [4,967] 4/09/2005 - Arizona 15 vs Colorado 12 [6,735] 4/09/2005 - Buffalo 14 at Calgary 9 [10,183] 4/09/2005 - Toronto 15 at Philadelphia 11 [14,480] 4/10/2005 - Toronto 14 vs Philadelphia 13 [16,989] 4/15/2005 - Arizona 14 at Anaheim 12 [5,891] 4/15/2005 - Minnesota 14 vs Philadelphia 12 [13,524] 4/15/2005 - Rochester 13 vs Colorado 12 [9,342] 4/16/2005 - Anaheim 11 at Arizona 10 [7,731] 4/16/2005 - Buffalo 13 vs San Jose 10 [12,138] 4/17/2005 - Calgary 20 vs Toronto 12 [11,311] 4/22/2005* - Arizona 16 vs Colorado 13 [5,549] 4/23/2005* - Rochester 19 at Buffalo 14 [10,014] 4/29/2005* - Toronto 12 vs Rochester 10 [17,289] 4/30/2005* - Arizona 19 at Calgary 15 [11,468] 5/14/2005*\$ - Toronto 19 vs Arizona 13 [19,432]

#### 2006 SEASON

12/30/2005 - Philadelphia 13 at Colorado 11 [15,726] 1/06/2006 - San Jose 10 at Edmonton 9 (OT) [11.385] 1/06/2006 - Philadelphia 15 at Minnesota 11 [8,024] 1/07/2006 - Colorado 12 vs Rochester 11 [16,850] 1/07/2006 - Arizona 14 at Toronto 13 (OT) [17,527] 1/13/2006 - Arizona 12 vs Portland 7 [6,127] 1/13/2006 - Calgary 11 vs Edmonton 9 [13,335] 1/13/2006 - Colorado 9 vs San Jose 7 [15.632] 1/13/2006 - Buffalo 13 at Toronto 11 [15,104] 1/14/2006 - Minnesota 13 at Philadelphia 10 [11,874] 1/14/2006 - Rochester 14 vs Toronto 9 [10,156] 1/14/2006 - San Jose 10 vs Colorado 7 [6.277] 1/20/2006 - Minnesota 12 at Calgary 8 [10,637] 1/21/2006 - Buffalo 13 vs Toronto 10 [13,072] 1/21/2006 - Calgary 12 at Edmonton 9 [11,676] 1/21/2006 - Rochester 12 at Minnesota 6 [7,124] 1/21/2006 - Portland 12 vs Colorado 11 [9,916] 1/21/2006 - Philadelphia 10 at San Jose 7 [5,217] 1/27/2006 - Arizona 11 vs Calgary 10 (OT) [6,326] 1/27/2006 - Portland 15 at San Jose 8 [5,457] 1/27/2006 - Toronto 14 vs Edmonton 8 [15,104] 1/28/2006 - Calgary 12 at Portland 8 [9,633] 1/28/2006 - Rochester 11 vs Buffalo 10 (OT) [11,121] 1/29/2006 - Rochester 10 at Minnesota 9 [7,544] 2/03/2006 - Colorado 18 at Arizona 17 (OT) [6,373] 2/03/2006 - Minnesota 7 at Edmonton 6 [8,745] 2/05/2006 - Toronto 14 at Calgary 10 [9,911] 2/10/2006 - Buffalo 16 vs Portland 6 [10,395] 2/10/2006 - Minnesota 11 vs Philadelphia 10 [7,524] 2/10/2006 - Toronto 11 vs Rochester 10 (OT) [16,235] 2/11/2006 - Colorado 8 vs San Jose 7 [18,027] 2/11/2006 - Toronto 13 at Edmonton 11 [11,019] 2/11/2006 - Philadelphia 10 vs Buffalo 9 [11,207] 2/11/2006 - Rochester 16 vs Arizona 14 [9.386] 2/17/2006 - Edmonton 12 at Calgary 11 [12.025] 2/18/2006 - Calgary 13 at Arizona 7 [6,535] 2/18/2006 - Buffalo 14 vs Minnesota 9 [12,458] 2/18/2006 - Portland 15 at Philadelphia 12 [12,796] 2/18/2006 - San Jose 13 at Rochester 12 [9,731] 2/24/2006 - Toronto 12 vs Philadelphia 11 (OT) [16,164] 3/03/2006 - Colorado 15 vs Edmonton 10 [16,732] 3/03/2006 - Toronto 13 vs Minnesota 8 [15,830] 3/04/2006 - Minnesota 11 at Buffalo 8 [10,961] 3/04/2006 - Arizona 15 at Edmonton 11 [9,684] 3/04/2006 - Philadelphia 14 vs Toronto 12 [12,165] 3/04/2006 - Rochester 18 at Portland 16 [6,183] 3/10/2006 - Arizona 13 vs Edmonton 9 [6,705] 3/10/2006 - Rochester 17 vs Philadelphia 8 [9,052] 3/11/2006 - Toronto 10 at Buffalo 8 [14,064] 3/11/2006 - Calgary 15 vs Colorado 14 (OT) [12,028] 3/11/2006 - Philadelphia 16 vs Rochester 12 [10,959] 3/11/2006 - Portland 12 vs Arizona 10 [7,803] 3/11/2006 - San Jose 12 vs Edmonton 11 [6,141] 3/12/2006 - Portland 12 at Colorado 11 [15,247] 3/17/2006 - Calgary 16 at Edmonton 9 [11,289] 3/17/2006 - Minnesota 14 at Portland 12 [5,487] 3/18/2006 - Colorado 15 at Arizona 11 [6.420] 3/18/2006 - Buffalo 14 at Rochester 13 (OT) [10,209] 3/18/2006 - San Jose 14 vs Calgary 13 (OT) [5,338]

3/24/2006 - Buffalo 13 at Minnesota 11 [9,533] 3/25/2006 - Buffalo 18 vs Rochester 13 [13,722] 3/25/2006 - Colorado 13 at Edmonton 7 [9.527] 3/25/2006 - Arizona 13 at Philadelphia 12 [11,693] 3/25/2006 - Portland 11 vs San Jose 10 [7,938] 3/25/2006 - Calgary 11 at Toronto 9 [17,942] 3/31/2006 - Portland 15 at Edmonton 11 [9,613] 3/31/2006 - Buffalo 11 at San Jose 9 [5,143] 4/01/2006 - Buffalo 13 at Arizona 10 [6,759] 4/01/2006 - Calgary 12 vs San Jose 10 [12,224] 4/01/2006 - Minnesota 10 vs Toronto 9 [10,084] 4/01/2006 - Philadelphia 8 vs Rochester 7 [12,001] 4/02/2006 - Colorado 16 vs Arizona 11 [16.435] 4/02/2006 - Portland 14 vs Edmonton 10 [5,687] 4/07/2006 - Portland 9 at San Jose 6 [5,107] 4/08/2006 - Buffalo 14 vs Colorado 12 [11,895] 4/08/2006 - Calgary 14 vs Arizona 12 [12,173] 4/08/2006 - Rochester 10 vs Minnesota 9 [10,352] 4/08/2006 - Toronto 15 vs Philadelphia 14 (OT) [18,400] 4/09/2006 - Minnesota 9 vs San Jose 8 (OT) [7,044] 4/14/2006 - Arizona 16 vs San Jose 13 [6,575] 4/14/2006 - Buffalo 8 vs Philadelphia 7 [10,379] 4/14/2006 - Colorado 11 vs Calgary 8 [17,698] 4/14/2006 - Portland 11 vs Edmonton 7 [11,408] 4/15/2006 - Colorado 17 at Calgary 7 [11,884] 4/15/2006 - Portland 13 at Minnesota 8 [10,104] 4/15/2006 - Philadelphia 14 vs Buffalo 11 [12,796] 4/15/2006 - Rochester 10 vs Toronto 7 [9,899] 4/15/2006 - Arizona 12 at San Jose 7 [6,188] 4/22/2006* - Colorado 18 vs Calgary 17 (OT) [13,426] 4/22/2006* - Arizona 14 at Portland 11 [10,843] 4/22/2006* - Rochester 16 vs Toronto 8 [7,295] 4/23/2006* - Buffalo 11 vs Minnesota 10 [8,110] 4/29/2006* - Buffalo 15 vs Rochester 10 [10,897] 4/29/2006* - Colorado 13 vs Arizona 12 [12,537] 5/13/2006*\$ - Colorado 16 at Buffalo 9 [16,104]

#### 2007 SEASON

12/30/2006 - Colorado 20 vs Rochester 15 [15,670] 12/30/2006 - Portland 11 vs Buffalo 10 (OT) [8.437] 1/05/2007 - Colorado 10 at Arizona 6 [7,179] 1/05/2007 - Rochester 14 at San Jose 11 [4,417] 1/06/2007 - Chicago 15 vs NY Titans 12 [8,456] 1/06/2007 - Edmonton 13 vs Philadelphia 12 [9,417] 1/12/2007 - Buffalo 16 vs NY Titans 14 [18,690] 1/12/2007 - San Jose 17 at Calgary 16 (OT) [12,370] 1/13/2007 - Colorado 11 vs Buffalo 10 (OT) [16.523] 1/13/2007 - Calgary 13 at Edmonton 12 [10,702] 1/13/2007 - Chicago 11 at Minnesota 10 [10,544] 1/13/2007 - Portland 14 at Philadelphia 12 [8.268] 1/13/2007 - Rochester 10 vs Toronto 6 [10.321] 1/13/2007 - Arizona 14 at San Jose 11 [3,678] 1/19/2007 - Arizona 11 vs Portland 4 [5,729] 1/19/2007 - Colorado 16 at Edmonton 9 [11,065] 1/19/2007 - Minnesota 11 vs Rochester 10 [8,174] 1/20/2007 - Buffalo 22 vs Minnesota 13 [12,883] 1/20/2007 - Calgary 17 vs Colorado 13 [11,582] 1/20/2007 - NY Titans 11 vs Chicago 9 [13,127] 1/20/2007 - Philadelphia 9 vs San Jose 8 [9,737] 1/20/2007 - Arizona 12 at Portland 9 [9,238] 1/20/2007 - Rochester 19 at Toronto 15 [16,882] 1/25/2007 - Colorado 15 vs Portland 11 [14,388] 1/26/2007 - Philadelphia 16 at NY Titans 11 [5,338] 1/26/2007 - Chicago 11 at San Jose 10 [7.941] 1/27/2007 - Calgary 15 vs Minnesota 14 [11,462] 1/27/2007 - Philadelphia 10 vs Toronto 9 [11,292] 1/27/2007 - Rochester 22 vs NY Titans 18 [9,611] 2/02/2007 - Arizona 16 vs NY Titans 15 [5,559] 2/02/2007 - Toronto 14 at Buffalo 10 [13,659] 2/02/2007 - Minnesota 11 at Portland 8 [6,281] 2/03/2007 - Colorado 16 vs Edmonton 7 [17,804] 2/03/2007 - Rochester 13 vs Chicago 8 [8.618] 2/03/2007 - Calgary 15 at San Jose 11 [6.258] 2/03/2007 - Toronto 13 vs Buffalo 8 [15,471] 2/10/2007 - Philadelphia 10 at Calgary 7 [14,175] 2/10/2007 - Edmonton 11 vs Arizona 9 [10.435] 2/11/2007 - Buffalo 12 at Chicago 11 [5,010] 2/15/2007 - Colorado 10 at Portland 8 [7,192] 2/17/2007 - Minnesota 15 at NY Titans 14 [7,026] 2/17/2007 - Buffalo 12 at Philadelphia 8 [12,688] 2/17/2007 - Rochester 18 vs Portland 12 [9,774] 2/18/2007 - Arizona 12 vs Edmonton 11 (OT) [7,063] 2/18/2007 - Colorado 15 vs Calgary 12 [17,911] 2/18/2007 - Minnesota 17 vs NY Titans 14 [9.056] 2/18/2007 - Toronto 11 vs Chicago 10 [15,200] 2/23/2007 - Toronto 12 at Calgary 9 [13,672] 2/23/2007 - Edmonton 9 vs Portland 8 (OT) [9,177] 2/24/2007 - Buffalo 13 vs Philadelphia 12 [14,882] 2/24/2007 - Minnesota 19 at Chicago 11 [6,101] 2/24/2007 - Colorado 13 vs Portland 7 [18,024] 2/24/2007 - San Jose 12 at NY Titans 11 [7,147] 2/24/2007 - Rochester 19 vs Arizona 16 [9,352] 2/24/2007 - Calgary 17 at Toronto 13 [15,312] 3/02/2007 - Arizona 11 vs Chicago 7 [6,244] 3/02/2007 - San Jose 11 at Edmonton 9 [9,388]

3/03/2007 - NY Titans 13 vs Toronto 10 [7,434] 3/03/2007 - Rochester 14 at Philadelphia 13 [11,491] 3/04/2007 - Buffalo 16 at Minnesota 15 [7.504] 3/16/2007 - Arizona 14 vs Calgary 10 [5,503] 3/16/2007 - Edmonton 12 vs Toronto 9 [11,547] 3/17/2007 - Rochester 15 at Chicago 12 [8,017] 3/17/2007 - Buffalo 11 at NY Titans 8 [7,012] 3/17/2007 - San Jose 17 vs Portland 8 [4,435] 3/17/2007 - Colorado 13 at Toronto 12 (OT) [15,614] 3/18/2007 - Minnesota 11 vs Philadelphia 9 [7,524] 3/23/2007 - Toronto 13 at Minnesota 6 [8,184] 3/24/2007 - Buffalo 19 vs Colorado 15 [15,156] 3/24/2007 - Calgary 14 vs Arizona 12 [12,768] 3/24/2007 - Rochester 21 at NY Titans 15 [7,746] 3/24/2007 - Philadelphia 12 vs Chicago 11 [12,132] 3/24/2007 - San Jose 9 at Portland 7 [6,322] 3/25/2007 - Chicago 12 vs NY Titans 8 [3,854] 3/25/2007 - San Jose 14 vs Edmonton 7 [3,552] 3/30/2007 - Arizona 14 at Colorado 8 [18,027] 3/30/2007 - Portland 13 vs Calgary 12 [5,963] 3/30/2007 - Toronto 15 vs Philadelphia 6 [16,813] 3/31/2007 - Arizona 10 vs San Jose 9 [4,565] 3/31/2007 - Buffalo 15 vs Chicago 10 [16,228] 3/31/2007 - Calgary 21 vs Portland 11 [11,915] 3/31/2007 - Colorado 11 at Minnesota 9 [10,114] 3/31/2007 - NY Titans 11 vs Edmonton 10 [6,432] 3/31/2007 - Rochester 12 vs Philadelphia 10 [11,200] 4/01/2007 - Edmonton 8 at Chicago 6 [4,665] 4/06/2007 - Edmonton 13 at Calgary 12 [13,715] 4/06/2007 - San Jose 9 at Portland 8 [6,748] 4/06/2007 - Minnesota 13 at Toronto 11 [15,469] 4/07/2007 - Buffalo 15 vs Arizona 5 [13,492] 4/07/2007 - Chicago 15 vs Toronto 13 [5,007] 4/07/2007 - Philadelphia 20 vs NY Titans 8 [13,201] 4/07/2007 - Rochester 19 vs Minnesota 9 [9,536] 4/07/2007 - San Jose 9 vs Edmonton 8 [3.845] 4/12/2007 - Colorado 13 vs San Jose 12 [16,012] 4/13/2007 - Calgary 12 at Arizona 11 [6,556] 4/13/2007 - Rochester 14 at Buffalo 10 [15,334] 4/13/2007 - Minnesota 11 at Philadelphia 8 [11,738] 4/13/2007 - Portland 14 vs Edmonton 10 [10,037] 4/13/2007 - San Jose 11 vs Colorado 10 [3,288] 4/14/2007 - Chicago 17 vs Philadelphia 11 [7,092] 4/14/2007 - Calgary 17 at Edmonton 11 [14,790] 4/14/2007 - Minnesota 16 vs Arizona 15 [14,144] 4/14/2007 - Rochester 14 vs Buffalo 8 [11,200] 4/14/2007 - NY Titans 12 at Toronto 11 [16,054] 4/20/2007* - Rochester 10 vs Toronto 6 [7,003] 4/21/2007* - Arizona 13 at Calgary 9 [10,057] 4/21/2007* - San Jose 15 at Colorado 14 (OT) [16,309] 4/22/2007* - Buffalo 14 vs Minnesota 8 [9,003] 4/27/2007* - Rochester 14 vs Buffalo 13 (OT) [8,558] 4/28/2007* - Arizona 9 vs San Jose 7 [6,924] 5/12/2007*\$ - Rochester 13 at Arizona 11 [9,796]

#### 2008 SEASON

12/29/2007 - Colorado 10 vs Calgary 9 [17,811] 1/05/2008 - Toronto 11 at Chicago 9 [6.116] 1/11/2008 - Rochester 12 at Buffalo 9 [18,670] 1/11/2008 - Minnesota 17 at Toronto 16 (OT) [13,317] 1/12/2008 - San Jose 13 at Calgary 12 (OT) [12,022] 1/12/2008 - Colorado 14 vs Edmonton 11 [17,520] 1/12/2008 - Minnesota 11 vs Toronto 4 [10,104] 1/12/2008 - Philadelphia 19 vs Chicago 11 [11,974] 1/12/2008 - NY Titans 14 at Portland 11 [10,893] 1/12/2008 - Buffalo 14 at Rochester 9 [10,939] 1/18/2008 - Philadelphia 15 vs Rochester 14 [9,248] 1/19/2008 - Buffalo 17 vs NY Titans 13 [11.878] 1/19/2008 - Toronto 14 at Edmonton 9 [12,107] 1/24/2008 - Colorado 12 at Portland 11 (OT) [6,322] 1/25/2008 - Calgary 16 at San Jose 13 [3,653] 1/26/2008 - Calgary 13 vs Portland 6 [10,413] 1/26/2008 - Chicago 17 vs Edmonton 11 [5,107] 1/26/2008 - Colorado 11 vs San Jose 6 [18,007] 1/26/2008 - Philadelphia 15 vs Buffalo 14 (OT) [10,542] 1/26/2008 - Minnesota 18 at Rochester 17 (OT) [9,686] 1/26/2008 - Toronto 14 vs NY Titans 10 [14,142] 1/31/2008 - San Jose 12 at NY Titans 7 [7,332] 2/02/2008 - Portland 11 at Edmonton 10 [7,072] 2/02/2008 - Minnesota 14 at San Jose 12 [3,895] 2/07/2008 - Colorado 15 vs Portland 12 [15,910] 2/08/2008 - Buffalo 17 at Calgary 9 [10,922] 2/08/2008 - Minnesota 16 vs NY Titans 9 [10,204] 2/09/2008 - Rochester 11 vs Toronto 4 [9,925] 2/09/2008 - San Jose 17 vs Chicago 11 [2,514] 2/10/2008 - Minnesota 14 vs Portland 13 (OT) [11,244] 2/10/2008 - NY Titans 10 vs Buffalo 9 (OT) [6,742] 2/15/2008 - Philadelphia 15 at Colorado 13 [17,109] 2/15/2008 - Toronto 11 vs Buffalo 8 [14,611] 2/16/2008 - Buffalo 16 vs Minnesota 14 [14,446] 2/16/2008 - NY Titans 14 at Chicago 9 [4,427] 2/16/2008 - Rochester 15 vs Calgary 12 [8,871] 2/17/2008 - Portland 14 vs Edmonton 8 [6,793] 2/22/2008 - Philadelphia 17 vs Minnesota 8 [10,342] 2/22/2008 - Portland 13 vs Calgary 9 [7,349] 2/23/2008 - San Jose 11 at Edmonton 8 [9,032] 2/23/2008 - NY Titans 14 at Rochester 11 [10,118] 2/24/2008 - Calgary 12 vs Colorado 9 [10,203] 2/24/2008 - Buffalo 13 at Chicago 8 [3,250] 2/29/2008 - Philadelphia 16 vs NY Titans 12 [11,419] 3/01/2008 - Buffalo 21 vs Philadelphia 12 [13,720] 3/01/2008 - Rochester 18 at Chicago 8 [5,335] 3/01/2008 - Edmonton 9 at Portland 7 [7,744] 3/01/2008 - Toronto 9 vs Calgary 7 [14,542] 3/08/2008 - Buffalo 11 vs Minnesota 7 [12,313] 3/08/2008 - Calgary 15 vs Portland 12 [18,737] 3/08/2008 - San Jose 12 at Colorado 8 [18,201] 3/14/2008 - Colorado 11 at Calgary 6 [11,134] 3/14/2008 - Minnesota 13 vs Chicago 9 [13,004] 3/14/2008 - Philadelphia 16 vs San Jose 13 [11,737] 3/14/2008 - NY Titans 14 at Toronto 10 [14,233] 3/15/2008 - Edmonton 10 vs Rochester 9 (OT) [6,711] 3/20/2008 - Portland 16 vs Colorado 15 [6,182] 3/21/2008 - Toronto 14 vs Edmonton 9 [14,312]

3/22/2008 - Toronto 13 at Buffalo 9 [15,230] 3/22/2008 - NY Titans 20 vs Philadelphia 13 [5.239] 3/22/2008 - Chicago 12 at Rochester 11 [10,221] 3/22/2008 - San Jose 13 vs Calgary 12 [3,303] 3/29/2008 - Chicago 15 vs Minnesota 10 [4,036] 3/29/2008 - Edmonton 12 vs San Jose 5 [7,250] 3/29/2008 - Rochester 20 vs Philadelphia 12 [8,940] 4/03/2008 - Colorado 11 vs Rochester 8 [16,860] 4/05/2008 - Buffalo 12 vs Colorado 11 [16,905] 4/05/2008 - Chicago 15 vs Philadelphia 14 (OT) [5,427] 4/05/2008 - Edmonton 11 vs Calgary 9 [9,433] 4/05/2008 - Minnesota 12 vs NY Titans 9 [10.854] 4/05/2008 - San Jose 12 at Portland 9 [10,359] 4/05/2008 - Rochester 9 at Toronto 6 [15,422] 4/06/2008 - Philadelphia 11 vs Toronto 9 [10,244] 4/06/2008 - Portland 12 at San Jose 10 [3,418] 4/11/2008 - Philadelphia 13 at Portland 10 [9,195] 4/12/2008 - Calgary 18 vs Edmonton 7 [12,451] 4/12/2008 - Minnesota 15 vs Philadelphia 14 (OT) [12,830] 4/12/2008 - NY Titans 14 vs Colorado 10 [6,337] 4/12/2008 - Rochester 11 vs Buffalo 6 [10,517] 4/12/2008 - Chicago 13 at Toronto 12 (OT) [15,238] 4/13/2008 - San Jose 14 vs Edmonton 6 [1,437] 4/18/2008 - Colorado 15 vs Edmonton 4 [18,301] 4/18/2008 - NY Titans 14 vs Chicago 7 [5,379] 4/18/2008 - Portland 12 at San Jose 11 (OT) [3,341] 4/19/2008 - Buffalo 13 vs Chicago 9 [13,633] 4/19/2008 - Calgary 12 vs Toronto 11 (OT) [11,808] 4/19/2008 - Colorado 13 at Edmonton 8 [8,142] 4/19/2008 - Rochester 11 at Minnesota 8 [11,568] 4/19/2008 - NY Titans 11 at Philadelphia 8 [17,340] 4/25/2008 - Chicago 12 at Minnesota 10 [11,439] 4/26/2008 - Buffalo 14 vs Portland 10 [18.325] 4/26/2008 - Minnesota 12 at Chicago 11 [6,014] 4/26/2008 - Calgary 12 at Edmonton 8 [10.817] 4/26/2008 - NY Titans 12 vs Rochester 11 [8.026] 4/26/2008 - San Jose 11 vs Colorado 6 [2.916] 4/27/2008 - Philadelphia 15 at Toronto 14 [15,332] 5/02/2008* - Buffalo 14 vs Philadelphia 12 [9,344] 5/03/2008* - Calgary 15 at Colorado 13 [15,554] 5/03/2008* - NY Titans 11 at Minnesota 8 [11,088] 5/04/2008* - Portland 18 at San Jose 16 [2,697] 5/10/2008* - Buffalo 19 vs NY Titans 12 [11,012] 5/10/2008* - Portland 16 at Calgary 12 [9,327] 5/17/2008*\$ - Buffalo 14 vs Portland 13 [18,690]

#### 2009 SEASON

1/03/2009 - Buffalo 15 vs Philadelphia 11 [18,690] 1/03/2009 - Toronto 15 at NY Titans 14 [5.733] 1/03/2009 - Minnesota 11 at Portland 7 [7,121] 1/09/2009 - Colorado 12 at Portland 10 [6,859] 1/09/2009 - Calgary 12 at San Jose 10 [4,538] 1/10/2009 - Calgary 10 vs Edmonton 9 (OT) [11,197] 1/10/2009 - Portland 14 at Colorado 5 [16,987] 1/10/2009 - Minnesota 10 vs San Jose 7 [13,094] 1/10/2009 - NY Titans 19 vs Boston 14 [3,208] 1/10/2009 - Philadelphia 16 at Rochester 13 [7,422] 1/10/2009 - Buffalo 8 at Toronto 6 [15,923] 1/16/2009 - Buffalo 23 vs Rochester 6 [15,494] 1/16/2009 - Edmonton 11 vs Portland 10 [8,017] 1/17/2009 - NY Titans 13 at Boston 9 [9,313] 1/17/2009 - Calgary 16 at Toronto 9 [12,865] 1/18/2009 - San Jose 16 vs Rochester 6 [3,463] 1/23/2009 - Boston 13 at Philadelphia 11 [9,462] 1/23/2009 - Portland 15 vs Edmonton 10 [6,894] 1/24/2009 - Boston 11 vs Philadelphia 7 [4,423] 1/24/2009 - Calgary 16 vs San Jose 13 [9,828] 1/24/2009 - Edmonton 11 at Colorado 9 [16,734] 1/24/2009 - Buffalo 10 at Minnesota 9 [11,458] 1/24/2009 - NY Titans 8 at Rochester 7 [6,739] 1/29/2009 - Buffalo 13 at Edmonton 8 [6,298] 1/31/2009 - Portland 9 at Boston 8 (OT) [5,029] 1/31/2009 - Colorado 12 vs NY Titans 8 [15,023] 1/31/2009 - Rochester 13 vs Toronto 11 [7,088] 1/31/2009 - San Jose 16 vs Edmonton 6 [3,256] 2/06/2009 - Calgary 13 vs Minnesota 8 [10,090] 2/06/2009 - Philadelphia 13 vs Buffalo 11 [10,506] 2/07/2009 - Boston 9 vs NY Titans 8 [5,713] 2/07/2009 - Colorado 13 at Minnesota 8 [11,174] 2/07/2009 - Portland 16 vs San Jose 13 [6,943] 2/07/2009 - Toronto 16 vs Edmonton 9 [13,468] 2/08/2009 - NY Titans 15 vs Philadelphia 12 [4.231] 2/13/2009 - Boston 8 at Philadelphia 4 [9,006] 2/14/2009 - Buffalo 25 vs Toronto 10 [18.690] 2/14/2009 - Colorado 13 vs Calgary 12 [17,712] 2/15/2009 - NY Titans 15 vs Rochester 9 [5,187] 2/20/2009 - Boston 16 at Minnesota 12 [12,106] 2/20/2009 - Buffalo 17 at Toronto 16 (OT) [12,844] 2/21/2009 - Philadelphia 13 vs Minnesota 12 [10,559] 2/21/2009 - Rochester 15 vs NY Titans 7 [7,142] 2/21/2009 - San Jose 14 vs Colorado 9 [5,576] 2/22/2009 - Boston 11 at Calgary 10 [10,045] 2/22/2009 - Edmonton 10 vs Colorado 9 [7,249] 2/27/2009 - Philadelphia 14 at Edmonton 9 [14,710] 2/27/2009 - Minnesota 13 at Toronto 10 [13,324] 2/28/2009 - Boston 16 vs San Jose 10 [6,833] 2/28/2009 - Minnesota 16 at Buffalo 15 [18,690] 2/28/2009 - Calgary 12 at NY Titans 10 [5,487] 2/28/2009 - Portland 12 vs Philadelphia 10 [8,560] 2/28/2009 - Rochester 18 vs Toronto 10 [6,739] 3/01/2009 - NY Titans 15 vs San Jose 14 [3,287] 3/13/2009 - Calgary 22 at Edmonton 10 [8,136] 3/14/2009 - Toronto 9 at Boston 8 (OT) [6,485] 3/14/2009 - Minnesota 13 at Philadelphia 12 [10,160] 3/14/2009 - Rochester 15 vs Buffalo 14 (OT) [9,134] 3/14/2009 - Colorado 14 at San Jose 11 [3,535]

3/21/2009 - Buffalo 14 vs Portland 4 [17,822] 3/21/2009 - Calgary 13 vs Colorado 10 [10,958] 3/21/2009 - San Jose 11 vs Edmonton 10 [4.034] 3/21/2009 - Toronto 16 vs Rochester 10 [14,812] 3/22/2009 - Colorado 13 vs Minnesota 11 [15,594] 3/27/2009 - Toronto 12 at Calgary 10 [10,586] 3/28/2009 - NY Titans 11 at Buffalo 9 [18,550] 3/28/2009 - Edmonton 16 vs Toronto 12 [7,356] 3/28/2009 - Calgary 13 at Minnesota 10 [12,364] 3/28/2009 - Philadelphia 17 vs Colorado 13 [11.876] 3/28/2009 - Rochester 11 vs Boston 10 [7,329] 3/28/2009 - Portland 14 at San Jose 12 [3,018] 3/29/2009 - San Jose 13 at Portland 8 [6.473] 4/03/2009 - Rochester 12 at Colorado 8 [16.834] 4/03/2009 - Edmonton 11 vs Portland 10 [6,517] 4/03/2009 - San Jose 18 vs Minnesota 8 [5,618] 4/03/2009 - Boston 14 at Toronto 13 [12,884] 4/04/2009 - Buffalo 15 at Boston 11 [7,073] 4/04/2009 - Calgary 12 vs Rochester 9 [10,098] 4/04/2009 - Minnesota 9 vs Edmonton 7 [12,476] 4/04/2009 - Philadelphia 11 at NY Titans 7 [4,187] 4/04/2009 - Portland 13 vs Colorado 12 (OT) [7,859] 4/05/2009 - NY Titans 16 at Philadelphia 13 [10,806] 4/10/2009 - Buffalo 13 vs Rochester 9 [17,118] 4/10/2009 - Portland 11 at Calgary 9 [10,387] 4/11/2009 - Boston 10 vs Rochester 5 [8,097] 4/11/2009 - San Jose 11 at Colorado 10 (OT) [16,189] 4/11/2009 - Calgary 14 at Edmonton 13 [8,500] 4/11/2009 - Portland 19 at Minnesota 14 [12,574] 4/11/2009 - NY Titans 12 vs Buffalo 9 [6,222] 4/11/2009 - Philadelphia 16 vs Toronto 14 [11,924] 4/17/2009 - Colorado 10 vs Edmonton 9 [16,727] 4/17/2009 - Calgary 12 at Portland 9 [7,855] 4/18/2009 - Boston 13 at Buffalo 12 (OT) [18,527] 4/18/2009 - NY Titans 12 at Minnesota 10 [13,219] 4/18/2009 - Rochester 11 vs Philadelphia 8 [8.539] 4/18/2009 - Toronto 15 vs San Jose 11 [15,252] 5/01/2009* - NY Titans 11 vs Rochester 10 (OT) [4.878] 5/01/2009* - San Jose 20 at Portland 16 [6,053] 5/02/2009* - Buffalo 11 vs Boston 8 [13,343] 5/03/2009* - Calgary 15 vs Colorado 8 [9,760] 5/09/2009* - Calgary 17 vs San Jose 5 [9,639] 5/09/2009* - NY Titans 9 vs Buffalo 3 [5,644] 5/15/2009*\$ - Calgary 12 vs NY Titans 10 [13,042]

#### 2010 SEASON

1/08/2010 - Orlando 13 vs Philadelphia 8 [8,145] 1/09/2010 - Toronto 17 at Boston 7 [8,215] 1/09/2010 - Rochester 10 vs Buffalo 5 [8,192] 1/09/2010 - Washington Stealth 17 vs Colorado 8 [4,737] 1/10/2010 - Calgary 12 vs Minnesota 7 [8,112] 1/15/2010 - Minnesota 12 vs Calgary 10 [11,758] 1/15/2010 - Toronto 8 vs Boston 7 (OT) [11,502] 1/15/2010 - Washington Stealth 15 vs Edmonton 7 [2,818] 1/16/2010 - Rochester 13 at Buffalo 11 [17,207] 1/16/2010 - Edmonton 14 at Colorado 13 [15,178] 1/16/2010 - Philadelphia 12 vs Boston 8 [9,330] 1/22/2010 - Colorado 15 at Minnesota 14 (OT) [8.648] 1/22/2010 - Washington Stealth 13 vs Buffalo 11 [2,879] 1/23/2010 - Boston 13 vs Orlando 9 [7,812] 1/23/2010 - Washington Stealth 16 at Calgary 15 [10,104] 1/23/2010 - Edmonton 11 vs Buffalo 7 [7,102] 1/23/2010 - Colorado 12 at Philadelphia 11 (OT) [8,201] 1/23/2010 - Toronto 17 vs Rochester 3 [10,104] 1/29/2010 - Orlando 13 vs Rochester 8 [7,367] 1/30/2010 - Boston 11 vs Philadelphia 9 [7,289] 1/30/2010 - Buffalo 11 vs Minnesota 7 [15,636] 1/30/2010 - Washington Stealth 12 at Colorado 11 [15,242] 1/30/2010 - Edmonton 14 vs Calgary 11 [7,815] 1/30/2010 - Rochester 16 vs Toronto 8 [6,676] 2/05/2010 - Calgary 13 vs Edmonton 8 [10,724] 2/05/2010 - Orlando 12 at Colorado 5 [13,953] 2/05/2010 - Toronto 19 vs Philadelphia 11 [10,256] 2/05/2010 - Washington Stealth 12 vs Minnesota 9 [3,526] 2/06/2010 - Boston 14 vs Rochester 8 [7,546] 2/06/2010 - Toronto 14 at Buffalo 10 [14,467] 2/12/2010 - Toronto 16 vs Edmonton 7 [10,052] 2/13/2010 - Minnesota 16 vs Washington Stealth 12 [8,952] 2/13/2010 - Buffalo 13 at Philadelphia 11 [7,723] 2/13/2010 - Rochester 11 vs Boston 9 [6,066] 2/14/2010 - Calgary 10 vs Toronto 8 [10,193] 2/19/2010 - Calgary 13 at Washington Stealth 9 [3,450] 2/20/2010 - Minnesota 15 vs Colorado 5 [9,223] 2/20/2010 - Boston 12 at Orlando 11 (2OT) [8,442] 2/20/2010 - Rochester 12 at Philadelphia 6 [10,019] 2/21/2010 - Edmonton 14 vs Toronto 13 [7,387] 2/27/2010 - Boston 11 vs Washington Stealth 9 [8,354] 2/27/2010 - Philadelphia 15 at Buffalo 11 [15,336] 2/27/2010 - Minnesota 13 at Colorado 12 [15,427] 2/27/2010 - Edmonton 12 at Rochester 11 (OT) [5,229] 2/27/2010 - Orlando 16 at Toronto 12 [10,984] 3/06/2010 - Buffalo 12 vs Orlando 10 [16,184] 3/06/2010 - Calgary 15 vs Philadelphia 7 [11,007] 3/12/2010 - Orlando 11 vs Philadelphia 9 [5,236] 3/12/2010 - Buffalo 11 at Toronto 10 (OT) [8,567] 3/13/2010 - Buffalo 9 at Boston 8 (OT) [9,062] 3/13/2010 - Washington Stealth 12 at Calgary 11 [10,402] 3/13/2010 - Edmonton 13 at Colorado 9 [14,566] 3/13/2010 - Philadelphia 20 vs Minnesota 11 [10,248] 3/13/2010 - Orlando 9 at Rochester 4 [5,930] 3/20/2010 - Boston 12 at Edmonton 5 [8,034] 3/20/2010 - Calgary 13 at Orlando 6 [6,902] 3/26/2010 - Minnesota 17 at Calgary 13 [10,486] 3/26/2010 - Washington Stealth 15 at Colorado 14 [15,102]

3/27/2010 - Edmonton 16 vs Minnesota 14 [6,200] 3/27/2010 - Orlando 10 vs Toronto 8 [5,691] 3/27/2010 - Philadelphia 13 vs Boston 7 [11.241] 3/27/2010 - Buffalo 14 at Rochester 7 [10,652] 3/27/2010 - Washington Stealth 12 vs Colorado 9 [5.808] 4/02/2010 - Edmonton 14 vs Washington Stealth 13 (OT) [7,011] 4/02/2010 - Toronto 9 vs Calgary 8 [9,108] 4/03/2010 - Orlando 13 at Boston 10 [8,168] 4/03/2010 - Colorado 12 at Buffalo 11 (OT) [16,951] 4/03/2010 - Edmonton 13 at Minnesota 12 (OT) [8,935] 4/03/2010 - Toronto 13 at Philadelphia 6 [10,246] 4/03/2010 - Calgary 11 at Rochester 9 [7,206] 4/09/2010 - Colorado 14 at Edmonton 10 [7,493] 4/09/2010 - Rochester 12 at Minnesota 11 [9,193] 4/10/2010 - Boston 13 vs Minnesota 8 [10,032] 4/10/2010 - Buffalo 13 vs Toronto 10 [18,575] 4/10/2010 - Calgary 12 vs Colorado 11 [12,321] 4/10/2010 - Washington Stealth 17 at Orlando 7 [7,101] 4/10/2010 - Rochester 15 vs Philadelphia 12 [7,086] 4/16/2010 - Boston 9 at Colorado 7 [15,104] 4/16/2010 - Calgary 15 at Edmonton 14 (OT) [9,423] 4/16/2010 - Orlando 9 vs Buffalo 7 [7,399] 4/16/2010 - Toronto 15 vs Rochester 7 [9,959] 4/17/2010 - Philadelphia 13 at Minnesota 12 (OT) [9,229] 4/17/2010 - Edmonton 14 at Washington Stealth 13 [4,141] 4/23/2010 - Calgary 11 at Colorado 10 [15,727] 4/23/2010 - Orlando 11 at Philadelphia 5 [8,656] 4/24/2010 - Buffalo 13 vs Boston 10 [18,480] 4/24/2010 - Orlando 12 at Minnesota 11 (OT) [10,768] 4/24/2010 - Washington Stealth 14 vs Rochester 9 [4,200] 5/01/2010* - Edmonton 11 at Calgary 7 [10,388] 5/01/2010* - Orlando 12 vs Boston 11 [4,205] 5/01/2010* - Toronto 13 vs Buffalo 11 [9,367] 5/01/2010* - Washington Stealth 14 vs Minnesota 10 [3,268] 5/08/2010* - Toronto 15 at Orlando 10 [4,651] 5/08/2010* - Washington Stealth 12 vs Edmonton 11 (OT) [4.242] 5/15/2010*\$ - Washington Stealth 15 vs Toronto 11 [8,609]

#### 2011 SEASON

1/08/2011 - Calgary 10 vs Buffalo 9 [9,590] 1/08/2011 - Washington Stealth 11 at Colorado 10 (OT) [17,029] 1/08/2011 - Rochester 11 at Minnesota 10 (OT) [8,242] 1/08/2011 - Boston 10 at Philadelphia 6 [7,940] 1/08/2011 - Toronto 13 vs Edmonton 7 [11,564] 1/09/2011 - Calgary 13 at Washington Stealth 11 [5,364] 1/14/2011 - Minnesota 16 at Washington Stealth 8 [3,362] 1/15/2011 - Boston 10 vs Edmonton 7 [8,536] 1/15/2011 - Colorado 8 at Calgary 7 [9,346] 1/15/2011 - Buffalo 9 at Philadelphia 6 [7,764] 1/15/2011 - Toronto 12 at Rochester 9 [6,025] 1/21/2011 - Toronto 15 vs Boston 14 (OT) [9,104] 1/22/2011 - Rochester 11 at Boston 10 (OT) [10,422] 1/22/2011 - Buffalo 15 vs Toronto 14 (OT) [16,685] 1/22/2011 - Washington Stealth 19 at Calgary 14 [9,362] 1/22/2011 - Philadelphia 11 at Colorado 10 [16,034] 1/22/2011 - Minnesota 9 vs Edmonton 8 [7,042] 1/28/2011 - Philadelphia 11 at Boston 5 [7,492] 1/28/2011 - Calgary 15 at Edmonton 11 [8,115] 1/29/2011 - Calgary 12 vs Edmonton 11 (OT) [10,353] 1/29/2011 - Minnesota 11 vs Washington Stealth 10 (OT) [8,911] 1/29/2011 - Philadelphia 12 vs Colorado 11 [8,616] 1/29/2011 - Boston 16 at Rochester 7 [4,945] 1/29/2011 - Toronto 8 vs Buffalo 5 [10,812] 2/04/2011 - Buffalo 15 vs Minnesota 12 [15,001] 2/05/2011 - Boston 9 vs Toronto 7 [7,598] 2/05/2011 - Washington Stealth 10 at Colorado 8 [14,091] 2/05/2011 - Rochester 11 vs Philadelphia 6 [4,560] 2/11/2011 - Edmonton 14 vs Washington Stealth 12 [6,100] 2/12/2011 - Boston 11 vs Colorado 6 [8,462] 2/12/2011 - Buffalo 16 at Philadelphia 7 [9,649] 2/12/2011 - Rochester 12 vs Minnesota 10 [4,940] 2/12/2011 - Toronto 9 vs Calgary 8 (OT) [10,364] 2/12/2011 - Edmonton 15 at Washington Stealth 14 [4,088] 2/18/2011 - Toronto 10 vs Rochester 5 [9.408] 2/18/2011 - Washington Stealth 20 vs Colorado 7 [3,160] 2/19/2011 - Philadelphia 10 at Buffalo 9 [15.344] 2/19/2011 - Boston 14 at Minnesota 11 [7,051] 2/19/2011 - Toronto 13 at Rochester 6 [5,656] 2/20/2011 - Minnesota 12 at Colorado 10 [15,825] 2/20/2011 - Calgary 12 at Edmonton 11 [6,998] 2/26/2011 - Toronto 16 at Philadelphia 13 [7,082] 2/26/2011 - Rochester 13 vs Edmonton 9 [5,371] 3/04/2011 - Minnesota 11 at Colorado 10 (OT) [13,957] 3/04/2011 - Toronto 15 vs Philadelphia 10 [10,120] 3/05/2011 - Buffalo 11 vs Rochester 8 [18,690] 3/05/2011 - Washington Stealth 18 at Edmonton 10 [7,370] 3/05/2011 - Calgary 13 at Philadelphia 7 [9,604] 3/06/2011 - Buffalo 9 at Boston 8 [8,524] 3/12/2011 - Buffalo 12 vs Boston 10 [16,347] 3/13/2011 - Calgary 17 at Washington Stealth 13 [3,441] 3/19/2011 - Calgary 19 vs Edmonton 14 [11,019] 3/25/2011 - Calgary 14 vs Toronto 9 [10,705] 3/25/2011 - Edmonton 14 vs Minnesota 13 [7,035] 3/25/2011 - Washington Stealth 9 vs Boston 8 [3,616] 3/26/2011 - Colorado 9 vs Boston 8 (OT) [17,123] 3/26/2011 - Rochester 13 vs Philadelphia 10 [6,875]

3/27/2011 - Buffalo 12 at Minnesota 9 [9,294] 4/01/2011 - Calgary 15 vs Minnesota 12 [10,486] 4/01/2011 - Edmonton 14 vs Colorado 10 [7.092] 4/01/2011 - Toronto 13 vs Washington Stealth 12 (OT) [11,424] 4/02/2011 - Rochester 19 at Boston 8 [9,008] 4/02/2011 - Washington Stealth 10 at Buffalo 9 (OT) [18,690] 4/02/2011 - Colorado 7 vs Edmonton 6 [15,027] 4/02/2011 - Minnesota 13 vs Calgary 8 [6,504] 4/02/2011 - Philadelphia 12 vs Toronto 11 [9,044] 4/08/2011 - Calgary 14 vs Colorado 13 [12,213] 4/08/2011 - Buffalo 11 at Toronto 8 [15,084] 4/09/2011 - Boston 9 vs Philadelphia 7 [9,654] 4/09/2011 - Colorado 13 at Edmonton 6 [7.164] 4/09/2011 - Buffalo 9 at Rochester 8 [9,216] 4/09/2011 - Washington Stealth 16 vs Minnesota 15 (OT) [4,864] 4/10/2011 - Rochester 10 at Philadelphia 6 [9,595] 4/15/2011 - Colorado 11 vs Calgary 7 [17,841] 4/16/2011 - Boston 16 at Buffalo 9 [17,318] 4/16/2011 - Edmonton 18 vs Toronto 14 [7,340] 4/16/2011 - Minnesota 11 vs Philadelphia 9 [9,635] 4/16/2011 - Rochester 18 at Washington Stealth 10 [5,161] 4/23/2011 - Rochester 15 at Buffalo 9 [18,690] 4/23/2011 - Minnesota 12 vs Colorado 8 [9,623] 4/30/2011* - Buffalo 11 vs Boston 10 [11,273] 4/30/2011* - Calgary 10 vs Colorado 6 [10,092] 4/30/2011* - Washington Stealth 14 at Minnesota 8 [5,878] 5/01/2011* - Toronto 10 vs Rochester 8 [10,228] 5/07/2011* - Toronto 12 at Buffalo 11 [12,349] 5/07/2011* - Washington Stealth 10 at Calgary 8 [10,125] 5/15/2011*\$ - Toronto 8 vs Washington Stealth 7 [14,488]

#### 2012 SEASON

1/08/2012 - Calgary 12 at Toronto 9 [10,341] 1/14/2012 - Buffalo 14 vs Toronto 10 [16.356] 1/14/2012 - Colorado 20 vs Minnesota 14 [14,106] 1/14/2012 - Rochester 22 at Philadelphia 12 [8,813] 1/14/2012 - Calgary 13 at Washington Stealth 10 [4,687] 1/20/2012 - Colorado 13 at Edmonton 12 [8,192] 1/21/2012 - Colorado 13 at Calgary 12 (OT) [9,341] 1/21/2012 - Philadelphia 10 vs Washington Stealth 9 (OT) [8,024] 1/21/2012 - Buffalo 12 at Rochester 9 [9,776] 1/27/2012 - Philadelphia 13 at Buffalo 10 [14,492] 1/27/2012 - Toronto 13 vs Rochester 11 [11,862] 1/28/2012 - Toronto 14 at Calgary 13 (OT) [7,460] 1/28/2012 - Colorado 14 vs Rochester 11 [15.210] 1/28/2012 - Minnesota 19 vs Buffalo 11 [8,232] 1/28/2012 - Edmonton 16 at Washington Stealth 5 [4,168] 2/04/2012 - Washington Stealth 11 at Buffalo 10 (OT) [14,577] 2/04/2012 - Colorado 11 vs Edmonton 7 [14,055] 2/04/2012 - Toronto 15 at Philadelphia 6 [7,807] 2/04/2012 - Rochester 16 vs Minnesota 14 [5,267] 2/10/2012 - Minnesota 10 vs Edmonton 9 (OT) [7,012] 2/10/2012 - Calgary 12 at Washington Stealth 11 [3,509] 2/12/2012 - Minnesota 9 vs Rochester 6 [7,087] 2/12/2012 - Philadelphia 14 vs Buffalo 13 [8,119] 2/18/2012 - Calgary 12 vs Edmonton 8 [8,049] 2/18/2012 - Colorado 12 at Minnesota 7 [9,030] 2/18/2012 - Rochester 15 vs Washington Stealth 12 [6,163] 2/18/2012 - Philadelphia 14 at Toronto 8 [10,360] 2/24/2012 - Calgary 21 at Colorado 10 [15,134] 2/24/2012 - Edmonton 12 vs Philadelphia 10 [6,708] 2/24/2012 - Toronto 16 vs Rochester 12 [10,274] 2/24/2012 - Minnesota 15 at Washington Stealth 7 [3,703] 3/03/2012 - Colorado 16 at Buffalo 13 [15,845] 3/03/2012 - Minnesota 15 at Calgary 11 [7,638] 3/03/2012 - Rochester 11 at Philadelphia 8 [8.906] 3/03/2012 - Washington Stealth 14 at Toronto 9 [10,530] 3/09/2012 - Calgary 13 at Edmonton 10 [7,438] 3/09/2012 - Philadelphia 12 at Toronto 10 [9,804] 3/10/2012 - Calgary 16 vs Edmonton 9 [8,316] 3/10/2012 - Colorado 13 vs Washington Stealth 11 [17,116] 3/10/2012 - Rochester 13 vs Buffalo 10 [7,254] 3/11/2012 - Washington Stealth 11 vs Colorado 8 [3.919] 3/16/2012 - Buffalo 21 at Toronto 14 [12,153] 3/17/2012 - Buffalo 13 vs Minnesota 10 [15,003] 3/17/2012 - Philadelphia 16 vs Edmonton 15 [7,524] 3/23/2012 - Philadelphia 13 at Colorado 12 [14,876] 3/24/2012 - Calgary 17 vs Buffalo 6 [7,687] 3/24/2012 - Edmonton 10 vs Washington Stealth 9 [6,853] 3/24/2012 - Toronto 13 at Rochester 7 [5,714] 3/25/2012 - Colorado 16 at Philadelphia 15 (OT) [8,435] 3/25/2012 - Washington Stealth 20 vs Minnesota 13 [3,618] 3/30/2012 - Calgary 15 at Minnesota 10 [8,510] 3/31/2012 - Toronto 15 at Buffalo 9 [17,322] 3/31/2012 - Calgary 13 vs Washington Stealth 11 [8,203] 3/31/2012 - Edmonton 9 vs Minnesota 8 (OT) [6,011] 3/31/2012 - Colorado 16 at Rochester 12 [5,611] 4/06/2012 - Calgary 15 vs Rochester 14 [9,806] 4/06/2012 - Minnesota 13 at Philadelphia 9 [8,070] 4/07/2012 - Buffalo 17 vs Philadelphia 7 [15,060] 4/07/2012 - Toronto 12 vs Edmonton 8 [14,060]

- 4/14/2012 Colorado 19 vs Toronto 12 [15,215] 4/14/2012 - Edmonton 11 vs Buffalo 8 [6,897] 4/14/2012 - Minnesota 14 vs Washington Stealth 9 [8.239] 4/14/2012 - Rochester 14 vs Calgary 12 [5,964] 4/20/2012 - Edmonton 14 at Colorado 11 [16,201] 4/20/2012 - Toronto 16 at Washington Stealth 13 [3,846] 4/21/2012 - Buffalo 14 vs Rochester 9 [18,690] 4/21/2012 - Calgary 9 at Edmonton 6 [7,737] 4/21/2012 - Minnesota 15 vs Philadelphia 10 [9,357] 4/28/2012 - Toronto 12 at Edmonton 11 [6,478] 4/28/2012 - Minnesota 16 vs Colorado 13 [11,297] 4/28/2012 - Rochester 9 vs Philadelphia 7 [8,912] 4/28/2012 - Buffalo 17 at Washington Stealth 16 (OT) [3.770] 5/04/2012* - Rochester 14 vs Philadelphia 13 [5,176] 5/05/2012* - Edmonton 19 at Calgary 11 [11,161] 5/05/2012* - Minnesota 14 at Colorado 10 [14,152] 5/05/2012* - Toronto 7 vs Buffalo 6 [9,472] 5/12/2012* - Edmonton 15 at Minnesota 3 [6,491] 5/12/2012* - Rochester 17 at Toronto 13 [9,384]
- 5/19/2012*\$ Rochester 9 vs Edmonton 6 [9,277]

#### 2013 SEASON

1/05/2013 - Washington Stealth 13 vs Rochester 12 [7,023] 1/11/2013 - Philadelphia 13 vs Buffalo 8 [9.096] 1/12/2013 - Buffalo 13 vs Minnesota 12 [15,238] 1/12/2013 - Toronto 13 at Calgary 11 [11,653] 1/12/2013 - Washington Stealth 17 at Colorado 13 [13,148] 1/13/2013 - Toronto 10 at Edmonton 9 [6,523] 1/19/2013 - Philadelphia 8 at Toronto 7 [11,703] 1/19/2013 - Buffalo 14 at Rochester 13 [7,834] 1/19/2013 - Colorado 13 at Calgary 12 (OT) [8,221] 1/20/2013 - Edmonton 18 at Washington Stealth 10 [3,766] 1/25/2013 - Toronto 13 vs Minnesota 12 [10,504] 1/25/2013 - Calgary 19 at Colorado 12 [15,103] 1/25/2013 - Washington Stealth 12 at Edmonton 10 [5,416] 1/26/2013 - Buffalo 14 vs Philadelphia 13 [13,808] 1/26/2013 - Toronto 11 at Rochester 7 [5,762] 1/26/2013 - Minnesota 15 vs Washington Stealth 14 [8,782] 1/27/2013 - Calgary 16 at Philadelphia 8 [8,785] 2/02/2013 - Toronto 14 at Buffalo 12 [14,918] 2/02/2013 - Rochester 7 vs Washington Stealth 6 [7,914] 2/02/2013 - Colorado 15 vs Minnesota 9 [16,231] 2/02/2013 - Calgary 18 at Edmonton 15 [7,349] 2/08/2013 - Rochester 20 at Philadelphia 10 [5,139] 2/08/2013 - Minnesota 13 vs Toronto 12 (OT) [7,722] 2/09/2013 - Rochester 15 at Buffalo 7 [14,833] 2/09/2013 - Calgary 9 vs Edmonton 8 [10,002] 2/09/2013 - Washington Stealth 13 vs Colorado 6 [3,683] 2/15/2013 - Toronto 17 vs Calgary 12 [10,026] 2/15/2013 - Edmonton 15 vs Washington Stealth 10 [5,627] 2/16/2013 - Calgary 17 at Minnesota 16 [8,254] 2/16/2013 - Buffalo 10 at Rochester 6 [9,156] 2/16/2013 - Edmonton 14 at Colorado 7 [17,059] 2/22/2013 - Minnesota 13 at Edmonton 8 [6,292] 2/23/2013 - Philadelphia 10 at Rochester 8 [6,674] 2/23/2013 - Washington Stealth 16 vs Calgary 14 [3.819] 2/24/2013 - Edmonton 14 at Minnesota 9 [6.882] 2/24/2013 - Philadelphia 14 vs Colorado 12 [8,606] 2/28/2013 - Buffalo 15 at Toronto 13 [8.213] 3/01/2013 - Philadelphia 11 at Buffalo 10 (OT) [14,036] 3/02/2013 - Edmonton 18 at Calgary 13 [11,385] 3/02/2013 - Rochester 12 at Colorado 11 [16,118] 3/03/2013 - Washington Stealth 11 vs Minnesota 8 [2,663] 3/08/2013 - Toronto 14 vs Colorado 10 [10,823] 3/08/2013 - Calgary 19 vs Minnesota 15 [8,622] 3/09/2013 - Colorado 12 at Buffalo 6 [16,428] 3/09/2013 - Washington Stealth 16 at Philadelphia 10 [7,661] 3/16/2013 - Toronto 13 at Philadelphia 8 [7,593] 3/16/2013 - Edmonton 11 at Rochester 9 [7,009] 3/16/2013 - Minnesota 12 vs Washington Stealth 5 [7,830] 3/16/2013 - Colorado 16 vs Buffalo 13 [15,511] 3/23/2013 - Edmonton 14 at Buffalo 7 [16,629] 3/23/2013 - Calgary 12 vs Colorado 11 (OT) [9,493] 3/24/2013 - Edmonton 17 at Toronto 12 [9,947] 3/29/2013 - Toronto 18 vs Buffalo 11 [11,546] 3/29/2013 - Minnesota 20 vs Philadelphia 11 [8,079] 3/30/2013 - Rochester 12 vs Toronto 8 [7,013] 3/30/2013 - Colorado 10 vs Philadelphia 9 [15,292] 3/30/2013 - Calgary 13 at Washington Stealth 11 [4,727]

4/06/2013 - Rochester 14 vs Philadelphia 7 [7,467] 4/06/2013 - Minnesota 21 vs Buffalo 7 [10,167] 4/06/2013 - Washington Stealth 12 at Calgary 11 [10.008] 4/06/2013 - Colorado 9 at Edmonton 7 [7,172] 4/07/2013 - Toronto 10 vs Rochester 9 [13,073] 4/07/2013 - Philadelphia 15 vs Minnesota 13 [6,861] 4/13/2013 - Philadelphia 10 vs Toronto 9 (OT) [7,437] 4/13/2013 - Rochester 15 at Calgary 14 [12,340] 4/13/2013 - Minnesota 17 at Colorado 12 [17,622] 4/13/2013 - Buffalo 15 at Washington Stealth 10 [3,442] 4/14/2013 - Edmonton 14 vs Rochester 10 [6,116] 4/20/2013 - Rochester 10 at Buffalo 9 [19,070] 4/20/2013 - Colorado 16 at Minnesota 14 [12.214] 4/20/2013 - Calgary 12 at Edmonton 11 (OT) [9,213] 4/20/2013 - Washington Stealth 17 vs Philadelphia 13 [4,352] 4/27/2013* - Calgary 15 vs Colorado 10 [8,726] 4/27/2013* - Rochester 10 vs Philadelphia 8 [5,963] 4/27/2013* - Washington Stealth 12 vs Edmonton 11 [3,022] 4/28/2013* - Minnesota 20 at Toronto 11 [9,066] 5/04/2013* - Washington Stealth 14 at Calgary 13 [9,583] 5/04/2013* - Rochester 12 vs Minnesota 10 [5,093] 5/11/2013*\$^ - Rochester 11 at Washington Stealth 10 [5,200] ^ - Game played in Langley, BC.

#### 2014 SEASON

12/28/2013 - Philadelphia 17 at Buffalo 13 [13,564] 12/28/2013 - Rochester 8 vs Minnesota 6 [6.238] 12/28/2013 - Edmonton 13 at Colorado 10 [15,596] 1/03/2014 - Toronto 16 vs Calgary 11 [11,120] 1/04/2014 - Colorado 13 vs Vancouver Stealth 12 [15,101] 1/10/2014 - Buffalo 12 vs Toronto 10 [11,404] 1/10/2014 - Calgary 13 vs Colorado 11 [11,232] 1/11/2014 - Rochester 13 vs Philadelphia 9 [6.488] 1/11/2014 - Edmonton 17 vs Colorado 6 [7,950] 1/11/2014 - Vancouver Stealth 8 vs Minnesota 5 [5,031] 1/12/2014 - Buffalo 12 at Philadelphia 11 (OT) [7,365] 1/17/2014 - Edmonton 15 vs Calgary 8 [7.184] 1/17/2014 - Vancouver Stealth 14 vs Colorado 13 (OT) [2,981] 1/18/2014 - Minnesota 11 at Philadelphia 10 [5,164] 1/18/2014 - Rochester 12 vs Toronto 8 [8,136] 1/18/2014 - Calgary 15 vs Vancouver Stealth 12 [8,957] 1/18/2014 - Buffalo 16 at Colorado 9 [14,822] 1/19/2014 - Philadelphia 15 at Minnesota 8 [8,213] 1/25/2014 - Buffalo 11 vs Rochester 10 [13,339] 1/25/2014 - Colorado 14 at Calgary 13 (OT) [9,121] 1/25/2014 - Edmonton 9 at Vancouver Stealth 8 [3,840] 1/31/2014 - Toronto 17 vs Vancouver Stealth 12 [11,234] 2/01/2014 - Buffalo 12 vs Toronto 10 [12,768] 2/01/2014 - Philadelphia 15 vs Vancouver Stealth 9 [6,104] 2/01/2014 - Colorado 14 vs Minnesota 12 [15,127] 2/01/2014 - Edmonton 8 vs Rochester 7 (OT) [7,951] 2/07/2014 - Toronto 20 vs Philadelphia 10 [9,087] 2/08/2014 - Edmonton 8 at Philadelphia 6 [7,194] 2/08/2014 - Rochester 9 vs Buffalo 6 [9,280] 2/08/2014 - Calgary 15 at Minnesota 13 [8,468] 2/08/2014 - Colorado 10 at Vancouver Stealth 9 [3,614] 2/14/2014 - Vancouver Stealth 19 at Colorado 9 [15,023] 2/15/2014 - Rochester 17 at Toronto 9 [10,279] 2/15/2014 - Buffalo 13 vs Philadelphia 7 [13,980] 2/15/2014 - Edmonton 14 at Minnesota 9 [7.195] 2/15/2014 - Calgary 20 vs Vancouver Stealth 9 [11,162] 2/22/2014 - Toronto 14 vs Minnesota 12 [9,207] 2/22/2014 - Calgary 11 vs Rochester 10 [9,207] 2/23/2014 - Minnesota 15 at Philadelphia 14 [6,458] 2/28/2014 - Edmonton 11 vs Toronto 10 [8,015] 3/01/2014 - Calgary 19 vs Toronto 13 [8,990] 3/01/2014 - Rochester 11 at Colorado 9 [15,212] 3/08/2014 - Buffalo 12 vs Minnesota 9 [15,330] 3/08/2014 - Rochester 13 vs Philadelphia 8 [8,560] 3/08/2014 - Colorado 10 vs Calgary 9 (OT) [17,044] 3/08/2014 - Edmonton 10 vs Vancouver Stealth 9 [7,898] 3/14/2014 - Edmonton 15 at Calgary 7 [10,691]

3/15/2014 - Rochester 17 at Toronto 12 [10,832] 3/15/2014 - Buffalo 12 vs Colorado 9 [15,445] 3/16/2014 - Rochester 11 at Philadelphia 7 [7.894] 3/16/2014 - Toronto 9 at Minnesota 8 (OT) [6,628] 3/21/2014 - Edmonton 14 vs Buffalo 5 [7,071] 3/21/2014 - Calgary 13 at Vancouver Stealth 8 [3,629] 3/22/2014 - Philadelphia 14 vs Toronto 13 [7,157] 3/23/2014 - Minnesota 10 vs Buffalo 9 (OT) [6,081] 3/29/2014 - Edmonton 15 at Rochester 11 [8,632] 3/29/2014 - Calgary 15 vs Minnesota 11 [11,008] 3/29/2014 - Philadelphia 14 at Colorado 12 [16,322] 3/29/2014 - Vancouver Stealth 12 vs Buffalo 8 [3,197] 3/30/2014 - Edmonton 13 at Toronto 10 [10.655] 4/04/2014 - Calgary 13 at Philadelphia 9 [6,659] 4/04/2014 - Rochester 15 at Minnesota 14 (OT) [6,430] 4/05/2014 - Calgary 16 at Buffalo 13 [16,606] 4/05/2014 - Rochester 12 vs Minnesota 9 [6,410] 4/05/2014 - Edmonton 12 vs Colorado 11 [8,275] 4/05/2014 - Toronto 17 at Vancouver Stealth 9 [3,721] 4/11/2014 - Colorado 10 vs Edmonton 8 [17,109] 4/12/2014 - Toronto 10 vs Philadelphia 9 [10,662] 4/12/2014 - Rochester 10 vs Vancouver Stealth 7 [6,248] 4/12/2014 - Minnesota 10 vs Buffalo 9 [7,088] 4/12/2014 - Edmonton 15 at Calgary 11 [15,167] 4/18/2014 - Toronto 13 vs Buffalo 9 [11,276] 4/19/2014 - Rochester 8 vs Buffalo 4 [8,900] 4/19/2014 - Colorado 18 at Minnesota 12 [7,961] 4/19/2014 - Calgary 14 at Edmonton 13 (OT) [8,756] 4/19/2014 - Philadelphia 15 at Vancouver Stealth 11 [2,856] 4/25/2014 - Edmonton 10 vs Vancouver Stealth 5 [7,500] 4/26/2014 - Rochester 16 at Buffalo 14 [19,070] 4/26/2014 - Colorado 13 at Philadelphia 12 [7,783] 4/26/2014 - Toronto 8 at Minnesota 6 [9,056] 4/26/2014 - Calgary 14 at Vancouver Stealth 8 [3,443] 5/03/2014* - Buffalo 15 at Toronto 13 [7,867] 5/03/2014* - Calgary 16 vs Colorado 15 (OT) [12.375] 5/10/2014* - Buffalo 12 vs Rochester 8 [9,209] 5/10/2014* - Calgary 12 vs Edmonton 11 (OT) [13,618] 5/16/2014* - Edmonton 15 vs Calgary 13 [9,120] 5/16/2014*m - Calgary 2 at Edmonton 1 [9,120] 5/17/2014* - Rochester 13 vs Buffalo 8 [8,651] 5/17/2014*m - Rochester 2 vs Buffalo 1 [8,651] 5/24/2014*\$ - Calgary 10 vs Rochester 7 [16,541] 5/31/2014*\$ - Rochester 16 vs Calgary 10 [9,188] 5/31/2014*\$m - Rochester 3 vs Calgary 2 [9,188]

#### 2015 SEASON

1/02/2015 - New England Black Wolves 12 vs Buffalo 8 [5,768] 1/03/2015 - Buffalo 9 vs Edmonton 8 [14.236] 1/03/2015 - Toronto 13 at Rochester 12 [6,421] 1/03/2015 - Colorado 20 at Minnesota 13 [8,974] 1/03/2015 - Vancouver Stealth 18 at Calgary 14 [11,563] 1/10/2015 - New England Black Wolves 17 vs Rochester 7 [4,004] 1/10/2015 - Colorado 17 vs Calgary 16 (OT) [15,107] 1/10/2015 - Minnesota 14 at Edmonton 10 [7,415] 1/10/2015 - Toronto 20 at Vancouver Stealth 11 [4,724] 1/17/2015 - Buffalo 14 at Vancouver Stealth 13 [3,478] 1/23/2015 - Toronto 13 vs Buffalo 11 [11,413] 1/24/2015 - Minnesota 19 at New England Black Wolves 13 [3.563] 1/24/2015 - Rochester 8 vs Toronto 6 [6,745] 1/24/2015 - Edmonton 16 at Calgary 8 [12,266] 1/24/2015 - Colorado 20 vs Vancouver Stealth 9 [14,345] 1/30/2015 - Buffalo 15 vs Minnesota 12 [12,756] 1/30/2015 - Edmonton 18 vs New England Black Wolves 9 [5,257] 1/31/2015 - Toronto 12 vs Calgary 11 [11,716] 1/31/2015 - Rochester 17 vs Buffalo 11 [6,994] 1/31/2015 - Vancouver Stealth 16 vs Colorado 13 [3,516] 2/06/2015 - Minnesota 7 vs Rochester 6 (OT) [9,645] 2/07/2015 - Buffalo 15 at Calgary 14 (OT) [10,312] 2/13/2015 - Toronto 16 at Minnesota 4 [8,945] 2/13/2015 - Edmonton 11 at Colorado 7 [16,082] 2/14/2015 - Toronto 14 vs Minnesota 9 [8,668] 2/14/2015 - Rochester 15 at Buffalo 10 [14,737] 2/14/2015 - Vancouver Stealth 13 vs Calgary 9 [3,715] 2/15/2015 - Edmonton 13 vs Colorado 7 [6,904] 2/15/2015 - Rochester 15 at New England Black Wolves 10 [3,558] 2/20/2015 - Toronto 13 vs New England Black Wolves 12 (OT) [7,743] 2/21/2015 - Rochester 13 vs Buffalo 12 (OT) [6,669] 2/21/2015 - Calgary 16 vs Vancouver Stealth 13 [11,645] 2/22/2015 - Colorado 14 at New England Black Wolves 12 [3,711] 2/27/2015 - Toronto 16 at Edmonton 15 (OT) [6,239] 2/28/2015 - Buffalo 14 vs Colorado 11 [14.669] 2/28/2015 - Rochester 12 vs Calgary 11 [7,018] 2/28/2015 - Vancouver Stealth 21 vs Minnesota 15 [3.259] 3/06/2015 - Toronto 17 at Colorado 9 [14,116] 3/08/2015 - Calgary 12 at Edmonton 11 (OT) [6,202] 3/13/2015 - Buffalo 15 vs Toronto 12 [12,903] 3/14/2015 - Toronto 11 vs Buffalo 10 (OT) [11,460] 3/14/2015 - New England Black Wolves 10 at Minnesota 9 [8,912] 3/14/2015 - Rochester 13 at Calgary 7 [13,212] 3/14/2015 - Edmonton 19 vs Vancouver Stealth 7 [5,808] 3/15/2015 - Colorado 12 vs Minnesota 8 [13,045] 3/20/2015 - Calgary 20 vs New England Black Wolves 9 [9,478]

3/21/2015 - Edmonton 11 at Toronto 9 [10,296] 3/21/2015 - Buffalo 12 vs Minnesota 8 [14,601] 3/21/2015 - Colorado 14 at Vancouver Stealth 11 [3.678] 3/29/2015 - Minnesota 13 at New England Black Wolves 9 [5,014] 3/28/2015 - Edmonton 16 at Rochester 3 [6,801] 3/28/2015 - Toronto 12 at Calgary 10 [12,330] 3/29/2015 - Colorado 12 vs Vancouver Stealth 6 [13,509] 4/03/2015 - Rochester 11 at Toronto 7 [10,218] 4/03/2015 - Minnesota 12 vs New England Black Wolves 8 [7,599] 4/03/2015 - Colorado 9 vs Calgary 8 (OT) [15,027] 4/03/2015 - Edmonton 15 vs Vancouver Stealth 14 (OT) [6,448] 4/04/2015 - New England Black Wolves 12 at Buffalo 11 [13,674] 4/04/2015 - Rochester 10 vs Minnesota 2 [6.294] 4/04/2015 - Calgary 14 vs Colorado 9 [9,871] 4/04/2015 - Edmonton 17 at Vancouver Stealth 10 [3,365] 4/10/2015 - Toronto 14 vs Vancouver Stealth 7 [9,317] 4/10/2015 - Calgary 9 vs Edmonton 8 [14,108] 4/11/2015 - Rochester 14 vs Colorado 5 [7,988] 4/11/2015 - Buffalo 12 at Minnesota 9 [8,986] 4/11/2015 - Edmonton 11 vs Calgary 9 [7,289] 4/12/2015 - Vancouver Stealth 11 at New England Black Wolves 9 [3,066] 4/17/2015 - Toronto 15 vs New England Black Wolves 12 [9,271] 4/17/2015 - Colorado 11 vs Rochester 10 [15,621] 4/18/2015 - Calgary 10 at Minnesota 6 [8,131] 4/18/2015 - Edmonton 13 vs Colorado 12 [7.645] 4/18/2015 - Rochester 13 at Vancouver Stealth 9 [3,042] 4/25/2015 - Buffalo 17 vs Vancouver Stealth 9 [15,897] 4/25/2015 - Rochester 14 vs New England Black Wolves 6 [8,535] 4/25/2015 - Edmonton 16 at Minnesota 12 [8,013] 4/26/2015 - Buffalo 20 at New England Black Wolves 9 [3,036] 5/01/2015 - Toronto 10 at New England Black Wolves 7 [3,514] 5/02/2015 - Buffalo 20 vs New England Black Wolves 10 [15,374] 5/02/2015 - Minnesota 13 vs Rochester 12 (OT) [9,086] 5/02/2015 - Edmonton 13 at Colorado 10 [16.239] 5/02/2015 - Calgary 14 at Vancouver Stealth 13 [4,833] 5/08/2015* - Rochester 14 vs Buffalo 11 [6.527] 5/09/2015* - Calgary 11 at Colorado 6 [16,027] 5/15/2015* - Edmonton 10 vs Calgary 8 [7,690] 5/16/2015* - Rochester 10 vs Toronto 9 [5,808] 5/23/2015* - Toronto 11 vs Rochester 8 [10,210] 5/23/2015* - Calgary 12 vs Edmonton 9 [12,785] 5/23/2015*m - Toronto 8 vs Rochester 2 [10,210] 5/23/2015*m - Edmonton 4 at Calgary 1 [12,785] 5/30/2015*\$ - Edmonton 15 at Toronto 9 [9,257] 6/05/2015*\$ - Edmonton 11 vs Toronto 10 [12,275]

#### 2016 SEASON

1/01/2016 - Colorado 16 vs Georgia 15 [15,090] 1/02/2016 - Saskatchewan 10 at Calgary 8 [11,977] 1/09/2016 - Georgia 12 vs Toronto 7 [9,087] 1/09/2016 - Buffalo 10 vs Calgary 9 [14,286] 1/09/2016 - Colorado 16 at Rochester 14 [7,982] 1/09/2016 - New England Black Wolves 17 at Vancouver Stealth 7 [4,230] 1/14/2016 - Rochester 12 at Toronto 7 [9,387] 1/15/2016 - Calgary 9 at New England Black Wolves 8 [5,589] 1/15/2016 - Vancouver Stealth 13 at Saskatchewan 11 [9,147] 1/16/2016 - Rochester 12 vs Toronto 5 [8,365] 1/16/2016 - Colorado 15 vs Buffalo 14 (OT) [14,125] 1/17/2016 - New England Black Wolves 11 at Georgia 6 [4.845] 1/23/2016 - Buffalo 12 vs Toronto 6 [13,359] 1/23/2016 - Colorado 14 at Vancouver Stealth 5 [3.626] 1/29/2016 - Georgia 20 at Toronto 17 [10,345] 1/29/2016 - Saskatchewan 12 vs Colorado 10 [8,624] 1/30/2016 - New England Black Wolves 15 vs Buffalo 11 [3,874] 1/30/2016 - Georgia 13 at Rochester 9 [8,770] 1/30/2016 - Calgary 15 vs Vancouver Stealth 13 [13,769] 2/05/2016 - Saskatchewan 19 vs Calgary 12 [9,580] 2/06/2016 - Buffalo 12 vs New England Black Wolves 10 [13,556] 2/06/2016 - Calgary 12 vs Georgia 11 [9,531] 2/06/2016 - Vancouver Stealth 15 vs Colorado 7 [4,066] 2/11/2016 - Colorado 9 vs Saskatchewan 7 [10.841] 2/13/2016 - Rochester 16 vs Vancouver Stealth 15 (OT) [7,362] 2/13/2016 - Colorado 13 at Calgary 8 [9,888] 2/14/2016 - Buffalo 21 at Georgia 14 [4,971] 2/14/2016 - New England Black Wolves 17 vs Toronto 16 (OT) [3,512] 2/19/2016 - Toronto 14 vs Buffalo 12 [7,837] 2/19/2016 - Saskatchewan 11 vs Rochester 8 [11,042] 2/20/2016 - Georgia 19 at Buffalo 15 [14,515] 2/20/2016 - Vancouver Stealth 14 vs Calgary 13 (OT) [3,974] 2/26/2016 - Buffalo 19 at Saskatchewan 18 (OT) [10,433] 2/27/2016 - Colorado 11 vs Vancouver Stealth 10 [14,009] 2/27/2016 - Toronto 17 vs Rochester 6 [10.299] 2/28/2016 - New England Black Wolves 16 vs Georgia 15 [3,744] 2/28/2016 - Saskatchewan 12 at Calgary 11 (OT) [10,005] 3/05/2016 - Rochester 9 at Calgary 8 (OT) [9,101] 3/05/2016 - Colorado 14 vs New England Black Wolves 13 [15,009] 3/05/2016 - Buffalo 13 at Vancouver Stealth 8 [3,382] 3/11/2016 - Buffalo 13 vs Rochester 10 [18,751] 3/11/2016 - Calgary 15 at Toronto 10 [8,178] 3/12/2016 - Rochester 17 vs New England Black Wolves 13 [7,589] 3/12/2016 - Saskatchewan 14 vs Georgia 8 [13,720] 3/13/2016 - Toronto 9 vs Vancouver Stealth 6 [8,185]

- 3/18/2016 Rochester 11 at Georgia 4 [4,523] 3/19/2016 - Calgary 13 vs Colorado 9 [10,139] 3/19/2016 - Saskatchewan 24 at Vancouver Stealth 16 [3.425] 3/25/2016 - New England Black Wolves 16 vs Rochester 13 [3,604] 3/25/2016 - Saskatchewan 11 at Toronto 9 [8,836] 3/25/2016 - Buffalo 17 vs Vancouver Stealth 10 [14,301] 3/25/2016 - Calgary 16 at Georgia 12 [3,348] 3/26/2016 - New England Black Wolves 10 at Rochester 8 [7,582] 3/26/2016 - Colorado 13 vs Calgary 12 (OT) [14,127] 3/26/2016 - Saskatchewan 13 vs Toronto 8 [13,123] 4/02/2016 - Colorado 12 at New England Black Wolves 10 [3,554] 4/02/2016 - Buffalo 18 at Georgia 14 [3,355] 4/02/2016 - Saskatchewan 11 vs Calgary 9 [14.941] 4/02/2016 - Toronto 13 at Vancouver Stealth 11 [3.560] 4/08/2016 - New England Black Wolves 14 vs Saskatchewan 13 [2,892] 4/09/2016 - New England Black Wolves 14 at Toronto 10 [10,128] 4/09/2016 - Buffalo 14 vs Rochester 12 [17,397] 4/09/2016 - Calgary 16 vs Vancouver Stealth 12 [12,856] 4/10/2016 - Georgia 17 vs Colorado 10 [3,577] 4/15/2016 - Georgia 16 vs New England Black Wolves 9 [2,957] 4/15/2016 - Toronto 12 vs Buffalo 9 [9,237] 4/15/2016 - Saskatchewan 11 at Colorado 5 [11,544] 4/16/2016 - Buffalo 14 vs Toronto 8 [17,270] 4/16/2016 - Georgia 17 at Rochester 11 [8,570] 4/16/2016 - Saskatchewan 11 vs Colorado 8 [15,027] 4/16/2016 - Vancouver Stealth 13 vs Calgary 12 [3,156] 4/23/2016 - New England Black Wolves 21 vs Georgia 11 [4,097] 4/23/2016 - Buffalo 15 at Rochester 13 [10,716] 4/23/2016 - Colorado 10 vs Toronto 5 [14,122] 4/23/2016 - Vancouver Stealth 14 vs Saskatchewan 12 [4,409] 4/29/2016 - Colorado 11 vs Vancouver Stealth 10 [15,622] 4/30/2016 - Georgia 14 vs Vancouver Stealth 6 [5,347] 4/30/2016 - Buffalo 12 vs New England Black Wolves 7 [19,070] 4/30/2016 - Saskatchewan 13 at Rochester 9 [6,547] 4/30/2016 - Calgary 18 vs Toronto 17 (OT) [15,980] 5/01/2016 - Rochester 10 at New England Black Wolves 8 [2.895] 5/06/2016* - New England Black Wolves 14 vs Georgia 13 (OT) [3,266] 5/07/2016* - Calgary 11 at Colorado 10 (OT) [13,116] 5/14/2016* - Saskatchewan 16 at Calgary 10 [12,211] 5/16/2016* - Buffalo 15 at New England Black Wolves 10 [3,697] 5/21/2016* - Buffalo 20 vs New England Black Wolves 15 [14,255] 5/21/2016* - Saskatchewan 12 vs Calgary 9 [15,192]
- 5/28/2016*\$ Saskatchewan 11 at Buffalo 9 [12,692] 6/04/2016*\$ - Saskatchewan 11 at Buffalo 10 [15,182]

#### 2017 SEASON

12/29/2016 - Toronto 12 at Rochester 5 [8,137] 12/30/2016 - Colorado 12 at Buffalo 8 [14.268] 1/06/2017 - Vancouver 12 at Calgary 11 [11,510] 1/07/2017 - Georgia 18 vs Saskatchewan 10 [4,809] 1/07/2017 - Vancouver 15 at Colorado 9 [14,631] 1/07/2017 - Rochester 15 vs New England 8 [6,256] 1/14/2017 - Calgary 14 at Vancouver 10 [3,513] 1/14/2017 - Georgia 18 at Buffalo 14 [13,915] 1/14/2017 - Colorado 11 vs New England 10 [11,246] 1/14/2017 - Toronto 13 vs Saskatchewan 11 [10,275] 1/20/2017 - Calgary 14 at Colorado 12 [12,735] 1/20/2017 - Georgia 14 vs New England 9 [2.386] 1/21/2017 - Saskatchewan 16 vs Rochester 8 [15,007] 1/21/2017 - Buffalo 21 vs Vancouver 15 [12,903] 1/27/2017 - Saskatchewan 16 vs Vancouver 12 [14,502] 1/28/2017 - Calgary 12 vs Colorado 8 [11,280] 1/28/2017 - Georgia 14 at Vancouver 12 [3,456] 1/28/2017 - Rochester 9 at Toronto 8 [10,817] 1/28/2017 - New England 13 vs Buffalo 12 [7,074] 2/03/2017 - Toronto 18 vs Buffalo 10 [8,314] 2/03/2017 - New England 10 vs Rochester 9 [4,543] 2/04/2017 - Saskatchewan 15 at Calgary 11 [13,558] 2/04/2017 - Colorado 14 vs Georgia 10 [15,254] 2/11/2017 - Georgia 17 vs New England 15 [4,189] 2/11/2017 - Saskatchewan 21 at Rochester 12 [7,194] 2/12/2017 - Toronto 11 at Calgary 7 [8,635] 2/12/2017 - Colorado 10 at Vancouver 9 [3,015] 2/17/2017 - Georgia 13 at Toronto 12 [8,385] 2/17/2017 - New England 14 at Buffalo 11 [13,813] 2/18/2017 - Toronto 10 at Rochester 6 [5,483] 2/18/2017 - Vancouver 13 at Calgary 10 [9,361] 2/18/2017 - Saskatchewan 8 vs Colorado 7 [15,037] 2/19/2017 - Georgia 15 vs Rochester 9 [4,170] 2/19/2017 - Buffalo 16 at New England 15 [5,381] 2/25/2017 - Buffalo 15 vs Toronto 12 [15.297] 2/25/2017 - Rochester 12 at Vancouver 8 [2,651] 2/25/2017 - Saskatchewan 12 vs Calgary 11 [15,045] 2/26/2017 - Colorado 14 at New England 9 [5,069] 3/03/2017 - New England 10 at Toronto 9 [8,477] 3/03/2017 - Buffalo 13 vs Rochester 9 [14,475] 3/03/2017 - Colorado 18 vs Calgary 9 [15,898] 3/04/2017 - Rochester 9 vs Buffalo 8 [6,102] 3/04/2017 - Calgary 18 vs Georgia 11 [9,780] 3/04/2017 - Vancouver 13 vs Saskatchewan 9 [2,876] 3/11/2017 - Toronto 16 vs Calgary 10 [10,370] 3/11/2017 - Saskatchewan 12 vs Colorado 11 [15,037]

3/12/2017 - Vancouver 10 at Colorado 6 [12,008] 3/12/2017 - New England 13 vs Georgia 8 [5,324] 3/17/2017 - Georgia 17 vs Calgary 8 [3.793] 3/17/2017 - Colorado 14 at Toronto 11 [8,596] 3/17/2017 - New England 12 vs Rochester 11 [4,449] 3/17/2017 - Buffalo 15 at Vancouver 11 [2,853] 3/24/2017 - Toronto 12 at Georgia 11 [3,654] 3/24/2017 - Saskatchewan 13 vs Calgary 10 [15,039] 3/25/2017 - Rochester 11 vs Buffalo 10 [8,765] 3/25/2017 - Colorado 14 vs Saskatchewan 11 [15,144] 3/25/2017 - Toronto 13 vs Vancouver 7 [9,266] 3/25/2017 - Calgary 18 vs New England 13 [10,775] 3/31/2017 - Vancouver 14 vs Toronto 11 [3.013] 4/01/2017 - Georgia 21 vs Colorado 13 [3.903] 4/01/2017 - Saskatchewan 17 at Buffalo 14 [16,419] 4/01/2017 - Calgary 11 at Rochester 9 [6,824] 4/02/2017 - New England 15 vs Toronto 14 [5,255] 4/07/2017 - Georgia 21 at New England 12 [5,205] 4/08/2017 - Calgary 13 vs Buffalo 8 [10,855] 4/08/2017 - Saskatchewan 16 vs Vancouver 12 [15,045] 4/14/2017 - Buffalo 13 at Toronto 8 [12,113] 4/15/2017 - Vancouver 15 vs Calgary 11 [3,725] 4/15/2017 - Georgia 17 vs Buffalo 16 [3,528] 4/15/2017 - New England 13 at Saskatchewan 12 [14,532] 4/15/2017 - Colorado 13 vs Rochester 7 [16,003] 4/22/2017 - Saskatchewan 15 vs Toronto 10 [15,045] 4/22/2017 - Vancouver 13 vs Colorado 7 [3,758] 4/22/2017 - Rochester 15 vs New England 13 [5,816] 4/22/2017 - Georgia 20 at Buffalo 7 [16,833] 4/28/2017 - Georgia 13 at Rochester 10 [6,221] 4/28/2017 - Saskatchewan 10 at Colorado 9 [17,209] 4/29/2017 - Rochester 9 at Georgia 8 [5,126] 4/29/2017 - Calgary 14 vs Saskatchewan 7 [18,845] 4/29/2017 - Toronto 19 at Buffalo 15 [18,417] 4/29/2017 - Vancouver 17 at New England 16 [6.326] 5/06/2017* - Toronto 18 vs New England 10 [6.260] 5/06/2017*- Colorado 13 at Vancouver 12 [4,011] 5/13/2017* - Georgia 11 at Toronto 8 [7.329] 5/20/2017* - Georgia 13 vs Toronto 9 [6,382] 5/20/2017* - Saskatchewan 11 vs Colorado 10 [14,052] 5/13/2017* - Saskatchewan 18 at Colorado 9 [11,012] 6/04/2017*\$ - Georgia 18 vs Saskatchewan 14 [7,642] 6/10/2017*\$ - Georgia 15 at Saskatchewan 14 [14,264]

**2018 SEASON** 

12/08/2017 - New England 13 vs Georgia 11 [5,489] 12/08/2017 - Buffalo 13 vs Toronto 9 [11.516] 12/08/2017 - Colorado 15 at Vancouver 8 [3,201] 12/09/2017 - Rochester 17 vs Calgary 6 [4.596] 12/15/2017 - Calgary 15 vs Vancouver 12 [9,708] 12/16/2017 - Saskatchewan 17 at Toronto 9 [8,624] 12/23/2017 - Rochester 21 vs Buffalo 11 [7,272] 12/23/2017 - Saskatchewan 24 vs New England 11 [14.344] 12/23/2017 - Colorado 14 vs Georgia 11 [13,125] 12/29/2017 - New England 13 vs Vancouver 9 [5,608] 12/29/2017 - Colorado 11 at Calgary 7 [9,555] 12/30/2017 - Toronto 20 vs Buffalo 13 [9.398] 12/30/2017 - Georgia 14 vs Rochester 11 [6.254] 1/06/2018 - Saskatchewan 13 at Georgia 9 [3,714] 1/06/2018 - Buffalo 13 vs Calgary 8 [11,803] 1/06/2018 - Toronto 24 at Vancouver 7 [4,206] 1/12/2018 - Toronto 17 vs Rochester 9 [7,101] 1/13/2018 - New England 9 at Rochester 8 [6,336] 1/13/2018 - Vancouver 11 at Buffalo 10 (OT) [12,610] 1/13/2018 - Saskatchewan 17 at Colorado 12 [11,085] 1/13/2018 - Georgia 15 at Calgary 12 [11,843] 1/19/2018 - Buffalo 16 at Saskatchewan 15 (OT) [14,693] 1/21/2018 - New England 11 vs Rochester 9 [5,373] 1/26/2018 - Colorado 14 vs Vancouver 13 [12,016] 1/27/2018 - Toronto 21 vs New England 9 [9,145] 1/27/2018 - Saskatchewan 13 at Calgary 12 (OT) [11,196] 1/27/2018 - Georgia 16 at Vancouver 12 [3,423] 2/02/2018 - Saskatchewan 13 at Colorado 10 [12,740] 2/03/2018 - Calgary 16 at Toronto 8 [10,344] 2/03/2018 - Buffalo 16 at Rochester 14 [9,425] 2/03/2018 - Saskatchewan 11 vs Vancouver 9 [14,387] 2/09/2018 - Buffalo 18 at New England 13 [5,357] 2/10/2018 - Buffalo 18 vs Georgia 9 [14,058] 2/10/2018 - Toronto 12 at Rochester 9 [5,439] 2/10/2018 - Calgary 13 vs Colorado 9 [11,167] 2/10/2018 - Saskatchewan 16 at Vancouver 9 [4,113] 2/11/2018 - Rochester 17 at Georgia 10 [3,181] 2/16/2018 - Calgary 20 vs Vancouver 12 [8.874] 2/17/2018 - Georgia 14 vs Toronto 13 (OT) [5,052] 2/17/2018 - Rochester 16 vs Saskatchewan 11 [6,188] 2/18/2018 - Colorado 19 at New England 11 [5,720] 2/24/2018 - Rochester 17 at Buffalo 10 [15,302] 2/24/2018 - Saskatchewan 10 vs Calgary 6 [15,075] 2/24/2018 - New England 12 at Vancouver 11 (OT) [3,073] 3/02/2018 - Colorado 11 at Georgia 10 [3,093] 3/03/2018 - Georgia 12 at Toronto 7 [10,679] 3/03/2018 - Saskatchewan 16 vs Vancouver 10 [14,057] 3/03/2018 - Colorado 8 vs Buffalo 7 [16,062] 3/10/2018 - Rochester 11 vs Georgia 10 (OT) [7,214] 3/10/2018 - Colorado 8 vs Calgary 7 [15,034] 3/11/2018 - New England 8 at Toronto 7 (OT) [10,259] 3/16/2018 - Saskatchewan 16 at Buffalo 10 [12,936] 3/16/2018 - Toronto 14 at New England 9 [5,832] 3/17/2018 - Calgary 14 vs Rochester 13 [15,070] 3/17/2018 - Colorado 13 at Vancouver 10 [3,013] 3/18/2018 - Georgia 14 vs Buffalo 10 [3,863] 3/23/2018 - Buffalo 20 at New England 7 [5,378]

3/24/2018 - Georgia 17 vs New England 12 [5,039] 3/24/2018 - Toronto 17 at Calgary 14 [12,097] 3/24/2018 - Vancouver 13 at Colorado 12 [15.541] 3/24/2018 - Rochester 13 at Saskatchewan 10 [14,811] 3/30/2018 - Colorado 11 at Toronto 7 [10,288] 3/31/2018 - Rochester 16 vs Colorado 14 [6,228] 3/31/2018 - Buffalo 14 vs New England 11 [13,709] 3/31/2018 - Calgary 13 at Vancouver 9 [3,363] 4/07/2018 - Saskatchewan 11 vs Colorado 8 [14,971] 4/08/2018 - New England 13 vs Calgary 12 (OT) [5,098] 4/08/2018 - Georgia 11 vs Toronto 10 [4,496] 4/13/2018 - Rochester 14 at Toronto 11 [11,463] 4/13/2018 - Saskatchewan 20 at Vancouver 10 [3.523] 4/14/2018 - New England 10 at Colorado 6 [15,303] 4/14/2018 - Calgary 16 vs Buffalo 9 [17,113] 4/14/2018 - Georgia 16 at Saskatchewan 10 [14,745] 4/21/2018 - New England 11 at Rochester 6 [8,143] 4/21/2018 - Toronto 16 at Buffalo 11 [16,630] 4/21/2018 - Calgary 26 at Vancouver 11 [3,653] 4/28/2018 - Georgia 11 vs Vancouver 10 [5,248] 4/28/2018 - Rochester 15 at Buffalo 13 [19,070] 4/28/2018 - Colorado 19 vs Toronto 15 [15,787] 4/28/2018 - Saskatchewan 11 vs Calgary 10 [14,671] 4/29/2018 - Georgia 16 at New England 11 [6,158] 5/04/2018* - Rochester 15 vs New England 11 [5.263] 5/05/2018* - Calgary 15 at Colorado 12 [13,884] 5/12/2018* - Rochester 9 at Georgia 8 [4,106] 5/13/2018* - Saskatchewan 15 vs Calgary 13 [11,568] 5/26/2018*\$ - Saskatchewan 16 vs Rochester 9 [11,842] 6/02/2018*\$ - Rochester 13 vs Saskatchewan 8 [9,174] 6/09/2018*\$ - Saskatchewan 15 vs Rochester 10 [13,645]

#### 2019 SEASON

12/15/2018 - Georgia 16 vs New England 12 [4,943] 12/15/2018 - Vancouver 14 at Calgary 13 (OT) [10,804] 12/15/2018 - Buffalo 17 at Philadelphia 15 [11,023] 12/21/2018 - Calgary 14 at Vancouver 8 [9,902] 12/21/2018 - Toronto 17 at Buffalo 12 [10,370] 12/22/2018 - San Diego 17 at Colorado 12 [13,407] 12/28/2018 - New England 12 vs Saskatchewan 11 [6,445] 12/28/2018 - Georgia 12 at Toronto 11 [10,123] 12/28/2018 - Buffalo 16 vs Vancouver 10 [12,005] 12/28/2018 - Calgary 9 vs San Diego 5 [12,696] 12/29/2018 - Rochester 13 vs Philadelphia 9 [8,144] 1/04/2019 - Toronto 11 vs Philadelphia 10 (OT) [8.299] 1/05/2019 - Georgia 10 vs Vancouver 8 [4,975] 1/05/2019 - Buffalo 13 vs Rochester 4 [12,480] 1/05/2019 - Saskatchewan 16 vs San Diego 12 [13,713] 1/06/2019 - Calgary 11 at Colorado 8 [11,378] 1/12/2019 - Georgia 13 at Philadelphia 11 [12,688] 1/12/2019 - Toronto 11 at Colorado 10 [11,678] 1/12/2019 - New England 16 at Calgary 10 [12,439] 1/12/2019 - Saskatchewan 14 at Vancouver 10 [8,217] 1/12/2019 - San Diego 12 vs Rochester 10 [11,323] 1/18/2019 - Toronto 14 vs Georgia 9 [7,118] 1/18/2019 - San Diego 15 vs Calgary 9 [7,283] 1/19/2019 - New England 13 vs Georgia 12 [4,393] 1/19/2019 - Buffalo 14 vs Philadelphia 10 [10,509] 1/19/2019 - Saskatchewan 12 vs Rochester 7 [13,590] 1/19/2019 - San Diego 11 at Vancouver 10 [6,051] 1/20/2019 - Colorado 12 vs Calgary 7 [11,101] 1/26/2019 - Toronto 13 at Philadelphia 12 [11,164] 1/26/2019 - Rochester 18 vs Buffalo 13 [8,337] 1/26/2019 - Vancouver 11 vs Colorado 10 (OT) [6,630] 1/27/2019 - Buffalo 15 at New England 5 [5,096] 1/27/2019 - Georgia 13 vs Saskatchewan 10 [3,775] 2/01/2019 - Philadelphia 15 vs Rochester 14 (OT) [10,210] 2/01/2019 - Toronto 16 vs Saskatchewan 13 [8.071] 2/01/2019 - Georgia 10 vs New England 8 [4,405] 2/02/2019 - Georgia 16 at Rochester 12 [7.478] 2/02/2019 - Buffalo 15 vs Colorado 12 [10,766] 2/02/2019 - Calgary 8 vs Vancouver 5 [10,817] 2/08/2019 - Vancouver 14 at San Diego 6 [8,706] 2/09/2019 - Colorado 12 at Philadelphia 10 [10,505] 2/09/2019 - New England 16 vs Rochester 13 [5,766] 2/09/2019 - Buffalo 19 at Georgia 9 [7,767] 2/09/2019 - Calgary 17 at Saskatchewan 12 [13,426] 2/15/2019 - Toronto 12 vs San Diego 11 [8,167] 2/16/2019 - Philadelphia 14 vs New England 10 [10.614] 2/16/2019 - Buffalo 12 vs Calgary 10 [13,085] 2/16/2019 - Colorado 10 vs Georgia 8 [12,958] 2/16/2019 - Saskatchewan 15 at Vancouver 13 [7,247] 2/17/2019 - New England 17 vs Philadelphia 11 [5,805] 2/22/2019 - Buffalo 16 at Rochester 9 [6,672] 2/22/2019 - Saskatchewan 9 vs Colorado 7 [12,462] 2/24/2019 - New England 13 vs Toronto 11 [5,691] 3/02/2019 - Saskatchewan 15 vs Calgary 9 [12,814] 3/02/2019 - San Diego 13 vs Vancouver 10 [9,117]

3/02/2019 - Georgia 15 vs Rochester 11 [8,410] 3/03/2019 - New England 17 vs Colorado 11 [4,954] 3/08/2019 - Buffalo 12 at Philadelphia 11 (OT) [10.805] 3/09/2019 - San Diego 13 at Colorado 10 [15,951] 3/09/2019 - Calgary 15 vs Toronto 9 [10,674] 3/09/2019 - Georgia 14 at Buffalo 9 [15,061] 3/15/2019 - Georgia 15 at Rochester 14 [5,428] 3/16/2019 - Toronto 15 vs Rochester 13 [12,873] 3/16/2019 - Colorado 11 at Calgary 9 [13,946] 3/16/2019 - Buffalo 12 at Saskatchewan 11 (OT) [13,291] 3/16/2019 - San Diego 13 vs Philadelphia 11 [7,606] 3/16/2019 - Vancouver 12 vs New England 9 [5,769] 3/22/2019 - Georgia 14 vs Toronto 5 [7.933] 3/22/2019 - Colorado 11 at Vancouver 7 [5,800] 3/22/2019 - San Diego 13 vs Saskatchewan 12 [6,163] 3/23/2019 - Philadelphia 13 vs New England 8 [11,988] 3/23/2019 - Buffalo 8 vs Toronto 6 [16,580] 3/23/2019 - Calgary 12 at Rochester 9 [5,394] 3/23/2019 - Colorado 14 vs Vancouver 4 [12,826] 3/30/2019 - Toronto 12 vs Philadelphia 11 [11,244] 3/30/2019 - San Diego 16 at Calgary 9 [10,854] 3/30/2019 - Saskatchewan 12 vs Vancouver 9 [13,970] 3/31/2019 - Rochester 13 at New England 8 [5,545] 4/05/2019 - Toronto 12 vs Buffalo 11 (OT) [9,565] 4/05/2019 - Georgia 17 vs San Diego 10 [9,344] 4/06/2019 - Calgary 18 at Philadelphia 13 [9,150] 4/06/2019 - New England 17 vs San Diego 14 [6,046] 4/06/2019 - Rochester 12 vs Toronto 10 [4,977] 4/06/2019 - Saskatchewan 9 at Colorado 7 [12,841] 4/12/2019 - Toronto 13 vs New England 12 [9,829] 4/12/2019 - Rochester 10 at Colorado 9 (OT) [13,202] 4/12/2019 - Saskatchewan 14 at San Diego 8 [6,245] 4/12/2019 - Calgary 14 vs Georgia 13 [11,826] 4/13/2019 - Saskatchewan 16 vs Philadelphia 11 [14,005] 4/14/2019 - Vancouver 19 vs Philadelphia 12 [5,200] 4/19/2019 - San Diego 12 vs Colorado 7 [5,121] 4/20/2019 - Philadelphia 19 at Georgia 14 [8,735] 4/20/2019 - Rochester 18 vs Vancouver 6 [5.376] 4/20/2019 - Buffalo 12 vs New England 6 [16,559] 4/20/2019 - Calgary 18 vs Saskatchewan 8 [19,289] 4/26/2019 - Toronto 15 at Vancouver 9 [6,685] 4/27/2019 - New England 14 at Rochester 12 [6,158] 4/27/2019 - Saskatchewan 13 vs Colorado 8 [13,860] 4/27/2019 - Buffalo 18 at San Diego 7 [8,357] 5/03/2019* - Colorado 11 at Saskatchewan 10 (OT) [11,658] 5/04/2019* - Buffalo 13 vs New England 6 [11,776] 5/06/2019* - Toronto 16 at Georgia 14 [8,862] 5/06/2019* - Calgary 12 at San Diego 11 [5,005] 5/10/2019* - Calgary 8 vs Colorado 4 [8,900] 5/11/2019* - Buffalo 12 vs Toronto 8 [11,635] 5/18/2019*\$ - Calgary 10 at Buffalo 7 [15,747]

5/25/2019*\$ - Calgary 14 vs Buffalo 13 (OT) [17,038]

# **NATIONAL LACROSSE LEAGUE** 2019-20 REGULAR SEASON SCHEDULE

	GAME	WEEK	DATE	DAY	AWAY	HOME	EASTERN	GAME	WEEK	DATE	DAY	AWAY	HOME	EASTERN
	1	1	11/29/19	Fri	Saskatchewan	Colorado	9:30PM	46	11	2/7/20	Fri	Buffalo	Vancouver	10:00PM
	2	1	11/29/19	Fri	Calgary	Vancouver	10:00PM	47	11	2/8/20	Sat	Colorado	Saskatchewan	8:30PM
	3	1	11/30/19	Sat	Georgia	Rochester	7:00PM	48	11	2/8/20	Sat	New York	Calgary	9:30PM
	4	2	12/7/19	Sat	New York	Halifax	6:00PM	49	11	2/9/20	Sun	Buffalo	Toronto	3:00PM
	5	2	12/7/19	Sat	New England	Toronto	7:00PM	50	11	2/9/20	Sun	Vancouver	Rochester	3:00PM
	6	2	12/7/19	Sat	San Diego	Buffalo	7:00PM	51	12	2/15/20	Sat	San Diego	Colorado	9:30PM
	7	3	12/14/19	Sat	Philadelphia	Georgia	7:00PM	52	12	2/15/20	Sat	Saskatchewan	Halifax	6:00PM
	8	3	12/14/19	Sat	New England	Saskatchewan	8:30PM	53	12	2/15/20	Sat	Vancouver	Toronto	7:00PM
1	9	3	12/14/19	Sat	New York	Vancouver	10:00PM	54	12	2/15/20	Sat	New York	Georgia	7:00PM
	10	3	12/14/19	Sat	Toronto	San Diego	10:00PM	55	12	2/15/20	Sat	Philadelphia	Buffalo	7:00PM
	11	4	12/21/19	Sat	Rochester	Halifax	6:00PM	56	12	2/16/20	Sun	Philadelphia	New England	5:00PM
	12	4	12/21/19	Sat	Colorado	Calgary	9:30PM	57	13	2/21/20	Fri	Toronto	Halifax	6:00PM
	13	5	12/27/19	Fri	New York	New England	7:30PM	58	13	2/22/20	Sat	Saskatchewan	Philadelphia	7:00PM
	14	5	12/27/19	Fri	Calgary	San Diego	10:00PM	59	13	2/22/20	Sat	Rochester	New England	7:00PM
	15	5	12/28/19	Sat	Toronto	Rochester	7:00PM	112	13	2/22/20	Sat	Vancouver	San Diego	4:00PM
	16	5	12/28/19	Sat	Colorado	Georgia	7:00PM	60	13	2/22/20	Sat	Calgary	Georgia	7:00PM
	17	5	12/28/19	Sat	Halifax	Buffalo	7:00PM	61	14	2/28/20	Fri	New England	New York	7:30PM
	18	5	12/28/19	Sat	Saskatchewan	New York	7:30PM	62	14	2/29/20	Sat	New York	Rochester	7:00PM
	19	5	12/28/19	Sat	Philadelphia	Calgary	9:30PM	63	14	2/29/20	Sat	Toronto	Saskatchewan	8:30PM
1	20	5	12/29/19	Sun	San Diego	Vancouver	4:00PM	64	14	2/29/20	Sat	Halifax	Buffalo	7:00PM
	21	6	1/4/20	Sat	Philadelphia	New York	7:30PM	65	14	2/29/20	Sat	Philadelphia	Colorado	9:30PM
	22	6	1/4/20	Sat	Vancouver	Colorado	9:30PM	66	14	2/29/20	Sat	San Diego	Calgary	9:30PM
	23	7	1/10/20	Fri	Vancouver	Philadelphia	7:00PM	67	14	2/29/20	Sat	Georgia	Vancouver	10:00PM
	24	7	1/11/20	Sat	Colorado	Halifax	6:00PM	68	14	3/1/20	Sun	Halifax	New England	5:00PM
	25	7	1/11/20	Sat	Rochester	Toronto	7:00PM	69	15	3/7/20	Sat	New England	Philadelphia	1:00PM
	26	7	1/11/20	Sat	Buffalo	Georgia	7:00PM	70	15	3/7/20	Sat	Georgia	New York	7:30PM
	27	7	1/12/20	Sun	Saskatchewan	San Diego	4:00PM	71	15	3/7/20	Sat	Vancouver	Saskatchewan	8:00PM
	28	8	1/17/20	Fri	Colorado	Vancouver	10:00PM	72	15	3/7/20	Sat	Rochester	San Diego	10:30PM
	29	8	1/18/20	Sat	San Diego	Halifax	6:00PM	73	15	3/8/20	Sun	Buffalo	Halifax	3:00PM
;	30	8	1/18/20	Sat	Calgary	Rochester	7:00PM	74	15	3/8/20	Sun	Calgary	Toronto	3:00PM
;	31	8	1/18/20	Sat	Philadelphia	New England	7:00PM	75	15	3/8/20	Sun	Philadelphia	Georgia	4:00PM
	32	8	1/18/20	Sat	Toronto	Buffalo	7:00PM	76	15	3/8/20	Sun	Rochester	Colorado	7:00PM
;	33	8	1/18/20	Sat	Georgia	New York	7:30PM	77	16	3/13/20	Fri	Buffalo	Toronto	7:30PM
	34	8	1/18/20	Sat	Colorado	Saskatchewan	8:30PM	78	16	3/13/20	Fri	Saskatchewan	Calgary	9:30PM
	35	8	1/19/20	Sun	Rochester	Philadelphia	7:00PM	79	16	3/13/20	Fri	San Diego	Vancouver	10:00PM
:	36	9	1/24/20	Fri	New York	Philadelphia	7:00PM	80	16	3/14/20	Sat	Halifax	Rochester	7:00PM
	37	9	1/25/20	Sat	San Diego	New York	7:30PM	81	16	3/14/20	Sat	New England	Buffalo	7:00PM
	38	9	1/25/20	Sat	Buffalo	Colorado	9:30PM	82	16	3/15/20	Sun	Calgary	New England	3:00PM
	39	9	1/25/20	Sat	Halifax	Calgary	9:30PM	83	16	3/15/20	Sun	New York	Philadelphia	7:00PM
	40	9	1/26/20	Sun	Georgia	New England	1:00PM	84	17	3/20/20	Fri	Calgary	Colorado	9:30PM
	41	10	1/31/20	Fri	Halifax	Toronto	7:00PM	85	17	3/20/20	Fri	New England	San Diego	10:00PM
	42	10	1/31/20	Fri	Georgia	Philadelphia	7:00PM	86	17	3/20/20	Fri	Georgia	Saskatchewan	10:00PM
	43	10	1/31/20	Fri	Rochester	Buffalo	7:30PM							
	44	10	2/1/20	Sat	Vancouver	New England	7:00PM							
	45	10	2/1/20	Sat	Colorado	San Diego	10:00PM							

# **NATIONAL LACROSSE LEAGUE** 2019-20 REGULAR SEASON SCHEDULE

GAME	WEEK	DATE	DAY	AWAY	HOME	EASTERN
87	18	3/27/20	Fri	Colorado	Toronto	7:30PM
88	18	3/27/20	Fri	New England	Georgia	7:30PM
89	18	3/28/20	Sat	San Diego	Philadelphia	7:00PM
90	18	3/28/20	Sat	Halifax	Rochester	7:00PM
91	18	3/28/20	Sat	Saskatchewan	Buffalo	7:00PM
92	18	3/28/20	Sat	Colorado	New York	7:30PM
93	18	3/28/20	Sat	Vancouver	Calgary	9:30PM
94	19	4/3/20	Fri	Buffalo	Calgary	9:30PM
95	19	4/3/20	Fri	Halifax	Vancouver	10:00PM
96	19	4/4/20	Sat	Toronto	Philadelphia	7:00PM
97	19	4/4/20	Sat	New England	Colorado	9:30PM
98	19	4/4/20	Sat	Rochester	Saskatchewan	9:30PM
99	19	4/4/20	Sat	Georgia	San Diego	10:00PM
100	19	4/5/20	Sun	Toronto	New York	3:00PM
101	20	4/11/20	Sat	New England	New York	7:30PM
102	20	4/11/20	Sat	Buffalo	Rochester	7:00PM
103	20	4/11/20	Sat	Toronto	Georgia	7:00PM
104	20	4/11/20	Sat	San Diego	Saskatchewan	9:30PM
105	21	4/17/20	Fri	Rochester	Toronto	7:30PM
106	21	4/17/20	Fri	Vancouver	Colorado	9:30PM
107	21	4/17/20	Fri	Saskatchewan	Calgary	9:30PM
108	21	4/18/20	Sat	Philadelphia	Halifax	12:00PM
109	21	4/18/20	Sat	Georgia	New England	7:00PM
110	21	4/18/20	Sat	New York	Buffalo	7:00PM
111	21	4/18/20	Sat	Calgary	Saskatchewan	9:30PM
113	21	4/19/20	Sun	Halifax	Georgia	5:00PM
114	22	4/24/20	Fri	Saskatchewan	Vancouver	10:00PM
115	22	4/25/20	Sat	Toronto	Halifax	6:00PM
116	22	4/25/20	Sat	Buffalo	Rochester	7:00PM
117	22	4/25/20	Sat	Calgary	San Diego	10:00PM