

NATIONAL LACROSSE LEAGUE

2016-17 MEDIA GUIDE

ØNLL.COM **f y** ⊙ @NLL ♣ THENLL





TABLE OF CONTENTS

INTRODUCTION		Rochester Knighthawks	59-68
Table of Contents	1	Team Information	59
Introduction to the NLL		2016 Regular Season Statistics	
2017 Division and Playoff Formats		Regular Season and Playoff Career Records	
Staff Directory		Single-Season Records	
Lacrosse Talk		All-Time Records vs. Opponents	
Playoff Tiebreakers		All-Time Draft History	
,		Coaching History	
TEAM INFORMATION		All-Time Results	
Buffalo Bandits	7-17	Saskatchewan Rush	
Team Information	7	Team Information	69
2016 Regular Season Statistics	8	2016 Regular Season Statistics	
2016 Playoff Statistics	9	2016 Playoff Statistics	
Regular Season and Playoff Career Records		Regular Season and Playoff Career Records	
Single-Season Records	11	Single-Season Records	
All-Time Records vs. Opponents		All-Time Records vs. Opponents	
All-Time Draft History	13-14	All-Time Draft History	
Coaching History	14	Coaching History	
All-Time Results		All-Time Results	
Calgary Roughnecks		Toronto Rock	
Team Information	18	Team Information	
2016 Regular Season Statistics		2016 Regular Season Statistics	
2016 Playoff Statistics		Regular Season and Playoff Career Records	
Regular Season and Playoff Career Records		Single-Season Records	
Single-Season Records		All-Time Records vs. Opponents	
All-Time Records vs. Opponents		All-Time Draft History	
All-Time Draft History		Coaching History	
Coaching History		All-Time Results	
All-Time Results		Vancouver Stealth	
Colorado Mammoth			
Team Information		Team Information	
2016 Regular Season Statistics		2016 Regular Season Statistics	
2016 Playoff Statistics		Regular Season and Playoff Career Records	
Regular Season and Playoff Career Records		Single-Season Records	
Single-Season Records		All Time Records vs. Opponents	
All-Time Records vs. Opponents		All-Time Draft History	
All-Time Draft History		Coaching History	
Coaching History		All-Time Results	94-95
All-Time Results		HISTORY AND RECORDS	
Georgia Swarm		Pro Indoor Lacrosse Timeline	96-108
Team Information		League Award Winners and Honors	
2016 Regular Season Statistics		League All-Pros	
2016 Playoff Statistics		All-Rookie Teams	
Regular Season and Career Records		Regular Season and Playoff Career Records	
Single-Season Records		Single-Season Records	
All-Time Records vs. Opponents		Single-Season Rookie Records	
Coaching History		Single-Game Individual and Team Records	
All-Time Draft History		Miscellaneous Single-Game Records	
All-Time Results		All-Time Regular Season Coaching Records	
New England Black Wolves		All-Time Playoff Coaching Records	
Team Information		Yearly Leaders	
2016 Deguler Coscon Statistics	40	Championship Game History	
2016 Regular Season Statistics		Championship Game Records	
2016 Playoff Statistics Regular Season and Playoff Career Records	50	All-Star Game History	
,		Year-by-Year Standings	
Single-Season Records		All-Time Game Results	
All Time Records vs. Opponents		First Round Draft History	
All-Time Draft History	54-55	1 11 of Round Dian instoly	147-131
Coaching History		2017 NLL Schedule	

2017 NLL MEDIA GUIDE AND RECORD BOOK

The 2017 National Lacrosse League Media Guide and Record Book is a production of the National Lacrosse League. The guide was designed by Eric Rhew. Data was provided by Rob Benson, NLL Director of Statistics. Editorial assistance provided by Stephanie McGinley. Photos provided by Graig Abel, Jack Dempsey, Garrett James, Dale MacMillan, Khoi Ton, Micheline Veluvolu, Candice Ward and Bill Wippert.

INTRODUCTION TO THE NLL

The National Lacrosse League Media Guide and Record Book profiles the league's history and sets the scene for the 2017 NLL season, marking the 31st year of professional indoor lacrosse. The league played its inaugural game in January 1987, in what was first-known as the Eagle Pro Box Lacrosse League. In 1988, the name was changed to the Major Indoor Lacrosse League (MILL). The MILL became the National Lacrosse League (NLL) following the 1997 season. All of the statistics and records in this book encompass all 30 seasons of the league's existence. Therefore, a League Record is one that covers all three names and the league's entire 31-year history. A complete timeline of the major events in league history can be found in this book.

The National Lacrosse League plays indoor lacrosse. The game is a hybrid, combining parts of box lacrosse (played inside the confines of an ice hockey rink on a turf surface or concrete surface, more prevalent in Canada) with field lacrosse (played on an outdoor field, either on grass or turf, more prevalent in the United States). Indoor lacrosse was designed to combine the most exciting elements of box and field lacrosse. The game is played inside the confines of an ice hockey rink, with glass and rink boards intact. The playing surface is artificial turf, which is placed directly over the arena's ice surface. Each team plays with five runners and a goaltender. The combination of the confined playing area and the physical play leads many fans to describe indoor lacrosse as "like hockey, on foot, with more scoring."

A combined 23 goals are scored in the average NLL game. Indoor lacrosse is similar to basketball in terms of its frequent scoring, use of a shot clock (30 seconds), and use of the over-and-back rule. When teams are on offense, they often spread the floor and pass the ball around in a manner similar to that of basketball.

The NLL game is also played in four quarters, each 15 minutes in length. Games that are tied at the end of regulation are decided in overtime, where the first team to score wins the game. There are no tie games and there are no points or credit awarded for an "overtime loss" in the NLL. The standings and team records are strictly Wins-Losses.

Each team plays an 18-game regular season schedule. The NLL schedule is structured in a similar fashion to that of the National Football League. All games are played on the weekends. The weekends of the schedule are numbered. Opening weekend of the season is Week #1.

As the League has grown, so has the schedule. Here is a look at schedule growth in recent League history:

1996: 10-game schedule 2002: 1997: 12-game schedule 2014: 2001: 14-game schedule

2002: 16-game schedule 2014: 18-game schedule



2017 DIVISIONS AND PLAYOFF STRUCTURE

A total of six NLL teams, the top three clubs in each division's standings, will qualify for the playoffs. The two regular season division champions will earn a first-round bye as top seeds. The second seed will host the third seed in their respective division for the single-game elimination Division Semifinal in the first round.

The first two rounds of the playoffs shall remain under the same format as last year with single elimination for both first-round Division Semifinal games along with a two-game series for the Division Finals. The top seed from each division plays the winner of the Division Semifinal game between the second and third seeds, with the lower-seeded team hosting the first game and the higher seed hosting the second game of the series. As adopted for 2014, a 10-minute tiebreaker game will be played immediately following Game 2 of the Division Finals should the series be tied 1-1.

For the second straight year, the Champion's Cup Finals expand to a full best-of-three series with the higher-seeded team hosting Game 1 and Game 3 (if necessary).

The league's divisions remained intact from last season with the Buffalo Bandits, Georgia Swarm, New England Black Wolves, Rochester Knighthawks and Toronto Rock in the five-team East Division. The four-team West Division is comprised of the Calgary Roughnecks, Colorado Mammoth, Saskatchewan Rush and Vancouver Stealth.

COMMISSIONER NICK SAKIEWICZ

Nick Sakiewicz (Suh-KEV-itch) was appointed Commissioner of the National Lacrosse League in January 2016. Sakiewicz brings over two decades of experience to the NLL after helping launch Major League Soccer, managing two inaugural MLS teams, building two stadiums, launching an expansion team and raising over half a billion dollars in investment capital, stadium funding, sponsorship and ticket sales.



NATIONAL LACROSSE LEAGUE STAFF DIRECTORY

1100 East Hector Street, Suite 415 • Conshohocken, PA 19428

Commissioner	Nick Sakiewicz
Chief Operating Officer	Dave Rowan
Chief Revenue Office	Kevin Morgan
Chief Marketing Officer	Ashley Dabb
Vice President of Lacrosse Operations	Brian Lemon
Vice President of Business Operations	Justin Rubino
Director of Statistics	Rob Benson
Digital Communications Manager	Stephanie McGinley
Lead Reporter	Mia Gordon
Lead Reporter	Tyson Geick
Digital Communications Coordinator	Wesley Uhler

BOX LAX 101

Assist - Awarded to the player or players (maximum of two) who touched the ball prior to the goal, provided no defender plays or possesses the ball in between.

Body Check - Slowing or stopping an opponent in possession of the ball. The check must be above the waist and below the shoulders.

Breakaway - One-on-one scoring opportunity with the offensive player and the goaltender.

Cradling (the ball) - The back and forward motion of the stick with the ball in the pocket. The cradling keeps the ball inside the pocket, making it difficult for the defender to dislodge or take it away.

Crease - Nine-foot diameter area which surrounds the goals at each end of the playing surface. A goal is disallowed if a player scores while standing inside this area or steps on the line that defines the crease.

Cross Check - Using the shaft of the stick between his hands, the defensive player tries to push on the opponent's arm forcing a poor pass or shot.

Face-Off - The action when the ball is placed in the center circle and two opposing players face each other in a scrum of possession. A Face-Off takes place to start the game, each quarter of play, and begin play after a goal is scored.

Goal - Awarded to the last player on the scoring club to touch the ball prior to the ball entering the net.

Hidden Ball Play - A player without the ball starts to cradle his stick drawing the attention of the defense while another teammate candidly passes the ball or shoots on net.

Loose Ball - There is no possession and the ball is bouncing, rolling or rebound off the boards or goaltender. Loose balls are also sometimes referred to as ground balls.

Major Penalty - Five minutes in length. Penalty time expires on the scoring of three goals, but penalized player must remain in penalty box for full five minutes.

Man Down - A team is considered this, or short-handed, when they must send out a four- or three-man unit as a result of having one or two of their players in the penalty box.

Minor Penalty - Two minutes in length. Penalty expires upon the scoring of a goal; penalized player returns to floor.

Offensive Screen - Legal action by an attacking player to impede the defensive coverage of a defender on an attacking player "without" possession of the ball.

Outlet Pass - The first pass from the goaltender that begins the transition from defense to offense.

Penalty Box - Off-field area, near midfield, where players serve penalty time

Pick - Legal interference by an offensive player from a set position on a defensive player who is playing defense on the ball carrier. If two players execute the pick, it is referred to as a double pick.

Power Play - When a team has a(n extra) man advantage because of a penalty situation against the opposing team. Power plays can take the form of five-on-four, five-on-three, or four-on-three. Following are some examples of what is and is not considered a power-play goal:

- If a club has an advantage on a minor penalty starting at 2:02 of the quarter and it scores at 4:02, the goal is not a power-play goal.
- If a club scores on a delayed penalty, the goal is not a power-play goal.
- If a club has an advantage due to a five-minute major penalty, that club is always credited with having one more advantage than the number of power-play goals it scores during that advantage; because the penalty does not expire, a new advantage begins after such a power-play goal. For example, if Team A scores one goal during a major penalty, it is credited with two advantages.
- If a club is on a power play for any length of time, it is considered to have had an advantage.
- A double minor constitutes two opportunities.

Screen Shot - A shot on goal that is difficult for the goaltender to see because of the high amount of player traffic in front of the crease area.

Short-Handed Goal - Scored by a club while it is at a manpower disadvantage due to a penalty.

Shot On Goal - If a player shoots the ball with the intention of scoring and the goaltender stopped it, the shot is recorded as a shot "on goal". Shots which hit either of the goal posts or the crossbar are also credited as a shot on goal.

Technical Penalty - Result in loss of possession of the ball. Minor violation; no time penalty.

Tenths Of A Second - If a penalty or goal occurs in the last minute of a quarter, the time is rounded off to the previous second (i.e. - if a penalty is called with 14.6 seconds left in the quarter, the time is indicated as 14:45, and not 14:46.



PLAYOFF TIEBREAKERS

The National Lacrosse League has announced tiebreaker scenarios to be used to determine order of finish in the standings and seedings coinciding with the playoff format for the 2017 NLL season.

Example A-1 (Divisional Seeding - 2 Team Tie):

'Team A' and 'Team B', both within the same division, each finish with identical 9-9 records. To determine the order of finish, Tiebreaker A, head-to-head winning percentage, is first applied. Their head to head results are as follows:

'Team A' 1-2 vs 'Team B' (.333) 'Team B' 2-1 vs 'Team A' (.667)

Tiebreaker A resolves the tie. 'Team B' has the superior winning percentage, they finish ahead of 'Team A'

The order of finish in this scenario is as follows:

- 1. Team B
- 2. Team A

Example A-2: Divisional Seeding - 2 Team Tie, Identical Head to Head Win %:

'Team A' and 'Team B', both within the same division, each finish with identical 9-9 records. To determine the order of finish, Tiebreaker A, head-to-head winning percentage, is first applied. Their head to head results are as follows:

'Team A' 2-2 vs 'Team B' (.500) 'Team B' 2-2 vs 'Team A' (.500)

As Tiebreaker A cannot resolve the tie, Tiebreaker B, Division winning percentage, is applied to determine the order of finish. The following is the divisional results of each team:

'Team A' 7-5 against divisional opponents (.583) 'Team B' 6-6 against divisional opponents (.500)

Tiebreaker B resolves the tie. As a result, 'Team A' would win the divisional tiebreaker, and would finish first between the two teams.

The order of finish in this scenario is as follows:

- 1. Team A
- 2. Team B

Example A-3 (Divisional Seeding – 2 Team Tie, Identical Head to Head Winning Percentage, Identical Division Winning Percentage):

Team A' and 'Team B', both within the same division, each finish with identical 9-9 records. To determine the order of finish, Tiebreaker A, head-to-head winning percentage, is first applied. Their head to head results are as follows:

'Team A' 2-2 vs 'Team B' (.500) 'Team B' 2-2 vs 'Team A' (.500)

As Tiebreaker A cannot resolve the tie, Tiebreaker B, Division winning percentage, is applied to determine the order of finish. The following is the divisional results of each team:

'Team A' 6-6 against divisional opponents (.500) 'Team B' 6-6 against divisional opponents (.500)

As Tiebreaker B cannot resolve the tie, Tiebreaker C, Head to Head goal differential, is applied to determine the order of finish. The following is the Head to Head goal differential between the teams:

'Team A' +4 goal differential vs. 'Team B' (combined scores = 63-59)
'Team B' -4 goal differential vs. 'Team A' (combined scores = 59-63)

Tiebreaker C resolves the tie. As a result, 'Team A' would win the head to head goal differential tiebreaker, and would finish first between the two teams.

The order of finish in this scenario is as follows:

- 1. Team A
- 2. Team B

Example B-1 (Divisional Seeding – 3+ Team Tie):

'Team A', 'Team B', and 'Team C', who are all in the same division, each finish with identical 9-9 records. To determine the order of finish, Tiebreaker A, head-to-head winning percentage, is first applied.

'Team A' 1-2 vs 'Team B' 3-0 vs 'Team C' (.667) 'Team B' 2-1 vs 'Team A' 1-2 vs 'Team C' (.500) 'Team C' 0-3 vs 'Team A' 2-1 vs 'Team B' (.333)

Tiebreaker A resolves the three-team tie.

In this scenario, the order of finish between the three teams is as follows:

- 1. Team A
- 2. Team B
- 3. Team C

Example B-2 (Divisional Seeding – 3+ Team Tie, One Team with Superior Head to Head Win %):

'Team A', 'Team B', and 'Team C', who are all in the same division, each finish with identical 9-9 records. To determine the order of finish, Tiebreaker A, head-to-head winning percentage, is first applied.

'Team A' 3-0 vs 'Team B' 3-0 vs 'Team C' (1.000) 'Team B' 0-3 vs 'Team A' 2-2 vs 'Team C' (.286) 'Team C' 0-3 vs 'Team A' 2-2 vs 'Team B' (.286)

As a result of Tiebreaker A, Team A finishes first in the order of finish between the three teams. 'Team B' and 'Team C' now revert back to Tiebreaker A to determine their order of finish. Since both teams finished with a head to head winning percentage of .500, Tiebreaker B, Division winning percentage, is applied to determine their order of finish.

'Team B' 6-6 against divisional opponents (.500) 'Team C' 4-10 against divisional opponents (.286)

Team B wins tiebreaker B, and thus finishes ahead of Team C in the order of finish.

In this scenario, the order of finish between the three teams is as follows:

- 1. Team A
- 2. Team B
- 3. Team C

Example B-3 (Divisional Seeding – 3+ Team Tie, Two Teams with Identical Superior Head to Head Win %):

'Team A', 'Team B', and 'Team C', who are all in the same division, each finish with identical 9-9 records. To determine the order of finish, Tiebreaker A, head-to-head winning percentage, is first applied.

'Team A' 1-2 vs 'Team B' 3-0 vs 'Team C' (.667) 'Team B' 2-1 vs 'Team A' 2-1 vs 'Team C' (.667) 'Team C' 0-3 vs 'Team A' 1-2 vs 'Team B' (.167)

As a result of Tiebreaker A, Team C finishes last in the order of finish between the three teams. 'Team A' and 'Team B' now revert back to Tiebreaker A to determine their order of finish.

'Team A' 1-2 vs 'Team B' (.333) 'Team B' 2-1 vs 'Team A' (.667)

Since 'Team B' has the superior winning percentage in head-to-head games with 'Team A', 'Team B' finishes above 'Team A' in the order of finish.

In this scenario, the order of finish between the three teams is as follows:

- 1. Team B
- 2. Team A
- 3. Team C

PLAYOFF TIEBREAKERS

Example B-4 (Divisional Seeding – 3+ Team Tie, All Teams with Identical Head to Head Win Percentage):

'Team A', 'Team B', and 'Team C', who are all in the same division, each finish with identical 9-9 records. To determine the order of finish, Tiebreaker A, head-to-head winning percentage, is first applied. Each team has a head-to-head record of 3-3 (.500 winning percentage) against each other as follows:

 "Team A'
 1-2 vs "Team B'
 2-1 vs "Team C' (.500)

 "Team B'
 2-1 vs "Team A'
 1-2 vs "Team C' (.500)

 "Team C'
 1-2 vs "Team A'
 2-1 vs "Team B' (.500)

As Tiebreaker A cannot resolve the tie, Tiebreaker B, Division winning percentage, is applied to determine the order of finish. The following is the divisional winning percentage of each team:

'Team A'
 'Team B'
 'Team B'
 'Team C'
 'Team C'<

As a result, 'Team C' places third in the final order of finish between the teams.

'Team A' and 'Team B' would then revert back to the first step of the divisional tiebreakers, Tiebreaker A, which is head-to-head winning percentage.

'Team A' 1-2 vs 'Team B' (.333) 'Team B' 2-1 vs 'Team A' (.667)

As a result, 'Team B' wins the tiebreaker and finishes first in the order of finish.

In this scenario, the order of finish between the three teams is as follows:

- 1. Team B
- 2. Team A
- 3. Team C

Example C-1 (Overall Seeding - 2 Team Tie):

'Team A' and 'Team B', in different divisions, each finish with identical 9-9 records. To determine the order of finish, Tiebreaker A, head-to-head winning percentage, is first applied. Their head to head results are as follows:

"Team A' 1-2 vs 'Team B' (.333) "Team B' 2-1 vs 'Team A' (.667)

Tiebreaker A resolves the tie. Since 'Team B' has the superior winning percentage, they finish ahead of 'Team A'.

The order of finish in this scenario is as follows:

- 1. Team B
- 2. Team A

Example C-2 (Divisional Seeding – 2 Team Tie, Identical Head to Head Win Percentage):

'Team A' and 'Team B', in different divisions, each finish with identical 9-9 records. To determine the order of finish, Tiebreaker A, head-to-head winning percentage, is first applied. Their head to head results are as follows:

'Team A' 2-2 vs 'Team B' (.500) 'Team B' 2-2 vs 'Team A' (.500)

As Tiebreaker A cannot resolve the tie, Tiebreaker B, winning percentage against common opponents played an equal number of times, is applied to determine the order of finish. The following is the teams' records against opponents played an equal number of times:

'Team A' 1-1 vs 'Team C' 0-1 vs 'Team D' (.333) 'Team B' 1-1 vs 'Team C' 1-0 vs 'Team D' (.667)

Tiebreaker B resolves the tie. As a result, 'Team B' would win the overall tiebreaker, and would finish first between the two teams.

The order of finish in this scenario is as follows:

- 1. Team B
- 2. Team A

Example C-3a (Overall Seeding, Three Teams):

'Team A', 'Team B', and 'Team C' all finish the regular season with identical 10-8 records. 'Team A' and 'Team B' are in the East Division, while 'Team C' is in the West Division. Divisional tiebreakers are first applied wherever possible. Tiebreaker A, head-to-head winning percentage, is first applied:

'Team A' 2-0 vs 'Team B' (1.000) 'Team B' 0-2 vs 'Team A' (.000)

As 'Team C' does not have the same record as any other team in their division, they are not included in this step. As a result, 'Team A' and 'Team C' are each the top seeded tied clubs in their respective divisions. Overall tiebreakers are then applied between 'Team A' and 'Team C'. Tiebreaker A, head-to-head winning percentage, is first applied:

'Team A' 0-1 vs 'Team C' (.000) 'Team C' 1-0 vs 'Team A' (1.000)

'Team C' would win the three-way tiebreaker and would finish first in the order of finish.

In this scenario, the order of finish between the three teams is as follows:

- 1. Team C
- 2. Team A
- 3. Team B



PLAYOFF TIEBREAKERS

Example C-3b (Overall Seeding, Three Teams):

'Team A', 'Team B', and 'Team C' all finish the regular season with identical 10-8 records. 'Team A' and 'Team B' are in the East Division, while 'Team C' is in the West Division. Divisional tiebreakers are first applied wherever possible. Tiebreaker A, head-to-head winning percentage, is first applied:

'Team A' 2-0 vs 'Team B' (1.000) 'Team B' 0-2 vs 'Team A' (.000)

As 'Team C' does not have the same record as any other team in their division, they are not included in this step. As a result, 'Team A' and 'Team C' are each the top seeded tied clubs in their respective divisions. Overall tiebreakers are then applied between 'Team A' and 'Team C'. Tiebreaker A, head-to-head winning percentage, is first applied:

'Team A' 1-0 vs 'Team C' (1.000) 'Team C' 0-1 vs 'Team A' (.000)

'Team A' would win the three-way tiebreaker and would be seeded first in the order of finish. Overall tiebreakers are then re-applied between 'Team C' and 'Team B' to determine which team will be seeded second of the three tied clubs.

'Team B' 0-1 vs 'Team C' (.000) 'Team C' 1-0 vs 'Team B' (1.000)

'Team C' would be seeded above 'Team B'.

In this scenario, the order of finish between the three teams is as follows:

1. Team A

2. Team C

3. Team B

Example C-4 (Overall seeding, 4+ Teams):

'Team A', 'Team B', 'Team C' and 'Team D' all finish the regular season with identical 10-8 records. 'Team A' and 'Team B' are in the East Division, while 'Team C' and 'Team D' are in the West Division. Divisional tiebreakers are first applied wherever possible. Tiebreaker A, head-to-head winning percentage, is first applied:

'Team A' 2-0 vs 'Team B' (1.000) 'Team B' 0-2 vs 'Team A' (.000) 'Team C' 2-0 vs 'Team D' (1.000) 'Team D' 0-2 vs 'Team C' (.000) As a result, 'Team A' and 'Team C' are each the top seeded tied clubs in their respective divisions. Overall tiebreakers are then applied between 'Team A' and 'Team C'. Tiebreaker A, head-to-head winning percentage, is first applied:

'Team A' 0-1 vs 'Team C' (.000) 'Team C' 1-0 vs 'Team A' (1.000)

'Team C' would be seeded first in the order of finish between the four teams.

Overall tiebreakers are then re-applied between 'Team A' and 'Team D' to determine which team will be seeded second in the order of finish between the four tied clubs. Tiebreaker A, head-to-head winning percentage, is first applied:

'Team A' 0-1 vs 'Team D' (.000) 'Team D' 1-0 vs 'Team A' (1.000)

As a result, 'Team D' would be seeded second in the order of finish between the four teams.

Divisional Tiebreaker A would be the applied to 'Team A' and 'Team B' to determine their place in the order of finish. Tiebreaker A, head-to-head winning percentage, is as follows:

'Team A' 2-0 vs 'Team B' (1.000) 'Team B' 0-2 vs 'Team A' (.000)

'Team A' would finish above 'Team B' in the order of finish.

In this scenario, the order of finish between the three teams is as follows:

1. Team C

2. Team D

3. Team A

4. Team B



TEAM INFORMATION



STEVE DIETRICHGeneral Manager



TROY CORDINGLEYHead Coach



MATT BIRTMedia Relations

Owner:	Terrence M. Pegula
Governor & Legal Counsel:	Dave Zygaj
Director of Operations & Alternate Gove	ernor: Scott Loffler
Head Coach:	Troy Cordingley
	Steve Dietrich
-	Rich Kilgour, John Tavares
Scouts:	Rob Buchan, Rusty Kruger, Dave Pym, Shawn Williams
Media Relations Assistant:	Matt Birt
Phone:	
E-Mail:	matt.birt@sabres.com
Athletic Trainer:	Greg DeLuke
Equipment Manager:	Ted Cordingley
Broadcast Partners:	FOX Sports GO, Watch ESPN
TEAM INFORMATION	
Home Arena/Seating Capacity	Key Bank Center/19,070



2017 SCHEDULE

Date	Time	Away	Home
30-Dec	7:30 PM	Colorado	Buffalo
14-Jan	7:30 PM	Georgia	Buffalo
21-Jan	7:30 PM	Vancouver	Buffalo
28-Jan	7:00 PM	Buffalo	New England
3-Feb	7:30 PM	Buffalo	Toronto
17-Feb	7:30 PM	New England	Buffalo
19-Feb	1:00 PM	Buffalo	New England
25-Feb	7:30 PM	Toronto	Buffalo
3-Mar	7:00 PM	Rochester	Buffalo
4-Mar	1:00 PM	Buffalo	Rochester
17-Mar	10:30 PM	Buffalo	Vancouver
25-Mar	7:30 PM	Buffalo	Rochester
1-Apr	7:30 PM	Saskatchewan	Buffalo
8-Apr	9:00 PM	Buffalo	Calgary
14-Apr	7:30 PM	Buffalo	Toronto
15-Apr	7:05 PM	Buffalo	Georgia
22-Apr	7:30 PM	Georgia	Buffalo
29-Apr	7:30 PM	Toronto	Buffalo

2016 RESULTS

Regular Season Record: 13-5 • Playoffs: 2-2


Regular Season Record. 15-5 • Flayoffs. 2-2										
Date	Away	Home								
9-Jan	Calgary 9	Buffalo 10								
16-Jan	Buffalo 14	Colorado 15								
23-Jan	Toronto 6	Buffalo 12								
30-Jan	Buffalo 11	New England 15								
6-Feb	New England 10	Buffalo 12								
14-Feb	Buffalo 21	Georgia 14								
19-Feb	Buffalo 12	Toronto 14								
20-Feb	Georgia 19	Buffalo 15								
26-Feb	Buffalo 19	Saskatchewan 18								
5-Mar	Buffalo 13	Vancouver 8								
11-Mar	Rochester 10	Buffalo 13								
25-Mar	Vancouver 10	Buffalo 17								
2-Apr	Buffalo 18	Georgia 14								
9-Apr	Rochester 12	Buffalo 14								
15-Apr	Buffalo 9	Toronto 12								
16-Apr	Toronto 8	Buffalo 14								
23-Apr	Buffalo 15	Rochester 13								
30-Apr	New England 7	Buffalo 12								
16-May	Buffalo 15	New England 10								
21-May	New England 15	Buffalo 20								
28-May	Saskatchewan 11	Buffalo 9								
4-Jun	Buffalo 10	Saskatchewan 11								

Playoffs in Italics

	2016 REGULAR SEASON STATISTICS																		
#	PLAYER	POS	GP	G	A	PTS	PIM	PPG	PPA	SHG	SHA	GWG	LB	TO	FT	S	SPCT	SOG	FO
92	Smith, Dhane	F	18	72	65	137	9	16	13	1	2	5	111	43	12	337	.214	247	0-0
17	Benesch, Ryan	F	17	39	53	92	17	8	16	2	1	1	101	47	5	196	.199	138	0-0
9	Steenhuis, Mark	F	18	34	38	72	36	11	5	0	2	3	68	38	5	190	.179	132	0-0
66	Hill, Alexander-Kede	oh T	15	16	23	39	29	4	8	1	0	0	120	27	17	100	.160	73	1-2
93	Malcom, Anthony	F	17	17	21	38	2	1	1	1	0	0	59	18	1	92	.185	68	0-1
36	Veltman, Daryl	F	17	14	24	38	2	1	6	0	0	0	41	19	1	104	.135	72	0-0
24	Jones, Mitch	T	17	11	22	33	4	0	0	3	0	2	119	24	17	67	.164	49	0-0
19	Culp, Chad	F	14	9	23	32	14	0	1	0	1	1	46	23	4	82	.110	56	0-0
8	Brownell, Kevin	T	18	8	14	22	14	0	0	1	2	1	101	11	15	21	.381	16	0-0
23	Priolo, Steve	D	18	7	12	19	61	0	2	1	2	0	112	15	28	25	.280	22	0-0
55	Wilde, Mitch	T	13	6	10	16	10	0	0	0	0	0	42	4	8	14	.429	12	0-0
13	Brock, David	T	18	7	8	15	11	0	1	1	2	0	79	7	20	24	.292	19	0-1
20	Weiss, Nick	T	10	6	4	10	17	0	0	1	1	0	78	6	16	17	.353	12	11-33
44	Cosmo, Anthony	G	14	0	9	9	0	0	0	0	0	0	12	0	0	1	.000	1	0-0
12	de Snoo, Mitch	D	16	1	7	8	8	0	0	0	1	0	98	11	26	14	.071	10	0-0
75	Thorimbert, Jay	T	17	1	6	7	7	0	0	0	0	0	129	15	9	9	.111	5	289-500
21	Ferreira, Tyler	F	4	2	4	6	0	0	2	0	0	0	12	4	1	31	.065	25	0-0
15	Bennett, Matthew	T	13	0	5	5	14	0	1	0	0	0	66	9	24	3	.000	3	0-1
	X Thompson, Jeron	ne F	2	0	5	5	0	0	1	0	0	0	4	5	1	10	.000	7	0-0
65	DiRuscio, Davide	G	8	0	2	2	4	0	0	0	0	0	2	0	0	0	.000	0	0-0
	X England, Craig	T	1	0	2	2	0	0	0	0	0	0	1	2	0	0	.000	0	0-0
5	Will, Adam	D	2	1	0	1	2	0	0	0	0	0	1	0	0	2	.500	2	0-0
3	Smith, Billy Dee	D	15	0	1	1	49	0	0	0	0	0	15	3	7	2	.000	2	0-0
22	Watt, Andrew	T	7	0	1	1	2	0	0	0	0	0	17	1	3	4	.000	2	0-0
	X Batson, Jamie	D	1	0	1	1	0	0	0	0	0	0	2	0	1	0	.000	0	0-0
	TOTALS:	-	18	251	360	611	344	41	57	12	14	13	1436	332	221	1345	.187	973	301-538

GOALTENDER

#	Name	GP MIN	W	L	GA	GAA	SV	SV%	
44	Cosmo, Anthony	18 711:00	8	2	139	11.73	501	.783	
65	DiRuscio, Davide	18 376:08	5	3	74	11.80	265	.782	
	TOTALS:	18 -	13	5	214	11.89	766	.782	



	2016 PLAYOFF STATISTICS																		
#	PLAYER	POS	GP	G	A	PTS	PIM	PPG	PPA	SHG	SHA	GWG	LB	TO	FT	S	SPCT	SOG	FO
92	Smith, Dhane	F	4	13	14	27	2	2	6	1	0	1	14	12	1	84	.155	63	0-0
17	Benesch, Ryan	F	4	10	12	22	4	4	2	0	0	1	32	8	0	54	.185	43	0-0
66	Hill, Alexander-Kedo	oh T	4	10	4	14	7	3	0	0	0	0	25	3	1	25	.400	20	0-0
19	Culp, Chad	F	4	4	9	13	6	0	0	0	0	0	11	3	0	25	.160	15	0-0
9	Steenhuis, Mark	F	4	6	5	11	6	1	2	0	0	0	18	7	0	39	.154	29	0-0
93	Malcom, Anthony	F	4	5	2	7	2	0	0	0	0	0	12	9	1	25	.200	17	0-0
24	Jones, Mitch	T	4	2	5	7	0	0	0	0	0	0	25	5	2	13	.154	9	0-0
20	Weiss, Nick	T	4	1	5	6	4	0	0	0	1	0	22	1	4	7	.143	5	1-3
8	Brownell, Kevin	T	4	1	4	5	0	0	0	0	0	0	27	5	6	3	.333	1	0-0
75	Thorimbert, Jay	T	4	1	2	3	0	0	0	0	0	0	41	3	1	5	.200	3	73-115
22	Watt, Andrew	T	4	1	1	2	2	0	0	0	0	0	20	1	7	3	.333	1	0-0
13	Brock, David	T	4	0	2	2	21	0	0	0	0	0	22	1	1	4	.000	2	0-0
36	Veltman, Daryl	F	4	0	2	2	0	0	0	0	0	0	9	5	0	16	.000	13	0-0
44	Cosmo, Anthony	G	4	0	2	2	0	0	0	0	0	0	8	0	0	0	.000	0	0-0
23	Priolo, Steve	D	4	0	1	1	2	0	0	0	1	0	19	3	8	2	.000	1	0-0
3	Smith, Billy Dee	D	4	0	0	0	6	0	0	0	0	0	2	0	2	0	.000	0	0-0
12	de Snoo, Mitch	D	4	0	0	0	10	0	0	0	0	0	20	3	6	0	.000	0	0-0
5	Will, Adam	D	0	0	0	0	0	0	0	0	0	0	0	0	0	0	.000	0	0-0
15	Bennett, Matthew	T	0	0	0	0	0	0	0	0	0	0	0	0	0	0	.000	0	0-0
21	Ferreira, Tyler	F	0	0	0	0	0	0	0	0	0	0	0	0	0	0	.000	0	0-0
55	Wilde, Mitch	T	0	0	0	0	0	0	0	0	0	0	0	0	0	0	.000	0	0-0
65	DiRuscio, Davide	G	0	0	0	0	0	0	0	0	0	0	0	0	0	0	.000	0	0-0
	X England, Craig	T	0	0	0	0	0	0	0	0	0	0	0	0	0	0	.000	0	0-0
	TOTALS:	-	4	54	70	124	74	10	10	1	2	2	327	69	40	305	.177	222	74-118
GO	AITENDED																		

GOALTENDER

#	Name	GP	MIN	W	L	GA	GAA	\mathbf{SV}	SV%	
65	DiRuscio, Davide	4	0:00	0	0	0	.00	0	.000	
44	Cosmo, Anthony	4	240:00	2	2	47	11.75	164	.777	
	TOTALS:	4	_	2	2	47	11.75	164	.777	



REGULAR SEASON CAREER RECORDS

GAMES PLAYED		ASSISTS		LOOSE BALLS		FORCED TURNOVI	ERS	GOALTENDER SAVES			
Name	No.	Name	No.	Name	No.	Name	No.	Name	No.		
John Tavares	306	John Tavares	934	John Tavares	2191	Steve Priolo	97	Steve Dietrich	2748		
Mark Steenhuis	225	Mark Steenhuis	483	Mark Steenhuis	1459	Alexander-Kedoh Hill	50	Anthony Cosmo	2606		
Rich Kilgour	200	Rich Kilgour	223	Pat McCready	990	Jay Thorimbert	48	Mike Thompson	1852		
Billy Dee Smith	178	Dhane Smith	192	Jay Thorimbert	900	Kevin Brownell	45	Ross Cowie	1133		
Chris White	116	Ryan Benesch	164	Rich Kilgour	824	Dhane Smith	43	Ken Montour	1103		
Kyle Couling	113	Mike Accursi	163	Mike Accursi	573	David Brock	37	Pat O'Toole	682		
Pat McCready	112	Troy Cordingley	137	Kyle Couling	515	Billy Dee Smith	34	Matt Disher	638		
Mike Accursi	108	Pat McCready	135	Steve Priolo	491	Thomas Montour	33	Bill Gerrie	528		
Steve Priolo	105	Cory Bomberry	134	Billy Dee Smith	487	Chad Culp	33	Derek General	433		
Clay Hill	99	Shawn Williams	132	Jim Veltman	459	Nick Weiss	32	Mary O'Neill	348		
GOALS		POINTS		FACEOFF WINS		PENALTY MINUTE	S	GOALTENDER MIL	NUTES		
Name	No.	Name	No.	Name	No.	Name	No.	Name	No.		
John Tavares	815	John Tavares	1749	Jay Thorimbert	1305	Billy Dee Smith	597	Steve Dietrich	4,159		
Mark Steenhuis	420	Mark Steenhuis	903	Cory Bomberry	365	John Tavares	379	Anthony Cosmo	3,798		
Mike Accursi	207	Mike Accursi	370	RichKilgour	359	Mark Steenhuis	349	Mike Thompson	2,922		
Dhane Smith	155	Dhane Smith	347	Brandon Francis	344	Steve Priolo	315	Ross Cowie	1,810		
Darris Kilgour	128	Rich Kilgour	317	Mike Accursi	333	Kyle Laverty	296	Ken Montour	1,578		
Ryan Benesch	119	Ryan Benesch	283	Darris Kilgour	255	Chris White	279	Pat O'Toole	1,124		
Roger Vyse	102	Darris Kilgour	255	Rob Kirkby	225	Rich Kilgour	273	Matt Disher	889		
Shawn Williams	99	Troy Cordingley	233	Tom Phair	209	Darris Kilgour	257	Bill Gerrie	874		
Troy Cordingley	96	Shawn Williams	231	Brian Silcott	176	Pat McCready	251	Derek General	697		
						Andy Ogilvie	235	Marty O'Neill			

PLAYOFF CAREER RECORDS											
GAMES PLAYED		ASSISTS		LOOSE BALLS		FORCED TURNO	VERS	GOALTENDER SAI	VES		
Name	No.	Name	No.	Name	No.	Name	No.	Name	No.		
John Tavares	38	John Tavares	116	John Tavares	273	Andrew Watt	12	Anthony Cosmo	367		
Mark Steenhuis	29	Mark Steenhuis	45	Mark Steenhuis	193	Steve Priolo	12	Steve Dietrich	277		
Billy Dee Smith	25	Darris Kilgour	32	Pat McCready	123	Mitch de Snoo	6	Mike Thompson	269		
Rich Kilgour	25	Dhane Smith	26	Jim Veltman	123	Kevin Brownell	6	Ross Cowie	235		
Pat McCready	16	Mike Accursi	26	Jay Thorimbert	107	David Brock	6	Ken Montour	127		
Chris White	15	Rich Kilgour	26	Rich Kilgour	89	Darryl Gibson	4	Pat O'Toole	115		
Darris Kilgour	13	Jim Veltman	25	Darris Kilgour	81	Nick Weiss	4				
Six tied with	12	Delby Powless	25	Billy Dee Smith	71	Mark Steenhuis	4	GOALTENDER MII	NUTES		
		Ryan Benesch	25	Brian Hall	69			Name	No.		
GOALS		Jason Crosbie	25	Mike Accursi	67	PENALTY MINUT	ES	Anthony Cosmo	551		
Name	No.					Name	No.	Mike Thompson	386		
John Tavares	84	POINTS		FACEOFF WINS		Billy Dee Smith	75	Steve Dietrich	381		
Mark Steenhuis	54	Name	No.	Name	No.	Darris Kilgour	63	Ross Cowie	357		
Mike Accursi	30	John Tavares	200	Jay Thorimbert	174	Ian Llord	42	Ken Montour	181		
Dhane Smith	23	Mark Steenhuis	99	Darris Kilgour	56	Pat McCready	31	Pat O'Toole	177		
Darris Kilgour	23	Mike Accursi	56	Tom Phair	51	Chris White	30	Bill Gerrie	124		
Ryan Benesch	20	Darris Kilgour	55	Cory Bomberry	47	John Tavares	27	Corey Quinn	118		
Kevin Dostie	15	Dhane Smith	49	Rich Kilgour	47	Mark Steenhuis	26	, -			
Troy Cordingley	14	Ryan Benesch	45	Kevin Alexander	36	Rich Kilgour	26				
Four tied with	13	Rich Kilgour	39	Jason Crosbie	29	Brian Hall	24				
		Roger Vyse	37	Randy Fraser	27	David Brock	23				
		Jason Crosbie	36	Brian Silcott	18						
		Jim Veltman	34	Craig Stevenson	16						

SINGLE-SEASON RECORDS

GOALS	G	SEASON	POINTS	PTS	SEASON	PENALTY MINUTES	PIM	SEASON	FORCED TURNOVERS	FT	SEASON
Dhane Smith	72	2016	Dhane Smith	137	2016	Kyle Laverty	70	2008	Steve Priolo	31	2014
Ryan Benesch	55	2015	John Tavares	115	2001	Brandon Francis	70	2011	Steve Priolo	28	2016
John Tavares	51	2001	Ryan Benesch	113	2015	Brandon Francis	69	2012	Mitch de Snoo	26	2016
Mark Steenhuis	51	2009	John Tavares	107	2003	Kyle Laverty	66	2007	Matthew Bennett	24	2016
John Tavares	51	2009	Dhane Smith	107	2015	Steve Priolo	65	2014	Alexander-Kedoh Hill	23	2015
John Tavares	49	2003	John Tavares	103	2007	Kyle Laverty	63	2004	Tom Montour	22	2011
John Tavares	49	2004	John Tavares	102	2005	Steve Priolo	61	2016	David Brock	20	2016
Shawn Williams	46	2001	Mark Steenhuis	101	2009	Billy Dee Smith	60	2005	Chris White	18	2011
John Tavares	43	2005	Mark Steenhuis	95	2015	Andy Ogilvie	59	2000	Steve Priolo	18	2015
John Tavares	42	2007	John Tavares	94	2009	Chris White	59	2008	Dhane Smith	17	2014

joini iavaics	12	2007	Joini Tavares	71	2007	CIII IS WILLE	37	2000	Diffaire offittiff	1/	2011
John Tavares	42	2002							Alexander-Kedoh Hill	17	2016
			LOOSE BALLS	LB	SEASON	FACEOFFS WON	FOW	SEASON	Mitch Jones	17	2016
ASSISTS	Α	SEASON	Jay Thorimbert	246	2015	Jay Thorimbert	338	2015			
Dhane Smith	68	2015	Jay Thorimbert	191	2014	Jay Thorimbert	289	2016	SAVES	SVS	SEASON
Dhane Smith	65	2016	Jay Thorimbert	180	2013	Jay Thorimbert	261	2013	Anthony Cosmo	752	2014
John Tavares	64	2001	Pat McCready	173	2002	Jay Thorimbert	253	2014	Anthony Cosmo	681	2015
John Tavares	61	2007	Pat McCready	166	2004	Cory Bomberry	142	2006	Steve Dietrich	586	2002
John Tavares	59	2005	Steve Dietrich	165	2003	Craig Stevenson	121	2000	Steve Dietrich	568	2006
Mark Steenhuis	59	2015	John Tavares	159	2001	Rob Kirkby	116	2001	Steve Dietrich	511	2005
John Tavares	58	2003	Steve Dietrich	156	2002	Brandon Francis	114	2011	Anthony Cosmo	501	2016
John Tavares	58	2008	John Tavares	155	2003	Rob Kirkby	109	2002	Steve Dietrich	480	2003
Ryan Benesch	58	2015	Pat McCready	154	2006	Mike Accursi	102	2003	Ken Montour	451	2009
Mark Steenhuis	54	2010							Mike Thompson	450	2011
									Anthony Cosmo	423	2013



ALL-TIME RECORDS VS. OPPONENTS

			RE	GULAR S	EASC)N								PLAYOR	FFS					
]	ROAL			HOM		O'	VERA	LL		R	OAD	1		HOM	Е	0	VER A	LL	
	GP	W	L	GP	W	L	GP	W	L	(W	L	GP	W	L	GP	W	L	
Calgary	7	4	3	3	2	1	10	6	4		1	0	1	1	1	0	2	1	1	
Colorado	13	7	6	18	12	6	31	19	12		_	-	-	1	0	1	1	0	1	
(as Colorado)	5	1	4	8	5	3	12	6	6		_	-	-	1	0	1	1	0	1	
(as Was. Power)	2	2	0	2	1	1	4	3	1											
(as Pit. C.Fire)	1	0	1	-	_	_	1	0	1											
(as Baltimore)	5	4	1	8	6	2	13	10	3											
Georgia	13	9	4	15	12	3	28	21	7		_	_	_	2	2	0	2	2	0	
(as Georgia)	2	2	0	1	0	1	3	2	1											
(as Minnesota)	11	7	4	14	12	2	25	19	6		_	_	_	2	2	0	2	2	0	
NE Black Wolves	27	12	15	31	18	13	58	30	28		3	2	1	6	4	2	9	6	3	
(as NE Black Wolves)	3	1	2	4	3	1	4	2	2		1	1	0	1	1	0	2	2	0	
(as Philadelphia)	24	11	13	27	15	12	51	26	25		2	1	1	5	3	2	7	4	3	
Rochester	31	11	20	28	14	14	59	25	34		6	1	5	6	3	3	12	4	8	
Saskatchewan	5	2	3	2	1	1	7	3	4		1	0	1	1	0	1	2	0	2	
(as Saskatchewan)	1	1	0	-	-	-	1	1	0		1	0	1	1	0	1	2	0	2	
(as Edmonton)	4	1	3	2	1	1	6	2	4		-			1	Ü	-	2	Ü	-	
Toronto	23	10	13	26	12	14	49	22	27		4	2	2	1	0	1	5	2	3	
(as Toronto)	22	10	12	25	11	14	47	21	26		4	2	2	1	0	1	5	2	3	
(as Ontario)	1	0	1	1	1	0	2	1	1		1	_	-	1	U	1	3		3	
Vancouver Stealth	11	8	3	9	6	3	20	14	6											
(as Van. Stealth)	3	2	1	2	2	0	5	4	1											
(as Was. Stealth)	3	2	1	2	0	2	5	2	3											
(as San Jose)	1	1	0	1	1	0	2	2	0											
(as Albany)	4	3	1	4	3	1	8	6	2											
**	-					-														
Anaheim	2	2	0	3	3	0	5	5	0											
(as Anaheim)	1	1	0	2	2	0	3	3	0											
(as NJ Storm)	1	1	0	1	1	0	2	2	0											
Arizona	4	4	0	4	4	0	8	8	0											
(as Arizona)	1	1	0	2	2	0	3	3	0											
(as Columbus)	3	3	0	2	2	0	5	5	0											
Boston	3	3	0	4	2	2	7	5	2		-	-	-	2	2	0	2	2	0	
Chicago	2	2	0	2	2	0	4	4	0											
Detroit	3	3	0	3	2	1	6	5	1		1	1	0	1	1	0	2	2	0	
Montreal	1	0	1	1	0	1	2	0	2											
New England	6	4	2	5	3	2	11	7	4		-	-	-	2	2	0	2	2	0	
New York Saints	10	7	3	6	4	2	16	11	5		-	-	-	1	1	0	1	1	0	
Orlando	4	1	3	4	3	1	8	4	4		1	0	1	1	1	0	2	1	1	
(as Orlando)	1	0	1	1	1	0	2	1	1											
(as NY Titans)	3	1	2	3	2	1	6	3	3		1	0	1	1	1	0	2	1	1	
Ottawa	4	3	1	5	5	0	9	8	1											
(as Ottawa)	2	2	0	2	2	0	4	4	0											
(as Syracuse)	2	1	1	3	3	0	5	4	1											
Pittsburgh Bulls	2	2	0	-	_	_	2	2	0											
Portland	1	0	1	3	3	0	4	3	1		_	_	_	1	1	0	1	1	0	
Vancouver Ravens	1	0	1	1	1	0	2	1	1					_	-		-	-	-	

ALL-TIME DRAFT HISTORY

				ALL'IIIVIE UKA	ri nijiuki			
2016 EN1	TRY DRAFT		2009 EN	TRY DRAFT		2003 EN	TRY DRAFT	
Rd (overall)	Player Chosen	From	Rd (overall)	Player Chosen	From	Rd (overall)	Player Chosen	From
2(13)	Justin Martin	University of Guelph	1 (10)	Kyle Clancy	Peterborough, ON	1 (6)	A.J. Shannon	University of Virginia
2(18)	Kevin Orleman	University of Guelph	2(15)	Chris Corbeil	Brampton, ON	4 (36)	Adam Doneger	Johns Hopkins University
3(31)	TJ Sanders	Penn State	2 (21)	Steve Priolo	St. Catharines, ON	5 (46)	Scott Gillingham	Mississauga, ON
4(39)	Bryce Brochu	Wheeling Jesuit	4 (39)	Zac McIlmoyle	Peterborough, ON	6 (56)	David Brown	Toronto, ON
5(47)	Drake Smith	Kitchener-Waterloo	6 (60)	Matt Freedman	Canisius College	7 (66)	Nathan Russell	New Westminster, BC
6(52)	Logan Holmes	Windsor Clippers	, ,		8	8 (77)	Jon Ianucci	Coquitlam, BC
	Ü	•	2009 DIS	PERSAL DRAFT				•
2015 EN1	TRY DRAFT		Rd (overall)	Player Chosen		2003 DIS	SPERSAL DRAFT	
Rd (overall)	Player Chosen	From	1 (9)	Jamison Koesterer		Rd (overall)	Player Chosen	
2(11)	Anthony Malcom	Mars Hill University	2 (20)	Passed		1 (9)	Jason Clark	
3 (27)	Mike Triolo	Pfeiffer University				2 (20)	Marc Landriault	
4 (36)	Tim Edwards	Canisius College	2008 EN	TRY DRAFT		3 (31)	Mike Hamilton	
6 (55)	Matthew Clearwate	er-Francisco Mimico	Rd (overall)	Player Chosen	From			
			3 (35)	Eryn Jones	Six Nations, ON	2002 EN	TRY DRAFT	
	TRY DRAFT		4 (49)	Tory Gardner	Six Nations, ON	Rd (overall)	Player Chosen	From
Rd (overall)	Player Chosen	From	5 (62)	Shane Pollock	Wallaceburg, ON	1(3)	Billy Dee Smith	Mercyhurst College
1 (9)	Brandon Goodwin	Adelphi University	6 (65)	Dustin Dunn	Potsdam State University	4 (43)	Mike Longboat	St. Catharines, ON
2 (14)	Matthew Bennett	Brampton				4 (45)	Tyler Harris	Clarington, ON
2 (18)	Tyler Ferreira	Dowling College	2008 DIS	PERSAL DRAFT (CHI)		5 (55)	Louis Alfred	Kahanwake, ON
3 (24)	Jordan Dance	Orangeville	Rd (overall)	Player Chosen		7 (79)	Vincent Crawford	, ·
6 (49)	Mike Melnychenko	Chestnut Hill	1 (12)	Cody Jacobs		8 (91)	Francis Dostie	Brampton, ON
			2 (21)	Cory Stringer		9 (103)	Craig Sleeman	Nazareth College
	TRY DRAFT							
Rd (overall)	Player Chosen	From		PERSAL DRAFT (AZ)			TRY DRAFT	
2 (14)	Nick Diachenko	Delaware	Rd (overall)	Player Chosen		Rd (overall)	Player Chosen	From
2 (15)	Mitch Wilde	Robert Morris	1 (13)	Greg Hinman		2 (18)	Brad Self	Peterborough, ON
5 (38)	Eric Penney	St. Catharines, ON				3 (27)	Bryan Sanchez	Middlebury College
6 (47)	Kevin Pym	Okotoks, AB		TRY DRAFT		5 (61)	Milan Gajic	Burnaby, BC
6 (53)	Dylan Goddard	Clarington, ON	Rd (overall)	Player Chosen	From	6 (74)	Dan Bowman	St. Catharines, ON
0010 FW	INV DRAFT		2 (18)	Brandon Swamp	Potsdam State University	7 (87)	Randy McNeil	St. Joseph's
	TRY DRAFT	_	3 (39)	Chris Lalonde	Wallaceburg, ON	8 (100)	Al Terilli	Nazareth College
Rd (overall)	Player Chosen	From	5 (65)	Jon Mason	Roanoke College	9 (113)	Jeff Hochalter	Burlington, ON
1 (5)	Dhane Smith	Kitchener, ON	5 (67)	Brent Wiotowicz	Hamilton, ON	2000 EN	TRY DRAFT	
2 (13)	Hayden Smith	Orangeville, ON				Rd (overall)		Enom
2 (16)	Jordan Critch Carter Bender	Orangeville, ON University of Hartford		PERSAL DRAFT			Player Chosen Ryan Powell	From Syracuse University
2 (18) 3 (22)	Kevin Brownell	Robert Morris University	Rd (overall)	Player Chosen		1 (2) 2 (13)	Ryan Curtis	University of Virginia
4 (31)	Joel Matthews	University of Detroit Mercy	1 (10)	Craig Conn		2 (15)	Patrick Merril	Orangeville, ON
5 (40)	Wenster Green	Six Nations, ON	2 (15)	Brian Croswell		3 (20)	Joe Ceglia	Syracuse University
3 (40)	Wellster Green	SIX IVations, OIV	3 (34)	Joe Smith		5 (43)	Tim Byrnes	Syracuse University
2011 FNT	RY DRAFT					6 (52)	Drew McKnight	University of Virginia
Rd (overall)	Player Chosen	From		TRY DRAFT	-	7 (61)	T.J. Durnan	Duke University
2 (9)	Jeremy Thompson	Syracuse University	Rd (overall)	Player Chosen	From	8 (65)	Jake Coon	Nazareth College
2 (15)	Jeff Cornwall	Coquitlam, BC	1 (3)	Brett Bucktooth	Syracuse University	8 (70)	Jared Frood	Duke University
3 (24)	Connor Daly	Burlington, ON	2 (18)	Joe Walters	University of Maryland	9 (79)	Kevin Kelley	Syracuse University
3 (25)	Jerome Thompson	Onondaga CC	2 (24)	Jay Thorimbert Brendan Thenhaus	Niagara, ON Oakville, ON		,	
4 (33)	Billy Bitter	Univ. of North Carolina	3 (37) 4 (47)	Brent Miller	Niagara, ON	1999 EN1	TRY DRAFT	
5 (41)	Dwight Bero	Dartmouth University	4 (50)	Nolan Godfrey	Merrimack College	Rd	Player Chosen	From
6 (51)	Lloyd Chrysler	St. Catharines, ON	6 (76)	Daniel Sams	Peterborough, ON	2	Todd Richard	University of Hartford
			0 (70)	Damer sams	reterborough, orv	2	Pat Maddalena	Burlington, ON
2011 DISI	PERSAL DRAFT (BOS)		2005 FN	TRY DRAFT		3	Trent Hill	Six Nations, ON
Rd (overall)	Player Chosen		Rd (overall)	Player Chosen	From	3	Adam Pascal	Middlebury College
1 (6)	Kevin Buchanan		1 (10)	Jeff Shattler	Brampton, ON	3	Steve Evans	Peterborough, ON
2 (15)	Damon Edwards		2 (12)	Roger Vyse	Limestone College	4	Scott Self	Peterborough, ON
3	Pass		2 (21)	Mike Poulin	Orangeville, ON	5	Sean Holmes	Mississauga, ON
			4 (42)	Ian Llord	St. Catharines, ON	6	Scott Hochstadt	University of Maryland
	TRY DRAFT		5 (53)	Kyle Schmelze	Niagara, ON	7	Mario Lopez	University of Massachusetts
Rd (overall)	Player Chosen	From	6 (65)	Gene Tundo Jr.	Univ. of Massachusetts	7	Josh Black	St. Catharines, ON
1 (9)	Travis Irving	New Westminster, BC				8	Marcus Mayus	Pace University
2 (13)	Ben McCullough	SUNY Potsdam		TRY DRAFT		9	Tyler Francey	Whitby, ON
2 (21)	Wayne Van Every	Six Nations, ON	Rd (overall)	Player Chosen	From	1000 541	FOV DOAFT	
4 (37)	Holdon Vyse	Six Nations, ON	1(1)	Delby Powless	Rutgers University		TRY DRAFT	T
4 (47)	Jimmy Purves	Six Nations, ON	3 (21)	Jamie Rooney	Elora, ON	Rd	Player Chosen	From
6 (57)	Elijha Printup	Six Nations, ON	4 (41)	Regy Van Velzen	Spartan, ON	1	Matt Disher	New Westminster, BC
6 (60)	Jordan Costa	Mississauga, ON	4 (43)	Chris Passavia	University of Maryland	2 3	John Fay Ryan McDermott	Duke University
0010	DEDOM DOSE		5 (53)	Mike Weadick	Elora, ON	4	Ryan McDermott D'Arcy Sweet	Nazareth College Butler University
	PERSAL DRAFT		6 (64)	Brian Myers	Towson University	5	Rich Schwanke	Hobart College
Rd (overall)	Player Chosen					5	John Lipinski	St. Catharines, O
2 (16)	Jesse Guerin			SPERSAL DRAFT		6	Andy Ogilvie	Coquitlam, BC
3 (26)	Matt Brown	n	Rd (overall)	Player Chosen		7	Jamie Bowen	North Shore, BC
4 (36)		Pass	1 (9)	Curt Malawsky		8	Tim Bomberry	Six Nations, ON
						9	Scott Komer	Burlington, ON
								-

ALL-TIME DRAFT HISTORY

1997 ENTRY DRAFT			1994 i	ENTRY DRAFT		1991 E	NTRY DRAFT	
Rd	Player Chosen	From	Rd	Player Chosen	From	Rd	Player Chosen	From
1	Casey Zaph	Peterborough, ON	1	Rodd Squire	Six Nations, ON	1	Darris Kilgour	Nazareth College
1	Marty O'Brien	Whitby, ON	2	Grant Johnston	Brock University	2	John Zulberti	Syracuse University
2	Bob Henry	Six Nations, ON	3	Travis Kilgour	St. Catharines, ON	3	Jacob Lazore	Nazareth College
3	Gary Scott	Orangeville, ON	3	Jamie Batley	UMBC	4	Darren Mutch	Niagara, ON
4	Clay Squire	Six Nations, ON	4	Mike Hasen	Brock University	5	Ross Cowie	Brock University
5	Sean Howe	St. Catharines, ON	5	Kevin Haynes	Loyola			
6	Cort Knodel	Canisius College						
7	Chris Clark	Michigan State University	1993 E	NTRY DRAFT				
8	Chris Levis	Six Nations, ON	Rd	Player Chosen	From			
9	Jeff Hanson	Burnaby, BC	1	Gil Nieuwendyk	Barrie, ON			
			2	Andy Shaughnessy	Sir Sanford Fleming			
1996 E	NTRY DRAFT		3	Tyson Leies	Victoria, BC			
Rd	Player Chosen	From	4	Jeff Hardill	Peterborough, ON			
1	Mike Murray	Brampton, ON	5	Jamie Grimoldby	Georgian College			
2	Rusty Kruger	Orangeville, ON		•				
3	Gary Scott	Orangeville, ON	1992 E	NTRY DRAFT				
4	Jim Rankin	Orangeville, ON	Rd	Player Chosen	From			
5	Ryan Sanderson	RIT	1	Tom Marechek	Syracuse University			

Tom Marechek

Troy Cordingley

Miles General

From

St. Catharines, ON

Brock University

Peterborough, ON Peterborough, ON

Brampton, ON

4

Randy Mearns Marty Calder

Syracuse University

Lakehead University

Six Nations, ON

Canisius College Brock University

							COACHII	NG HISTO	RY							
		Re	gular	Season	F	Playoffs	s			Reg	gular S	eason	I	Playoffs		
Season	Coach	Won	Lost	Pct.	Won	Lost	Pct.	Season	Coach	Won	Lost	Pct.	Won	Lost	Pct.	
992	McCready, Bob	0	3	.000	-	-	-	2003	Kilgour, Darris	12	4	.750	1	1	.500	
	Total	0	3	.000	0	0	.000	2004	Kilgour, Darris	8	8	.500	2	1	.667	
992	Bartley, Les	5	0	1.000	3	0	1.000	2005	Kilgour, Darris	11	5	.688	0	1	.000	
993	Bartley, Les	8	0	1.000	2	0	1.000	2006	Kilgour, Darris	11	5	.688	2	1	.667	
994	Bartley, Les	6	2	.750	1	1	.500	2007	Kilgour, Darris	10	6	.625	1	1	.500	
995	Bartley, Les	3	5	.375	0	1	.000	2008	Kilgour, Darris	10	6	.625	3	0	1.000	
995 996		8	2	.800	2	0	1.000	2009	Kilgour, Darris	10	6	.625	1	1	.500	
	Bartley, Les		_		2	1		2010	Kilgour, Darris	8	8	.500	0	1	.000	
997	Bartley, Les	6	4	.600	1	1	.500	2011	Kilgour, Darris	10	6	.625	1	1	.500	
	Total	36	13	.735	9	3	.750	2012	Kilgour, Darris	7	9	.438	0	1	.000	
998	Wakeling, Les	6	6	.500	0	1	.000	2013	Kilgour, Darris	6	10	.375	-	-	-	
999	Wakeling, Les	4	8	.333	-	-	-		Total	103	73	.585	11	9	.550	
	Total	10	14	.417	0	1	.000	2014	Cordingley, Troy	8	10	.444	2	2	.500	
000	Sawicki, Ted	8	4	.667	0	1	.000	2015	Cordingley, Troy	11	7	.611	0	1	.000	
001	Sawicki, Ted	8	6	.571	-	-	-	2016	Cordingley, Troy	13	5	.722	2	2	.500	
002	Sawicki, Ted	5	4	.556	-	-	-		Total	32	22	.593	4	5	.444	
	Total	21	14	.600	0	1	.000		Grand Total	205	143	.589	24	19	.558	
	Nielsen, Frank	3	4	.429	-	-	-									
	Total	3	4	.429	0	0	.000									



1995 ENTRY DRAFT

Rd

2

3 4 5

Player Chosen

Shaydon Santos

John Grant, Jr. Tracey Kelusky

Brian Beisel

Jason Luke

	-TIN	16 U	1941	IIIC
ALL	- I I IV	IE R	14511	

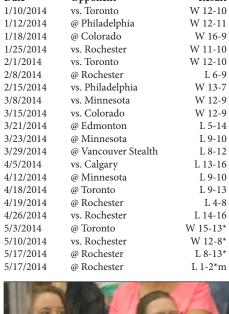
1992 SEASON	_		1997 SEASON		_	2001 SEASON		
Date	Opponent	Result	Date	Opponent	Result	Date	Opponent	Result
	vs. NY Saints	L 17-21	1/4/1997	vs. Rochester	L 17-19	12/30/2000	@ Washington Power	W 20-19
1/18/1992	@ NY Saints	L 16-19	1/18/1997	vs. Boston	W 15-13	1/6/2001	vs. Columbus	W 23-10
1/25/1992	vs. Detroit	L 17-23	1/25/1997	@ Boston	L 15-16	1/20/2001	vs. Philadelphia	W 26-18
	@ Pittsburgh Bulls	W 23-13	2/7/1997	@ Baltimore	W 22-15	1/27/2001	vs. Toronto	L 13-14
	vs. Philadelphia	W 20-11	2/8/1997	vs. NY Saints	W 16-14	2/3/2001	vs. Ottawa	W 25-14
3/7/1992	@ Detroit	W 22-9	2/15/1997	@ Rochester	W 16-15	2/10/2001	vs. Washington Power	L 17-21
3/13/1992	vs. Baltimore	W 27-20	2/21/1997	@ NY Saints	L 16-18	2/16/2001	@ Ottawa	W 21-12
3/21/1992	@ Boston	W 19-9	3/15/1997	vs. Philadelphia	L 8-16	2/24/2001	@ Philadelphia	L 12-17
3/27/1992	vs. Boston	W 22-16*	3/22/1997	@ Philadelphia	W 14-13	3/10/2001	@ Columbus	W 22-19
4/4/1992	@ Detroit	W 19-16*	3/29/1997	vs. Baltimore	W 19-14	3/17/2001	vs. Albany	W 18-13
4/11/1992	@ Philadelphia	W 11-10*\$	4/5/1997	vs. NY Saints	W 19-10*	3/25/2001	vs. Rochester	L 9-10
	•		4/12/1997	vs. Rochester	L 12-15*\$	3/30/2001	@ Albany	W 17-14
1993 SEASON						3/31/2001	@ Rochester	L 12-19
	Opponent	Result	1998 SEASON	1		4/7/2001	@ NY Saints	L 13-18
	@ Pittsburgh Bulls	W 17-10	Date	Opponent	Result			
1/16/1993	@ Detroit	W 18-14	1/3/1998	vs. Philadelphia	L 12-14	2002 SEASOI	v	
	vs. Baltimore	W 23-13	1/17/1998	vs. NY Saints	W 16-12	Date	Opponent	Result
1/30/1993	@ Boston	W 17-13	1/31/1998	@ Rochester	L 6-15	11/24/2001	vs. Washington Power	W 17-15
2/6/1993	vs. Boston	W 17-13 W 16-14	2/7/1998	@ Philadelphia	L 9-15		vs. Washington Fower	L 17-18
	@ Baltimore		2/14/1998	@ Baltimore		12/1/2001		W 16-13
2/20/1993	-	W 19-18		=	L 15-20	12/16/2001	@ NY Saints	
	vs. Philadelphia	W 13-12	2/20/1998	vs. Rochester	W 16-15	1/5/2002	vs. Rochester	L 11-22
3/20/1993	vs. Detroit	W 20-14	2/21/1998	@ Ontario	L 15-17	1/18/2002	@ Calgary	W 13-12
4/3/1993	vs. Boston	W 12-10*	2/28/1998	@ NY Saints	W 14-13	1/25/2002	@ Philadelphia	L 7-8
4/10/1993	vs. Philadelphia	W 13-12*\$	3/7/1998	vs. Baltimore	L 10-12	1/26/2002	vs. Vancouver Ravens	W 17-14
			3/14/1998	vs. Ontario	W 14-12	2/1/2002	@ Montreal	L 7-10
1994 SEASON			4/4/1998	@ Syracuse	W 20-16	2/2/2002	vs. Columbus	W 12-8
Date	Opponent	Result	4/11/1998	vs. Syracuse	W 19-10	2/9/2002	vs. Albany	L 9-11
1/21/1994	@ Detroit	W 17-16	4/18/1998	@ Philadelphia	L 12-17*	2/15/2002	@ Columbus	W 12-10
1/23/1994	vs. Baltimore	W 17-12				2/22/2002	vs. Philadelphia	W 19-14
1/29/1994	@ NY Saints	W 18-10	1999 SEASON	1		2/23/2002	@ Albany	L 14-15
2/5/1994	vs. Philadelphia	W 15-11	Date	Opponent	Result	3/2/2002	vs. Toronto	L 7-8
2/19/1994	vs. Boston	L 10-14	1/8/1999	@ Philadelphia	W 18-17	3/9/2002	@ Rochester	L 7-12
3/12/1994	@ Boston	W 14-10	1/16/1999	vs. Baltimore	L 15-22	3/23/2002	@ Washington Power	W 23-22
3/19/1994	@ Philadelphia	L 12-16	1/22/1999	@ Toronto	L 10-11			
	vs. Detroit	W 18-10	1/29/1999	vs. Syracuse	W 17-16	2003 SEASOI	V	
4/9/1994	vs. Detroit	W 16-10*	1/30/1999	@ NY Saints	W 12-11	Date	Opponent	Result
	vs. Philadelphia	L 15-26*\$	2/5/1999	vs. Philadelphia	L 11-13	1/4/2003	vs. Albany	W 11-10
-,,	· · · ·		2/27/1999	@ Baltimore	W 16-15	1/11/2003	vs. Columbus	W 15-6
1995 SEASON			3/6/1999	vs. NY Saints	L 12-13	1/19/2003	@ NJ Storm	W 10-4
	Opponent	Result	3/20/1999	vs. Rochester	L 11-17	1/24/2003	@ Toronto	L 13-17
	vs. Philadelphia	W 17-13	3/27/1999	vs. Toronto	L 12-13	1/25/2003	vs. Calgary	W 23-17
1/14/1995	1	L 11-12	4/3/1999	@ Rochester	L 13-15	2/1/2003	@ Columbus	W 19-16
	@ Boston	L 11-12 L 10-17	4/10/1999	@ Syracuse	L 11-14	2/8/2003	vs. Toronto	W 14-8
1/28/1995	@ Philadelphia		4/10/1999	w syracuse	L 11-14	2/15/2003	@ Albany	W 16-11
2/4/1995	vs. Boston	L 13-16	2000 05400	v			vs. NY Saints	W 16-11 W 16-10
2/11/1995	@ NY Saints	W 16-13	2000 SEASO		D 1	2/16/2003		
2/25/1995	vs. Rochester	L 8-13	Date	Opponent	Result	3/7/2003	vs. Rochester	W 12-10
	vs. Baltimore	W 23-12	1/8/2000	vs. Toronto	L 14-17	3/15/2003	@ Philadelphia	L 12-15
3/5/1995	@ Rochester	L 11-12	1/29/2000	vs. Syracuse	W 22-21	3/21/2003	vs. Ottawa	W 12-9
3/25/1995	vs. Philadelphia	L 16-19*	2/5/2000	vs. Albany	W 21-17	3/22/2003	@ Ottawa	W 11-9
			2/12/2000	@ Pittsburgh CrosseFire	L 14-17	3/29/2003	@ Rochester	L 9-18
1996 SEASON			2/18/2000	vs. Rochester	W 18-14	4/5/2003	vs. NJ Storm	W 19-12
Date	Opponent	Result	2/26/2000	@ Toronto	W 18-12	4/11/2003	@ Calgary	L 14-16
1/12/1996	@ Philadelphia	W 15-12	3/11/2000	vs. NY Saints	W 19-18	4/19/2003	vs. Calgary	W 16-9*
1/20/1996	vs. Baltimore	W 18-16	3/18/2000	@ Rochester	L 13-16	4/26/2003	@ Rochester	L 13-16*
	vs. Boston	W 18-11	3/25/2000	@ NY Saints	W 21-16			
2/10/1996	@ Rochester	W 14-9	4/1/2000	vs. Philadelphia	W 16-11			
	vs. Charlotte	W 28-6	4/8/2000	@ Philadelphia	L 11-22			
, 0	@ Baltimore	W 25-17	4/15/2000	@ Albany	W 15-13			
3/2/1996		W 13-12	4/21/2000	vs. Rochester	L 11-15*			
3/2/1996 3/9/1996	@ Boston		0					
3/9/1996	@ Boston							
3/9/1996 3/16/1996	vs. Rochester	L 14-17						
3/9/1996 3/16/1996 3/22/1996	vs. Rochester @ NY Saints	L 14-17 W 16-13						
3/9/1996 3/16/1996 3/22/1996 3/23/1996	vs. Rochester @ NY Saints vs. Philadelphia	L 14-17 W 16-13 L 12-14					SCHFNIII F KFV	
3/9/1996 3/16/1996 3/22/1996 3/23/1996 4/6/1996	vs. Rochester @ NY Saints vs. Philadelphia vs. Rochester	L 14-17 W 16-13 L 12-14 W 18-10*				*_Dlanata	SCHEDULE KEY	
3/9/1996 3/16/1996 3/22/1996 3/23/1996 4/6/1996	vs. Rochester @ NY Saints vs. Philadelphia	L 14-17 W 16-13 L 12-14				*-Playoffs \$-Champion		

ALL-TIME RESULTS

Date	2004 SEASON	ı		2007 SEASOI	v		2010 SEASON	ı	
13/2306 N. Rochester W12-11 12/39/2006 Portland 1.10-11 18/23100 Rochester 1.5-10 11/23/2004 Portlandelphia W13-10 1.13-16 11/12/2007 Rochester 1.11-13 11/12/2004 Portlandelphia W13-10 11/12/2007 Rochester 1.11-13 11/12/2004 Portlandelphia W13-10 22/23010 Rochester 1.11-13 11/12/2004 Portlandelphia W13-10 22/23010 Rochester 1.11-13 11/12/2004 Rochester W13-10 22/23010 Rochester W13-10 22/23010			Result			Result			Result
1010/2000 W. Philadelphia 1.151 11/22007 W. N.Y. Tinans W. 16-1 11/62010 W. Wanhington Stealth 1.11-13 11/62006 W. Philadelphia W. 16-1 12/02/007 W. Minnesota W. 12-13 12/22010 W. Manington Stealth 1.11-13 11/62006 W. Philadelphia W. 18-10 22/22007 W. Torrotto W. 12-13 12/22010 W. Minnesota W. 12-13 12/22010 W. Minnesota W. 12-13 12/22010 W. Minnesota W. 12-13 12/22010 W. Torrotto W. Torrotto W. 12-13 12/22010 W. Torrotto									
11/13/12/13/20/20/20/20/20/20/20/20/20/20/20/20/20/									
11812004		•							
1311/2004 Philadelphia W 13-10 21/2007 vs. Foronto L 10-14 130/2010 vs. Minnesota W 11-7 21/2006 vs. Minnesota W 11-7 vs. Colorado W 11-7 vs. Orlando W 11-7 vs. Orlando									
26/2004 vs. Rochester W19-9 2/3/2007 e Troonto 1.18-15 2/6/2010 vs. Toronto 1.10-14 1.17/2004 vs. Anahelm W13-11 2/17/2007 e Philadelphia W12-8 2/27/2010 vs. Philadelphia W13-11 2/27/2010 vs. Poronto W11-10 W13-11 3/27/2010 vs. Arizona W13-11 3/27/2010 vs. Arizona W13-11 3/27/2010 vs. Colorado W19-15 3/27/2010 vs. Poronto W13-10 3/27/2004 vs. Philadelphia L1-15-17 4/14/2010 vs. Arizona W13-5 4/10/2010 vs. Poronto W13-10 3/27/2004 vs. Philadelphia L1-17 4/14/2010 vs. Rochester L10-14 4/12/2010 vs. Boston W13-10 4/12/2010 vs. Bos		_							
2113/2004 Part		1							
21412004 w. Anahem w. 13-11 21712007 w. Philadelphia w. 13-12 21712004 w. Philadelphia w. 13-12 21712004 w. Fordindo w. 12-10 21712004 w. Fordindo w. 12-10 21712004 w. Fordindo w. 13-10 3472007 w. Fordindo w. 13-10 31712001 w. Fordindo									
22121040		_						-	
2282004								-	
		1							
31/32/090 w. A. Arizona w. 13-11 32/42/090 w. C. Chicago w. 13-10 43/2010 w. C. Colorado 1.11-14 37/2007 w. C. Chicago w. 13-10 43/2010 w. C. Colorado 1.11-13 31/31/2007 w. A. Arizona w. 13-10 43/32/001 w. Toronto 1.91-15 31/31/2004 w. A. Toronto 1.91-15 41/42/001 w. A. Arizona w. 13-10 41/42/001 w. Arizona w. 13-10 w.		_							
32072004								-	
March Marc								_	
Mary March Mary March March		_							
M44/2004 ws. Philadelphia L15-17 ws. Minnesota L18-14 ws. Philadelphia ws.									
								_	
					-				
							5/1/2010	@ Toronto	L 11-13*
Date Opponent Result Opponent Result I/11/2008 Variable I/11/2008 Variabl		_		4/27/2007	@ Rochester	L 13-14*			
Date	5/7/2004	@ Calgary	L 11-14*\$						
Date				2008 SEASO			Date		Result
1/1/2005 w. Toronto	2005 SEASOI	I		Date	Opponent	Result	1/8/2011		
121/20205 @ Minnesota W 15-10 1/19/2008 ws. NY Titans W 17-13 1/29/2011 @ Foronto L 5-8 1/29/2005 @ Colorado L 8-11 1/26/2008 @ Calgary W 17-9 2/1/2011 ws. Minnesota W 15-10 1/29/2005 ws. Philadelphia W 20-9 2/15/2008 @ R W 17-9 2/19/2011 ws. Philadelphia W 16-7 1/29/2005 ws. Philadelphia W 20-9 2/15/2008 @ Foronto L 8-11 3/5/2011 ws. Philadelphia L 9-10 2/19/2011 ws. Philadelphia L 9-10 2/19/2011 ws. Philadelphia L 9-10 2/19/2005 ws. Anaheim W 20-9 2/15/2008 @ Foronto L 8-11 3/12/2011 ws. Rochester W 11-8 2/16/2008 ws. Minnesota W 16-14 3/6/2011 ws. Rochester W 11-8 3/12/2008 ws. Minnesota W 18-14 3/12/2008 ws. Minnesota W 18-14 3/12/2008 ws. Minnesota W 18-14 3/12/2008 ws. Philadelphia W 21-12 3/12/2001 ws. Minnesota W 12-10 3/12/2001 ws. Minnesota W 12-10 3/12/2001 ws. Minnesota W 13-11 3/12/2008 ws. Foronto L 9-13 4/12/2011 ws. Washington Stealth L 9-10 3/18/2005 ws. Minnesota W 13-11 3/12/2008 ws. Golerado W 12-11 4/16/2011 ws. Rochester W 19-8 4/19/2008 ws. Colorado W 12-11 4/16/2011 ws. Rochester W 19-8 4/19/2008 ws. Colorado W 12-11 4/16/2011 ws. Rochester W 19-8 4/19/2008 ws. Fordand W 14-10 4/16/2011 ws. Rochester L 9-15 4/19/2008 ws. Fordand W 14-10 4/16/2011 ws. Rochester L 11-12 4/19/2008 ws. Fordand W 14-13 W 19-10 4/16/2001 ws. Rochester W 19-9 4/19/2008 ws. Fordand W 14-10 4/16/2011 ws. Rochester W 19-9 4/19/2008 ws. Fordand W 14-10 4/16/2012 ws. Toronto W 14-10 4/16/2009 ws. Fordand W 14-12 ws. Toronto W 14-10 4/16/2009 ws. Foronto W 14-10 4/16/2001 ws. Foronto W 14-10 4/16/2009 ws. Foronto W 14-10 4/16/2002	Date		Result	1/11/2008	vs. Rochester	L 9-12	1/15/2011		W 9-6
1/22/2005 @ Colorado C - S-11 1/26/2008 @ Philadelphia L 14-15 2/4/2011 ws. Minnesota W 15-12 1/28/2005 ws. Philadelphia W 15-10 2/8/2008 @ Calgary W 17-9 2/11/2011 ws. Philadelphia W 16-7 1/29/2005 ws. Philadelphia W 20-16 2/10/2008 @ Foronto L 8-11 3/5/2011 ws. Philadelphia L 9-10 2/11/2005 ws. Anaheim W 20-9 2/15/2008 @ Foronto L 8-11 3/5/2011 ws. Rochester W 11-8 3/5/2015 ws. Rochester W 11-8 3/5/2015 ws. Rochester W 11-8 3/5/2005 ws. Philadelphia L 8-14 2/24/2008 @ Chicago W 13-8 3/12/2011 ws. Boston W 12-10 3/12/2005 ws. Philadelphia W 11-12 3/12/2008 ws. Philadelphia W 11-12 3/27/2011 ws. Boston W 12-10 3/12/2005 @ Minnesota W 12-10 3/12/2005 @ Minnesota W 12-10 3/12/2005 ws. Minnesota W 11-10 3/12/2005 ws. Minnesota W 11-10 4/12/2011 ws. Washington Stealth L 9-10 3/18/2005 ws. Minnesota W 11-10 4/5/2008 ws. Colorado W 11-11 4/9/2011 @ Rochester W 11-8 3/26/2005 ws. Foronto L 8-12 4/12/2008 ws. Colorado W 11-11 4/9/2011 ws. Rochester W 11-10 4/9/2005 ws. Rochester L 11-12 4/12/2008 ws. Fortland W 14-10 4/3/2010 ws. Rochester L 9-15 4/12/2008 ws. Portland W 14-10 4/3/2011 ws. Rochester W 11-10 4/12/2005 ws. Rochester L 4-11 4/12/2008 ws. Portland W 14-10 4/3/2011 ws. Foronto L 11-12 4/12/2008 ws. Portland W 14-10 4/3/2011 ws. Foronto L 11-12 4/12/2008 ws. Portland W 14-10 4/3/2011 ws. Foronto L 11-12 4/12/2008 ws. Portland W 14-10 4/3/2011 ws. Foronto W 11-10 4/12/2009 ws. Portland W 14-10 4/12/2012 ws.	1/7/2005	vs. Toronto	L 13-15	1/12/2008	@ Rochester	W 14-9	1/22/2011	vs. Toronto	W 15-14
1/28/2005 Philadelphia W 15-10 2/8/2008 Calgary W 17-9 2/11/2011 Philadelphia W 16-7 1/29/2005 Vs. Philadelphia W 20-16 2/10/2008 Philadelphia W 16-7 2/11/2005 Vs. Anaheim W 20-9 2/15/2008 Philadelphia U 15-10 U	1/21/2005	@ Minnesota	W 15-10	1/19/2008	vs. NY Titans	W 17-13	1/29/2011	@ Toronto	L 5-8
1/29/2005 vs. Philadelphia W 20-16 2/10/2008 e NY Titans L 9-10 2/19/2011 vs. Philadelphia L 9-10 2/11/2005 e Rochester W 11-7 2/16/2008 e Toronto L 8-11 3/5/2011 vs. Rochester W 11-8 2/19/2005 vs. Philadelphia L 8-14 2/24/2008 e Chicago W 13-8 3/12/2011 vs. Boston W 9-8 2/25/2005 vs. Philadelphia L 8-14 2/24/2008 e Chicago W 13-8 3/12/2011 e Minnesota W 12-10 3/12/2001 vs. Boston W 12-10 3/12/2005 e Minnesota W 14-12 3/12/2008 vs. Philadelphia W 11-7 4/2/2011 e Minnesota W 12-9 3/11/2005 e Minnesota W 13-11 3/22/2008 vs. Gronto L 9-13 4/8/2011 e Toronto W 11-8 3/19/2005 e Rochester L 11-12 4/5/2008 vs. Colorado W 12-11 4/9/2011 e Rochester W 9-8 3/16/2005 vs. Toronto L 8-12 4/12/2008 vs. Colorado W 12-11 4/9/2011 vs. Rochester W 9-8 3/16/2005 vs. Toronto L 8-12 4/12/2008 vs. Colorado W 13-9 4/23/2011 vs. Rochester L 9-15 4/9/2008 vs. Colorado W 14-10 4/30/2011 vs. Rochester L 9-15 4/9/2005 vs. San Jose W 11-9 4/26/2008 vs. Portland W 14-10 4/30/2011 vs. Rochester L 9-15 4/16/2015 vs. Rochester L 9-15 5/17/2008 vs. Portland W 14-10 4/30/2011 vs. Toronto L 11-12 4/16/2015 vs. Rochester L 9-15 5/17/2008 vs. Portland W 14-10 4/30/2011 vs. Toronto L 11-12 4/16/2015 vs. Rochester L 9-15 5/17/2008 vs. Portland W 14-10 4/30/2011 vs. Toronto W 14-10 4/16/2015 vs. Portland W 14-10 4/30/2011 vs. Toronto W 14-10 4/16/2015 vs. Portland W 14-10 4/30/2011 vs. Toronto W 14-10 4/16/2016 vs. Toronto W 13-11 1/16/2009 vs. Portland W 14-10 4/16/2012 vs. Portland L 10-11 4/16/2009 e Toronto W 8-6 L/16/2012 vs. Portland L 10-11 4/16/2009 e Toronto W 13-8 3/16/2012 e Poliadelphia L 10-11 4/16/2009 e Toronto W	1/22/2005	@ Colorado	L 8-11	1/26/2008		L 14-15	2/4/2011	vs. Minnesota	W 15-12
1/29/2005 vs. Philadelphia W 20-16 2/10/2008 e NY Titans L 9-10 2/19/2011 vs. Philadelphia L 9-10 2/11/2005 e Rochester W 11-7 2/16/2008 e Toronto L 8-11 3/5/2011 vs. Rochester W 11-8 2/19/2005 vs. Philadelphia L 8-14 2/24/2008 e Chicago W 13-8 3/12/2011 vs. Boston W 9-8 2/25/2005 vs. Philadelphia L 8-14 2/24/2008 e Chicago W 13-8 3/12/2011 e Minnesota W 12-10 3/12/2001 vs. Boston W 12-10 3/12/2005 e Minnesota W 14-12 3/12/2008 vs. Philadelphia W 11-7 4/2/2011 e Minnesota W 12-9 3/11/2005 e Minnesota W 13-11 3/22/2008 vs. Gronto L 9-13 4/8/2011 e Toronto W 11-8 3/19/2005 e Rochester L 11-12 4/5/2008 vs. Colorado W 12-11 4/9/2011 e Rochester W 9-8 3/16/2005 vs. Toronto L 8-12 4/12/2008 vs. Colorado W 12-11 4/9/2011 vs. Rochester W 9-8 3/16/2005 vs. Toronto L 8-12 4/12/2008 vs. Colorado W 13-9 4/23/2011 vs. Rochester L 9-15 4/9/2008 vs. Colorado W 14-10 4/30/2011 vs. Rochester L 9-15 4/9/2005 vs. San Jose W 11-9 4/26/2008 vs. Portland W 14-10 4/30/2011 vs. Rochester L 9-15 4/16/2015 vs. Rochester L 9-15 5/17/2008 vs. Portland W 14-10 4/30/2011 vs. Toronto L 11-12 4/16/2015 vs. Rochester L 9-15 5/17/2008 vs. Portland W 14-10 4/30/2011 vs. Toronto L 11-12 4/16/2015 vs. Rochester L 9-15 5/17/2008 vs. Portland W 14-10 4/30/2011 vs. Toronto W 14-10 4/16/2015 vs. Portland W 14-10 4/30/2011 vs. Toronto W 14-10 4/16/2015 vs. Portland W 14-10 4/30/2011 vs. Toronto W 14-10 4/16/2016 vs. Toronto W 13-11 1/16/2009 vs. Portland W 14-10 4/16/2012 vs. Portland L 10-11 4/16/2009 e Toronto W 8-6 L/16/2012 vs. Portland L 10-11 4/16/2009 e Toronto W 13-8 3/16/2012 e Poliadelphia L 10-11 4/16/2009 e Toronto W	1/28/2005		W 15-10	2/8/2008	@ Calgary	W 17-9	2/12/2011	@ Philadelphia	W 16-7
21912005 Rochester W 11-7 21612008 vs. Minnesota W 16-14 36/2011 Resoton W 9-8 2265/2005 vs. Philadelphia U 9-8 2265/2005 Resoton W 14-12 31/12008 vs. Philadelphia W 21-12 31/12001 vs. Boston W 12-10 31/12005 Resoton W 14-12 31/12008 vs. Minnesota W 11-7 4/2/2011 vs. Washington Stealth U 9-10 31/18/2005 vs. Minnesota W 13-11 3/8/2008 vs. Minnesota W 11-7 4/2/2011 vs. Washington Stealth U 9-10 31/18/2005 vs. Minnesota W 13-11 3/8/22008 vs. Toronto U 11-8 4/9/2011 Resotester W 9-8 3/26/2005 vs. Toronto U 18-12 4/12/2008 vs. Colorado W 12-11 4/9/2011 Resotester U 9-16 4/12/2005 vs. Toronto U 18-12 4/12/2008 vs. Colorado W 12-11 4/9/2011 vs. Boston U 9-16 4/12/2005 vs. Toronto U 18-12 4/12/2008 vs. Chicago W 13-9 4/23/2011 vs. Boston U 9-16 4/12/2005 vs. Toronto U 18-12 4/12/2008 vs. Portland W 14-10 4/30/2011 vs. Boston W 11-10 4/12/2005 vs. Toronto U 18-12 4/12/2008 vs. Portland W 14-10 4/30/2011 vs. Toronto U 11-12 4/12/2005 vs. Portland W 14-10 4/30/2011 vs. Toronto U 11-12 4/12/2005 vs. Portland W 14-10 4/30/2011 vs. Toronto U 11-12 4/12/2005 vs. Portland W 14-10 4/30/2011 vs. Toronto U 11-12 4/12/2005 vs. Portland W 14-10 4/30/2011 vs. Toronto U 11-12 4/12/2005 vs. Portland W 14-10 4/30/2011 vs. Toronto U 11-12 4/12/2005 vs. Portland W 14-10 4/30/2011 vs. Toronto U 11-12 4/12/2005 vs. Portland W 14-10 4/30/2011 vs. Toronto U 11-12 4/12/2005 vs. Portland U 11-12 4/12/2005 vs. Toronto U 11-12 4/12/2005 vs. Portland U 11-12 4/12/2005 vs. Portland U 11-12 4/12/2012 Resolute W 11-12 4/12/2005 vs. Toronto U 11-12 4/12/2005 Resolute W 11-12 4/12/	1/29/2005	vs. Philadelphia	W 20-16	2/10/2008		L 9-10	2/19/2011	vs. Philadelphia	L 9-10
225/2005 vs. Philadelphia L. 8-14 2/24/2008 Chicago W. 13-8 3/12/2011 vs. Boston W. 12-10 3/4/2005 Chronto W. 14-12 3/1/2008 vs. Philadelphia W. 12-13 3/27/2011 vs. Washington Stealth U. 9-10 3/18/2005 vs. Minnesota W. 23-16 3/8/2008 vs. Minnesota W. 11-7 4/2/2011 vs. Washington Stealth U. 9-10 3/18/2005 vs. Minnesota W. 13-11 3/22/2008 vs. Cotorato U. 9-13 4/8/2011 Chronto W. 11-8 3/19/2005 vs. Gochester U. 11-12 4/12/2008 Chronto U. 9-13 4/8/2011 Chronto W. 11-8 3/19/2005 vs. Foronto U. 8-12 4/12/2008 Chronto W. 12-11 4/16/2011 vs. Boston U. 9-16 4/1/2005 vs. Rochester W. 11-9 4/19/2008 vs. Colicago W. 13-9 4/23/2011 vs. Rochester U. 9-15 4/12/2008 vs. Porland W. 14-10 4/30/2011 vs. Roston W. 11-10 4/16/2005 vs. Rochester U. 14-19 5/10/2008 vs. Philadelphia W. 14-12 5/7/2011 vs. Toronto U. 11-12 4/12/2008 vs. Philadelphia W. 14-12 5/7/2011 vs. Toronto U. 11-12 4/12/2008 vs. Philadelphia W. 14-12 5/7/2011 vs. Toronto U. 11-12 4/12/2005 vs. Rochester U. 14-19 5/10/2008 vs. Philadelphia W. 14-12 5/7/2011 vs. Toronto U. 11-12 4/12/2005 vs. Rochester U. 14-19 5/10/2008 vs. Porland W. 14-13 Vs. Toronto U. 14-12 Vs. Toronto U. 14-12 U. 14-13 U. 14-13	2/11/2005	vs. Anaheim	W 20-9	2/15/2008	@ Toronto	L 8-11	3/5/2011	vs. Rochester	W 11-8
34/19005	2/19/2005	@ Rochester	W 11-7	2/16/2008	vs. Minnesota	W 16-14	3/6/2011	@ Boston	W 9-8
34/2005	2/25/2005	vs. Philadelphia	L 8-14	2/24/2008	@ Chicago	W 13-8	3/12/2011	vs. Boston	W 12-10
	3/4/2005	•	W 14-12	3/1/2008		W 21-12	3/27/2011	@ Minnesota	W 12-9
3/18/2005 vs. Minnesota W 13-11 3/22/2008 vs. Toronto L 9-13 4/8/2011 @ Toronto W 11-8 3/19/2005 @ Rochester L 11-12 4/5/2008 vs. Colorado W 12-11 4/9/2011 @ Rochester W 9-8 3/26/2005 vs. Toronto L 8-12 4/12/2008 @ Rochester L 6-11 4/16/2011 vs. Boston L 9-16 4/1/2005 vs. Rochester W 11-9 4/19/2008 vs. Chicago W 13-9 4/23/2011 vs. Rochester L 9-15 4/9/2005 @ Calgary W 14-9 4/26/2008 vs. Portland W 14-10 4/30/2011 vs. Boston W 11-10 4/16/2005 vs. San Jose W 13-10 5/2/2008 vs. Philadelphia W 14-12 5/7/2011 vs. Toronto L 11-12 4/23/2005 vs. Rochester L 14-19 5/10/2008 vs. Py 11-10 W 14-12 5/7/2011 vs. Toronto W 11-10 4/23/2005 vs. Rochester L 14-19 5/10/2008 vs. Py 11-10 W 14-12 5/7/2011 vs. Toronto W 14-12 4/23/2005 vs. Rochester L 14-19 5/10/2008 vs. Py 11-10 W 14-12 5/7/2011 vs. Toronto W 14-10 4/23/2006 @ Toronto W 13-11 Date Opponent Result 1/21/2012 @ Rochester W 12-9 4/23/2006 ws. Toronto W 13-10 1/3/2009 vs. Philadelphia W 15-11 1/27/2012 vs. Philadelphia L 10-13 4/28/2006 ws. Portland W 16-6 1/16/2009 ws. Rochester W 23-6 2/4/2012 vs. Washington Stealth L 10-11 4/218/2006 ws. Minnesota W 14-9 1/29/2009 @ Hemonton W 13-8 3/3/2012 vs. Colorado L 13-16 4/42/2006 ws. Minnesota W 14-13 2/20/2009 @ Toronto W 13-8 3/10/2012 @ Rochester L 10-13 4/42/2006 ws. Minnesota W 14-13 2/20/2009 @ Toronto W 13-16 3/14/2012 ws. Minnesota W 13-10 4/42/2006 ws. Rochester W 14-13 2/20/2009 @ Toronto W 13-8 3/14/2012 ws. Minnesota W 13-10 4/42/2006 ws. Rochester W 14-13 2/20/2009 ws. Fortland W 14-4 4/7/2012 ws. Philadelphia W 15-11 4/42/2006 ws. Rochester W 14-13 3/14/2009 ws. Fortland W 14-4 4/7/2012 ws. Philadelphia W 15-13 4/42/2006 ws. Rochester W 14-13 3/42/2009 ws. Fortland W 14-4 4/7/2012		_			•				
3/19/2005 @ Rochester L 11-12 4/5/2008 vs. Colorado W 12-11 4/9/2011 @ Rochester W 9-8 3/26/2005 vs. Toronto L 8-12 4/19/2008 @ Rochester L 6-11 4/16/2011 vs. Boston L 9-16 4/1/2005 vs. Rochester W 11-9 4/19/2008 vs. Chicago W 13-9 4/23/2011 vs. Rochester L 9-15 4/9/2005 vs. San Jose W 13-10 5/2/2008 vs. Portland W 14-10 4/30/2011 vs. Boston W 11-10* 4/16/2005 vs. San Jose W 13-10 5/2/2008 vs. Portland W 14-12* 5/7/2011 vs. Toronto L 11-12* 4/23/2005 vs. Rochester L 14-19* 5/10/2008 vs. Portland W 14-12* 5/7/2011 vs. Toronto L 11-12* 4/23/2005 vs. Rochester L 14-19* 5/10/2008 vs. Portland W 14-12* 5/7/2011 vs. Toronto L 11-12* 4/23/2005 vs. Rochester L 14-19* 5/10/2008 vs. Portland W 14-13* 5/10/2011 vs. Toronto W 14-10* 4/23/2005 vs. Toronto W 13-11 Date Opponent Result 1/21/2012 @ Rochester W 12-9* 4/23/2006 vs. Toronto W 13-10 1/3/2009 vs. Philadelphia W 15-11 1/2/2012 @ Rochester W 12-9* 4/23/2006 vs. Toronto W 13-10 1/3/2009 vs. Rochester W 23-6 1/28/2012 @ Minnesota L 11-12* 4/218/2006 vs. Minnesota W 14-9 1/29/2009 @ Minnesota W 13-8 3/3/2012 vs. Colorado L 13-14* 4/218/2006 vs. Minnesota W 14-9 1/29/2009 @ Philadelphia L 11-13 3/10/2012 vs. Coronto W 21-14* 4/218/2006 ws. Minnesota W 14-13 2/26/2009 @ Foronto W 25-10 3/16/2012 vs. Minnesota W 14-10* 4/18/2006 ws. Rochester W 14-13 2/26/2009 @ Foronto W 15-16 3/24/2012 vs. Colorado W 13-10* 4/18/2006 ws. Rochester W 14-13 2/28/2009 vs. Forland W 14-15* 3/31/2012 vs. Toronto W 21-14* 4/218/2006 ws. Rochester W 14-13 3/12/2009 vs. Forland W 14-15* 3/12/2012 vs. Toronto W 21-14* 4/218/2006 ws. Rochester W 14-13 3/12/2009 vs. Forland W 14-16* 3/12/2012 vs. Forland W 14-16* 4/18/2006 ws. Rochester W 14-13 3/12/2009 vs. Forland W									
3/26/2005 vs. Toronto									
41/12005 vs. Rochester W 11-9 4/19/2008 vs. Chicago W 13-9 4/23/2011 vs. Rochester L 9-15 4/9/2005 e Calgary W 14-9 4/26/2008 vs. Portland W 14-10 4/30/2011 vs. Boston W 11-10* 4/16/2005 vs. San Jose W 13-10 5/2/2008 vs. Priland W 14-12* 5/7/2011 vs. Toronto L 11-12* 4/23/2005 vs. Rochester L 14-19* 5/10/2008 vs. Priland W 14-13** 2018 ESASON 2006 SEASON vs. Foronto Result 2009 SEASON Date Opponent Result 1/13/2006 © Toronto W 13-11 Date Opponent Result 1/14/2012 ex Rochester W 12-9 1/21/2006 vs. Toronto W 13-10 1/3/2009 vs. Philadelphia W 15-11 1/27/2012 ex Rochester W 12-9 1/28/2006 ex Rochester L 10-11 1/10/2009 ex Toronto W 8-6 1/28/2012 ex Mainesota L 10-13 1/28/2006 vs. Portland <td></td> <td></td> <td></td> <td></td> <td></td> <td></td> <td></td> <td>-</td> <td></td>								-	
4/9/2005 @ Calgary W 14-9 4/26/2008 vs. Portland W 14-10 4/30/2011 vs. Boston W 11-10* 4/16/2005 vs. San Jose W 13-10 5/10/2008 vs. Philadelphia W 14-12* 57/7/201 vs. Toronto L 11-12* 4/23/2005 vs. Rochester L 14-19* 5/10/2008 vs. Portland W 14-13*\$ 2012 SEASON 2008 SEASON Date Opponent Result Date Opponent Result 1/13/2006 @ Toronto W 13-11 Date Opponent Result 1/21/2012 @ Rochester W 12-10 1/13/2006 @ Toronto W 13-10 1/3/2009 vs. Philadelphia W 15-11 1/27/2012 @ Rochester W 12-10 1/13/2006 ws. Toronto W 13-10 1/3/2009 vs. Portnato W 8-6 1/28/2012 vs. Philadelphia L 10-13 1/13/2006 vs. Torottad W 16-6 1/16/2009 g Minnesota W 10-9 2/12/2012 ws. Mashington Stealth L 10-13 2/11/2006 vs. Mi									
4/16/2005 vs. San Jose W 13-10 5/2/2008 vs. Philadelphia W 14-12* 5/7/2011 vs. Toronto L 11-12* 4/23/2005 vs. Rochester L 14-19* 5/10/2008 vs. Py Titans W 19-12* Toronto L 11-12* 2008 SEASUN Date Opponent Result 2009 SEASUN Date Opponent Result 1/13/2006 © Toronto W 13-11 Date Opponent Result 1/12/2012 ex Coronto W 14-10* 1/21/2006 vs. Toronto W 13-11 Date Opponent Result 1/12/12012 ex Coronto W 12-10* 1/21/2006 vs. Toronto W 13-10 1/3/2009 vs. Philadelphia W 15-11 1/21/2020 vs. Philadelphia L 10-13 1/28/2006 vs. Sortland W 16-6 1/16/2009 vs. Rochester W 23-6 1/28/2012 ex Mashington Stealth L 10-13 2/11/2006 vs. Portland W 16-6 1/16/2009 vs. Rochester W 23-6 2/12/2012 e Philadelphia L 10-13									
4/23/2005 vs. Rochester L 14-19* 5/10/2008 vs. Ny Titans vs. Portland W 19-12* vs. Portland 2018 SEASUN 2006 SEASUN Date Opponent Result 1/14/2012 vs. Toronto W1-10 Date Opponent Result 1/14/2012 vs. Toronto W1-10 1/14/2006 vs. Toronto W13-10 Date Opponent Result 1/12/2012 vs. Philadelphia L 10-13 1/12/2006 vs. Toronto W13-10 Date Opponent Result 1/21/2012 vs. Philadelphia L 10-13 1/28/2006 vs. Toronto W13-10 1/3/2009 vs. Philadelphia W15-11 1/22/2012 vs. Philadelphia L 10-13 1/12/2006 ws. Philadelphia W15-11 1/28/2001 vs. Mashington Stealth L 10-11 2/10/2006 vs. Portland Philadelphia Discover Vs.		0 ,							
Solution Solution		*					3///2011	vs. Toronto	L 11 12
Date Opponent Result 2003 SEASON Date Date Opponent Opponented Opponent Opponentation Opponent Opponentation Opponentation Opponentation Opponentation Oppo	4/23/2003	vs. Rochester	L 14-17				auta echeur	ı	
Date Opponent Result 2009 SEASON 1/14/2012 vs. Toronto W 14-10 1/13/2006 @ Toronto W 13-11 Date Opponent Result 1/21/2012 @ Rochester W 12-9 1/21/2006 vs. Toronto W 13-10 1/3/2009 vs. Philadelphia W 15-11 1/27/2012 vs. Philadelphia L 10-13 1/28/2006 @ Rochester L 10-11 1/10/2009 w Toronto W 8-6 1/28/2012 @ Minnesota L 11-19 2/10/2006 vs. Portland W 16-6 1/16/2009 w Rochester W 23-6 2/4/2012 vs. Washington Stealth L 10-11 2/11/2006 @ Philadelphia L 9-10 1/24/2009 @ Edmonton W 13-8 3/3/2012 vs. Washington Stealth L 10-13 3/4/2006 vs. Minnesota W 14-9 1/29/2009 @ Edmonton W 13-8 3/3/2012 vs. Colorado L 13-14 2/18/2006 vs. Minnesota L 8-11 2/6/2009 @ Philadelphia L 11-13 3/10/2012 @ Rochester L 10-13 </th <th>auue etveur</th> <th>ı</th> <th></th> <th>3/17/2000</th> <th>vs. i ortiana</th> <th>VV 14-13 ψ</th> <th></th> <th></th> <th>Dogula</th>	auue etveur	ı		3/17/2000	vs. i ortiana	VV 14-13 ψ			Dogula
1/13/2006 @ Toronto W 13-11 Date Opponent Result 1/21/2012 @ Rochester W 12-9 1/21/2006 vs. Toronto W 13-10 1/3/2009 vs. Philadelphia W 15-11 1/27/2012 vs. Philadelphia L 10-13 1/28/2006 @ Rochester L 10-11 1/10/2009 @ Toronto W 8-6 1/28/2012 ws. Philadelphia L 11-19 2/10/2006 vs. Portland W 16-6 1/16/2009 vs. Rochester W 23-6 2/4/2012 vs. Washington Stealth L 10-11 2/11/2006 @ Philadelphia L 9-10 1/24/2009 @ Minnesota W 10-9 2/12/2012 @ Philadelphia L 13-14 2/18/2006 vs. Minnesota W 14-9 1/29/2009 @ Edmonton W 13-8 3/3/2012 vs. Colorado L 13-16 3/4/2006 vs. Minnesota L 8-11 2/6/2009 @ Philadelphia L 11-13 3/10/2012 @ Rochester L 10-13 3/18/2006 vs. Toronto L 8-10 2/14/2009 vs. Toronto W 25-10 3/16/2012			D14	2000 65160	A/				
1/21/2006 vs. Toronto W 13-10 1/3/2009 vs. Philadelphia W 15-11 1/27/2012 vs. Philadelphia L 10-13 1/28/2006 @ Rochester L 10-11 1/10/2009 @ Toronto W 8-6 1/28/2012 @ Minnesota L 11-19 2/10/2006 vs. Portland W 16-6 1/16/2009 vs. Rochester W 23-6 2/4/2012 vs. Washington Stealth L 10-11 2/18/2006 @ Philadelphia L 9-10 1/24/2009 @ Minnesota W 10-9 2/12/2012 @ Philadelphia L 13-14 2/18/2006 vs. Minnesota W 14-9 1/29/2009 @ Edmonton W 13-8 3/3/2012 vs. Colorado L 13-16 3/4/2006 vs. Minnesota L 8-11 2/6/2009 @ Philadelphia L 11-13 3/10/2012 @ Rochester L 10-13 3/18/2006 vs. Montesota L 8-10 2/14/2009 ws. Toronto W 25-10 3/16/2012 @ Toronto W 23-10 3/24/2006 @ Minnesota W 13-11 2/28/2009 vs. Minnesota L 15-16 3/24/						D14			
1/28/2006 @ Rochester L 10-11 1/10/2009 @ Toronto W 8-6 1/28/2012 @ Minnesota L 11-19 2/10/2006 vs. Portland W 16-6 1/16/2009 vs. Rochester W 23-6 2/4/2012 vs. Washington Stealth L 10-11 2/11/2006 @ Philadelphia L 9-10 1/24/2009 @ Minnesota W 10-9 2/12/2012 @ Philadelphia L 13-14 2/18/2006 vs. Minnesota W 14-9 1/29/2009 @ Edmonton W 13-8 3/3/2012 vs. Colorado L 13-14 3/4/2006 vs. Minnesota L 8-11 2/6/2009 @ Philadelphia L 11-13 3/10/2012 @ Rochester L 10-13 3/18/2006 vs. Toronto L 8-10 2/14/2009 vs. Toronto W 25-10 3/16/2012 @ Rochester L 10-13 3/18/2006 @ Rochester W 14-13 2/20/2009 ws. Toronto W 17-16 3/17/2012 vs. Minnesota W 13-10 3/24/2006 @ Minnesota W 13-11 2/28/2009 vs. Minnesota L 15-16 3/24/2012 <td></td> <td></td> <td></td> <td></td> <td></td> <td></td> <td></td> <td>9</td> <td></td>								9	
2/10/2006 vs. Portland W 16-6 1/16/2009 vs. Rochester W 23-6 2/4/2012 vs. Washington Stealth L 10-11 2/11/2006 @ Philadelphia L 9-10 1/24/2009 @ Minnesota W 10-9 2/12/2012 @ Philadelphia L 13-14 2/18/2006 vs. Minnesota W 14-9 1/29/2009 @ Edmonton W 13-8 3/3/2012 vs. Colorado L 13-16 3/4/2006 vs. Minnesota L 8-11 2/6/2009 @ Philadelphia L 11-13 3/10/2012 @ Rochester L 10-13 3/11/2006 vs. Toronto L 8-10 2/14/2009 vs. Toronto W 25-10 3/16/2012 @ Toronto W 21-14 3/18/2006 @ Rochester W 14-13 2/20/2009 ws. Toronto W 17-16 3/17/2012 vs. Minnesota W 13-10 3/24/2006 @ Minnesota W 13-11 2/28/2009 vs. Minnesota L 15-16 3/24/2012 @ Calgary L 6-17 3/31/2006 W San Jose W 11-9 3/21/2009 vs. Portland W 14-4 4/7/2012								-	
2/11/2006 @ Philadelphia L 9-10 1/24/2009 @ Minnesota W 10-9 2/12/2012 @ Philadelphia L 13-14 2/18/2006 vs. Minnesota W 14-9 1/29/2009 @ Edmonton W 13-8 3/3/2012 vs. Colorado L 13-16 3/4/2006 vs. Minnesota L 8-11 2/6/2009 @ Philadelphia L 11-13 3/10/2012 @ Rochester L 10-13 3/11/2006 vs. Toronto L 8-10 2/14/2009 vs. Toronto W 25-10 3/16/2012 @ Toronto W 21-14 3/18/2006 @ Rochester W 14-13 2/20/2009 @ Toronto W 17-16 3/17/2012 vs. Minnesota W 13-10 3/24/2006 @ Minnesota W 13-11 2/28/2009 vs. Minnesota L 15-16 3/24/2012 @ Calgary L 6-17 3/25/2006 vs. Rochester W 18-13 3/14/2009 @ Rochester L 14-15 3/31/2012 vs. Philadelphia W 17-16 4/1/2006 @ San Jose W 11-9 3/21/2009 vs. NY Titans L 9-11 4/14/2012									
2/18/2006 vs. Minnesota W 14-9 1/29/2009 @ Edmonton W 13-8 3/3/2012 vs. Colorado L 13-16 3/4/2006 vs. Minnesota L 8-11 2/6/2009 @ Philadelphia L 11-13 3/10/2012 @ Rochester L 10-13 3/11/2006 vs. Toronto L 8-10 2/14/2009 vs. Toronto W 25-10 3/16/2012 @ Toronto W 21-14 3/18/2006 @ Rochester W 14-13 2/20/2009 @ Toronto W 17-16 3/17/2012 vs. Minnesota W 13-10 3/24/2006 @ Minnesota W 13-11 2/28/2009 vs. Minnesota L 15-16 3/24/2012 @ Calgary L 6-17 3/25/2006 vs. Rochester W 18-13 3/14/2009 @ Rochester L 14-15 3/31/2012 vs. Toronto L 9-15 3/31/2006 @ San Jose W 11-9 3/21/2009 vs. Portland W 14-4 4/7/2012 vs. Philadelphia W 17-7 4/12006 @ Arizona W 13-10 3/28/2009 vs. NY Titans L 9-11 4/14/2012 @ Ed								C	
3/4/2006 vs. Minnesota L 8-11 2/6/2009 @ Philadelphia L 11-13 3/10/2012 @ Rochester L 10-13 3/11/2006 vs. Toronto L 8-10 2/14/2009 vs. Toronto W 25-10 3/16/2012 @ Toronto W 21-14 3/18/2006 @ Rochester W 14-13 2/20/2009 @ Toronto W 17-16 3/17/2012 vs. Minnesota W 13-10 3/24/2006 @ Minnesota W 13-11 2/28/2009 vs. Minnesota L 15-16 3/24/2012 @ Calgary L 6-17 3/25/2006 vs. Rochester W 18-13 3/14/2009 @ Rochester L 14-15 3/31/2012 vs. Toronto L 9-15 3/31/2006 @ San Jose W 11-9 3/21/2009 vs. Portland W 14-4 4/7/2012 vs. Philadelphia W 17-7 4/1/2006 @ Arizona W 13-10 3/28/2009 vs. NY Titans L 9-11 4/14/2012 @ Edmonton L 8-11 4/8/2006 vs. Colorado W 14-12 4/4/2009 @ Boston W 13-9 4/28/2012 @ Washing		•						1	
3/11/2006 vs. Toronto L 8-10 2/14/2009 vs. Toronto W 25-10 3/16/2012 @ Toronto W 21-14 3/18/2006 @ Rochester W 14-13 2/20/2009 @ Toronto W 17-16 3/17/2012 vs. Minnesota W 13-10 3/24/2006 @ Minnesota W 13-11 2/28/2009 vs. Minnesota L 15-16 3/24/2012 @ Calgary L 6-17 3/25/2006 vs. Rochester W 18-13 3/14/2009 @ Rochester L 14-15 3/31/2012 vs. Toronto L 9-15 3/31/2006 @ San Jose W 11-9 3/21/2009 vs. Portland W 14-4 4/7/2012 vs. Philadelphia W 17-7 4/1/2006 @ Arizona W 13-10 3/28/2009 vs. NY Titans L 9-11 4/14/2012 @ Edmonton L 8-11 4/8/2006 vs. Colorado W 14-12 4/4/2009 @ Boston W 15-11 4/21/2012 vs. Rochester W 14-9 4/14/2006 vs. Philadelphia W 8-7 4/10/2009 vs. Rochester W 13-9 4/28/2012 @ Was									
3/18/2006 @ Rochester W 14-13 2/20/2009 @ Toronto W 17-16 3/17/2012 vs. Minnesota W 13-10 3/24/2006 @ Minnesota W 13-11 2/28/2009 vs. Minnesota L 15-16 3/24/2012 @ Calgary L 6-17 3/25/2006 vs. Rochester W 18-13 3/14/2009 @ Rochester L 14-15 3/31/2012 vs. Toronto L 9-15 3/31/2006 @ San Jose W 11-9 3/21/2009 vs. Portland W 14-4 4/7/2012 vs. Philadelphia W 17-7 4/1/2006 @ Arizona W 13-10 3/28/2009 vs. NY Titans L 9-11 4/14/2012 @ Edmonton L 8-11 4/8/2006 vs. Colorado W 14-12 4/4/2009 @ Boston W 15-11 4/21/2012 vs. Rochester W 14-9 4/14/2006 vs. Philadelphia W 8-7 4/10/2009 vs. Rochester W 13-9 4/28/2012 @ Washington Stealth W 17-16 4/15/2006 vs. Minnesota W 11-10* 4/18/2009 vs. Boston L 12-13 Vs. Foronto					•				
3/24/2006 @ Minnesota W 13-11 2/28/2009 vs. Minnesota L 15-16 3/24/2012 @ Calgary L 6-17 3/25/2006 vs. Rochester W 18-13 3/14/2009 @ Rochester L 14-15 3/31/2012 vs. Toronto L 9-15 3/31/2006 @ San Jose W 11-9 3/21/2009 vs. Portland W 14-4 4/7/2012 vs. Philadelphia W 17-7 4/1/2006 @ Arizona W 13-10 3/28/2009 vs. NY Titans L 9-11 4/14/2012 @ Edmonton L 8-11 4/8/2006 vs. Colorado W 14-12 4/4/2009 @ Boston W 15-11 4/21/2012 vs. Rochester W 14-9 4/14/2006 vs. Philadelphia W 8-7 4/10/2009 vs. Rochester W 13-9 4/28/2012 @ Washington Stealth W 17-16 4/15/2006 ws. Minnesota W 11-10* 4/18/2009 vs. Boston L 12-13 Vs. Toronto L 6-7* 4/29/2006 vs. Rochester W 15-10* 5/2/2009 vs. Boston W 11-8* Vs. Location Vs. Toronto <td></td> <td></td> <td></td> <td></td> <td></td> <td></td> <td></td> <td></td> <td></td>									
3/25/2006 vs. Rochester W 18-13 3/14/2009 @ Rochester L 14-15 3/31/2012 vs. Toronto L 9-15 3/31/2006 @ San Jose W 11-9 3/21/2009 vs. Portland W 14-4 4/7/2012 vs. Philadelphia W 17-7 4/1/2006 @ Arizona W 13-10 3/28/2009 vs. NY Titans L 9-11 4/14/2012 @ Edmonton L 8-11 4/8/2006 vs. Colorado W 14-12 4/4/2009 @ Boston W 15-11 4/21/2012 vs. Rochester W 14-9 4/14/2006 vs. Philadelphia W 8-7 4/10/2009 vs. Rochester W 13-9 4/28/2012 @ Washington Stealth W 17-16 4/15/2006 @ Philadelphia L 11-14 4/11/2009 ws. Boston L 12-13 E 0-7* E 0-7* 4/23/2006 vs. Minnesota W 15-10* 5/2/2009 vs. Boston W 11-8* E 0-7* E 0-7*	3/18/2006		W 14-13	2/20/2009	@ Toronto	W 17-16	3/17/2012		W 13-10
3/31/2006 @ San Jose W 11-9 3/21/2009 vs. Portland W 14-4 4/7/2012 vs. Philadelphia W 17-7 4/1/2006 @ Arizona W 13-10 3/28/2009 vs. NY Titans L 9-11 4/14/2012 @ Edmonton L 8-11 4/8/2006 vs. Colorado W 14-12 4/4/2009 @ Boston W 15-11 4/21/2012 vs. Rochester W 14-9 4/14/2006 vs. Philadelphia W 8-7 4/10/2009 vs. Rochester W 13-9 4/28/2012 @ Washington Stealth W 17-16 4/15/2006 @ Philadelphia L 11-14 4/11/2009 @ NY Titans L 9-12 5/5/2012 @ Toronto L 6-7* 4/23/2006 vs. Minnesota W 11-10* 4/18/2009 vs. Boston L 12-13 Vs. Winnesota W 15-10* 5/2/2009 vs. Boston W 11-8* Vs. Vs. Vs. Vs. Philadelphia	3/24/2006	@ Minnesota	W 13-11	2/28/2009	vs. Minnesota	L 15-16	3/24/2012	@ Calgary	L 6-17
4/1/2006 @ Arizona W 13-10 3/28/2009 vs. NY Titans L 9-11 4/14/2012 @ Edmonton L 8-11 4/8/2006 vs. Colorado W 14-12 4/4/2009 @ Boston W 15-11 4/21/2012 vs. Rochester W 14-9 4/14/2006 vs. Philadelphia W 8-7 4/10/2009 vs. Rochester W 13-9 4/28/2012 @ Washington Stealth W 17-16 4/15/2006 @ Philadelphia L 11-14 4/11/2009 @ NY Titans L 9-12 5/5/2012 @ Toronto L 6-7* 4/23/2006 vs. Minnesota W 11-10* 4/18/2009 vs. Boston L 12-13 4/29/2006 vs. Rochester W 15-10* 5/2/2009 vs. Boston W 11-8*	3/25/2006	vs. Rochester	W 18-13	3/14/2009	@ Rochester	L 14-15	3/31/2012	vs. Toronto	L 9-15
4/8/2006 vs. Colorado W 14-12 4/4/2009 @ Boston W 15-11 4/21/2012 vs. Rochester W 14-9 4/14/2006 vs. Philadelphia W 8-7 4/10/2009 vs. Rochester W 13-9 4/28/2012 @ Washington Stealth W 17-16 4/15/2006 @ Philadelphia L 11-14 4/11/2009 @ NY Titans L 9-12 5/5/2012 @ Toronto L 6-7* 4/23/2006 vs. Minnesota W 11-10* 4/18/2009 vs. Boston L 12-13 4/29/2006 vs. Rochester W 15-10* 5/2/2009 vs. Boston W 11-8*									
4/14/2006 vs. Philadelphia W 8-7 4/10/2009 vs. Rochester W 13-9 4/28/2012 @ Washington Stealth W 17-16 4/15/2006 @ Philadelphia L 11-14 4/11/2009 @ NY Titans L 9-12 5/5/2012 @ Toronto L 6-7* 4/23/2006 vs. Minnesota W 11-10* 4/18/2009 vs. Boston L 12-13 4/29/2006 vs. Rochester W 15-10* 5/2/2009 vs. Boston W 11-8*		@ Arizona	W 13-10		vs. NY Titans		4/14/2012		L 8-11
4/15/2006 @ Philadelphia L 11-14 4/11/2009 @ NY Titans L 9-12 5/5/2012 @ Toronto L 6-7* 4/23/2006 vs. Minnesota W 11-10* 4/18/2009 vs. Boston L 12-13 4/29/2006 vs. Rochester W 15-10* 5/2/2009 vs. Boston W 11-8*	4/8/2006	vs. Colorado	W 14-12	4/4/2009	@ Boston	W 15-11	4/21/2012	vs. Rochester	W 14-9
4/23/2006 vs. Minnesota W 11-10* 4/18/2009 vs. Boston L 12-13 4/29/2006 vs. Rochester W 15-10* 5/2/2009 vs. Boston W 11-8*	4/14/2006	vs. Philadelphia	W 8-7	4/10/2009	vs. Rochester	W 13-9	4/28/2012	@ Washington Stealth	W 17-16
4/23/2006 vs. Minnesota W 11-10* 4/18/2009 vs. Boston L 12-13 4/29/2006 vs. Rochester W 15-10* 5/2/2009 vs. Boston W 11-8*		@ Philadelphia	L 11-14	4/11/2009	@ NY Titans	L 9-12	5/5/2012	@ Toronto	L 6-7*
4/29/2006 vs. Rochester W 15-10* 5/2/2009 vs. Boston W 11-8*	4/23/2006	-	W 11-10*	4/18/2009	vs. Boston	L 12-13			
		vs. Rochester			vs. Boston				
	5/13/2006	vs. Colorado	L 9-16*\$	5/9/2009	@ NY Titans	L 3-9*			

ALL-TIME RESULTS

2013 SEASON	1		2015 SEASOI	٧		2016 SEASOI	٧	
Date	Opponent	Result	Date	Opponent	Result	Date	Opponent	Result
1/11/2013	@ Philadelphia	L 8-13	1/2/2015	@ NE Black Wolves	L 8-12	1/9/2016	vs. Calgary	W 10-9
1/12/2013	vs. Minnesota	W 13-12	1/3/2015	vs. Edmonton	W 9-8	1/16/2016	@ Colorado	L 14-15
1/19/2013	@ Rochester	W 14-13	1/17/2015	@ Vancouver Stealth	W 14-13	1/23/2016	vs. Toronto	W 12-6
1/26/2013	vs. Philadelphia	W 14-13	1/23/2015	@ Toronto	L 11-13	1/30/2016	@ NE Black Wolves	L 11-15
2/2/2013	vs. Toronto	L 12-14	1/30/2015	vs. Minnesota	W 15-12	2/6/2016	vs. NE Black Wolves	W 12-10
2/9/2013	vs. Rochester	L 7-15	1/31/2015	@ Rochester	L 11-17	2/14/2016	@ Georgia	W 21-14
2/16/2013	@ Rochester	W 10-6	2/7/2015	@ Calgary	W 15-14	2/19/2016	@ Toronto	L 12-14
2/28/2013	@ Toronto	W 15-13	2/14/2015	vs. Rochester	L 10-15	2/20/2016	vs. Georgia	L 15-19
3/1/2013	vs. Philadelphia	L 10-11	2/21/2015	@ Rochester	L 12-13	2/26/2016	@ Saskatchewan	W 19-18
3/9/2013	vs. Colorado	L 6-12	2/28/2015	vs. Colorado	W 14-11	3/5/2016	@ Vancouver Stealth	W 13-8
3/16/2013	@ Colorado	L 13-16	3/13/2015	vs. Toronto	W 15-12	3/11/2016	vs. Rochester	W 13-10
3/23/2013	vs. Edmonton	L 7-14	3/14/2015	@ Toronto	L 10-11	3/25/2016	vs. Vancouver Stealth	W 17-10
3/29/2013	@ Toronto	L 11-18	3/21/2015	vs. Minnesota	W 12-8	4/2/2016	@ Georgia	W 18-14
4/6/2013	@ Minnesota	L 7-21	4/4/2015	vs. NE Black Wolves	L 11-12	4/9/2016	vs. Rochester	W 14-12
4/13/2013	@ Washington Stealth	W 15-10	4/11/2015	@ Minnesota	W 12-9	4/15/2016	@ Toronto	L 9-12
4/20/2013	vs. Rochester	L 9-10	4/25/2015	vs. Vancouver Stealth	W 17-9	4/16/2016	vs. Toronto	W 14-8
12/28/2013	vs. Philadelphia	L 13-17	4/26/2015	@ NE Black Wolves	W 20-9	4/23/2016	@ Rochester	W 15-13
			5/2/2015	vs. NE Black Wolves	W 20-10	4/30/2016	vs. NE Black Wolves	W 12-7
2014 SEASON			5/8/2015	@ Rochester	L 11-14*	5/16/2016	@ NE Black Wolves	W 15-10*
Date	Opponent	Result				5/21/2016	vs. NE Black Wolves	W 20-15*
1/10/2014	vs. Toronto	W 12-10				5/28/2016	vs. Saskatchewan	L 9-11*\$
1/12/2014	@ Philadelphia	W 12-11				6/4/2016	@ Saskatchewan	L 10-11*\$





TEAM INFORMATION



MIKE BOARD General Manager



CURT MALAWSKYHead Coach/Assistant GM



JOANNA FRENCHCommunications

President: Ken King Governor: John Bear	1
General Manager, Alternate Governor and Director, Business Operations: Mike Board	ł
Assistant Manager, Business Operations:	1
Head Coach and Assistant General Manager:	y
Assistant Coach:	1
Strength and Conditioning Coach:	1
Equipment Manager:	1
Assistant Manager, Communications:	1
Phone:	
Email:jfrench@calgaryflames.com	1
Physical Therapist:Neil Hergot	
Athletic Therapist:	
Broadcast Partners: TSN, TSN GC	

TEAM INFORMATION

ILAW INFORMATION	
Home Arena/Seating Capacity	Scotiabank Saddledome/19,289
NLL Team Established	2001
Colore	Pod White and Black



2017 SCHEDULE

Date	Time	Away	Home
6-Jan	9:00 PM	Vancouver	Calgary
14-Jan	10:00 PM	Calgary	Vancouver
20-Jan	9:30 PM	Calgary	Colorado
28-Jan	9:00 PM	Colorado	Calgary
4-Feb	9:00 PM	Saskatchewan	Calgary
12-Feb	4:00 PM	Toronto	Calgary
18-Feb	9:00 PM	Vancouver	Calgary
25-Feb	8:30 PM	Calgary	Saskatchewan
3-Mar	9:30 PM	Calgary	Colorado
4-Mar	9:00 PM	Georgia	Calgary
11-Mar	7:00 PM	Calgary	Toronto
17-Mar	7:35 PM	Calgary	Georgia
24-Mar	9:30 PM	Calgary	Saskatchewan
26-Mar	3:00 PM	New England	Calgary
1-Apr	7:30 PM	Calgary	Rochester
8-Apr	9:00 PM	Buffalo	Calgary
15-Apr	10:00 PM	Calgary	Vancouver
29-Apr	9:00 PM	Saskatchewan	Calgary

2016 RESULTS

Regular Season Record: 8-10 • Playoffs: 1-2

		, 2
Date	Away	Home
2-Jan	Saskatchewan 10	Calgary 8
9-Jan	Calgary 9	Buffalo 10
15-Jan	Calgary 9	New England 8
30-Jan	Vancouver 13	Calgary 15
5-Feb	Calgary 12	Saskatchewan 19
6-Feb	Georgia 11	Calgary 12
13-Feb	Colorado 13	Calgary 8
20-Feb	Calgary 13	Vancouver 14
28-Feb	Saskatchewan 12	Calgary 11
5-Mar	Rochester 9	Calgary 8
11-Mar	Calgary 15	Toronto 10
19-Mar	Colorado 9	Calgary 13
25-Mar	Calgary 16	Georgia 12
26-Mar	Calgary 12	Colorado 13
2-Apr	Calgary 9	Saskatchewan 11
9-Apr	Vancouver 12	Calgary 16
16-Apr	Calgary 12	Vancouver 13
30-Apr	Toronto 17	Calgary 18
7-May	Calgary 11	Colorado 10
14-May	Saskatchewan 16	Calgary 10
21-May	Calgary 9	Saskatchewan 12

Playoffs in Italics

	2016 REGULAR SEASON STATISTICS																		
#	PLAYER	POS	GP	G	A	PTS	PIM	PPG	PPA	SHG	SHA	GWG	LB	TO	FT	S	SPCT	SOG	FO
17	Dickson, Curtis	F	18	61	46	107	13	13	15	6	1	2	84	75	7	332	.184	223	0-0
77	Shattler, Jeff	F	18	30	57	87	4	4	16	1	5	0	92	56	8	170	.176	125	0-0
14	Berg, Wesley	F	18	27	40	67	16	9	16	1	0	1	88	30	6	200	.135	142	3-6
44	Dobbie, Dane	F	13	26	34	60	4	8	13	2	2	1	46	56	5	176	.148	126	0-0
23	Digby, Tyler	F	18	32	27	59	6	11	3	0	2	0	68	32	2	126	.254	104	0-0
19	OConnor, Reilly	F	18	6	30	36	4	1	4	0	0	0	48	35	3	94	.064	58	0-0
3	MacRae, Dan	D	18	4	17	21	23	0	0	0	1	0	104	20	22	15	.267	12	0-0
21	Leung, Karsen	T	15	9	9	18	2	0	2	2	1	0	81	12	22	36	.250	29	0-0
33	Harnett, Jon	D	18	3	9	12	32	0	1	0	3	0	84	13	20	11	.273	8	0-0
94	Bell, Tyson	D	17	3	6	9	49	0	0	0	0	0	71	12	8	20	.150	17	1-2
7	Burton, Tyler	D	10	3	5	8	8	0	0	0	0	1	83	17	9	15	.200	14	141-286
10	Manning, Curtis	T	13	2	6	8	25	0	0	0	1	0	59	13	17	8	.250	8	22-70
24	Carnegie, Scott	D	18	1	7	8	22	0	1	0	0	1	87	11	22	5	.200	4	0-0
11	Harnett, Greg	D	15	3	3	6	26	1	0	0	0	2	48	11	9	10	.300	8	0-0
	X Melnyk, Tyler	F	3	0	6	6	0	0	0	0	0	0	11	5	0	9	.000	5	0-0
6	McIntosh, Garrett	D	12	4	1	5	36	0	0	0	0	0	45	11	7	16	.250	12	28-72
91	Goodwin, Brandon	T	4	0	5	5	12	0	0	0	0	0	9	2	1	6	.000	5	0-0
16	Carnegie, Mike	D	15	0	3	3	16	0	0	0	1	0	58	11	24	6	.000	5	0-0
30	Poulin, Mike	G	14	0	3	3	0	0	0	0	0	0	11	0	0	0	.000	0	0-0
92	Scigliano, Frankie	G	15	0	2	2	0	0	0	0	1	0	4	0	0	0	.000	0	0-0
52	LeClair, Kellen	D	12	1	0	1	14	0	0	0	0	0	32	3	8	1	1.000	1	0-0
80	McFetridge, Peter	F	12	1	0	1	8	1	0	0	0	0	31	6	1	6	.167	5	0-0
	X Snider, Bob	D	3	0	0	0	7	0	0	0	0	0	20	3	1	3	.000	2	40-70
35	Del Bianco, Christia	an G	1	0	0	0	0	0	0	0	0	0	0	0	0	0	.000	0	0-0
	X OMeara, Patrick	D	0	0	0	0	0	0	0	0	0	0	0	0	0	0	.000	0	0-0
	TOTALS:	-	18	216	316	532	347	48	71	12	18	8	1264	434	202	1265	.171	913	235-506

GOALTENDER

#	Name	GP	MIN	W	L	GA	GAA	SV	SV%	
35	Del Bianco, Christian	1	0:19	0	0	0	.00	0	.000	
30	Poulin, Mike	17	591:50	4	5	113	11.46	396	.778	
92	Scigliano, Frankie	18	501:30	4	5	102	12.20	318	.757	
	TOTALS:	18	-	8	10	216	12.00	714	.768	



	2016 PLAYOFF STATISTICS																		
#	PLAYER	POS	GP	G	A	PTS	PIM	PPG	PPA	SHG	SHA	GWG	LB	TO	FT	S	SPCT	SOG	FO
17	Dickson, Curtis	F	3	9	8	17	4	1	3	2	0	0	15	15	2	69	.130	41	0-0
44	Dobbie, Dane	F	3	5	8	13	2	3	2	0	0	1	16	16	0	47	.106	33	0-0
77	Shattler, Jeff	F	3	2	8	10	0	0	1	0	2	0	13	6	0	21	.095	12	0-0
23	Digby, Tyler	F	3	8	1	9	0	0	0	0	0	0	11	5	0	22	.364	16	0-0
14	Berg, Wesley	F	3	3	6	9	0	0	2	0	0	0	16	9	1	29	.103	17	0-0
19	OConnor, Reilly	F	3	1	8	9	2	0	0	0	0	0	8	10	0	12	.083	9	0-0
11	Harnett, Greg	D	3	0	3	3	4	0	0	0	0	0	18	2	3	3	.000	2	0-0
80	McFetridge, Peter	F	3	1	1	2	2	0	0	0	0	0	5	1	1	1	1.000	1	0-0
30	Poulin, Mike	G	3	0	2	2	0	0	0	0	1	0	4	0	0	0	.000	0	0-0
33	Harnett, Jon	D	3	1	0	1	6	1	0	0	0	0	21	1	4	1	1.000	1	0-0
7	Burton, Tyler	D	3	0	1	1	2	0	0	0	1	0	22	4	5	4	.000	3	36-82
10	Manning, Curtis	T	3	0	1	1	2	0	0	0	0	0	11	1	4	3	.000	2	0-0
21	Leung, Karsen	T	3	0	1	1	0	0	0	0	0	0	13	2	4	8	.000	7	0-0
94	Bell, Tyson	D	3	0	1	1	4	0	0	0	0	0	18	2	2	5	.000	3	0-0
6	McIntosh, Garrett	D	1	0	1	1	0	0	0	0	0	0	2	0	0	0	.000	0	0-0
3	MacRae, Dan	D	3	0	0	0	6	0	0	0	0	0	16	3	4	2	.000	2	0-0
16	Carnegie, Mike	D	3	0	0	0	4	0	0	0	0	0	10	2	4	3	.000	2	0-0
92	Scigliano, Frankie	G	3	0	0	0	0	0	0	0	0	0	2	0	0	0	.000	0	0-0
24	Carnegie, Scott	D	1	0	0	0	2	0	0	0	0	0	2	0	1	0	.000	0	0-0
52	LeClair, Kellen	D	1	0	0	0	0	0	0	0	0	0	0	0	0	0	.000	0	0-0
35	Del Bianco, Christi		0	0	0	0	0	0	0	0	0	0	0	0	0	0	.000	0	0-0
	X Goodwin, Brand	on T	0	0	0	0	0	0	0	0	0	0	0	0	0	0	.000	0	0-0
	TOTALS:	-	3	30	50	80	44	5	8	2	4	1	223	79	35	230	.130	151	36-82

GOALTENDER

#	Name	GP	MIN	W	L	GA	GAA	SV	SV%	
92	Scigliano, Frankie	3	8:35	0	0	0	.00	4	1.000	
35	Del Bianco, Christian	0	0:00	0	0	0	.00	0	.000	
30	Poulin, Mike	3	181:39	1	2	34	11.23	126	.788	
	TOTALS:	3	_	1	2	38	12.67	130	.774	

REGULAR SEASON CAREER RECORDS

GAMES PLAYED		ASSISTS		LOOSE BALLS		FORCED TURNOV	ERS	GOALTENDER SAV	/ES
Name	No.	Name	No.	Name	No.	Name	No.	Name	No.
Andrew McBride	198	Jeff Shattler	365	Jeff Shattler	1011	Mike Carnegie	123	Mike Poulin	3014
Jeff Shattler	165	Kaleb Toth	354	Geoff Snider	968	Dan MacRae	104	Curtis Palidwor	2117
Kaleb Toth	160	Shawn Evans	289	Andrew McBride	711	Scott Carnegie	87	Matt King	1351
Mike Carnegie	140	Tracey Kelusky	283	Kaleb Toth	661	Curtis Manning	82	Frankie Scigliano	998
Dane Dobbie	125	Dane Dobbie	281	Mike Carnegie	547	Jon Harnett	78	Andrew Leyshon	601
Scott Ranger	118	Lewis Ratcliff	251	Jeff Moleski	547	Andrew McBride	69	Pat Campbell	583
Tracey Kelusky	113	Scott Ranger	235	Tracey Kelusky	537	Geoff Snider	61	Ryan Avery	244
Scott Carnegie	112	Kyle Goundrey	187	Nolan Heavenor	488	Shawn Evans	51	Steve Dietrich	189
Mike Poulin	111	Curtis Dickson	183	Jesse Phillips	464	Karsen Leung	47		
Curtis Dickson	102	Daryl Veltman	178	Devan Wray	434	Jeff Shattler	46	GOALTENDER MIN	NUTES
								Name	No.
								TAUTHE	110.
GOALS		POINTS		FACEOFF WINS		PENALTY MINUTE	S	Mike Poulin	4898
GOALS Name	No.	POINTS Name	No.	FACEOFF WINS Name	No.	PENALTY MINUTE Name	S No.		
	No. 296		No. 628		No. 1394			Mike Poulin	4898
Name		Name		Name		Name	No.	Mike Poulin Curtis Palidwor	4898 3245
Name Dane Dobbie	296	Name Kaleb Toth	628	Name Geoff Snider	1394	Name Andrew McBride	No. 387	Mike Poulin Curtis Palidwor Matt King	4898 3245 2271
Name Dane Dobbie Kaleb Toth	296 274	Name Kaleb Toth Jeff Shattler	628 613	Name Geoff Snider Devan Wray	1394 770	Name Andrew McBride Geoff Snider	No. 387 285	Mike Poulin Curtis Palidwor Matt King Frankie Scigliano	4898 3245 2271 1571
Name Dane Dobbie Kaleb Toth Curtis Dickson	296 274 259	Name Kaleb Toth Jeff Shattler Dane Dobbie	628 613 577	Name Geoff Snider Devan Wray Nolan Heavenor	1394 770 627	Name Andrew McBride Geoff Snider Jesse Phillips	No. 387 285 210	Mike Poulin Curtis Palidwor Matt King Frankie Scigliano Pat Campbell	4898 3245 2271 1571 1019
Name Dane Dobbie Kaleb Toth Curtis Dickson Tracey Kelusky	296 274 259 256	Name Kaleb Toth Jeff Shattler Dane Dobbie Tracey Kelusky	628 613 577 539	Name Geoff Snider Devan Wray Nolan Heavenor Brad MacArthur	1394 770 627 275	Name Andrew McBride Geoff Snider Jesse Phillips Dane Dobbie	No. 387 285 210 187	Mike Poulin Curtis Palidwor Matt King Frankie Scigliano Pat Campbell Andrew Leyshon	4898 3245 2271 1571 1019 993
Name Dane Dobbie Kaleb Toth Curtis Dickson Tracey Kelusky Jeff Shattler	296 274 259 256 248	Name Kaleb Toth Jeff Shattler Dane Dobbie Tracey Kelusky Lewis Ratcliff	628 613 577 539 461	Name Geoff Snider Devan Wray Nolan Heavenor Brad MacArthur Jordan Sundher	1394 770 627 275 233	Name Andrew McBride Geoff Snider Jesse Phillips Dane Dobbie Scott Carnegie	No. 387 285 210 187 161	Mike Poulin Curtis Palidwor Matt King Frankie Scigliano Pat Campbell Andrew Leyshon Ryan Avery	4898 3245 2271 1571 1019 993 382
Name Dane Dobbie Kaleb Toth Curtis Dickson Tracey Kelusky Jeff Shattler Lewis Ratcliff	296 274 259 256 248 210	Name Kaleb Toth Jeff Shattler Dane Dobbie Tracey Kelusky Lewis Ratcliff Curtis Dickson	628 613 577 539 461 442	Name Geoff Snider Devan Wray Nolan Heavenor Brad MacArthur Jordan Sundher Rob Kirkby	1394 770 627 275 233 216	Name Andrew McBride Geoff Snider Jesse Phillips Dane Dobbie Scott Carnegie Kaleb Toth	No. 387 285 210 187 161 156	Mike Poulin Curtis Palidwor Matt King Frankie Scigliano Pat Campbell Andrew Leyshon Ryan Avery	4898 3245 2271 1571 1019 993 382
Name Dane Dobbie Kaleb Toth Curtis Dickson Tracey Kelusky Jeff Shattler Lewis Ratcliff Scott Ranger	296 274 259 256 248 210 173	Name Kaleb Toth Jeff Shattler Dane Dobbie Tracey Kelusky Lewis Ratcliff Curtis Dickson Shawn Evans	628 613 577 539 461 442 426	Name Geoff Snider Devan Wray Nolan Heavenor Brad MacArthur Jordan Sundher Rob Kirkby Tyler Burton	1394 770 627 275 233 216 141	Name Andrew McBride Geoff Snider Jesse Phillips Dane Dobbie Scott Carnegie Kaleb Toth Jeff Moleski	No. 387 285 210 187 161 156	Mike Poulin Curtis Palidwor Matt King Frankie Scigliano Pat Campbell Andrew Leyshon Ryan Avery	4898 3245 2271 1571 1019 993 382

PLAYOFF	CAREER RE	CORDS
---------	-----------	-------

GAMES PLAYED		ASSISTS		LOOSE BALLS		FORCED TURNOV	ERS	GOALTENDER SAV	/ES
Name	No.	Name	No.	Name	No.	Name	No.	Name	No.
Andrew McBride	29	Jeff Shattler	58	Jeff Shattler	132	Dan MacRae	19	Mike Poulin	533
Jeff Shattler	26	Dane Dobbie	47	Geoff Snider	124	Jon Harnett	17	Curtis Palidwor	197
Mike Carnegie	25	Shawn Evans	38	Andrew McBride	96	Geoff Snider	14	Matt King	134
Dane Dobbie	23	Kaleb Toth	34	Mike Carnegie	92	Mike Carnegie	14	Frankie Scigliano	109
Mike Poulin	20	Curtis Dickson	32	Curtis Manning	75	Curtis Manning	13		
Scott Ranger	19	Daryl Veltman	29	Kaleb Toth	65	Curtis Dickson	11	GOALTENDER MIN	NUTES
Curtis Manning	19	Tracey Kelusky	26	Jon Harnett	63	Andrew McBride	11	Name	No.
Dan MacRae	19	Scott Ranger	26	Dan MacRae	62	Greg Harnett	10	Mike Poulin	874
Jon Harnett	18	Josh Sanderson	25	Dane Dobbie	61			Curtis Palidwor	285
Curtis Dickson	18	Lewis Ratcliff	24	Tracey Kelusky	58	PENALTY MINUTE	S	Matt King	216
						Name	No.	Frankie Scigliano	182
GOALS		<i>POINTS</i>		FACEOFF WINS		Andrew McBride	40	Steve Dietrich	114
Name	No.	Name	No.	Name	No.	Dane Dobbie	34		
Dane Dobbie	45	Dane Dobbie	92	Geoff Snider	180	Scott Carnegie	25		
Curtis Dickson	44	Jeff Shattler	85	Devan Wray	71	Jeff Shattler	24		
Tracey Kelusky	34	Curtis Dickson	76	Nolan Heavenor	67	Shawn Evans	24		
Scott Ranger	28	Shawn Evans	64	Brad MacArthur	43	Mike Carnegie	22		
Jeff Shattler	27	Tracey Kelusky	60	Tyler Burton	36	Dan MacRae	19		
Shawn Evans	26	Kaleb Toth	56	Rob Kirkby	28	Curtis Dickson	15		
Kaleb Toth	22	Scott Ranger	54	Garrett McIntosh	27	Jon Harnett	14		
Lewis Ratcliff	15	Daryl Veltman	41	Rob Williams	16	Six players tied	10		
Daryl Veltman	12	Lewis Ratcliff	39	Curtis Manning	13				
Ted Dowling	8	Josh Sanderson	32	Andrew Biers	8				
Tyler Digby	8								

CIMOL	F CEAC	ON DE	CODDC
SINGL	t-Stas	UN KE	CORDS

SINGLE-SEASUN RECURDS													
GOALS	G	SEASON	POINTS	PTS	SEASON	PENALTY MINUTES	PIM	SEASON	FORCED TURNOVERS	FT	SEASON		
Curtis Dickson	61	2016	Shawn Evans	130	2015	Geoff Snider	74	2011	Geoff Snider	27	2013		
Dane Dobbie	51	2014	Shawn Evans	112	2013	Jesse Phillips	69	2005	Curtis Manning	27	2015		
Lewis Ratcliff	50	2007	Curtis Dickson	107	2016	Geoff Snider	69	2013	Mike Carnegie	26	2011		
Curtis Dickson	48	2015	Shawn Evans	105	2014	Shawn Evans	65	2012	Scott Carnegie	26	2013		
Shawn Evans	47	2015	Josh Sanderson	104	2010	Geoff Snider	55	2012	Mike Carnegie	24	2016		
Tracey Kelusky	45	2005	Lewis Ratcliff	104	2007	Jesse Phillips	53	2002	Mike Carnegie	23	2015		
Curtis Dickson	44	2014	Josh Sanderson	103	2009	Andrew McBride	49	2012	Dan MacRae	23	2015		
Curtis Dickson	42	2013	Curtis Dickson	93	2015	Tyson Bell	49	2016	Mike Carnegie	22	2013		
Dane Dobbie	41	2009	Lewis Ratcliff	91	2006	Kerry Susheski	48	2007	Scott Carnegie	22	2016		
Ben Prepchuk	40	2002	Dane Dobbie	90	2014	Peter McFetridge	48	2012	Carson Leung	22	2016		
Dane Dobbie	40	2013							Dan MacRae	22	2016		
			LOOSE BALLS	LB	SEASON	FACEOFFS WON	FOW	SEASON					
ASSISTS	А	SEASON	Geoff Snider	235	2013	Geoff Snider	317	2014	SAVES	SVS	SEASON		
Shawn Evans	83	2015	Geoff Snider	232	2012	Geoff Snider	310	2013	Matt King	603	2002		
Shawn Evans	80	2013	Geoff Snider	209	2014	Geoff Snider	276	2012	Mike Poulin	602	2014		
Shawn Evans	79	2014	Geoff Snider	171	2011	Geoff Snider	256	2015	Mike Poulin	582	2013		
Josh Sanderson	74	2009	Jeff Shattler	141	2010	Devan Wray	239	2006	Mike Poulin	573	2011		
Josh Sanderson	70	2010	Kyle Goundrey	127	2003	Geoff Snider	235	2011	Curtis Palidwor	561	2005		
Jeff Shattler	57	2016	Geoff Snider	121	2015	Devan Wray	215	2007	Curtis Palidwor	554	2006		
Lewis Ratcliff	54	2007	Jeff Shattler	119	2009	Jordan Sundher	172	2002	Curtis Palidwor	502	2003		
Lewis Ratcliff	54	2006	Taylor Wray	119	2007	Nolan Heavenor	164	2010	Curtis Palidwor	496	2004		
Tracey Kelusky	53	2007	Jesse Phillips	118	2002	Nolan Heavenor	156	2008	Mike Poulin	486	2012		
Tracey Kelusky	53	2009							Frankie Scigliano	463	2015		



ALL-TIME RECORDS VS. OPPONENTS

				GULAR S	EASC	N								PLAYO					
]	ROAI	D	I	HOM	E	70	VERA	LL		R	COAD)]	HOM	E	O.	VERA	LL
	GP	W	L	GP	W	L	GP	W	L	(iΡ	W	L	GP	W	L	GP	W	L
Buffalo	3	1	2	7	3	4	10	4	6		1	0	1	1	1	0	2	1	1
Colorado	17	6	11	21	11	10	38	17	21		5	4	1	4	4	0	9	8	1
(as Colorado)	16	6	10	21	11	10	37	17	20		5	4	1	4	4	0	9	8	1
(as Was. Power)	1	0	1	-	-	-	1	0	1										
Georgia	8	6	2	10	7	3	18	13	5										
(as Georgia)	1	1	0	1	1	0	2	2	0										
(as Minnesota)	7	5	2	9	6	3	16	11	5										
NE Black Wolves	5	4	1	3	2	1	8	6	2										
(as NE Black Wolves)	1	1	0	1	1	0	2	2	0										
(as Philadelphia)	4	3	1	2	1	1	6	4	2										
Rochester	5	1	4	6	3	3	11	4	7		2	0	2	1	1	0	3	1	2
Saskatchewan	22	16	6	18	10	8	40	26	14		4	1	3	6	2	4	10	3	7
(as Saskatchewan)	2	0	2	2	0	2	4	0	4		1	0	1	1	0	1	2	0	2
(as Edmonton)	20	16	4	16	10	6	36	26	10		3	1	2	5	2	3	8	3	5
Toronto	16	5	11	15	7	8	31	12	19										
Vancouver Stealth	22	15	7	19	9	10	41	24	17		1	1	0	3	1	2	4	2	2
(as Van. Stealth)	6	3	3	6	5	1	12	8	4										
(as Was. Stealth)	7	6	1	5	1	4	12	7	5		-	-	-	2	0	2	2	0	2
(as San Jose)	9	6	3	7	3	4	16	9	7		1	1	0	1	1	0	2	2	0
(as Albany)	-	-	-	1	0	1	1	0	1										
Anaheim	3	3	0	4	4	0	7	7	0										
(as Anaheim)	2	2	0	2	2	0	4	4	0										
(as NJ Storm)	1	1	0	2	2	0	3	3	0										
Arizona	7	3	4	7	7	0	14	10	4		-	-	-	2	0	2	2	0	2
(as Arizona)	6	3	3	5	5	0	11	8	3		-	-	-	2	0	2	2	0	2
(as Columbus)	1	0	1	2	2	0	3	2	1										
Boston	-	-	-	1	0	1	1	0	1										
Montreal	1	0	1	1	0	1	2	0	2										
New York Saints	2	0	2	1	1	0	3	1	2										
Orlando	2	2	0	-	-	-	2	2	0		-	-	-	1	1	0	1	1	0
(as Orlando)	1	1	0	-	-	-	1	1	0										
(as NY Titans)	1	1	0	-	-	-	1	1	0		-	-	-	1	1	0	1	1	0
Ottawa	2	2	0	2	1	1	4	3	1										
Portland	4	2	2	4	3	1	8	5	3		-	-	-	1	0	1	1	0	1
Vancouver Ravens	4	3	1	4	2	2	8	5	3										

ALL-TIME DRAFT HISTORY

2016 ENT	RY DRAFT		2011 DISI	PERSAL DRAFT (BOS)		2007 EN1	TRY DRAFT	
Rd (overall)	Player Chosen	From	Rd (overall)	Player Chosen		Rd (overall)	Player Chosen	From
1 (5)	Holden Cattoni	Johns Hopkins	1 (7)	Nick Rose		1 (4)	Dane Dobbie	Burnaby, BC
2 (15)	Vaughn Harris	Six Nations	2 (16)	Geoff McNulty		1 (10)	Peter McFetridge	Burnaby, BC
2 (21)	Matt Symes	Whittier College	3 (25)	Brock Armour		2 (22)	Jamie Lincoln	Burnaby, BC
3 (26)	Brody Eastwood	Stony Brook	4 (32)	Kevin Leveille		3 (38)	Scott DeFransesco	Mississuaga, ON
3 (27)	Keegan Rittinger	Coquitlam Adanacs	5	Pass		4 (52)	John McClure	Brampton, ON
4 (36)	Jake Archdekin	Calgary Mountaineers	3	1 033		5 (66)	Geoff Rainsford	Calgary, AB
5 (45)	Tony Tremblay	Calgary Mountaineers	2010 EN1	RY DRAFT		6 (80)	Kyle Morwick	Victoria, BC
6 (53)	Austin Rockwell	Calgary Mountaineers	Rd (overall)		F	0 (80)	Kyle Will Wick	victoria, BC
0 (33)	Austin Rockweii	Caigai y Mountaineers		Player Chosen	From	2007 010	PERSAL DRAFT	
2015 ENT	DV DDAFT		1 (3)	Curtis Dickson	Univ. of Delaware			
Rd (overall)		F	1 (6)	Dan MacRae	R.I.T.	Rd (overall)	Player Chosen	
	Player Chosen	From	1 (8)	Brandon Ivey	Orangeville, ON	1 (9)	Pat Campbell	
1 (4)	Wesley Berg	University of Denver	2 (17)	Derek Hopcroft	Bellarmine Univ.	2 (16)	Bruce Codd	
1 (7)	Reilly O'Connor	Georgetown University				3 (33)	Greg Hinman	
2 (13)	Mitch de Snoo	Drexel University		PERSAL DRAFT				
2 (15)	Christian Del Bianc		Rd (overall)	Player Chosen			TRY DRAFT	
3 (24)	Tyson Bell	Onondaga	2 (18)	Kurtis Wagar		Rd (overall)	Player Chosen	From
3 (25)	Kellen Leclair	Six Nations	3 (28)	Keith Cromwell		1 (9)	Kyle Wailes	Brown University
4 (35)	Jacob Ruest	Robert Morris University	4 (37)	Rob Smith		2 (14)	Luke Hinton	Victoria, BC
5 (44)	Jordan Kancsal	Calgary Jr. A Mountaineers	5 (42)	Brian Spallina		5 (60)	Jordan Sealock	Calgary, AB
6 (51)	Carson Barton	Coquitlam						
			2009 EN	TRY DRAFT		2005 EN	TRY DRAFT	
2014 ENT			Rd (overall)	Player Chosen	From	Rd (overall)	Player Chosen	From
Rd (overall)	Player Chosen	From	3 (27)	Carlton Schuss	Delta, B.C.	2 (18)	Callum Crawford	Dowling College
2 (16)	Tyson Roe Cor	ncordia University Wisconsin	5 (51)	Garrett Werschke	Calgary, AB	2 (20)	Andy Secore	Six Nations, ON
4 (36)	Pat Henry	Calgary Mountaineers	6 (62)	Casey MacIntyre	Calgary, AB	4 (34)	Ryan Tasker	Surrey, BC
5 (45)	Cam Gardner	Bellarmine University				4 (40)	Brett Christensen	Calgary, AB
6 (54)	Andrew Smistad	Marquette University	2009 DIS	PERSAL DRAFT		5 (51)	Andrew Kirkadly	Calgary, AB
			Rd (overall)	Player Chosen		6 (63)	Paddy Corrigan	Burnaby, BC
2013 ENT	RY DRAFT		1(11)	Luke Forget			, ,	
Rd (overall)	Player Chosen	From	2 (22)	Dayne Michaud		2005 DIS	PERSAL DRAFT	
1 (6)	Tor Reinholdt	Limestone College		,		Rd (overall)	Player Chosen	
2 (10)	Karsen Leung	Bellarmine	2008 EN	TRY DRAFT		1(7)	Matt King	
3 (24)	Garrett McIntosh	Drexel	Rd (overall)	Player Chosen	From		O	
4 (34)	Peter Dubenski	Coquitlam, BC	1 (6)	Curtis Manning	Simon Fraser University	2004 EN	TRY DRAFT	
5 (43)	Jake Hayes	Robert Morris	2 (15)	Cayle Ratcliff	UMBC	Rd (overall)	Player Chosen	From
6 (48)	Brendan Ranford	New Westminster, BC	2 (20)	Joe Vetere	Burnaby, BC	1 (9)	Matt Morehouse	Surrey, BC
			4 (42)	Joel Henry	Victoria, BC	2 (15)	Ryan Sharp	Whitby, ON
2012 ENT	RY DRAFT		5 (50)	Bryan Johnson	Bellarmine University	2 (19)	Jeff Callard	Surrey, BC
Rd (overall)	Player Chosen	From	5 (55)	Eric Lamothe	Canisius College	5 (54)	Josh Broderick	Calgary, AB
1 (6)	Joe Resetarits	University of Albany	6 (68)	Tyler Pridham	Calgary, AB	6 (64)	Gary Roberts	Guigui J, 112
1 (7)	Matthew Dinsdale	Coquitlam, BC	0 (00)	Tyler Trianam	Guigai y, 11D	0 (01)	Gury Roberts	
2 (17)	Jackson Decker	Burnaby, BC	פחחפ חופ	PERSAL DRAFT (CHI)		פוח ווחתב	PERSAL DRAFT	
4 (36)	Chad Cummings	Kitchener, ON	Rd (overall)	Player Chosen		Rd (overall)	Player Chosen	
5 (45)	Kyle Dexter	Calgary, AB		*			•	
6 (50)	Curtis Pridham	Calgary, AB	1 (5)	Tom Montour		1 (10)	Pick Forfeited	roo Agont Andr Ocileia
6 (54)	Myles Dennett	Calgary, AB	0000 5	DEDOM DD ()		2 (20)	Rob Williams	ree Agent Andy Ogilvie)
- ()	,			SPERSAL DRAFT (AZ)		2 (20)	NOU WIIIIAIIIS	
2011 ENTI	RY DRAFT		Rd (overall)	Player Chosen				
Rd (overall)	Player Chosen	From	1 (6)	Bruce Codd				
1 (7)	Travis Cornwall	Coquitlam, BC						
2(11)	Greg Harnett	Orangeville, ON						
2(11)	Frankie Scigliano	New Westminster, BC						
5 (42)	Barclay Hickey	Okatoks AB						



ALL-TIME DRAFT HISTORY

2003 EN1	TRY DRAFT		2001 EXP	ANSION DRAFT	
Rd (overall)	Player Chosen	From	Rd (overall)	Player Chosen	From
1(2)	Taylor Wray	Duke University	2 (8)	Randy Mearns	Rochester
3 (23)	Brad McDonald	Orangeville, ON	3 (11)	D'Arcy Berthiume	Albany
4 (34)	Jeff Moleski	Prince George, BC	4 (14)	Marc Landreault	Rochester
5 (44)	Sterling Mitchel	Victoria, BC	5 (17)	Jamie Raffan	Montreal
6 (54)	Peter Gut St.	Andrews College	6 (24)	Jeff Shirk	Philadelphia
7 (64)	Chris Milhus	Calgary, AB	7 (27)	Dan Denihan	New York
9 (75)	Robert McGowen	Port Coquitlam, BC	8 (30)	Kevin Howard	Rochester
2003 DIS	PERSAL DRAFT		2001 ENT	RY DRAFT	
Rd (overall)	Player Chosen		Rd (overall)	Player Chosen	From
1 (7)	Kyle Laverty		1(2)	Blaine Manning	Radford University
2 (18)	Kevin Dostie		3 (29)	Matt King	Victoria, BC
3 (29)	John Tarbell		3 (34)	Shawn Cable	Victoria, BC
			4 (41)	Nicci Johnston	New Westminster, BC
2002 EN1	TRY DRAFT		4 (49)	Lewis Ratcliff	Coquitlam, BC
Rd (overall)	Player Chosen	From	5 (53)	Jimmy Quinlan	New Westminster, BC
2 (14)	Andrew McBride	New Westminster, BC	6 (69)	Nick Quinn	Whittier College
3 (26)	John David Smithson	Toronto, ON	7 (81)	Greg Rennie	Port Coquitlam, BC
3 (27)	Jeremy Richardson	Edmonton, AB	8 (93)	Mark Miyashita	Burnaby, BC
3 (33)	Jeff Frazer	Toronto, ON	9 (105)	Andrew Biers	Victoria, BC
4 (38)	Jordan Hernandez	Port Coquitlam, BC			
5 (50)	Riley Kemp	Victoria, BC			
6 (62)	Jordan West-Prat	Maple Ridge, BC			
7 (74)	Chris Wellham	Victoria, BC			
8 (86)	Thomas Haydon	Delta, BC			
9 (98)	Trent Smalley	Delta, BC			

							COACHI	NG HISTO	RY						
		Reg	gular	Season	I	Playoff	s			Re	gular S	eason	I	Playoffs	
Season	Coach	Won	Lost	Pct.	Won	Lost	Pct.	Season	Coach	Won	Lost	Pct.	Won	Lost	Pct.
2002	Hall, Chris	4	12	.250	-	-	-	2010	Pym, Dave	10	6	.625	0	1	.000
2003	Hall, Chris	9	7	.563	0	1	.000	2011	Pym, Dave	11	5	.688	1	1	.500
2004	Hall, Chris	10	6	.625	3	0	1.000	2012	Pym, Dave	12	4	.750	0	1	.000
005	Hall, Chris	10	6	.625	0	1	.000		Total	33	15	.688	1	3	.250
006	Hall, Chris	9	7	.563	0	1	.000	2012	Malawsky, Curt	9	7	.563	1	1	.500
007	Hall, Chris	4	4	.500	-	-	-	2013					1	2	
	Total	46	42	.523	3	3	.500	2014	Malawsky, Curt	12	6	.667	4	3	.571
								2015	Malawsky, Curt	7	11	.389	2	2	.500
2007	Silcott, Kurt	1	0	1.000	-	-	-	2016	Malawsky, Curt	8	10	.444	1	2	.333
	Total	1	0	1.000	-	-	-		Total	36	34	.514	8	8	.500
007	Dowling, Jeff	4	3	.571	0	1	.000		Grand Total	139	107	.565	16	16	.500
	Total	4	3	.571	0	1	.000								
008	Cordingley, Troy	7	9	.438	1	1	.500								
009	Cordingley, Troy	12	4	.750	3	0	1.000								
	Total	19	13	.594	4	1	.800								



ALL-TIME RESULTS

2002 SEASO	N		2005 SEASO	IN		2008 SEASO	N	
Date	Opponent	Result	Date	Opponent	Result	Date	Opponent	Result
11/24/2001	vs. Montreal	L 17-32	1/1/2005	@ Colorado	L 7-12	12/29/2007	@ Colorado	L 9-10
11/29/2001	@ Montreal	L 16-23	1/7/2005	vs. San Jose	L 10-12	1/12/2008	vs. San Jose	L 12-13
12/2/2001	@ Ottawa	W 17-11	1/8/2005	@ San Jose	W 14-10	1/25/2008	@ San Jose	W 16-13
12/8/2001	@ NY Saints	L 14-20	1/22/2005	vs. Arizona	W 15-14	1/26/2008	vs. Portland	W 13-6
12/14/2001	vs. Columbus	W 20-13	1/29/2005	@ Anaheim	W 13-12	2/8/2008	vs. Buffalo	L 9-17
12/21/2001	vs. NJ Storm	W 20-11	2/4/2005	vs. Colorado	W 18-16	2/16/2008	@ Rochester	L 12-15
12/28/2001	@ NJ Storm	W 14-13	2/12/2005	@ Toronto	L 10-16	2/22/2008	@ Portland	L 9-13
12/29/2001	@ Rochester	L 13-14	2/18/2005	vs. Anaheim	W 18-15	2/24/2008	vs. Colorado	W 12-9
1/12/2002	vs. Toronto	L 12-15	3/13/2005	@ Colorado	W 13-10	3/1/2008	@ Toronto	L 7-9
1/18/2002	vs. Buffalo	L 12-13	3/18/2005	vs. San Jose	W 15-11	3/8/2008	vs. Portland	W 15-12
1/27/2002	vs. Albany	L 7-12	3/19/2005	@ San Jose	W 11-10	3/14/2008	vs. Colorado	L 6-11
2/2/2002	@ Washington Power	L 15-19	3/25/2005	@ Arizona	L 16-18	3/22/2008	@ San Jose	L 12-13
2/9/2002	vs. Ottawa	L 15-20	4/1/2005	@ Toronto	L 10-16	4/5/2008	@ Edmonton	L 9-11
2/23/2002	@ Toronto	L 13-14	4/3/2005	vs. Arizona	W 17-10	4/12/2008	vs. Edmonton	W 18-7
3/16/2002	@ Vancouver Ravens	L 10-17	4/9/2005	vs. Buffalo	L 9-14	4/19/2008	vs. Toronto	W 12-11
3/23/2002	vs. Vancouver Ravens	L 7-17	4/17/2005	vs. Toronto	W 20-12	4/26/2008	@ Edmonton	W 12-8
0000 05100			4/30/2005	vs. Arizona	L 15-19*	5/3/2008	@ Colorado	W 15-13*
2003 SEASO			0000 05400	141		5/10/2008	vs. Portland	L 12-16*
Date	Opponent	Result	2006 SEASO			0000 05400	W	
12/28/2002	@ Ottawa	W 14-9	Date	Opponent	Result	2009 SEASO		D 1:
1/12/2003	vs. NJ Storm	W 14-9	1/13/2006	vs. Edmonton	W 11-9	Date	Opponent	Result
1/17/2003	vs. Toronto	L 10-13	1/20/2006	vs. Minnesota	L 8-12	1/9/2009	@ San Jose	W 12-10
1/24/2003	@ Columbus	L 9-14	1/21/2006	@ Edmonton	W 12-9	1/10/2009	vs. Edmonton	W 10-9
1/25/2003	@ Buffalo	L 17-23	1/27/2006	@ Arizona	L 10-11	1/17/2009	@ Toronto	W 16-9
1/31/2003	vs. Vancouver Ravens	W 13-12	1/28/2006	@ Portland	W 12-8	1/24/2009	vs. San Jose vs. Minnesota	W 16-13
2/2/2003	@ Vancouver Ravens vs. Columbus	W 14-11	2/5/2006	vs. Toronto vs. Edmonton	L 10-14 L 11-12	2/6/2009		W 13-8
2/7/2003 2/14/2003	@ Colorado	W 11-7 W 14-13	2/17/2006 2/18/2006	@ Arizona	W 13-7	2/14/2009 2/22/2009	@ Colorado vs. Boston	L 12-13 L 10-11
2/14/2003	@ Toronto	W 14-13 L 6-15	3/11/2006	ws. Colorado	W 15-14	2/28/2009	@ NY Titans	W 12-10
3/2/2003	vs. NY Saints	W 12-8	3/17/2006	@ Edmonton	W 15-14 W 16-9	3/13/2009	@ Edmonton	W 22-10
3/22/2003	@ Philadelphia	L 13-19	3/17/2006	@ San Jose	L 13-14	3/21/2009	vs. Colorado	W 13-10
3/23/2003	@ NY Saints	L 9-10	3/25/2006	@ Toronto	W 11-9	3/27/2009	vs. Toronto	L 10-12
3/30/2003	vs. Ottawa	W 26-16	4/1/2006	vs. San Jose	W 12-10	3/28/2009	@ Minnesota	W 13-10
4/5/2003	vs. Colorado	L 11-14	4/8/2006	vs. Arizona	W 14-12	4/4/2009	vs. Rochester	W 12-9
4/11/2003	vs. Buffalo	W 16-14	4/14/2006	@ Colorado	L 8-11	4/10/2009	vs. Portland	L 9-11
4/19/2003	@ Buffalo	L 9-16*	4/15/2006	vs. Colorado	L 7-17	4/11/2009	@ Edmonton	W 14-13
-,,	C =	-, -,	4/22/2006	@ Colorado	L 17-18*	4/17/2009	@ Portland	W 12-9
2004 SEASO	N			<u> </u>		5/3/2009	vs. Colorado	W 15-8*
Date	Opponent	Result	2007 SEASO	N .		5/9/2009	vs. San Jose	W 17-5*
1/9/2004	@ Vancouver Ravens	W 10-8	Date	Opponent	Result	5/15/2009	vs. NY Titans	W 12-10*\$
1/16/2004	@ Toronto	L 12-18	1/12/2007	vs. San Jose	L 16-17			
1/25/2004	vs. Vancouver Ravens	L 10-14	1/13/2007	@ Edmonton	W 13-12	2010 SEASON	I	
1/30/2004	@ Colorado	W 14-13	1/20/2007	vs. Colorado	W 17-13	Date	Opponent	Result
1/31/2004	vs. Arizona	W 15-6	1/27/2007	vs. Minnesota	W 15-14	1/10/2010	vs. Minnesota	W 12-7
2/9/2004	@ Anaheim	W 14-13	2/3/2007	@ San Jose	W 15-11	1/15/2010	@ Minnesota	L 10-12
2/14/2004	vs. Colorado	L 12-13	2/10/2007	vs. Philadelphia	L 7-10	1/23/2010	vs. Washington Stealth	L 15-16
2/20/2004	vs. San Jose	L 12-19	2/18/2007	@ Colorado	L 12-15	1/30/2010	@ Edmonton	L 11-14
2/27/2004	vs. Vancouver Ravens	W 14-7	2/23/2007	vs. Toronto	L 9-12	2/5/2010	vs. Edmonton	W 13-8
2/29/2004	@ Arizona	W 14-4	2/24/2007	@ Toronto	W 17-13	2/14/2010	vs. Toronto	W 10-8
3/13/2004	@ San Jose	W 17-14	3/16/2007	@ Arizona	L 10-14	2/19/2010	@ Washington Stealth	W 13-9
3/21/2004	vs. Colorado	L 8-11	3/24/2007	vs. Arizona	W 14-12	3/6/2010	vs. Philadelphia	W 15-7
3/28/2004	@ Vancouver Ravens	W 19-12	3/30/2007	@ Portland	L 12-13	3/13/2010	vs. Washington Stealth	L 11-12
4/2/2004	vs. Toronto	W 11-10	3/31/2007	vs. Portland	W 21-11	3/20/2010	@ Orlando	W 13-6
4/3/2004	@ San Jose	L 13-14	4/6/2007	vs. Edmonton	L 12-13	3/26/2010	vs. Minnesota	L 13-17
4/9/2004	vs. Anaheim	W 19-11	4/13/2007	@ Arizona	W 12-11	4/2/2010	@ Toronto	L 8-9
4/18/2004	@ San Jose	W 15-14*	4/14/2007	@ Edmonton	W 17-11	4/3/2010	@ Rochester	W 11-9
4/24/2004	@ Colorado	W 13-11*	4/21/2007	vs. Arizona	L 9-13*	4/10/2010	vs. Colorado	W 12-11
5/7/2004	vs. Buffalo	W 14-11*\$				4/16/2010	@ Edmonton	W 15-14
						4/23/2010	@ Colorado	W 11-10
						5/1/2010	vs. Edmonton	L 7-11*

SCHEDULE KEY

*-Playoffs \$-Championship Game m-mini-game

ALL-TIME RESULTS

				ALL TIME REGULTO				
2011 SEASON			2014 SEASOI	V		2016 SEASOI	V	
Date	Opponent	Result	Date	Opponent	Result	Date	Opponent	Result
1/8/2011	vs. Buffalo	W 10-9	1/3/2014	@ Toronto	L 11-16	1/2/2016	vs. Saskatchewan	L 8-10
1/9/2011	@ Washington Stealth	W 13-11	1/10/2014	vs. Colorado	W 13-11	1/9/2016	@ Buffalo	L 9-10
1/15/2011	vs. Colorado	L 7-8	1/17/2014	@ Edmonton	L 8-15	1/15/2016	@ NE Black Wolves	W 9-8
1/22/2011	vs. Washington Stealth	L 14-19	1/18/2014	vs. Vancouver Stealth	W 15-12	1/30/2016	vs. Vancouver Stealth	W 15-13
1/28/2011	@ Edmonton	W 15-11	1/25/2014	vs. Colorado	L 13-14	2/5/2016	@ Saskatchewan	L 12-19
1/29/2011	vs. Edmonton	W 12-11	2/8/2014	@ Minnesota	W 15-13	2/6/2016	vs. Georgia	W 12-11
2/12/2011	@ Toronto	L 8-9	2/15/2014	vs. Vancouver Stealth	W 20-9	2/13/2016	vs. Colorado	L 8-13
2/20/2011	@ Edmonton	W 12-11	2/22/2014	vs. Rochester	W 11-10	2/20/2016	@ Vancouver Stealth	L 13-14
3/5/2011	@ Philadelphia	W 13-7	3/1/2014	vs. Toronto	W 19-13	2/28/2016	vs. Saskatchewan	L 11-12
3/13/2011	@ Washington Stealth	W 17-13	3/8/2014	@ Colorado	L 9-10	3/5/2016	vs. Rochester	L 8-9
3/19/2011	vs. Edmonton	W 19-14	3/14/2014	vs. Edmonton	L 7-15	3/11/2016	@ Toronto	W 15-10
3/25/2011	vs. Toronto	W 14-9	3/21/2014	@ Vancouver Stealth	W 13-8	3/19/2016	vs. Colorado	W 13-9
4/1/2011	vs. Minnesota	W 15-12	3/29/2014	vs. Minnesota	W 15-11	3/25/2016	@ Georgia	W 16-12
4/2/2011	@ Minnesota	L 8-13	4/4/2014	@ Philadelphia	W 13-9	3/26/2016	@ Colorado	L 12-13
4/8/2011	vs. Colorado	W 14-13	4/5/2014	@ Buffalo	W 16-13	4/2/2016	@ Saskatchewan	L 9-11
4/15/2011	@ Colorado	L 7-11	4/12/2014	vs. Edmonton	L 11-15	4/9/2016	vs. Vancouver Stealth	W 16-12
4/30/2011	vs. Colorado	W 10-6*	4/19/2014	@ Edmonton	W 14-13	4/16/2016	@ Vancouver Stealth	L 12-13
5/7/2011	vs. Washington Stealth	L 8-10*	4/26/2014	@ Vancouver Stealth	W 14-8	4/30/2016	vs. Toronto	W 18-17
	Ü		5/3/2014	vs. Colorado	W 16-15*	5/7/2016	@ Colorado	W 11-10*
2012 SEASON	1		5/10/2014	vs. Edmonton	W 12-11*	5/14/2016	vs. Saskatchewan	L 10-16*
Date	Opponent	Result	5/16/2014	@ Edmonton	L 13-15*	5/21/2016	@ Saskatchewan	L 9-12*
1/8/2012	@ Toronto	W 12-9	5/16/2014	@ Edmonton	W 2-1*m			
1/14/2012	@ Washington Stealth	W 13-10	5/24/2014	vs. Rochester	W 10-7*\$			
1/21/2012	vs. Colorado	L 12-13	5/31/2014	@ Rochester	L 10-16*\$			
1/28/2012	vs. Toronto	L 13-14	5/31/2014	@ Rochester	L 2-3*\$m			
2/10/2012	@ Washington Stealth	W 12-11						
2/18/2012	vs. Edmonton	W 12-8	2015 SEASOI	V				
2/24/2012	@ Colorado	W 21-10	Date	Opponent	Result			
3/3/2012	vs. Minnesota	L 11-15	1/3/2015	vs. Vancouver Stealth	L 14-18			
3/9/2012	@ Edmonton	W 13-10	1/10/2015	@ Colorado	L 16-17			
3/10/2012	vs. Edmonton	W 16-9	1/24/2015	vs. Edmonton	L 8-16			
3/24/2012	vs. Buffalo	W 17-6	1/31/2015	@ Toronto	L 11-12			
3/30/2012	@ Minnesota	W 15-10	2/7/2015	vs. Buffalo	L 14-15			
3/31/2012	vs. Washington Stealth	W 13-11	2/14/2015	@ Vancouver Stealth	L 9-13			
4/6/2012	vs. Rochester	W 15-14	2/21/2015	vs. Vancouver Stealth	W 16-13			
4/14/2012	@ Rochester	L 12-14	2/28/2015	@ Rochester	L 11-12			
4/21/2012	@ Edmonton	W 9-6	3/8/2015	@ Edmonton	W 12-11			
5/5/2012	vs. Edmonton	L 11-19*	3/14/2015	vs. Rochester	L 7-13			
			3/20/2015	vs. NE Black Wolves	W 20-9			
2013 SEASON			3/28/2015	vs. Toronto	L 10-12			
Date	Opponent	Result	4/3/2015	@ Colorado	L 8-9			
1/12/2013	vs. Toronto	L 11-13	4/4/2015	vs. Colorado	W 14-9			
1/19/2013	vs. Colorado	L 12-13	4/10/2015	vs. Edmonton	W 9-8			
1/25/2013	@ Colorado	W 19-12	4/11/2015	@ Edmonton	L 9-11			
1/27/2013	@ Philadelphia	W 16-8	4/18/2015	@ Minnesota	W 10-6			
2/2/2013	@ Edmonton	W 18-15	5/2/2015	@ Vancouver Stealth	W 14-13			
2/9/2013	vs. Edmonton	W 9-8	5/9/2015	@ Colorado	W 11-6*			
2/15/2013	@ Toronto	L 12-17	5/15/2015	@ Edmonton	L 8-10*			
2/16/2013	@ Minnesota	W 17-16	5/23/2015	vs. Edmonton	W 12-9*			
2/23/2013	@ Washington Stealth	L 14-16	5/23/2015	vs. Edmonton	L 1-4*m			
3/2/2013	vs. Edmonton	L 13-18						
3/8/2013	vs. Minnesota	W 19-15						
3/23/2013	vs. Colorado	W 12-11						
3/30/2013	@ Washington Stealth	W 13-11						
4/6/2013	vs. Washington Stealth	L 11-12						
4/13/2013	vs. Rochester	L 14-15						
4/20/2013	@ Edmonton	W 12-11						
4/27/2013	vs. Colorado	W 15-10*						
5/4/2013	vs. Washington Stealth	L 13-14*						
0,1,2013	mainington occurri	L 13 14						

TEAM INFORMATION







PAT COYLE
Head Coach



JOSH GROSSBusiness Operations

	•
Owner:	E. Stanley Kroenke
President, General Manager & Governor:	Steve Govett
Assistant General Manager:	Don Sunblade
Director, Player Personnel:	Dan Carey
Vice President, Business Operations & Alternate Go	
Phone:	
E-Mail:	jgross@pepsicenter.com
Head Coach:	· · · · · · · · · · · · · · · · · · ·
Head of Sports Performance:	Joel Raether
Athletic Trainer:	
Broadcast Partner:	Altitude Sports, FOX Sports GO, Watch ESPN

TEAM INFORMATION

Home Arena/Seating Capacity	
NLL Team Established	1986 (Relocated from Washington in 2002)
Colors	Burgundy, Black, Silver and White



2017 SCHEDULE

Date	Time	Away	Home
30-Dec	7:30 PM	Colorado	Buffalo
7-Jan	9:00 PM	Vancouver	Colorado
14-Jan	9:00 PM	New England	Colorado
20-Jan	9:30 PM	Calgary	Colorado
28-Jan	9:00 PM	Colorado	Calgary
4-Feb	9:00 PM	Georgia	Colorado
12-Feb	10:00 PM	Colorado	Vancouver
18-Feb	8:30 PM	Colorado	Saskatchewan
26-Feb	1:00 PM	Colorado	New England
3-Mar	9:30 PM	Calgary	Colorado
11-Mar	8:30 PM	Colorado	Saskatchewan
12-Mar	8:00 PM	Vancouver	Colorado
17-Mar	7:30 PM	Colorado	Toronto
25-Mar	9:00 PM	Saskatchewan	Colorado
1-Apr	7:05 PM	Colorado	Georgia
15-Apr	9:00 PM	Rochester	Colorado
22-Apr	10:00 PM	Colorado	Vancouver
28-Apr	9:30 PM	Saskatchewan	Colorado

2016 Results

Regular Season Record: 12-6 • Playoffs: 0-1

Regi	ann Seuson Recorn.	12-0 • 1 tuyojjs. 0-1
Date	Away	Home
1-Jan	Colorado 16	Georgia 15
9-Jan	Rochester 14	Colorado 16
16-Jan	Colorado 15	Buffalo 14
23-Jan	Vancouver 5	Colorado 14
29-Jan	Saskatchewan 12	Colorado 10
6-Feb	Vancouver 15	Colorado 7
11-Feb	Colorado 9	Saskatchewan 7
13-Feb	Calgary 8	Colorado 13
27-Feb	Colorado 11	Vancouver 10
5-Mar	Colorado 14	New England 13
19-Mar	Calgary 13	Colorado 9
26-Mar	Colorado 13	Calgary 12
2-Apr	New England 10	Colorado 12
10-Apr	Georgia 17	Colorado 10
15-Apr	Colorado 5	Saskatchewan 11
16-Apr	Saskatchewan 11	Colorado 8
23-Apr	Colorado 10	Toronto 5
29-Apr	Colorado 11	Vancouver 10
7-May	Colorado 10	Calgary 11

Playoffs in Italics

						201	6 REGI	ULAR S	SEASO!	N STA	TISTIC	S							
#	PLAYER	POS	GP	G	A	PTS	PIM	PPG	PPA	SHG	SHA	GWG	LB	TO	FT	S	SPCT	SOG	FO
98	Crawford, Callum	F	18	32	83	115	15	4	27	2	1	4	89	73	3	254	.126	180	0-0
24	Grant, John	F	15	30	45	75	14	8	15	2	0	2	47	35	3	194	.155	129	0-0
16	Jones, Adam	F	14	42	26	68	11	11	2	1	0	1	63	34	9	239	.176	178	0-0
35	Noble, Jeremy	F	16	17	37	54	14	4	10	1	1	0	50	31	2	147	.116	95	1-3
51	McLaughlin, Eli	F	18	21	19	40	0	9	3	0	1	2	45	34	3	108	.194	80	0-0
17	Wardle, Chris	F	18	10	9	19	8	0	0	1	1	1	26	26	3	47	.213	34	0-0
	X Burke, Mike	F	11	8	11	19	2	1	2	0	0	1	16	13	1	54	.148	39	0-0
15	Gajic, Ilija	D	18	8	6	14	8	0	0	0	1	0	81	13	18	34	.235	22	21-53
10	Mallory, Mike	F	8	6	8	14	0	2	3	0	0	0	17	15	4	34	.176	27	0-0
19	Holding, Cameron	D	18	4	7	11	8	0	0	1	0	0	124	24	19	21	.190	14	0-0
62	Reid, Creighton	D	18	3	8	11	4	0	0	1	1	0	88	20	26	14	.214	12	0-0
23	Gilles, Jordan	D	17	8	2	10	4	0	0	0	0	0	66	9	17	22	.364	15	0-0
8	Downing, Greg	D	13	2	8	10	8	0	0	0	1	0	68	6	27	5	.400	3	7-20
18	Hope, Robert	D	18	1	9	10	8	0	0	0	0	1	128	13	24	3	.333	3	0-0
37	Coates, Dan	D	16	3	6	9	25	0	0	1	2	0	66	14	24	17	.176	10	175-395
82	Cupido, Joey	D	17	2	7	9	14	0	0	1	2	0	103	14	26	29	.069	25	0-1
4	Sullivan, Josh	D	11	2	3	5	6	0	0	0	0	0	42	3	7	8	.250	6	0-0
90	Decker, Jackson	F	9	3	1	4	2	0	0	0	0	0	24	4	9	12	.250	7	0-1
94	Sweeting, Bryce	D	5	1	1	2	4	0	0	0	0	0	17	1	8	2	.500	1	0-0
45	Ward, Dillon	G	15	0	1	1	0	0	0	0	0	0	8	0	0	0	.000	0	0-0
27	Buque, Alex	G	11	0	1	1	0	0	0	0	0	0	3	1	0	0	.000	0	0-0
25	Woods, Mike	D	9	0	0	0	2	0	0	0	0	0	11	1	10	2	.000	2	0-0
	X Boychuk, Zak	G	1	0	0	0	0	0	0	0	0	0	0	0	0	0	.000	0	0-0
	X Tao, Corbyn	F	1	0	0	0	0	0	0	0	0	0	1	0	0	1	.000	0	0-3
	X Lincoln, Jamie	F	0	0	0	0	0	0	0	0	0	0	0	0	0	0	.000	0	0-0
	TOTALS:	-	18	203	298	501	167	39	62	11	11	12	1183	384	243	1247	.163	882	204-476
GO	ALTENDER																		
#	Name	GP	MIN	\mathbf{W}	L	GA	GAA	SV	SV%										
	X Boychuk, Zak	2	3:40	0	0	0	.00	4	1.000										
4.5	TAT 1 D:11	1.0	742.20	_	2	120	10.22	F11	000										

.800

.758

128 10.33 511

18 338:20 5 3 73 12.95 229

18 - 12 6 202 11.22 744 .786



Ward, Dillon

Buque, Alex

TOTALS:

45 27 16 743:20 7

	2016 PLAYOFF STATISTICS																		
#	PLAYER	POS	GP	G	A	PTS	PIM	PPG	PPA	SHG	SHA	GWG	LB	TO	FT	S	SPCT	SOG	FO
35	Noble, Jeremy	F	1	4	1	5	0	1	0	0	0	0	7	2	0	17	.235	11	0-0
16	Jones, Adam	F	1	4	0	4	0	2	0	0	0	0	9	3	0	22	.182	17	0-0
10	Mallory, Mike	F	1	0	3	3	2	0	1	0	0	0	6	1	0	3	.000	3	0-0
24	Grant, John	F	1	0	3	3	0	0	2	0	0	0	3	2	0	23	.000	15	0-0
98	Crawford, Callum	F	1	0	3	3	0	0	1	0	0	0	3	4	0	11	.000	8	0-0
15	Gajic, Ilija	D	1	0	2	2	0	0	0	0	0	0	9	0	1	3	.000	2	6-11
17	Wardle, Chris	F	1	1	0	1	0	0	0	0	0	0	4	2	0	3	.333	3	0-0
82	Cupido, Joey	D	1	1	0	1	0	0	0	0	0	0	7	1	4	4	.250	3	0-0
4	Sullivan, Josh	D	1	0	0	0	0	0	0	0	0	0	4	0	1	0	.000	0	0-0
18	Hope, Robert	D	1	0	0	0	4	0	0	0	0	0	7	1	3	0	.000	0	0-0
19	Holding, Cameron	D	1	0	0	0	2	0	0	0	0	0	4	2	1	0	.000	0	0-0
23	Gilles, Jordan	D	1	0	0	0	0	0	0	0	0	0	5	1	0	0	.000	0	0-0
25	Woods, Mike	D	1	0	0	0	0	0	0	0	0	0	1	0	0	0	.000	0	0-0
37	Coates, Dan	D	1	0	0	0	0	0	0	0	0	0	2	0	2	0	.000	0	5-15
45	Ward, Dillon	G	1	0	0	0	0	0	0	0	0	0	0	0	0	0	.000	0	0-0
51	McLaughlin, Eli	F	1	0	0	0	2	0	0	0	0	0	2	1	0	5	.000	4	0-0
62	Reid, Creighton	D	1	0	0	0	0	0	0	0	0	0	6	0	2	1	.000	1	0-0
8	Downing, Greg	D	0	0	0	0	0	0	0	0	0	0	0	0	0	0	.000	0	0-0
27	Buque, Alex	G	0	0	0	0	0	0	0	0	0	0	0	0	0	0	.000	0	0-0
90	Decker, Jackson	F	0	0	0	0	0	0	0	0	0	0	0	0	0	0	.000	0	0-0
94	Sweeting, Bryce	D	0	0	0	0	0	0	0	0	0	0	0	0	0	0	.000	0	0-0
	TOTALS:	-	1	10	12	22	12	3	4	0	0	0	79	20	14	92	.109	67	11-26
GO	ALTENDER																		
#	Name	GP	MIN	W	L	GA	GAA	SV	SV%										
27	Buque, Alex	1	0:00	0	0	0	.00	0	.000										
45	Ward, Dillon	1	70:17	0	1	11	9.39	47	.810										
	TOTALS:	1	-	0	1	11	11.00	47	.810										



REGULAR SEASON CAREER RECORDS

GAMES PLAYED		ASSISTS		LOOSE BALLS		FORCED TURNOVI	ERS	GOALTENDER SAV	<i>IES</i>
Name	No.	Name	No.	Name	No.	Name	No.	Name	No.
John Gallant	196	Gavin Prout	459	John Gallant	891	Joey Cupido	103	Gee Nash	2438
Brian Langtry	132	Gary Gait	335	Josh Sims	770	Cameron Holding	94	Chris Levis	2069
Gavin Prout	127	John Grant	314	Paul Cantabene	683	Dan Coates	87	Dillon Ward	1650
Nick Carlson	118	Brian Langtry	273	Gary Gait	655	Creighton Reid	73	Erik Miller	947
Gary Gait	113	Adam Jones	180	Gavin Prout	647	Ilija Gajic	62	Devin Dalep	900
Josh Sims	112	Paul Cantabene	157	Brian Langtry	604	Adam Jones	61	Andrew Leyshon	677
Tom Ethington	104	Dan Carey	147	Cameron Holding	479	Robert Hope	52	Derek Collins	666
Paul Cantabene	96	Jamie Shewchuk	145	Nick Carlson	453	John Gallant	52	J.J. Pearl	399
John Grant	96	Sean Pollock	117	Ilija Gajic	437	Jarett Park	39	Alex Buque	397
Chris Levis	88	Josh Sims	108	Joey Cupido	398	Rory Smith	39	Chris Sanderson	388
GOALS		POINTS		FACEOFF WINS		PENALTY MINUTE	e	GOALTENDER MIN	IIITEC
UUNLU		ruin i J		TAULUTT WIND		FLIMLI I WIINUIL	J	OUALI LINDER IVIII	IUILJ
Name	No.	Name	No.	Name	No.	Name	No.	Name	No.
	No. 387		No. 722		No. 1301				
Name		Name		Name		Name	No.	Name	No.
Name Gary Gait	387	Name Gary Gait	722	Name Jamie Hanford	1301	Name Brian Reese	No. 298	Name Gee Nash	No. 3842
Name Gary Gait John Grant	387 233	Name Gary Gait Gavin Prout	722 664	Name Jamie Hanford Paul Cantabene	1301 765	Name Brian Reese John Gallant	No. 298 283	Name Gee Nash Chris Levis	No. 3842 3293
Name Gary Gait John Grant Brian Langtry	387 233 230	Name Gary Gait Gavin Prout John Grant	722 664 547	Name Jamie Hanford Paul Cantabene Bob Snider	1301 765 473	Name Brian Reese John Gallant Gavin Prout	No. 298 283 209	Name Gee Nash Chris Levis Dillon Ward	No. 3842 3293 2471
Name Gary Gait John Grant Brian Langtry Gavin Prout	387 233 230 205	Name Gary Gait Gavin Prout John Grant Brian Langtry	722 664 547 503	Name Jamie Hanford Paul Cantabene Bob Snider Rodney Tapp	1301 765 473 365	Name Brian Reese John Gallant Gavin Prout Nick Carlson	No. 298 283 209 197	Name Gee Nash Chris Levis Dillon Ward Erik Miller	No. 3842 3293 2471 1486
Name Gary Gait John Grant Brian Langtry Gavin Prout Adan Jones	387 233 230 205 194	Name Gary Gait Gavin Prout John Grant Brian Langtry Adam Jones	722 664 547 503 374	Name Jamie Hanford Paul Cantabene Bob Snider Rodney Tapp Ilija Gajic	1301 765 473 365 241	Name Brian Reese John Gallant Gavin Prout Nick Carlson Rich Catton	No. 298 283 209 197 171	Name Gee Nash Chris Levis Dillon Ward Erik Miller Devin Dalep	No. 3842 3293 2471 1486 1303
Name Gary Gait John Grant Brian Langtry Gavin Prout Adan Jones Matt Shearer	387 233 230 205 194 115	Name Gary Gait Gavin Prout John Grant Brian Langtry Adam Jones Jamie Shewchuk	722 664 547 503 374 257	Name Jamie Hanford Paul Cantabene Bob Snider Rodney Tapp Ilija Gajic Matt Leveque	1301 765 473 365 241 236	Name Brian Reese John Gallant Gavin Prout Nick Carlson Rich Catton Paul Cantabene	No. 298 283 209 197 171 171	Name Gee Nash Chris Levis Dillon Ward Erik Miller Devin Dalep Andrew Leyshon	No. 3842 3293 2471 1486 1303 1124
Name Gary Gait John Grant Brian Langtry Gavin Prout Adan Jones Matt Shearer Jamie Shewchuk	387 233 230 205 194 115 112	Name Gary Gait Gavin Prout John Grant Brian Langtry Adam Jones Jamie Shewchuk Paul Cantabene	722 664 547 503 374 257 245	Name Jamie Hanford Paul Cantabene Bob Snider Rodney Tapp Ilija Gajic Matt Leveque Dan Coates	1301 765 473 365 241 236 214	Name Brian Reese John Gallant Gavin Prout Nick Carlson Rich Catton Paul Cantabene Hugh Donovan	No. 298 283 209 197 171 171 168	Name Gee Nash Chris Levis Dillon Ward Erik Miller Devin Dalep Andrew Leyshon Derek Collins	No. 3842 3293 2471 1486 1303 1124 1045
Name Gary Gait John Grant Brian Langtry Gavin Prout Adan Jones Matt Shearer Jamie Shewchuk Paul Gait	387 233 230 205 194 115 112	Name Gary Gait Gavin Prout John Grant Brian Langtry Adam Jones Jamie Shewchuk Paul Cantabene Dan Carey	722 664 547 503 374 257 245 236	Name Jamie Hanford Paul Cantabene Bob Snider Rodney Tapp Ilija Gajic Matt Leveque Dan Coates Fred Haas	1301 765 473 365 241 236 214 206	Name Brian Reese John Gallant Gavin Prout Nick Carlson Rich Catton Paul Cantabene Hugh Donovan Dave Stilley	No. 298 283 209 197 171 171 168 149	Name Gee Nash Chris Levis Dillon Ward Erik Miller Devin Dalep Andrew Leyshon Derek Collins Chris Sanderson	No. 3842 3293 2471 1486 1303 1124 1045 663

PLAYNEE CAREER RECORDS

				PLAYUFF GAREER	KEGUK	פט			
GAMES PLAYED Name	No.	ASSISTS Name	No.	LOOSE BALLS Name	No.	FORCED TURNOVI	E RS No.	GOALTENDER SA Name	AVES No.
John Gallant	13	Gavin Prout	33	Josh Sims	94	Joey Cupido	9	Gee Nash	231
Josh Sims	12	Gary Gait	29	Gary Gait	71	Creighton Reid	7	Erik Miller	132
Gary Gait	11	John Grant	16	John Gallant	62	Dan Coates	5	Devin Dalep	112
Brian Langtry	11	Brian Langtry	14	Paul Cantabene	57	Cameron Holding	5	Dillon Ward	110
Gavin Prout	10	Paul Cantabene	13	Gavin Prout	56	Robert Hope	4	Chris Levis	108
Nick Carlson	9	Jay Jalbert	13	Brian Langtry	47	Rory Smith	3		
Tom Ethington	8	Nick Carlson	11	Erik Miller	40	Ilija Gajic	3	GOALTENDER M	INUTES
Jamie Hanford	8	Jamie Shewchuk	9	Jamie Hanford	38	Adam Jones	3	Name	No.
Dave Stilley	8	Dan Carey	9	Pat Coyle	34			Gee Nash	379
,		Paul Gait	8	Jay Jalbert	32	PENALTY MINUTE	S	Erik Miller	205
GOALS		Josh Sims	8	•		Name	No.	Chris Levis	176
Name	No.	Ben Prepchuk	8	FACEOFF WINS		Dave Stilley	32	Dillon Ward	158
Gary Gait	28			Name	No.	Nick Carlson	20	Devin Dalep	135
Brian Langtry	27	<i>POINTS</i>		Jamie Hanford	133	Brian Reese	18	Derek Collins	117
Gavin Prout	18	Name	No.	Paul Cantabene	65	Jamie Hanford	15		
Adam Jones	16	Gary Gait	57	Werner Krueger	21	John Gallant	14		
Josh Sims	14	Gavin Prout	51	Ilija Gajic	18	Tony Millon	14		
John Grant	13	Brian Langtry	41	Fred Haas	16	Paul Cantabene	12		
Del Halladay	8	John Grant	29	Bob Snider	14	Eric Gervais	12		
Jamie Shewchuk	7	Josh Sims	22	Rodney Tapp	13	Matt Leveque	11		
Matt Shearer	7	Paul Cantabene	19	Dan Coates	9	Gavin Prout	8		
Ben Prepchuk	7	Jay Jalbert	17	Jim Moss	9	Tom Phair	8		
•		Adam Jones	17	Dan Britton	7				
		Jamie Shewchuk	16						
		Dan Carey	15						
		Nick Carlson	15						
		Ben Prepchuk	15						

CIMOL	F CEAC	ON DE	CODDC
SINGL	t-Stas	UN KE	CORDS

				SIN	IGLE-SEAS	SUN RECUKUS					
GOALS	G	SEASON	POINTS	PTS	SEASON	PENALTY MINUTES	PIM	SEASON	FORCED TURNOVERS	FT	SEASON
Gary Gait	61	2003	John Grant	116	2012	Brian Reese	98	2002	Joey Cupido	40	2015
Gary Gait	57	1998	Callum Crawford	115	2016	Dave Stilley	64	2006	Robert Hope	28	2015
Gary Gait	55	2004	Paul Gait	114	2002	Jay Jalbert	55	2006	Cameron Holding	27	2015
Paul Gait	54	2002	Gary Gait	112	2002	Mac Allen	55	2011	Dan Coates	27	2015
Adam Jones	51	2015	Gary Gait	96	2003	Rich Catton	55	2008	Greg Downing	27	2016
Gary Gait	50	1999	Gavin Prout	93	2006	Hugh Donovan	54	2002	Joey Cupido	26	2016
Gary Gait	50	2002	Gary Gait	93	2004	John Gallant	54	2003	Creighton Reid	26	2016
John Grant	50	2012	Adam Jones	93	2015	Chet Koneczny	54	2013	Dan Coates	24	2016
Gary Gait	43	2001	Gavin Prout	92	2008	John Gallant	53	2002	Robert Hope	24	2016
John Grant	43	2013	Gavin Prout	91	2004	Three tied with	52		Jarett Park	23	2011
			John Grant	91	3 times						
ASSISTS	Α	SEASON				FACEOFFS WON	FOW	SEASON	SAVES	SVS	SEASON
Callum Crawford	83	2016	LOOSE BALLS	LB	SEASON	Jamie Hanford	280	2005	Chris Levis	603	2012
Gavin Prout	67	2008	Devin Dalep	193	2002	Bob Snider	279	2014	Gee Nash	601	2005
John Grant	66	2012	Erik Miller	186	2003	Jamie Hanford	275	2007	Dillon Ward	592	2014
Gavin Prout	64	2006	Paul Cantabene	163	2002	Jamie Hanford	271	2003	Dillon Ward	547	2015
Gary Gait	62	2002	Bob Snider	161	2014	Jamie Hanford	267	2006	Gee Nash	539	2004
Gavin Prout	61	2012	Jay Jalbert	152	2006	Jamie Hanford	208	2004	Erik Miller	529	2003
Paul Gait	60	2002	Jay Jalbert	141	2005	Bob Snider	194	2015	Devin Dalep	515	2002
Gavin Prout	59	2007	Josh Sims	136	2007	Paul Cantabene	191	2002	Dillon Ward	511	2016
Gavin Prout	57	2004	Robert Hope	128	2016	Dan Coates	175	2016	Chris Levis	509	2011
John Grant	57	2015	Ilija Gajic	124	2012	Brad Richardson	167	2010	Andrew Leyshon	468	2009
			Cameron Holding	124	2016				•		



ALL-TIME RECORDS VS. OPPONENTS

	_			GULAR S				PLAYOFFS										
	ROAD			HOME			/ERA			ROAD			HOM			OVERALL		
	GP	W	L	GP	W	L	GP	W	L	GP	W	L	GP	W	L	GP	W	L
Buffalo	18	6	12	13	6	7	31	12	19	1	1	0	-	-	-	1	1	0
Calgary	21	10	11	17	11	6	38	21	17	4	0	4	5	1	4	9	1	8
Georgia	12	8	4	10	6	4	22	14	8									
(as Georgia)	1	0	1	1	1	0	2	1	1									
(as Minnesota)	11	8	3	9	5	4	20	13	7	-	-	-	1	0	1	1	0	1
NE Black Wolves	26	9	17	25	10	15	51	19	32									
(as NE Black Wolves)	2	2	0	1	1	0	3	3	0									
(as Philadelphia)	24	7	17	24	9	15	48	16	32	3	1	2	1	0	1	4	1	3
Rochester	12	5	7	16	9	7	28	14	14	-	-	-	2	1	1	2	1	1
askatchewan	15	7	8	18	9	9	33	16	17									
(as Saskatchewan)	2	0	2	2	1	1	4	1	3									
(as Edmonton)	13	7	6	16	8	8	29	15	14									
Coronto	8	3	5	9	7	2	17	10	7	3	0	3	-	-	-	3	0	3
(as Toronto)	7	3	4	8	6	2	15	9	6	3	0	3	-	-	-	3	0	3
(as Ontario)	1	0	1	1	1	0	2	1	1									
Jancouver Stealth	21	5	16	22	14	8	43	19	24	-	-	-	1	0	1	1	0	1
(as Van. Stealth)	6	3	3	6	5	1	12	8	4									
(as Was. Stealth)	5	0	5	6	1	5	11	1	10									
(as San Jose)	8	2	6	9	7	2	17	9	8	-	-	-	1	0	1	1	0	1
(as Albany)	2	0	2	1	1	0	3	1	2									
Anaheim	4	3	1	6	5	1	10	8	2									
(as Anaheim)	2	2	0	4	3	1	6	5	1									
(as NJ Storm)	2	1	1	2	2	0	4	3	1									
Arizona	8	5	3	6	3	3	14	8	6	1	0	1	1	1	0	2	1	1
(as Arizona)	6	4	2	5	3	2	11	7	4	1	0	1	1	1	0	2	1	1
(as Columbus)	2	1	1	1	0	1	3	1	2									
Boston	1	0	1	2	1	1	3	1	2									
Detroit	4	1	3	4	1	3	8	2	6	1	0	1	_	_	_	1	0	1
New England	5	4	1	9	5	4	14	9	5	=	-					=		-
New York	15	6	9	17	12	5	32	18	14	2	1	1	_	_	_	2	1	1
(as NY Saints)	13	6	7	14	11	3	27	17	10	1	0	1	_	_	_	1	0	1
(as NJ Saints)	2	0	2	3	1	2	5	1	4	1	1	0	_	_	_	1	1	0
Orlando	1	0	1	2	1	1	3	1	2	-	-	-				=	-	-
(as Orlando)	-	-	-	1	0	1	1	0	1									
(as NY Titans)	1	0	1	1	1	0	2	1	1									
Ottawa	5	3	2	4	4	0	9	7	2									
(as Ottawa)	2	2	0	1	1	0	3	3	0									
(as Syracuse)	3	1	2	3	3	0	6	4	2									
Pittsburgh Bulls	3	2	1	2	1	1	5	3	2									
	6	3	3	5	3	2	11	6	5									
	()		3)	3	4	11	U)									
Portland Vancouver Ravens	3	2	1	2	2	0	5	4	1				1	1	0	1	1	0

^{*-} Stats prior to 2003 season recorded before franchise relocated to Denver.



ALL-TIME DRAFT HISTORY

	RY DRAFT			TRY DRAFT			TRY DRAFT	
Rd (overall)	Player Chosen	From	Rd (overall)	Player Chosen	From	Rd (overall)	Player Chosen	From
1 (9)	Zach Herreweyers	Loyola (Md.)	1(4)	Cliff Smith	Denver University	3 (29)	Lee Zink	University of Maryland
4 (35)	Taylor Stuart	Bellarmine	1 (5)	Alex Gajic	Denver University	4 (40)	Cory Vann	University of Denver
5 (46)	Kyle Whitlow	Marquette	2 (17)	Brad Richardson	Denver University	5 (52)	Andrew Huelskoetter	
5 (55)	Jahmal Shears	Mimico Jr. A	3 (32)	Shaun Dhaliwal	Burnaby, B.C.	6 (63)	Mark Plonke	Colorado State University
3 (55)	jannar onearo	1,1111100)11 11	4 (35)	Ryan McFadyen	Duke University	0 (00)		Colorado State Chiversity
2016 ENT	DV DDAET		5 (46)	Ben Davies	New Westminster, B.C.	מוח ווחחפ	SPERSAL DRAFT	
	RY DRAFT	_						
Rd (overall)	Player Chosen	From	6 (55)	Neil Tyacke	New Westminster, B.C.	Rd (overall)	Player Chosen	
4 (32)	Bryce Sweeting	Peterborough	6 (56)	Rocco Romero	Cornell University	1 (8)	Randy Daly	
5 (45)	Dane Sorensen	Florida Southern						
5 (52)	Jordan Gilles	Delta Jr. A		PERSAL DRAFT		2003 EN	TRY DRAFT	
			Rd (overall)	Player Chosen		Rd (overall)	Player Chosen	From
2014 ENTI	RY DRAFT		1(5)	Cory Conway		3 (24)	Curtis Smith	Ohio State University
Rd (overall)	Player Chosen	From	2 (16)	David Morgan		3 (31)	Brian Potter	Victoria, BC
1 (4)	Eli McLaughlin	Coquitlam	3 (27)	Dallas Eliuk		4 (35)	Dan Cocchi	Towson University
1 (7)	Robert Hope	Pfeiffer University				5 (45)	Graham Palmer	Victoria, BC
2 (17)		erican International College	2008 EN	TRY DRAFT		6 (55)	Devon Spilker	Limestone College
1 (32)	Zach Rogers	Providence College	Rd (overall)	Player Chosen	From	7 (65)	Pat Meyers	Ohio State University
	DJ Giacobbo			Matt Danowski	Duke University	8 (76)	Mike Frissora	
5 (41)		Canisius College	1 (7)		,	8 (70)	Mike Frissora	Middlebury University
5 (42)	Terry Ellis	University at Denver	3 (31)	Mike Ward	Duke University			
5 (50)	Mike Crampton	U.S. Air Force Academy	4 (43)	Terry Kimener	UMBC		SPERSAL DRAFT	
			6 (69)	Ryan McFadyen	Duke University	Rd (overall)	Player Chosen	
	RY DRAFT					1(8)	Brad Self	
Rd (overall)	Player Chosen	From		PERSAL DRAFT (CHI)		2 (19)	Mike Henderson	
1 (3)	Dillon Ward	Bellarmine	Rd (overall)	Player Chosen				
4 (31)	Cody McMahon	Orangeville, ON	1 (6)	Brad Self		2002 EN	TRY DRAFT	
4 (32)	Cameron Mann	Jacksonville	2 (17)	Steven Brooks		Rd (overall)	Player Chosen	From
5 (40)	Dom Sebastiani	Delaware	()			2 (21)	Ryan Soliday	Syracuse University
5 (49)	Jake Weidner	Brampton, ON	פוח פחחק	PERSAL DRAFT (AZ)		5 (57)	Billy St. George	Syracuse University
3 (1)	june vveidilei	Brampton, Orv	Rd (overall)				Kevin Smithies	
2012 FNT	DV DDAFT			Player Chosen		6 (69)		Bucknell University
	RY DRAFT	_	1 (7)	Bruce Murray		7 (81)	Tom Ethington	University of Denver
Rd (overall)	Player Chosen	From	2 (20)	Matt Ward		8 (93)	Chase Jaeger	Delta, BC
1 (9)	Colton Clark	Bellarmine University				9 (104)	Brad Reppert	Towson University
5 (44)	Jaden Gastaldo	Burnaby, BC	2007 EN1	TRY DRAFT		9 (105)	Mike Nappolilli	Colorado State University
5 (53)	Alex Demopoulos	University of Denver	Rd (overall)	Player Chosen	From			
			2 (26)	Nathan Sanderson	Rutgers University	2001 EXP	ANSION DRAFT	
2011 ENTR	RY DRAFT		3 (30)	Dylan Llord	St. Catharines, ON	Rd (overall)	Player Chosen	From
Rd (overall)	Player Chosen	From	3 (40)	Matt Wilson	Coquitlam, BC	5 (62)	Bobby Horsey	Loyola College
1 (3)	Adam Jones	Canisius College	4 (54)	Andrew Spack	Loyola College	6 (75)	Roger Vyse	Six Nations, ON
1 (8)	Dan Coates	Canisius College	6 (82)	Ryan Clark	Nanaimo, BC	7 (88)	Mike Talarico	Drew College
2 (13)	Jordan McBride	Stony Brook University	0 (02)	Ryun Gun	rvarianno, Be	8 (101)	Tom Tamberrino	Georgetown University
2 (14)	Jamie Lincoln	Hofstra University	2007 010	PERSAL DRAFT		9 (114)	Jen Adams	University of Maryland
	•	•				9 (114)	Jen Adams	Offiversity of Maryland
2 (16)	Tye Belanger	Peterborough, ON	Rd (overall)	Player Chosen		0001 541	DV DDAFT	
4 (30)	Craig England	Orangeville, ON	1 (11)	Bruce Murray			RY DRAFT	
5 (38)	Joey Cupido	Six Nations, ON	2 (14)	Matt Brown		Rd (overall)	Player Chosen	From
5 (47)	Jovan Miller	Syracuse University	3 (35)	Jed Prossner		4 (22)	Joe High	Salisbury University
						4 (31)	Chris Turner	Salisbury University
	ERSAL DRAFT (BOS)		2006 EN	TRY DRAFT		5 (40)	Steven Card	Duke University
Rd (overall)	Player Chosen		Rd (overall)	Player Chosen	From	6 (49)	Casey Connor	University of Mayland
2 (12)	Ryan Hotaling		1(13)	Gary Bining	Ohio State University	7 (58)	Peter Valepec	Georgetown University
3 (21)	Greg Peyser		2 (25)	Jamie Shewchuk	Burnaby, BC	8 (67)	Brian Zeller	University of Maryland
4 (29)	Gary Bining		3 (34)	Matt Poskay	University of Virginia	9 (76)	Todd Paradise	Towson University
5 (35)	Sean Morris		4 (51)	Curtis Morwick	Victoria, BC			7
5	Pass		5 (64)	Casey Cittadino	Towson University	1999 FNT	RY DRAFT	
			6 (77)	Sean Morris	University of Massachusetts	Rd	Player Chosen	From
SUIU ENT	RY DRAFT		0 (//)	ocan moins	Chiversity of iviassactiusetts	2	Scott Diggs	Duke University
Rd ^(overall)		P	2005 5	TOV DO FET			00	
	Player Chosen	From		TRY DRAFT	_	3	Tim O'Hara	Loyola College
2 (11)	Ned Crotty	Duke University	Rd (overall)	Player Chosen	From	4	Todd Vizcarrondo	Loyola College
3 (22)	Ken Clausen	University of Virginia	1 (7)	Dan Carey	Canisius College	5	Dylan Schlott	Johns Hopkins University
5 (42)	John Rae	Barrie, ON	2 (16)	Ryan Marshall	Duke University	6	Chris Lamy	University of Maryland
5 (52)	Mark Farthing	Peterborough, ON	3 (28)	Shawn Williams	Surrey, BC	7	Chris Turner	UMBC
			4 (49)	Scott Davidson	University of Denver	8	Kevin Sturm	Towson University
	PERSAL DRAFT		5 (50)	Andy Glen	Peterborough, ON	8	Jason Quenzer	UMBC
Rd (overall)	Player Chosen		6 (62)	Adam Hughes	Cortland State University	9	Dan Ross	Towson University
1 (1)	Matt Vinc		. /	0	, , , , , , , , , , , , , , , , , , , ,			
2 (11)	Jarrett Park		anns nig	PERSAL DRAFT		1998 ENT	RY DRAFT	
3 (21)	Chad Thompson		Rd (overall)	Player Chosen		Rd	Player Chosen	From
1 (31)	Marc Burton			Bill Greer		1	Chris Sanderson	University of Virginia
5 (38)			1 (6)	DIII GIECI		2	Jesse Hubbard	Princeton University
, (30)	Bryant Barrett							,
						3	Matt Hahn	University of Maryland
						4	Dudley Dixon	Johns Hopkins University
						5	Andrew Whipple	University of Maryland
						6	Brian Reese	University of Maryland
						9	A.T. Bailey	Johns Hopkins University

ALL-TIME DRAFT HISTORY

1997 EI	NTRY DRAFT		1993 E	NTRY DRAFT		1990 Entry Draft						
Rd	Player Chosen	From	Rd	Player Chosen	From	Rd	Player Chosen	From				
1	Matt Shearer	Loyola College	2	Paul Cantabene	Loyola College	1	Brian Kroneberger	Loyola College				
2	Michael Watson	University of Virginia	3	Kevin Anderson	Loyola College	2	Vince Angotti	Cornell University				
3	Andy Ross	US Naval Academy	4	Brian Kelly	Johns Hopkins University	3	Chris Gunkle	Loyola College				
4	Billy Evans	Johns Hopkins University	5	Tom Gravante	Hobart College	4	Greg Gunning	Johns Hopkins University				
5	Doug Knight	University of Virginia				5	Joe Bonaci	Syracuse University				
6	Jason Wade	University of North Carolina	1993 S	UPPLEMENTAL DRAFT								
7	David Curry	University of Virginia	Rd	Player Chosen	From	1989 E	NTRY DRAFT					
8	Milford Marchant	Mt. Washington College	1	Dave Pietramala	Johns Hopkins University	Rd	Player Chosen	From				
9	Brian Volpe	Loyola College	2	Lindsay Dixon	Towson University	1	Bart Aldridge	University of Delaware				
			3	Bob Martino	Washington College	2	Matt Lewandowski	University of Delaware				
1996 E	NTRY DRAFT		4	Tim Hormes	Washington College	3	Pat Gugerty	University of Maryland				
Rd	Player Chosen	From	5	Adam Wright	Johns Hopkins University	4	Mark Brannigan	Syracuse University				
1	Brian Dougherty	University of Maryland				5	Brad Johnson	Hampden Sydney College				
2	Tim Whiteley	University of Virginia	1992 E	NTRY DRAFT								
3	David Evans	Brown University	Rd	Player Chosen	From	1988 F	NTRY DRAFT					
3 4	Sean Radebaugh	Brown University Salisbury University	Rd 1	Player Chosen Jim Blanding	From Loyola College	1988 E Rd	NIKY UKAFI Player Chosen	From				
1				•				From Loyola College				
4	Sean Radebaugh	Salisbury University	1	Jim Blanding	Loyola College	Rd	Player Chosen					
4 5	Sean Radebaugh	Salisbury University	1 2	Jim Blanding Tom Stanziale	Loyola College Roanoke College	Rd 1	Player Chosen Tom McCelland	Loyola College				
4 5	Sean Radebaugh Brendan Fry	Salisbury University	1 2 3	Jim Blanding Tom Stanziale Adam Wright	Loyola College Roanoke College Johns Hopkins University	Rd 1 2	Player Chosen Tom McCelland Peter Rubin	Loyola College Duke University				
4 5 1995 E l	Sean Radebaugh Brendan Fry NTRY DRAFT	Salisbury University Loyola College	1 2 3 4	Jim Blanding Tom Stanziale Adam Wright Garth Appelt	Loyola College Roanoke College Johns Hopkins University University of Virginia	Rd 1 2 2	Player Chosen Tom McCelland Peter Rubin Brooks Sweet	Loyola College Duke University University of Massachusetts				
4 5 1995 E l Rd	Sean Radebaugh Brendan Fry NTRY DRAFT Player Chosen	Salisbury University Loyola College From	1 2 3 4 5	Jim Blanding Tom Stanziale Adam Wright Garth Appelt	Loyola College Roanoke College Johns Hopkins University University of Virginia	Rd 1 2 2 3	Player Chosen Tom McCelland Peter Rubin Brooks Sweet Jeff Jackson	Loyola College Duke University University of Massachusetts Hampden Sydney College				
4 5 1995 E l Rd	Sean Radebaugh Brendan Fry NTRY DRAFT Player Chosen Del Halladay	Salisbury University Loyola College From Loyola College	1 2 3 4 5	Jim Blanding Tom Stanziale Adam Wright Garth Appelt Brian Burlece	Loyola College Roanoke College Johns Hopkins University University of Virginia	Rd 1 2 2 3 4	Player Chosen Tom McCelland Peter Rubin Brooks Sweet Jeff Jackson Ron Klausner	Loyola College Duke University University of Massachusetts Hampden Sydney College Towson University				
4 5 1995 E l Rd 2 4	Sean Radebaugh Brendan Fry NTRY DRAFT Player Chosen Del Halladay Dan Radebaugh	Salisbury University Loyola College From Loyola College University of Maryland	1 2 3 4 5	Jim Blanding Tom Stanziale Adam Wright Garth Appelt Brian Burlece	Loyola College Roanoke College Johns Hopkins University University of Virginia University of Maryland	Rd 1 2 2 3 4	Player Chosen Tom McCelland Peter Rubin Brooks Sweet Jeff Jackson Ron Klausner	Loyola College Duke University University of Massachusetts Hampden Sydney College Towson University				
4 5 1995 E l Rd 2 4 5	Sean Radebaugh Brendan Fry NTRY DRAFT Player Chosen Del Halladay Dan Radebaugh	Salisbury University Loyola College From Loyola College University of Maryland	1 2 3 4 5	Jim Blanding Tom Stanziale Adam Wright Garth Appelt Brian Burlece NTRY DRAFT Player Chosen	Loyola College Roanoke College Johns Hopkins University University of Virginia University of Maryland	Rd 1 2 2 3 4	Player Chosen Tom McCelland Peter Rubin Brooks Sweet Jeff Jackson Ron Klausner	Loyola College Duke University University of Massachusetts Hampden Sydney College Towson University				
4 5 1995 E l Rd 2 4 5	Sean Radebaugh Brendan Fry NTRY DRAFT Player Chosen Del Halladay Dan Radebaugh Tom Roszko	Salisbury University Loyola College From Loyola College University of Maryland	1 2 3 4 5 1991 E Rd 1	Jim Blanding Tom Stanziale Adam Wright Garth Appelt Brian Burlece ITRY DRAFT Player Chosen Tony Millon	Loyola College Roanoke College Johns Hopkins University University of Virginia University of Maryland From Towson University	Rd 1 2 2 3 4	Player Chosen Tom McCelland Peter Rubin Brooks Sweet Jeff Jackson Ron Klausner	Loyola College Duke University University of Massachusetts Hampden Sydney College Towson University				
4 5 1995 E Rd 2 4 5	Sean Radebaugh Brendan Fry NTRY DRAFT Player Chosen Del Halladay Dan Radebaugh Tom Roszko	Salisbury University Loyola College From Loyola College University of Maryland Johns Hopkins University	1 2 3 4 5 1991 E Rd 1 2	Jim Blanding Tom Stanziale Adam Wright Garth Appelt Brian Burlece VIRY DRAFT Player Chosen Tony Millon Fred Haas	Loyola College Roanoke College Johns Hopkins University University of Virginia University of Maryland From Towson University Loyola College	Rd 1 2 2 3 4	Player Chosen Tom McCelland Peter Rubin Brooks Sweet Jeff Jackson Ron Klausner	Loyola College Duke University University of Massachusetts Hampden Sydney College Towson University				
4 5 1995 E l Rd 2 4 5	Sean Radebaugh Brendan Fry NTRY DRAFT Player Chosen Del Halladay Dan Radebaugh Tom Roszko NTRY DRAFT Player Chosen	Salisbury University Loyola College From Loyola College University of Maryland Johns Hopkins University From Towson University Salisbury University	1 2 3 4 5 1991 E Rd 1 2 3	Jim Blanding Tom Stanziale Adam Wright Garth Appelt Brian Burlece WTRY DRAFT Player Chosen Tony Millon Fred Haas Sean Smith	Loyola College Roanoke College Johns Hopkins University University of Virginia University of Maryland From Towson University Loyola College Loyola College	Rd 1 2 2 3 4	Player Chosen Tom McCelland Peter Rubin Brooks Sweet Jeff Jackson Ron Klausner	Loyola College Duke University University of Massachusetts Hampden Sydney College Towson University				
4 5 5 Rd 2 4 5 Rd 2 Rd 2	Sean Radebaugh Brendan Fry NTRY DRAFT Player Chosen Del Halladay Dan Radebaugh Tom Roszko NTRY DRAFT Player Chosen Stewart Crotty	Salisbury University Loyola College From Loyola College University of Maryland Johns Hopkins University From Towson University	1 2 3 4 5 1991 EF Rd 1 2 3 4	Jim Blanding Tom Stanziale Adam Wright Garth Appelt Brian Burlece NTRY DRAFT Player Chosen Tony Millon Fred Haas Sean Smith Tom Johnson	Loyola College Roanoke College Johns Hopkins University University of Virginia University of Maryland From Towson University Loyola College Loyola College Loyola College	Rd 1 2 2 3 4	Player Chosen Tom McCelland Peter Rubin Brooks Sweet Jeff Jackson Ron Klausner	Loyola College Duke University University of Massachusetts Hampden Sydney College Towson University				

	COACHING HISTORY														
		Reg	gular S	eason	P	layoffs				Reg	gular S	eason	Playoffs		
Season		Won	Lost	Pct.	Won	Lost	Pct.	Season			Lost	Pct.	Won	Lost	Pct
1987	Griebe, Bob	2	4	.333	2	0	1.000	2006	Gait, Gary	10	6	.625	3	0	1.000
1988	Griebe, Bob	2	6	.250	-	-	-	2007	Gait, Gary	12	4	.750	0	1	.000
	Total	4	10	.286	2	0	1.000		Total	22	10	.688	3	1	.750
1989	Stewart, John	4	4	.500	-	-	-	2008	McMahon, Bob	9	7	.563	0	1	.000
1990	Stewart, John	4	4	.500	-	-	-	2009	McMahon, Bob	7	9	.438	0	1	.000
1991	Stewart, John	6	4	.600	0	1	.000	2010	McMahon, Bob	0	2	.000	-	-	-
1992	Stewart, John	3	5	.375	0	1	.000		Total	16	18	.471	0	2	.000
1993	Stewart, John	2	6	.250	0	1	.000		Govett, Steve	2	5	.286		_	_
	Total	19	23	.452	0	3	.000		Total	2	5 5	.286	0	0	.000
1994	Lichtfuss, Ernest "Skip"	' 1	7	.125	-	-	-		Hamley, Bob	2	5	.286	_	_	
1995	Lichtfuss, Ernest "Skip"	' 3	5	.375	-	-	-	2011	Hamley, Bob	5	11	.313	0	1	.000
1996	Lichtfuss, Ernest "Skip"	' 4	6	.400	-	-	-	2011	Hamley, Bob	11	5	.688	0	1	.000
	Total	8	18	.308	0	0	.000	2012	Hamley, Bob	7	9	.438	0	1	.000
1997	Tucker, John	2	8	.200	_	_	_	2013	Hamley, Bob	4	7	.364	-	-	.000
1998	Tucker, John	8	4	.667	1	2	.333	2014	Total	29	37	.439	0	3	.000
1999	Tucker, John	8	4	.667	0	1	.000								
2000	Tucker, John	6	6	.500	_	_	-		Coyle, Gill & Strou		3	.571	0	1	.000
	Total	24	22	.522	1	3	.250	2015	Coyle, Gill & Strou	1	9	.500	0	1	.000
					_			2016	Coyle, Gill & Strou		6	.667	0	1	.000
2001	Kilgour, Darris	9	5	.643	0	1	.000		Total	25	18	.581	0	3	.000
2002	Kilgour, Darris	9	7	.563	1	1	.500		Grand Total	197	191	.508	8	20	.286
	Total	18	12	.600	1	2	.333								
2003	Jensen, Rod	4	5	.444	-	-	-								
	Total	4	5	.444	0	0	.000								
	Batley, Jamie	5	2	.714	1	1	.500								
2004	Batley, Jamie	13	3	.813	0	1	.000								
2005	Batley, Jamie	8	8	.500	0	1	.000								
	Total	26	13	.667	1	3	.250								

COLORADO MAMMOTH

	-TIN	16 U	1941	IITE
ALL	- I I IV	IE R	14511	

1987 SEASON	1		1992 SEASON	I		1997 SEASO	V	
Date	Opponent	Result	Date	Opponent	Result	Date	Opponent	Result
1/10/1987	@ Washington Wave	L 13-16	12/27/1991	vs. Boston	W 21-14	1/4/1997	vs. Boston	L 11-17
1/24/1987	vs. Philadelphia	W 20-19	1/4/1992	@ Detroit	L 13-20	1/18/1997	@ Philadelphia	L 11-16
2/7/1987	@ NJ Saints	L 11-14	1/25/1992	vs. NY Saints	W 12-11	1/25/1997	vs. Rochester	L 16-18
2/15/1987	vs. NJ Saints	L 10-13	2/8/1992	@ Boston	W 18-17	2/7/1997	vs. Buffalo	L 15-22
2/22/1987	@ Philadelphia	W 14-8	2/14/1992	@ Philadelphia	L 12-16	2/8/1997	@ Boston	W 11-10
2/26/1987	vs. Washington Wave	L 11-12	2/29/1992	vs. Detroit	L 13-22	2/22/1997	vs. Philadelphia	W 11-10
3/7/1987	@ NJ Saints	W 14-9*	3/13/1992	@ Buffalo	L 20-27	3/1/1997	vs. NY Saints	L 12-16
3/21/1987	@ Washington Wave	W 11-10*\$	3/14/1992	vs. Philadelphia	L 8-20	3/7/1997	@ NY Saints	L 13-15
			3/29/1992	@ Philadelphia	L 12-14*	3/22/1997	@ Rochester	L 11-22
1988 SEASON	I					3/29/1997	@ Buffalo	L 14-19
Date	Opponent	Result	1993 SEASON	1				
1/3/1988	@ NJ Saints	L 10-16	Date	Opponent	Result	1998 SEASO	N	
1/9/1988	vs. NJ Saints	L 14-18	1/9/1993	vs. Boston	W 18-17	Date	Opponent	Result
1/24/1988	vs. Washington Wave	W 17-15	1/15/1993	@ Philadelphia	L 14-17	1/3/1998	vs. Syracuse	W 23-13
1/30/1988	@ Philadelphia	L 7-12	1/23/1993	@ Buffalo	L 13-23	1/16/1998	@ Philadelphia	W 12-9
2/6/1988	@ Washington Wave	L 12-15	1/29/1993	@ NY Saints	L 15-18	1/17/1998	vs. Ontario	W 11-10
2/13/1988	vs. NJ Saints	W 16-15	1/30/1993	vs. Philadelphia	L 9-23	1/30/1998	@ Syracuse	W 20-11
2/20/1988	@ Philadelphia	L 13-14	2/20/1993	vs. Buffalo	L 18-19	1/31/1998	vs. Philadelphia	L 9-15
2/27/1988	vs. Philadelphia	L 9-17	2/27/1993	@ Pittsburgh Bulls	W 16-14	2/14/1998	vs. Buffalo	W 20-15
			3/12/1993	vs. Pittsburgh Bulls	L 9-16	2/28/1998	vs. Rochester	L 14-15
1989 SEASON	1		3/28/1993	@ NY Saints	L 9-10*	3/7/1998	@ Buffalo	W 12-10
Date	Opponent	Result				3/13/1998	@ Ontario	L 14-17
1/15/1989	@ Washington Wave	W 14-12	1994 SEASON	1		3/28/1998	@ NY Saints	L 16-17
1/20/1989	@ NY Saints	W 10-9	Date	Opponent	Result	4/4/1998	vs. NY Saints	W 17-15
1/21/1989	vs. Philadelphia	L 13-14	1/8/1994	vs. Detroit	L 8-15	4/11/1998	@ Rochester	W 16-13
1/28/1989	vs. Washington Wave	L 14-16	1/23/1994	@ Buffalo	L 12-17	4/19/1998	vs. Rochester	W 15-14*
2/4/1989	vs. NY Saints	L 11-12	1/29/1994	vs. Boston	L 11-17	4/26/1998	@ Philadelphia	L 12-16*\$
2/12/1989	@ Philadelphia	L 9-14	2/13/1994	@ Philadelphia	L 9-25	4/28/1998	vs. Philadelphia	L 12-17*\$
2/18/1989	vs. New England	W 15-9	2/19/1994	vs. Philadelphia	L 10-20			
3/11/1989	@ New England	W 13-10	3/5/1994	@ Detroit	L 13-14	1999 SEASO	N	
			3/12/1994	vs. NY Saints	W 12-10	Date	Opponent	Result
1990 SEASON	I			vs. NY Saints @ NY Saints		1/2/1999	vs. Rochester	W 20-13
	l Opponent	Result	3/12/1994 3/26/1994	@ NY Saints	W 12-10	1/2/1999 1/9/1999	vs. Rochester vs. Toronto	W 20-13 W 21-10
1990 SEASON Date 1/13/1990			3/12/1994	@ NY Saints	W 12-10	1/2/1999 1/9/1999 1/16/1999	vs. Rochester vs. Toronto @ Buffalo	W 20-13 W 21-10 W 22-15
1990 SEASON Date	Opponent vs. Detroit vs. NY Saints	Result	3/12/1994 3/26/1994 1995 SEASON Date	@ NY Saints Opponent	W 12-10	1/2/1999 1/9/1999 1/16/1999 1/23/1999	vs. Rochester vs. Toronto @ Buffalo @ NY Saints	W 20-13 W 21-10 W 22-15 W 15-14
1990 SEASON Date 1/13/1990	Opponent vs. Detroit vs. NY Saints @ Pittsburgh Bulls	Result W 14-13 W 11-8 W 15-13	3/12/1994 3/26/1994 1995 SEASON Date 1/7/1995	@ NY Saints Opponent vs. Boston	W 12-10 L 11-15	1/2/1999 1/9/1999 1/16/1999 1/23/1999 1/30/1999	vs. Rochester vs. Toronto @ Buffalo @ NY Saints vs. Philadelphia	W 20-13 W 21-10 W 22-15 W 15-14 W 18-17
1990 SEASON Date 1/13/1990 1/21/1990 2/3/1990 2/17/1990	Opponent vs. Detroit vs. NY Saints @ Pittsburgh Bulls vs. Philadelphia	Result W 14-13 W 11-8 W 15-13 L 12-13	3/12/1994 3/26/1994 1995 SEASON Date 1/7/1995 1/14/1995	@ NY Saints Opponent vs. Boston @ Rochester	W 12-10 L 11-15 Result L 11-16 L 13-16	1/2/1999 1/9/1999 1/16/1999 1/23/1999 1/30/1999 2/5/1999	vs. Rochester vs. Toronto @ Buffalo @ NY Saints vs. Philadelphia @ Syracuse	W 20-13 W 21-10 W 22-15 W 15-14 W 18-17 L 14-15
1990 SEASON Date 1/13/1990 1/21/1990 2/3/1990 2/17/1990 3/3/1990	Opponent vs. Detroit vs. NY Saints @ Pittsburgh Bulls vs. Philadelphia vs. New England	Result W 14-13 W 11-8 W 15-13 L 12-13 L 6-13	3/12/1994 3/26/1994 1995 SEASON Date 1/7/1995 1/14/1995 1/27/1995	@ NY Saints Opponent vs. Boston @ Rochester @ NY Saints	W 12-10 L 11-15 Result L 11-16 L 13-16 W 17-15	1/2/1999 1/9/1999 1/16/1999 1/23/1999 1/30/1999 2/5/1999 2/12/1999	vs. Rochester vs. Toronto @ Buffalo @ NY Saints vs. Philadelphia @ Syracuse vs. NY Saints	W 20-13 W 21-10 W 22-15 W 15-14 W 18-17 L 14-15 W 18-15
1990 SEASON Date 1/13/1990 1/21/1990 2/3/1990 2/17/1990 3/3/1990 3/11/1990	Opponent vs. Detroit vs. NY Saints @ Pittsburgh Bulls vs. Philadelphia vs. New England @ Philadelphia	Result W 14-13 W 11-8 W 15-13 L 12-13 L 6-13 L 9-10	3/12/1994 3/26/1994 1995 SEASON Date 1/7/1995 1/14/1995 1/27/1995 1/28/1995	@ NY Saints Opponent vs. Boston @ Rochester @ NY Saints vs. NY Saints	W 12-10 L 11-15 Result L 11-16 L 13-16 W 17-15 W 9-7	1/2/1999 1/9/1999 1/16/1999 1/23/1999 1/30/1999 2/5/1999 2/12/1999 2/27/1999	vs. Rochester vs. Toronto @ Buffalo @ NY Saints vs. Philadelphia @ Syracuse vs. NY Saints vs. Buffalo	W 20-13 W 21-10 W 22-15 W 15-14 W 18-17 L 14-15 W 18-15 L 15-16
1990 SEASON Date 1/13/1990 1/21/1990 2/3/1990 2/17/1990 3/3/1990 3/11/1990 3/17/1990	Opponent vs. Detroit vs. NY Saints @ Pittsburgh Bulls vs. Philadelphia vs. New England @ Philadelphia @ NY Saints	Result W 14-13 W 11-8 W 15-13 L 12-13 L 6-13 L 9-10 L 11-16	3/12/1994 3/26/1994 1995 SEASON Date 1/7/1995 1/14/1995 1/27/1995 1/28/1995 2/11/1995	@ NY Saints Opponent vs. Boston @ Rochester @ NY Saints vs. NY Saints vs. Rochester	W 12-10 L 11-15 Result L 11-16 L 13-16 W 17-15 W 9-7 W 14-10	1/2/1999 1/9/1999 1/16/1999 1/23/1999 1/30/1999 2/5/1999 2/12/1999 2/27/1999 3/13/1999	vs. Rochester vs. Toronto @ Buffalo @ NY Saints vs. Philadelphia @ Syracuse vs. NY Saints vs. Buffalo @ Philadelphia	W 20-13 W 21-10 W 22-15 W 15-14 W 18-17 L 14-15 W 18-15 L 15-16 L 13-16
1990 SEASON Date 1/13/1990 1/21/1990 2/3/1990 2/17/1990 3/3/1990 3/11/1990 3/24/1990	Opponent vs. Detroit vs. NY Saints @ Pittsburgh Bulls vs. Philadelphia vs. New England @ Philadelphia @ NY Saints @ Detroit	Result W 14-13 W 11-8 W 15-13 L 12-13 L 6-13 L 9-10 L 11-16 W 18-9	3/12/1994 3/26/1994 1995 SEASON Date 1/7/1995 1/14/1995 1/28/1995 2/11/1995 2/25/1995	@ NY Saints Opponent vs. Boston @ Rochester @ NY Saints vs. NY Saints vs. Rochester vs. Philadelphia	W 12-10 L 11-15 Result L 11-16 L 13-16 W 17-15 W 9-7 W 14-10 L 10-15	1/2/1999 1/9/1999 1/16/1999 1/23/1999 1/30/1999 2/5/1999 2/12/1999 2/27/1999 3/13/1999 3/27/1999	vs. Rochester vs. Toronto @ Buffalo @ NY Saints vs. Philadelphia @ Syracuse vs. NY Saints vs. Buffalo @ Philadelphia @ Rochester	W 20-13 W 21-10 W 22-15 W 15-14 W 18-17 L 14-15 W 18-15 L 15-16 L 13-16 W 14-11
1990 SEASON Date 1/13/1990 1/21/1990 2/3/1990 2/17/1990 3/3/1990 3/11/1990 3/17/1990	Opponent vs. Detroit vs. NY Saints @ Pittsburgh Bulls vs. Philadelphia vs. New England @ Philadelphia @ NY Saints	Result W 14-13 W 11-8 W 15-13 L 12-13 L 6-13 L 9-10 L 11-16	3/12/1994 3/26/1994 1995 SEASON Date 1/7/1995 1/14/1995 1/28/1995 2/11/1995 2/25/1995 3/4/1995	@ NY Saints Opponent vs. Boston @ Rochester @ NY Saints vs. NY Saints vs. Rochester vs. Philadelphia @ Buffalo	W 12-10 L 11-15 Result L 11-16 L 13-16 W 17-15 W 9-7 W 14-10 L 10-15 L 12-23	1/2/1999 1/9/1999 1/16/1999 1/23/1999 1/30/1999 2/5/1999 2/12/1999 3/13/1999 3/27/1999 4/2/1999	vs. Rochester vs. Toronto @ Buffalo @ NY Saints vs. Philadelphia @ Syracuse vs. NY Saints vs. Buffalo @ Philadelphia @ Rochester @ Toronto	W 20-13 W 21-10 W 22-15 W 15-14 W 18-17 L 14-15 W 18-15 L 15-16 L 13-16 W 14-11 L 15-16
1990 SEASON Date 1/13/1990 1/21/1990 2/3/1990 2/17/1990 3/3/1990 3/11/1990 3/24/1990 12/29/1990	Opponent vs. Detroit vs. NY Saints @ Pittsburgh Bulls vs. Philadelphia vs. New England @ Philadelphia @ NY Saints @ Detroit vs. Detroit	Result W 14-13 W 11-8 W 15-13 L 12-13 L 6-13 L 9-10 L 11-16 W 18-9	3/12/1994 3/26/1994 1995 SEASON Date 1/7/1995 1/14/1995 1/28/1995 2/11/1995 2/25/1995	@ NY Saints Opponent vs. Boston @ Rochester @ NY Saints vs. NY Saints vs. Rochester vs. Philadelphia	W 12-10 L 11-15 Result L 11-16 L 13-16 W 17-15 W 9-7 W 14-10 L 10-15	1/2/1999 1/9/1999 1/16/1999 1/23/1999 1/30/1999 2/5/1999 2/12/1999 3/13/1999 3/27/1999 4/2/1999 4/3/1999	vs. Rochester vs. Toronto @ Buffalo @ NY Saints vs. Philadelphia @ Syracuse vs. NY Saints vs. Buffalo @ Philadelphia @ Rochester @ Toronto vs. Syracuse	W 20-13 W 21-10 W 22-15 W 15-14 W 18-17 L 14-15 W 18-15 L 15-16 L 13-16 W 14-11 L 15-16 W 26-17
1990 SEASON Date 1/13/1990 1/21/1990 2/3/1990 2/17/1990 3/3/1990 3/11/1990 3/12/4/1990 12/29/1990	Opponent vs. Detroit vs. NY Saints @ Pittsburgh Bulls vs. Philadelphia vs. New England @ Philadelphia @ NY Saints @ Detroit vs. Detroit	Result W 14-13 W 11-8 W 15-13 L 12-13 L 6-13 L 9-10 L 11-16 W 18-9 L 16-20	3/12/1994 3/26/1994 1995 SEASON Date 1/7/1995 1/14/1995 1/28/1995 2/11/1995 2/25/1995 3/4/1995 3/11/1995	@ NY Saints Opponent vs. Boston @ Rochester @ NY Saints vs. NY Saints vs. Rochester vs. Philadelphia @ Buffalo @ Philadelphia	W 12-10 L 11-15 Result L 11-16 L 13-16 W 17-15 W 9-7 W 14-10 L 10-15 L 12-23	1/2/1999 1/9/1999 1/16/1999 1/23/1999 1/30/1999 2/5/1999 2/12/1999 3/13/1999 3/27/1999 4/2/1999	vs. Rochester vs. Toronto @ Buffalo @ NY Saints vs. Philadelphia @ Syracuse vs. NY Saints vs. Buffalo @ Philadelphia @ Rochester @ Toronto	W 20-13 W 21-10 W 22-15 W 15-14 W 18-17 L 14-15 W 18-15 L 15-16 L 13-16 W 14-11 L 15-16
1990 SEASON Date 1/13/1990 1/21/1990 2/3/1990 2/17/1990 3/3/1990 3/11/1990 3/12/4/1990 12/29/1990 1991 SEASON Date	Opponent vs. Detroit vs. NY Saints @ Pittsburgh Bulls vs. Philadelphia vs. New England @ Philadelphia @ NY Saints @ Detroit vs. Detroit	Result W 14-13 W 11-8 W 15-13 L 12-13 L 6-13 L 9-10 L 11-16 W 18-9 L 16-20 Result	3/12/1994 3/26/1994 1995 SEASON Date 1/7/1995 1/14/1995 1/28/1995 2/11/1995 2/25/1995 3/4/1995 3/11/1995	@ NY Saints Opponent vs. Boston @ Rochester @ NY Saints vs. NY Saints vs. Rochester vs. Philadelphia @ Buffalo @ Philadelphia	W 12-10 L 11-15 Result L 11-16 L 13-16 W 17-15 W 9-7 W 14-10 L 10-15 L 12-23 L 12-15	1/2/1999 1/9/1999 1/16/1999 1/23/1999 1/30/1999 2/5/1999 2/12/1999 3/13/1999 3/27/1999 4/2/1999 4/3/1999 4/17/1999	vs. Rochester vs. Toronto @ Buffalo @ NY Saints vs. Philadelphia @ Syracuse vs. NY Saints vs. Buffalo @ Philadelphia @ Rochester @ Toronto vs. Syracuse vs. Rochester	W 20-13 W 21-10 W 22-15 W 15-14 W 18-17 L 14-15 W 18-15 L 15-16 L 13-16 W 14-11 L 15-16 W 26-17
1990 SEASON Date 1/13/1990 1/21/1990 2/3/1990 2/17/1990 3/3/1990 3/11/1990 3/24/1990 12/29/1990 1991 SEASON Date 1/5/1991	Opponent vs. Detroit vs. NY Saints @ Pittsburgh Bulls vs. Philadelphia vs. New England @ Philadelphia @ NY Saints @ Detroit vs. Detroit Opponent @ Pittsburgh Bulls	Result W 14-13 W 11-8 W 15-13 L 12-13 L 6-13 L 9-10 L 11-16 W 18-9 L 16-20 Result L 10-19	3/12/1994 3/26/1994 1995 SEASON Date 1/7/1995 1/14/1995 1/28/1995 2/11/1995 2/25/1995 3/4/1995 3/11/1995 1996 SEASON Date	@ NY Saints Opponent vs. Boston @ Rochester @ NY Saints vs. NY Saints vs. Rochester vs. Philadelphia @ Buffalo @ Philadelphia	W 12-10 L 11-15 Result L 11-16 L 13-16 W 17-15 W 9-7 W 14-10 L 10-15 L 12-23 L 12-15	1/2/1999 1/9/1999 1/16/1999 1/23/1999 1/30/1999 2/5/1999 2/12/1999 3/13/1999 3/27/1999 4/2/1999 4/3/1999 4/17/1999	vs. Rochester vs. Toronto @ Buffalo @ NY Saints vs. Philadelphia @ Syracuse vs. NY Saints vs. Buffalo @ Philadelphia @ Rochester @ Toronto vs. Syracuse vs. Rochester	W 20-13 W 21-10 W 22-15 W 15-14 W 18-17 L 14-15 W 18-15 L 15-16 L 13-16 W 14-11 L 15-16 W 26-17 L 12-14*
1990 SEASON Date 1/13/1990 1/21/1990 2/3/1990 2/17/1990 3/3/1990 3/11/1990 3/24/1990 12/29/1990 1991 SEASON Date 1/5/1991 1/19/1991	Opponent vs. Detroit vs. NY Saints @ Pittsburgh Bulls vs. Philadelphia vs. New England @ Philadelphia @ NY Saints @ Detroit vs. Detroit Opponent @ Pittsburgh Bulls vs. New England	Result W 14-13 W 11-8 W 15-13 L 12-13 L 6-13 L 9-10 L 11-16 W 18-9 L 16-20 Result L 10-19 W 19-15	3/12/1994 3/26/1994 1995 SEASON Date 1/7/1995 1/27/1995 1/28/1995 2/11/1995 2/25/1995 3/4/1995 3/11/1995 1996 SEASON Date 12/30/1995	@ NY Saints Opponent vs. Boston @ Rochester @ NY Saints vs. NY Saints vs. Rochester vs. Philadelphia @ Buffalo @ Philadelphia Opponent vs. Boston	W 12-10 L 11-15 Result L 11-16 L 13-16 W 17-15 W 9-7 W 14-10 L 10-15 L 12-23 L 12-15 Result W 15-11	1/2/1999 1/9/1999 1/16/1999 1/23/1999 1/30/1999 2/5/1999 2/12/1999 3/13/1999 3/27/1999 4/2/1999 4/17/1999 2000 SEASU	vs. Rochester vs. Toronto @ Buffalo @ NY Saints vs. Philadelphia @ Syracuse vs. NY Saints vs. Buffalo @ Philadelphia @ Rochester @ Toronto vs. Syracuse vs. Rochester	W 20-13 W 21-10 W 22-15 W 15-14 W 18-17 L 14-15 W 18-15 L 15-16 L 13-16 W 14-11 L 15-16 W 26-17 L 12-14*
1990 SEASON Date 1/13/1990 1/21/1990 2/3/1990 2/17/1990 3/3/1990 3/11/1990 3/17/1990 3/24/1990 12/29/1990 1991 SEASON Date 1/5/1991 1/19/1991	opponent vs. Detroit vs. NY Saints @ Pittsburgh Bulls vs. Philadelphia vs. New England @ Philadelphia @ NY Saints @ Detroit vs. Detroit Opponent @ Pittsburgh Bulls vs. New England @ New England	Result W 14-13 W 11-8 W 15-13 L 12-13 L 6-13 L 9-10 L 11-16 W 18-9 L 16-20 Result L 10-19 W 19-15 W 21-10	3/12/1994 3/26/1994 1995 SEASON Date 1/7/1995 1/14/1995 1/28/1995 2/11/1995 2/25/1995 3/4/1995 3/11/1995 1996 SEASON Date 12/30/1995 1/13/1996	@ NY Saints Opponent vs. Boston @ Rochester @ NY Saints vs. NY Saints vs. Rochester vs. Philadelphia @ Buffalo @ Philadelphia Opponent vs. Boston vs. Philadelphia	W 12-10 L 11-15 Result L 11-16 L 13-16 W 17-15 W 9-7 W 14-10 L 10-15 L 12-23 L 12-15 Result W 15-11 L 12-17	1/2/1999 1/9/1999 1/16/1999 1/16/1999 1/23/1999 2/5/1999 2/12/1999 3/13/1999 3/27/1999 4/2/1999 4/3/1999 4/17/1999 2000 SEASU Date 1/8/2000	vs. Rochester vs. Toronto @ Buffalo @ NY Saints vs. Philadelphia @ Syracuse vs. NY Saints vs. Buffalo @ Philadelphia @ Rochester @ Toronto vs. Syracuse vs. Rochester Opponent @ NY Saints	W 20-13 W 21-10 W 22-15 W 15-14 W 18-17 L 14-15 W 18-16 L 13-16 W 14-11 L 15-16 W 26-17 L 12-14*
1990 SEASON Date 1/13/1990 1/21/1990 2/3/1990 2/17/1990 3/3/1990 3/11/1990 3/17/1990 3/24/1990 12/29/1990 1991 SEASON Date 1/5/1991 1/19/1991 1/26/1991 2/9/1991	vs. Detroit vs. NY Saints @ Pittsburgh Bulls vs. Philadelphia vs. New England @ Philadelphia @ NY Saints @ Detroit vs. Detroit Opponent @ Pittsburgh Bulls vs. New England @ New England vs. NY Saints	Result W 14-13 W 11-8 W 15-13 L 12-13 L 6-13 L 9-10 L 11-16 W 18-9 L 16-20 Result L 10-19 W 19-15 W 21-10 W 15-14	3/12/1994 3/26/1994 1995 SEASON Date 1/7/1995 1/14/1995 1/28/1995 2/11/1995 2/25/1995 3/4/1995 3/11/1995 1996 SEASON Date 12/30/1996 1/20/1996	@ NY Saints Opponent vs. Boston @ Rochester @ NY Saints vs. NY Saints vs. Rochester vs. Philadelphia @ Buffalo @ Philadelphia Opponent vs. Boston vs. Philadelphia @ Buffalo	W 12-10 L 11-15 Result L 11-16 L 13-16 W 17-15 W 9-7 W 14-10 L 10-15 L 12-23 L 12-15 Result W 15-11 L 12-17 L 16-18	1/2/1999 1/9/1999 1/16/1999 1/16/1999 1/23/1999 2/5/1999 2/12/1999 3/13/1999 3/27/1999 4/2/1999 4/3/1999 4/17/1999 2000 SEASU Date 1/8/2000 1/14/2000	vs. Rochester vs. Toronto @ Buffalo @ NY Saints vs. Philadelphia @ Syracuse vs. NY Saints vs. Buffalo @ Philadelphia @ Rochester @ Toronto vs. Syracuse vs. Rochester Opponent @ NY Saints @ Albany	W 20-13 W 21-10 W 22-15 W 15-14 W 18-17 L 14-15 W 18-15 L 15-16 L 13-16 W 14-11 L 15-16 W 26-17 L 12-14*
1990 SEASON Date 1/13/1990 1/21/1990 2/3/1990 2/17/1990 3/3/1990 3/11/1990 3/17/1990 3/24/1990 12/29/1990 1991 SEASON Date 1/5/1991 1/26/1991 2/9/1991	vs. Detroit vs. NY Saints Pittsburgh Bulls vs. Philadelphia vs. New England Philadelphia NY Saints Detroit vs. Detroit Opponent Pittsburgh Bulls vs. New England New England New England New England vs. NY Saints NY Saints	Result W 14-13 W 11-8 W 15-13 L 12-13 L 6-13 L 9-10 L 11-16 W 18-9 L 16-20 Result L 10-19 W 19-15 W 21-10 W 15-14 W 14-10	3/12/1994 3/26/1994 1995 SEASON Date 1/7/1995 1/14/1995 1/28/1995 2/11/1995 2/25/1995 3/4/1995 3/11/1995 1996 SEASON Date 12/30/1995 1/13/1996 1/20/1996 1/27/1996	@ NY Saints Opponent vs. Boston @ Rochester @ NY Saints vs. NY Saints vs. Rochester vs. Philadelphia @ Buffalo @ Philadelphia Opponent vs. Boston vs. Philadelphia @ Buffalo @ Charlotte	W 12-10 L 11-15 Result L 11-16 L 13-16 W 17-15 W 9-7 W 14-10 L 10-15 L 12-23 L 12-15 Result W 15-11 L 12-17 L 16-18 W 16-6	1/2/1999 1/9/1999 1/9/1999 1/16/1999 1/23/1999 1/30/1999 2/5/1999 2/12/1999 3/13/1999 4/2/1999 4/3/1999 4/17/1999 2000 SEASU Date 1/8/2000 1/14/2000 1/15/2000	vs. Rochester vs. Toronto @ Buffalo @ NY Saints vs. Philadelphia @ Syracuse vs. NY Saints vs. Buffalo @ Philadelphia @ Rochester @ Toronto vs. Syracuse vs. Rochester Opponent @ NY Saints @ Albany @ Rochester	W 20-13 W 21-10 W 22-15 W 15-14 W 18-17 L 14-15 W 18-15 L 15-16 L 13-16 W 14-11 L 15-16 W 26-17 L 12-14* Result W 23-12 L 19-21 L 14-18
1990 SEASON Date 1/13/1990 1/21/1990 2/3/1990 2/17/1990 3/3/1990 3/11/1990 3/12/1990 12/29/1990 1991 SEASON Date 1/5/1991 1/26/1991 2/9/1991 2/15/1991 2/23/1991	vs. Detroit vs. NY Saints @ Pittsburgh Bulls vs. Philadelphia vs. New England @ Philadelphia @ NY Saints @ Detroit vs. Detroit Opponent @ Pittsburgh Bulls vs. New England @ New England ws. NY Saints @ NY Saints @ DY Saints	Result W 14-13 W 11-8 W 15-13 L 12-13 L 6-13 L 9-10 L 11-16 W 18-9 L 16-20 Result L 10-19 W 19-15 W 21-10 W 15-14 W 14-10 L 14-22	3/12/1994 3/26/1994 1995 SEASON Date 1/7/1995 1/14/1995 1/28/1995 2/11/1995 2/25/1995 3/4/1995 3/11/1995 1996 SEASON Date 12/30/1996 1/20/1996 1/27/1996 2/10/1996	@ NY Saints Opponent vs. Boston @ Rochester @ NY Saints vs. NY Saints vs. Rochester vs. Philadelphia @ Buffalo @ Philadelphia Opponent vs. Boston vs. Philadelphia @ Buffalo @ Charlotte vs. Charlotte	W 12-10 L 11-15 Result L 11-16 L 13-16 W 17-15 W 9-7 W 14-10 L 10-15 L 12-23 L 12-15 Result W 15-11 L 12-17 L 16-18 W 16-6 W 14-10	1/2/1999 1/9/1999 1/9/1999 1/16/1999 1/23/1999 1/30/1999 2/5/1999 2/12/1999 3/13/1999 4/2/1999 4/3/1999 4/17/1999 2000 SEASU Date 1/8/2000 1/14/2000 1/15/2000 1/22/2000	vs. Rochester vs. Toronto @ Buffalo @ NY Saints vs. Philadelphia @ Syracuse vs. NY Saints vs. Buffalo @ Philadelphia @ Rochester @ Toronto vs. Syracuse vs. Rochester Opponent @ NY Saints @ Albany @ Rochester vs. Philadelphia	W 20-13 W 21-10 W 22-15 W 15-14 W 18-17 L 14-15 W 18-15 L 15-16 L 13-16 W 14-11 L 15-16 W 26-17 L 12-14* Result W 23-12 L 19-21 L 14-18 W 16-15
1990 SEASON Date 1/13/1990 1/21/1990 2/3/1990 2/17/1990 3/3/1990 3/11/1990 3/17/1990 3/24/1990 12/29/1990 1991 SEASON Date 1/5/1991 1/26/1991 2/9/1991 2/15/1991 2/23/1991 3/2/1991	vs. Detroit vs. NY Saints @ Pittsburgh Bulls vs. Philadelphia vs. New England @ Philadelphia @ NY Saints @ Detroit vs. Detroit Opponent @ Pittsburgh Bulls vs. New England @ New England vs. NY Saints @ NY Saints @ Detroit vs. Pittsburgh Bulls vs. NY Saints	Result W 14-13 W 11-8 W 15-13 L 12-13 L 6-13 L 9-10 L 11-16 W 18-9 L 16-20 Result L 10-19 W 19-15 W 21-10 W 15-14 W 14-10 L 14-22 W 14-12	3/12/1994 3/26/1994 1995 SEASON Date 1/7/1995 1/14/1995 1/28/1995 2/11/1995 2/25/1995 3/4/1995 3/11/1995 1996 SEASON Date 12/30/1996 1/20/1996 1/27/1996 2/10/1996 2/17/1996	@ NY Saints Opponent vs. Boston @ Rochester @ NY Saints vs. NY Saints vs. Rochester vs. Philadelphia @ Buffalo @ Philadelphia Opponent vs. Boston vs. Philadelphia @ Buffalo @ Charlotte vs. Charlotte @ NY Saints	W 12-10 L 11-15 Result L 11-16 L 13-16 W 17-15 W 9-7 W 14-10 L 10-15 L 12-23 L 12-15 Result W 15-11 L 12-17 L 16-18 W 16-6 W 14-10 L 11-18	1/2/1999 1/9/1999 1/9/1999 1/16/1999 1/23/1999 1/30/1999 2/5/1999 2/12/1999 3/13/1999 3/27/1999 4/2/1999 4/3/1999 4/17/1999 2000 SEASC Date 1/8/2000 1/14/2000 1/15/2000 1/22/2000 1/28/2000	vs. Rochester vs. Toronto @ Buffalo @ NY Saints vs. Philadelphia @ Syracuse vs. NY Saints vs. Buffalo @ Philadelphia @ Rochester @ Toronto vs. Syracuse vs. Rochester ON Opponent @ NY Saints @ Albany @ Rochester vs. Philadelphia vs. Toronto	W 20-13 W 21-10 W 22-15 W 15-14 W 18-17 L 14-15 W 18-15 L 15-16 L 13-16 W 14-11 L 15-16 W 26-17 L 12-14* Result W 23-12 L 19-21 L 14-18 W 16-15 L 9-11
1990 SEASON Date 1/13/1990 1/21/1990 2/3/1990 2/17/1990 3/3/1990 3/11/1990 3/17/1990 12/29/1990 1991 SEASON Date 1/5/1991 1/26/1991 2/9/1991 2/15/1991 2/23/1991 3/2/1991 3/2/1991 3/17/1991	vs. Detroit vs. NY Saints @ Pittsburgh Bulls vs. Philadelphia vs. New England @ Philadelphia @ NY Saints @ Detroit vs. Detroit Opponent @ Pittsburgh Bulls vs. New England @ New England ws. NY Saints @ Dy Saints Wy Saints Wy Saints Py Pittsburgh Bulls Philadelphia	Result W 14-13 W 11-8 W 15-13 L 12-13 L 6-13 L 9-10 L 11-16 W 18-9 L 16-20 Result L 10-19 W 19-15 W 21-10 W 15-14 W 14-10 L 14-22 W 14-12 W 17-14	3/12/1994 3/26/1994 1995 SEASON Date 1/7/1995 1/14/1995 1/28/1995 2/11/1995 2/25/1995 3/4/1995 3/11/1995 1996 SEASON Date 12/30/1996 1/20/1996 1/27/1996 2/10/1996 2/17/1996 3/2/1996	@ NY Saints Opponent vs. Boston @ Rochester @ NY Saints vs. NY Saints vs. Rochester vs. Philadelphia @ Buffalo @ Philadelphia Opponent vs. Boston vs. Philadelphia @ Buffalo @ Charlotte vs. Charlotte ws. Charlotte vs. Buffalo	W 12-10 L 11-15 Result L 11-16 L 13-16 W 17-15 W 9-7 W 14-10 L 10-15 L 12-23 L 12-15 Result W 15-11 L 12-17 L 16-18 W 16-6 W 14-10 L 11-18 L 17-25	1/2/1999 1/9/1999 1/9/1999 1/16/1999 1/23/1999 1/30/1999 2/5/1999 2/12/1999 3/13/1999 3/27/1999 4/2/1999 4/3/1999 4/17/1999 2000 SEASC Date 1/8/2000 1/14/2000 1/15/2000 1/22/2000 1/28/2000 2/12/2000	vs. Rochester vs. Toronto @ Buffalo @ NY Saints vs. Philadelphia @ Syracuse vs. NY Saints vs. Buffalo @ Philadelphia @ Rochester @ Toronto vs. Syracuse vs. Rochester ON Opponent @ NY Saints @ Albany @ Rochester vs. Philadelphia vs. Toronto vs. Buffalo	W 20-13 W 21-10 W 22-15 W 15-14 W 18-17 L 14-15 W 18-15 L 15-16 L 13-16 W 14-11 L 15-16 W 26-17 L 12-14* Result W 23-12 L 19-21 L 14-18 W 16-15 L 9-11 W 17-14
1990 SEASON Date 1/13/1990 1/21/1990 2/3/1990 2/17/1990 3/3/1990 3/11/1990 3/17/1990 12/29/1990 1991 SEASON Date 1/5/1991 1/26/1991 2/9/1991 2/15/1991 2/23/1991 3/2/1991 3/2/1991 3/23/1991	vs. Detroit vs. NY Saints @ Pittsburgh Bulls vs. Philadelphia vs. New England @ Philadelphia @ NY Saints @ Detroit vs. Detroit Opponent @ Pittsburgh Bulls vs. New England @ New England ws. NY Saints @ Detroit vs. Pittsburgh Bulls ws. Pittsburgh Bulls ws. Pittsburgh Bulls ws. Pittsburgh Bulls	Result W 14-13 W 11-8 W 15-13 L 12-13 L 6-13 L 9-10 L 11-16 W 18-9 L 16-20 Result L 10-19 W 19-15 W 21-10 W 15-14 W 14-10 L 14-22 W 14-12 W 17-14 L 16-21	3/12/1994 3/26/1994 1995 SEASON Date 1/7/1995 1/14/1995 1/27/1995 2/25/1995 3/4/1995 3/11/1995 1996 SEASON Date 12/30/1996 1/20/1996 1/27/1996 2/10/1996 3/2/1996 3/2/1996 3/9/1996	@ NY Saints Opponent vs. Boston @ Rochester @ NY Saints vs. NY Saints vs. Rochester vs. Philadelphia @ Buffalo @ Philadelphia Opponent vs. Boston vs. Philadelphia @ Buffalo @ Charlotte vs. Charlotte ws. Charlotte ws. Buffalo @ Ry Saints vs. Buffalo @ Rochester	W 12-10 L 11-15 Result L 11-16 L 13-16 W 17-15 W 9-7 W 14-10 L 10-15 L 12-23 L 12-15 Result W 15-11 L 12-17 L 16-18 W 16-6 W 14-10 L 11-18 L 17-25 L 17-18	1/2/1999 1/9/1999 1/9/1999 1/16/1999 1/23/1999 1/30/1999 2/5/1999 2/12/1999 3/13/1999 4/2/1999 4/3/1999 4/17/1999 2000 SEASC Date 1/8/2000 1/14/2000 1/15/2000 1/22/2000 1/28/2000 2/12/2000 2/25/2000	vs. Rochester vs. Toronto @ Buffalo @ NY Saints vs. Philadelphia @ Syracuse vs. NY Saints vs. Buffalo @ Philadelphia @ Rochester @ Toronto vs. Syracuse vs. Rochester ON Opponent @ NY Saints @ Albany @ Rochester vs. Philadelphia vs. Toronto vs. Buffalo vs. NY Saints	W 20-13 W 21-10 W 22-15 W 15-14 W 18-17 L 14-15 W 18-15 L 15-16 L 13-16 W 14-11 L 15-16 W 26-17 L 12-14* Result W 23-12 L 19-21 L 14-18 W 16-15 L 9-11 W 17-14 W 20-15
1990 SEASON Date 1/13/1990 1/21/1990 2/3/1990 2/17/1990 3/3/1990 3/11/1990 3/17/1990 12/29/1990 1991 SEASON Date 1/5/1991 1/26/1991 2/9/1991 2/15/1991 2/23/1991 3/2/1991 3/2/1991 3/17/1991	vs. Detroit vs. NY Saints @ Pittsburgh Bulls vs. Philadelphia vs. New England @ Philadelphia @ NY Saints @ Detroit vs. Detroit Opponent @ Pittsburgh Bulls vs. New England @ New England ws. NY Saints @ Dy Saints Wy Saints Wy Saints Py Pittsburgh Bulls Philadelphia	Result W 14-13 W 11-8 W 15-13 L 12-13 L 6-13 L 9-10 L 11-16 W 18-9 L 16-20 Result L 10-19 W 19-15 W 21-10 W 15-14 W 14-10 L 14-22 W 14-12 W 17-14	3/12/1994 3/26/1994 1995 SEASON Date 1/7/1995 1/14/1995 1/27/1995 2/11/1995 2/25/1995 3/4/1995 3/11/1995 1996 SEASON Date 12/30/1996 1/20/1996 1/20/1996 2/10/1996 2/17/1996 3/2/1996 3/2/1996 3/2/1996 3/2/1996	@ NY Saints Opponent vs. Boston @ Rochester @ NY Saints vs. NY Saints vs. Rochester vs. Philadelphia @ Buffalo @ Philadelphia Opponent vs. Boston vs. Philadelphia @ Buffalo @ Charlotte vs. Charlotte ws. Charlotte ws. Buffalo @ Rochester @ Boston	W 12-10 L 11-15 Result L 11-16 L 13-16 W 17-15 W 9-7 W 14-10 L 10-15 L 12-23 L 12-15 Result W 15-11 L 12-17 L 16-18 W 16-6 W 14-10 L 11-18 L 17-25 L 17-18 L 13-28	1/2/1999 1/9/1999 1/9/1999 1/16/1999 1/16/1999 1/23/1999 2/5/1999 2/12/1999 3/13/1999 3/27/1999 4/2/1999 4/3/1999 4/17/1999 2000 SEASU Date 1/8/2000 1/15/2000 1/22/2000 1/28/2000 2/12/2000 2/25/2000 2/26/2000	vs. Rochester vs. Toronto @ Buffalo @ NY Saints vs. Philadelphia @ Syracuse vs. NY Saints vs. Buffalo @ Philadelphia @ Rochester @ Toronto vs. Syracuse vs. Rochester NO Opponent @ NY Saints @ Albany @ Rochester vs. Philadelphia vs. Toronto vs. Buffalo vs. NY Saints @ Philadelphia	W 20-13 W 21-10 W 22-15 W 15-14 W 18-17 L 14-15 W 18-15 L 15-16 L 13-16 W 14-11 L 15-16 W 26-17 L 12-14* Result W 23-12 L 19-21 L 14-18 W 16-15 L 9-11 W 17-14 W 20-15 W 14-8
1990 SEASON Date 1/13/1990 1/21/1990 2/3/1990 2/17/1990 3/3/1990 3/11/1990 3/17/1990 12/29/1990 1991 SEASON Date 1/5/1991 1/26/1991 2/9/1991 2/15/1991 2/23/1991 3/2/1991 3/2/1991 3/23/1991	vs. Detroit vs. NY Saints @ Pittsburgh Bulls vs. Philadelphia vs. New England @ Philadelphia @ NY Saints @ Detroit vs. Detroit Opponent @ Pittsburgh Bulls vs. New England @ New England ws. NY Saints @ Detroit vs. Pittsburgh Bulls ws. Pittsburgh Bulls ws. Pittsburgh Bulls ws. Pittsburgh Bulls	Result W 14-13 W 11-8 W 15-13 L 12-13 L 6-13 L 9-10 L 11-16 W 18-9 L 16-20 Result L 10-19 W 19-15 W 21-10 W 15-14 W 14-10 L 14-22 W 14-12 W 17-14 L 16-21	3/12/1994 3/26/1994 1995 SEASON Date 1/7/1995 1/14/1995 1/27/1995 2/25/1995 3/4/1995 3/11/1995 1996 SEASON Date 12/30/1996 1/20/1996 1/27/1996 2/10/1996 3/2/1996 3/2/1996 3/9/1996	@ NY Saints Opponent vs. Boston @ Rochester @ NY Saints vs. NY Saints vs. Rochester vs. Philadelphia @ Buffalo @ Philadelphia Opponent vs. Boston vs. Philadelphia @ Buffalo @ Charlotte vs. Charlotte ws. Charlotte ws. Buffalo @ Ry Saints vs. Buffalo @ Rochester	W 12-10 L 11-15 Result L 11-16 L 13-16 W 17-15 W 9-7 W 14-10 L 10-15 L 12-23 L 12-15 Result W 15-11 L 12-17 L 16-18 W 16-6 W 14-10 L 11-18 L 17-25 L 17-18	1/2/1999 1/9/1999 1/9/1999 1/16/1999 1/16/1999 1/23/1999 2/5/1999 2/12/1999 3/13/1999 4/2/1999 4/2/1999 4/3/1999 4/17/1999 2000 SEASC Date 1/8/2000 1/14/2000 1/15/2000 1/22/2000 2/12/2000 2/25/2000 2/26/2000 3/10/2000	vs. Rochester vs. Toronto @ Buffalo @ NY Saints vs. Philadelphia @ Syracuse vs. NY Saints vs. Buffalo @ Philadelphia @ Rochester @ Toronto vs. Syracuse vs. Rochester Opponent @ NY Saints @ Albany @ Rochester vs. Philadelphia vs. Toronto vs. Buffalo vs. NY Saints @ Philadelphia vs. Rochester	W 20-13 W 21-10 W 22-15 W 15-14 W 18-17 L 14-15 W 18-15 L 15-16 L 13-16 W 14-11 L 15-16 W 26-17 L 12-14* Result W 23-12 L 19-21 L 14-18 W 16-15 L 9-11 W 17-14 W 20-15 W 14-8 L 12-17
1990 SEASON Date 1/13/1990 1/21/1990 2/3/1990 2/17/1990 3/3/1990 3/11/1990 3/17/1990 12/29/1990 1991 SEASON Date 1/5/1991 1/26/1991 2/9/1991 2/15/1991 2/23/1991 3/2/1991 3/2/1991 3/23/1991	vs. Detroit vs. NY Saints @ Pittsburgh Bulls vs. Philadelphia vs. New England @ Philadelphia @ NY Saints @ Detroit vs. Detroit Opponent @ Pittsburgh Bulls vs. New England @ New England ws. NY Saints @ Detroit vs. Pittsburgh Bulls ws. Pittsburgh Bulls ws. Pittsburgh Bulls ws. Pittsburgh Bulls	Result W 14-13 W 11-8 W 15-13 L 12-13 L 6-13 L 9-10 L 11-16 W 18-9 L 16-20 Result L 10-19 W 19-15 W 21-10 W 15-14 W 14-10 L 14-22 W 14-12 W 17-14 L 16-21	3/12/1994 3/26/1994 1995 SEASON Date 1/7/1995 1/14/1995 1/27/1995 2/11/1995 2/25/1995 3/4/1995 3/11/1995 1996 SEASON Date 12/30/1996 1/20/1996 1/20/1996 2/10/1996 2/17/1996 3/2/1996 3/2/1996 3/2/1996 3/2/1996	@ NY Saints Opponent vs. Boston @ Rochester @ NY Saints vs. NY Saints vs. Rochester vs. Philadelphia @ Buffalo @ Philadelphia Opponent vs. Boston vs. Philadelphia @ Buffalo @ Charlotte vs. Charlotte ws. Charlotte ws. Buffalo @ Rochester @ Boston	W 12-10 L 11-15 Result L 11-16 L 13-16 W 17-15 W 9-7 W 14-10 L 10-15 L 12-23 L 12-15 Result W 15-11 L 12-17 L 16-18 W 16-6 W 14-10 L 11-18 L 17-25 L 17-18 L 13-28	1/2/1999 1/9/1999 1/9/1999 1/16/1999 1/16/1999 1/23/1999 2/5/1999 2/12/1999 3/13/1999 4/2/1999 4/3/1999 4/3/1999 4/17/1999 2000 SEASC Date 1/8/2000 1/14/2000 1/15/2000 1/22/2000 2/12/2000 2/25/2000 2/26/2000 3/10/2000 3/25/2000	vs. Rochester vs. Toronto @ Buffalo @ NY Saints vs. Philadelphia @ Syracuse vs. NY Saints vs. Buffalo @ Philadelphia @ Rochester @ Toronto vs. Syracuse vs. Rochester NO Opponent @ NY Saints @ Albany @ Rochester vs. Philadelphia vs. Toronto vs. Buffalo vs. NY Saints @ Philadelphia vs. Rochester vs. Philadelphia vs. Rochester vs. Syracuse	W 20-13 W 21-10 W 22-15 W 15-14 W 18-17 L 14-15 W 18-15 L 15-16 L 13-16 W 14-11 L 15-16 W 26-17 L 12-14* Result W 23-12 L 19-21 L 14-18 W 16-15 L 9-11 W 17-14 W 20-15 W 14-8 L 12-17 W 21-9
1990 SEASON Date 1/13/1990 1/21/1990 2/3/1990 2/17/1990 3/3/1990 3/11/1990 3/17/1990 12/29/1990 1991 SEASON Date 1/5/1991 1/26/1991 2/9/1991 2/15/1991 2/23/1991 3/2/1991 3/2/1991 3/23/1991	vs. Detroit vs. NY Saints @ Pittsburgh Bulls vs. Philadelphia vs. New England @ Philadelphia @ NY Saints @ Detroit vs. Detroit Opponent @ Pittsburgh Bulls vs. New England @ New England ws. NY Saints @ Detroit vs. Pittsburgh Bulls ws. Pittsburgh Bulls ws. Pittsburgh Bulls ws. Pittsburgh Bulls	Result W 14-13 W 11-8 W 15-13 L 12-13 L 6-13 L 9-10 L 11-16 W 18-9 L 16-20 Result L 10-19 W 19-15 W 21-10 W 15-14 W 14-10 L 14-22 W 14-12 W 17-14 L 16-21	3/12/1994 3/26/1994 1995 SEASON Date 1/7/1995 1/14/1995 1/27/1995 2/11/1995 2/25/1995 3/4/1995 3/11/1995 1996 SEASON Date 12/30/1996 1/20/1996 1/20/1996 2/10/1996 2/17/1996 3/2/1996 3/2/1996 3/2/1996 3/2/1996	@ NY Saints Opponent vs. Boston @ Rochester @ NY Saints vs. NY Saints vs. Rochester vs. Philadelphia @ Buffalo @ Philadelphia Opponent vs. Boston vs. Philadelphia @ Buffalo @ Charlotte vs. Charlotte ws. Charlotte ws. Buffalo @ Rochester @ Boston	W 12-10 L 11-15 Result L 11-16 L 13-16 W 17-15 W 9-7 W 14-10 L 10-15 L 12-23 L 12-15 Result W 15-11 L 12-17 L 16-18 W 16-6 W 14-10 L 11-18 L 17-25 L 17-18 L 13-28	1/2/1999 1/9/1999 1/9/1999 1/16/1999 1/16/1999 1/23/1999 2/5/1999 2/12/1999 3/13/1999 4/2/1999 4/2/1999 4/3/1999 4/17/1999 2000 SEASC Date 1/8/2000 1/14/2000 1/15/2000 1/22/2000 2/25/2000 2/26/2000 3/10/2000 3/25/2000 3/31/2000	vs. Rochester vs. Toronto @ Buffalo @ NY Saints vs. Philadelphia @ Syracuse vs. NY Saints vs. Buffalo @ Philadelphia @ Rochester @ Toronto vs. Syracuse vs. Rochester Opponent @ NY Saints @ Albany @ Rochester vs. Philadelphia vs. Toronto vs. Buffalo vs. NY Saints @ Philadelphia vs. Rochester vs. Buffalo vs. NY Saints @ Philadelphia vs. Rochester vs. Syracuse @ Toronto	W 20-13 W 21-10 W 22-15 W 15-14 W 18-17 L 14-15 W 18-15 L 15-16 L 13-16 W 14-11 L 15-16 W 26-17 L 12-14* Result W 23-12 L 19-21 L 14-18 W 16-15 L 9-11 W 17-14 W 20-15 W 14-8 L 12-17 W 21-9 L 10-14
1990 SEASON Date 1/13/1990 1/21/1990 2/3/1990 2/17/1990 3/3/1990 3/11/1990 3/17/1990 12/29/1990 1991 SEASON Date 1/5/1991 1/26/1991 2/9/1991 2/15/1991 2/23/1991 3/2/1991 3/2/1991 3/23/1991	vs. Detroit vs. NY Saints @ Pittsburgh Bulls vs. Philadelphia vs. New England @ Philadelphia @ NY Saints @ Detroit vs. Detroit Opponent @ Pittsburgh Bulls vs. New England @ New England ws. NY Saints @ Detroit vs. Pittsburgh Bulls ws. Pittsburgh Bulls ws. Pittsburgh Bulls ws. Pittsburgh Bulls	Result W 14-13 W 11-8 W 15-13 L 12-13 L 6-13 L 9-10 L 11-16 W 18-9 L 16-20 Result L 10-19 W 19-15 W 21-10 W 15-14 W 14-10 L 14-22 W 14-12 W 17-14 L 16-21	3/12/1994 3/26/1994 1995 SEASON Date 1/7/1995 1/14/1995 1/27/1995 2/11/1995 2/25/1995 3/4/1995 3/11/1995 1996 SEASON Date 12/30/1996 1/20/1996 1/20/1996 2/10/1996 2/17/1996 3/2/1996 3/2/1996 3/2/1996 3/2/1996	@ NY Saints Opponent vs. Boston @ Rochester @ NY Saints vs. NY Saints vs. Rochester vs. Philadelphia @ Buffalo @ Philadelphia Opponent vs. Boston vs. Philadelphia @ Buffalo @ Charlotte vs. Charlotte ws. Charlotte ws. Buffalo @ Rochester @ Boston	W 12-10 L 11-15 Result L 11-16 L 13-16 W 17-15 W 9-7 W 14-10 L 10-15 L 12-23 L 12-15 Result W 15-11 L 12-17 L 16-18 W 16-6 W 14-10 L 11-18 L 17-25 L 17-18 L 13-28	1/2/1999 1/9/1999 1/9/1999 1/16/1999 1/16/1999 1/23/1999 2/5/1999 2/12/1999 3/13/1999 4/2/1999 4/3/1999 4/3/1999 4/17/1999 2000 SEASC Date 1/8/2000 1/14/2000 1/15/2000 1/22/2000 2/12/2000 2/25/2000 2/26/2000 3/10/2000 3/25/2000	vs. Rochester vs. Toronto @ Buffalo @ NY Saints vs. Philadelphia @ Syracuse vs. NY Saints vs. Buffalo @ Philadelphia @ Rochester @ Toronto vs. Syracuse vs. Rochester NO Opponent @ NY Saints @ Albany @ Rochester vs. Philadelphia vs. Toronto vs. Buffalo vs. NY Saints @ Philadelphia vs. Rochester vs. Philadelphia vs. Rochester vs. Syracuse	W 20-13 W 21-10 W 22-15 W 15-14 W 18-17 L 14-15 W 18-15 L 15-16 L 13-16 W 14-11 L 15-16 W 26-17 L 12-14* Result W 23-12 L 19-21 L 14-18 W 16-15 L 9-11 W 17-14 W 20-15 W 14-8 L 12-17 W 21-9

SCHEDULE KEY

*-Playoffs \$-Championship Game m-mini-game

COLORADO MAMMOTH

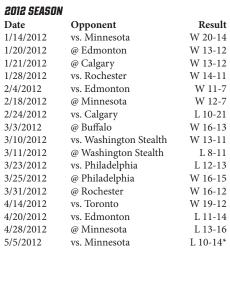
ALL-TIME RESULTS

2001 SEASON			2004 SEASO			2007 SEASOI		
Date	Opponent	Result	Date	Opponent	Result	Date	Opponent	Result
12/30/2000	vs. Buffalo	L 19-20	1/2/2004	vs. San Jose	W 17-8	12/30/2006	vs. Rochester	W 20-15
12/31/2000	vs. Toronto	W 13-12	1/9/2004	@ Arizona	W 12-11	1/5/2007	@ Arizona	W 10-6
1/7/2001	vs. Rochester	W 18-16	1/10/2004	@ San Jose	L 12-13	1/13/2007	vs. Buffalo	W 11-10
1/13/2001	@ Columbus	W 19-11	1/18/2004	@ Vancouver Ravens	W 13-12	1/19/2007	@ Edmonton	W 16-9
1/14/2001	vs. Ottawa	W 18-14	1/25/2004	vs. Arizona	W 14-13	1/20/2007	@ Calgary	L 13-17
1/21/2001	vs. Columbus	L 7-9	1/30/2004	vs. Calgary	L 13-14	1/25/2007	vs. Portland	W 15-11
1/26/2001	@ Toronto	W 16-13	2/7/2004	vs. Vancouver Ravens	W 11-10	2/3/2007	vs. Edmonton	W 16-7
2/10/2001	@ Buffalo	W 21-17	2/14/2004	@ Calgary	W 13-12	2/15/2007	@ Portland	W 10-8
2/18/2001	@ Albany	W 18-15	2/27/2004	@ Anaheim	W 13-8	2/18/2007	vs. Calgary	W 15-12
3/3/2001	vs. NY Saints	L 16-18	2/28/2004	vs. Anaheim	W 15-10	2/24/2007	vs. Portland	W 13-7
3/17/2001	@ Rochester	L 11-13	3/6/2004	vs. Philadelphia	W 13-12	3/17/2007	@ Toronto	W 13-12
3/18/2001	@ Ottawa	W 17-13	3/13/2004	@ Rochester	W 18-12	3/24/2007	@ Buffalo	L 15-19
3/31/2001	@ Philadelphia	L 13-14	3/19/2004	@ Arizona	L 13-14	3/30/2007	vs. Arizona	L 8-14
4/1/2001	vs. Philadelphia	W 20-19	3/21/2004	@ Calgary	W 11-8	3/31/2007	@ Minnesota	W 11-9
4/21/2001	@ Toronto	L 9-10*	3/26/2004	vs. San Jose	W 18-6	4/12/2007	vs. San Jose	W 13-12
			4/3/2004	vs. Anaheim	W 17-10	4/13/2007	@ San Jose	L 10-11
2002 SEASON		D 14	4/24/2004	vs. Calgary	L 11-13*	4/21/2007	vs. San Jose	L 14-15*
Date 11/24/2001	Opponent @ Buffalo	Result L 15-17	2005 SEASO	N		2008 SEASO	N	
12/1/2001	vs. Rochester	W 13-12	Date	Opponent	Result	Date	Opponent	Result
12/15/2001	vs. NJ Storm	W 21-9	1/1/2005	vs. Calgary	W 12-7	12/29/2007	vs. Calgary	W 10-9
1/5/2002	vs. Toronto	W 12-11	1/8/2005	vs. Arizona	L 15-16	1/12/2008	vs. Edmonton	W 14-11
1/13/2002	@ Columbus	L 15-19	1/22/2005	vs. Buffalo	W 11-8	1/24/2008	@ Portland	W 12-11
1/19/2002	@ Vancouver Ravens	W 17-12	1/29/2005	@ San Jose	L 10-12	1/26/2008	vs. San Jose	W 11-6
1/25/2002	@ NY Saints	W 17-12	2/4/2005	@ Calgary	L 16-18	2/7/2008	vs. Portland	W 15-12
1/26/2002	vs. NY Saints	W 23-15	2/13/2005	vs. Arizona	W 13-12	2/15/2008	vs. Philadelphia	L 13-15
2/2/2002	vs. Calgary	W 19-15	2/18/2005	@ San Jose	W 14-6	2/24/2008	@ Calgary	L 9-12
2/10/2002	@ Toronto	L 14-17	2/24/2005	vs. San Jose	W 14-8	3/8/2008	vs. San Jose	L 8-12
2/15/2002	@ NJ Storm	L 8-15	3/4/2005	@ Anaheim	W 13-12	3/14/2008	@ Calgary	W 11-6
2/16/2002	vs. Albany	L 9-17	3/13/2005	vs. Calgary	L 10-13	3/20/2008	@ Portland	L 15-16
3/7/2002	@ Ottawa	W 18-15	3/18/2005	@ Philadelphia	L 12-15	4/3/2008	vs. Rochester	W 11-8
3/9/2002	vs. Philadelphia	W 19-12	3/19/2005	vs. Anaheim	W 16-8	4/5/2008	@ Buffalo	L 11-12
3/16/2002	@ Philadelphia	L 11-12	4/1/2005	@ Minnesota	W 15-9	4/12/2008	@ NY Titans	L 10-14
3/23/2002	vs. Buffalo	L 22-23	4/2/2005	vs. Anaheim	L 6-10	4/18/2008	vs. Edmonton	W 15-4
3/30/2002	@ Philadelphia	W 12-11*	4/9/2005	@ Arizona	L 12-15	4/19/2008	@ Edmonton	W 13-8
4/5/2002	@ Toronto	L 11-12*	4/15/2005	@ Rochester	L 12-13	4/26/2008	@ San Jose	L 6-11
			4/22/2005	@ Arizona	L 13-16*	5/3/2008	vs. Calgary	L 13-15*
2003 SEASON	V							
Date	Opponent	Result	2006 SEASO			2009 SEASO		
1/4/2003	vs. Toronto	W 13-12	Date	Opponent	Result	Date	Opponent	Result
1/11/2003	@ Ottawa	L 11-13	12/30/2005	vs. Philadelphia	L 11-13	1/9/2009	@ Portland	W 12-10
1/18/2003	vs. Philadelphia	W 13-9	1/7/2006	vs. Rochester	W 12-11	1/10/2009	vs. Portland	L 5-14
1/25/2003	@ Philadelphia	L 11-13	1/13/2006	vs. San Jose	W 9-7	1/24/2009	vs. Edmonton	L 9-11
1/31/2003	vs. NY Saints	W 19-13	1/14/2006	@ San Jose	L 7-10	1/31/2009	vs. NY Titans	W 12-8
2/6/2003	@ NY Saints	L 12-20	1/21/2006	@ Portland	L 11-12	2/7/2009	@ Minnesota	W 13-8
2/8/2003	vs. NJ Storm	W 16-14	2/3/2006	@ Arizona	W 18-17	2/14/2009	vs. Calgary	W 13-12
2/14/2003	vs. Calgary	L 13-14	2/11/2006	vs. San Jose	W 8-7	2/21/2009	@ San Jose	L 9-14
2/21/2003	@ Albany	L 15-19	3/3/2006	vs. Edmonton	W 15-10	2/22/2009	@ Edmonton	L 9-10
3/1/2003	vs. Vancouver Ravens	W 18-12	3/11/2006	@ Calgary	L 14-15	3/14/2009	@ San Jose	W 14-11
3/16/2003	@ Vancouver Ravens	L 9-14	3/12/2006	vs. Portland	L 11-12	3/21/2009	@ Calgary	L 10-13
3/21/2003	vs. Rochester	L 12-16	3/18/2006	@ Arizona	W 15-11	3/22/2009	vs. Minnesota	W 13-11
3/23/2003	@ NJ Storm	W 18-17	3/25/2006	@ Edmonton	W 13-7	3/28/2009	@ Philadelphia	L 13-17
3/28/2003	vs. Albany	W 19-16	4/2/2006	vs. Arizona	W 16-11	4/3/2009	vs. Rochester	L 8-12
4/5/2003	@ Calgary	W 14-11	4/8/2006	@ Buffalo	L 12-14	4/4/2009	@ Portland	L 12-13
1/13/2003	@ Toronto	W 13-10	4/14/2006	vs. Calgary	W 11-8	4/11/2009	vs. San Jose	L 10-11
1/19/2003	vs. Vancouver Ravens	W 15-12*	4/15/2006	@ Calgary	W 17-7	4/17/2009	vs. Edmonton	W 10-9
4/26/2003	@ Toronto	L 11-15*	4/22/2006	vs. Calgary	W 18-17*	5/3/2009	@ Calgary	L 8-15*
			4/29/2006 5/13/2006	vs. Arizona @ Buffalo	W 13-12*			
			5/14/7006	(a) Kuttalo	W 16-9*\$			

COLORADO MAMMOTH

ALL-TIME RESULTS

19/2010	2010 SEASON	1		2013 SEASON	1		2015 SEASO	V	
19/2010	Date	Opponent	Result	Date	Opponent	Result	Date	Opponent	Result
11/16/2010 w. Edmonton	1/9/2010		L 8-17	1/12/2013	**	L 13-17	1/3/2015	* *	W 20-13
1/22/2010 @ Minnesota W 15-14 1/25/2013 vs. Calgary L 12-19 1/24/2015 vs. Vancouver Stealth W 20-9	1/16/2010		L 13-14	1/19/2013	e e e e e e e e e e e e e e e e e e e	W 13-12	1/10/2015	vs. Calgary	W 17-16
1/23/2010 @ Philadelphia W 12-11 2/2/2013 w. S. Minnesota W 15-9 1/31/2015 @ Vancouver Stealth L 13-16	1/22/2010	@ Minnesota	W 15-14	1/25/2013		L 12-19	1/24/2015		W 20-9
1/30/2010 vs. Washington Stealth L1-12 2/9/2013 @ Washington Stealth L6-13 2/13/2015 vs. Edmonton L7-13 2/25/2010 @ Minnesota L5-15 2/24/2013 ws. Edmonton L7-14 2/15/2015 @ Edmonton L7-13 2/20/2010 @ Minnesota L12-13 3/2/2013 vs. Rochester L11-12 2/28/2015 @ Buffalo L11-14 3/25/2015 ws. Toronto L1-9-17 3/26/2010 vs. Minnesota L12-13 3/2/2013 ws. Rochester L11-12 2/28/2015 @ Buffalo L11-14 3/26/2015 vs. Toronto L9-17 3/26/2010 vs. Washington Stealth L14-15 3/9/2013 @ Buffalo W 12-6 3/15/2015 vs. Minnesota W 12-8 3/27/2010 @ Washington Stealth L9-12 3/26/2013 @ Edmonton W 12-6 3/15/2015 vs. Minnesota W 12-8 3/27/2010 @ Buffalo W 12-11 3/23/2013 @ Calgary L11-12 3/29/2015 vs. Vancouver Stealth W 12-4 4/3/2010 @ Edmonton W 12-11 3/23/2013 @ Calgary L11-12 3/29/2015 vs. Vancouver Stealth W 12-6 4/16/2010 @ Calgary L11-12 4/6/2013 @ Edmonton W 9-7 4/4/2015 @ Calgary L9-14 4/16/2010 ws. Calgary L11-12 4/16/2013 @ Edmonton W 9-7 4/4/2015 @ Calgary L9-14 4/16/2010 ws. Calgary L1-13 4/17/2015 @ Calgary L1-13 4/16/2010 ws. Calgary L1-13 4/16/2013 @ Calgary L1-15 4/18/2015 @ Edmonton L12-13 4/18/2015 @ Edmonton L12-13 4/18/2015 & Vs. Calgary L1-13 4/18/2016 & Vs. Calgary L1-13 4/18/201	1/23/2010	@ Philadelphia	W 12-11	2/2/2013		W 15-9	1/31/2015		L 13-16
22/5/2010	1/30/2010		L 11-12	2/9/2013	@ Washington Stealth	L 6-13	2/13/2015	vs. Edmonton	L 7-11
2/27/2010 vs. Minnesota L 12-13 3/2/2013 vs. Rochester L 11-12 2/28/2015 e Buffalo L 11-14 3/13/2010 vs. Toronto L 9-17 3/26/2010 vs. Washington Stealth L 14-15 3/9/2013 e Buffalo W 16-6 3/15/2015 vs. Toronto L 9-17 3/26/2010 vs. Washington Stealth L 14-15 3/9/2013 vs. Buffalo W 16-13 3/21/2015 vs. Minnesota W 12-8 3/12/2015 vs. Machouver Stealth W 12-9 4/3/2015 vs. Calgary L 9-14 4/10/2010 vs. Boston L 7-9 4/13/2013 vs. Minnesota L 12-17 4/11/2015 vs. Calgary L 9-14 4/23/2010 vs. Calgary L 10-11 4/20/2013 vs. Minnesota W 16-14 4/17/2015 vs. Rochester W 11-10 4/20/2013 vs. Minnesota W 16-14 4/17/2015 vs. Calgary L 12-18 W 18-72 W 18-72/2013 vs. Minnesota W 16-14 4/17/2015 vs. Calgary L 11-13 W 18-12 W	2/5/2010	U	L 5-12	2/16/2013		L 7-14		@ Edmonton	L 7-13
3/13/2010 vs. Edmonton L. 9-13 3/8/2013 @ Toronto L. 10-14 3/6/2015 vs. Toronto L. 9-17 3/6/2010 vs. Washington Stealth L. 9-12 3/16/2013 vs. Buffalo W. 12-6 3/15/2015 vs. Minnesota W. 12-8 4/15/2010 @ Washington Stealth L. 9-12 3/16/2013 vs. Buffalo W. 12-11 3/23/2013 vs. Buffalo W. 12-11 3/23/2013 vs. Buffalo W. 12-11 W. 12-6 4/15/2010 @ Edmonton W. 12-11 3/23/2013 @ Calgary L. 11-12 3/29/2015 vs. Calgary W. 12-6 4/16/2010 @ Calgary L. 11-12 4/6/2013 @ Edmonton W. 9-7 4/4/2015 @ Calgary L. 9-14 4/16/2010 vs. Boston L. 7-9 4/13/2013 ws. Minnesota L. 12-17 4/11/2015 @ Rochester L. 5-14 4/23/2010 ws. Calgary L. 10-11 4/20/2013 @ Mainesota L. 10-15 4/18/2015 @ Edmonton L. 12-13 Edmonton L. 1	2/20/2010	@ Minnesota	L 5-15	2/24/2013	@ Philadelphia	L 12-14	2/22/2015	@ NE Black Wolves	W 14-12
3/13/2010 vs. Edmonton L. 9-13 3/8/2013 @ Toronto L. 10-14 3/6/2015 vs. Toronto L. 9-17 3/6/2010 vs. Washington Stealth L. 9-12 3/16/2013 vs. Buffalo W. 12-6 3/15/2015 vs. Minnesota W. 12-8 4/16/2010 @ Buffalo W. 12-11 3/23/2013 ws. Buffalo W. 12-11 3/23/2013 ws. Buffalo W. 12-11 3/23/2013 ws. Buffalo W. 12-11 ws. Vancouver Stealth W. 12-6 4/16/2010 @ Edmonton W. 12-11 3/23/2013 @ Edmonton W. 9-7 4/14/2015 ws. Calgary W. 9-8 4/16/2010 ws. Boston L. 7-9 4/13/2013 ws. Minnesota L. 12-17 4/11/2015 @ Rochester L. 5-14 4/23/2010 ws. Calgary L. 10-11 4/20/2013 @ Minnesota W. 12-15 4/18/2015 ws. Calgary L. 10-11 W. 20/2013 W. 10-15 W. 20/2015 ws. Calgary L. 10-15 W. 20/2013 W.	2/27/2010	vs. Minnesota	L 12-13	3/2/2013		L 11-12	2/28/2015	@ Buffalo	L 11-14
3/27/2010	3/13/2010	vs. Edmonton	L 9-13		@ Toronto	L 10-14		vs. Toronto	L 9-17
3/27/2010	3/26/2010	vs. Washington Stealth	L 14-15	3/9/2013	@ Buffalo	W 12-6	3/15/2015	vs. Minnesota	W 12-8
44/3/2010	3/27/2010		L 9-12	3/16/2013	vs. Buffalo	W 16-13	3/21/2015	@ Vancouver Stealth	W 14-11
	4/3/2010	C			@ Calgary			vs. Vancouver Stealth	
	4/9/2010	@ Edmonton	W 14-10	3/30/2013	0 ,	W 10-9	4/3/2015	vs. Calgary	W 9-8
4/16/2010 vs. Boston L. 7-9 4/13/2013 vs. Minnesota L. 12-17 4/11/2015 @ Rochester L. 5-14 4/23/2010 vs. Calgary L. 10-11 4/20/2013 @ Minnesota W. 16-14 4/17/2015 @ Edmonton L. 12-13 2011 SEASON	4/10/2010	@ Calgary	L 11-12	4/6/2013	1	W 9-7			L 9-14
A/23/2010 vs. Calgary	4/16/2010	0 /	L 7-9		vs. Minnesota				L 5-14
### According to the component of the co	4/23/2010		L 10-11	4/20/2013	@ Minnesota	W 16-14	4/17/2015	vs. Rochester	W 11-10
Date Opponent Result Z014 SEASON Dote Opponent Result Vis. Washington Stealth L10-11 Date Opponent Vis. Washington Stealth L10-11 Date Opponent Result L10-13 Z016 SEASON L6-11*		7			@ Calgary			@ Edmonton	
Date Opponent Nesult L10-11 Date Opponent Nesult L10-11 Date Opponent Nesult L10-11 Nest Opponent Nesult Nest Opponent Nest Nest Opponent Nest Nest Opponent Nest Nest Nest Opponent Nest Nest Nest Opponent Nest Ne	2011 SEASON				- 0 /		5/2/2015	vs. Edmonton	L 10-13
1/8/2011 vs. Washington Stealth L10-11 Date Opponent L10-13 Z016 SEASON		Opponent	Result	2014 SEASON	1		5/9/2015	vs. Calgary	L 6-11*
1/15/2011	1/8/2011	**				Result		0 7	
1/22/2011 vs. Philadelphia L 10-11 1/4/2014 vs. Vancouver Stealth W 13-12 Date Opponent Result 1/29/2011 @ Philadelphia L 11-12 1/10/2014 @ Calgary L 11-13 1/1/2016 vs. Georgia W 16-15 2/5/2011 vs. Washington Stealth L 8-10 1/11/2014 @ Edmonton L 6-17 1/9/2016 @ Rochester W 16-14 2/12/2011 @ Boston L 6-11 1/17/2014 @ Vancouver Stealth L 13-14 1/16/2016 vs. Buffalo W 15-14 2/18/2011 @ Washington Stealth L 7-20 1/18/2014 vs. Buffalo L 9-16 1/23/2016 @ Vancouver Stealth W 14-5 2/18/2011 vs. Minnesota L 10-12 1/25/2014 @ Calgary W 14-13 1/29/2016 @ Saskatchewan L 10-12 3/4/2011 vs. Minnesota L 10-11 2/1/2014 vs. Minnesota W 14-12 2/6/2016 @ Vancouver Stealth L 7-15 3/26/2011 vs. Boston W 9-8 2/8/2014 @ Vancouver Stealth W 10-9 </td <td></td> <td>C</td> <td></td> <td></td> <td>* *</td> <td>L 10-13</td> <td>2016 SEASO</td> <td>V</td> <td></td>		C			* *	L 10-13	2016 SEASO	V	
1/29/2011									Result
2/5/2011 vs. Washington Stealth L 8-10 1/11/2014 @ Edmonton L 6-17 1/9/2016 @ Rochester W 16-14 2/12/2011 @ Boston L 6-11 1/17/2014 @ Vancouver Stealth L 13-14 1/16/2016 vs. Buffalo W 15-14 2/18/2011 @ Washington Stealth L 7-20 1/18/2014 vs. Buffalo L 9-16 1/23/2016 @ Vancouver Stealth W 14-5 2/20/2011 vs. Minnesota L 10-12 1/25/2014 @ Calgary W 14-13 1/29/2016 @ Saskatchewan L 10-12 3/4/2011 vs. Minnesota L 10-11 2/1/2014 vs. Minnesota W 14-12 2/6/2016 @ Vancouver Stealth L 7-15 3/4/2011 vs. Boston W 9-8 2/8/2014 @ Vancouver Stealth W 10-9 2/11/2016 ws. Saskatchewan W 9-7 4/1/2011 @ Edmonton L 10-14 2/14/2014 vs. Vancouver Stealth W 10-9 2/13/2016 @ Calgary W 13-8 4/2/2011 vs. Edmonton W 7-6 3/1/2014 vs. Nachester L 9-11 2/27/2016 vs. Vancouver Stealth W 11-10 4/8/2011 <td></td> <td></td> <td></td> <td></td> <td>@ Calgary</td> <td></td> <td>1/1/2016</td> <td></td> <td>W 16-15</td>					@ Calgary		1/1/2016		W 16-15
2/12/2011								C	W 16-14
2/18/2011 @ Washington Stealth L.7-20 1/18/2014 vs. Buffalo L.9-16 1/23/2016 @ Vancouver Stealth W 14-5 2/20/2011 vs. Minnesota L.10-12 1/25/2014 @ Calgary W 14-13 1/29/2016 @ Saskatchewan L.10-12 3/4/2011 vs. Minnesota L.10-11 2/1/2014 vs. Minnesota W 14-12 2/6/2016 @ Vancouver Stealth L.7-15 3/26/2011 vs. Boston W 9-8 2/8/2014 @ Vancouver Stealth W 10-9 2/11/2016 vs. Saskatchewan W 9-7 4/1/2011 @ Edmonton L.10-14 2/14/2014 vs. Vancouver Stealth L.9-19 2/13/2016 @ Calgary W 13-8 4/2/2011 vs. Edmonton W 7-6 3/11/2014 vs. Rochester L.9-11 2/27/2016 vs. Vancouver Stealth W 11-10 4/8/2011 @ Calgary L.13-14 3/8/2014 vs. Calgary W 10-9 3/5/2016 vs. NE Black Wolves W 14-13 4/9/2011 @ Edmonton W 13-6 3/15/2014 @ Buffalo L.9-12 3/19/2016 @ Calgary L.9-13 4/15/2011 v		U			•			•	
2/20/2011 vs. Minnesota L 10-12 1/25/2014 @ Calgary W 14-13 1/29/2016 @ Saskatchewan L 10-12 3/4/2011 vs. Minnesota L 10-11 2/1/2014 vs. Minnesota W 14-12 2/6/2016 @ Vancouver Stealth L 7-15 3/26/2011 vs. Boston W 9-8 2/8/2014 @ Vancouver Stealth W 10-9 2/11/2016 vs. Saskatchewan W 9-7 4/1/2011 @ Edmonton L 10-14 2/14/2014 vs. Vancouver Stealth L 9-19 2/13/2016 @ Calgary W 13-8 4/2/2011 vs. Edmonton W 7-6 3/1/2014 vs. Rochester L 9-11 2/27/2016 vs. Vancouver Stealth W 11-10 4/8/2011 @ Calgary L 13-14 3/8/2014 vs. Calgary W 10-9 3/5/2016 vs. NE Black Wolves W 14-13 4/9/2011 @ Edmonton W 13-6 3/15/2014 @ Buffalo L 9-12 3/19/2016 vs. Calgary L 9-13 4/15/2011 vs. Calgary W 11-7 3/29/2014 vs. Philadelphia L 12-14 <td< td=""><td></td><td>_</td><td>L 7-20</td><td></td><td>vs. Buffalo</td><td>L 9-16</td><td></td><td>@ Vancouver Stealth</td><td>W 14-5</td></td<>		_	L 7-20		vs. Buffalo	L 9-16		@ Vancouver Stealth	W 14-5
3/4/2011 vs. Minnesota L 10-11 2/1/2014 vs. Minnesota W 14-12 2/6/2016 @ Vancouver Stealth L 7-15 3/26/2011 vs. Boston W 9-8 2/8/2014 @ Vancouver Stealth W 10-9 2/11/2016 vs. Saskatchewan W 9-7 4/1/2011 @ Edmonton L 10-14 2/14/2014 vs. Vancouver Stealth L 9-19 2/13/2016 @ Calgary W 13-8 4/2/2011 vs. Edmonton W 7-6 3/1/2014 vs. Rochester L 9-11 2/27/2016 vs. Vancouver Stealth W 11-10 4/8/2011 @ Calgary L 13-14 3/8/2014 vs. Calgary W 10-9 3/5/2016 vs. Vancouver Stealth W 11-10 4/8/2011 @ Edmonton W 13-6 3/15/2014 vs. Calgary W 10-9 3/5/2016 vs. NE Black Wolves W 14-13 4/9/2011 @ Edmonton W 13-6 3/15/2014 @ Buffalo L 9-12 3/19/2016 @ Calgary L 9-13 4/15/2011 vs. Calgary W 11-7 3/29/2014 vs. Philadelphia L 12-14 <td< td=""><td></td><td>C</td><td></td><td></td><td></td><td>W 14-13</td><td></td><td>@ Saskatchewan</td><td>L 10-12</td></td<>		C				W 14-13		@ Saskatchewan	L 10-12
3/26/2011 vs. Boston W 9-8 2/8/2014 @ Vancouver Stealth W 10-9 2/11/2016 vs. Saskatchewan W 9-7 4/1/2011 @ Edmonton L 10-14 2/14/2014 vs. Vancouver Stealth L 9-19 2/13/2016 @ Calgary W 13-8 4/2/2011 vs. Edmonton W 7-6 3/1/2014 vs. Rochester L 9-11 2/27/2016 vs. Vancouver Stealth W 11-10 4/8/2011 @ Calgary L 13-14 3/8/2014 vs. Calgary W 10-9 3/5/2016 vs. Vancouver Stealth W 11-10 4/8/2011 @ Edmonton W 13-6 3/15/2014 vs. Calgary W 10-9 3/5/2016 vs. NE Black Wolves W 14-13 4/9/2011 @ Edmonton W 13-6 3/15/2014 @ Buffalo L 9-12 3/19/2016 @ Calgary L 9-13 4/15/2011 vs. Calgary W 11-7 3/29/2014 vs. Philadelphia L 12-14 3/26/2016 vs. Calgary W 13-12 4/23/2011 @ Calgary L 6-10* 4/11/2014 vs. Edmonton L 11-12 4/2/2016					0 1			@ Vancouver Stealth	
4/1/2011 @ Edmonton L 10-14 2/14/2014 vs. Vancouver Stealth L 9-19 2/13/2016 @ Calgary W 13-8 4/2/2011 vs. Edmonton W 7-6 3/1/2014 vs. Rochester L 9-11 2/27/2016 vs. Vancouver Stealth W 11-10 4/8/2011 @ Calgary L 13-14 3/8/2014 vs. Calgary W 10-9 3/5/2016 vs. NE Black Wolves W 14-13 4/9/2011 @ Edmonton W 13-6 3/15/2014 @ Buffalo L 9-12 3/19/2016 @ Calgary L 9-13 4/15/2011 vs. Calgary W 11-7 3/29/2014 vs. Philadelphia L 12-14 3/26/2016 vs. Calgary W 13-12 4/23/2011 @ Minnesota L 8-12 4/5/2014 @ Edmonton L 11-12 4/2/2016 @ NE Black Wolves W 12-10 4/30/2011 @ Calgary L 6-10* 4/11/2014 vs. Edmonton W 10-8 4/10/2016 @ Georgia L 10-17 4/30/2011 @ Calgary L 6-10* 4/26/2014 @ Minnesota W 18-12 4/15/2016 vs. Saskatchewan L 5-11 2012 SEASON		vs. Boston						vs. Saskatchewan	W 9-7
4/2/2011 vs. Edmonton W 7-6 3/1/2014 vs. Rochester L 9-11 2/27/2016 vs. Vancouver Stealth W 11-10 4/8/2011 @ Calgary L 13-14 3/8/2014 vs. Calgary W 10-9 3/5/2016 vs. NE Black Wolves W 14-13 4/9/2011 @ Edmonton W 13-6 3/15/2014 @ Buffalo L 9-12 3/19/2016 @ Calgary L 9-13 4/15/2011 vs. Calgary W 11-7 3/29/2014 vs. Philadelphia L 12-14 3/26/2016 vs. Calgary W 13-12 4/23/2011 @ Minnesota L 8-12 4/5/2014 @ Edmonton L 11-12 4/2/2016 @ NE Black Wolves W 12-10 4/30/2011 @ Calgary L 6-10* 4/11/2014 vs. Edmonton W 10-8 4/10/2016 @ Georgia L 10-17 4/30/2011 @ Calgary L 6-10* 4/12/2014 @ Minnesota W 18-12 4/15/2016 vs. Saskatchewan L 5-11 2012 SEASON 4/26/2014 @ Philadelphia W 13-12 4/16/2016 @ Saskatchewan L 8-11	4/1/2011							@ Calgary	
4/8/2011 @ Calgary L 13-14 3/8/2014 vs. Calgary W 10-9 3/5/2016 vs. NE Black Wolves W 14-13 4/9/2011 @ Edmonton W 13-6 3/15/2014 @ Buffalo L 9-12 3/19/2016 @ Calgary L 9-13 4/15/2011 vs. Calgary W 11-7 3/29/2014 vs. Philadelphia L 12-14 3/26/2016 vs. Calgary W 13-12 4/23/2011 @ Minnesota L 8-12 4/5/2014 @ Edmonton L 11-12 4/2/2016 @ NE Black Wolves W 12-10 4/30/2011 @ Calgary L 6-10* 4/11/2014 vs. Edmonton W 10-8 4/10/2016 @ Georgia L 10-17 4/19/2014 @ Minnesota W 18-12 4/15/2016 vs. Saskatchewan L 5-11 2012 SEASON 4/26/2014 @ Philadelphia W 13-12 4/16/2016 @ Saskatchewan L 8-11 Date Opponent Result 5/3/2014 @ Calgary L 15-16* 4/23/2016 vs. Toronto W 10-5 1/14/2012 vs. Minnesota W 20-14 W 20-14 W 20-14 W 20-14 W 20-14 W 20-14 W		vs. Edmonton		3/1/2014	vs. Rochester				
4/9/2011 @ Edmonton W 13-6 3/15/2014 @ Buffalo L 9-12 3/19/2016 @ Calgary L 9-13 4/15/2011 vs. Calgary W 11-7 3/29/2014 vs. Philadelphia L 12-14 3/26/2016 vs. Calgary W 13-12 4/23/2011 @ Minnesota L 8-12 4/5/2014 @ Edmonton L 11-12 4/2/2016 @ NE Black Wolves W 12-10 4/30/2011 @ Calgary L 6-10* 4/11/2014 vs. Edmonton W 10-8 4/10/2016 @ Georgia L 10-17 4/19/2014 @ Minnesota W 18-12 4/15/2016 vs. Saskatchewan L 5-11 2012 SEASON 4/26/2014 @ Philadelphia W 13-12 4/16/2016 @ Saskatchewan L 8-11 Date Opponent Result 5/3/2014 @ Calgary L 15-16* 4/23/2016 vs. Toronto W 10-5 1/14/2012 vs. Minnesota W 20-14 4/29/2016 vs. Vancouver Stealth W 11-10	4/8/2011		L 13-14		vs. Calgary	W 10-9		vs. NE Black Wolves	W 14-13
4/15/2011 vs. Calgary W 11-7 3/29/2014 vs. Philadelphia L 12-14 3/26/2016 vs. Calgary W 13-12 4/23/2011 @ Minnesota L 8-12 4/5/2014 @ Edmonton L 11-12 4/2/2016 @ NE Black Wolves W 12-10 4/30/2011 @ Calgary L 6-10* 4/11/2014 vs. Edmonton W 10-8 4/10/2016 @ Georgia L 10-17 4/19/2014 @ Minnesota W 18-12 4/15/2016 vs. Saskatchewan L 5-11 2012 SEASON 4/26/2014 @ Philadelphia W 13-12 4/16/2016 @ Saskatchewan L 8-11 Date Opponent Result 5/3/2014 @ Calgary L 15-16* 4/23/2016 vs. Toronto W 10-5 1/14/2012 vs. Minnesota W 20-14	4/9/2011	0 /	W 13-6	3/15/2014	0 1	L 9-12	3/19/2016	@ Calgary	L 9-13
4/23/2011 @ Minnesota L 8-12 4/5/2014 @ Edmonton L 11-12 4/2/2016 @ NE Black Wolves W 12-10 4/30/2011 @ Calgary L 6-10* 4/11/2014 vs. Edmonton W 10-8 4/10/2016 @ Georgia L 10-17 4/10/2014 @ Minnesota W 18-12 4/15/2016 vs. Saskatchewan L 5-11 2012 SEASON 4/26/2014 @ Philadelphia W 13-12 4/16/2016 @ Saskatchewan L 8-11 Date Opponent Result 5/3/2014 @ Calgary L 15-16* 4/23/2016 vs. Toronto W 10-5 1/14/2012 vs. Minnesota W 20-14	4/15/2011	vs. Calgary	W 11-7	3/29/2014	vs. Philadelphia	L 12-14	3/26/2016	0 ,	W 13-12
4/30/2011 @ Calgary L 6-10* 4/11/2014 vs. Edmonton W 10-8 4/10/2016 @ Georgia L 10-17 2012 SEASON 4/26/2014 @ Minnesota W 18-12 4/15/2016 vs. Saskatchewan L 5-11 Date Opponent Result 5/3/2014 @ Calgary L 15-16* 4/23/2016 vs. Toronto W 10-5 1/14/2012 vs. Minnesota W 20-14 W 20-14 4/29/2016 vs. Vancouver Stealth W 11-10	4/23/2011				1				
## 4/19/2014 @ Minnesota W 18-12 4/15/2016 vs. Saskatchewan L 5-11 ### 2012 SEASON	4/30/2011	@ Calgary	L 6-10*		vs. Edmonton	W 10-8		@ Georgia	L 10-17
2012 SEASON 4/26/2014 @ Philadelphia W 13-12 4/16/2016 @ Saskatchewan L 8-11 Date Opponent Result 5/3/2014 @ Calgary L 15-16* 4/23/2016 vs. Toronto W 10-5 1/14/2012 vs. Minnesota W 20-14 W 20-14 Vs. Vancouver Stealth W 11-10		= '0''1						C	
Date Opponent Result 5/3/2014 @ Calgary L 15-16* 4/23/2016 vs. Toronto W 10-5 1/14/2012 vs. Minnesota W 20-14 4/29/2016 vs. Vancouver Stealth W 11-10	2012 SEASON	1			-			@ Saskatchewan	
1/14/2012 vs. Minnesota W 20-14 4/29/2016 vs. Vancouver Stealth W 11-10			Result			L 15-16*		vs. Toronto	W 10-5
1/11/2012 (01/1111111000000 1/12011		11		-	0 7				
	1/21/2012							0 /	





TEAM INFORMATION







Head Coach



ALEC SCHIMKE

Owner/General Manager	nead Coach	Media & Lacrosse Operations
Owner and General Manager:		John Arlotta
Co-Owner and President:		Andy Arlotta
Head Coach:		Ed Comeau
Assistant Coaches:		Sean Ferris, Blane Harrison
Director of Media and Lacrosse Relation	ons:	Alec Schimke
Phone:		651-785-5577
E-Mail:		aschimke@georgiaswarm.com
Broadcast Partners:	FOX Sports S	South, FOX Sports GO, Watch ESPN

TEAM INFORMATION

Home Arena/Seating Capacity	Infinite Energy Center/11,500
NLL Team Established	
Colors	Blue, Yellow and Gray



2017 SCHEDULE

Date	Time	Away	Home
7-Jan	7:05 PM	Saskatchewan	Georgia
14-Jan	7:30 PM	Georgia	Buffalo
20-Jan	7:35 PM	New England	Georgia
28-Jan	10:00 PM	Georgia	Vancouver
4-Feb	9:00 PM	Georgia	Colorado
11-Feb	7:05 PM	New England	Georgia
17-Feb	7:30 PM	Georgia	Toronto
19-Feb	6:05 PM	Rochester	Georgia
4-Mar	9:00 PM	Georgia	Calgary
12-Mar	1:00 PM	Georgia	New England
17-Mar	7:35 PM	Calgary	Georgia
24-Mar	7:35 PM	Toronto	Georgia
1-Apr	7:05 PM	Colorado	Georgia
7-Apr	7:30 PM	Georgia	New England
15-Apr	7:05 PM	Buffalo	Georgia
22-Apr	7:30 PM	Georgia	Buffalo
28-Apr	7:30 PM	Georgia	Rochester
29-Apr	7:05 PM	Rochester	Georgia

2016 Results

Regular Season Record: 8-10 • Playoffs: 0-1

0		7 20
Date	Away	Home
1-Jan	Georgia 15	Colorado 16
9-Jan	Toronto 7	Georgia 12
17-Jan	New England 11	Georgia 6
29-Jan	Georgia 20	Toronto 17
30-Jan	Georgia 13	Rochester 9
6-Feb	Georgia 11	Calgary 12
14-Feb	Buffalo 21	Georgia 14
20-Feb	Georgia 19	Buffalo 15
28-Feb	Georgia 15	New England 16
12-Mar	Georgia 8	Saskatchewan 14
18-Mar	Rochester 11	Georgia 4
25-Mar	Calgary 16	Georgia 12
2-Apr	Buffalo 18	Georgia 14
10-Apr	Colorado 10	Georgia 17
15-Apr	New England 9	Georgia 16
16-Apr	Georgia 17	Rochester 11
23-Apr	Georgia 11	New England 21
30-Apr	Vancouver 6	Georgia 14
6-May	Georgia 13	New England 14

Playoffs in Italics

#	PLAYER	POS	GP	G	\mathbf{A}	PTS	PIM	PPG	PPA	SHG	SHA	GWG	LB	TO	FT	S	SPCT	SOG	FO
83	Staats, Randy	F	18	36	59	95	22	8	19	0	5	1	84	36	5	240	.150	178	0-0
32	Jackson, Shayne	F	18	40	43	83	20	12	10	1	0	1	75	46	3	177	.226	134	0-0
19	King, Jesse	F	17	22	55	77	11	7	22	1	0	1	83	31	9	145	.152	99	0-0
93	Powless, Johnny	F	18	35	37	72	4	13	11	2	1	1	41	25	1	177	.198	117	0-0
46	Matisz, Kiel	F	18	14	48	62	12	2	4	0	2	1	65	23	0	99	.141	71	0-0
4	Thompson, Lyle	F	18	27	33	60	14	7	10	0	1	2	81	33	12	150	.180	103	18-33
2	Thompson, Miles	F	17	19	17	36	9	0	1	1	0	1	56	24	1	115	.165	76	0-0
24	MacIntosh, Jordan	T	18	13	17	30	15	0	1	2	0	0	182	33	26	71	.183	53	241-488
44	Tutton, Chad	T	18	14	8	22	36	0	0	2	0	0	90	24	24	62	.226	49	0-0
11	White, Joel	T	18	6	10	16	22	0	0	1	2	0	143	20	32	27	.222	21	0-0
37	OConnor, Ethan	T	18	2	9	11	32	0	0	0	1	0	105	16	10	10	.200	8	16-28
10	Crepinsek, Alex	D	17	1	9	10	2	0	1	0	1	0	85	8	10	13	.077	12	0-0
33	Earl, David	T	17	3	5	8	8	0	0	0	0	0	59	10	14	11	.273	6	0-0
	X Gillam, Josh	F	2	4	2	6	0	0	0	0	0	0	3	1	0	11	.364	9	0-0
45	Noble, Jason	T	18	1	5	6	39	0	0	0	0	0	71	10	9	4	.250	2	0-0
22	Thompson, Jerome	F	0	0	0	0	0	0	0	0	0	0	0	0	0	0	.000	0	0-0
85	Belisle, Mitch	D	18	1	2	3	21	1	0	0	0	0	62	10	12	5	.200	4	0-1
56	Petkoff, Drew	D	12	0	2	2	8	0	0	0	0	0	31	12	5	5	.000	5	0-0
27	Acton, Reid	D	8	0	1	1	15	0	0	0	0	0	5	0	1	0	.000	0	0-0
50	MacDonald, Brodie	G	17	0	0	0	2	0	0	0	0	0	6	0	0	0	.000	0	0-0
31	Higgins, Zach	G	10	0	0	0	0	0	0	0	0	0	1	0	0	0	.000	0	0-0
	X Seidel, Michael	D	1	0	0	0	0	0	0	0	0	0	1	0	0	0	.000	0	0-0
	X Green, Wenster	D	0	0	0	0	0	0	0	0	0	0	0	0	0	0	.000	0	0-0
	X Maracle, Joe	F	0	0	0	0	0	0	0	0	0	0	0	0	0	0	.000	0	0-0
	TOTALS:	-	18	238	362	600	318	50	80	10	13	8	1329	367	175	1322	.180	947	275-550

GOALTENDER

#	Name	GP MIN	W	L	GA	GAA	5 V	5 V %	
50	MacDonald, Brodie	18 823:49	6	7	176	12.82	526	.749	
31	Higgins, Zach	18 256:09	2	3	62	14.52	137	.688	
	TOTALS:	18 -	8	10	240	13.33	663	.734	



	DOC																	
	POS	GP	G	A	PTS	PIM	PPG	PPA	SHG	SHA	GWG	LB	ТО	FT	S	SPCT	SOG	FO
Thompson, Lyle	F	1	4	2	6	0	1	0	0	0	0	8	4	0	16	.250	15	1-2
Staats, Randy	F	1	2	3	5	2	0	1	0	0	0	1	1	1	16	.125	9	0-0
Powless, Johnny	F	1	2	2	4	0	0	0	0	0	0	1	2	0	13	.154	12	0-0
King, Jesse	F	1	1	2	3	0	0	2	0	0	0	6	6	0	7	.143	6	0-0
Jackson, Shayne	F	1	1	2	3	0	0	0	0	0	0	5	3	0	10	.100	7	0-0
Thompson, Miles	F	1	2	0	2	0	1	0	0	0	0	5	0	0	10	.200	7	0-0
White, Joel	T	1	1	1	2	4	0	0	1	0	0	7	1	5	3	.333	2	0-0
MacIntosh, Jordan	T	1	0	2	2	0	0	0	0	0	0	14	1	2	4	.000	2	13-28
Tutton, Chad	T	1	0	2	2	4	0	0	0	0	0	4	2	0	2	.000	2	0-0
Matisz, Kiel	F	1	0	2	2	0	0	0	0	0	0	4	0	1	3	.000	3	0-0
	T	1	0	1	1	0	0	0	0	0	0	7	1	0	0	.000	0	0-1
Crepinsek, Alex	D	1	0	0	0	0	0	0	0	0	0	5	0	0	2	.000	1	0-0
Acton, Reid	D	1	0	0	0	2	0	0	0	0	0	1	0	0	0	.000	0	0-0
Earl, David	T	1	0	0	0	0	0	0	0	0	0	6	0	4	1	.000	0	0-0
Noble, Jason	T	1	0	0	0	7	0	0	0	0	0	5	0	2	0	.000	0	0-0
MacDonald, Brodie	G	1	0	0	0	0	0	0	0	0	0	0	0	0	0	.000	0	0-0
Belisle, Mitch	D	1	0	0	0	0	0	0	0	0	0	2	2	0	0	.000	0	0-0
Thompson, Jerome	F	0	0	0	0	0	0	0	0	0	0	0	0	0	0	.000	0	0-0
Higgins, Zach	G	0	0	0	0	0	0	0	0	0	0	0	0	0	0	.000	0	0-0
Petkoff, Drew	D	0	0	0	0	0	0	0	0	0	0	0	0	0	0	.000	0	0-0
TOTALS:	-	1	13	19	32	19	2	3	1	0	0	81	23	15	87	.149	66	14-31
	King, Jesse Jackson, Shayne Thompson, Miles White, Joel MacIntosh, Jordan Tutton, Chad Matisz, Kiel OConnor, Ethan Crepinsek, Alex Acton, Reid Earl, David Noble, Jason MacDonald, Brodie Belisle, Mitch Thompson, Jerome Higgins, Zach Petkoff, Drew	King, Jesse F Jackson, Shayne F Thompson, Miles F White, Joel T MacIntosh, Jordan T Tutton, Chad T Matisz, Kiel F OConnor, Ethan T Crepinsek, Alex D Acton, Reid D Earl, David T Noble, Jason T MacDonald, Brodie G Belisle, Mitch D Thompson, Jerome F Higgins, Zach G Petkoff, Drew D TOTALS: -	King, Jesse F 1 Jackson, Shayne F 1 Thompson, Miles F 1 White, Joel T 1 MacIntosh, Jordan T 1 Tutton, Chad T 1 Matisz, Kiel F 1 OConnor, Ethan T 1 Crepinsek, Alex D 1 Acton, Reid D 1 Earl, David T 1 Noble, Jason T 1 MacDonald, Brodie G 1 Belisle, Mitch D 1 Thompson, Jerome F 0 Higgins, Zach G 0 Petkoff, Drew D 0 TOTALS: - 1	King, Jesse F 1 1 Jackson, Shayne F 1 1 Thompson, Miles F 1 2 White, Joel T 1 1 MacIntosh, Jordan T 1 0 Tutton, Chad T 1 0 Matisz, Kiel F 1 0 OConnor, Ethan T 1 0 Crepinsek, Alex D 1 0 Acton, Reid D 1 0 Earl, David T 1 0 Noble, Jason T 1 0 MacDonald, Brodie G 1 0 Belisle, Mitch D 1 0 Thompson, Jerome F 0 0 Higgins, Zach G 0 0 Petkoff, Drew D 0 0 TOTALS: - 1 13	King, Jesse F 1 1 2 Jackson, Shayne F 1 1 2 Thompson, Miles F 1 2 0 White, Joel T 1 1 1 MacIntosh, Jordan T 1 0 2 Tutton, Chad T 1 0 2 Matisz, Kiel F 1 0 2 OConnor, Ethan T 1 0 1 Crepinsek, Alex D 1 0 0 Acton, Reid D 1 0 0 Earl, David T 1 0 0 Earl, David T 1 0 0 MacDonald, Brodie G 1 0 0 Belisle, Mitch D 1 0 0 Thompson, Jerome F 0 0 0 Higgins, Zach G 0 0 0 Petkoff, Drew D 0 0 0 TOTALS: - 1 13 19	King, Jesse F 1 1 2 3 Jackson, Shayne F 1 1 2 0 2 Thompson, Miles F 1 2 0 2 White, Joel T 1 1 1 2 MacIntosh, Jordan T 1 0 2 2 Tutton, Chad T 1 0 2 2 Matisz, Kiel F 1 0 2 2 Matisz, Kiel F 1 0 2 2 OConnor, Ethan T 1 0 1 1 Crepinsek, Alex D 1 0 0 0 Acton, Reid D 1 0 0 0 Earl, David T 1 0 0 0 MacDonald, Brodie G 1 0 0 0 Belisle, Mitch D 1 0 0 0 Thompson, Jerome F 0 0 0 0 Higgins, Zach G 0 0 0 0 Petkoff, Drew D 0 0 0 TOTALS: - 1 13 19 32	King, Jesse F 1 1 2 3 0 Jackson, Shayne F 1 1 2 3 0 Thompson, Miles F 1 2 0 2 0 White, Joel T 1 1 1 2 4 MacIntosh, Jordan T 1 0 2 2 0 Tutton, Chad T 1 0 2 2 4 Matisz, Kiel F 1 0 2 2 4 Matisz, Kiel F 1 0 2 2 0 OConnor, Ethan T 1 0 1 0 0 0 Acton, Reid D 1 0 0 0 0 0 Rearl, David T 1 0 0 0 0 0 Noble, Jason T 1 0 0 0 0 0	King, Jesse F 1 1 2 3 0 0 1 1 1 1 2 3 0 0 0 1 1 1 1 1 2 3 0 0 0 0 1 1 1 1 1 1 1 1 1 1 1 1 1 1 1	King, Jesse F 1 1 2 3 0 0 2 Jackson, Shayne F 1 1 2 3 0 0 0 Thompson, Miles F 1 2 0 2 0 1 0 White, Joel T 1 1 1 2 4 0 0 MacIntosh, Jordan T 1 0 2 2 0 0 0 Tutton, Chad T 1 0 2 2 4 0 0 Matisz, Kiel F 1 0 2 2 4 0 0 OConnor, Ethan T 1 0 1 1 0 0 0 0 Crepinsek, Alex D 1 0 1 1 0 0 0 0 Acton, Reid D 1 0 0 0 0 0 0 0 Earl, David T 1 0 0 0 0 0 0 0 MacDonald, Brodie G 1 0 0 0 0 0 0 Belisle, Mitch D 1 0 0 0 0 0 0 Thompson, Jerome F 0 0 0 0 0 0 0 Petkoff, Drew D 0 0 0 0 0 0 TOTALS: - 1 13 19 32 19 2 3	King, Jesse F 1 1 2 3 0 0 0 2 0 Jackson, Shayne F 1 1 2 3 0 0 0 0 0 Thompson, Miles F 1 2 0 2 0 1 0 0 White, Joel T 1 1 1 2 4 0 0 1 MacIntosh, Jordan T 1 0 2 2 0 0 0 0 0 Tutton, Chad T 1 0 2 2 2 0 0 0 0 0 Matisz, Kiel F 1 0 2 2 2 0 0 0 0 0 OConnor, Ethan T 1 0 1 1 0 0 0 0 0 0 Crepinsek, Alex D 1 0 0 0 0 0 0 0 Acton, Reid D 1 0 0 0 0 0 0 0 Earl, David T 1 0 0 0 0 0 0 0 0 MacDonald, Brodie G 1 0 0 0 0 0 0 0 Belisle, Mitch D 1 0 0 0 0 0 0 0 Thompson, Jerome F 0 0 0 0 0 0 0 0 Petkoff, Drew D 0 0 0 0 0 0 0 TOTALS: - 1 13 19 32 19 2 3 1	King, Jesse F 1 1 2 3 0 0 0 2 0 0 Thompson, Shayne F 1 1 2 3 0 0 0 0 0 0 0 0 0 0 0 0 0 0 0 0 0 0	King, Jesse F 1 1 2 3 0 0 0 2 0 0 0 0 1 1 1 1 1 1 1 1 1 1 1 1	King, Jesse F 1 1 2 3 0 0 0 2 0 0 0 6 Jackson, Shayne F 1 1 2 3 0 0 0 0 0 0 0 5 Thompson, Miles F 1 2 0 2 0 1 0 0 0 5 White, Joel T 1 1 1 1 2 4 0 0 1 0 0 0 7 MacIntosh, Jordan T 1 0 2 2 2 0 0 0 0 0 0 0 14 Tutton, Chad T 1 0 2 2 2 4 0 0 0 0 0 0 0 14 Matisz, Kiel F 1 0 2 2 2 0 0 0 0 0 0 0 0 4 Matisz, Kiel F 1 0 1 1 0 0 0 0 0 0 0 0 0 0 0 0 Crepinsek, Alex D 1 0 0 0 0 0 0 0 0 0 0 0 0 0 Acton, Reid D 1 0 0 0 0 2 0 0 0 0 0 0 0 0 Facton, Reid T 1 0 0 0 0 0 0 0 0 0 0 0 0 0 0 Belisle, Mitch D 1 0 0 0 0 0 0 0 0 0 0 0 0 0 Higgins, Zach G 0 0 0 0 0 0 0 0 0 0 0 0 0 0 TOTALS: - 1 13 19 32 19 2 3 1 0 0 81	King, Jesse F 1 1 2 2 3 0 0 0 2 0 0 0 6 6 6 Jackson, Shayne F 1 1 2 2 3 0 0 0 0 0 0 0 0 5 3 Thompson, Miles F 1 2 0 2 0 1 0 0 0 0 0 5 0 White, Joel T 1 1 1 1 2 4 0 0 1 0 0 0 0 7 1 MacIntosh, Jordan T 1 0 2 2 2 0 0 0 0 0 0 0 0 0 14 1 Tutton, Chad T 1 0 2 2 2 4 0 0 0 0 0 0 0 0 14 1 Tutton, Chad T 1 0 2 2 2 4 0 0 0 0 0 0 0 0 4 2 Matisz, Kiel F 1 0 2 2 2 4 0 0 0 0 0 0 0 0 4 2 Matisz, Kiel F 1 0 2 2 2 0 0 0 0 0 0 0 0 0 0 4 0 0 0 0 0	King, Jesse F I I I 2 3 0 0 0 2 0 0 0 6 6 6 0 Jackson, Shayne F I I 1 2 3 0 0 0 0 0 0 0 5 3 0 0 Thompson, Miles F I 2 0 2 0 1 0 0 0 0 5 3 0 0 White, Joel T I I I 1 2 4 0 0 1 0 0 0 7 1 5 MacIntosh, Jordan T I 0 2 2 2 0 0 0 0 0 0 0 0 14 1 2 Tutton, Chad T I 0 2 2 2 4 0 0 0 0 0 0 0 14 1 2 0 Matisz, Kiel F I 0 2 2 2 4 0 0 0 0 0 0 0 4 2 0 Matisz, Kiel F I 0 2 2 2 0 0 0 0 0 0 0 0 0 4 2 0 Matisz, Kiel F I 0 1 0 1 1 0 0 0 0 0 0 0 0 0 0 0 0 1 0	King, Jesse F 1 1 2 3 0 0 0 2 0 0 0 6 6 6 0 7 Jackson, Shayne F 1 1 2 2 3 0 0 0 0 0 0 5 3 0 10 Thompson, Miles F 1 2 0 2 0 1 0 0 0 0 5 3 0 10 White, Joel T 1 1 1 1 2 4 0 0 1 0 0 0 0 7 1 5 3 MacIntosh, Jordan T 1 0 2 2 2 0 0 0 0 0 0 0 0 14 1 2 2 4 Tutton, Chad T 1 0 2 2 2 4 0 0 0 0 0 0 14 1 2 2 4 Tutton, Chad T 1 0 2 2 2 4 0 0 0 0 0 0 0 4 2 0 2 Matisz, Kiel F 1 0 2 2 2 0 0 0 0 0 0 0 0 0 4 2 0 2 Matisz, Kiel F 1 0 1 1 1 1 1 1 0 0 0 0 0 0 0 0 0 0 1 1 0 0 Crepinsek, Alex D 1 0 0 1 1 0 0 0 0 0 0 0 0 0 0 0 1 0 0 Earl, David T 1 0 0 0 0 2 0 0 0 0 0 0 0 0 0 0 0 0 0 0	King, Jesse F 1 1 2 3 0 0 0 2 0 0 0 6 6 6 0 7 .143 Jackson, Shayne F 1 1 2 0 2 0 1 0 0 0 5 3 0 10 .100 Thompson, Miles F 1 2 0 2 0 1 0 0 0 0 5 3 0 10 .100 White, Joel T 1 1 1 1 2 4 0 0 1 0 0 0 7 1 5 3 .333 MacIntosh, Jordan T 1 0 2 2 2 0 0 0 0 0 0 0 14 1 2 4 .000 Tutton, Chad T 1 0 2 2 2 4 0 0 0 0 0 0 14 1 2 2 4 .000 Matisz, Kiel F 1 0 2 2 2 4 0 0 0 0 0 0 0 4 2 0 2 .000 Matisz, Kiel F 1 0 2 2 2 0 0 0 0 0 0 0 0 4 2 0 2 .000 Coconnor, Ethan T 1 0 1 1 0 0 0 0 0 0 0 0 0 0 0 1 0 0 .000 Crepinsek, Alex D 1 0 0 0 0 0 0 0 0 0 0 0 0 0 0 0 0 0 0	King, Jesse F 1 1 2 3 0 0 0 2 0 0 0 6 6 0 7 .143 6 Jackson, Shayne F 1 1 2 3 0 0 0 0 0 0 0 0 5 3 0 10 .100 7 Thompson, Miles F 1 2 0 2 0 1 0 0 0 0 0 5 3 0 0 10 .200 7 White, Joel T 1 1 1 1 2 4 0 0 0 1 0 0 0 7 1 5 3 .333 2 MacIntosh, Jordan T 1 0 2 2 0 0 0 0 0 0 0 0 14 1 2 4 .000 2 Tutton, Chad T 1 0 2 2 2 0 0 0 0 0 0 0 14 1 2 4 .000 2 Tutton, Chad T 1 0 2 2 2 0 0 0 0 0 0 0 4 2 0 2 .000 2 Macisz, Kiel F 1 0 2 2 2 0 0 0 0 0 0 0 4 2 0 2 .000 3 OConnor, Ethan T 1 0 1 1 0 0 0 0 0 0 0 0 0 0 0 0 0 0 0

SV%

.000 .731

GP MIN W L

1 -

 Higgins, Zach
 1
 0:00
 0
 0
 0
 .00
 0

 MacDonald, Brodie
 1
 60:57
 0
 1
 14
 13.78
 38

GA GAA

0 1 14 14.00 38 .731



31

TOTALS:

REGULAR SEASON CAREER RECORDS

GAMES PLAYED			LOOSE BALLS		FORCED TURNOVI	ERS	GOALTENDER SAV	ES	
Name	No.	Name	No.	Name	No.	Name	No.	Name	No.
Nick Patterson	107	Callum Crawford	316	Jordan MacIntosh	907	Jordan MacIntosh	103	Nick Patterson	2667
Sean Pollock	105	Sean Pollock	200	Ryan Cousins	448	Andrew Suitor	87	Zach Higgins	994
Jon Sullivan	104	Ryan Ward	196	Andrew Suitor	428	David Earl	81	Tyler Carlson	949
Noah Talbot	94	Ryan Benesch	193	Jon Sullivan	385	Greg Downing	66	Matt Disher	947
Callum Crawford	92	Shayne Jackson	163	Callum Crawford	382	Jeff Gilbert	65	Brodie MacDonald	701
Ryan Cousins	91	Jordan MacIntosh	138	Sean Pollock	377	Alex Crepinsek	59	Kevin Croswell	623
Jordan MacIntosh	85	Chad Culp	137	Chad Culp	361	Jason Noble	50	Evan Kirk	546
Eric Pacey	83	Kiel Matisz	115	Noah Talbot	331	Tyler Hass	47		
Ryan Ward	73	Aaron Wilson	104	Travis Hill	325	Mitch Belisle	47	GOALTENDER MIN	IUTES
Chad Culp	71	Kevin Ross	102	David Earl	325	Joel White	43	Name	No.
								Nick Patterson	4244
GOALS		POINTS		FACEOFF WINS		PENALTY MINUTE	S	Tyler Carlson	1662
Name	No.	Name	No.	Name	No.	Name	No.	Zach Higgins	1584
Callum Crawford	161	Callum Crawford	477	Jordan MacIntosh	995	Andrew Suitor	222	Matt Disher	1516
Ryan Benesch	141	Ryan Benesch	334	Travis Hill	339	Sean Pollock	184	Brodie MacDonald	1085
Sean Pollock	131	Sean Pollock	331	Mark Miyashita	247	Travis Hill	176	Kevin Croswell	952
Ryan Ward	114	Ryan Ward	310	Jay Thorimbert	180	Ryan Cousins	167	Evan Kirk	809
Shayne Jackson	112	Shayne Jackson	275	D'Arcy Berthiaume	148	Ryan Sharp	140		
Jordan MacIntosh	106	Jordan MacIntosh	244	Andrew Suitor	132	Eric Pacey	133		
Chad Culp	86	Chad Culp	223	Craig Conn	79	Mike Kilby	119		
Aaron Wilson	85	Aaron Wilson	189	Darren Halls	59	Jon Sullivan	105		
Kevin Ross	77	Kiel Matisz	189	Kevin Fines	50	Tyler Hass	98		
Kiel Matisz	74	Kevin Ross	179	Andrew Biers	31	Jason Noble	85		

GAMES PLAYED		ASSISTS		LOOSE BALLS		FORCED TURNOV	ERS	GOALTENDER SA	VES
Name	No.	Name	No.	Name	No.	Name	No.	Name	No.
Ryan Benesch	6	Ryan Benesch	20	Jordan MacIntosh	40	Tyler Hass	8	Nick Patterson	130
Callum Crawford	6	Callum Crawford	19	Callum Crawford	33	David Earl	7		
Nick Patterson	5	Chad Culp	9	Andrew Suitor	32	Jeff Gilbert	6	GOALTENDER MI	NUTES
Eric Pacey	5	Kiel Matisz	7	Ryan Benesch	29	Joel White	5	Name	No.
Sean Pollock	5	Jordan MacIntosh	7	Jeff Gilbert	25	Andrew Watt	4	Nick Patterson	217
Jon Sullivan	5	Ryan Ward	6	David Earl	25	Dan Ball	4	Tyler Carlson	128
Noah Talbot	5	Kevin Ross	6	Jon Sullivan	24	Jordan MacIntosh	3	Evan Kirk	111
Andrew Watt	5	Shayne Jackson	5	Tyler Hass	23	Ryan Benesch	3		
Tyler Hass	5	Sean Pollock	4	Travis Hill	23	Kevin Ross	3		
David Earl	5	Nick Patterson	4	Ryan Sharp	22				
Jordan MacIntosh	5	Jay Card	4			PENALTY MINUTE	S		
				FACEOFF WINS		Name	No.		
GOALS		<i>POINTS</i>		Name	No.	Andrew Suitor	33		
Name	No.	Name	No.	Jordan MacIntosh	68	Jon Sullivan	9		
Ryan Benesch	12	Ryan Benesch	32	Travis Hill	22	Jamie Taylor	7		
Callum Crawford	7	Callum Crawford	26	Andrew Suitor	16	Tyler Hass	7		
Jordan MacIntosh	6	Jordan MacIntosh	13	Jay Thorimbert	16	Jason Noble	7		
Shayne Jackson	6	Kiel Matisz	12	Mark Miyashita	11	Jeff Gilbert	6		
Kiel Matisz	5	Chad Culp	11	•		David Earl	6		
Sean Pollock	5	Shayne Jackson	11			Corbyn Tao	5		
Aaron Wilson	4	Kevin Ross	10			Joe Cinosky	5		
Corbyn Tao	4	Sean Pollock	9			·			
Jay Card	4	Ryan Ward	9						
Kevin Ross	4	Jay Card	8						
l									

PLAYOFF CAREER RECORDS

Kevin Ross Lyle Thompson

 $^{^{\}star}$ - Stats prior to 2016 season recorded before franchise relocated to Georgia.

SINGLE-SEASON RECORDS

				SIN	IGLE-SEAS	SUN RECUKUS					
GOALS	G	SEASON	POINTS	PTS	SEASON	PENALTY MINUTES	PIM	SEASON	FORCED TURNOVERS	FT	SEASON
Ryan Benesch	46	2011	Callum Crawford	96	2010	Travis Hill	86	2008	Joel White	32	2016
Aaron Wilson	40	2010	Ryan Benesch	95	2011	Andrew Suitor	74	2012	Andrew Suitor	31	2014
Shayne Jackson	40	2016	Callum Crawford	95	2013	Andrew Suitor	73	2014	Greg Downing	28	2014
Logan Schuss	36	2014	Randy Staats	95	2016	Ryan Sharp	72	2008	Jeff Gilbert	26	2012
Randy Staats	36	2016	Aaron Wilson	89	2010	Mike Kilby	56	2007	Jordan MacIntosh	26	2016
Johnny Powless	35	2016	Ryan Benesch	84	2013	Rory Smith	47	2011	Andrew Suitor	25	2012
Ryan Benesch	34	2013	Ryan Benesch	83	2010	Sean Pollock	46	2010	Jordan MacIntosh	25	2014
Ryan Ward	33	2008	Callum Crawford	83	2012	Ryan Cousins	45	2005	Jason Noble	24	2014
Ryan Benesch	33	2012	Shayne Jackson	83	2016	Mike Kilby	45	2005	Jordan MacIntosh	24	2015
Callum Crawford	32	2010	Jesse King	77	2016	Andrew Suitor	44	2011	Chad Tutton	24	2016
Dean Hill	32	2007									
Callum Crawford	32	2013	LOOSE BALLS	LB	SEASON	FACEOFFS WON	FOW	SEASON	SAVES	SVS	SEASON
			Jordan MacIntosh	204	2014	Jordan MacIntosh	241	2013	Nick Patterson	598	2008
ASSISTS	Α	SEASON	Jordan MacIntosh	197	2013	Jordan MacIntosh	241	2016	Zach Higgins	526	2015
Callum Crawford	64	2010	Jordan MacIntosh	182	2016	Jordan MacIntosh	198	2014	Brodie MacDonald	526	2016
Callum Crawford	63	2013	Jordan MacIntosh	171	2015	Jay Thorimbert	180	2010	Matt Disher	512	2005
Randy Staats	59	2016	Jordan MacIntosh	153	2012	Jordan MacIntosh	164	2015	Nick Patterson	497	2011
Callum Crawford	58	2012	Jay Thorimbert	152	2010	Jordan MacIntosh	151	2012	Nick Patterson	459	2010
Ryan Benesch	55	2010	Joel White	143	2016	Mark Miyashita	129	2007	Nick Patterson	430	2007
Jesse King	55	2016	Andrew Suitor	120	2012	Travis Hill	104	2009	Tyler Carlson	354	2013
Callum Crawford	54	2014	Ryan Cousins	108	2007	D'Arcy Berthiaume	99	2005	Nick Patterson	342	2006
Ryan Ward	52	2007	Travis Hill	108	2008	Travis Hill	93	2007	Kevin Croswell	331	2009
Ryan Benesch	50	2013	Andrew Suitor	108	2011				Zach Higgins	331	2014
Ryan Benesch	49	2011							-		
Aaron Wilson	49	2010									
	1)	2010									

 $^{^{\}star}$ - Stats prior to 2016 season recorded before franchise relocated to Georgia.



ALL-TIME RECORDS VS. OPPONENTS

						ALL					,,,,,,	110						
			RE	EGULAR S	EASC	N							PLAYOI	FFS				
]	ROAI)	I	HOM	E	O	VERA	LL]	ROAI)	I	AYOFFS HOME GP W L GP 1 1 1 1 0 1 1 1 1 0 1 2 1 0 1 2		ERA	LL	
	GP	W	L	GP	W	L	GP	W	L	GP	W	L	GP	W	L	GP	W	L
Buffalo	15	3	12	13	4	9	28	7	21	2	0	2	-	-	-	2	0	2
Calgary	10	3	7	8	2	6	18	5	13									
Colorado	10	4	6	12	4	8	22	8	14	1	1	0	-	-	-	1	1	0
NE Black Wolves	15	8	7	15	9	6	30	17	13	1	0	1	-	-	-	1	0	1
(as NE Black Wolves)	4	2	2	4	2	2	8	4	4	1	0	1	-	-	-	1	0	1
(as Philadelphia)	11	6	5	11	7	4	22	13	9									
Rochester	12	4	8	12	5	7	24	9	15	1	0	1	-	-	-	1	0	1
Saskatchewan	7	3	4	7	3	4	14	6	8	-	-	-	1	0	1	1	0	1
(as Saskatchewan)	1	0	1	-	-	-	1	0	1	-	-	-	-	-	-	-	-	-
(as Edmonton)	6	3	3	7	3	4	13	6	7	-	-	-	1	0	1	1	0	1
Toronto	9	4	5	9	4	5	18	8	10	1	1	0	-	-	-	1	1	0
Vancouver	11	4	7	8	8	0	19	12	7	1	0	1	1	0	1	2	0	2
(as Van. Stealth)	2	0	2	1	1	0	3	1	2									
(as Was. Stealth)	6	2	4	5	5	0	11	7	4	1	0	1	1	0	1	2	0	2
(as San Jose)	3	2	1	2	2	0	5	4	1									
Anaheim	1	1	0	1	0	1	2	1	1									
Arizona	1	0	1	1	1	0	2	1	1									
Boston	1	0	1	2	0	2	3	0	3									
Chicago	3	2	1	3	1	2	6	3	3									
Orlando	1	1	0	5	3	2	6	4	2	-	-	-	1	0	1	1	0	1
(as Orlando)	-	-	-	1	0	1	1	0	1									
(as NY Titans)	1	1	0	4	3	1	5	4	1	-	-	-	1	0	1	1	0	1
Portland	3	3	0	3	1	2	6	4	2									

^{* -} Stats prior to 2016 season recorded before franchise relocated to Georgia.

COACHING HISTORY

		Res	gular S	eason	1	Playoffs	
Season	Coach	Won	Lost	Pct.	Won	Lost	Pct.
2005	Simpson, Mike	5	11	.313	-	-	-
	Total	5	11	.313	0	0	.000
2006	Mueller, Adam	8	8	.500	0	1	.000
	Total	8	8	.500	0	1	.000
2007	Jacobs, Duane	9	7	.563	0	1	.000
2008	Jacobs, Duane	10	6	.625	0	1	.000
2009	Jacobs, Duane	6	10	.375	-	-	-
	Total	25	23	.521	0	2	.000
2010	Lines, Mike	5	11	.313	0	1	.000
2011	Lines, Mike	8	8	.500	0	1	.000
2012	Lines, Mike	3	3	.500	1	1	.500
	Total	16	22	.421	1	3	.250
	Sullivan, Joe	6	4	.600	1	1	.500
2013	Sullivan, Joe	7	9	.438	-	-	-
2014	Sullivan, Joe	4	14	.222	-	-	-
2015	Sullivan, Joe	6	12	.333	-	-	-
	Total	23	39	.371	1	1	.500
2016	Comeau, Ed	8	10	.444	0	1	.000
	Total	8	10	.444	0	1	.000
	Grand Total	85	113	.429	2	8	.200



ALL-TIME DRAFT HISTORY

				ALL'IIIVIE UKAI	ri niði ukt			
	ITRY DRAFT		2010 ENT			0.40		Fig. 1
Rd (overall	,	From	Rd (overall)	Player Chosen	From	21.3		
1(4)	Bryan Cole	University of Maryland	1 (4)	Andrew Suitor	Rochester Inst. of Tech.	Page 18		9.34
1(10) 2(17)	Connor Sellars Leo Stouros	Belmont Abbey College Colgate University	2 (15) 2 (18)	Scott Rodgers Josh Gillam	Univ. of Notre Dame Dartmouth College			
2(20)	Warren Hill	Syracuse University	3 (27)	Ryan Hurley	Cornell University			
3(22)	Lachlan Elder	Burlington Chiefs	5 (45)	John McClure	Dowling College			Pagar Pagar
3(25)	Brayden Hill	Six Nations	6 (55)	Steve Waldeck	Stony Brook Univ.			GEORGIO VI
3(28)	Matt Kavanagh	University of Notre Dame	,		, , , , , , , , , , , , , , , , , , , ,			
5(44)	Liam Byrnes	Marquette University	2010 DIS	PERSAL DRAFT				
			Rd (overall)	Player Chosen				
	ITRY DRAFT	_	1(4)	Rory Smith				
Rd (overall	,	From University at Albany	2 (14)	Tim O'Brien				
1 (1) 1 (3)	Lyle Thompson Jesse King	Ohio State University	3 (24)	Matt Bocklet			2000	
1 (5)		University at North Carolina	4 (36)	Pass		Charles and the		
1 (6)	Randy Staats	Syracuse University	2009 FN	TRY DRAFT				
2 (20)	Thomas Hoggarth	Trent University	Rd (overall)	Player Chosen	From			
3 (29)	Michael Seidel	Robert Morris University	1 (3)	Zach Greer	Bryant University			
5 (43)	Nick Ossello	Notre Dame University	4 (36)	Kevin Colleluori	Colgate University	(
6 (50)	Rick Lewis	Ohio State University	5 (44)	Cody Johnson	Onondaga C.Ć.			
20111 FM	ITDV DDAFT		6 (54)	Matt Kelly	University of Virginia			
Rd (overall	TRY DRAFT	Eurom	2000 010	DEDCAL DOALT				
	*	From		PERSAL DRAFT				
1 (3) 1 (5)	Miles Thompson Shane MacDonald	University at Albany Brampton	Rd (overall)	Player Chosen Scott Stewart				
2 (10)	Joe Maracle	Six Nations	1 (3) 1 (6)	Richard Morgan				office.
4 (29)	Eric Guiltinan	Brampton	2 (14)	Tim Campeau			'RY DRAFT	
5 (38)	Pat Miles	New England College	3 (25)	Bruce Alexander		Rd (overall)	Player Chosen	From
5 (40)	Paxton Leroux	Peterborough	- ()			2 (17)	Nolan Heavenor	Limestone College
				TRY DRAFT		4 (37) 4 (38)	Nate Andres Tyler Perry	Whitby, ON Whitby, ON
	ITRY DRAFT		Rd (overall)	Player Chosen	From	5 (48)	Dean Hill	Spartan, ON
Rd (overall		From	1 (8)	Andrew Watt	Robert Morris College	6 (59)	Mike Leong	Surrey, BC
1(1)	Logan Schuss Jason Noble	Ohio State Cornell	1 (11)	Kevin Buchanan	Ohio State University	0 (0)	Time Leong	ourre), Do
1 (2) 1 (4)	Cameron Flint	Denver	1 (13) 2 (24)	Joe Cinosky Tom Michaelsen	University of Maryland		PERSAL DRAFT	
1 (7)	Scott Jones	UMBC	4 (38)	Ricky Pages	St. John's University Ohio State University	Rd (overall)	Player Chosen	
3 (21)	Reid Acton	Loyola	4 (40)	Justin Haworth	Limestone College	1 (4)	Bruce Murray	
3 (23)	Zach Palmer	Johns Hopkins	6 (73)	Bruce Bickford	Drexel University	2 (15)	Ryan Powell	
4 (29)	Jordan Houtby	Detroit	- (1-)		,	000# FVF	ANGION DRAFT	
5 (39)	Dominique Alexand	der Ohio State		PERSAL DRAFT (CHI)			PANSION DRAFT	
5 (42)	JJ Laforet	Stony Brook	Rd (overall)	Player Chosen		Selection 1	Player Chosen Cam Bergman	From Anaheim Storm
6 (52)	Nicholas Jonas	Minnesota	1 (10)	Kevin Fines		2	Sean Pollock	Arizona Sting
2012 FN	ITRY DRAFT		2 (20)	Drew Candy		3	Jason Clark	Buffalo Bandits
Rd (overall		From	anna nis	PERSAL DRAFT (AZ)		4	Matt King	Calgary Roughnecks
1 (2)	Brock Sorensen	Ohio State University	Rd (overall)	Player Chosen		5	Curtis Smith	Colorado Mammoth
1 (3)	Kiel Matisz	Robert Morris University	1(11)	Chris McKay		6	Shawn Nadelen	Philadelphia Wings
1 (4)	Shayne Jackson	Limestone College	2 (24)	Brad Dairon		7	John Harasym	Rochester Knighthawks
1(10)	Alex Crepinsek	RIT				8	Dan Teat	San Jose Stealth
3 (24)	Sam Bradman	Salisbury College		RY DRAFT	_	9	Rusty Kruger	Toronto Rock
4 (37)	Tyler Tanguay	Adrian College	Rd (overall)		From	10	Bruce Alexander	Vancouver Ravens
5 (42)	Bryan Campbell	Brock University	1 (9)	Justin Norbraten	Bellarmine University	2004 EN1	RY DRAFT	
5 (46)	Matt Gibson	Yale University	2 (18) 2 (23)	Brandon Swamp Marc Jackson	SUNY Potsdam Whitby, ON	Rd (overall)	Player Chosen	From
6 (49) 6 (51)	Michael Teeter Chris Cudmore	Victoria, BC Mars Hill College	2 (27)	Chris Courtney	Six Nations, ON	1 (6)	Ryder Bateman	Victoria, BC
0 (31)	Ciris Cudinore	Mais IIII College	4 (51)	Angus Goodleaf	Burnaby, BC	2 (10)	Scott Campbell	Brooklin, ON
2011 EN	TRY DRAFT		5 (60)	Brad Favero	Canisius College	5 (44)	Kyle Ross Port	Coquitlam, BC
Rd (overall	l) Player Chosen	From	6 (79)	Mike Paul	New Westminster, BC	6 (55)	Mike Attwood	St. Catharines, ON
1(4)	Jordan McIntosh	Rochester Inst. of Tech.				20011 010	DEDOM DOMET	
1 (6)	Evan Kirk	Hobart College		PERSAL DRAFT		Rd (overall)	PERSAL DRAFT	
2 (12)	Corbyn Tao	Robert Morris University	Rd (overall)	Player Chosen		1 (1)	Player Chosen Craig Conn	
3 (19)	Jay Card	Hofstra University	1 (5)	Andy Secore		1 (1)	Nick Patterson	
3 (27)	David Earl	Notre Dame	1 (8)	Ryan Avery Mike Grimes		2 (11)	D'Arcy Berthiume	
4 (29)	Brian Karalunas	Villanova University	2 (17) 3 (32)	Mark Tinning		- ()	, Deramanie	
4 (31) 5 (39)	Patrick Smith Jeremy Boltus	Robert Morris University U.S. Military Academy	5 (34)	x riiiiiiig				
6 (48)	Todd Baxter	University of Denver		TRY DRAFT				
J (10)	TOUG DUATES	Office of Deliver	$Rd^{\ (overall)}$	Player Chosen	From			
2011 DIS	SPERSAL DRAFT (BOS)		3 (30)	Tyler Haas	Victoria, BC			
Rd (overall			3 (31)	Kevin Crosswell	Port Coquitlam, BC			
1 (3)	Anthony Cosmo		4 (44)	Kevin Milkowski	Victoria, BC			
1 (4)	Josh Sanderson		5 (57)	Andrew Witt	New Westminster, BC			
1 (9)	Greg Downing		5 (63)	Dave Ellis	Six Nations, ON			
2 (13)	Mitch Belisle		6 (70)	Huey Johnson	Six Nations, ON			
3 (22) 4 (30)	Jason Duboe Tyler Collins							
± (3U)	EVICE COURTS							

Tyler Collins Pass

4 (30) 5

ALL-TIME RESULTS

2005 SEASOI	V		2008 SEASO	N .		2011 SEASON	1	
Date	Opponent	Result	Date	Opponent	Result	Date	Opponent	Result
1/1/2005	@ Rochester	W 12-11	1/11/2008	@ Toronto	W 17-16	1/8/2011	vs. Rochester	L 10-11
1/15/2005	@ Toronto	L 15-19	1/12/2008	vs. Toronto	W 11-4	1/14/2011	@ Washington Stealth	W 16-8
1/21/2005	vs. Buffalo	L 10-15	1/26/2008	@ Rochester	W 18-17	1/22/2011	vs. Edmonton	W 9-8
1/22/2005	@ San Jose	W 9-8	2/2/2008	@ San Jose	W 14-12	1/29/2011	vs. Washington Stealth	W 11-10
1/28/2005	vs. Anaheim	L 7-8	2/8/2008	vs. NY Titans	W 16-9	2/4/2011	@ Buffalo	L 12-15
2/11/2005	vs. Toronto	L 9-15	2/10/2008	vs. Portland	W 14-13	2/12/2011	@ Rochester	L 10-12
2/18/2005	@ Arizona	L 16-17	2/16/2008	@ Buffalo	L 14-16	2/19/2011	vs. Boston	L 11-14
2/20/2005	vs. Philadelphia	L 17-18	2/22/2008	@ Philadelphia	L 8-17	2/20/2011	@ Colorado	W 12-10
3/5/2005	@ Philadelphia	L 8-15	3/8/2008	@ Buffalo	L 7-11	3/4/2011	@ Colorado	W 11-10
3/11/2005	vs. Buffalo	L 16-23	3/14/2008	vs. Chicago	W 13-9	3/25/2011	@ Edmonton	L 13-14
3/18/2005	@ Buffalo	L 11-13	3/29/2008	@ Chicago	L 10-15	3/27/2011	vs. Buffalo	L 9-12
3/25/2005	vs. Rochester	W 12-11	4/5/2008	vs. NY Titans	W 12-9	4/1/2011	@ Calgary	L 12-15
3/26/2005	@ Rochester	L 11-20	4/12/2008	vs. Philadelphia	W 15-14	4/2/2011	vs. Calgary	W 13-8
4/1/2005	vs. Colorado	L 9-15	4/19/2008	vs. Rochester	L 8-11	4/9/2011	@ Washington Stealth	L 15-16
4/9/2005	@ Anaheim	W 12-11	4/25/2008	vs. Chicago	L 10-12	4/16/2011	vs. Philadelphia	W 11-9
4/15/2005	vs. Philadelphia	W 14-12	4/26/2008	@ Chicago	W 12-11	4/23/2011	vs. Colorado	W 12-8
-,,, -	· · · · · · · · · · · · · · · · · · ·		5/3/2008	vs. NY Titans	L 8-11*	4/30/2011	vs. Washington Stealth	L 8-14*
2006 SEASOI	٧							
Date	Opponent	Result	2009 SEASO	==		2012 SEASOI		
1/6/2006	vs. Philadelphia	L 11-15	Date	Opponent	Result	Date	Opponent	Result
1/14/2006	@ Philadelphia	W 13-10	1/3/2009	@ Portland	W 11-7	1/14/2012	@ Colorado	L 14-20
1/20/2006	@ Calgary	W 12-8	1/10/2009	vs. San Jose	W 10-7	1/28/2012	vs. Buffalo	W 19-11
1/21/2006	vs. Rochester	L 6-12	1/24/2009	vs. Buffalo	L 9-10	2/4/2012	@ Rochester	L 14-16
1/29/2006	vs. Rochester	L 9-10	2/6/2009	@ Calgary	L 8-13	2/10/2012	vs. Edmonton	W 10-9
2/3/2006	@ Edmonton	W 7-6	2/7/2009	vs. Colorado	L 8-13	2/12/2012	vs. Rochester	W 9-6
2/10/2006	vs. Philadelphia	W 11-10	2/20/2009	vs. Boston	L 12-16	2/18/2012	vs. Colorado	L 7-12
2/18/2006	@ Buffalo	L 9-14	2/21/2009	@ Philadelphia	L 12-13	2/24/2012	@ Washington Stealth	W 15-7
3/3/2006	@ Toronto	L 8-13	2/27/2009	@ Toronto	W 13-10	3/3/2012	@ Calgary	W 15-11
3/4/2006	@ Buffalo	W 11-8	2/28/2009	@ Buffalo	W 16-15	3/17/2012	@ Buffalo	L 10-13
3/17/2006	@ Portland	W 14-12	3/14/2009	@ Philadelphia	W 13-12	3/25/2012	@ Washington Stealth	L 13-20
3/24/2006	vs. Buffalo	L 11-13	3/22/2009	@ Colorado	L 11-13	3/30/2012	vs. Calgary	L 10-15
4/1/2006	vs. Toronto	W 10-9	3/28/2009	vs. Calgary	L 10-13	3/31/2012	@ Edmonton	L 8-9
4/8/2006	@ Rochester	L 9-10	4/3/2009	@ San Jose	L 8-18	4/6/2012	@ Philadelphia	W 13-9
4/9/2006	vs. San Jose	W 9-8	4/4/2009	vs. Edmonton	W 9-7	4/14/2012	vs. Washington Stealth	W 14-9
4/15/2006	vs. Portland	L 8-13	4/11/2009	vs. Portland	L 14-19	4/21/2012	vs. Philadelphia	W 15-10
4/23/2006	@ Buffalo	L 10-11*	4/18/2009	vs. NY Titans	L 10-12	4/28/2012	vs. Colorado	W 16-13
						5/5/2012	@ Colorado	W 14-10*
2007 SEASON			2010 SEASO	: -		5/12/2012	vs. Edmonton	L 3-15*
Date	Opponent	Result	Date	Opponent	Result	2012 054001		
1/13/2007	vs. Chicago	L 10-11	1/10/2010	@ Calgary	L 7-12	2013 SEASOI		
1/19/2007	vs. Rochester	W 11-10	1/15/2010	vs. Calgary	W 12-10	Date	Opponent	Result
1/20/2007	@ Buffalo	L 13-22	1/22/2010	vs. Colorado	L 14-15	1/12/2013	@ Buffalo	L 12-13
1/27/2007	@ Calgary	L 14-15	1/30/2010	@ Buffalo	L 7-11	1/25/2013	@ Toronto	L 12-13
2/2/2007	@ Portland	W 11-8	2/5/2010	@ Washington Stealth	L 9-12	1/26/2013	vs. Washington Stealth	W 15-14
2/17/2007	@ NY Titans	W 15-14	2/13/2010	vs. Washington Stealth	W 16-12	2/2/2013	@ Colorado	L 9-15
2/18/2007	vs. NY Titans	W 17-14	2/20/2010	vs. Colorado	W 15-5	2/8/2013	vs. Toronto	W 13-12
2/24/2007	@ Chicago	W 19-11	2/27/2010	@ Colorado	W 13-12	2/16/2013	vs. Calgary	L 16-17
3/4/2007	vs. Buffalo	L 15-16	3/13/2010	@ Philadelphia	L 11-20	2/22/2013	@ Edmonton	W 13-8
3/18/2007	vs. Philadelphia	W 11-9	3/26/2010	@ Calgary	W 17-13	2/24/2013	vs. Edmonton	L 9-14
3/23/2007	vs. Toronto	L 6-13	3/27/2010	@ Edmonton	L 14-16	3/3/2013	@ Washington Stealth	L 8-11
3/31/2007	vs. Colorado	L 9-11	4/3/2010	vs. Edmonton	L 12-13	3/8/2013	@ Calgary	L 15-19
4/6/2007	@ Toronto	W 13-11	4/9/2010	vs. Rochester	L 11-12	3/16/2013	vs. Washington Stealth	W 12-5
4/7/2007	@ Rochester	L 9-19	4/10/2010	@ Boston	L 8-13	3/29/2013	vs. Philadelphia	W 20-11
4/13/2007	@ Philadelphia	W 11-8	4/17/2010	vs. Philadelphia	L 12-13	4/6/2013	vs. Buffalo	W 21-7
4/14/2007	vs. Arizona	W 16-15	4/24/2010	vs. Orlando	L 11-12	4/7/2013	@ Philadelphia	L 13-15
4/22/2007	@ Buffalo	L 8-14*	5/1/2010	@ Washington Stealth	L 10-14*	4/13/2013	@ Colorado	W 17-12
						4/20/2013	vs. Colorado	L 14-16
						4/28/2013 5/4/2013	@ Toronto	W 20-11*

SCHEDULE KEY

*-Playoffs \$-Championship Game m-mini-game

ALL-TIME RESULTS

2014 SEASON	1		2015 SEASOI	٧		2016 SEASOI	٧	
Date	Opponent	Result	Date	Opponent	Result	Date	Opponent	Result
12/28/2013	@ Rochester	L 6-8	1/3/2015	vs. Colorado	L 13-20	1/1/2016	@ Colorado	L 15-16
1/11/2014	@ Vancouver Stealth	L 5-8	1/10/2015	@ Edmonton	W 14-10	1/9/2016	vs. Toronto	W 12-7
1/18/2014	@ Philadelphia	W 11-10	1/24/2015	@ NE Black Wolves	W 19-13	1/17/2016	vs. NE Black Wolves	L 6-11
1/19/2014	vs. Philadelphia	L 8-15	1/30/2015	@ Buffalo	L 12-15	1/29/2016	@ Toronto	W 20-17
2/1/2014	@ Colorado	L 12-14	2/6/2015	vs. Rochester	W 7-6	1/30/2016	@ Rochester	W 13-9
2/8/2014	vs. Calgary	L 13-15	2/13/2015	vs. Toronto	L 4-16	2/6/2016	@ Calgary	L 11-12
2/15/2014	vs. Edmonton	L 9-14	2/14/2015	@ Toronto	L 9-14	2/14/2016	vs. Buffalo	L 14-21
2/22/2014	@ Toronto	L 12-14	2/28/2015	@ Vancouver Stealth	L 15-21	2/20/2016	@ Buffalo	W 19-15
2/23/2014	@ Philadelphia	W 15-14	3/14/2015	vs. NE Black Wolves	L 9-10	2/28/2016	@ NE Black Wolves	L 15-16
3/8/2014	@ Buffalo	L 9-12	3/15/2015	@ Colorado	L 8-12	3/12/2016	@ Saskatchewan	L 8-14
3/16/2014	vs. Toronto	L 8-9	3/21/2015	@ Buffalo	L 8-12	3/18/2016	vs. Rochester	L 4-11
3/23/2014	vs. Buffalo	W 10-9	3/29/2015	@ NE Black Wolves	W 13-9	3/25/2016	vs. Calgary	L 12-16
3/29/2014	@ Calgary	L 11-15	4/3/2015	vs. NE Black Wolves	W 12-8	4/2/2016	vs. Buffalo	L 14-18
4/4/2014	vs. Rochester	L 14-15	4/4/2015	@ Rochester	L 2-10	4/10/2016	vs. Colorado	W 17-10
4/5/2014	@ Rochester	L 9-12	4/11/2015	vs. Buffalo	L 9-12	4/15/2016	vs. NE Black Wolves	W 16-9
4/12/2014	vs. Buffalo	W 10-9	4/18/2015	vs. Calgary	L 6-10	4/16/2016	@ Rochester	W 17-11
4/19/2014	vs. Colorado	L 12-18	4/25/2015	vs. Edmonton	L 12-16	4/23/2016	@ NE Black Wolves	L 11-21
4/26/2014	vs. Toronto	L 6-8	5/2/2015	vs. Rochester	W 13-12	4/30/2016	vs. Vancouver Stealth	W 14-6
						5/6/2016	@ NE Black Wolves	L 13-14*



TEAM INFORMATION



RICHARD LISKGeneral Manager



Head Coach



JEN HILDEBRANDPublicist

Owner:	The Mohegan Tribe
Co-Owners:	Brad Brewster, Ted Goldthorpe, Michael French
CEO:	Mitchell Etess
Vice President/General Manager:	Richard Lisk
Head Coach:	Glenn Clark
Assistant Coaches:	Jim Veltman, Tracey Kelusky
Head Athletic Trainer:	Jeremy Norman
Game Operations Manager:	Brad Campbell
Publicist:	Jen Hildebrand
Phone:	
E-Mail:	jhildebrand@blackwolves.com
Broadcast Partners:	FOX Sports GO, Watch ESPN

TEAM INFORMATION

Home Arena	Mohegan Sun Arena
NLL Team Established	1986 (as Philadelphia Wings)
Colors	Orange, Black and Gray



2017 SCHEDULE

Date	Time	Away	Home
7-Jan	7:30 PM	New England	Rochester
14-Jan	9:00 PM	New England	Colorado
20-Jan	7:35 PM	New England	Georgia
28-Jan	7:00 PM	Buffalo	New England
3-Feb	7:30 PM	Rochester	New England
11-Feb	7:05 PM	New England	Georgia
17-Feb	7:30 PM	New England	Buffalo
19-Feb	1:00 PM	Buffalo	New England
26-Feb	1:00 PM	Colorado	New England
3-Mar	7:30 PM	New England	Toronto
12-Mar	1:00 PM	Georgia	New England
17-Mar	7:30 PM	Rochester	New England
26-Mar	3:00 PM	New England	Calgary
2-Apr	1:00 PM	Toronto	New England
7-Apr	7:30 PM	Georgia	New England
15-Apr	9:30 PM	New England	Saskatchewan
22-Apr	7:30 PM	New England	Rochester
29-Apr	7:00 PM	Vancouver	New England

2016 RESULTS

Regular Season Record: 10-8 • Playoffs: 1-2

		, 2
Date	Away	Home
9-Jan	New England 17	Vancouver 7
15-Jan	Calgary 9	New England 8
17-Jan	New England 11	Georgia 6
30-Jan	Buffalo 11	New England 15
6-Feb	New England 10	Buffalo 12
14-Feb	Toronto 16	New England 17
28-Feb	Georgia 15	New England 16
5-Mar	New England 13	Colorado 14
12-Mar	New England 13	Rochester 17
25-Mar	Rochester 13	New England 16
26-Mar	New England 10	Rochester 8
2-Apr	Colorado 12	New England 10
8-Apr	Saskatchewan 13	New England 14
9-Apr	New England 14	Toronto 10
15-Apr	New England 9	Georgia 16
23-Apr	Georgia 11	New England 21
30-Apr	New England 7	Buffalo 12
1-May	Rochester 10	New England 8
6-May	Georgia 13	New England 14
16-May	Buffalo 15	New England 10
21-May	New England 15	Buffalo 20

Playoffs in Italics

						201	i6 REGI	ULAR S	SEASOI	V STA	TISTIC	S							
#	PLAYER	POS	GP	G	A	PTS	PIM	PPG	PPA	SHG	SHA	GWG	LB	ТО	FT	S	SPCT	SOG	FO
15	Evans, Shawn	F	17	50	68	118	39	8	19	5	1	1	116	51	10	331	.151	228	0-0
21	Crowley, Kevin	F	18	33	57	90	6	8	20	0	4	2	67	48	6	214	.154	144	0-0
14	Saunders, Pat	F	18	44	32	76	12	16	11	0	0	2	76	40	2	253	.174	169	0-0
27	Buchanan, Kevin	F	17	24	38	62	8	1	2	0	1	0	67	27	6	157	.153	105	0-0
91	Buchanan, Kyle	F	18	29	30	59	11	5	5	1	1	2	100	24	13	139	.209	92	0-0
24	Hall, Jordan	F	13	18	33	51	6	4	5	1	2	0	77	33	5	89	.202	61	0-0
71	Burns, Sheldon	T	18	9	11	20	19	3	0	2	1	1	104	15	21	32	.281	30	0-0
26	Bucktooth, Brett	F	16	5	12	17	22	0	1	1	0	0	64	11	10	31	.161	22	0-0
98	Purves, Jimmy	D	8	1	11	12	16	0	0	0	1	0	30	11	9	8	.125	5	0-0
13	Manney, Brett	D	18	1	10	11	30	0	0	0	3	0	75	14	12	1	1.000	1	0-0
66	MacDonald, Shane	F	4	2	8	10	4	0	0	0	0	0	6	4	0	14	.143	12	0-0
44	Ranagan, John	D	17	3	6	9	23	0	1	0	0	1	87	12	15	24	.125	20	2-8
2	Hotaling, Ryan	T	15	2	6	8	18	0	0	0	0	1	99	18	16	10	.200	8	190-387
7	Suddons, Derek	D	18	2	5	7	4	0	0	0	1	0	60	7	9	6	.333	4	0-0
	X Powless, Quinn	F	4	1	3	4	2	0	1	1	0	0	14	8	2	9	.111	6	4-8
19	Reid, Zac	D	9	2	1	3	4	0	0	0	0	0	35	10	5	5	.400	3	17-50
39	Ball, Dan	D	17	0	3	3	15	0	0	0	0	0	32	11	5	1	.000	1	0-0
35	Kirk, Evan	G	16	0	3	3	0	0	0	0	1	0	10	0	0	1	.000	0	0-0
20	Suitor, Andrew	T	6	1	1	2	14	0	0	0	0	0	21	3	4	5	.200	3	11-28
4	Hoar, Stephen	D	4	1	1	2	4	0	0	1	0	0	11	3	0	1	1.000	1	11-32
96	OBrien, Bill	D	17	0	2	2	45	0	0	0	0	0	44	9	8	2	.000	2	0-0
31	Belanger, Tye	G	7	0	2	2	2	0	0	0	0	0	9	0	0	1	.000	0	0-0
16	Caputo, Phil	F	1	1	0	1	0	0	0	0	0	0	6	3	1	4	.250	2	0-0
	X MacDonald, Mike	e F	2	0	1	1	0	0	0	0	0	0	6	0	0	5	.000	3	0-0
	X Megill, Brian	D	5	0	0	0	8	0	0	0	0	0	14	5	3	2	.000	2	0-0
42	Rennie, Pete	D	4	0	0	0	6	0	0	0	0	0	5	0	1	3	.000	1	0-0
58	McNamara, Mike	D	4	0	0	0	8	0	0	0	0	0	4	0	1	0	.000	0	0-0
	X Preece, Jay	G	0	0	0	0	0	0	0	0	0	0	0	0	0	0	.000	0	0-0
	X Manley, Mike	D	0	0	0	0	0	0	0	0	0	0	0	0	0	0	.000	0	0-0
	TOTALS:	-	18	229	344	573	352	45	72	12	18	10	1239	408	170	1348	.170	925	235-513
GO	ALTENDER																		
#	Name	GP	MIN	W	L	GA	GAA	SV	SV%										
31	Belanger, Tye	18	235:50	1	4	45	11.45	169	.790										
35	Kirk, Evan	18	844:58	9	4	166	11.79	620	.789										
					_														



#	PLAYER	POS	GP	G	A	PTS	PIM	PPG	PPA	SHG	SHA	GWG	LB	TO	FT	S	SPCT	SOG	FO
15	Evans, Shawn	F	3	7	9	16	19	3	2	0	1	1	25	11	3	55	.127	34	0-0
21	Crowley, Kevin	F	3	6	9	15	2	2	3	1	0	0	17	6	4	50	.120	27	0-0
27	Buchanan, Kevin	F	3	9	3	12	0	0	0	0	0	0	18	6	2	36	.250	24	0-0
24	Hall, Jordan	F	3	1	11	12	2	0	4	0	0	0	25	6	4	23	.043	11	0-0
91	Buchanan, Kyle	F	3	5	6	11	0	0	1	0	1	0	21	1	3	26	.192	18	0-0
14	Saunders, Pat	F	3	5	5	10	0	2	0	1	0	0	11	6	0	42	.119	26	0-0
35	Kirk, Evan	G	3	0	5	5	0	0	0	0	1	0	2	0	0	0	.000	0	0-0
26	Bucktooth, Brett	F	3	1	3	4	2	0	1	0	1	0	18	2	3	8	.125	8	0-0
71	Burns, Sheldon	T	3	3	0	3	0	1	0	1	0	0	20	3	3	6	.500	5	0-0
4	Hoar, Stephen	D	3	1	1	2	0	0	0	0	1	0	6	0	0	2	.500	2	4-24
7	Suddons, Derek	D	3	1	0	1	7	0	0	1	0	0	5	0	0	1	1.000	1	0-0
13	Manney, Brett	D	3	0	1	1	8	0	0	0	0	0	10	0	3	0	.000	0	0-0
19	Reid, Zac	D	3	0	1	1	2	0	1	0	0	0	6	1	0	1	.000	0	0-0
39	Ball, Dan	D	2	0	1	1	2	0	0	0	0	0	4	1	1	0	.000	0	0-0
31	Belanger, Tye	G	1	0	1	1	0	0	0	0	0	0	0	0	0	0	.000	0	0-0
2	Hotaling, Ryan	T	3	0	0	0	4	0	0	0	0	0	15	4	4	0	.000	0	35-75
96	OBrien, Bill	D	3	0	0	0	8	0	0	0	0	0	5	0	0	0	.000	0	0-0
44	Ranagan, John	D	2	0	0	0	2	0	0	0	0	0	7	2	3	2	.000	1	0-0
58	McNamara, Mike	D	2	0	0	0	9	0	0	0	0	0	5	1	1	0	.000	0	0-0
16	Caputo, Phil	F	0	0	0	0	0	0	0	0	0	0	0	0	0	0	.000	0	0-0
20	Suitor, Andrew	T	0	0	0	0	0	0	0	0	0	0	0	0	0	0	.000	0	0-0
66	MacDonald, Shane	F	0	0	0	0	0	0	0	0	0	0	0	0	0	0	.000	0	0-0
	X Rennie, Pete	D	0	0	0	0	0	0	0	0	0	0	0	0	0	0	.000	0	0-0
	X Purves, Jimmy	D	0	0	0	0	0	0	0	0	0	0	0	0	0	0	.000	0	0-0
	TOTALS:	-	3	39	56	95	71	8	12	4	5	1	220	50	34	252	.155	157	39-99

#	Name	GP	MIN	W	L	GA	GAA	\mathbf{SV}	SV%	
31	Belanger, Tye	3	26:26	0	1	4	9.08	13	.765	
35	Kirk, Evan	3	154:30	1	1	43	16.70	118	.733	
	TOTALS.	2		1	2	10	16 00	121	722	



REGULAR SEASON CAREER RECORDS

GAMES PLAYED		ASSISTS		LOOSE BALLS		FORCED TURNO	/ERS	GOALTENDER SAI	VES
Name	No.	Name	No.	Name	No.	Name	No.	Name	No.
Dallas Eliuk	168	Tom Marechek	374	Peter Jacobs	996	Brett Manney	78	Dallas Eliuk	5372
Tom Marechek	146	Jake Bergey	301	Dallas Eliuk	955	Brodie Merrill	50	Brandon Miller	2905
Peter Jacobs	146	Kevin Finneran	283	Geoff Snider	889	Joel White	49	Evan Kirk	1709
Jake Bergey	133	Dan Marohl	215	Kyle Sweeney	709	Kevin Crowley	36	Matt Roik	944
Kyle Sweeney	126	Kevin Crowley	205	Tom Marechek	698	Steve Holmes	34	Rob Blasdell	738
Thomas Hajek	120	Keith Cromwell	181	Thomas Hajek	616	Sheldon Burns	34	Andrew Piazza	410
Kevin Finneran	110	Jeff Ratcliffe	152	Jake Bergey	577	Kyle Sweeney	31	Nick Schroeder	327
Jeff Ratcliffe	107	Drew Westervelt	138	Kevin Finneran	515	Mike Manley	30	Chris Sanderson	278
Brett Manney	99	Kyle Buchanan	112	Jeff Ratcliffe	473	Ryan Hotaling	29	Tye Belanger	261
Brandon Miller	93	Kevin Buchanan	111	Brodie Merrill	469	Kyle Buchanan	28	Kevin Croswell	107
GOALS		<i>POINTS</i>		FACEOFF WINS		PENALTY MINUT	ES	GOALTENDER MII	NUTES
Name	No.	Name	No.	Name	No.	Name	No.	Name	No.
Tom Marechek	399	Tom Marechek	773	Peter Jacobs	1774	Thomas Hajek	390	Dallas Eliuk	8124
Jake Bergey	256	Jake Bergey	557	Geoff Snider	1074	Geoff Snider	207	Brandon Miller	4476
		Jake Deigey	337	Geon Sinder	10/4	Geon Snider	297	brandon Miller	44/0
Jeff Ratcliffe	228	Kevin Finneran	475	Jeff Reynolds	552	Rob Van Beek	180	Evan Kirk	2605
Jeff Ratcliffe Kevin Finneran	228 192								
		Kevin Finneran	475	Jeff Reynolds	552	Rob Van Beek	180	Evan Kirk	2605
Kevin Finneran	192	Kevin Finneran Jeff Ratcliffe	475 380	Jeff Reynolds Ryan Hotaling	552 407	Rob Van Beek Tom Marechek	180 178	Evan Kirk Matt Roik	2605 1553
Kevin Finneran Drew Westervelt	192 164	Kevin Finneran Jeff Ratcliffe Kevin Crowley	475 380 360	Jeff Reynolds Ryan Hotaling Scott Gabrielsen	552 407 337	Rob Van Beek Tom Marechek Jeff Ratcliffe	180 178 134	Evan Kirk Matt Roik Rob Blasdell	2605 1553 1129
Kevin Finneran Drew Westervelt Kevin Crowley	192 164 155	Kevin Finneran Jeff Ratcliffe Kevin Crowley Dan Marohl	475 380 360 306	Jeff Reynolds Ryan Hotaling Scott Gabrielsen Chris Flynn	552 407 337 315	Rob Van Beek Tom Marechek Jeff Ratcliffe Brett Manney	180 178 134 132	Evan Kirk Matt Roik Rob Blasdell Andrew Piazza	2605 1553 1129 679
Kevin Finneran Drew Westervelt Kevin Crowley Athan Iannucci	192 164 155 153	Kevin Finneran Jeff Ratcliffe Kevin Crowley Dan Marohl Drew Westervelt	475 380 360 306 302	Jeff Reynolds Ryan Hotaling Scott Gabrielsen Chris Flynn Jamie Hanford	552 407 337 315 279	Rob Van Beek Tom Marechek Jeff Ratcliffe Brett Manney Jake Bergey	180 178 134 132 122	Evan Kirk Matt Roik Rob Blasdell Andrew Piazza Nick Schroeder	2605 1553 1129 679 593

				PLAYOFF CAREER	RECOR	DS .			
GAMES PLAYED		ASSISTS		LOOSE BALLS		FORCED TURNO	VERS	GOALTENDER SA	VES
Name	No.	Name	No.	Name	No.	Name	No.	Name	No.
Dallas Eliuk	20	Kevin Finneran	49	Dallas Eliuk	155	Kevin Crowley	5	Dallas Eliuk	705
Kevin Finneran	17	Tom Marechek	46	Kevin Finneran	88	Jordan Hall	5	Evan Kirk	118
Tom Marechek	15	Gary Gait	20	Tom Marechek	80	Brett Manney	4		
Billy Miller	15	John Nostrant	17	Chris Flynn	72	Ryan Hotaling	4	GOALTENDER MI	NUTES
Scott Gabrielsen	15	Jake Bergey	17	Scott Gabrielsen	70			Name	No.
Chris Flynn	14	Scott Gabrielsen	16	Billy Miller	68	PENALTY MINUT	ES	Dallas Eliuk	1118
Brian Voelker	14	Jim Rogers	14	Peter Jacobs	53	Name	No.	Evan Kirk	154
Jim Rogers	11	Paul Deniken	14	Brian Voelker	50	Steve Govett	29	Brandon Miller	149
Chris Bates	11	Dallas Eliuk	13	Matt Ogelsby	47	Shawn Evans	19		
John Nostrant	11	Billy Miller	13	John McEvoy	46	Paul Deniken	13		
						Gary Martin	13		
GOALS		POINTS		FACEOFF WINS		Brian Voelker	12		
Name	No.	Name	No.	Name	No.	Billy Miller	12		
Gary Gait	35	Kevin Finneran	76	Chris Flynn	90	Fred Jenner	10		
Kevin Finneran	27	Tom Marechek	69	Scott Gabrielsen	88	Rob Shek	10		
Tom Marechek	23	Gary Gait	55	Peter Jacobs	86	Tom Marechek	10		
Paul Deniken	21	Paul Deniken	35	Jeff Reynolds	40	Brett Manney	10		
Paul Gait	18	Jake Bergey	30	Ryan Hotaling	35	·			
Steve Govett	15	Paul Gait	30	Jamie Hanford	29				
Jake Bergey	13	Billy Miller	24	Geoff Snider	28				
Chris Flynn	12	John Nostrant	24						
Kevin Crowley	12	Kevin Crowley	24						
Billy Miller	11	Chris Flynn	23						
•		Steve Govett	23						

 $^{^{\}star}$ - Stats prior to 2015 season recorded before franchise relocated to New England.

SINGLE-SEASON RECORDS

				JIN	ULE-DEAT	DUN KELUKUS					
GOALS	G	SEASON	POINTS	PTS	SEASON	PENALTY MINUTES	PIM	SEASON	FORCED TURNOVERS	FT	SEASON
Athan Iannucci	71	2008	Shawn Evans	118	2016	Geoff Snider	103	2008	Brodie Merrill	23	2014
Shawn Evans	50	2016	Dan Dawson	103	2012	Geoff Snider	79	2010	Mike McNamara	21	2015
Tom Marechek	48	2001	Athan Iannucci	100	2008	Thomas Hajek	77	2008	Sheldon Burns	21	2016
Jeff Ratcliffe	47	2002	Tom Marechek	98	2002	Rob Van Beek	72	2006	Steve Holmes	18	2012
Tom Marechek	45	2002	Kevin Crowley	90	2016	Thomas Hajek	68	2006	Brett Manney	18	2015
Pat Saunders	44	2016	Tom Marechek	87	2003	Bill O'Brien	68	2015	Joel White	17	2014
Jake Bergey	43	2001	Jake Bergey	86	2001	Paul Dawson	67	2012	Six Players Tied	16	
Gary Gait	43	1996	Dan Marohl	80	2005	Geoff Snider	62	2007			
Tom Marechek	42	2003	Tom Marechek	80	2005	Mike Manley	58	2015	SAVES	SVS	SEASON
Tom Marechek	41	2000	Kevin Finneran	79	2002	Thomas Hajek	55	2004	Evan Kirk	620	2016
Jeff Ratcliffe	41	2004	Tom Marechek	79	2001				Dallas Eliuk	608	2003
						FACEOFFS WON	FOW	SEASON	Brandon Miller	580	2010
ASSISTS	Α	SEASON	LOOSE BALLS	LB	SEASON	Geoff Snider	318	2008	Evan Kirk	571	2015
Dan Dawson	78	2012	Geoff Snider	245	2010	Peter Jacobs	318	2005	Brandon Miller	556	2013
Shawn Evans	68	2016	Geoff Snider	244	2008	Geoff Snider	295	2010	Brandon Miller	549	2011
Dan Marohl	57	2005	Geoff Snider	220	2009	Peter Jacobs	280	2006	Brandon Miller	548	2012
Kevin Crowley	57	2016	Brodie Merrill	189	2014	Geoff Snider	260	2009	Matt Roik	521	2006
Tom Marechek	53	2002	Geoff Snider	180	2007	Jeff Reynolds	244	2012	Evan Kirk	518	2014
Dan Marohl	52	2006	Peter Jacobs	180	2005	Ryan Hotaling	217	2015	Dallas Eliuk	504	2001
Mat Giles	47	2009	Jeff Reynolds	166	2012	Peter Jacobs	215	2002			
Kyle Buchanan	46	2014	Brodie Merrill	157	2012	Geoff Snider	201	2007			
Ryan Ward	46	2014	Peter Jacobs	147	2006	Ryan Hotaling	190	2016			
Tom Marechek	45	2003	Athan Iannucci	138	2008						

^{* -} Stats prior to 2015 season recorded before franchise relocated to New England.



ALL-TIME RECORDS VS. OPPONENTS

				GULAR S									PLAYO						
		ROAI			HOM			VERA			ROAI			HOM			ERA		
p. 0° 1	GP	W	L	GP	W	L	GP	W	L	GP	W	L	GP	W	L	GP	W	L	
Buffalo	31	13	18	27	15	12	58	28	30	6	2	4	3	1	2	9	3	6	
Calgary	3	1	1.0	2	5	1	4	8	2	6				•					
Colorado	25	15	10	26	17	9	51	32	19	1	1	0	3	2	1	4	3	1	
(as Colorado)	9	5	4	10	5	5	19	10	9									_	
(as Was. Power)	2	0	2	2	2	0	4	2	2	-	-	-	1	0	1	1	0	1	
(as Pit. C.Fire)	1	0	1	1	0	1	2	0	2										
(as Baltimore)	13	10	3	13	10	3	26	20	6	1	1	0	2	2	0	3	3	0	
Georgia	15	6	9	15	7	8	30	13	17	-	-	-	1	1	0	1	1	0	
(as Georgia)	2	1	1	2	2	0	4	3	1	-	-	-	1	1	0	1	1	0	
(as Minnesota)	13	5	8	13	5	8	26	10	16										
Rochester	27	7	20	27	12	15	54	19	35	2	0	2	3	2	1	5	2	3	
Saskatchewan	4	1	3	3	2	1	7	3	4										
(as Saskatchewan)	-	-	-	1	1	0	1	1	0										
(as Edmonton)	4	1	3	2	1	1	6	2	4										
Toronto	22	7	15	23	10	13	45	17	28	3	1	2	-	-	-	3	1	2	
(as Toronto)	21	6	15	22	10	12	43	16	27	3	1	2	-	-	-	3	1	2	
(as Ontario)	1	1	0	1	0	1	2	1	1										
Vancouver Stealth	9	5	4	9	7	2	18	12	6										
(as Van. Stealth)	2	2	0	2	1	1	4	3	1										
(as Was. Stealth)	1	0	1	2	1	1	3	1	2										
(as San Jose)	2	1	1	3	3	0	5	4	1										
(as Albany)	4	2	2	2	2	0	6	4	2										
A 1 .	2	2		2	2	,			2										
Anaheim	3	2	1	3	2	1	6	4	2										
(as Anaheim)	1	0	1	1	1	0	2	1	1										
(as NJ Storm)	2	2	0	2	1	1	4	3	1										
Arizona	2	2	0	4	2	2	6	4	2										
(as Arizona)	1	1	0	2	1	1	3	2	1										
(as Columbus)	1	1	0	2	1	1	3	2	1										
Boston	4	1	3	5	2	3	9	3	6										
Chicago	2	0	2	2	2	0	4	2	2										
Detroit	3	1	2	5	4	1	8	5	3										
New England	7	5	2	5	4	1	12	9	3	1	1	0	1	1	0	2	2	0	
New York	16	9	7	16	12	4	32	21	11	2	1	1	4	4	0	6	5	1	
(as NY Saints)	14	9	5	14	11	3	28	20	8	1	1	0	4	4	0	5	5	0	
(as NJ Saints)	2	0	2	2	1	1	4	1	3	1	0	1	-	-	-	1	0	1	
Orlando	6	2	4	5	2	3	11	4	7										
(as Orlando)	2	0	2	1	0	1	3	0	3										
(as NY Titans)	4	2	2	4	2	2	8	4	4										
Ottawa	4	2	2	4	4	0	8	6	2										
(as Ottawa)	1	0	1	2	2	0	3	2	1										
(as Syracuse)	3	2	1	2	2	0	5	4	1										
Pittsburgh Bulls	3	2	1	4	3	1	7	5	2										
Portland	2	1	1	2	0	2	4	1	3										
Vancouver Ravens	2	1	1	-	_	_	2	1	1										
Washington Wave	3	1	2	3	2	1	6	3	3	_	_	_	1	0	1	1	0	1	

^{* -} Stats prior to 2015 season recorded before franchise relocated to New England.

ALL-TIME DRAFT HISTORY

	RY DRAFT		2009 EN	TRY DRAFT		2004 DIS	SPERSAL DRAFT	
Rd (overall)	Player Chosen	From	Rd (overall)	Player Chosen	From	Rd (overall)	Player Chosen	
1(8)	Seth Oakes	University of Albany	2 (16)	Bobby Snider	Bellarmine University	1 (7)	Matt Dwane	
2(19)	Doug Jamieson	Onondaga C.C.	3 (26)	John Glynn	Cornell University	2 (14)	Ian Hawksbee	
3(24)	Joel Coyle	Orangeville Northmen	4 (37)	Peet Poillon	UMBC	0000 FW	TDV DD45T	
3(29) 4(33)	Kyle Trolley Brandon Robinson	University of Notre Dame	4 (40) 5 (45)	Mike Timms PT Ricci	University of Virginia	Rd (overall)	TRY DRAFT	
4(33) 4(37)	Myles Jones	Brampton Excelsiors Duke University	3 (43)	P I RICCI	Loyola College		Player Chosen	From
4(38)	Dan Michel	Trent University	2000 010	DEDOM DOMET		1 (3)	Ryan Ward	Butler University
6(54)	Garrett Lewis	Toronto Beaches	Rd (overall)	PLANT CHARACT		1 (9) 3 (30)	Tom Hajek Michael Howley	Victoria, BC University of Maryland
6(56)	Andrew Mullen	University of Virginia		Player Chosen		4 (41)	Kevin Brennan	Duke University
-()			1 (4)	Peter Jacobs Matt Flindell		5 (51)	Pat Collins	Georgetown University
2015 EN1	RY DRAFT		2 (15) 3 (26)	Derek Malawsky		6 (61)	Michael Springer	Syracuse University
Rd (overall)	Player Chosen	From	3 (20)	Detek Malawsky		7 (72)	Michael Pape	Cabrini
1 (8)	Dan Lintner	Cornell University	2008 FN	TRY DRAFT		10 (83)	Kyle Sweeney	Georgetown University
3 (22)	Mike MacDonald	Princeton University	Rd (overall)	Player Chosen	From		, ,	,
3 (29)	Phil Caputo	Brampton Jr. A	1 (9)	Sean Thomson	Bellarmine University	2003 DIS	SPERSAL DRAFT	
4 (37)	Brooker Muir	Brampton Jr. A	2 (25)	Matt Bocklet	Johns Hopkins University	Rd (overall)	Player Chosen	
5 (41)	Ryan MacSpadyen	Toronto Beaches Jr. A	3 (36)	Mike Leveille	Syracuse University	1(4)	Kevin Howard	
6 (48)	Jordi Jones-Smith	Whitby Jr. A	4 (45)	Matt Lalli	Colgate University	2 (15)	Jake Lawson	
			4 (47)	Jordan Levine	University at Albany	3 (26)	DJ Serr	
	'RY DRAFT		5 (58)	Jerry Lambe	Georgetown University			
Rd (overall)	Player Chosen	From	5 (60)	Tony McDevitt	Duke University		TRY DRAFT	
1 (6)	Mark Cockerton	University of Virginia	6 (71)	Steve Grossi	Drexel University	Rd (overall)	Player Chosen	From
1 (8)	Quinn Powless	Six Nations				3 (35)	Ashton McLean	Toronto, ON
2 (11)	Rodd Squire	Six Nations		SPERSAL DRAFT (CHI)		4 (44)	Rob Coscia	C.W. Post
3 (20) 3 (22)	Josh Johnson Sheldon Burns	Six Nations Dowling College	Rd (overall)	Player Chosen		5 (56)	Will Driscoll	Penn State University
3 (22) 3 (26)	Ty Thompson	University at Albany	1 (8)	Mat Giles		6 (68)	Drew Cavadias	C.W. Post
3 (28)	Connor Campbell	Brampton				7 (80)	Paul Chamoun	Lemoyne College
4 (31)	Mike Mawdsley	Sacred Heart University		PERSAL DRAFT (AZ)		8 (92)	Mike Lamonica	University of Maryland
1 (01)	mine manage	Sucreu Francisco	Rd (overall)	Player Chosen		2001 EVD	ANSION DRAFT	
2013 ENT	RY DRAFT		1 (9)	Rob Blasdell		Rd (overall)	Player Chosen	From
Rd (overall)	Player Chosen	From	2 (22)	Luke Pinder		9 (33)	Dan Martin	Washington
2 (12)	A.J. Masson	Vermont	2007 EN1	TRY DRAFT) (33)	Dun martin	vusinington
2 (18)	James Delaney	Seton Hill	Rd (overall)	Player Chosen	From	2NN1 FN1	RY DRAFT	
3 (19)	Tucker Durkin	Johns Hopkins	1 (2)	Merrick Thomson	University of Albany	Rd (overall)	Player Chosen	From
4 (33)	Don Alton	Six Nations, ON	2 (25)	David Mitchell	Cornell University	3 (36)	Mike Hominuck	St. Catharines, ON
6 (50)	Rob Pannell	Cornell	3 (37)	Drew Westervelt	UMBC	4 (52)	Matt Striebel	Princeton University
			3 (41)	Jim Borell	University of Maryland	5 (65)	Chris Campbell	Limestone
	'RY DRAFT		6 (74)	Adam Crystal	Drexel University	6 (78)	Andrew Combs	University of Maryland
Rd (overall)	Player Chosen	From	6 (77)	Brian Hubschmann	University of Notre Dame	7 (91)	Rodger Combs	Georgetown University
4 (32)	Michael Manley	Duke University				8 (104)	Greg Patchuk	Duke University
5 (39)	CJ Costabile	Duke University	2007 DIS	PERSAL DRAFT		9 (117)	Matt Bailer	Princeton University
5 (41)	Kevin Randall	University of Notre Dame	Rd (overall)	Player Chosen				
2011 ENT	RY DRAFT		1 (3)	Rob Blasdell			TRY DRAFT	_
GUII EN II Rd (overall)	Player Chosen	From	2 (22)	Jamie Rooney		Rd (overall)	Player Chosen	From
1 (1)	Kevin Crowley	Stony Brook University	3 (27)	Brenden Thenhaus		1 (4)	Jeff Ratcliffe	UMBC
4 (28)	Steve Fryer	Coquitlam, AB				2 (16) 3 (24)	Jay Jalbert Sam Bassett	Virginia Syracuse University
5 (37)	Matt Stefurak	University of Delaware		TRY DRAFT	-	4 (33)	John Ciliberto	University of Delaware
. ()		,		Player Chosen	From	5 (42)	Jeff Shirk	University of Maryland
2011 DISI	PERSAL DRAFT (BOS)		1 (4)	Geoff Snider	University of Denver	7 (60)	Richard Brzeski	Elmira
Rd (overall)	Player Chosen		1 (5) 1 (8)	Ian Llord Athan Ianucci	St. Catharines, ON Hofstra University	8 (69)	Scott Ward	Widner
1(1)	Dan Dawson		4 (43)	Kyle Dixon	University of Virginia	9 (78)	Doug Hill	Peterborough, ON
2 (10)	John Orsen		5 (56)	Pat Walsh	University of Notre Dame			· ·
3 (19)	Nick Cotter		6 (69)	Mike Culver	University of Virginia	1999 ENT	RY DRAFT	
4 (28)	Brett Queener				, 0	Rd	Player Chosen	From
5	Pass		2005 EN	TRY DRAFT		1	Greg McCavera	Georgetown University
			Rd (overall)	Player Chosen	From	1	Gewas Schindler	Loyola College
	RY DRAFT	_	1(3)	Sean Greenhalgh	Cornell University	2	Matt Cutia	Syracuse University
Rd (overall)	Player Chosen	From	1 (4)	Luke Wiles	University of Delaware	3	Jim Bruder	University of Delaware
2 (19)	Brodie MacDonald	Coquitlam, BC	1 (9)	Chad Thompson	Orillia, ON	4	Brody Bush	Rutgers University
2 (20)	Max Quinzani Christian Scuderi	Duke University	2 (22)	Kyle Harrison	Johns Hopkins University	5	Tucker Radebaugh Kurt Lunkenheimer	University of Virginia
3 (23) 3 (25)	Justin Pennington	Hofstra University Rutgers University	3 (27)	Benson Erwin	Johns Hopkins University	6	Kui t Luiikeimeimer	Princeton University
4 (33)	Ryan Nizolek	University of Virginia	5 (49)	John Christmas	University of Virginia			
5 (43)	Parker McKee	Duke University	2000 511	TOV DOALT				
6 (53)	Max Pomper	University of Virginia	Rd (overall)	TRY DRAFT	T 7			
		,		Player Chosen	Port Cognitlan BC			
2010 DIS	PERSAL DRAFT		1 (5) 2 (14)	Rob Van Beek Dan Fink	Port Coquitlam, BC Whittier College			
Rd (overall)	Player Chosen		3 (25)	Scott Paterson	Orangeville, ON			
1 (8)	Brendan Mundorf		4 (36)	Brian Nee	Syracuse University			
	Stephen Peyser		4 (42)	Andy Murray	Salisbury University			
2 (12)	T CT		5 (48)	Kris Davis	Roanoke College			
3 (22)	Jeff Bigas							
	Dan Cocoziello Pass		6 (59)	Stephen Berger	Washington College			

ALL-TIME DRAFT HISTORY

1998 E	NTRY DRAFT	
Rd	Player Chosen	From
1	Jamie Hanford	Loyola College
2	Nathan Roost	Hobart College
4	Todd Rassas	University of Notre Dame
5	Andy Lopatin	Washington College
6	Marc Schaffer	St. Joseph's University
7	Steve Hettrich	Denison University
7	Todd Evans	University of Maryland
8	Vince Ferraro	Yale University
8	Todd Snellenburg	Drexel University
9	Steve Phipps	Salisbury State

1997 ENTRY DRAFT								
Rd	Player Chosen	From						
1	Rusty Kruger	Orangeville, ON						
2	Verigin Tutty	Vancouver						
3	Brad Downey	Coquitlam, BC						
4	David Stilley	Duke University						
5	Jake Bergey	Salisbury State						
6	George Atterbury	Washington College						
7	Jude Collins	North Carolina						
8	Werner Krueger	Johns Hopkins University						
9	Tim Lucky	Mt. Washington						

1996 Entry Draft

Player Chosen	From
Greg Traynor	Virginia
Mike Busza	Penn State
Ryan Traynor	Randolph-Macon
	Greg Traynor Mike Busza

1995 EI	1995 ENTRY DRAFT									
Rd	Player Chosen	From								
1	Matt Dwan	Loyola College								
1	Peter Jacobs	Johns Hopkins University								
2	Scott Conklin	Princeton University								
3	Erik Miller	Salisbury State								
3	Joe Christie	Drexel								

1994 ENTRY DRAFT								
Rd	Player Chosen	From						
1	Ryan Wade	North Carolina						
1	Scott Reinhardt	Princeton University						
2	Gabby Roe	Virginia						
4	Paul Gilhool	Penn State University						
5	Taylor Simmers	Princeton University						

1993 ENTRY URAFT							
Rd	Player Chosen	From					
1	David Webster	North Carolina					
2	Kevin Morrow	Princeton University					
2	IZt. D I.	I					

IJJU LI	IINI DIWII I	
Rd	Player Chosen	From
Waived	participation in draft with ac	equisition of Paul and
Gary Ga	ait.	

1002 ENTOV NOVET

1991 EI	1991 Entry Draft							
Rd	Player Chosen	From						
1	Rob Shek	Towson State						
2	John Dick	Pennsylvania						
3	Matt Panetta	Johns Hopkins University						
4	Bill Miller	Hobart						

Brian Voelker

1990 ENTRY DRAFT						
Rd	Player Chosen	From				
2	Andy DeCicco	Rutgers University				
3	Ted Nichols	Loyola College				
4	Tony Pavlik	Loyola College				
5	Brian Willard	Maryland				

Johns Hopkins University

1989 ENTRY DRAFT							
Rd	Player Chosen	From					
1	Chris Flynn	Pennsylvania					
2	Brett Davy	North Carolina					
3	Tim Goldstein	Cornell					
4	Phill Willard	Maryland					
5	John Holghaus	Loyola College					

1988 ENTRY DRAFT						
Rd	Player Chosen	From				
1	Andy Wilson	Loyola College				
3	Bill Dirrigl	Syracuse University				
4	Ricky Fried	UMBC				
5	Chris Dent	Penn State				

COACHING HISTORY

Season Coach Won Lost Pct. Won Lost 1987 Wey, Steve 3 3 .500 0 1 1988 Wey, Steve 3 5 .375 0 1 1989 Evans, Dave 6 2 .750 1 0 1990 Evans, Dave 6 2 .750 2 0 1991 Evans, Dave 5 5 .500 - - 1992 Evans, Dave 3 5 .375 2 1 1993 Evans, Dave 7 1 .875 1 1 1993 Evans, Dave 7 1 .875 2 1 1994 French, Mike 6 2 .750 2 0 1994 French, Mike 6 2 .750 2 0 1995 Resch, Tony 7 1 .875 2 0 1			Regular Season		Playo	offs	
1988 Wey, Steve Total 3 5 .375 0 1 Total 6 8 .429 0 2 1989 Evans, Dave 6 2 .750 1 0 1990 Evans, Dave 5 5 .500 - - 1991 Evans, Dave 3 5 .375 2 1 1992 Evans, Dave 7 1 .875 1 1 Total 27 15 .643 6 2 1994 French, Mike 6 2 .750 2 0 1995 Resch, Tony 7 1 .875 2 0 1996 Resch, Tony 7	Season	Coach	Won	Lost	Pct.	Won Los	st Pct.
Total 6 8 .429 0 2 1989 Evans, Dave 6 2 .750 1 0 1990 Evans, Dave 6 2 .750 2 0 1991 Evans, Dave 5 5 .500 - - - 1992 Evans, Dave 7 1 .875 1 1 1 1993 Evans, Dave 7 1 .875 2 1 <t< td=""><td>1987</td><td>Wey, Steve</td><td>3</td><td>3</td><td>.500</td><td>0 1</td><td>.000</td></t<>	1987	Wey, Steve	3	3	.500	0 1	.000
1989 Evans, Dave 6 2 .750 1 0 1990 Evans, Dave 6 2 .750 2 0 1991 Evans, Dave 5 5 5 .500 - 1992 Evans, Dave 3 5 5 .550 - 1992 Evans, Dave 7 1 .875 1 1 1993 Evans, Dave 7 1 .875 1 1 1094 French, Mike 6 2 .750 2 0 1995 Resch, Tony 7 1 .875 2 0 1996 Resch, Tony 7 1 .875 2 0 1997 Resch, Tony 8 2 .800 1 1 1998 Resch, Tony 7 3 .700 0 1 1998 Resch, Tony 9 3 .750 3 0 1999 Resch, Tony 9 3 .750 3 0 1999 Resch, Tony 5 7 .417 0 1 2000 Resch, Tony 7 5 .583 0 1 2001 Resch, Tony 10 4 .714 2 0 1001 Resch, Tony 10 4 .714 2 0 1002 Mueller, Adam 8 8 .500 0 1 2003 Mueller, Adam 8 8 .500 0 1 2004 Mueller, Adam 8 8 .500 0 1 2005 Sanderson, Lindsay 6 10 .375 - 1006 Sanderson, Lindsay 8 8 .500 - 2007 Sanderson, Lindsay 8 8 .500 - 2008 Huntley, Dave 10 6 .625 0 1 2008 Huntley, Dave 10 6 .625 0 1 2009 Huntley, Dave 7 9 .438 -	1988	Wey, Steve	3	5	.375	0 1	.000
1990 Evans, Dave 6 2 .750 2 0 1991 Evans, Dave 5 5 .500 - - - 1992 Evans, Dave 3 5 .375 2 1 1993 Evans, Dave 7 1 .875 1 1 Total 27 15 .643 6 2 . 1994 French, Mike 6 2 .750 2 0 1994 French, Mike 6 2 .750 2 0 1994 French, Mike 6 2 .750 2 0 1995 Resch, Tony 7 1 .875 2 0 1996 Resch, Tony 7 3 .700 0 1 1 1997 Resch, Tony 7 3 .700 0 1 1 1999 Resch, Tony 7 5 .583 0		Total	6	8	.429	0 2	.000
1991 Evans, Dave 5 5 .500 - - - 1992 Evans, Dave 3 5 .375 2 1 1993 Evans, Dave 7 1 .875 1 1 1993 Evans, Dave 7 1 .875 2 0 1994 French, Mike 6 2 .750 2 0 1994 French, Mike 6 2 .750 2 0 1994 French, Mike 6 2 .750 2 0 1994 Resch, Tony 7 1 .875 2 0 1995 Resch, Tony 7 1 .875 2 0 1996 Resch, Tony 7 3 .700 0 1 1997 Resch, Tony 7 5 .583 0 1 1999 Resch, Tony 7 5 .583 0 1 <t< td=""><td>1989</td><td>Evans, Dave</td><td>6</td><td>2</td><td>.750</td><td>1 0</td><td>1.000</td></t<>	1989	Evans, Dave	6	2	.750	1 0	1.000
1992 Evans, Dave 3 5 .375 2 1 1993 Evans, Dave 7 1 .875 1 1 Total 27 15 .643 6 2 1994 French, Mike fotal 6 2 .750 2 0 1994 French, Mike fotal 6 2 .750 2 0 1994 French, Mike fotal 6 2 .750 2 0 1995 Resch, Tony 7 1 .875 2 0 1996 Resch, Tony 7 3 .700 0 1 1 1997 Resch, Tony 7 3 .700 0 1 1 1998 Resch, Tony 5 7 .417 0 1 1 2000 Resch, Tony 7 5 .583 0 1 1 2001 Resch, Tony 7 5 .583	1990	Evans, Dave	6	2	.750	2 0	1.000
1993 Evans, Dave Total 7 1 .875 1 1 1 1994 French, Mike Total 6 2 .750 2 0 1995 Resch, Tony 7 1 .875 2 0 1996 Resch, Tony 7 1 .875 2 0 1996 Resch, Tony 8 2 .800 1 1 1997 Resch, Tony 7 3 .700 0 1 1998 Resch, Tony 9 3 .750 3 0 1999 Resch, Tony 5 7 .417 0 1 2000 Resch, Tony 7 5 .583 0 1 2001 Resch, Tony 10 4 .714 2 0 Total 53 25 .679 8 4 2002 Mueller, Adam 8 8 .500 - 2004	1991	Evans, Dave	5	5	.500		-
Total 27 15 .643 6 2 1994 French, Mike Total 6 2 .750 2 0 1995 Resch, Tony 7 1 .875 2 0 1996 Resch, Tony 8 2 .800 1 1 1997 Resch, Tony 7 3 .700 0 1 1998 Resch, Tony 9 3 .750 3 0 1999 Resch, Tony 5 7 .417 0 1 2000 Resch, Tony 7 5 .583 0 1 2001 Resch, Tony 10 4 .714 2 0 Total 53 25 .679 8 4 2002 Mueller, Adam 8 8 .500 - - 2003 Mueller, Adam 7 9 .438 - - 2004 Mueller, Adam	1992	Evans, Dave	3	5	.375	2 1	.667
1994 French, Mike 6 2 .750 2 0 Total 6 2 .750 2 0 1995 Resch, Tony 7 1 .875 2 0 1996 Resch, Tony 8 2 .800 1 1 1997 Resch, Tony 7 3 .700 0 1 1998 Resch, Tony 9 3 .750 3 0 1999 Resch, Tony 5 7 .417 0 1 2000 Resch, Tony 7 5 .583 0 1 2001 Resch, Tony 10 4 .714 2 0 Total 53 25 .679 8 4 2002 Mueller, Adam 8 8 .500 0 1 2003 Mueller, Adam 8 8 .500 0 1 2004 Mueller, Adam 8 8 .500 0 1 2005 Sanderson, Lindsay 6 10 .375 - Total 20 28 .417 0 0 2007 Sanderson, Lindsay 6 10 .375 - Total 20 28 .417 0 0 2008 Huntley, Dave 10 6 .625 0 1 2009 Huntley, Dave 7 9 .438 -	1993	Evans, Dave	7	1	.875	1 1	.500
Total 6 2 .750 2 0 1995 Resch, Tony 7 1 .875 2 0 1996 Resch, Tony 8 2 .800 1 1 1 1997 Resch, Tony 7 3 .700 0 1 1 1998 Resch, Tony 9 3 .750 3 0 1 1999 Resch, Tony 5 7 .417 0 1 1 2 0 1 1 2 0 1 1 2 0 1 1 2 0 1 1 2 0 1 1 2 0 1 2 0 1 2 0 0 1 2 0 1 2 0 0 1 2 0 1 2 0 1 2 0 1 2 0 1 2 0 1 <t< td=""><td></td><td>Total</td><td>27</td><td>15</td><td>.643</td><td>6 2</td><td>.750</td></t<>		Total	27	15	.643	6 2	.750
1995 Resch, Tony 7 1 .875 2 0 1996 Resch, Tony 8 2 .800 1 1 1997 Resch, Tony 7 3 .700 0 1 1998 Resch, Tony 9 3 .750 3 0 1999 Resch, Tony 5 7 .417 0 1 2000 Resch, Tony 7 5 .583 0 1 2001 Resch, Tony 10 4 .714 2 0 Total 53 25 .679 8 4 2002 Mueller, Adam 8 8 .500 0 1 2003 Mueller, Adam 8 8 .500 0 1 2004 Mueller, Adam 8 8 .500 2004 Mueller, Adam 7 9 .438 Total 23 25 .479 0 1 2005 Sanderson, Lindsay 6 10 .375 2006 Sanderson, Lindsay 8 8 .500 2007 Sanderson, Lindsay 8 8 .500 2007 Sanderson, Lindsay 6 10 .375 Total 20 28 .417 0 0 2008 Huntley, Dave 10 6 .625 0 1 2009 Huntley, Dave 7 9 .438	1994	French, Mike	6	2	.750	2 0	1.000
1996 Resch, Tony 8 2 .800 1 1 1997 Resch, Tony 7 3 .700 0 1 1998 Resch, Tony 9 3 .750 3 0 1999 Resch, Tony 5 7 .417 0 1 2000 Resch, Tony 7 5 .583 0 1 2001 Resch, Tony 10 4 .714 2 0 Total 53 25 .679 8 4 2002 Mueller, Adam 8 8 .500 0 1 2003 Mueller, Adam 8 8 .500 - - 2004 Mueller, Adam 7 9 .438 - - 2004 Mueller, Adam 7 9 .438 - - 2005 Sanderson, Lindsay 6 10 .375 - - 2006		Total	6	2	.750	2 0	1.000
1997 Resch, Tony 7 3 .700 0 1 1998 Resch, Tony 9 3 .750 3 0 1999 Resch, Tony 5 7 .417 0 1 2000 Resch, Tony 7 5 .583 0 1 2001 Resch, Tony 10 4 .714 2 0 Total 53 25 .679 8 4 2002 Mueller, Adam 8 8 .500 0 1 2003 Mueller, Adam 8 8 .500 - - - 2004 Mueller, Adam 7 9 .438 - - - 2004 Mueller, Adam 7 9 .438 - - - 2005 Sanderson, Lindsay 6 10 .375 - - - 2006 Sanderson, Lindsay 6 10 .375	1995	Resch, Tony	7	1	.875	2 0	1.000
1998 Resch, Tony 9 3 .750 3 0 1999 Resch, Tony 5 7 .417 0 1 2000 Resch, Tony 7 5 .583 0 1 2001 Resch, Tony 10 4 .714 2 0 Total 53 25 .679 8 4 2002 Mueller, Adam 8 8 .500 0 1 2003 Mueller, Adam 8 8 .500 - - - 2004 Mueller, Adam 7 9 .438 - - - 2004 Mueller, Adam 7 9 .438 - - - 2004 Mueller, Adam 7 9 .438 - - - 2005 Sanderson, Lindsay 6 10 .375 - - - 2007 Sanderson, Lindsay 6 10	1996	Resch, Tony	8	2	.800	1 1	.500
1999 Resch, Tony 5 7 .417 0 1 2000 Resch, Tony 7 5 .583 0 1 2001 Resch, Tony 10 4 .714 2 0 Total 53 25 .679 8 4 2002 Mueller, Adam 8 8 .500 0 1 2003 Mueller, Adam 8 8 .500 - - - 2004 Mueller, Adam 7 9 .438 - - - 2004 Mueller, Adam 7 9 .438 - - - 2004 Mueller, Adam 7 9 .438 - - - 2005 Sanderson, Lindsay 6 10 .375 - - - 2007 Sanderson, Lindsay 6 10 .375 - - - 2007 Sanderson, Lindsay 6<	1997	Resch, Tony	7	3	.700	0 1	.000
2000 Resch, Tony 7 5 .583 0 1 2001 Resch, Tony 10 4 .714 2 0 Total 53 25 .679 8 4 2002 Mueller, Adam 8 8 .500 0 1 2003 Mueller, Adam 8 8 .500 - - - 2004 Mueller, Adam 7 9 .438 - - - Total 23 25 .479 0 1 1 2005 Sanderson, Lindsay 6 10 .375 - - 2006 Sanderson, Lindsay 6 10 .375 - - - 2007 Sanderson, Lindsay 6 10 .375 - - - Total 20 28 .417 0 0 2008 Huntley, Dave 7 9 .438 -	1998	Resch, Tony	9	3	.750	3 0	1.000
2001 Resch, Tony 10 4 .714 2 0 Total 53 25 .679 8 4 2002 Mueller, Adam 8 8 .500 0 1 2003 Mueller, Adam 8 8 .500 - - - 2004 Mueller, Adam 7 9 .438 - - - Total 23 25 .479 0 1 2005 Sanderson, Lindsay 6 10 .375 - - 2006 Sanderson, Lindsay 6 10 .375 - - 2007 Sanderson, Lindsay 6 10 .375 - - Total 20 28 .417 0 0 2008 Huntley, Dave 10 6 .625 0 1 2009 Huntley, Dave 7 9 .438 - -	1999	Resch, Tony	5	7	.417	0 1	.000
Total 53 25 .679 8 4 2002 Mueller, Adam 8 8 .500 0 1 2003 Mueller, Adam 8 8 .500 - - 2004 Mueller, Adam 7 9 .438 - - Total 23 25 .479 0 1 2005 Sanderson, Lindsay 6 10 .375 - - 2006 Sanderson, Lindsay 6 10 .375 - - 2007 Sanderson, Lindsay 6 10 .375 - - Total 20 28 .417 0 0 2008 Huntley, Dave 10 6 .625 0 1 2009 Huntley, Dave 7 9 .438 - -	2000	Resch, Tony	7	5	.583	0 1	.000
2002 Mueller, Adam 8 8 .500 0 1 2003 Mueller, Adam 8 8 .500 2004 Mueller, Adam 7 9 .438 Total 23 25 .479 0 1 2005 Sanderson, Lindsay 6 10 .375 2006 Sanderson, Lindsay 8 8 .500 2007 Sanderson, Lindsay 6 10 .375 Total 20 28 .417 0 0 2008 Huntley, Dave 10 6 .625 0 1 2009 Huntley, Dave 7 9 .438	2001	Resch, Tony	10	4	.714	2 0	1.000
2003 Mueller, Adam 8 8 .500 - - - 2004 Mueller, Adam 7 9 .438 - - - Total 23 25 .479 0 1 2005 Sanderson, Lindsay 6 10 .375 - - 2006 Sanderson, Lindsay 8 8 .500 - - - 2007 Sanderson, Lindsay 6 10 .375 - - - Total 20 28 .417 0 0 2008 Huntley, Dave 10 6 .625 0 1 2009 Huntley, Dave 7 9 .438 - -		Total	53	25	.679	8 4	.667
2004 Mueller, Adam 7 9 .438 - - - Total 23 25 .479 0 1 2005 Sanderson, Lindsay 6 10 .375 - - 2006 Sanderson, Lindsay 8 8 .500 - - - 2007 Sanderson, Lindsay 6 10 .375 - - - Total 20 28 .417 0 0 2008 Huntley, Dave 10 6 .625 0 1 2009 Huntley, Dave 7 9 .438 - -	2002	Mueller, Adam	8	8	.500	0 1	.000
Total 23 25 .479 0 1 2005 Sanderson, Lindsay 6 10 .375 - - 2006 Sanderson, Lindsay 8 8 .500 - - - 2007 Sanderson, Lindsay 6 10 .375 - - - Total 20 28 .417 0 0 2008 Huntley, Dave 10 6 .625 0 1 2009 Huntley, Dave 7 9 .438 - -	2003	Mueller, Adam	8	8	.500		-
2005 Sanderson, Lindsay 6 10 .375 2006 Sanderson, Lindsay 8 8 .500 2007 Sanderson, Lindsay 6 10 .375 Total 20 28 .417 0 0 2008 Huntley, Dave 10 6 .625 0 1 2009 Huntley, Dave 7 9 .438	2004	Mueller, Adam	7	9	.438		-
2006 Sanderson, Lindsay 8 8 .500 - - - 2007 Sanderson, Lindsay 6 10 .375 - - - Total 20 28 .417 0 0 2008 Huntley, Dave 10 6 .625 0 1 2009 Huntley, Dave 7 9 .438 - -		Total	23	25	.479	0 1	.000
2007 Sanderson, Lindsay Total 6 10 .375 .375 .375 .375 .375 .375 .375 .375	2005	Sanderson, Lindsay	6	10	.375		-
Total 20 28 .417 0 0 2008 Huntley, Dave 10 6 .625 0 1 2009 Huntley, Dave 7 9 .438 - -	2006	Sanderson, Lindsay	8	8	.500		-
2008 Huntley, Dave 10 6 .625 0 1 2009 Huntley, Dave 7 9 .438 -	2007	Sanderson, Lindsay	6	10	.375		-
2009 Huntley, Dave 7 9 .438		Total	20	28	.417	0 0	.000
•	2008	Huntley, Dave	10	6	.625	0 1	.000
2010 Huntley, Dave 5 11 .313	2009	Huntley, Dave	7	9	.438		-
	2010	Huntley, Dave	5	11	.313		-
Total 22 26 .458 0 1		Total	22	26	.458	0 1	.000

		Reg	gular S	eason	Playoffs			
Season	Coach	Won	Lost	Pct.	Won	Lost	Pct.	
2011	Tucker, John	5	11	.313	-	-	-	
	Total	5	11	.313	0	0	.000	
2012	Mouradian, Johnny	7	9	.438	0	1	.000	
2013	Mouradian, Johnny	7	9	.438	0	1	.000	
	Total	14	18	.438	0	2	.000	
2014	Harrison, Blane	6	12	.333	-	-	-	
2015	Harrison, Blane	4	14	.222	-	-	-	
	Total	10	26	.278	0	0	.000	
2016	Clark, Glenn	10	8	.556	1	2	.333	
	Total	10	8	.556	1	2	.333	
	Grand Total	196	192	.505	17	14	.548	



ALL-TIME RESULTS

1987 SEASON			1992 SEASON			1997 SEASON		
Date	Opponent	Result	Date	Opponent	Result	Date	Opponent	Result
1/10/1987	@ NJ Saints	L 8-11	1/11/1992	vs. Boston	L 11-12	1/4/1997	@ NY Saints	W 17-14
1/24/1987	@ Baltimore	L 19-20	1/24/1992	@ Pittsburgh Bulls	L 9-14	1/11/1997	@ Boston	W 12-11
1/31/1987	vs. NJ Saints	W 17-11	2/2/1992	vs. NY Saints	L 8-9	1/18/1997	vs. Baltimore	W 16-11
2/14/1987	vs. Washington Wave	W 15-12	2/8/1992	@ Detroit	W 16-15	1/25/1997	vs. NY Saints	W 10-9
2/22/1987	vs. Baltimore	L 8-14	2/14/1992	vs. Baltimore	W 16-12	2/9/1997	vs. Rochester	L 12-17
2/25/1987	@ Washington Wave	W 19-14	2/28/1992	@ Buffalo	L 11-20	2/14/1997	vs. Boston	W 18-11
3/8/1987	vs. Washington Wave	L 15-20*	3/7/1992	vs. Pittsburgh Bulls	L 15-19	2/22/1997	@ Baltimore	L 10-11
1000 051000			3/14/1992	@ Baltimore	W 20-8	3/15/1997	@ Buffalo	W 16-8
1988 SEASON			3/29/1992	vs. Baltimore	W 14-12*	3/22/1997	vs. Buffalo	L 13-14
Date	Opponent	Result	4/4/1992	@ NY Saints	W 8-6*	3/29/1997	@ Rochester	W 13-9
1/9/1988	@ Washington Wave	L 13-14	4/11/1992	vs. Buffalo	L 10-11*\$	4/5/1997	vs. Rochester	L 13-15*
1/16/1988	vs. Washington Wave	L 10-11	1993 SEASON			1998 SEASON		
1/30/1988 2/6/1988	vs. Baltimore vs. NJ Saints	W 12-7 L 7-10	Date	Opponent	Result	Date	Opponent	Result
2/0/1988	@ Washington Wave	L 7-10 L 12-13	1/15/1993	vs. Baltimore	W 17-14	1/3/1998	@ Buffalo	W 14-12
2/14/1988	vs. Baltimore	W 14-13	1/13/1993	@ Boston	W 12-9	1/9/1998	@ NY Saints	W 14-12 W 15-8
2/21/1988	@ NJ Saints	L 12-13	1/23/1993	vs. Detroit	W 22-15	1/16/1998	vs. Baltimore	L 9-12
2/27/1988	@ Baltimore	W 17-9	1/30/1993	@ Baltimore	W 23-9	1/24/1998	@ Syracuse	W 17-15
3/6/1988	@ NJ Saints		2/6/1993	vs. NY Saints	W 13-8		@ Baltimore	W 17-13 W 15-9
J/ U/ 1700	w 11) Saiiii8	L 10-12*	2/0/1993	@ NY Saints	W 13-10	1/31/1998 2/7/1998	w Baitimore vs. Buffalo	W 15-9 W 15-9
1989 SEASON			2/20/1993	@ Buffalo	L 12-13	2///1998	vs. Syracuse	W 15-9 W 14-11
		n L	3/21/1993	vs. Pittsburgh Bulls	W 9-8	2/13/1998	@ Ontario	W 14-11 W 12-11
Date	Opponent	Result	4/3/1993	vs. NY Saints	W 17-9*	3/21/1998	vs. NY Saints	L 14-15
1/14/1989	vs. New England	W 19-8	4/10/1993	@ Buffalo	L 12-13*\$	3/28/1998	vs. Rochester	W 13-12
1/21/1989	@ Baltimore	W 14-13	4/10/1993	@ Bullato	L 12-13 \$	4/4/1998	@ Rochester	W 20-19
1/28/1989	@ NY Saints	L 16-20	100/I CEACON			4/11/1998	vs. Ontario	L 8-15
2/12/1989	vs. Baltimore	W 14-9	1994 SEASON		D 14	4/11/1998	vs. Buffalo	W 17-12*
2/18/1989	vs. Detroit	W 19-10	Date	Opponent	Result	4/26/1998	vs. Baltimore	W 16-12*\$
2/24/1989	@ New England	W 16-11	1/23/1994	vs. NY Saints	W 20-7	4/28/1998	@ Baltimore	W 17-12*\$
3/4/1989	@ Detroit	L 11-16	2/5/1994	@ Buffalo	L 11-15	4/20/1990	@ Baitimore	VV 17-12 φ
3/10/1989	vs. Washington Wave	W 13-9	2/13/1994	vs. Baltimore	W 25-9	1999 SEASON		
4/7/1989	vs. NY Saints	W 11-10*\$	2/19/1994	@ Baltimore	W 20-10			D 1
1000 CEACON			2/26/1994	@ NY Saints vs. Detroit	L 4-13	Date	Opponent vs. Buffalo	Result
1990 SEASON		D 1:	3/11/1994	vs. Buffalo	W 15-6	1/8/1999		L 17-18
Date	Opponent	Result	3/19/1994 3/26/1994	@ Boston	W 16-12 W 16-10	1/9/1999	@ Syracuse vs. Rochester	L 12-19 L 12-15
1/12/1990	@ NY Saints	W 9-4	4/10/1994	vs. NY Saints	W 17-7*	1/22/1999 1/30/1999	@ Baltimore	L 12-13 L 17-18
1/13/1990	vs. Pittsburgh Bulls	W 11-8						
2/11/1990	vs. Detroit	W 21-19	4/16/1994	@ Buffalo	W 26-15*\$	2/5/1999 2/19/1999	@ Buffalo @ Toronto	W 13-11 L 7-9
2/17/1990	@ Baltimore	W 13-12	1005 654601			2/19/1999	vs. Toronto	W 12-11
3/3/1990	@ Pittsburgh Bulls	W 9-8	1995 SEASON		D 14	3/6/1999	vs. Syracuse	W 12-11 W 15-6
3/11/1990	vs. Baltimore	W 10-9	Date	Opponent	Result	3/13/1999	vs. Baltimore	W 16-13
3/16/1990	@ New England	L 11-14	1/7/1995	@ Buffalo	L 13-17		@ NY Saints	
3/24/1990	vs. NY Saints	L 5-8	1/14/1995	@ NY Saints	W 11-10	3/26/1999 4/3/1999	vs. NY Saints	L 13-14 W 10-9
4/7/1990	vs. NY Saints	W 9-8*	1/20/1995	vs. Rochester	W 18-17	4/10/1999	@ Rochester	L 9-10
4/13/1990	@ New England	W 17-7*\$	1/28/1995	vs. Buffalo	W 17-10	4/16/1999	@ Toronto	L 2-13*
1001 054000			2/11/1995	@ Boston	W 15-10	4/10/1999	w foronto	L 2-13
1991 SEASON			2/17/1995	vs. NY Saints	W 11-8	2000 SEASON	ı	
Date	Opponent	Result	2/25/1995	@ Baltimore	W 15-10			D14
1/5/1991	@ Detroit	L 8-18	3/11/1995	vs. Baltimore	W 15-12	Date	Opponent	Result
1/11/1991	vs. New England	W 11-10	3/25/1995	@ Buffalo	W 19-16*	1/7/2000	vs. Albany	W 12-11
	@ NY Saints	L 13-19	4/8/1995	vs. Rochester	W 15-14*\$	1/22/2000	@ Pittsburgh CrosseFire	L 15-16
		717 - 0				1/29/2000	vs. Rochester	W 15-12 W 15-13
1/26/1991	vs. NY Saints	W 13-8	1000 051000	1		2/5/2000		
1/26/1991 2/10/1991	vs. NY Saints vs. Detroit	L 12-14	1996 SEASON			2/5/2000	vs. NY Saints	
1/26/1991 2/10/1991 2/22/1991	vs. NY Saints vs. Detroit @ New England	L 12-14 L 11-13	Date	Opponent	Result	2/11/2000	@ NY Saints	W 17-11
1/19/1991 1/26/1991 2/10/1991 2/22/1991 2/28/1991	vs. NY Saints vs. Detroit @ New England vs. Pittsburgh Bulls	L 12-14 L 11-13 W 11-9	Date 1/12/1996	Opponent vs. Buffalo	L 12-15	2/11/2000 2/26/2000	@ NY Saints vs. Pittsburgh CrosseFire	W 17-11 L 8-14
1/26/1991 2/10/1991 2/22/1991 2/28/1991 3/9/1991	vs. NY Saints vs. Detroit @ New England vs. Pittsburgh Bulls @ Pittsburgh Bulls	L 12-14 L 11-13 W 11-9 W 15-7	Date 1/12/1996 1/13/1996	Opponent vs. Buffalo @ Baltimore	L 12-15 W 17-12	2/11/2000 2/26/2000 3/18/2000	@ NY Saintsvs. Pittsburgh CrosseFire@ Syracuse	W 17-11 L 8-14 W 17-14
1/26/1991 2/10/1991 2/22/1991 2/28/1991 3/9/1991 3/17/1991	vs. NY Saints vs. Detroit @ New England vs. Pittsburgh Bulls @ Pittsburgh Bulls vs. Baltimore	L 12-14 L 11-13 W 11-9 W 15-7 L 14-17	Date 1/12/1996 1/13/1996 1/27/1996	Opponent vs. Buffalo @ Baltimore vs. NY Saints	L 12-15 W 17-12 W 23-8	2/11/2000 2/26/2000 3/18/2000 3/25/2000	@ NY Saints vs. Pittsburgh CrosseFire @ Syracuse vs. Toronto	W 17-11 L 8-14 W 17-14 L 13-15
1/26/1991 2/10/1991 2/22/1991 2/28/1991 3/9/1991 3/17/1991	vs. NY Saints vs. Detroit @ New England vs. Pittsburgh Bulls @ Pittsburgh Bulls	L 12-14 L 11-13 W 11-9 W 15-7	Date 1/12/1996 1/13/1996 1/27/1996 2/2/1996	Opponent vs. Buffalo @ Baltimore vs. NY Saints vs. Rochester	L 12-15 W 17-12 W 23-8 W 17-14	2/11/2000 2/26/2000 3/18/2000 3/25/2000 4/1/2000	@ NY Saints vs. Pittsburgh CrosseFire @ Syracuse vs. Toronto @ Buffalo	W 17-11 L 8-14 W 17-14 L 13-15 L 11-16
1/26/1991 2/10/1991 2/22/1991 2/28/1991 3/9/1991 3/17/1991	vs. NY Saints vs. Detroit @ New England vs. Pittsburgh Bulls @ Pittsburgh Bulls vs. Baltimore	L 12-14 L 11-13 W 11-9 W 15-7 L 14-17	Date 1/12/1996 1/13/1996 1/27/1996 2/2/1996 2/3/1996	Opponent vs. Buffalo @ Baltimore vs. NY Saints vs. Rochester @ NY Saints	L 12-15 W 17-12 W 23-8 W 17-14 W 15-6	2/11/2000 2/26/2000 3/18/2000 3/25/2000 4/1/2000 4/2/2000	@ NY Saints vs. Pittsburgh CrosseFire @ Syracuse vs. Toronto @ Buffalo @ Albany	W 17-11 L 8-14 W 17-14 L 13-15 L 11-16 W 13-12
1/26/1991 2/10/1991 2/22/1991	vs. NY Saints vs. Detroit @ New England vs. Pittsburgh Bulls @ Pittsburgh Bulls vs. Baltimore	L 12-14 L 11-13 W 11-9 W 15-7 L 14-17	Date 1/12/1996 1/13/1996 1/27/1996 2/2/1996 2/3/1996 2/17/1996	Opponent vs. Buffalo @ Baltimore vs. NY Saints vs. Rochester @ NY Saints @ Rochester	L 12-15 W 17-12 W 23-8 W 17-14 W 15-6 L 15-18	2/11/2000 2/26/2000 3/18/2000 3/25/2000 4/1/2000 4/2/2000 4/8/2000	@ NY Saints vs. Pittsburgh CrosseFire @ Syracuse vs. Toronto @ Buffalo @ Albany vs. Buffalo	W 17-11 L 8-14 W 17-14 L 13-15 L 11-16 W 13-12 W 22-11
1/26/1991 2/10/1991 2/22/1991 2/28/1991 3/9/1991 3/17/1991	vs. NY Saints vs. Detroit @ New England vs. Pittsburgh Bulls @ Pittsburgh Bulls vs. Baltimore	L 12-14 L 11-13 W 11-9 W 15-7 L 14-17	Date 1/12/1996 1/13/1996 1/27/1996 2/2/1996 2/3/1996 2/17/1996 2/24/1996	Opponent vs. Buffalo @ Baltimore vs. NY Saints vs. Rochester @ NY Saints @ Rochester vs. Boston	L 12-15 W 17-12 W 23-8 W 17-14 W 15-6 L 15-18 W 12-10	2/11/2000 2/26/2000 3/18/2000 3/25/2000 4/1/2000 4/2/2000 4/8/2000 4/15/2000	@ NY Saints vs. Pittsburgh CrosseFire @ Syracuse vs. Toronto @ Buffalo @ Albany vs. Buffalo @ Rochester	W 17-11 L 8-14 W 17-14 L 13-15 L 11-16 W 13-12 W 22-11 L 14-20
1/26/1991 2/10/1991 2/22/1991 2/28/1991 3/9/1991 3/17/1991	vs. NY Saints vs. Detroit @ New England vs. Pittsburgh Bulls @ Pittsburgh Bulls vs. Baltimore	L 12-14 L 11-13 W 11-9 W 15-7 L 14-17	Date 1/12/1996 1/13/1996 1/27/1996 2/2/1996 2/3/1996 2/17/1996 2/24/1996 3/2/1996	vs. Buffalo Baltimore vs. NY Saints vs. Rochester NY Saints Rochester vs. Boston Charlotte	L 12-15 W 17-12 W 23-8 W 17-14 W 15-6 L 15-18 W 12-10 W 14-8	2/11/2000 2/26/2000 3/18/2000 3/25/2000 4/1/2000 4/2/2000 4/8/2000	@ NY Saints vs. Pittsburgh CrosseFire @ Syracuse vs. Toronto @ Buffalo @ Albany vs. Buffalo	W 17-11 L 8-14 W 17-14 L 13-15 L 11-16 W 13-12 W 22-11
1/26/1991 2/10/1991 2/22/1991 2/28/1991 3/9/1991 3/17/1991	vs. NY Saints vs. Detroit @ New England vs. Pittsburgh Bulls @ Pittsburgh Bulls vs. Baltimore	L 12-14 L 11-13 W 11-9 W 15-7 L 14-17	Date 1/12/1996 1/13/1996 1/27/1996 2/2/1996 2/3/1996 2/17/1996 2/24/1996 3/2/1996 3/9/1996	vs. Buffalo Baltimore vs. NY Saints vs. Rochester NY Saints vs. Rochester Rochester vs. Boston Charlotte vs. Charlotte	L 12-15 W 17-12 W 23-8 W 17-14 W 15-6 L 15-18 W 12-10 W 14-8 W 26-11	2/11/2000 2/26/2000 3/18/2000 3/25/2000 4/1/2000 4/2/2000 4/8/2000 4/15/2000	@ NY Saints vs. Pittsburgh CrosseFire @ Syracuse vs. Toronto @ Buffalo @ Albany vs. Buffalo @ Rochester @ Toronto	W 17-11 L 8-14 W 17-14 L 13-15 L 11-16 W 13-12 W 22-11 L 14-20
1/26/1991 2/10/1991 2/22/1991 2/28/1991 3/9/1991 3/17/1991	vs. NY Saints vs. Detroit @ New England vs. Pittsburgh Bulls @ Pittsburgh Bulls vs. Baltimore	L 12-14 L 11-13 W 11-9 W 15-7 L 14-17	Date 1/12/1996 1/13/1996 1/27/1996 2/2/1996 2/3/1996 2/17/1996 3/2/1996 3/2/1996 3/2/1996 3/23/1996	vs. Buffalo Baltimore vs. NY Saints vs. Rochester NY Saints vs. Rochester Rochester vs. Boston Charlotte vs. Charlotte Buffalo	L 12-15 W 17-12 W 23-8 W 17-14 W 15-6 L 15-18 W 12-10 W 14-8 W 26-11 W 14-12	2/11/2000 2/26/2000 3/18/2000 3/25/2000 4/1/2000 4/2/2000 4/8/2000 4/15/2000 4/22/2000	@ NY Saints vs. Pittsburgh CrosseFire @ Syracuse vs. Toronto @ Buffalo @ Albany vs. Buffalo @ Rochester	W 17-11 L 8-14 W 17-14 L 13-15 L 11-16 W 13-12 W 22-11 L 14-20
1/26/1991 2/10/1991 2/22/1991 2/28/1991 3/9/1991 3/17/1991	vs. NY Saints vs. Detroit @ New England vs. Pittsburgh Bulls @ Pittsburgh Bulls vs. Baltimore	L 12-14 L 11-13 W 11-9 W 15-7 L 14-17	Date 1/12/1996 1/13/1996 1/27/1996 2/2/1996 2/3/1996 2/17/1996 3/2/1996 3/2/1996 3/9/1996 3/23/1996 4/6/1996	vs. Buffalo Baltimore vs. NY Saints vs. Rochester NY Saints vs. Rochester Rochester vs. Boston Charlotte vs. Charlotte Buffalo vs. Boston	L 12-15 W 17-12 W 23-8 W 17-14 W 15-6 L 15-18 W 12-10 W 14-8 W 26-11 W 14-12 W 10-8*	2/11/2000 2/26/2000 3/18/2000 3/25/2000 4/1/2000 4/2/2000 4/8/2000 4/15/2000 4/22/2000 *-Playoffs	@ NY Saints vs. Pittsburgh CrosseFire @ Syracuse vs. Toronto @ Buffalo @ Albany vs. Buffalo @ Rochester @ Toronto	W 17-11 L 8-14 W 17-14 L 13-15 L 11-16 W 13-12 W 22-11 L 14-20
1/26/1991 2/10/1991 2/22/1991 2/28/1991 3/9/1991 3/17/1991	vs. NY Saints vs. Detroit @ New England vs. Pittsburgh Bulls @ Pittsburgh Bulls vs. Baltimore	L 12-14 L 11-13 W 11-9 W 15-7 L 14-17	Date 1/12/1996 1/13/1996 1/27/1996 2/2/1996 2/3/1996 2/17/1996 3/2/1996 3/2/1996 3/2/1996 3/23/1996	vs. Buffalo Baltimore vs. NY Saints vs. Rochester NY Saints vs. Rochester Rochester vs. Boston Charlotte vs. Charlotte Buffalo	L 12-15 W 17-12 W 23-8 W 17-14 W 15-6 L 15-18 W 12-10 W 14-8 W 26-11 W 14-12	2/11/2000 2/26/2000 3/18/2000 3/25/2000 4/1/2000 4/2/2000 4/8/2000 4/15/2000 4/22/2000	@ NY Saints vs. Pittsburgh CrosseFire @ Syracuse vs. Toronto @ Buffalo @ Albany vs. Buffalo @ Rochester @ Toronto SCHEDULE KEY uship Game	W 17-11 L 8-14 W 17-14 L 13-15 L 11-16 W 13-12 W 22-11 L 14-20

ALL-TIME RESULTS

2001 SEASON			2004 SEASOI	V		2007 SEASO	N	
Date	Opponent	Result	Date	Opponent	Result	Date	Opponent	Result
12/30/2000	@ Rochester	W 17-16	12/27/2003	@ Rochester	W 13-7	1/6/2007	@ Edmonton	L 12-13
1/12/2001	vs. Ottawa	W 17-8	1/10/2004	@ Buffalo	W 16-13	1/13/2007	vs. Portland	L 12-14
1/20/2001	@ Buffalo	L 18-26	1/17/2004	vs. Rochester	L 11-17	1/20/2007	vs. San Jose	W 9-8
1/27/2001	vs. Albany	W 18-9	1/23/2004	@ San Jose	L 10-12	1/26/2007	@ NY Titans	W 16-11
2/3/2001	vs. Rochester	W 14-12	1/31/2004	vs. Buffalo	L 10-18	1/27/2007	vs. Toronto	W 10-9
2/9/2001	@ Toronto	L 11-17	2/7/2004	@ Toronto	W 10-8	2/10/2007	@ Calgary	W 10-7
2/10/2001	@ NY Saints	W 13-12	2/14/2004	vs. Arizona	W 16-12	2/17/2007	vs. Buffalo	L 8-12
2/24/2001	vs. Buffalo	W 17-12	2/21/2004	vs. Buffalo	L 8-12	2/24/2007	@ Buffalo	L 12-13
3/10/2001	vs. Toronto	L 7-11	2/27/2004	@ Toronto	L 15-18	3/3/2007	vs. Rochester	L 13-14
3/17/2001	vs. NY Saints	W 14-10	2/28/2004	vs. Toronto	L 10-11	3/18/2007	@ Minnesota	L 9-11
3/31/2001	vs. Washington Power	W 14-13	3/6/2004	@ Colorado	L 12-13	3/24/2007	vs. Chicago	W 12-11
4/1/2001	@ Washington Power	L 19-20	3/13/2004	vs. Toronto	L 10-12	3/30/2007	@ Toronto	L 6-15
4/7/2001	@ Columbus	W 17-7	3/20/2004	vs. Anaheim	W 14-9	3/31/2007	@ Rochester	L 10-12
4/14/2001	@ Albany	W 9-4	3/27/2004	vs. Rochester	W 12-8	4/7/2007	vs. NY Titans	W 20-8
4/20/2001	vs. Rochester	W 12-11*	4/3/2004	@ Rochester	L 8-12	4/13/2007	vs. Minnesota	L 8-11
4/27/2001	@ Toronto	W 9-8*\$	4/4/2004	@ Buffalo	W 17-15	4/14/2007	@ Chicago	L 11-17
	_			_			- 0	
2002 SEASOI	I		2005 SEASOI			2008 SEASO	N	
Date	Opponent	Result	Date	Opponent	Result	Date	Opponent	Result
12/1/2001	@ Albany	L 16-20	1/7/2005	@ Arizona	W 10-9	1/12/2008	vs. Chicago	W 19-11
12/9/2001	@ Vancouver Ravens	W 18-14	1/8/2005	@ Anaheim	L 10-13	1/18/2008	vs. Rochester	W 15-14
12/15/2001	@ Rochester	L 10-15	1/28/2005	vs. Buffalo	L 10-15	1/26/2008	vs. Buffalo	W 15-14
1/12/2002	@ NY Saints	L 18-21	1/29/2005	@ Buffalo	L 16-20	2/15/2008	@ Colorado	W 15-13
1/18/2002	vs. NY Saints	W 11-10	2/5/2005	vs. San Jose	W 14-13	2/22/2008	vs. Minnesota	W 17-8
1/20/2002	@ NJ Storm	W 17-15	2/12/2005	@ Rochester	L 15-16	2/29/2008	vs. NY Titans	W 16-12
1/25/2002	vs. Buffalo	W 8-7	2/18/2005	vs. Rochester	L 13-14	3/1/2008	@ Buffalo	L 12-21
2/1/2002	vs. Rochester	W 21-13	2/20/2005	@ Minnesota	W 18-17	3/14/2008	vs. San Jose	W 16-13
2/16/2002	vs. NJ Storm	L 11-13	2/25/2005	@ Buffalo	W 14-8	3/22/2008	@ NY Titans	L 13-20
2/22/2002	@ Buffalo	L 14-19	3/5/2005	vs. Minnesota	W 15-8	3/29/2008	@ Rochester	L 12-20
2/23/2002	vs. Columbus	L 14-15	3/12/2005	vs. Rochester	L 12-13	4/5/2008	@ Chicago	L 14-15
3/2/2002	vs. Ottawa	W 19-17	3/18/2005	vs. Colorado	W 15-12	4/6/2008	vs. Toronto	W 11-9
3/9/2002	@ Washington Power	L 12-19	4/2/2005	vs. Toronto	L 15-17	4/11/2008	@ Portland	W 13-10
3/16/2002	vs. Washington Power	W 12-11	4/9/2005	vs. Toronto	L 11-15	4/12/2008	@ Minnesota	L 14-15
3/22/2002	@ Toronto	L 9-17	4/10/2005	@ Toronto	L 13-14	4/19/2008	vs. NY Titans	L 8-11
3/23/2002	vs. Toronto	W 12-11	4/15/2005	@ Minnesota	L 12-14	4/27/2008	@ Toronto	W 15-14
3/30/2002	vs. Washington Power	L 11-12*	2006 SEASOI	v		5/2/2008	@ Buffalo	L 12-14*
2003 SEASON	ı		Date	Opponent	Result	2009 SEASO	N	
Date	Opponent	Result	12/30/2005	@ Colorado	W 13-11	Date	Opponent	Result
1/3/2003	@ Vancouver Ravens	L 10-14	1/6/2006	@ Minnesota	W 15-11	1/3/2009	@ Buffalo	L 11-15
1/18/2003	@ Colorado	L 9-13	1/14/2006	vs. Minnesota	L 10-13	1/10/2009	@ Rochester	W 16-13
1/25/2003	vs. Colorado	W 13-11	1/21/2006	@ San Jose	W 10-7	1/23/2009	vs. Boston	L 11-13
2/1/2003	vs. Toronto	L 9-13	2/10/2006	@ Minnesota	L 10-11	1/24/2009	@ Boston	L 7-11
2/6/2003	@ NJ Storm	W 16-15	2/11/2006	vs. Buffalo	W 10-9	2/6/2009	vs. Buffalo	W 13-11
2/8/2003	vs. Rochester	L 9-12	2/18/2006	vs. Portland	L 12-15	2/8/2009	@ NY Titans	L 12-15
2/15/2003	@ Ottawa	L 9-11	2/24/2006	@ Toronto	L 11-12	2/13/2009	vs. Boston	L 4-8
2/22/2003	vs. NJ Storm	W 16-14	3/4/2006	vs. Toronto	W 14-12	2/21/2009	vs. Minnesota	W 13-12
3/1/2003	vs. Columbus	W 13-12	3/10/2006	@ Rochester	L 8-17	2/27/2009	@ Edmonton	W 14-9
3/6/2003	@ NY Saints	W 18-17	3/11/2006	vs. Rochester	W 16-12	2/28/2009	@ Portland	L 10-12
3/8/2003	vs. NY Saints	W 15-14	3/25/2006	vs. Arizona	L 12-13	3/14/2009	vs. Minnesota	L 12-13
3/15/2003	vs. Buffalo	W 15-12	4/1/2006	vs. Rochester	W 8-7	3/28/2009	vs. Colorado	W 17-13
3/21/2003	@ Toronto	L 9-12	4/8/2006	@ Toronto	L 14-15	4/4/2009	@ NY Titans	W 11-7
3/22/2003	vs. Calgary	W 19-13	4/14/2006	@ Buffalo	L 7-8	4/5/2009	vs. NY Titans	L 13-16
4/4/2003	@ Albany	L 13-14	4/15/2006	vs. Buffalo	W 14-11	4/11/2009	vs. Toronto	W 16-14
4/12/2003	@ Rochester	L 10-12				4/18/2009	@ Rochester	L 8-11

ALL-TIME RESULTS

2010 SEASON	1		2013 SEASON	1		2015 SEASO	V	
Date	Opponent	Result	Date	Opponent	Result	Date	Opponent	Result
1/8/2010	@ Orlando	L 8-13	1/11/2013	vs. Buffalo	W 13-8	1/2/2015	vs. Buffalo	W 12-8
1/16/2010	vs. Boston	W 12-8	1/19/2013	@ Toronto	W 8-7	1/10/2015	vs. Rochester	W 17-7
1/23/2010	vs. Colorado	L 11-12	1/26/2013	@ Buffalo	L 13-14	1/24/2015	vs. Minnesota	L 13-19
1/30/2010	@ Boston	L 9-11	1/27/2013	vs. Calgary	L 8-16	1/30/2015	@ Edmonton	L 9-18
2/5/2010	@ Toronto	L 11-19	2/8/2013	vs. Rochester	L 10-20	2/15/2015	vs. Rochester	L 10-15
2/13/2010	vs. Buffalo	L 11-13	2/23/2013	@ Rochester	W 10-8	2/20/2015	@ Toronto	L 12-13
2/20/2010	vs. Rochester	L 6-12	2/24/2013	vs. Colorado	W 14-12	2/22/2015	vs. Colorado	L 12-14
2/27/2010	@ Buffalo	W 15-11	3/1/2013	@ Buffalo	W 11-10	3/14/2015	@ Minnesota	W 10-9
3/6/2010	@ Calgary	L 7-15	3/9/2013	vs. Washington Stealth	L 10-16	3/20/2015	@ Calgary	L 9-20
3/12/2010	@ Orlando	L 9-11	3/16/2013	vs. Toronto	L 8-13	3/29/2015	vs. Minnesota	L 9-13
3/13/2010	vs. Minnesota	W 20-11	3/29/2013	@ Minnesota	L 11-20	4/3/2015	@ Minnesota	L 8-12
3/27/2010	vs. Boston	W 13-7	3/30/2013	@ Colorado	L 9-10	4/4/2015	@ Buffalo	W 12-11
4/3/2010	vs. Toronto	L 6-13	4/6/2013	@ Rochester	L 7-14	4/12/2015	vs. Vancouver Stealth	L 9-11
4/10/2010	@ Rochester	L 12-15	4/7/2013	vs. Minnesota	W 15-13	4/17/2015	@ Toronto	L 12-15
4/17/2010	@ Minnesota	W 13-12	4/13/2013	vs. Toronto	W 10-9	4/25/2015	@ Rochester	L 6-14
4/23/2010	vs. Orlando	L 5-11	4/20/2013	@ Washington Stealth	L 13-17	4/26/2015	vs. Buffalo	L 9-20
			4/27/2013	@ Rochester	L 8-10*	5/1/2015	vs. Toronto	L 7-10
2011 SEASON						5/2/2015	@ Buffalo	L 10-20
Date	Opponent	Result	2014 SEASON	1				
1/8/2011	vs. Boston	L 6-10	Date	Opponent	Result	2016 SEASO	V	
1/15/2011	vs. Buffalo	L 6-9	12/28/2013	@ Buffalo	W 17-13	Date	Opponent	Result
1/22/2011	@ Colorado	W 11-10	1/11/2014	@ Rochester	L 9-13	1/9/2016	@ Vancouver Stealth	W 17-7
1/28/2011	@ Boston	W 11-5	1/12/2014	vs. Buffalo	L 11-12	1/15/2016	vs. Calgary	L 8-9
1/29/2011	vs. Colorado	W 12-11	1/18/2014	vs. Minnesota	L 10-11	1/17/2016	@ Georgia	W 11-6
2/5/2011	@ Rochester	L 6-11	1/19/2014	@ Minnesota	W 15-8	1/30/2016	vs. Buffalo	W 15-11
2/12/2011	vs. Buffalo	L 7-16	2/1/2014	vs. Vancouver Stealth	W 15-9	2/6/2016	@ Buffalo	L 10-12
2/19/2011	@ Buffalo	W 10-9	2/7/2014	@ Toronto	L 10-20	2/14/2016	vs. Toronto	W 17-16
2/26/2011	vs. Toronto	L 13-16	2/8/2014	vs. Edmonton	L 6-8	2/28/2016	vs. Georgia	W 16-15
3/4/2011	@ Toronto	L 10-15	2/15/2014	@ Buffalo	L 7-13	3/5/2016	@ Colorado	L 13-14
3/5/2011	vs. Calgary	L 7-13	2/23/2014	vs. Minnesota	L 14-15	3/12/2016	@ Rochester	L 13-17
3/26/2011	@ Rochester	L 10-13	3/8/2014	@ Rochester	L 8-13	3/25/2016	vs. Rochester	W 16-13
4/2/2011	vs. Toronto	W 12-11	3/16/2014	vs. Rochester	L 7-11	3/26/2016	@ Rochester	W 10-8
4/9/2011	@ Boston	L 7-9	3/22/2014	vs. Toronto	W 14-13	4/2/2016	vs. Colorado	L 10-12
4/10/2011	vs. Rochester	L 6-10	3/29/2014	@ Colorado	W 14-12	4/8/2016	vs. Saskatchewan	W 14-13
4/16/2011	@ Minnesota	L 9-11	4/4/2014	vs. Calgary	L 9-13	4/9/2016	@ Toronto	W 14-10
			4/12/2014	@ Toronto	L 9-10	4/15/2016	@ Georgia	L 9-16
2012 SEASON	1		4/19/2014	@ Vancouver Stealth	W 15-11	4/23/2016	vs. Georgia	W 21-11
Date	Opponent	Result	4/26/2014	vs. Colorado	L 12-13	4/30/2016	@ Buffalo	L 7-12
1/14/2012	vs. Rochester	L 12-22				5/1/2016	vs. Rochester	L 8-10
1/21/2012	vs. Washington Stealth	W 10-9				5/6/2016	vs. Georgia	W 14-13*
1/27/2012	@ Buffalo	W 13-10				5/16/2016	vs. Buffalo	L 10-15*
2/4/2012	vs. Toronto	L 6-15				5/21/2016	@ Buffalo	L 15-20*
2/12/2012	vs. Buffalo	W 14-13						
2/18/2012	@ Toronto	W 14-8						



2/24/2012

3/3/2012

3/9/2012

3/17/2012

3/23/2012

3/25/2012

4/6/2012

4/7/2012

4/21/2012

4/28/2012

5/4/2012

@ Edmonton

vs. Rochester

vs. Edmonton

@ Colorado

vs. Colorado

@ Buffalo

vs. Minnesota

@ Minnesota

@ Rochester

@ Rochester

@ Toronto

L 10-12

L 8-11

W 12-10

W 16-15

W 13-12

L 15-16

L 9-13

L 7-17

L 10-15

L 13-14*

L 7-9

TEAM INFORMATION



CURT STYRESOwner/General Manager



MIKE HASEN Head Coach



CRAIG RYBCZYNSKICommunications

O .	
Owner and General Manager:	
Vice President of Player Personne	l:
Vice President of Lacrosse:	Paul Gait
Head Coach:	
Assistant Coaches:	Jason Johnson, Paul Day, Andy Secore, Pat O'Toole
Director of Communications:	Craig Rybczynski
Phone:	
E-Mail:	craig.ryb@knighthawks.com
Equipment Manager:	Dave Sowden
Athletic Trainer:	Steve Lobsinger
Broadcast Partners:	TWC Sports, 107.3 FM The Bull, FOX Sports GO, Watch ESPN

TEAM INFORMATION

Home Arena/Seating Capacity	
NLL Team Established	
Colors	White, Teal, Purple



2017 SCHEDULE

Date	Time	Away	Home
29-Dec	7:30 PM	Toronto	Rochester
7-Jan	7:30 PM	New England	Rochester
21-Jan	8:30 PM	Rochester	Saskatchewan
28-Jan	7:00 PM	Rochester	Toronto
3-Feb	7:30 PM	Rochester	New England
11-Feb	7:30 PM	Saskatchewan	Rochester
18-Feb	7:30 PM	Toronto	Rochester
19-Feb	6:05 PM	Rochester	Georgia
25-Feb	10:00 PM	Rochester	Vancouver
3-Mar	7:00 PM	Rochester	Buffalo
4-Mar	1:00 PM	Buffalo	Rochester
17-Mar	7:30 PM	Rochester	New England
25-Mar	7:30 PM	Buffalo	Rochester
1-Apr	7:30 PM	Calgary	Rochester
15-Apr	9:00 PM	Rochester	Colorado
22-Apr	7:30 PM	New England	Rochester
28-Apr	7:30 PM	Georgia	Rochester
29-Apr	7:05 PM	Rochester	Georgia

2016 RESULTS

Regular Season Record: 7-11 • Playoffs: DNQ

Regui	ui Seuson Recoiu. /	-11 • Fiayojjs. DNQ
Date	Away	Home
9-Jan	Colorado 16	Rochester 14
14-Jan	Rochester 12	Toronto 7
16-Jan	Toronto 5	Rochester 12
30-Jan	Georgia 13	Rochester 9
13-Feb	Vancouver 15	Rochester 16
19-Feb	Rochester 8	Saskatchewan 11
27-Feb	Rochester 6	Toronto 17
5-Mar	Rochester 9	Calgary 8
11-Mar	Rochester 10	Buffalo 13
12-Mar	New England 13	Rochester 17
18-Mar	Rochester 11	Georgia 4
25-Mar	Rochester 13	New England 16
26-Mar	New England 10	Rochester 8
9-Apr	Rochester 12	Buffalo 14
16-Apr	Georgia 17	Rochester 11
23-Apr	Buffalo 15	Rochester 13
30-Apr	Saskatchewan 13	Rochester 9
1-May	Rochester 10	New England 8
		-

	2016 REGULAR SEASON STATISTICS																		
#	PLAYER	POS	GP	G	A	PTS	PIM	PPG	PPA	SHG	SHA	GWG	LB	TO	FT	S	SPCT	SOG	FO
88	Jamieson, Cody	F	18	35	64	99	21	9	14	0	1	1	102	61	7	238	.147	169	0-0
6	Dawson, Dan	F	18	40	55	95	12	11	13	2	0	2	62	36	5	175	.229	136	0-0
28	Keogh, Stephen	F	18	30	26	56	16	3	8	0	0	1	95	25	2	210	.143	136	0-0
1	Walters, Joe	F	15	16	31	47	4	3	3	0	1	0	43	24	2	119	.134	83	0-0
15	Resetarits, Joe	F	15	17	26	43	0	1	2	0	1	1	51	16	2	151	.113	101	0-0
23	Vitarelli, Cory	F	13	21	11	32	7	5	2	0	0	0	55	22	5	117	.179	84	0-0
25	Self, Brad	D	15	8	13	21	8	1	1	0	0	0	113	22	18	43	.186	34	0-0
9	Point, Craig	F	4	6	12	18	0	1	1	0	0	0	12	5	1	33	.182	19	1-2
81	Gillam, Josh	F	4	4	3	7	2	0	2	0	1	1	13	6	3	26	.154	16	0-0
37	Campbell, Scott	D	17	4	8	12	4	0	0	0	0	0	94	23	17	19	.211	18	0-0
	X Hall, Jordan	F	4	4	4	8	4	1	2	0	0	1	24	8	1	31	.129	20	0-0
77	Powless, Quinn	F	5	2	1	3	0	0	0	0	0	0	14	6	1	21	.095	18	2-3
32	Sullivan, Jon	D	16	0	6	6	14	0	0	0	0	0	67	7	14	6	.000	4	0-0
4	Hossack, Graeme	D	18	2	3	5	9	0	1	0	0	0	91	12	21	11	.182	10	0-0
2	Dawson, Paul	D	13	1	4	5	18	0	0	0	0	0	52	5	9	10	.100	8	5-18
5	Self, Scott	D	11	1	4	5	11	1	0	0	0	0	59	9	4	6	.167	3	0-0
10	Gillies, Brad	D	6	2	2	4	0	0	0	0	0	0	24	3	4	10	.200	8	0-0
79	Smith, Sid	D	17	1	2	3	48	0	0	0	0	0	101	13	20	6	.167	4	13-24
16	Evans, Dylan	T	15	1	2	3	47	0	0	0	0	0	70	10	2	12	.083	8	188-364
51	Bomberry, Adam	D	8	1	2	3	4	0	0	0	0	0	33	3	4	3	.333	3	33-66
48	Vinc, Matt	G	17	0	3	3	0	0	0	0	0	0	13	0	0	1	.000	1	0-0
29	Llord, Ian	D	17	1	1	2	8	0	0	0	0	0	60	10	13	4	.250	4	0-0
	X Thompson, Ty	F	2	1	1	2	0	0	0	0	0	0	4	1	0	10	.100	6	0-0
	X Matthews, Joel	T	2	0	2	2	0	0	0	0	0	0	8	1	1	5	.000	4	0-0
26	Kirk, Mike	D	10	1	0	1	19	0	0	0	0	0	29	5	4	5	.200	4	0-0
	X Cockerton, Mark	F	1	1	0	1	0	0	0	0	0	0	3	0	0	10	.100	10	0-0
55	Goodleaf, Angus	G	8	0	1	1	0	0	0	0	0	0	7	0	0	0	.000	0	0-0
	X Searle, Derek	D	4	0	0	0	7	0	0	0	0	0	15	0	4	0	.000	0	6-11
8	Manley, Mike	D	2	0	0	0	2	0	0	0	0	0	6	0	1	1	.000	1	0-0
	X Styres, Brandon	G	0	0	0	0	0	0	0	0	0	0	0	0	0	0	.000	0	0-0
	X Maracle, Joe	F	0	0	0	0	0	0	0	0	0	0	0	0	0	0	.000	0	0-0
	TOTALS:	-	18	200	287	487	283	36	52	2	5	7	1320	354	172	1283	.156	912	248-488

GOALTENDER

#	Name	GP	MIN	W	L	GA	GAA	SV	SV%	
	X Styres, Brandon	1	0:00	0	0	0	.00	0	.000	
55	Goodleaf, Angus	17	197:24	2	2	35	10.64	118	.771	
48	Vinc, Matt	18	890:00	5	9	172	11.60	592	.775	
	TOTALS:	18	-	7	11	215	11.94	710	.768	

REGULAR SEASON CAREER RECORDS

GAMES PLAYED		ASSISTS		LOOSE BALLS		FORCED TURNOL	/ERS	GOALTENDER SAI	VES
Name	No.	Name	No.	Name	No.	Name	No.	Name	No.
Regy Thorpe	193	Shawn Williams	492	Stephen Hoar	891	Sid Smith	107	Pat O'Toole	5754
Pat O'Toole	173	John Grant	461	Dylan Evans	718	Brad Self	93	Matt Vinc	3672
Shawn Williams	160	Cody Jamieson	327	Cory Bomberry	534	Scott Campbell	75	Steve Dietrich	1749
John Grant	140	Dan Dawson	241	Regy Thorpe	344	Ian Llord	49	Derek General	339
Chris Schiller	138	Mike Accursi	222	Tim Soudan	316	Paul Dawson	43	Angus Goodleaf	261
Tim Soudan	125	Shawn Evans	220	Craig Point	199	Scott Self	41	Aaron Bold	219
Mike Hasen	114	Cory Bomberry	219	Tyler Burton	169	Jon Sullivan	37	Pat Campbell	202
Jeremy Hollenbeck	k 111	Duane Jacobs	185	Brad MacArthur	154	Mike Kirk	35	Phil Wetherup	119
Sid Smith	108	Scott Evans	179	Brian Silcott	149	Tyler Burton	30	Derek Collins	116
Joe Walters	103	Tim Soudan	161	Mac Allen	113	Dylan Evans	28		
								GOALTENDER MII	NUTES
GOALS		POINTS		FACEOFF WINS		PENALTY MINUT	ES	Name	No.
Name	No.	Name	No.	Name	No.	Name	No.	D (O)TT 1	9119
	110.	Name	110.	1 turine	NO.	Name	INO.	Pat O'Toole	, ,
John Grant	433	John Grant	894	Peter Jacobs	1774	Regy Thorpe	385	Matt Vinc	5668
John Grant Shawn Williams									
•	433	John Grant	894	Peter Jacobs	1774	Regy Thorpe	385	Matt Vinc	5668
Shawn Williams	433 309	John Grant Shawn Williams	894 801	Peter Jacobs Geoff Snider	1774 1074	Regy Thorpe Casey Zaph	385 291	Matt Vinc Steve Dietrich	5668 2530
Shawn Williams Cody Jamieson	433 309 199	John Grant Shawn Williams Cody Jamieson	894 801 526	Peter Jacobs Geoff Snider Jeff Reynolds	1774 1074 552	Regy Thorpe Casey Zaph Scott Evans	385 291 279	Matt Vinc Steve Dietrich Derek General	5668 2530 486
Shawn Williams Cody Jamieson Duane Jacobs	433 309 199 169	John Grant Shawn Williams Cody Jamieson Mike Accursi	894 801 526 364	Peter Jacobs Geoff Snider Jeff Reynolds Ryan Hotaling	1774 1074 552 407	Regy Thorpe Casey Zaph Scott Evans Shawn Evans	385 291 279 279	Matt Vinc Steve Dietrich Derek General Angus Goodleaf	5668 2530 486 429
Shawn Williams Cody Jamieson Duane Jacobs Scott Evans	433 309 199 169 163	John Grant Shawn Williams Cody Jamieson Mike Accursi Shawn Evans	894 801 526 364 363	Peter Jacobs Geoff Snider Jeff Reynolds Ryan Hotaling Scott Gabrielsen	1774 1074 552 407 337	Regy Thorpe Casey Zaph Scott Evans Shawn Evans John Grant	385 291 279 279 245	Matt Vinc Steve Dietrich Derek General Angus Goodleaf Pat Campbell	5668 2530 486 429 344
Shawn Williams Cody Jamieson Duane Jacobs Scott Evans Tim Soudan	433 309 199 169 163 155	John Grant Shawn Williams Cody Jamieson Mike Accursi Shawn Evans Duane Jacobs	894 801 526 364 363 354	Peter Jacobs Geoff Snider Jeff Reynolds Ryan Hotaling Scott Gabrielsen Chris Flynn	1774 1074 552 407 337 315	Regy Thorpe Casey Zaph Scott Evans Shawn Evans John Grant Kyle Laverty	385 291 279 279 245 223	Matt Vinc Steve Dietrich Derek General Angus Goodleaf Pat Campbell Aaron Bold	5668 2530 486 429 344 343
Shawn Williams Cody Jamieson Duane Jacobs Scott Evans Tim Soudan Shawn Evans	433 309 199 169 163 155 143	John Grant Shawn Williams Cody Jamieson Mike Accursi Shawn Evans Duane Jacobs Dan Dawson	894 801 526 364 363 354 346	Peter Jacobs Geoff Snider Jeff Reynolds Ryan Hotaling Scott Gabrielsen Chris Flynn Jamie Hanford	1774 1074 552 407 337 315 279	Regy Thorpe Casey Zaph Scott Evans Shawn Evans John Grant Kyle Laverty Mike Hasen	385 291 279 279 245 223 193	Matt Vinc Steve Dietrich Derek General Angus Goodleaf Pat Campbell Aaron Bold Derek Collins	5668 2530 486 429 344 343 189

PLAYOFF CAREER RECORDS

GAMES PLAYED		ASSISTS		LOOSE BALLS		FORCED TURNO	VERS	GOALTENDER SA	AVES
Name	No.	Name	No.	Name	No.	Name	No.	Name	No.
Regy Thorpe	24	Cody Jamieson	41	Regy Thorpe	114	Brad Self	13	Pat O'Toole	687
Pat O'Toole	18	Shawn Williams	37	Brad Self	91	Scott Self	13	Matt Vinc	522
Scott Campbell	17	Joe Walters	37	Pat O'Toole	83	Sid Smith	13	Steve Dietrich	262
Sid Smith	17	John Grant	35	John Grant	80	Dylan Evans	9		
Matt Vinc	17	Dan Dawson	27	Steve Toll	76	Ian Llord	9	GOALTENDER M	INUTES
Seven tied with:	16	Randy Mearns	26	Randy Mearns	76	Pat McCready	7	Name	No.
		Tim Soudan	25	Tim Soudan	72	Paul Dawson	7	Pat O'Toole	1064
GOALS		Pat O'Toole	22	Sid Smith	67	Scott Campbell	5	Matt Vinc	866
Name	No.	Scott Evans	19	Chris Schiller	66	_		Steve Dietrich	354
John Grant	47	Cory Bomberry	18	Dylan Evans	66	PENALTY MINUT	ES		
Mike Accursi	28			•		Name	No.		
Cody Jamieson	24	<i>POINTS</i>		FACEOFF WINS		Regy Thorpe	55		
Paul Gait	22	Name	No.	Name	No.	Pat McCready	20		
Shawn Williams	21	John Grant	82	Dylan Evans	111	Mike Hasen	20		
Craig Point	21	Cody Jamieson	65	Stephen Hoar	101	Cory Vitarelli	18		
Curt Malawsky	19	Shawn Williamsn	58	Cory Bomberry	71	Scott Ditzell	16		
Stephen Keogh	18	Joe Walters	49	Regy Thorpe	41	Sid Smith	16		
Cory Vitarelli	17	Mike Accursi	43	Brian Silcott	33	Scott Evans	15		
Duane Jacobs	16	Dan Dawson	42	Tim Soudan	32	Chris Schiller	14		
		Craig Point	38	Tyler Burton	18	John Grant	14		
		Paul Gait	36	Brad MacArthur	15	Andrew Turner	12		
		Tim Soudan	36	Matt Riter	11	Curt Malawsky	12		
		Duane Jacobs	33	Yul Baker	9	Duane Jacobs	12		

SINGLE-SEASON RECORDS											
GOALS	G	SEASON	POINTS	PTS	SEASON	PENALTY MINUTES	PIM	SEASON	FORCED TURNOVERS	FT	SEASON
John Grant	54	2006	John Grant	111	2007	Kyle Laverty	83	2009	Sid Smith	30	2015
John Grant	52	2002	Cody Jamieson	108	2014	Scott Evans	79	2010	Scott Campbell	24	2014
John Grant	51	2007	John Grant	105	2005	Paul Dawson	73	2015	Brad Self	24	2015
John Grant	49	2005	John Grant	105	2002	Scott Ditzell	68	2007	Scott Self	21	2014
John Grant	47	2008	John Grant	99	2003	Shawn Evans	63	2008	Graeme Hossack	21	2016
John Grant	46	2003	Cody Jamieson	99	2016	Shawn Evans	61	2010	Brad Self	20	2012
Scott Evans	45	2007	John Grant	97	2006	Shawn Evans	59	2006	Sid Smith	20	2016
Shawn Williams	45	2004	Dan Dawson	95	2016	Casey Zaph	59	2003	Brad Self	18	2014
Scott Evans	44	2008	Shawn Williams	93	2009	Scott Ditzell	58	2008	Brad Self	18	2016
John Grant	42	2001	John Grant	92	2008	Casey Zaph	58	2005	Scott Campbell	17	2016
			Cody Jamieson	92	2015						
ASSISTS	A	SEASON				FACEOFFS WON	FOW	SEASON	SAVES	SVS	SEASON
Cody Jamieson	72	2014	LOOSE BALLS	LB	SEASON	Stephen Hoar	240	2007	Matt Vinc	662	2013
Dan Dawson	72	2014	Steve Toll	178	2009	Stephen Hoar	221	2006	Matt Vinc	655	2015
Shawn Williams	67	2009	Steve Toll	177	2007	Dylan Evans	213	2015	Pat O'Toole	598	2006
Cody Jamieson	64	2016	Steve Toll	166	2008	Dylan Evans	205	2014	Matt Vinc	595	2014
Dan Dawson	62	2015	Steve Toll	153	2010	Stephen Hoar	204	2008	Matt Vinc	592	2016
Cody Jamieson	61	2013	Pat O'Toole	151	2003	Dylan Evans	188	2016	Matt Vinc	585	2011
John Grant	60	2007	Brad Self	133	2015	Brad MacArthur	148	2001	Matt Vinc	583	2012
John Grant	56	2005	Brad Self	131	2014	Cory Bomberry	119	2003	Pat O'Toole	579	2005
Cody Jamieson	56	2015	Dylan Evans	129	2014	Stephen Hoar	116	2005	Pat O'Toole	572	2002
Shawn Williams	55	2 times	Dylan Evans	126	2015	Stephen Hoar	110	2004	Pat O'Toole	566	2007
Dan Dawson	55	2016	Derek Malawsky	125	2004	-					



ALL-TIME RECORDS VS. OPPONENTS

						ALL	IIIVILI	LUUI	וטטו	10. UI I	UNL	1110							
				GULAR S	EASC	N							PLAYO	FFS					
		ROAI			HOM			VERA			ROAD HOME						OVERALL		
	GP	W	L	GP	W	L	GP	W	L	G		L	GP	W	L	GP	W	L	
Buffalo	28	14	14	31	20	11	59	34	25	6		3	6	5	1	12	8	4	
Calgary	6	3		3	5	4	1	11	7	4		0	1	2	2	0	3	2	1
Colorado	16	7	9	12	7	5	28	14	14	2	1	1	-	-	-	2	1	1	
(as Colorado)	9	4	5	5	2	3	14	6	8										
(as Was. Power)	2	0	2	1	1	0	3	1	2										
(as Pit. C.Fire)	1	1	0	1	1	0	2	2	0										
(as Baltimore)	4	2	2	5	3	2	9	5	4	2	1	1	-	-	-	2	1	1	
Georgia	12	7	5	12	8	4	24	15	9	-	-	-	1	1	0	1	1	0	
(as Georgia)	1	1	0	2	0	2	3	1	2										
(as Minnesota)	11	6	5	10	8	2	21	14	7	-	-	-	1	1	0	1	1	0	
NE Black Wolves	27	15	12	27	20	7	54	35	19	3	1	2	2	2	0	5	3	2	
(as NE Black Wolves)	4	2	2	3	2	1	7	4	3	-	-	-	-	-	-	-	-	-	
(as Philadelphia)	23	13	10	24	18	6	47	31	16	3	1	2	2	2	0	5	3	2	
Saskatchewan	4	0	4	6	1	5	10	1	9	-	-	-	1	1	0	1	1	0	
(as Saskatchewan)	1	0	1	1	0	1	2	0	2										
(as Edmonton)	3	0	3	5	1	4	8	1	7	-	-	-	1	1	0	1	1	0	
Toronto	25	9	16	25	20	5	50	29	21	7	1	6	4	3	1	11	4	7	
(as Toronto)	24	8	16	24	19	5	48	27	21	7	1	6	4	3	1	11	4	7	
(as Ontario)	1	1	0	1	1	0	2	2	0										
Vancouver Stealth	10	7	3	10	8	2	20	15	5	2	1	1	-	-	-	2	1	1	
(as Van. Stealth)	1	1	0	2	2	0	3	3	0										
(as Was. Stealth)	3	1	2	2	2	0	5	3	2	1	1	0	-	-	-	1	1	0	
(as San Jose)	3	2	1	2	1	1	5	3	2										
(as Albany)	3	3	0	4	3	1	7	6	1	1	0	1	-	-	-	1	0	1	
Anaheim	2	1	1	1	0	1	3	1	2										
(as Anaheim)	2	1	1	-	-	-	2	1	1										
(as NJ Storm)	-	-	-	1	0	1	1	0	1										
Arizona	3	2	1	6	5	1	9	7	2	1	1	0	_	_	_	1	1	0	
(as Arizona)	1	0	1	3	2	1	4	2	2	1		0	_	_	_	1	1	0	
(as Columbus)	2	2	0	3	3	0	5	5	0	1	-	•				•	-	,	
Boston	4	2	2	3	2	1	7	4	3										
Chicago	2	2	0	2	1	1	4	3	1										
Montreal	1	1	0	1	1	0	2	2	0										
New England	3	0	3	2	1	1	5	1	4	_	_	_	1	1	0	1	1	0	
New York Saints	7	5	2	7	4	3	14	9	5				1	-	•	-	-	•	
Orlando	4	1	3	5	2	3	9	3	6	1	0	1	_	_	_	1	0	1	
(as Orlando)	1	0	1	1	0	1	2	0	2	1	J	1				1	U	1	
(as NY Titans)	3	1	2	4	2	2	7	3	4	1	0	1	_	_	_	1	0	1	
Ottawa	5	4	1	4	4	0	9	8	1	1	U	1	-	-	-	1	U	1	
(as Ottawa)	2	2	0	1	1	0	3	3	0										
(as Syracuse)	3	2	1	3	3	0	6	5	1										
Portland	3 1	1	0	1	3 1	0	2	2	0										
	1	1	0	1	0	1	2	1	1				1	1	0	1	1	0	
Vancouver Ravens	1	1	U	1	U	1	2	1	1	-	-	-	1	1	0	1	1	U	

ALL-TIME DRAFT HISTORY

				ALL-TIME DRA				
2016 ENT	RY DRAFT		2009 EN	TRY DRAFT			TRY DRAFT	
d (overall)	Player Chosen	From	Rd (overall)	Player Chosen	From	Rd (overall)	Player Chosen	Fro
(6)	Josh Currier	Virginia Wesleyan College	1(1)	Sid Smith	Syracuse University	1(8)	Mike Morrison	Brooklin, O
(7)	Kyle Jackson	University of Michigan	1(2)	Ilija Gajic	Denver University	3 (26)	Sean Lindsay	Syracuse Universi
16)	Dan Lomas			Holdon Vvse			,	,
		High Point University	2 (18)	,	Six Nations, ONT	4 (32)	Danny Walters	Brampton, O
34)	Tyler Albrecht	Loyola University	3 (28)	Brendan Doran	Brampton, ONT	4 (37)	Matt Moulson	Mississauga, O
(43)	Luke Laszkiewicz	Robert Morris University	3 (34)	Ryan Hoff	University of Notre Dame	5 (49)	T.J. Rogers	Nazareth Colle
(51)	Brine Rice	Onondaga C.C.	5 (47)	Dan Groot	University of Maryland	6 (60)	Justin Wahl	Nazareth Colleg
			6 (57)	Brandon Corp	Colgate University			
015 ENT	RY DRAFT					2004 DIS	SPERSAL DRAFT	
d (overall)	Player Chosen	From	2009 DIS	SPERSAL DRAFT		Rd (overall)	Player Chosen	
(2)	Graeme Hossack	Lindenwood University	Rd (overall)	Player Chosen		1 (5)	Chris McKay	
(9)	Brad Gillies	RIT	2 (17)	Dan Stroup		2 (15)	Peter Morgan	
(14)	Derek Searle	RIT	3 (28)	PASS		2 (13)	reter morgan	
			3 (28)	17.00		2002 FM	TOV DOALT	
(16)	Adam Bomberry	Onondaga					TRY DRAFT	
(26)	John St. John	Toronto Beaches Jr. A		TRY DRAFT		Rd (overall)	Player Chosen	Fro
(38)	Greg Longboat	Six Nations	Rd (overall)	Player Chosen	From	1 (5)	Scott Evans	Peterborough, O
			2(18)	Joel McCready	Cornell University	2 (16)	Buck Stobart	Victoria, B
014 ENT	RY DRAFT		3 (29)	Kyle Guadagnolo	Syracuse University	3 (26)	Tim Booth	Hobart Colle
d (overall)	Player Chosen	From	3 (30)	Brendan Loftus	Syracuse University	3 (32)	Kevin Cassese	Duke Universi
(2)	Jeremy Noble	University of Denver	4 (41)	Jesse Guerin	Peterborough, ON	4 (37)	Solomon Bliss	Syracuse Universi
(27)	Brier Jonathan	Six Nations	5 (54)		nondaga Community College	5 (47)	Jon Sullivan	St. Catharines, O
	Ian Martin						Chris Rotelli	
(37)		Six Nations	6 (67)	Mitch Nanticoke	Six Nations, ON	6 (57)		University of Virgin
(46)	Anthony Patterson	Six Nations				7 (67)	Kevin Eansor	University of Rhode Islan
(55)	Zach Williams	Six Nations Rebels		SPERSAL DRAFT (CHI)		8 (78)	Mike Mollot	University of Marylar
			Rd (overall)	Player Chosen				
013 ENT	RY DRAFT		1(4)	Mike Kirk		2003 DIS	SPERSAL DRAFT	
d (overall)	Player Chosen	From	2 (16)	Bobby McBride		Rd (overall)	Player Chosen	
(27)	Mark White	Southern Maine	3 (24)	Craig Robertson		1(10)	Mat Giles	
(37)	Taylor Northway	Delta, BC	4 (25)	Pat Saunders		2 (21)	Shawn Zettel	
	, ,					2 (21)	Shawii Zettei	
(46)	Zac Reid	Mercyhurst	5 (26)	Brock Boyle				
(55)	Brandon Styres	Six Nations, ON					TRY DRAFT	
				SPERSAL DRAFT (AZ)		Rd (overall)	Player Chosen	Fro
DIZ ENT	RY DRAFT		Rd (overall)	Player Chosen		1 (11)	Peter Benedict	Ononda
d (overall)	Player Chosen	From	1 (5)	Lindsay Plunkett		2(18)	Ryan Avery	Burlington, O
(26)	Robbie Campbell	Stony Brook University	2(18)	Matt Brown		2 (22)	Steve Jennings	Orangeville, O
(29)	Cody Hawkins	Delta, BC	` ′			2 (23)	Steve Hoar	Whitby, O
(38)	Matt Hummel	Mercyhurst University	2007 EN	TRY DRAFT		3 (32)	John Glatzel	Syracuse Universi
	Chris Attwood	St. Catharines, ON			-	4 (47)	Corey Graziano	Toronto, O
(47)			Rd (overall)	Player Chosen	From		•	
(56)	Cody McLeod	Orangeville, ON	1 (8)	Mat MacLeod	Orangeville, ON	5 (59)	Chad DeBolt	University of Notre Dan
			1 (14)	Andrew Potter	St. Catharines, ON	6 (71)	Marvin Barr	Clarington, O
OII ENTI	RY DRAFT		5 (70)	Lucas Miller	Six Nations, ON	7 (83)	Nick Reed	Toronto, O
d (overall)	Player Chosen	From	6 (83)	Chad Amidon	Nazareth College	8 (95)	Brandon Cullen	St. Catharines, O
(2)	Stephen Keogh	Syracuse University	6 (84)	Cody Richardson	Orangeville, ON	9 (107)	Asher Flaum	Syracuse Universi
(5)	Johnny Powless	Six Nations, ON	0 (01)	Gody Identification	orangevine, or			•
(10)	Joel White	Syracuse University	2007 010	DEDCAL DOAFT		2001 FNT	RY DRAFT	
				SPERSAL DRAFT		Rd (overall)	Player Chosen	Г
(23)	Kyle Andrews	Brampton, ON	Rd (overall)	Player Chosen				Fro
(32)	Shane Cater	Six Nations, ON	1 (12)	Jack Reid		1 (11)	Ted Jenner	Mercyhurst Colleg
(36)	Aaron Tackaberry	Calgary, AB	2(13)	Matt Lyons		2 (23)	Sean Wilkins	Rochester Inst. of Tec
(40)	Cal Kitson	Brampton, ON	3 (36)	Alex Smith		3 (37)	Eric Wedin	Johns Hopkins Universi
(45)	Kraig Maracle	Six Nations, ON				4 (50)	Paul Sallie	Whitby, O
(49)	Grant Catalino	University of Maryland	SUUC EN	TRY DRAFT		5 (63)	Eric Goodberlet	Nazareth Colle
,		, , ,				7 (89)	Joel Cocarell	Peterborough, O
NII NIET	PERSAL DRAFT (BOS)		Rd (overall)	Player Chosen	From	8 (102)	Justin Kohlbrenner	LeMoyne Colle
			1 (10)	Jack Reid	University of Massachusetts		·	
d (overall)	Player Chosen		2 (22)	Ashton McLean	Elmira College	9 (115)	Dan Stessen	Syracuse Universi
(5)	Mike Kirk		3 (38)	Matt Currie	Peterborough, ON		TAL AD	
(14)	Casey Powell		4 (48)	Greg Gurenlian	Penn State University		TRY DRAFT	
(23)	Jack Reid		5 (61)	Cory Vitarelli	Peterborough, ON	Rd (overall)	Player Chosen	Fro
	Pass		6 (74)	Kyle Hagel	Oakville, ON	1(8)	Lindsay Plunkett	Burnaby, B
			6 (75)	Dave Thering	Rochester Inst. of Tech.	2 (11)	Josh Sims	Princeton Universi
NIN ENT	RY DRAFT		0 (73)	Dave mernig	Rochester Hist. Of Teell.	2 (17)	Sean Steinwald	Cornell Universi
		T	0000	TOV DOACT		3 (23)	Marc Landriault	Burlington, O
d (overall)	Player Chosen	From		TRY DRAFT				
(1)	Cody Jamieson	Syracuse University	Rd (overall)	Player Chosen	From	3 (26)	Scott Urick	Georgetown Universi
(5)	Jarret Davis	Bellarmine Univeristy	1(2)	Shawn Evans	Bellarmine University	4 (34)	Jeff Franey	Elmira Colle
(12)	Josh Ruys	Burlington, ON	2 (12)	Scott Ditzell	Syracuse University	4 (35)	Kevin Howard	Orangeville, O
(24)	Scott Johnson	Burlington, ON	3 (26)	Jonathan Durno	Brooklin, ON	5 (44)	Craig Whipple	Rochester Inst. of Tec
(44)	Marty Hill	Six Nations, ON	4 (41)	Ryan Dryburgh	Kitchener, ON	6 (53)	Chris Corcoran	Nazareth Colleg
·/		011 1 1110110, 014				7 (62)	Patrick Sullivan	Elmira Colle
010 010	NENGAI NNAFT		5 (52)	Greg McIntyre	Peterborough, ON	8 (71)	Ron Cogan	Six Nations, O
	PERSAL DRAFT		_					
d (overall)	Player Chosen			SPERSAL DRAFT		9 (80)	Rick Boza	Canisius Colle
(3)	Jordan Hall		Rd (overall)	Player Chosen				
	Dan Hardy		1 (8)	Cam Bergman				
(2)		Kenny Nims	1 (0)	Juni Derginan				
(2) (23)								
(23)								
	Bobby Horsey	Mike Evans						

ALL-TIME DRAFT HISTORY

1999 E	NTRY DRAFT	
Rd	Player Chosen	From
1	John Grant, Jr.	University of Delaware
1	Ben Hunt	Rochester Inst. of Tech.
4	Billy Serino	Nazareth College
6	Travis Johnson	Rochester Inst. of Tech.
7	Joe Tuschong	Rochester Inst. of Tech.
8	Chris Nadelen	Nazareth College
9	Marc Heagney	Rochester Inst. of Tech.

1998 ENTRY DRAFT

1330 E	NIKT UKAFI	
Rd	Player Chosen	Fron
1	Casey Powell	Syracuse University
1	Brad MacArthur	Brooklin, ON
2	Andrew Turner	St. Catharines, ON
3	Anthony Cosmo	Burnaby, BC
3	Brandon Piccarreto	Nazareth College
4	Mike Ferruci	Harvard University
5	Peter Morgan	Port Coquitlam, BC
5	Kevin Stewardson	Maple Ridge, BC
6	Tom Hajek	St. Catharines, ON
7	Ira Vanterpool	Syracuse University
8	David Robinson	Orangeville, ON
9	Gary Rosyski	Brooklin, ON

1997 ENTRY DRAFT

d	Player Chosen	Fron
	Josh Sanderson	Orangeville, ON
	Kevin Dance	Brampton, ON
	Bob Fisher St.	Catharines, ON
	Pat Cougevan	Syracuse University
	Dan Garrett	Nazareth College
	Phillip Sanderson	Orangeville, ON
	Rory Thorpe	Syracuse Universit
	Matt Kerwick	Hobart Colleg

1996 ENTRY DRAFT

Rd	Player Chosen	From
1	Cory Bomberry	Six Nations, ON
2	Colin Doyle	Kitchener, ON
3	Neal Powless	Nazareth College
4	Terry Goetz	Nazareth College
5	Ben Wineburg	Nazareth College

1995 ENTRY DRAFT

Player Chosen	From
Derek Collins	Scarborough, ON
Roy Colsey	Syracuse University
John Brady	Rochester Inst. of Tech.
Mark Fietta	Syracuse University
Matt Hunt	Rochester Inst. of Tech.
	Derek Collins Roy Colsey John Brady Mark Fietta

994 ENTRY DRAFT

IJJT LI	1997 ENTRY DRAFT					
Rd	Player Chosen	From				
1	Cam Bomberry	Nazareth College				
2	Dallas Squire	McMaster				
3	Matt Riter	Syracuse University				
4	Jeremy Hollenbeck	Nazareth College				
5	Dom Fin	Syracuse University				

COACHING HISTORY

		Reg	gular S	eason	Playoffs
Season	Coach	Won	Lost	Pct.	Won Lost Pct.
1995	Powless, Barry	4	4	.500	1 1 .500
1996	Powless, Barry	6	4	.600	0 1 .000
1997	Powless, Barry	5	5	.500	2 0 1.000
	Total	15	13	.536	3 2 .600
1998	Day, Paul	6	6	.500	0 1 .000
1999	Day, Paul	8	4	.667	1 1 .500
2000	Day, Paul	8	4	.667	1 1 .500
2001	Day, Paul	10	4	.714	0 1 .000
2002	Day, Paul	13	3	.813	1 1 .500
2003	Day, Paul	12	4	.750	1 1 .500
2004	Day, Paul	8	8	.500	0 1 .000
2005	Day, Paul	10	6	.625	1 1 .500
	Total	75	39	.658	5 8 .385
2006	Comeau, Ed	9	7	.563	1 1 .500
2007	Comeau, Ed	14	2	.875	3 0 1.000
2008	Comeau, Ed	8	8	.500	
	Total	31	17	.646	4 1 .800
2009	Gait, Paul	7	9	.438	0 1 .000
2010	Gait, Paul	7	9	.438	
	Total	14	18	.438	0 1 .000
2011	Hasen, Mike	10	6	.625	0 1 .000
2012	Hasen, Mike	7	9	.438	3 0 1.000
2013	Hasen, Mike	8	8	.500	3 0 1.000
2014	Hasen, Mike	14	4	.778	4 2 .667
2015	Hasen, Mike	12	6	.667	2 2 .500
2016	Hasen, Mike	7	11	.389	
	Total	58	44	.569	12 5 .706
	Grand Total	193	131	.596	24 17 .585



ALL-TIME RESULTS

1995 SEASO	IN		1999 SEASON	1		2002 SEASO	V	
Date	Opponent	Result	Date	Opponent	Result	Date	Opponent	Result
1/7/1995	vs. NY Saints	W 12-8	12/26/1998	vs. NY Saints	L 11-12	11/24/2001	vs. Albany	W 22-16
1/14/1995	vs. Baltimore	W 16-13	1/2/1999	@ Baltimore	L 13-20	12/1/2001	@ Washington Power	L 12-13
1/20/1995	@ Philadelphia	L 17-18	1/22/1999	@ Philadelphia	W 15-12	12/15/2001	vs. Philadelphia	W 15-10
1/28/1995	@ Boston	L 9-11	1/23/1999	vs. Syracuse	W 20-13	12/21/2001	@ Ottawa	W 14-10
2/11/1995	@ Baltimore	L 10-14	1/29/1999	@ Toronto	L 9-16	12/29/2001	vs. Calgary	W 14-13
2/18/1995	vs. Boston	L 8-11	2/6/1999	vs. Toronto	W 11-10	1/5/2002	@ Buffalo	W 22-11
2/25/1995	@ Buffalo	W 13-8	2/26/1999	@ Syracuse	W 17-15	1/12/2002	@ Albany	W 17-14
3/5/1995	vs. Buffalo	W 12-11	3/13/1999	@ NY Saints	W 20-15	1/19/2002	vs. Columbus	W 24-9
3/26/1995	vs. Boston	W 10-8*	3/20/1999	@ Buffalo	W 17-11	1/26/2002	@ Toronto	L 9-14
4/8/1995	@ Philadelphia	L 14-15*\$	3/27/1999	vs. Baltimore	L 11-14	2/1/2002	@ Philadelphia	L 13-21
			4/3/1999	vs. Buffalo	W 15-13	2/9/2002	vs. Montreal	W 13-10
1996 SEASO	IN		4/10/1999	vs. Philadelphia	W 10-9	2/17/2002	@ Montreal	W 21-16
Date	Opponent	Result	4/17/1999	@ Baltimore	W 14-12*	2/23/2002	vs. NY Saints	W 20-9
1/6/1996	vs. NY Saints	W 17-11	4/23/1999	@ Toronto	L 10-13*\$	3/9/2002	vs. Buffalo	W 12-7
1/13/1996	@ NY Saints	L 14-15				3/16/2002	vs. Toronto	W 16-14
1/20/1996	vs. Charlotte	W 15-10	2000 SEASOI			3/22/2002	@ Columbus	W 14-13
1/27/1996	@ Boston	L 9-12	Date	Opponent	Result	3/30/2002	vs. Vancouver Ravens	W 11-10*
2/2/1996	@ Philadelphia	L 14-17	1/8/2000	@ Syracuse	W 16-6	4/6/2002	@ Albany	L 10-14*
2/10/1996	vs. Buffalo	L 9-14	1/15/2000	vs. Pittsburgh CrosseFire		0000 05100	.,	
2/17/1996	vs. Philadelphia	W 18-15	1/29/2000	@ Philadelphia	L 12-15	2003 SEASO		
3/9/1996	vs. Baltimore	W 18-17	2/5/2000	vs. Toronto	W 14-9	Date	Opponent	Result
3/16/1996	@ Buffalo	W 17-14	2/11/2000	@ Toronto	L 10-11	12/28/2002	vs. NJ Storm	L 11-13
3/23/1996	@ Charlotte	W 17-12	2/18/2000	@ Buffalo	L 14-18	1/12/2003	@ Vancouver Ravens	W 18-11
4/6/1996	@ Buffalo	L 10-18*	2/26/2000	vs. Albany	L 15-17	1/18/2003	vs. Vancouver Ravens	L 14-15
			3/10/2000	@ Pittsburgh CrosseFire	W 17-12	1/25/2003	@ NY Saints	W 18-17
1997 SEASO			3/18/2000 3/31/2000	vs. Buffalo @ NY Saints	W 16-13 W 12-10	2/1/2003 2/2/2003	vs. Albany @ Albany	W 12-9 W 14-13
Date	Opponent	Result	4/1/2000				@ Philadelphia	
1/4/1997	@ Buffalo	W 19-17	4/1/2000	vs. Syracuse vs. Philadelphia	W 23-10 W 20-14	2/8/2003 2/15/2003	vs. Columbus	W 12-9 W 12-5
1/11/1997	vs. NY Saints	L 12-14	4/13/2000	@ Buffalo	W 15-11*	2/13/2003	@ Toronto	L 10-11
1/18/1997	@ NY Saints	L 12-13	5/6/2000	@ Toronto	L 13-14*\$	2/28/2003	vs. Ottawa	W 13-7
1/24/1997	vs. Boston	W 21-11	3/0/2000	@ 101011to	Г13-14 ψ	3/7/2003	@ Buffalo	L 10-12
1/25/1997	@ Baltimore	W 18-16	2001 SEASON	Ī		3/14/2003	vs. Toronto	W 13-10
2/9/1997	@ Philadelphia	W 17-12	Date	Opponent	Result	3/21/2003	@ Colorado	W 16-12
2/15/1997 3/1/1997	vs. Buffalo @ Boston	L 15-16	12/30/2000	vs. Philadelphia	L 16-17	3/23/2003	@ Columbus	W 11-10
3/1/1997	vs. Baltimore	L 11-12 W 22-11	1/7/2001	@ Washington Power	L 16-18	3/29/2003	vs. Buffalo	W 18-9
3/22/1997	vs. Philadelphia	L 9-13	1/12/2001	@ NY Saints	W 14-13	4/12/2003	vs. Philadelphia	W 12-10
4/5/1997	@ Philadelphia	W 15-13*	1/20/2001	@ Albany	W 12-11	4/26/2003	vs. Buffalo	W 16-13*
4/12/1997	@ Buffalo	W 15-12*\$	1/27/2001	vs. NY Saints	W 21-12	5/3/2003	vs. Toronto	L 6-8*\$
1/12/177/	e Dunaio	W 13 12 ψ	2/3/2001	@ Philadelphia	L 12-14			
1998 SEASO	IN		2/17/2001	vs. Toronto	W 12-7	2004 SEASO	V	
Date	Opponent	Result	2/24/2001	vs. Columbus	W 18-6	Date	Opponent	Result
1/3/1998	@ Ontario	W 15-14	3/2/2001	@ Ottawa	W 17-11	12/27/2003	vs. Philadelphia	L 7-13
1/10/1998	vs. Syracuse	W 17-12	3/17/2001	vs. Washington Power	W 13-11	1/3/2004	@ Buffalo	L 11-12
1/16/1998	@ NY Saints	W 11-9	3/25/2001	@ Buffalo	W 10-9	1/10/2004	vs. Toronto	W 13-8
1/17/1998	@ Syracuse	L 12-14	3/31/2001	vs. Buffalo	W 19-12	1/17/2004	@ Philadelphia	W 17-11
1/31/1998	vs. Buffalo	W 15-6	4/5/2001	@ Toronto	L 4-11	1/31/2004	vs. Toronto	W 11-10
2/7/1998	vs. Ontario	W 14-9	4/7/2001	vs. Albany	W 14-7	2/6/2004	@ Buffalo	L 9-10
2/20/1998	@ Buffalo	L 15-16	4/20/2001	@ Philadelphia	L 11-12*	2/14/2004	vs. San Jose	W 10-9
2/28/1998	@ Baltimore	W 15-14				2/28/2004	vs. Buffalo	W 13-12
3/14/1998	vs. NY Saints	L 10-16				3/5/2004	@ Anaheim	L 10-13
3/28/1998	@ Philadelphia	L 12-13				3/6/2004	@ Arizona	L 4-14
4/4/1998	vs. Philadelphia	L 19-20				3/12/2004	@ Toronto	L 9-13
4/11/1998	vs. Baltimore	L 13-16				3/13/2004	vs. Colorado	L 12-18
4/19/1998	@ Baltimore	L 14-15*				3/20/2004	vs. Buffalo	W 13-12
						3/27/2004	@ Philadelphia	L 8-12
						4/3/2004	vs. Philadelphia	W 12-8
						4/9/2004	@ Toronto	W 13-11
						4/17/2004	vs. Buffalo	L 9-13*

SCHEDULE KEY

*-Playoffs \$-Championship Game m-mini-game

ALL-TIME RESULTS

2005 SEASOI	v		2008 SEASO	N		2011 SEASON		
Date	Opponent	Result	Date	Opponent	Result	Date	Opponent	Result
1/1/2005	vs. Minnesota	L 11-12	1/11/2008	@ Buffalo	W 12-9	1/8/2011	@ Minnesota	W 11-10
1/15/2005	vs. Arizona	L 8-9	1/12/2008	vs. Buffalo	L 9-14	1/15/2011	vs. Toronto	L 9-12
1/22/2005	@ Anaheim	W 15-11	1/18/2008	@ Philadelphia	L 14-15	1/22/2011	@ Boston	W 11-10
1/28/2005	@ Toronto	W 15-6	1/26/2008	vs. Minnesota	L 17-18	1/29/2011	vs. Boston	L 7-16
1/29/2005	vs. Toronto	W 12-11	2/9/2008	vs. Toronto	W 11-4	2/5/2011	vs. Philadelphia	W 11-6
2/12/2005	vs. Philadelphia	W 16-15	2/16/2008	vs. Calgary	W 15-12	2/12/2011	vs. Minnesota	W 12-10
2/18/2005	@ Philadelphia	W 14-13	2/23/2008	vs. NY Titans	L 11-14	2/18/2011	@ Toronto	L 5-10
2/19/2005	vs. Buffalo	L 7-11	3/1/2008	@ Chicago	W 18-8	2/19/2011	vs. Toronto	L 6-13
2/25/2005	@ Toronto	L 9-15	3/15/2008	@ Edmonton	L 9-10	2/26/2011	vs. Edmonton	W 13-9
3/12/2005	@ Philadelphia	W 13-12	3/22/2008	vs. Chicago	L 11-12	3/5/2011	@ Buffalo	L 8-11
3/19/2005	vs. Buffalo	W 12-11	3/29/2008	vs. Philadelphia	W 20-12	3/26/2011	vs. Philadelphia	W 13-10
3/25/2005	@ Minnesota	L 11-12	4/3/2008	@ Colorado	L 8-11	4/2/2011	@ Boston	W 19-8
3/26/2005	vs. Minnesota	W 20-11	4/5/2008	@ Toronto	W 9-6	4/9/2011	vs. Buffalo	L 8-9
4/1/2005	@ Buffalo	L 9-11	4/12/2008	vs. Buffalo	W 11-6	4/10/2011	@ Philadelphia	W 10-6
4/8/2005	@ San Jose	W 8-7	4/19/2008	@ Minnesota	W 11-8	4/16/2011	@ Washington Stealth	W 18-10
4/15/2005	vs. Colorado	W 13-12	4/26/2008	@ NY Titans	L 11-12	4/23/2011	@ Buffalo	W 15-9
4/23/2005	@ Buffalo	W 19-14*	4/20/2000	W IVI IIIans	L 11-12	5/1/2011	@ Toronto	L 8-10*
4/29/2005	@ Toronto	L 10-12*	2009 SEASO	M		3/1/2011	@ Toronto	L 0 10
4/27/2003	@ Toronto	L 10 12	Date	Opponent	Result	2012 SEASON	I	
2006 SEASOI	V		1/10/2009	vs. Philadelphia	L 13-16	Date	Opponent	Result
Date	Opponent	Result	1/16/2009	@ Buffalo	L 6-23	1/14/2012	@ Philadelphia	W 22-12
1/7/2006	@ Colorado	L 11-12	1/18/2009	@ San Jose	L 6-16	1/21/2012	vs. Buffalo	L 9-12
1/14/2006	vs. Toronto	W 14-9	1/24/2009	vs. NY Titans	L 7-8	1/27/2012	@ Toronto	L 11-13
1/21/2006	@ Minnesota	W 12-6	1/31/2009	vs. Toronto	W 13-11	1/28/2012	@ Colorado	L 11-14
1/28/2006	vs. Buffalo	W 11-10	2/15/2009	@ NY Titans	L 9-15	2/4/2012	vs. Minnesota	W 16-14
1/29/2006	@ Minnesota	W 10-9	2/21/2009	vs. NY Titans	W 15-7	2/12/2012	@ Minnesota	L 6-9
2/10/2006	@ Toronto	L 10-11	2/28/2009	vs. Toronto	W 18-10	2/18/2012	vs. Washington Stealth	W 15-12
2/11/2006	vs. Arizona	W 16-14	3/14/2009	vs. Buffalo	W 15-14	2/24/2012	@ Toronto	L 12-16
2/18/2006	vs. San Jose	L 12-13	3/21/2009	@ Toronto	L 10-16	3/3/2012	@ Philadelphia	W 11-8
3/4/2006	@ Portland	W 18-16	3/28/2009	vs. Boston	W 11-10	3/10/2012	vs. Buffalo	W 13-10
3/10/2006	vs. Philadelphia	W 17-8	4/3/2009	@ Colorado	W 12-8	3/24/2012	vs. Toronto	L 7-13
3/11/2006	@ Philadelphia	L 12-16	4/4/2009	@ Calgary	L 9-12	3/31/2012	vs. Colorado	L 12-16
3/18/2006	vs. Buffalo	L 13-14	4/10/2009	@ Buffalo	L 9-13	4/6/2012	@ Calgary	L 14-15
3/25/2006	@ Buffalo	L 13-18	4/11/2009	@ Boston	L 5-10	4/14/2012	vs. Calgary	W 14-12
4/1/2006	@ Philadelphia	L 7-8	4/18/2009	vs. Philadelphia	W 11-8	4/21/2012	@ Buffalo	L 9-14
4/8/2006	vs. Minnesota	W 10-9	5/1/2009	@ NY Titans	L 10-11*	4/28/2012	vs. Philadelphia	W 9-7
4/15/2006	vs. Toronto	W 10-7				5/4/2012	vs. Philadelphia	W 14-13*
4/22/2006	vs. Toronto	W 16-8*	2010 SEASOI	ı		5/12/2012	@ Toronto	W 17-13*
4/29/2006	@ Buffalo	L 10-15*	Date	Opponent	Result	5/19/2012	vs. Edmonton	W 9-6*\$
			1/9/2010	vs. Buffalo	W 10-5			
2007 SEASON	1		1/16/2010	@ Buffalo	W 13-11	2013 SEASON	1	
Date	Opponent	Result	1/23/2010	@ Toronto	L 3-17	Date	Opponent	Result
12/30/2006	@ Colorado	L 15-20	1/29/2010	@ Orlando	L 8-13	1/5/2013	@ Washington Stealth	L 12-13
1/5/2007	@ San Jose	W 14-11	1/30/2010	vs. Toronto	W 16-8	1/19/2013	vs. Buffalo	L 13-14
1/13/2007	vs. Toronto	W 10-6	2/6/2010	@ Boston	L 8-14	1/26/2013	vs. Toronto	L 7-11
1/19/2007	@ Minnesota	L 10-11	2/13/2010	vs. Boston	W 11-9	2/2/2013	vs. Washington Stealth	W 7-6
1/20/2007	@ Toronto	W 19-15	2/20/2010	@ Philadelphia	W 12-6	2/8/2013	@ Philadelphia	W 20-10
1/27/2007	vs. NY Titans	W 22-18	2/27/2010	vs. Edmonton	L 11-12	2/9/2013	@ Buffalo	W 15-7
2/3/2007	vs. Chicago	W 13-8	3/13/2010	vs. Orlando	L 4-9	2/16/2013	vs. Buffalo	L 6-10
2/17/2007	vs. Portland	W 18-12	3/27/2010	vs. Buffalo	L 7-14	2/23/2013	vs. Philadelphia	L 8-10
2/24/2007	vs. Arizona	W 19-16	4/3/2010	vs. Calgary	L 9-11	3/2/2013	@ Colorado	W 12-11
3/3/2007	@ Philadelphia	W 14-13	4/9/2010	@ Minnesota	W 12-11	3/16/2013	vs. Edmonton	L 9-11
3/17/2007	@ Chicago	W 15-12	4/10/2010	vs. Philadelphia	W 15-12	3/30/2013	vs. Toronto	W 12-8
3/24/2007	@ NY Titans	W 21-15	4/16/2010	@ Toronto	L 7-15	4/6/2013	vs. Philadelphia	W 14-7
3/31/2007	vs. Philadelphia	W 12-10	4/24/2010	@ Washington Stealth	L 9-14	4/7/2013	@ Toronto	L 9-10
4/7/2007	vs. Minnesota	W 19-9				4/13/2013	@ Calgary	W 15-14
4/13/2007	@ Buffalo	W 14-10				4/14/2013	@ Edmonton	L 10-14
4/14/2007	vs. Buffalo	W 14-8				4/20/2013	@ Buffalo	W 10-9
4/20/2007	vs. Toronto	W 10-6*				4/27/2013	vs. Philadelphia	W 10-8*
4/27/2007	vs. Buffalo	W 14-13*				5/4/2013	vs. Minnesota	W 12-10*
5/12/2007	@ Arizona	W 13-11*\$				5/11/2013	@ Washington Stealth	W 11-10*\$

ALL-TIME RESULTS

2014 SEASON	ı		2015 SEASO	N .		2016 SEASOI	V	
Date	Opponent	Result	Date	Opponent	Result	Date	Opponent	Result
12/28/2013	vs. Minnesota	W 8-6	1/3/2015	vs. Toronto	L 12-13	1/9/2016	vs. Colorado	L 14-16
1/11/2014	vs. Philadelphia	W 13-9	1/10/2015	@ NE Black Wolves	L 7-17	1/14/2016	@ Toronto	W 12-7
1/18/2014	vs. Toronto	W 12-8	1/24/2015	vs. Toronto	W 8-6	1/16/2016	vs. Toronto	W 12-5
1/25/2014	@ Buffalo	L 10-11	1/31/2015	vs. Buffalo	W 17-11	1/30/2016	vs. Georgia	L 9-13
2/1/2014	@ Edmonton	L 7-8	2/6/2015	@ Minnesota	L 6-7	2/13/2016	vs. Vancouver Stealth	W 16-15
2/8/2014	vs. Buffalo	W 9-6	2/14/2015	@ Buffalo	W 15-10	2/19/2016	@ Saskatchewan	L 8-11
2/15/2014	@ Toronto	W 17-9	2/15/2015	@ NE Black Wolves	W 15-10	2/27/2016	@ Toronto	L 6-17
2/22/2014	@ Calgary	L 10-11	2/21/2015	vs. Buffalo	W 13-12	3/5/2016	@ Calgary	W 9-8
3/1/2014	@ Colorado	W 11-9	2/28/2015	vs. Calgary	W 12-11	3/11/2016	@ Buffalo	L 10-13
3/8/2014	vs. Philadelphia	W 13-8	3/14/2015	@ Calgary	W 13-7	3/12/2016	vs. NE Black Wolves	W 17-13
3/15/2014	@ Toronto	W 17-12	3/28/2015	vs. Edmonton	L 3-16	3/18/2016	@ Georgia	W 11-4
3/16/2014	@ Philadelphia	W 11-7	4/3/2015	@ Toronto	W 11-7	3/25/2016	@ NE Black Wolves	L 13-16
3/29/2014	vs. Edmonton	L 11-15	4/4/2015	vs. Minnesota	W 10-2	3/26/2016	vs. NE Black Wolves	L 8-10
4/4/2014	@ Minnesota	W 15-14	4/11/2015	vs. Colorado	W 14-5	4/9/2016	@ Buffalo	L 12-14
4/5/2014	vs. Minnesota	W 12-9	4/17/2015	@ Colorado	L 10-11	4/16/2016	vs. Georgia	L 11-17
4/12/2014	vs. Vancouver Stealth	W 10-7	4/18/2015	@ Vancouver Stealth	W 13-9	4/23/2016	vs. Buffalo	L 13-15
4/19/2014	vs. Buffalo	W 8-4	4/25/2015	vs. NE Black Wolves	W 14-6	4/30/2016	vs. Saskatchewan	L 9-13
4/26/2014	@ Buffalo	W 16-14	5/2/2015	@ Minnesota	L 12-13	5/1/2016	@ NE Black Wolves	W 10-8
5/10/2014	@ Buffalo	L 8-12*	5/8/2015	vs. Buffalo	W 14-11*			
5/17/2014	vs. Buffalo	W 13-8*	5/16/2015	vs. Toronto	W 10-9*			
5/17/2014	vs. Buffalo	W 2-1*m	5/23/2015	@ Toronto	L 8-11*			
5/24/2014	@ Calgary	L 7-10*\$	5/23/2015	@ Toronto	L 2-8*m			
5/31/2014	vs. Calgary	W 16-10*\$						
5/31/2014	vs. Calgary	W 3-2*\$m						



SASKATCHEWAN RUSH


TEAM INFORMATION



BRUCE URBANOwner/Governor



DEREK KEENANGM/Head Coach



BRANDON URBANMedia Relations

Owner & Governor:	
Alternate Governor:	
General Manager/Head Coach:	Derek Keenan
Assistant Coaches:	Jeff McComb, Jimmy Quinlan
Athletic Trainer:	Neal Demmans
Media Relations:	Brandon Urban
Phone:	
E-Mail:	brandon@saskrush.com
Broadcast Partners:	TSN, TSN GO

TEAM INFORMATION

Home Arena/Seating Capacity	SaskTel Centre/15,195
NLL Team Established	2006 (as Edmonton Rush)
Colors	Black, Green, White



2017 SCHEDULE

Date	Time	Away	Home
7-Jan	7:05 PM	Saskatchewan	Georgia
14-Jan	7:00 PM	Saskatchewan	Toronto
21-Jan	8:30 PM	Rochester	Saskatchewan
27-Jan	8:30 PM	Vancouver	Saskatchewan
4-Feb	9:00 PM	Saskatchewan	Calgary
11-Feb	7:30 PM	Saskatchewan	Rochester
18-Feb	8:30 PM	Colorado	Saskatchewan
25-Feb	8:30 PM	Calgary	Saskatchewan
4-Mar	11:00 PM	Saskatchewan	Vancouver
11-Mar	8:30 PM	Colorado	Saskatchewan
24-Mar	9:30 PM	Calgary	Saskatchewan
25-Mar	9:00 PM	Saskatchewan	Colorado
1-Apr	7:30 PM	Saskatchewan	Buffalo
8-Apr	9:30 PM	Vancouver	Saskatchewan
15-Apr	9:30 PM	New England	Saskatchewan
22-Apr	9:30 PM	Toronto	Saskatchewan
28-Apr	9:30 PM	Saskatchewan	Colorado
29-Apr	9:00 PM	Saskatchewan	Calgary

2016 Results

Regular Season Record: 13-5 • Playoffs: 4-0

Regu	Regular Season Record. 13-3 • Flayoffs. 4-0				
Date	Away	Home			
2-Jan	Calgary 8	Saskatchewan 10			
15-Jan	Saskatchewan 11	Vancouver 13			
29-Jan	Saskatchewan 12	Colorado 10			
5-Feb	Saskatchewan 19	Calgary 12			
11-Feb	Colorado 9	Saskatchewan 7			
19-Feb	Saskatchewan 11	Rochester 8			
26-Feb	Saskatchewan 18	Buffalo 19			
28-Feb	Calgary 11	Saskatchewan 12			
12-Mar	Saskatchewan 14	Georgia 8			
19-Mar	Vancouver 16	Saskatchewan 24			
25-Mar	Toronto 9	Saskatchewan 11			
26-Mar	Saskatchewan 13	Toronto 8			
2-Apr	Saskatchewan 11	Calgary 9			
8-Apr	New England 14	Saskatchewan 13			
15-Apr	Colorado 5	Saskatchewan 11			
16-Apr	Saskatchewan 11	Colorado 8			
23-Apr	Vancouver 14	Saskatchewan 12			
30-Apr	Rochester 9	Saskatchewan 13			
14-May	Calgary 10	Saskatchewan 16			
21-May	Saskatchewan 12	Calgary 9			
28-May	Buffalo 9	Saskatchewan 11			
4-Jun	Saskatchewan 11	Buffalo 10			

Playoffs in Italics

SASKATCHEWAN RUSH

2016 REGULAR SEASON STATISTICS																			
#	PLAYER	POS	GP	G	A	PTS	PIM	PPG	PPA	SHG	SHA	GWG	LB	TO	FT	S	SPCT	SOG	FO
42	Matthews, Mark	F	18	40	69	109	23	8	23	3	2	3	76	88	10	273	.147	189	0-0
17	Church, Robert	F	18	35	51	86	7	17	20	1	1	3	98	32	2	213	.164	155	0-0
88	Greer, Zack	F	16	42	28	70	16	7	7	2	1	4	76	53	6	208	.202	135	0-0
90	McIntosh, Ben	F	18	36	26	62	9	9	9	0	3	0	89	48	7	175	.206	142	0-0
9	Knight, Curtis	F	15	22	20	42	4	3	3	0	3	2	51	22	1	106	.208	90	0-0
23	Davis, Jarrett	F	17	8	20	28	16	1	1	1	0	0	54	36	8	60	.133	42	0-0
10	Loewen, Riley	F	12	3	21	24	2	1	3	1	0	0	35	14	3	56	.054	44	0-0
41	Taylor, Dan	F	8	5	18	23	0	0	4	0	0	1	22	25	2	35	.143	20	0-0
16	Corbeil, Chris	D	18	7	13	20	4	0	1	3	0	0	121	31	27	33	.212	26	0-0
74	Thompson, Jeremy	T	18	7	13	20	6	0	0	0	0	0	174	32	12	42	.167	34	279-490
24	Dilks, Ryan	D	18	5	13	18	13	0	1	1	3	0	77	8	51	17	.294	17	0-0
13	Cornwall, Jeff	D	17	6	8	14	2	1	0	1	1	0	81	9	16	27	.222	23	0-0
72	Sorichetti, Adrian	T	17	5	6	11	11	0	0	0	0	0	81	9	20	27	.185	24	0-1
2	Mydske, Brett	D	18	2	9	11	12	0	0	0	1	0	70	7	32	11	.182	9	0-0
33	LaFontaine, John	T	13	2	6	8	0	1	0	1	0	0	34	9	9	8	.250	6	0-0
79	Bilic, Nik	D	14	4	3	7	52	0	0	0	0	0	58	14	14	15	.267	11	0-0
4	Rubisch, Kyle	D	18	3	4	7	22	0	0	0	2	0	133	14	36	4	.750	4	2-3
	X Dinsdale, Matthe	w F	2	1	4	5	2	0	1	0	1	0	8	4	0	14	.071	12	0-0
77	Bold, Aaron	G	18	0	5	5	2	0	0	0	0	0	21	0	0	0	.000	0	0-0
6	Lintz, John	D	13	0	2	2	22	0	0	0	0	0	31	3	5	2	.000	1	0-0
30	Carlson, Tyler	G	4	0	0	0	0	0	0	0	0	0	3	0	0	0	.000	0	0-0
	TOTALS:	-	18	233	339	572	257	48	73	14	18	13	1393	458	261	1326	.176	984	281-494
GO	ALTENDER																		

#	Name	GP MIN	W	L	GA	GAA	SV	SV%	
77	Bold, Aaron	18 1042:14	12	5	179	10.30	570	.761	
30	Carlson, Tyler	18 46:33	1	0	10	12.89	24	.706	
	TOTALS:	18 -	13	5	190	10.56	594	.758	



SASKATCHEWAN RUSH

2016 PLAYOFF STATISTICS																			
#	PLAYER	POS	GP	G	A	PTS	PIM	PPG	PPA	SHG	SHA	GWG	LB	TO	FT	S	SPCT	SOG	FO
42	Matthews, Mark	F	4	8	14	22	2	3	3	0	0	1	16	24	0	47	.170	33	0-0
17	Church, Robert	F	4	8	12	20	2	1	3	0	0	0	15	9	1	41	.195	29	0-0
88	Greer, Zack	F	4	8	5	13	0	0	3	1	0	0	14	14	0	43	.186	28	0-0
90	McIntosh, Ben	F	4	10	2	12	2	3	0	0	0	1	13	6	1	41	.244	32	0-0
9	Knight, Curtis	F	4	2	6	8	2	0	0	0	0	0	12	11	1	39	.051	28	0-0
23	Davis, Jarrett	F	4	2	6	8	4	0	0	0	0	0	11	6	3	24	.083	21	0-0
41	Taylor, Dan	F	4	0	7	7	2	0	1	0	0	0	12	4	0	15	.000	10	0-0
16	Corbeil, Chris	D	4	2	4	6	2	0	0	0	1	0	29	2	8	6	.333	6	0-0
13	Cornwall, Jeff	D	4	3	1	4	0	0	0	0	0	1	18	5	4	6	.500	5	0-0
72	Sorichetti, Adrian	T	4	2	2	4	5	0	0	0	0	0	18	3	5	5	.400	5	0-0
79	Bilic, Nik	D	4	2	2	4	4	0	0	0	0	1	21	2	5	4	.500	4	0-0
2	Mydske, Brett	D	4	1	1	2	0	0	0	0	0	0	14	0	3	2	.500	2	0-0
33	LaFontaine, John	T	4	1	1	2	2	0	0	0	0	0	13	2	3	2	.500	1	0-0
74	Thompson, Jeremy	T	4	1	1	2	4	0	0	0	0	0	37	8	2	7	.143	2	57-106
4	Rubisch, Kyle	D	4	0	2	2	0	0	0	0	0	0	30	1	7	1	.000	1	0-0
24	Dilks, Ryan	D	4	0	2	2	0	0	0	0	1	0	21	2	11	0	.000	0	0-0
77	Bold, Aaron	G	4	0	2	2	0	0	0	0	0	0	10	0	0	1	.000	0	0-0
6	Lintz, John	D	0	0	0	0	0	0	0	0	0	0	0	0	0	0	.000	0	0-0
10	Loewen, Riley	F	0	0	0	0	0	0	0	0	0	0	0	0	0	0	.000	0	0-0
30	Carlson, Tyler	G	0	0	0	0	0	0	0	0	0	0	0	0	0	0	.000	0	0-0
	TOTALS:	-	4	50	70	120	33	7	10	1	2	4	304	99	54	284	.176	207	57-106
GO	ALTENDER																		

SV%

.000

SV



GP MIN

4 0:00

 $\mathbf{G}\mathbf{A}$

GAA

.00

Name

Carlson, Tyler

30

REGULAR SEASON CAREER RECORDS

GAMES PLAYED		ASSISTS		LOOSE BALLS	LOOSE BALLS		ERS	GOALTENDER SAVES		
Name	No.	Name	No.	Name	No.	Name	No.	Name	No.	
Jim Quinlan	127	Mark Matthews	209	Kyle Rubisch	686	Kyle Rubisch	220	Aaron Bold	2703	
Brett Mydske	117	Ryan Ward	168	Jeremy Thompson	651	Ryan Dilks	133	Matt Disher	1194	
Zack Greer	88	Robert Church	137	Jim Quinlan	544	Brett Mydske	128	Curtis Palidwor	834	
John Lintz	87	Zack Greer	133	Chris Corbeil	512	Chris Corbeil	119	Pat Campbell	610	
Aaron Bold	86	Corey Small	129	Ian Hawksbee	447	Jeff Cornwall	89	Chris Levis	386	
Kyle Rubisch	86	Jim Quinlan	119	Brett Mydske	403	John Lintz	82	Steve Dietrich	198	
Ryan Dilks	85	Jarett Davis	115	Brodie Merrill	377	Jeremy Thompson	75	Brandon Atherton	160	
John LaFontaine	83	Cory Conway	103	Ryan Dilks	322	Nik Bilic,	61	Dwight Maetche	138	
Chris Corbeil	80	Andy Secore	87	Zack Greer	322	John LaFontaine	53	Brodie Macdonald	113	
Jeff Cornwall	80	Curtis Knight	84	Jeff Cornwall	312	Jarrett Davis	43			
								GOALTENDER MIN	UTES	
GOALS		POINTS		FACEOFF WINS		PENALTY MINUTE	S	Name	No.	
Name	No.	Name	No.	Name	No.	Name	No.	Aaron Bold	4879	
Zack Greer	184	Mark Matthews	371	Jeremy Thompson	924	Brett Mydske	144	Matt Disher	1902	
Mark Matthews	162	Zack Greer	317	Pat Jones	216	Jim Quinlan	143	Curtis Palidwor	1401	
Jim Quinlan	100	Ryan Ward	264	Mac Allen	168	Chris McElroy	129	Pat Campbell	928	
Ryan Ward	96	Robert Church	230	Rob Williams	153	Nik Bilic	127	Chris Levis	596	
Robert Church	93	Jim Quinlan	219	Jarrett Toll	148	Kyle Rubisch	126	Steve Dietrich	295	
Corey Small	88	Corey Small	217	Brad Dairon	113	Scott Evans	106	Brandon Atherton	264	
Curtis Knight	76	Jarett Davis	168	Shayne Bennett	71	Jeremy Thompson	102	Dwight Maetche	239	
Ben McIntosh	73	Curtis Knight	160	Scott Stewart	70	John Lintz	91	Brodie Macdonald	209	
Andy Secore	57	Ben McIntosh	148	Scott Self	68	Ian Hawksbee	79	Matt King	141	
Iarett Davis	53	Andy Secore	144	Mike Accursi	48	Buck Stobart	70			

PLAYOFF	CAREER R	<i>ECORDS</i>
---------	----------	---------------

GAMES PLAYED		ASSISTS		LOOSE BALLS		FORCED TURNOVE	RS	GOALTENDER S	AVES
Name	No.	Name	No.	Name	No.	Name	No.	Name	No.
Brett Mydske	18	Mark Matthews	35	Jeremy Thompson	102	Kyle Rubisch	29	Aaron Bold	510
Aaron Bold	16	Ryan Ward	26	Kyle Rubisch	97	Ryan Dilks	27	Matt Disher	104
Kyle Rubisch	16	Robert Church	21	Chris Corbeil	84	Brett Mydske	16		
Chris Corbeil	16	Zack Greer	20	Ryan Dilks	60	Chris Corbeil	16	GOALTENDER N	IINUTES
John LaFontaine	16	Jarrett Davis	16	Jeff Cornwall	52	Jeff Cornwall	13	Name	No.
Jeff Cornwall	16	Curtis Knight	12	Zack Greer	47	Jeremy Thompson	10	Aaron Bold	859
Ryan Dilks	16	Shawn Williams	11	Brett Mydske	43	John LaFontaine	10	Matt Disher	120
Zack Greer	16	Matthew Dinsdale	11	Nik Bilic	38	Nik Bilic	9		
Jarrett Davis	13	Ben McIntosh	10	John LaFontaine	38	John Lintz	9		
Jeremy Thompson	13	Corey Small	10	John Lintz	36	Jarrett Davis	6		
Mark Matthews	13	Aaron Bold	10	Jarett Toll	36				
						PENALTY MINUTES	5		
GOALS		POINTS		FACEOFF WINS		Name	No.		
Name	No.	Name	No.	Name	No.	Jeremy Thompson	13		
Mark Matthews	29	Mark Matthews	64	Jeremy Thompson	152	Jeff Cornwall	12		
Zack Greer	27	Zack Greer	47	Jarrett Toll	40	Zack Greer	10		
Robert Church	18	Robert Church	39	Pat Jones	22	Mark Matthews	10		
Ben McIntosh	15	Ryan Ward	39			Kyle Rubisch	8		
Corey Small	14	Ben McIntosh	25			Ian Crashley	8		
Ryan Ward	13	Corey Small	24			Derek Suddons	8		
Jeff Cornwall	6	Jarett Davis	22			Jarrett Davis	8		
Riley Loewen	6	Curtis Knight	18			Brett Mydske	8		
Jarrett Davis	6	Chris Corbeil	14			Tom N. Johnson	7		
Curtis Knight	6	Aaron Wilson	14						

 $^{^{\}star}$ - Stats prior to 2016 season recorded before franchise relocated to Saskatchewan.

SINGLE-SEASON RECORDS											
GOALS	G	SEASON	POINTS	PTS	SEASON	PENALTY MINUTES	PIM	SEASON	FORCED TURNOVERS	FT	SEASON
Mark Matthews	53	2015	Mark Matthews	115	2015	Jamie Floris	67	2009	Kyle Rubisch	61	2014
Zack Greer	44	2015	Mark Matthews	109	2016	Trent Smalley	64	2006	Ryan Dilks	51	2016
Zack Greer	42	2016	Robert Church	92	2015	Scott Evans	54	2011	Kyle Rubisch	44	2013
Mark Matthews	40	2016	Ben McIntosh	86	2015	Scott Evans	52	2012	Kyle Rubisch	43	2012
Mark Matthews	38	2013	Robert Church	86	2016	Nik Bilic	52	2016	Kyle Rubisch	36	2015
Chris Gill	37	2007	Zack Greer	80	2015	Ian Crashley	50	2010	Kyle Rubisch	36	2016
Robert Church	37	2015	Mark Matthews	78	2014	Ian Hawksbee	47	2008	Ryan Dilks	33	2015
Ben McIntosh	37	2015	Ryan Ward	75	2013	Nik Bilic	46	2014	Chris Corbeil	32	2015
Ben McIntosh	36	2015	Ryan Ward	74	2010	Buck Stobart	44	2008	Brett Mydske	32	2016
Curtis Knight	35	2014	Curtis Knight	72	2014	Ryan McNish	44	2009	Brodie Merrill	30	2011
Robert Church	35	2016				,					
			LOOSE BALLS	LB	SEASON	FACEOFFS WON	FOW	SEASON	SAVES	SVS	SEASON
ASSISTS	A	SEASON	Brodie Merrill	190	2010	Jeremy Thompson	279	2016	Aaron Bold	571	2012
Mark Matthews	69	2016	Brodie Merrill	187	2011	Jeremy Thompson	246	2015	Aaron Bold	570	2016
Mark Matthews	62	2015	Jeremy Thompson	181	2015	Jeremy Thompson	235	2014	Aaron Bold	565	2015
Robert Church	55	2015	Jeremy Thompson	174	2016	Jeremy Thompson	164	2013	Aaron Bold	558	2014
Ryan Ward	54	2013	Jeremy Thompson	165	2014	Pat Jones	132	2010	Matt Disher	541	2011
Shawn Williams	52	2012	Kyle Rubisch	156	2014	Jarrett Toll	129	2012	Matt Disher	527	2010
Cory Conway	51	2014	Kyle Rubisch	151	2012	Mac Allen	115	2007	Curtis Palidwor	465	2007
Robert Church	51	2016	Ian Hawksbee	150	2009	Brad Dairon	113	2006	Pat Campbell	456	2006
Ben McIntosh	49	2015	Chris McKay	142	2009	Pat Jones	84	2011	Aaron Bold	439	2013
Mark Matthews Ryan Ward	47 43	2014 2010	Chris Corbeil	137	2014	Shayne Bennett	71	2009	Chris Levis	386	2009

ALL-TIME RECORDS VS. OPPONENTS																			
			RI	EGULAR S	EASC	ON							PLAYOR	FFS					
]	ROAI			ном		O	VER A	LL	j	ROAI	O		ЮН	E	70	ERA	LL	
	GP	W	L	GP	W	L	GP	W	L	GP	W	L	GP	W	L	GP	\mathbf{W}	L	
Buffalo	2	1	1	5	3	2	7	4	3	1	1	0	1	1	0	2	2	0	
Calgary	18	8	10	22	6	16	40	14	26	6	4	2	4	3	1	10	7	3	
Colorado	18	9	9	15	8	7	29	14	15										
Georgia	7	4	3	7	4	3	14	8	6										
(as Georgia)	-	-	-	1	1	0	1	1	0										
(as Minnesota)	7	4	3	6	3	3	13	7	6	1	1	0	-	-	-	1	1	0	
NE Black Wolves	3	1	2	4	3	1	7	4	3										
(as NE Black Wolves)	1	0	1	1	1	0	2	1	1										
(as Philadelphia)	2	1	1	3	2	1	5	3	2										
Rochester	6	5	1	4	4	0	10	9	1	1	0	1	-	-	-	1	0	1	
Toronto	10	4	6	11	6	5	21	10	11	1	1	0	1	1	0	2	2	0	
Vancouver	15	7	8	15	9	6	30	16	14	2	0	2	-	-	-	2	0	2	
(as Van. Stealth)	4	3	1	5	4	1	9	7	2										
(as Was.Stealth)	5	4	1	6	4	2	11	8	3	2	0	2	-	-	-	2	0	2	
(as San Jose)	6	0	6	4	1	3	10	1	9										
Arizona	2	0	2	2	1	1	4	1	3										
Boston	1	0	1	1	0	1	2	0	2										
Chicago	2	1	1	-	-	-	2	1	1										
Orlando	1	0	1	-	-	-	1	0	1										
(as NY Titans)	1	0	1	-	-	-	1	0	1										
Portland	6	1	5	5	3	2	11	4	7										

 $^{^{\}star}$ - Stats prior to 2016 season recorded before franchise relocated to Saskatchewan.

ALL-TIME DRAFT HISTORY

	RY DRAFT		2011 DISI	PERSAL DRAFT (BOS)		2007 EN1	RY DRAFT	
Rd (overall)	Player Chosen	From	Rd (overall)	Player Chosen		Rd (overall)	Player Chosen	From
1(1)	Ryan Keenan	Quinnipiac University	1(2)	Kyle Rubisch		2 (15)	Steve Hutchins	Whitby, ON
1(3)	Mike Messenger	Limestone College	2(11)	Ryan Dilks		3 (34)	John Lintz	Coquitlam, BC
2(14)	Matthew Hossack	RIT	3	Pass		4 (45)	Steve Conrad	Clarington, ON
3(30)	Mason Pynn	Drexel University				4 (48)	Dan Hartzell	St. Andrews College
4(40)	Mike Kaminski	Saskatchewan SWAT	2010 EN1	RY DRAFT		5 (62)	Calvin Craig	Coquitlam, BC
5(48)	Spencer Bromley	McGill University	Rd (overall)	Player Chosen	From	6 (76)	Jordan Coffey	Brampton, ON
6(57)	Rylee McKinnon	Whitby Jr. A	3 (28)	John LaFontaine	Whitby, ON			
			3 (29)	Alexander Kedoh Hill	Six Nations, ON	2007 DIS	PERSAL DRAFT	
2015 ENT	RY DRAFT		4 (38)	Cameron Holding	Florida Southern	Rd (overall)	Player Chosen	
Rd (overall)	Player Chosen	From	5 (48)	Jarrett Toll	New Westminster, BC	2 (20)	Chris Seller	
2 (12)	Dan Taylor	Lehigh University	6 (58)	Eric Lewthwaite	New Westminster, BC	3 (29)	Chris McKay	
2 (18)	Doug Buchan	Burlington Chiefs						
3 (30)	Justin Goodwin	Lake Erie College	2010 DIS	PERSAL DRAFT		2006 EN1	TRY DRAFT	
3 (31)	Luke Gillespie	New Westminster Jr. A	Rd (overall)	Player Chosen		Rd (overall)	Player Chosen	From
4 (40)	Jimmy McBride	Mars Hill University	1(7)	Bill Greer		3 (28)	Kurtis Wagar	St. Catharines, ON
5 (47)	Reagan Harding	Lake Erie College	2 (17)	Matt Alrich		4 (46)	Corv Melville	Burnaby, BC
			3 (27)	Pass		5 (54)	Kris Hartzell	St. Andrew's College
2014 ENT	RY DRAFT							
Rd (overall)	Player Chosen	From	2009 EN	TRY DRAFT		2005 EN1	TRY DRAFT	
1(1)	Ben McIntosh	Drexel University	Rd (overall)	Player Chosen	From	Rd (overall)	Player Chosen	From
2 (13)	Adam Shute	New England College	1 (9)	Corey Small	University of Albany	2 (14)	Mike McLellan	Mercyhurst College
2 (19)	Tyler Melnyk	Marquette University	1 (12)	Scott Tinning	Brampton, ONT	3 (24)	Greg Whitenect	Edmonton, AB
4 (35)	Matt MacGrotty	Bryant University	2 (14)	Dane Stevens	Brampton, ONT	3 (30)	Shane Pederson	Victoria, BC
5 (44)	Chad Mitchell	Bellarmine University	3 (25)	Brett Mydske	New Westminster, B.C.	4 (35)	Brad Rennie	Elmira College
6 (47)	Mitch McAvoy	Mercyhurst University	5 (42)	Geoff McNulty	St. Catharines, ONT	5 (46)	Jon Maresse	Edmonton, AB
6 (53)	Mike De Girolamo	Edmonton Outlaws	5 (48)	Shane Lopatynski	Edmonton, AB	6 (57)	Kyle Dupont	Peterborough, ON
			6 (52)	Craig Zeeh	Kitchener, ONT	6 (60)	Aaron Davis	Coquitlam, BC
	RY DRAFT							•
Rd (overall)	Player Chosen	From	2009 DIS	PERSAL DRAFT		2005 EXF	PANSION DRAFT	
1 (5)	Robert Church	Drexel	Rd (overall)	Player Chosen		Selection	Player Chosen	From
2 (11)	Riley Loewen	Limestone	1(1)	Brodie Merrill		2	Rob Blasdell	San Jose
2 (13)	Adrian Sorichetti	Hofstra	2 (12)	Matt Disher		4	Kevin Howard	Calgary
4 (30)	Reid Mydske	New Westminster, BC	3 (23)	Pat Jones		6	Sandy Chapman	Toronto
6 (51)	Ben Snider	Delta, BC				8	Pat Campbell	Rochester
			2008 EN	TRY DRAFT		10	Brad Dairon	San Jose
	RY DRAFT		Rd (overall)	Player Chosen	From	12	Randy Daly	Colorado
Rd (overall)	Player Chosen	From	1(4)	Jamie Floris	Bellarmine University	14	Scott Campbell	Minnesota
1(1)	Mark Matthews	Denver University	1(10)	Ryan Campbell	Dowling College	16	Cory Bomberry	Arizona
1 (8)	Curtis Knight	Whitby, ON	3 (27)	Kelly Kilpatrick	Coquitlam, BC	18	Jeff Spano	Philadelphia
2 (15)	Michael Cudmore	University of Hartford	5 (51)	Myles Kenny	Victoria, BC			
3 (28)	Michael Burke	Brampton, ON	6 (64)	Adam Foss	New Westminster, BC		PERSAL DRAFT	
4 (33)	Simon Giourmetakis	Canisius College				Rd (overall)	Player Chosen	
4 (35)	Mitchell Bannister	Okotokes, AB	2008 DIS	PERSAL DRAFT (CHI)		1(1)	Rory Glaves	
6 (55)	Kyle Goodchild	University of Hartford	Rd (overall)	Player Chosen		2 (12)	Damien Davis	
			1(2)	Scott Self				
2011 ENTI			2 (14)	Callum Crawford				
Rd (overall)	Player Chosen	From	3 (23)	Darryl Gibson				
3 (20)	Jesse Fehr	Duke University						
				PERSAL DRAFT (AZ)				
			Rd (overall)	Player Chosen				
			1(2)	Andy Secore				
			2 (15)	Chris Seller				

COACHING HISTORY

		Re	gular S	eason	I	Playoff	s			Re	gular S	eason]	Playoffs	
Season	Coach	Won	Lost	Pct.	Won	Lost	Pct.	Season	Coach	Won	Lost	Pct.	Won	Lost	Pct.
2006	Day, Paul	1	15	.063	-	-	-	2015	McComb & Qui	nlan 0	2	.000	-	-	-
2007	Day, Paul	6	10	.375	-	-	-		Total	0	2	.000	0	0	.000
2008	Day, Paul	0	5	.000	-	-	-		Grand Total	88	94	.484	12	6	.667
	Total	7	30	.189	0	0	.000		Grand Iotal	00	94	.404	12	O	.007
	Hamley, Bob	4	7	.364	-	-	-								
2009	Hamley, Bob	5	11	.313	-	-	-								
	Total	9	18	.333	0	0	.000								
2010	Keenan, Derek	10	6	.625	1	1	.500								
2011	Keenan, Derek	5	11	.313	-	-	-								
2012	Keenan, Derek	6	10	.375	2	1	.667								
2013	Keenan, Derek	9	7	.563	0	1	.000								
2014	Keenan, Derek	16	2	.889	1	2	.333								
2015	Keenan, Derek	13	3	.813	4	1	.800								
2016	Keenan, Derek	13	5	.722	4	0	1.000								
	Total	72	44	.621	12	6	.667								

ALL-TIME RESULTS

2006 SEASOI			2009 SEASO			2012 SEASON		
Date	Opponent	Result	Date	Opponent	Result	Date	Opponent	Result
1/6/2006	vs. San Jose	L 9-10	1/10/2009	@ Calgary	L 9-10	1/20/2012	vs. Colorado	L 12-13
1/13/2006	@ Calgary	L 9-11	1/16/2009	vs. Portland	W 11-10	1/28/2012	@ Washington Stealth	W 16-5
1/21/2006	vs. Calgary	L 9-12	1/23/2009	@ Portland	L 10-15	2/4/2012	@ Colorado	L 7-11
1/27/2006	@ Toronto	L 8-14	1/24/2009	@ Colorado	W 11-9	2/10/2012	@ Minnesota	L 9-10
2/3/2006	vs. Minnesota	L 6-7	1/29/2009	vs. Buffalo	L 8-13	2/18/2012	@ Calgary	L 8-12
2/11/2006	vs. Toronto	L 11-13	1/31/2009	@ San Jose	L 6-16	2/24/2012	vs. Philadelphia	W 12-10
2/17/2006	@ Calgary	W 12-11	2/7/2009	@ Toronto	L 9-16	3/9/2012	vs. Calgary	L 10-13
3/3/2006	@ Colorado	L 10-15	2/22/2009	vs. Colorado	W 10-9	3/10/2012	@ Calgary	L 9-16
3/4/2006	vs. Arizona	L 11-15	2/27/2009	vs. Philadelphia	L 9-14	3/17/2012	@ Philadelphia	L 15-16
3/10/2006	@ Arizona	L 9-13	3/13/2009	vs. Calgary	L 10-22	3/24/2012	vs. Washington Stealth	W 10-9
3/11/2006	@ San Jose	L 11-12	3/21/2009	@ San Jose	L 10-11	3/31/2012	vs. Minnesota	W 9-8
3/17/2006	vs. Calgary	L 9-16	3/28/2009	vs. Toronto	W 16-12	4/7/2012	@ Toronto	L 8-12
3/25/2006	vs. Colorado	L 7-13	4/3/2009	vs. Portland	W 11-10	4/14/2012	vs. Buffalo	W 11-8
3/31/2006	vs. Portland	L 11-15	4/4/2009	@ Minnesota	L 7-9	4/20/2012	@ Colorado	W 14-11
4/2/2006	@ Portland	L 10-14	4/11/2009	vs. Calgary	L 13-14	4/21/2012	vs. Calgary	L 6-9
4/14/2006	@ Portland	L 7-11	4/17/2009	@ Colorado	L 9-10	4/28/2012	vs. Toronto	L 11-12
						5/5/2012	@ Calgary	W 19-11*
2007 SEASON	V		2010 SEASOI	v		5/12/2012	@ Minnesota	W 15-3*
Date	Opponent	Result	Date	Opponent	Result	5/19/2012	@ Rochester	L 6-9*\$
1/6/2007	vs. Philadelphia	W 13-12	1/15/2010	@ Washington Stealth	L 7-15			
1/13/2007	vs. Calgary	L 12-13	1/16/2010	@ Colorado	W 14-13	2013 SEASON	1	
1/19/2007	vs. Calgary vs. Colorado	L 9-16	1/23/2010	vs. Buffalo	W 11-7	Date	Opponent	Result
2/3/2007	@ Colorado	L 7-16	1/30/2010	vs. Calgary	W 14-11	1/13/2013	vs. Toronto	L 9-10
				@ Calgary				
2/10/2007	vs. Arizona	W 11-9	2/5/2010		L 8-13	1/20/2013	@ Washington Stealth vs. Washington Stealth	W 18-10
2/18/2007	@ Arizona	L 11-12	2/12/2010	@ Toronto	L 7-16	1/25/2013	U	L 10-12
2/23/2007	vs. Portland	W 9-8	2/21/2010	vs. Toronto	W 14-13	2/2/2013	vs. Calgary	L 15-18
3/2/2007	vs. San Jose	L 9-11	2/27/2010	@ Rochester	W 12-11	2/9/2013	@ Calgary	L 8-9
3/16/2007	vs. Toronto	W 12-9	3/13/2010	@ Colorado	W 13-9	2/15/2013	vs. Washington Stealth	W 15-10
3/25/2007	@ San Jose	L 7-14	3/20/2010	vs. Boston	L 5-12	2/16/2013	@ Colorado	W 14-7
3/31/2007	@ NY Titans	L 10-11	3/27/2010	vs. Minnesota	W 16-14	2/22/2013	vs. Minnesota	L 8-13
4/1/2007	@ Chicago	W 8-6	4/2/2010	vs. Washington Stealth	W 14-13	2/24/2013	@ Minnesota	W 14-9
4/6/2007	@ Calgary	W 13-12	4/3/2010	@ Minnesota	W 13-12	3/2/2013	@ Calgary	W 18-13
4/7/2007	@ San Jose	L 8-9	4/9/2010	vs. Colorado	L 10-14	3/16/2013	@ Rochester	W 11-9
4/13/2007	@ Portland	L 10-14	4/16/2010	vs. Calgary	L 14-15	3/23/2013	@ Buffalo	W 14-7
4/14/2007	vs. Calgary	L 11-17	4/17/2010	@ Washington Stealth	W 14-13	3/24/2013	@ Toronto	W 17-12
			5/1/2010	@ Calgary	W 11-7*	4/6/2013	vs. Colorado	L 7-9
2008 SEASOI	V		5/8/2010	@ Washington Stealth	L 11-12*	4/14/2013	vs. Rochester	W 14-10
Date	Opponent	Result				4/20/2013	vs. Calgary	L 11-12
1/12/2008	@ Colorado	L 11-14	2011 SEASON	1		4/27/2013	@ Washington Stealth	L 11-12*
1/19/2008	vs. Toronto	L 9-14	Date	Opponent	Result			
1/26/2008	@ Chicago	L 11-17	1/8/2011	@ Toronto	L 7-13	2014 SEASON	1	
2/2/2008	vs. Portland	L 10-11	1/15/2011	@ Boston	L 7-10	Date	Opponent	Result
2/17/2008	@ Portland	L 8-14	1/22/2011	@ Minnesota	L 8-9	12/28/2013	@ Colorado	W 13-10
2/23/2008	vs. San Jose	L 8-11	1/28/2011	vs. Calgary	L 11-15	1/11/2014	vs. Colorado	W 17-6
3/1/2008	@ Portland	W 9-7	1/29/2011	@ Calgary	L 11-12	1/17/2014	vs. Calgary	W 15-8
3/15/2008	vs. Rochester	W 10-9	2/11/2011	vs. Washington Stealth	W 14-12	1/25/2014	@ Vancouver Stealth	W 9-8
	@ Toronto	L 9-14	2/12/2011	@ Washington Stealth	W 15-14	2/1/2014	vs. Rochester	W 8-7
3/21/2008			2/20/2011	vs. Calgary	L 11-12	2/8/2014	@ Philadelphia	W 8-6
3/29/2008	vs. San Jose	W 12-5		@ Rochester	L 9-13		@ Minnesota	W 14-9
4/5/2008	vs. Calgary	W 11-9	2/26/2011 3/5/2011	vs. Washington Stealth	L 9-13 L 10-18	2/15/2014 2/28/2014	ws. Toronto	W 14-9 W 11-10
4/12/2008	@ Calgary	L 7-18		C	L 10-18 L 14-19			
4/13/2008	@ San Jose	L 6-14	3/19/2011	@ Calgary		3/8/2014	vs. Vancouver Stealth	W 10-9
4/18/2008	@ Colorado	L 4-15	3/25/2011	vs. Minnesota	W 14-13	3/14/2014	@ Calgary	W 15-7
4/19/2008	vs. Colorado	L 8-13	4/1/2011	vs. Colorado	W 14-10	3/21/2014	vs. Buffalo	W 14-5
4/26/2008	vs. Calgary	L 8-12	4/2/2011	@ Colorado	L 6-7	3/29/2014	@ Rochester	W 15-11
			4/9/2011	vs. Colorado	L 6-13	3/30/2014	@ Toronto	W 13-10
			4/16/2011	vs. Toronto	W 18-14	4/5/2014	vs. Colorado	W 12-11
						4/11/2014	@ Colorado	L 8-10
						4/12/2014	@ Calgary	W 15-11
						4/19/2014	vs. Calgary	L 13-14
						4/25/2014	vs. Vancouver Stealth	W 10-5
						5/10/2014	@ Calgary	L 11-12*
						5/16/2014	vs. Calgary	W 15-13*
	SCHEDULE KEY					5/16/2014	vs. Calgary	L 1-2*m

\$-Championship Game m-mini-game

2015 SEASON			2016 SEASOI	V	
Date	Opponent	Result	Date	Opponent	Result
1/3/2015	@ Buffalo	L 8-9	1/2/2016	@ Calgary	W 10-8
1/10/2015	vs. Minnesota	L 10-14	1/15/2016	vs. Vancouver Stealth	L 11-13
1/24/2015	@ Calgary	W 16-8	1/29/2016	vs. Colorado	W 12-10
1/30/2015	vs. NE Black Wolves	W 18-9	2/5/2016	vs. Calgary	W 19-12
2/13/2015	@ Colorado	W 11-7	2/11/2016	@ Colorado	L 7-9
2/15/2015	vs. Colorado	W 13-7	2/19/2016	vs. Rochester	W 11-8
2/27/2015	vs. Toronto	L 15-16	2/26/2016	vs. Buffalo	L 18-19
3/8/2015	vs. Calgary	L 11-12	2/28/2016	@ Calgary	W 12-11
3/14/2015	vs. Vancouver Stealth	W 19-7	3/12/2016	vs. Georgia	W 14-8
3/21/2015	@ Toronto	W 11-9	3/19/2016	@ Vancouver Stealth	W 24-16
3/28/2015	@ Rochester	W 16-3	3/25/2016	@ Toronto	W 11-9
4/3/2015	vs. Vancouver Stealth	W 15-14	3/26/2016	vs. Toronto	W 13-8
4/4/2015	@ Vancouver Stealth	W 17-10	4/2/2016	vs. Calgary	W 11-9
4/10/2015	@ Calgary	L 8-9	4/8/2016	@ NE Black Wolves	L 13-14
4/11/2015	vs. Calgary	W 11-9	4/15/2016	@ Colorado	W 11-5
4/18/2015	vs. Colorado	W 13-12	4/16/2016	vs. Colorado	W 11-8
4/25/2015	@ Minnesota	W 16-12	4/23/2016	@ Vancouver Stealth	L 12-14
5/2/2015	@ Colorado	W 13-10	4/30/2016	@ Rochester	W 13-9
5/15/2015	vs. Calgary	W 10-8*	5/14/2016	@ Calgary	W 16-10*
5/23/2015	@ Calgary	L 9-12*	5/21/2016	vs. Calgary	W 12-9*
5/23/2015	@ Calgary	W 4-1*m	5/28/2016	@ Buffalo	W 11-9*\$
5/30/2015	@ Toronto	W 15-9*\$	6/4/2016	vs. Buffalo	W 11-10*\$
6/5/2015	vs. Toronto	W 11-10*\$			



TEAM INFORMATION







MAII SAWYE Head Coach



MIKE HANCOCKCommunications

President, Owner and General Manager: Head Coach: Assistant General Manager/Coach: Assistant Coaches: Director of Business Operations: Director of Communications and Lacrosse Operations Phone: E-Mail: Athletic Therapict:	
E-Mail:	Dave Murray

TEAM INFORMATION

Home Arena/Seating Capacity	Air Canada Centre/18,800
NLL Team Established	1998 (as Ontario Raiders)
Colors	Navy, Red, White



2017 SCHEDULE


Date	Time	Away	Home
29-Dec	7:30 PM	Toronto	Rochester
14-Jan	7:00 PM	Saskatchewan	Toronto
28-Jan	7:00 PM	Rochester	Toronto
3-Feb	7:30 PM	Buffalo	Toronto
12-Feb	4:00 PM	Toronto	Calgary
17-Feb	7:30 PM	Georgia	Toronto
18-Feb	7:30 PM	Toronto	Rochester
25-Feb	7:30 PM	Toronto	Buffalo
3-Mar	7:30 PM	New England	Toronto
11-Mar	7:00 PM	Calgary	Toronto
17-Mar	7:30 PM	Colorado	Toronto
24-Mar	7:35 PM	Toronto	Georgia
25-Mar	7:00 PM	Vancouver	Toronto
31-Mar	10:30 PM	Toronto	Vancouver
2-Apr	1:00 PM	Toronto	New England
14-Apr	7:30 PM	Buffalo	Toronto
22-Apr	9:30 PM	Toronto	Saskatchewan
29-Apr	7:30 PM	Toronto	Buffalo

2016 RESULTS

Regular Season Record: 5-13 • Playoffs: DNQ

Regu	ui Seuson Recoru. S	-13 • Fluyojjs. DNQ
Date	Away	Home
9-Jan	Georgia 12	Toronto 7
14-Jan	Toronto 7	Rochester 12
16-Jan	Rochester 12	Toronto 5
23-Jan	Buffalo 12	Toronto 6
29-Jan	Toronto 17	Georgia 20
14-Feb	New England 17	Toronto 16
19-Feb	Toronto 14	Buffalo 12
27-Feb	Toronto 17	Rochester 6
11-Mar	Toronto 10	Calgary 15
13-Mar	Toronto 9	Vancouver 6
25-Mar	Toronto 9	Saskatchewan 11
26-Mar	Saskatchewan 13	Toronto 8
2-Apr	Vancouver 11	Toronto 13
9-Apr	Toronto 10	New England 14
15-Apr	Toronto 12	Buffalo 9
16-Apr	Buffalo 14	Toronto 8
23-Apr	Colorado 10	Toronto 5
30-Apr	Calgary 18	Toronto 17

						201	i6 REGI	JLAR S	EASO	N STA	TISTIC	:S							
#	PLAYER	POS	GP	G	A	PTS	PIM	PPG	PPA	SHG	SHA	GWG	LB	TO	FT	S	SPCT	SOG	FO
10	Hellyer, Rob	F	18	45	68	113	23	11	29	1	0	1	88	46	3	320	.141	230	0-0
17	Leblanc, Stephan	F	17	32	38	70	24	12	15	1	2	0	78	68	7	219	.146	147	0-0
	X Doyle, Colin	F	10	10	35	45	11	2	16	0	1	0	31	26	1	90	.111	65	0-0
33	Beirnes, Kasey	F	17	29	13	42	4	14	4	1	0	1	48	21	4	120	.242	92	0-0
19	Sanderson, Josh	F	11	11	31	42	8	4	13	0	1	2	38	21	1	65	.169	54	0-0
11	Hickey, Brett	F	10	18	10	28	15	8	3	1	0	0	28	20	0	96	.188	62	0-0
15	Evans, Turner	F	12	12	15	27	2	2	6	0	0	0	34	21	2	78	.154	53	0-0
41	Lintner, Dan	F	13	10	13	23	6	2	2	0	0	1	49	28	6	95	.105	62	2-9
4	Gamble, Jesse	T	16	7	12	19	15	0	0	0	0	0	124	19	11	28	.250	22	0-0
37	Merrill, Brodie	T	18	4	12	16	54	0	1	1	0	0	180	19	31	22	.182	18	0-0
71	Ross, Kevin	F	10	3	9	12	12	0	1	0	0	0	30	10	4	51	.059	33	0-0
	X Sorensen, Brock	D	15	1	10	11	25	0	1	0	1	0	77	14	13	22	.045	12	0-0
5	Chapman, Sandy	D	17	1	9	10	14	0	1	0	0	0	65	5	12	7	.143	5	10-29
66	Rose, Nick	G	13	1	5	6	2	0	0	0	0	0	13	0	0	1	1.000	1	0-0
91	Hostrawser, Billy	D	15	1	3	4	85	0	0	0	2	0	78	9	12	14	.071	10	0-0
18	Aquin, Kyle	F	2	1	3	4	2	1	0	0	0	0	2	6	0	14	.071	13	0-0
14	Marshall, Rob	D	15	2	0	2	8	1	0	0	0	0	40	8	11	8	.250	5	0-0
20	Kri, Bradley	D	16	0	2	2	31	0	0	0	0	0	83	9	12	10	.000	7	196-358
48	Magnan, Luc	D	11	0	2	2	10	0	0	0	0	0	39	5	10	5	.000	2	0-2
23	Batson, Jamie	D	6	0	1	1	6	0	0	0	0	0	19	1	5	2	.000	1	0-0
35	Miller, Brandon	G	7	0	2	2	5	0	0	0	0	0	6	0	0	0	.000	0	0-0
44	Gilbert, Jeff	D	18	1	0	1	35	0	0	0	0	0	87	10	14	3	.333	3	0-0
88	Johnston, Scott	D	3	1	0	1	2	0	0	0	0	0	16	3	0	2	.500	2	6-8
74	Boucher, Colin	D	6	0	1	1	4	0	0	0	0	0	7	0	2	0	.000	0	0-0
21	Greer, Bill	D	4	0	0	0	4	0	0	0	0	0	17	3	2	1	.000	1	0-0
	X Merrill, Patrick	D	4	0	0	0	6	0	0	0	0	0	17	3	4	0	.000	0	39-81
	X Bryan, Glen	D	3	0	0	0	0	0	0	0	0	0	11	1	2	1	.000	1	0-0
	X Fryer, Steve	G	1	0	0	0	0	0	0	0	0	0	0	0	0	0	.000	0	0-0
	X Farthing, Mark	D	1	0	0	0	0	0	0	0	0	0	2	0	1	0	.000	0	0-0
	TOTALS:	-	18	190	294	484	433	57	92	5	7	5	1307	377	176	1274	.149	901	253-487
GO.	ALTENDER																		
#	Name	GP	MIN	W	L	GA	GAA	SV	SV%										
	X Fryer, Steve	1	1:06	0	0	0	.00	0	.000										
66	Rose, Nick		719:13	5	7	133	11.10	480	.783										
35	Miller, Brandon		364:31	0	6	84	13.83	223	.726										
	TOTALS.	10		5	12	224	12.44	703	759										



REGULAR SEASON CAREER RECORDS

GAMES PLAYED		ASSISTS		LOOSE BALLS		FORCED TURNOV	ERS	GOALTENDER SA	VES
Name	No.	Name	No.	Name	No.	Name	No.	Name	No.
Colin Doyle	218	Colin Doyle	664	Jim Veltman	1958	Sandy Chapman	75	Bob Watson	6316
Bob Watson	208	Blaine Manning	526	Colin Doyle	857	Rob Marshall	63	Nick Rose	2095
Blaine Manning	181	Josh Sanderson	458	Blaine Manning	847	Brodie Merrill	63	Brandon Miller	825
Sandy Chapman	161	Jim Veltman	380	Rob Marshall	759	Jesse Gamble	54	Anthony Cosmo	687
Rob Marshall	158	Garrett Billings	315	Sandy Chapman	667	Stephen Hoar	54	Matt Roik	300
Jim Veltman	154	Stephan Leblanc	298	Josh Sanderson	666	Bill Greer	50	Steve Dietrich	206
Patrick Merrill	148	Rob Hellyer	192	Pat Coyle	597	Cam Woods	46	Rob Blasdell	177
Kasey Beirnes	143	Kasey Beirnes	167	Patrick Merrill	595	Patrick Merrill	44	Pat Campbell	153
Dan Ladouceur	136	Aaron Wilson	144	Steve Toll	569	Damon Edwards	44	Mike Poulin	147
Josh Sanderson	135	Steve Toll	133	Stephan Leblanc	563	Jeff Gilbert	41		
								GOALTENDER MIL	NUTES
GOALS		POINTS		FACEOFF WINS		PENALTY MINUTI	ES	Name	No.
Name	No.	Name	No.	Name	No.	Name	No.	Bob Watson	10174
Colin Doyle	440	Colin Doyle	1104	Patrick Merrill	802	Patrick Merrill	430	Nick Rose	3205
Blaine Manning	307	Blaine Manning	833	Stephen Hoar	675	Dan Ladouceur	428	Brandon Miller	1253
Kasey Beirnes	231	Josh Sanderson	675	Steve Toll	317	Pat Coyle	305	Anthony Cosmo	1139
Stephan Leblanc	227	Stephan Leblanc	525	Ken Millin	306	Colin Doyle	267	Matt Roik	546
Josh Sanderson	217	Jim Veltman	482	Rory Graham	302	Billy Hostrawser	230	Steve Dietrich	345
Aaron Wilson	190	Garrett Billings	473	Bradley Kri	196	Jim Veltman	170	Rob Blasdell	310
Garrett Billings	158	Kasey Beirnes	398	Peter Lough	190	Glenn Clark	162	Pat Campbell	268
Dan Stroup	119	Aaron Wilson	334	Pat Jones	136	Blaine Manning	156	Mike Poulin	249
Rob Hellyer	114	Rob Hellyer	306	Sandy Chapman	135	Rob Marshall	149	Phil Wetherup	118
Chris Gill	105	Steve Toll	229	Mike Accursi	111	Cam Woods	135	_	

			RECORI	סט			
ASSISTS		LOOSE BALLS		FORCED TURNOV	ERS	GOALTENDER SA	VES
o. Name	No.	Name	No.	Name	No.	Name	No.
Colin Doyle	58	Jim Veltman	207	Sandy Chapman	8	Bob Watson	749
Blaine Manning	41	Colin Doyle	126	Jesse Gamble	7	Brandon Miller	201
Jim Veltman	38	Blaine Manning	97	Damon Edwards	6	Nick Rose	107
Stephan Leblanc	34	Sandy Chapman	95	Stephen Hoar	6		
Garrett Billings	32	Glenn Clark	87	Rob Marshall	5	GOALTENDER MI	NUTES
Josh Sanderson	26	Pat Coyle	78	Bill Greer	5		No.
Steve Toll	25	Rob Marshall	77	Patrick Merrill	4	- 1111	1213
Rob Hellyer	23	Steve Toll	76	Creighton Reid	4		288
Kim Squire	15	Patrick Merrill	74	Cam Woods	4		187
Aaron Wilson	12	Bob Watson	67				
		Stephan Leblanc	67	PENALTY MINUTE	S		
POINTS				Name	No.		
o. Name	No.	FACEOFF WINS		Pat Covle	59		
Colin Doyle	113	Name	No.	Patrick Merrill	29		
•	64	Patrick Merrill	135	Damon Edwards	25		
	54	Stephen Hoar	94	Dan Ladouceur	19		
Jim Veltman	49	•	47	Scot Evans	19		
Garrett Billings	47	Ken Millin	45	Glenn Clark	19		
Josh Sanderson	45	Steve Toll	32	Colin Doyle	16		
Kasey Beirnes	36				15		
Steve Toll	33			Jim Veltman	14		
Rob Hellyer	33			Ian Rubel	14		
Kim Squire	29			Sandy Chapman	14		
	Colin Doyle Blaine Manning Jim Veltman Stephan Leblanc Garrett Billings Josh Sanderson Steve Toll Rob Hellyer Kim Squire Aaron Wilson POINTS Name Colin Doyle Blaine Manning Stephan Leblanc Jim Veltman Garrett Billings Josh Sanderson Kasey Beirnes Steve Toll	Name Colin Doyle Blaine Manning Jim Veltman Stephan Leblanc Garrett Billings Josh Sanderson Steve Toll Steve Toll Aaron Wilson POINTS Name Colin Doyle Jim Veltman Blaine Manning Stephan Leblanc Jim Veltman Garrett Billings Josh Sanderson Steve Toll Stephan Leblanc Jim Veltman Garrett Billings Josh Sanderson Steve Toll Josh Sanderson Steve Toll Steve Toll Jim Veltyer Josh Sanderson Jim Veltyer Jim V	Colin Doyle Blaine Manning Stephan Leblanc Garrett Billings Josh Sanderson Kim Squire Aaron Wilson Name Colin Doyle Stephan Leblanc POINTS Name Colin Doyle Stephan Leblanc Points No. Rame Colin Doyle Stephan Leblanc Points Name Colin Doyle Stephan Leblanc Points Name Colin Doyle Stephan Leblanc Stephan Leblanc Faceoff Wins Name Colin Doyle Stephan Leblanc Stephan Leblanc Faceoff Wins Name Colin Doyle Stephan Leblanc Stephan Leblanc Faceoff Wins Name Colin Doyle Stephan Leblanc Stephan Leblanc Stephan Leblanc Stephan Leblanc Stephan Stephan S	Colin Doyle 58 Jim Veltman 207 Blaine Manning 41 Colin Doyle 126 Jim Veltman 38 Blaine Manning 97 Stephan Leblanc 34 Sandy Chapman 95 Garrett Billings 32 Glenn Clark 87 Josh Sanderson 26 Pat Coyle 78 Steve Toll 25 Rob Marshall 77 Rob Hellyer 23 Steve Toll 76 Kim Squire 15 Patrick Merrill 74 Aaron Wilson 12 Bob Watson 67 Stephan Leblanc 67 POINTS Name No. FACEOFF WINS Colin Doyle 113 Name No. Blaine Manning 64 Patrick Merrill 135 Stephan Leblanc 54 Stephen Hoar 94 Jim Veltman 49 Rory Graham 47 Garrett Billings 47 Ken Millin 45 Josh Sanderson 45 Steve Toll 32 Kasey Beirnes 36 Steve Toll 33 Rob Hellyer 33	Name Colin Doyle S8 Jim Veltman Colin Doyle S8 Jim Veltman Colin Doyle Jim Veltman Blaine Manning Jim Veltman Stephan Leblanc Garrett Billings Josh Sanderson Steve Toll Rob Hellyer Sandy Chapman Stephan Leblanc Sandy Chapman Stephan Leblanc Garrett Billings Serve Toll Rob Hellyer Sanderson Serve Toll Sol Steve Toll Sol Stephen Hoar Jim Veltman Jim Ve	Name No. Name No. Sandy Chapman 8 Blaine Manning 41 Colin Doyle 126 Jesse Gamble 7 Jim Veltman 38 Blaine Manning 97 Damon Edwards 6 Stephan Leblanc 34 Sandy Chapman 95 Stephen Hoar 6 Garrett Billings 32 Glenn Clark 87 Rob Marshall 5 Josh Sanderson 26 Pat Coyle 78 Bill Greer 5 Steve Toll 25 Rob Marshall 77 Patrick Merrill 4 Rob Hellyer 23 Steve Toll 76 Creighton Reid 4 Kim Squire 15 Patrick Merrill 74 Cam Woods 4 Aaron Wilson 12 Bob Watson 67 Stephan Leblanc 67 PENALTY MINUTES POINTS Name No. FACEOFF WINS Colin Doyle 113 Name No. Patrick Merrill 29 Blaine Manning 64 Patrick Merrill 135 Damon Edwards 25 Stephan Leblanc 54 Stephen Hoar 94 Dan Ladouceur 19 Jim Veltman 49 Rory Graham 47 Scot Evans 19 Garrett Billings 47 Ken Millin 45 Glenn Clark 19 Josh Sanderson 45 Steve Toll 32 Colin Doyle 16 Kasey Beirnes 36 Steve Toll 33 Ken Hellyer 33	Name No. Name No. Name No. Name No. Name No. Name Colin Doyle 58 Jim Veltman 207 Sandy Chapman 8 Bob Watson Blaine Manning 41 Colin Doyle 126 Jesse Gamble 7 Brandon Miller Jim Veltman 38 Blaine Manning 97 Damon Edwards 6 Nick Rose Stephan Leblanc 34 Sandy Chapman 95 Stephen Hoar 6 Garrett Billings 32 Glenn Clark 87 Rob Marshall 5 GOALTENDER MI Josh Sanderson 26 Pat Coyle 78 Bill Greer 5 Name Steve Toll 25 Rob Marshall 77 Patrick Merrill 4 Bob Watson Rob Hellyer 23 Steve Toll 76 Creighton Reid 4 Brandon Miller Nick Rose Name No. Stephan Leblanc 67 PENALTY MINUTES Name No. Name No. FACEOFF WINS Colin Doyle 113 Name No. Patrick Merrill 29 Blaine Manning 64 Patrick Merrill 135 Damon Edwards 25 Stephan Leblanc 54 Stephen Hoar 94 Dan Ladouceur 19 Jim Veltman 49 Rory Graham 47 Scot Evans 19 Garrett Billings 47 Ken Millin 45 Glenn Clark 19 Josh Sanderson 45 Steve Toll 32 Colin Doyle 16 Kasey Beirnes 36 Steve Toll 33 Jim Veltman 14 Ian Rubel 14

CIMOL	F CEAC	ON DE	CODDC
SINGL	t-Stas	UN KE	CORDS

				SIN	GLE-SEAS	SUN KEGUKUS					
GOALS	G	SEASON	POINTS	PTS	SEASON	PENALTY MINUTES	PIM	SEASON	FORCED TURNOVERS	FT	SEASON
Brett Hickey	50	2015	Garrett Billings	114	2012	Billy Hostrawser	90	2015	Brodie Merrill	32	2015
Colin Doyle	47	2002	Rob Hellyer	113	2016	Billy Hostrawser	85	2016	Brodie Merrill	31	2016
Stephan Leblanc	45	2014	Colin Doyle	111	2005	Cam Woods	78	2008	Stephen Hoar	25	2011
Rob Hellyer	45	2016	Blaine Manning	105	2005	Patrick Merrill	73	2015	Phil Sanderson	23	2011
Colin Doyle	43	2006	Josh Sanderson	102	2005	Pat Coyle	65	2001	Sandy Chapman	21	2015
Colin Doyle	42	2005	Josh Sanderson	102	2015	Pat Coyle	60	2002	Cam Woods	19	2011
Aaron Wilson	41	2005	Garrett Billings	101	2014	Dan Ladouceur	60	2001	Damon Edwards	17	2014
Blaine Manning	40	2003	Garrett Billings	100	2013	Dan Ladouceur	55	2002	Jesse Gamble	17	2014
Colin Doyle	39	2003	Josh Sanderson	98	2006	Billy Hostrawser	55	2014	Bill Greer	17	2014
Blaine Manning	39	2005	Colin Doyle	96	2006	Kim Squire	54	2002			
Aaron Wilson	39	2006				Dan Ladouceur	54	2003	SAVES	SVS	SEASON
			LOOSE BALLS	LB	SEASON	Brodie Merrill	54	2016	Nick Rose	607	2013
ASSISTS	A	SEASON	Jim Veltman	226	2006				Bob Watson	586	2007
Josh Sanderson	83	2015	Jim Veltman	207	2003	FACEOFFS WON	FOW	SEASON	Bob Watson	575	2006
Garrett Billings	82	2012	Jim Veltman	203	2002	Bradley Kri	196	2016	Bob Watson	543	2005
Josh Sanderson	71	2005	Jim Veltman	194	1998	Stephen Hoar	185	2009	Nick Rose	542	2014
Garrett Billings	70	2013	Jim Veltman	193	2005	Patrick Merrill	179	2006	Bob Watson	530	2011
Colin Doyle	69	2005	Brodie Merrill	180	2016	Peter Lough	160	2008	Bob Watson	525	2009
Josh Sanderson	69	2006	Jim Veltman	179	2004	Rory Graham	158	2000	Bob Watson	513	2008
Garrett Billings	69	2014	Jim Veltman	166	1999	Stephen Hoar	146	2012	Nick Rose	480	2016
Rob Hellyer	68	2016	Jim Veltman	164	2000	Patrick Merrill	145	2005	Brandon Miller	431	2015
Blaine Manning	66	2005	Jim Veltman	161	2001	Rory Graham	144	1999			
Colin Doyle	62	2010				Stephen Hoar	135	2011			
·						Pat Jones	131	2003			



ALL-TIME RECORDS VS. OPPONENTS

			DE.	GULAR S	EASC	NI							PLAYOI	EEC					
	1	ROAI			EASC IOM		0.	VER <i>A</i>	TT	R	OAD	,		ггэ НОМ	F	0	VER <i>A</i>	TT	
	GP	W	Ĺ	GP	W	L	GP	W	L	GP	W	L	GP	W	L	GP	W	L	
Buffalo	26	14	12	23	13	10	49	27	22	1	1	0	4	2	2	5	3	2	
Calgary	15	8	7	16	11	5	31	19	12										
Colorado	9	2	7	8	5	3	17	7	10	-	-	-	3	3	0	3	3	0	
(as Colorado)	4	1	3	3	1	2	7	2	5	-	-	-	1	1	0	1	1	0	
(as Was. Power)	2	0	2	2	1	1	4	1	3	-	-	-	2	2	0	2	2	0	
(as Pit. C.Fire)	1	1	0	1	1	0	2	2	0										
(as Baltimore)	2	0	2	2	2	0	4	2	2										
Georgia	9	5	4	9	5	4	18	10	8										
(as Georgia)	1	0	1	1	0	1	2	0	2										
(as Minnesota)	8	5	3	8	5	3	16	10	6	-	-	-	1	0	1	1	0	1	
NE Black Wolves	23	13	10	22	15	7	45	28	17										
(as NE Black Wolves)	2	1	1	3	2	1	5	3	2										
(as Philadelphia)	21	12	9	19	13	6	40	25	15	-	-	-	3	2	1	3	2	1	
Rochester	25	5	20	25	16	9	50	21	29	4	1	3	7	6	1	11	7	4	
Saskatchewan	11	5	6	10	6	4	21	11	10										
(as Saskatchewan)	1	0	1	1	0	1	2	0	2										
(as Edmonton)	10	5	5	9	6	3	19	11	8	1	0	1	1	0	1	2	0	2	
Vancouver Stealth	6	5	1	9	7	2	15	12	3	2	1	1	1	1	0	3	1	1	
(as Van. Stealth)	3	3	0	3	3	0	6	6	0										
(as Was. Stealth)	1	1	0	2	1	1	3	2	1	1	0	1	1	1	0	2	1	1	
(as San Jose)	-	-	-	1	1	0	1	1	0										
(as Albany)	2	1	1	3	2	1	5	3	2	1	1	0	-	-	-	1	1	0	
Anaheim	1	1	0	_	_	_	1	1	0										
Arizona	1	1	0	3	2	1	4	3	1	_	-	-	1	1	0	1	1	0	
(as Arizona)	-	_	-	2	1	1	2	1	1	_	-	-	1	1	0	1	1	0	
(as Columbus)	1	1	0	1	1	0	2	2	0				-		-	_			
Boston	3	2	1	3	2	1	6	4	2										
Chicago	2	1	1	2	1	1	4	2	2										
Montreal	1	0	1	1	1	0	2	1	1										
NY Saints	3	2	1	5	5	0	8	7	1										
Orlando	3	1	2	4	1	3	7	2	5	1	1	0	_	_	_	1	1	0	
(as Orlando)	1	0	1	1	0	1	2	0	2	1	1	0	-	_	_	1	1	0	
(as NY Titans)	2	1	1	3	1	2	5	2	3			-				_			
Ottawa	6	6	0	6	6	0	12	12	0										
(as Ottawa)	3	3	0	3	3	0	6	6	0										
(as Syracuse)	3	3	0	3	3	0	6	6	0										
Vancouver Ravens	3	2	1	3	3	0	6	5	1										



ALL-TIME DRAFT HISTORY

				ALL-TIME DRA	AFI NIƏIUKY		
2016 ENTI	RY DRAFT		2009 EN	TRY DRAFT		2005 EN1	TRY DRAFT
Rd (overall)	Player Chosen	From	Rd (overall)	Player Chosen	From	Rd (overall)	Player Chosen
1(2)	Challen Rogers	Stony Brook University	1 (6)	Garrett Billings	University of Virginia	2 (15)	Tyler Gibbons
2(12)	Latrell Harris	St. Catherines	1 (7)	Joel Dalgarno	Ohio State University	3 (23)	Nathan Gilchris
3(23)	Jordan Magnuson	Coquitlam Adanacs	1(11)	Stephen Leblanc	Queens University	3 (32)	Cam Monroe
5(42)	Jackson Hullbert	Burlington Chiefs	3 (31)	Damon Edwards	Orangeville, ONT	3 (33)	Chet Koneczny
6(50)	Jamie McMahon	University of Waterloo	5 (43)	Anthony Lackey	Orangeville, ONT	4 (44)	Sean Felstead
			6 (53)	John Quarrie	Orangeville, ONT	5 (55)	Nick Inch
2015 ENTI	RY DRAFT					6 (61)	Travis Gault
Rd (overall)	Player Chosen	From		SPERSAL DRAFT		6 (67)	Ben Powless
2 (10)	Turner Evans	Ohio State University	Rd (overall)	Player Chosen		000// 51/3	DV DDAFT
2 (17)	Luc Magnan	Robert Morris University	1 (2)	Tyler Codron			TRY DRAFT
4 (34)	Kyle Aquin	RIT	2 (13)	Joel Weber		Rd (overall)	Player Chosen
6 (53)	Jamie Batten	Halton Hills Jr. B	3 (24)	PASS		2 (16)	Jeff Summerfield
6 (54)	Tyler Roche	Peterborough Jr. A	0000 010	DEDOM DOMET (OUI)		3 (22)	Andrew Burkho
20111 FNT	DV DDAFT		Rd (overall)	PERSAL DRAFT (CHI)		3 (27) 4 (38)	Donevan Rueser David Campbell
2014 ENTI Rd ^(overall)		F		Player Chosen		5 (50)	Kris Bryan
	Player Chosen	From	1 (3)	Bill McGlone		6 (61)	Jordan Bosomwe
4 (33)	Brandon Benn Jordan Robertson	Johns Hopkins University	2 (15)	Josh Wasson		0 (01)	Jordan Bosoniw
5 (43)	*	Whitby	2000 FW	TOV DOALT		วกกว ผม	RY DRAFT
6 (51) 6 (52)	Brady Heseltine Darryl Robertson	Mercyhurst University Whitby		TRY DRAFT		Rd (overall)	Player Chosen
0 (32)	Dail yi Kobertson	Williby	Rd (overall)	Player Chosen	From	1 (8)	Josh Bergey
2013 ENTI	DV DDAET		2 (17)	Mike Fleming	Robert Morris University	2 (13)	Stew Monture
<i>GUI3 ENII</i> Rd ^(overall)		F	3 (28)	Nick Rose	Orangeville, ON	2 (13)	Ryan McClay
	Player Chosen Ethan O'Connor	From	5 (53)	Derrick Gordon	Orillia, ON	4 (38)	Matt Marchildon
1 (9) 2 (16)	Mike Woods	Hobart Albany	6 (66)	Tommy Hurley	Burlington, ON	5 (48)	Chad Francis
3 (25)	Keegan Bal	New Westminster, BC	2007 EN	TRY DRAFT		6 (58)	Chris McElory
3 (28)	Eric Law	Denver	Rd (overall)		From	7 (68)	Cal Smith
4 (35)	Emerson Clark	Whitby, ON		Player Chosen Mark Scherman		8 (79)	Joshua Arnold
5 (44)	Alex Lubczuk	Kitchener, ON	2 (21) 3 (35)	Mark Scherman Matt Baker	Notre Dame de Namur	8 (80)	Justin Kennedy
3 (11)	THEX EUDEZUK	retellerieri, 614	4 (49)	Tyler Worden	Orangeville, ON Whitby, ON	(,	,,
2012 ENTI	DV NDAFT		4 (49)	Wes McDonald	Hobart College	2003 DIS	PERSAL DRAFT
Rd (overall)	Player Chosen	From	5 (63)	Wes McFarlane	Roanoke College	Rd (overall)	Player Chosen
2 (14)	Bradley Kri	Orangeville, ON	3 (03)	vves ivier arrane	Roanoke Conege	1 (11)	Ryan Painter
2 (20)	Mike Lum-Walker	Whitby, ON	2007 019	PERSAL DRAFT		2 (22)	Kevin Lunnie
3 (25)	Kyle Pereira	Brampton, ON	Rd (overall)	Player Chosen		3 (33)	Ryan McNish
3 (27)	Kyle Belton	Stony Brook University	2 (19)	Curtis Ptolemy			
4 (34)	Dustin Caravello	Orangeville, ON	3 (30)	Jon Harasym			
5 (43)	Robert Koger	Georgetown University	3 (30)	jon marasym			
6 (52)	Tyler Glebe	London, ON	2006 FN	TRY DRAFT			
	•		Rd (overall)	Player Chosen	From		
2011 ENTR	RY DRAFT		2 (15)	Mike MacLeod	Orangeville, ON		
Rd (overall)	Player Chosen	From	2 (19)	Jeff Gilbert	Robert Morris University		
2 (17)	Jesse Gamble	Cornell University	3 (35)	Matt Carroll	Whitby, ON		
3 (26)	Pete Rennie	Peterborough, ON	4 (45)	Bryan Riddell	Barrie, ON		
4 (35)	Eric Bissell	Peterborough, ON	5 (58)	Joe Hall	Ottawa, ON		
5 (44)	Kyle Davis	Brampton, ON	6 (71)	Brady Campbell	Orangeville, ON		
6 (50)	Phil Rawn	Kitchener, ON	6 (73)	Tim Chisolm	University of Hartford		
6 (53)	Mark Burnett	Mars Hill College					
	ERSAL DRAFT (BOS)						
Rd (overall)	Player Chosen						
2 (18)	Jon Durno						
3	Pass						
2010 ENTI							Sec.
Rd (overall)	Player Chosen	From			10	100	3
2 (14)	Glen Bryan	Orangeville, ON				A W	
2 (14)	Sean Robinson	Hobart College			N OX	7	
2 (16)			The second second second second second	THE RESERVE OF THE PERSON NAMED IN COLUMN 2 IS NOT THE OWNER.			
	Rob Hellyer	Orangeville, ON					
2 (16) 3 (30) 4 (34)	Kyle O'Brien	Dowling College			My V		1
2 (16) 3 (30)		Dowling College Six Nations, ON			C CO		
2 (16) 3 (30) 4 (34)	Kyle O'Brien	Dowling College					

Rd (overall)	Player Chosen	From
2 (15)	Tyler Gibbons	Owen Sound, ON
3 (23)	Nathan Gilchrist	Six Nations, ON
3 (32)	Cam Monroe	Kitchener, ON
3 (33)	Chet Koneczny	Orangeville, ON
4 (44)	Sean Felstead	Brampton, ON
5 (55)	Nick Inch	Kitchener, ON
6 (61)	Travis Gault	Orangeville, ON
6 (67)	Ben Powless	Six Nations, ON

0007 LIVI	NI DIMII	
Rd (overall)	Player Chosen	From
2 (16)	Jeff Summerfield	Brampton, ON
3 (22)	Andrew Burkholder	Spartan, ON
3 (27)	Donevan Ruesen	Spartan, ON
4 (38)	David Campbell	Whitby, ON
5 (50)	Kris Bryan	Orangeville, ON
6 (61)	Jordan Bosomworth	Elora, ON

	11.1 W11/11.1	
Rd (overall)	Player Chosen	From
1 (8)	Josh Bergey	Salisbury University
2 (13)	Stew Monture	Six Nations, ON
2 (17)	Ryan McClay	Cornell University
4 (38)	Matt Marchildon	Brock, ON
5 (48)	Chad Francis	Barrie, ON
6 (58)	Chris McElory	Orangeville, ON
7 (68)	Cal Smith	Adelphi University
8 (79)	Joshua Arnold	Milton, ON
8 (80)	Justin Kennedy	Barrie, ON



Mat MacLeod

2010 DISPERSAL DRAFTRd ^(overall) Player Chosen
1 (9) Mike McLellan

2 (19)

3 (29)

ALL-TIME DRAFT HISTORY

Rd (overall)	Player Chosen	From
1(1)	Patrick Merrill	Mercyhurst College
1(10)	Brian Croswell	Peterborough, ON
1(13)	John McLellan	Toronto, ON
2 (25)	Bobby McBride	Toronto, ON
3 (37)	Garret Kikot	Toronto, ON
4 (49)	Scott Stapleford	Whitby, ON
5 (61)	Craig Seibel	Kitchener, ON
6 (73)	Mark Craig	Whitby, ON
7 (85)	Tom Montour	Six Nations, ON
8 (97)	Matt Marchildon	Orangeville, ON
9 (109)	Brian LaMastro	University of Hartford

1998 EN	TRY DRAFT	
Rd	Player Chosen	From
1	Kaleb Toth	Burnaby, BC
1	Rory Graham	Burnaby, BC
2	Cam Sedgewick	Burnaby, BC
3	Brad Dairon	Burnaby, BC
4	Jason Crosbie	Brooklin, ON
5	Ryan Gray	Toronto, ON
6	Craig Fotopoulos	Kitchener, ON
7	Jamie Yale	Peterborough, ON
8	Scott Forbes	Whitby, ON
9	Peter Lough	Brooklin, ON

2001	ENTRY	DDACT
GUUI	CNIKI	UKAFI

Rd (overall)	Player Chosen	From
1(12)	Sandy Chapman	Brampton, ON
2(21)	Barrett Church	Whitby, ON
2 (25)	Kevin Fines	Burnaby, BC
3 (38)	John Preece	Victoria, BC
4 (51)	Charles Doxtater	Burlington, ON
5 (64)	Chris Durno	Toronto, ON
6 (77)	Matt Skinne	St. Catharines, ON
7 (90)	Bill Taylor	Wallaceburg, ON
8 (103)	Rich Dommer	Adelphi University
9 (116)	Russ Davis	Six Nations, ON

1997 ENTRY DRAFT						
Rd	Player Chosen					
1	Ken Millin					
2	Derek Malawsky					
3	Chris Langdale					
4	Glenn Clark					
5	Ryan Phillips					
6	Stave Toll					

nto, ON
nes, ON
urg, ON
niversity
ons, ON

4	Detek Maiawsky	New Westillinster, DC
3	Chris Langdale	Cornell University
4	Glenn Clark	Brooklin, ON
5	Ryan Phillips	Peterborough, ON
6	Steve Toll	Niagara Falls, ON
7	Pat Jones	Whitby, ON
8	Kris Bryde	Coquitlam, BC
9	Chad Squire	Six Nations, ON

Six Nations, ON New Westminster, BC

2000 CHTDY DOACT

2000 ENT	RY DRAFT	Burnaby, BC						
Rd (overall)	Player Chosen	From						
1 (9)	Jamie Taylor	Burlington, ON						
2 (18)	Drew Candy	Mississauga, ON						
3 (27)	Matt Dwane	Burnaby, BC						
4 (36)	Carter Livingston	Toronto, ON						
5 (45)	Chris MacKay	Victoria, BC						
6 (54)	Nick Schroeder	Soth Fraiser, BC						
7 (63)	Wes Suddons	Whitby, ON						
8 (72)	Mike McLellan	Toronto, ON						
9 (81)	J.J. Dickie	Orangeville, ON						

<i>1997 WESTERN</i>	CANADIAN	DRAFT
---------------------	----------	-------

Rd	Player Chosen	From
1	Chris Gill	Maple Ridge, BC
2	Dan Stroup	Burnaby, BC
3	Pat Coyle	Coquitlam, BC

1999 ENTRY DRAFT								
Rd	Player Chosen	From						
1	John Olson	Burnaby, BC						
1	Kevin Langdale	Rochester Inst. of Tech.						
2	Adam Bysouth	Burnaby, BC						
3	Ryan Okada	South Fraser, BC						
5	Brad Reed	Whitby, ON						
6	Niall Maynard	Whitby, ON						
7	Jayme Bryde	South Fraser, BC						
8	Mike Kennedy	New Westminster, BC						
9	Matt Roik	St. Catharines, ON						

1997 EXPANSION AND SUPPLEMENTAL DRAFT

Rd	Player Chosen	From
1	Bill Callan	Buffalo, NY
2	Dallas Squire	Six Nations, ON
3	Jonas Derks	Brooklin, ON

COACHING HISTORY

		Re	gular S	eason	1	Playoffs	3			Re	gular S	eason	1	Playoffs	.
Season	Coach	Won	Lost	Pct.	Won	Lost	Pct.	Season	Coach	Won	Lost	Pct.	Won	Lost	Pct.
1998	Bartley, Les	6	6	.500	-	-	-	2008	Bullen, Terry	2	2	.500	-	-	-
1999	Bartley, Les	9	3	.750	2	0	1.000		Total	2	2	.500	0	0	.000
2000	Bartley, Les	9	3	.750	2	0	1.000	2009	Batley, Jamie	5	8	.385			
2001	Bartley, Les	11	3	.786	1	1	.500	2009	* * *	5 5	8	.385	0	0	.000
2002	Bartley, Les	11	5	.688	2	0	1.000		Total	3	0	.383	U	U	.000
2003	Bartley, Les	11	5	.688	2	0	1.000	2010	Cordingley, Troy	9	7	.563	2	1	.667
	Total	57	25	.695	9	1	.900	2011	Cordingley, Troy	10	6	.625	3	0	1.000
2004	O E1	2		222				2012	Cordingley, Troy	9	7	.563	1	1	.500
2004	Comeau, Ed	2	4	.333	-	-	-	2013	Cordingley, Troy	10	6	.625	0	1	.000
	Total	2	4	.333	0	0	.000		Total	38	26	.594	6	3	.667
	Sanderson, Terry	8	2	.800	0	1	.000	2014	T 11 T-1	9	9	500	0		000
2005	Sanderson, Terry	12	4	.750	2	0	1.000	2014	Lovell, John		-	.500	0	1	.000
2006	Sanderson, Terry	8	8	.500	0	1	.000	2015	Lovell, John	14	4	.778	2	3	.400
	Total	28	14	.667	2	2	.500	2016	Lovell, John	5	13	.278	-	-	-
									Total	28	26	.519	2	4	.333
2007	Clark, Glenn	6	10	.375	0	1	.000		Grand Total	172	124	.581	19	11	.633
2008	Clark, Glenn	5	7	.417	-	-	-								
2009	Clark, Glenn	1	2	.333	-	-	-								
	Total	12	19	.387	0	1	.000								

1998 SEASON	1		2002 SEASOI	V		2005 SEAS(ON	
Date	Opponent	Result	Date	Opponent	Result	Date	Opponent	Result
1/3/1998	vs. Rochester	L 14-15	11/17/2001	vs. Vancouver Ravens	W 16-11	1/7/2005	@ Buffalo	W 15-13
1/17/1998	@ Baltimore	L 10-11	12/1/2001	@ Vancouver Ravens	L 12-13	1/15/2005	vs. Minnesota	W 19-15
1/24/1998	vs. NY Saints	W 13-11	12/14/2001	vs. Ottawa	W 12-6	1/28/2005	vs. Rochester	L 6-15
2/7/1998	@ Rochester	L 9-14	1/5/2002	@ Washington Power	L 11-12	1/29/2005	@ Rochester	L 11-12
2/13/1998	@ NY Saints	L 10-11	1/12/2002	@ Calgary	W 15-12	2/11/2005	@ Minnesota	W 15-9
2/21/1998	vs. Buffalo	W 17-15	1/26/2002	vs. Rochester	W 14-9	2/12/2005	vs. Calgary	W 16-10
2/28/1998	vs. Philadelphia	L 11-12	2/3/2002	vs. Montreal	W 17-12	2/25/2005	vs. Rochester	W 15-9
3/7/1998	vs. Syracuse	W 15-11	2/10/2002	vs. Washington Power	W 17-14	3/4/2005	vs. Buffalo	L 12-14
3/13/1998	vs. Baltimore	W 17-14	2/16/2002	@ Ottawa	W 15-8	3/13/2005	@ Anaheim	W 14-6
3/14/1998	@ Buffalo	L 12-14	2/23/2002	vs. Calgary	W 14-13	3/18/2005	vs. Arizona	W 18-10
3/27/1998	@ Syracuse	W 22-21	3/2/2002	@ Buffalo	W 8-7	3/26/2005	@ Buffalo	W 12-8
4/11/1998	@ Philadelphia	W 15-8	3/8/2002	@ Montreal	L 9-15	4/1/2005	vs. Calgary	W 16-10
			3/15/2002	vs. NY Saints	W 21-7	4/2/2005	@ Philadelphia	W 17-15
1999 SEASON			3/16/2002	@ Rochester	L 14-16	4/9/2005	@ Philadelphia	W 15-11
Date	Opponent	Result	3/22/2002	vs. Philadelphia	W 17-9	4/10/2005	vs. Philadelphia	W 14-13
1/9/1999	@ Baltimore	L 10-21	3/23/2002	@ Philadelphia	L 11-12	4/17/2005	@ Calgary	L 12-20
1/22/1999	vs. Buffalo	W 11-10	4/5/2002	vs. Washington Power	W 12-11*	4/29/2005	vs. Rochester	W 12-10*
1/29/1999	vs. Rochester	W 16-9	4/13/2002	@ Albany	W 13-12*\$	5/14/2005	vs. Arizona	W 19-13*\$
2/6/1999	@ Rochester	L 10-11	0000 05100	.,		0000 0540		
2/19/1999	vs. Philadelphia	W 9-7	2003 SEASOI		n	2006 SEASU		
2/26/1999	vs. NY Saints	W 13-9	Date	Opponent	Result	Date	Opponent	Result
2/27/1999	@ Philadelphia	L 11-12	12/27/2002	@ Albany	W 13-9	1/7/2006	vs. Arizona	L 13-14
3/13/1999	@ Syracuse	W 19-12	1/4/2003	@ Colorado	L 12-13	1/13/2006	vs. Buffalo	L 11-13
3/26/1999	vs. Syracuse	W 19-12	1/11/2003	vs. Albany	L 9-12	1/14/2006	@ Rochester	L 9-14
3/27/1999	@ Buffalo	W 13-12	1/17/2003	@ Calgary	W 13-10	1/21/2006	@ Buffalo	L 10-13
4/2/1999	vs. Baltimore	W 16-15	1/23/2003	@ Ottawa	W 15-6	1/27/2006	vs. Edmonton	W 14-8
4/9/1999	@ NY Saints	W 10-9	1/24/2003	vs. Buffalo	W 17-13	2/5/2006	@ Calgary	W 14-10
4/16/1999	vs. Philadelphia	W 13-2*	2/1/2003	@ Philadelphia	W 13-9	2/10/2006	vs. Rochester	W 11-10
4/23/1999	vs. Rochester	W 13-10*\$	2/7/2003	vs. Ottawa	W 13-10	2/11/2006	@ Edmonton	W 13-11
			2/8/2003	@ Buffalo	L 8-14	2/24/2006	vs. Philadelphia	W 12-11
2000 SEASOI			2/14/2003	@ Vancouver Ravens	W 12-10	3/3/2006	vs. Minnesota	W 13-8
Date	Opponent	Result	2/22/2003	vs. Rochester	W 11-10	3/4/2006	@ Philadelphia	L 12-14
1/8/2000	@ Buffalo	W 17-14	2/28/2003	vs. Calgary	W 15-6	3/11/2006	@ Buffalo	W 10-8
1/21/2000	vs. NY Saints	W 9-5	3/7/2003	vs. Vancouver Ravens	W 11-7	3/25/2006	vs. Calgary	L 9-11
1/28/2000	@ Pittsburgh CrosseFire		3/14/2003	@ Rochester	L 10-13	4/1/2006	@ Minnesota	L 9-10
2/5/2000	@ Rochester	L 9-14	3/21/2003 4/13/2003	vs. Philadelphia vs. Colorado	W 12-9 L 10-13	4/8/2006 4/15/2006	vs. Philadelphia @ Rochester	W 15-14 L 7-10
2/11/2000	vs. Rochester	W 11-10	4/26/2003	vs. Colorado	W 15-11*	4/13/2006	@ Rochester	L 8-16*
2/26/2000	vs. Buffalo	L 12-18	5/3/2003	@ Rochester	W 8-6*\$	4/22/2000	@ Rochester	L 0-10
3/3/2000	vs. Syracuse	W 15-10	3/3/2003	w Rochester	νν o-o φ	2007 SEASO	nu -	
3/11/2000	@ Albany	L 7-8		u			Opponent	Result
3/25/2000	@ Philadelphia	W 15-13	2004 SEASOI		D 1.	Date	@ Rochester	L 6-10
3/31/2000	vs. Pittsburgh CrosseFire		Date	Opponent	Result	1/13/2007	-	L 15-10 L 15-19
4/8/2000	vs. Albany	W 17-8	1/10/2004	@ Rochester	L 8-13	1/20/2007 1/27/2007	vs. Rochester @ Philadelphia	L 15-19 L 9-10
4/15/2000	@ Syracuse	W 25-11	1/16/2004	vs. Calgary	W 18-12		@ Buffalo	W 14-10
4/22/2000	vs. Philadelphia	W 14-10*	1/23/2004	vs. Vancouver Ravens	W 17-12	2/2/2007 2/3/2007	w Bullalo vs. Buffalo	W 13-8
5/6/2000	vs. Rochester	W 14-13*\$	1/31/2004	@ Rochester	L 10-11	2/18/2007	vs. Guitalo vs. Chicago	W 11-10
2001 05400**	,		2/7/2004	vs. Philadelphia	L 8-10	2/18/2007	@ Calgary	W 12-9
2001 SEASON		ъ 1.	2/13/2004	vs. Buffalo	L 9-13	2/24/2007	w Calgary vs. Calgary	L 13-17
Date	Opponent	Result	2/20/2004	@ Vancouver Ravens	W 15-6	3/3/2007	@ NY Titans	L 10-13
12/21/2000	vs. Ottawa	W 17-7	2/27/2004	vs. Philadelphia @ Philadelphia	W 18-15 W 11-10	3/16/2007	@ Edmonton	L 9-12
12/31/2000	@ Washington Power	L 12-13	2/28/2004 3/5/2004	@ Pulladelphia @ Buffalo	W 11-10 W 13-11	3/17/2007	vs. Colorado	L 12-13
1/5/2001	@ Ottawa	W 16-7	3/5/2004 3/12/2004	@ випаю vs. Rochester	W 13-11 W 13-9	3/23/2007	@ Minnesota	W 13-6
1/11/2001	vs. Albany	W 7-4		@ Philadelphia		3/30/2007	vs. Philadelphia	W 15-6
1/26/2001	vs. Washington Power	L 13-16	3/13/2004 3/26/2004	@ Philadelphia vs. Buffalo	W 12-10 W 14-11	4/6/2007	vs. Minnesota	L 11-13
1/27/2001	@ Buffalo	W 14-13	3/26/2004 3/27/2004	vs. Випаю @ Buffalo	W 14-11 W 15-9	4/7/2007	@ Chicago	L 13-15
2/3/2001	@ NY Saints	W 14-9	4/2/2004	@ Calgary	L 10-11	4/14/2007	vs. NY Titans	L 11-12
2/9/2001	vs. Philadelphia	W 17-11	4/2/2004 4/9/2004	w Caigary vs. Rochester	L 10-11 L 11-13	4/20/2007	@ Rochester	L 6-10*
2/17/2001	@ Rochester	L 7-12	4/25/2004	vs. Rochester vs. Buffalo	L 11-13 L 10-19*	_,,	C	2010
2/25/2001	vs. NY Saints	W 10-9	1/23/2004	, o. Dunaio	L 10-17			
3/10/2001	@ Philadelphia@ Columbus	W 11-7 W 8-5						
3/16/2001 3/31/2001	vs. Columbus	W 11-8						
4/5/2001	vs. Rochester	W 11-8 W 11-4					SCHEDULE KEY	
4/3/2001 4/21/2001	vs. Washington Power	W 10-9*				*-Playoffs	OUNLEGEL RET	
4/27/2001	vs. Philadelphia	L 8-9*\$, 20	onship Game	
1,2,,2001	.o. i iiiaacipiiia	ΔЭЭΨ				m-mini-ga		
						mini gu		

2008 SEASO	N		2010 SEASON	ı		2012 SEASOI	٧	
Date	Opponent	Result	Date	Opponent	Result	Date	Opponent	Result
1/5/2008	@ Chicago	W 11-9	1/9/2010	@ Boston	W 17-7	1/8/2012	vs. Calgary	L 9-12
1/11/2008	vs. Minnesota	L 16-17	1/15/2010	vs. Boston	W 8-7	1/14/2012	@ Buffalo	L 10-14
1/12/2008	@ Minnesota	L 4-11	1/23/2010	vs. Rochester	W 17-3	1/27/2012	vs. Rochester	W 13-11
1/19/2008	@ Edmonton	W 14-9	1/30/2010	@ Rochester	L 8-16	1/28/2012	@ Calgary	W 14-13
1/26/2008	vs. NY Titans	W 14-10	2/5/2010	vs. Philadelphia	W 19-11	2/4/2012	@ Philadelphia	W 15-6
2/9/2008	@ Rochester	L 4-11	2/6/2010	@ Buffalo	W 14-10	2/18/2012	vs. Philadelphia	L 8-14
2/15/2008	vs. Buffalo	W 11-8	2/12/2010	vs. Edmonton	W 16-7	2/24/2012	vs. Rochester	W 16-12
3/1/2008	vs. Calgary	W 9-7	2/14/2010	@ Calgary	L 8-10	3/3/2012	vs. Washington Stealth	L 9-14
3/14/2008	vs. NY Titans	L 10-14	2/21/2010	@ Edmonton	L 13-14	3/9/2012	vs. Philadelphia	L 10-12
3/21/2008	vs. Edmonton	W 14-9	2/27/2010	vs. Orlando	L 12-16	3/16/2012	vs. Buffalo	L 14-21
3/22/2008	@ Buffalo	W 13-9	3/12/2010	vs. Buffalo	L 10-11	3/24/2012	@ Rochester	W 13-7
4/5/2008	vs. Rochester	L 6-9	3/27/2010	@ Orlando	L 8-10	3/31/2012	@ Buffalo	W 15-9
4/6/2008	@ Philadelphia	L 9-11	4/2/2010	vs. Calgary	W 9-8	4/7/2012	vs. Edmonton	W 12-8
4/12/2008	vs. Chicago	L 12-13	4/3/2010	@ Philadelphia	W 13-6	4/14/2012	@ Colorado	L 12-19
4/19/2008	@ Calgary	L 11-12	4/10/2010	@ Buffalo	L 10-13	4/20/2012	@ Washington Stealth	W 16-13
4/27/2008	vs. Philadelphia	L 14-15	4/16/2010	vs. Rochester	W 15-7	4/28/2012	@ Edmonton	W 12-11
	1		5/1/2010	vs. Buffalo	W 13-11*	5/5/2012	vs. Buffalo	W 7-6*
2009 SEASO	N .		5/8/2010	@ Orlando	W 15-10*	5/12/2012	vs. Rochester	L 13-17*
Date	Opponent	Result	5/15/2010	@ Washington Stealth	L 11-15*\$			
1/3/2009	@ NY Titans	W 15-14				2013 SEASOI	V	
1/10/2009	vs. Buffalo	L 6-8	2011 SEASON	1		Date	Opponent	Result
		L 9-16	Date	Opponent	Result	1/12/2013	@ Calgary	W 13-11
1/17/2009 1/31/2009	vs. Calgary @ Rochester	L 9-16 L 11-13		Opponent vs. Edmonton	Result W 13-7	1/12/2013 1/13/2013	@ Calgary @ Edmonton	W 13-11 W 10-9
1/17/2009 1/31/2009	vs. Calgary		Date 1/8/2011	**	W 13-7	1/13/2013	@ Edmonton	W 10-9
1/17/2009	vs. Calgary @ Rochester	L 11-13	Date	vs. Edmonton				
1/17/2009 1/31/2009 2/7/2009 2/14/2009	vs. Calgary @ Rochester vs. Edmonton	L 11-13 W 16-9 L 10-25	Date 1/8/2011 1/15/2011 1/21/2011	vs. Edmonton @ Rochester	W 13-7 W 12-9	1/13/2013 1/19/2013 1/25/2013	@ Edmonton vs. Philadelphia	W 10-9 L 7-8 W 13-12
1/17/2009 1/31/2009 2/7/2009	vs. Calgary @ Rochester vs. Edmonton @ Buffalo	L 11-13 W 16-9	Date 1/8/2011 1/15/2011	vs. Edmonton @ Rochester vs. Boston	W 13-7 W 12-9 W 15-14	1/13/2013 1/19/2013	@ Edmontonvs. Philadelphiavs. Minnesota	W 10-9 L 7-8
1/17/2009 1/31/2009 2/7/2009 2/14/2009 2/20/2009	vs. Calgary @ Rochester vs. Edmonton @ Buffalo vs. Buffalo	L 11-13 W 16-9 L 10-25 L 16-17	Date 1/8/2011 1/15/2011 1/21/2011 1/22/2011	vs. Edmonton @ Rochester vs. Boston @ Buffalo	W 13-7 W 12-9 W 15-14 L 14-15	1/13/2013 1/19/2013 1/25/2013 1/26/2013	@ Edmontonvs. Philadelphiavs. Minnesota@ Rochester	W 10-9 L 7-8 W 13-12 W 11-7
1/17/2009 1/31/2009 2/7/2009 2/14/2009 2/20/2009 2/27/2009	vs. Calgary @ Rochester vs. Edmonton @ Buffalo vs. Buffalo vs. Minnesota	L 11-13 W 16-9 L 10-25 L 16-17 L 10-13	Date 1/8/2011 1/15/2011 1/21/2011 1/22/2011 1/29/2011	vs. Edmonton @ Rochester vs. Boston @ Buffalo vs. Buffalo @ Boston	W 13-7 W 12-9 W 15-14 L 14-15 W 8-5	1/13/2013 1/19/2013 1/25/2013 1/26/2013 2/2/2013	@ Edmontonvs. Philadelphiavs. Minnesota@ Rochester@ Buffalo@ Minnesota	W 10-9 L 7-8 W 13-12 W 11-7 W 14-12
1/17/2009 1/31/2009 2/7/2009 2/14/2009 2/20/2009 2/27/2009 2/28/2009	vs. Calgary @ Rochester vs. Edmonton @ Buffalo vs. Buffalo vs. Minnesota @ Rochester	L 11-13 W 16-9 L 10-25 L 16-17 L 10-13 L 10-18 W 9-8	Date 1/8/2011 1/15/2011 1/21/2011 1/22/2011 1/29/2011 2/5/2011	vs. Edmonton @ Rochester vs. Boston @ Buffalo vs. Buffalo	W 13-7 W 12-9 W 15-14 L 14-15 W 8-5 L 7-9	1/13/2013 1/19/2013 1/25/2013 1/26/2013 2/2/2013 2/8/2013	@ Edmonton vs. Philadelphia vs. Minnesota @ Rochester @ Buffalo	W 10-9 L 7-8 W 13-12 W 11-7 W 14-12 L 12-13
1/17/2009 1/31/2009 2/7/2009 2/14/2009 2/20/2009 2/27/2009 2/28/2009 3/14/2009	vs. Calgary @ Rochester vs. Edmonton @ Buffalo vs. Buffalo vs. Minnesota @ Rochester @ Boston	L 11-13 W 16-9 L 10-25 L 16-17 L 10-13 L 10-18	Date 1/8/2011 1/15/2011 1/21/2011 1/22/2011 1/29/2011 2/5/2011 2/12/2011	vs. Edmonton @ Rochester vs. Boston @ Buffalo vs. Buffalo @ Boston vs. Calgary	W 13-7 W 12-9 W 15-14 L 14-15 W 8-5 L 7-9 W 9-8	1/13/2013 1/19/2013 1/25/2013 1/26/2013 2/2/2013 2/8/2013 2/15/2013	 @ Edmonton vs. Philadelphia vs. Minnesota @ Rochester @ Buffalo @ Minnesota vs. Calgary 	W 10-9 L 7-8 W 13-12 W 11-7 W 14-12 L 12-13 W 17-12
1/17/2009 1/31/2009 2/7/2009 2/14/2009 2/20/2009 2/27/2009 2/28/2009 3/14/2009 3/21/2009	vs. Calgary @ Rochester vs. Edmonton @ Buffalo vs. Buffalo vs. Minnesota @ Rochester @ Boston vs. Rochester	L 11-13 W 16-9 L 10-25 L 16-17 L 10-13 L 10-18 W 9-8 W 16-10	Date 1/8/2011 1/15/2011 1/21/2011 1/22/2011 1/29/2011 2/5/2011 2/12/2011 2/18/2011	vs. Edmonton @ Rochester vs. Boston @ Buffalo vs. Buffalo @ Boston vs. Calgary vs. Rochester	W 13-7 W 12-9 W 15-14 L 14-15 W 8-5 L 7-9 W 9-8 W 10-5	1/13/2013 1/19/2013 1/25/2013 1/26/2013 2/2/2013 2/8/2013 2/15/2013 2/28/2013	 @ Edmonton vs. Philadelphia vs. Minnesota @ Rochester @ Buffalo @ Minnesota vs. Calgary vs. Buffalo 	W 10-9 L 7-8 W 13-12 W 11-7 W 14-12 L 12-13 W 17-12 L 13-15
1/17/2009 1/31/2009 2/7/2009 2/14/2009 2/20/2009 2/27/2009 2/28/2009 3/14/2009 3/21/2009 3/27/2009	vs. Calgary @ Rochester vs. Edmonton @ Buffalo vs. Buffalo vs. Minnesota @ Rochester @ Boston vs. Rochester @ Calgary	L 11-13 W 16-9 L 10-25 L 16-17 L 10-13 L 10-18 W 9-8 W 16-10 W 12-10	Date 1/8/2011 1/15/2011 1/21/2011 1/22/2011 1/29/2011 2/5/2011 2/12/2011 2/18/2011 2/19/2011	vs. Edmonton @ Rochester vs. Boston @ Buffalo vs. Buffalo @ Boston vs. Calgary vs. Rochester @ Rochester @ Philadelphia	W 13-7 W 12-9 W 15-14 L 14-15 W 8-5 L 7-9 W 9-8 W 10-5 W 13-6	1/13/2013 1/19/2013 1/25/2013 1/26/2013 2/2/2013 2/8/2013 2/15/2013 2/28/2013 3/8/2013	 @ Edmonton vs. Philadelphia vs. Minnesota @ Rochester @ Buffalo @ Minnesota vs. Calgary vs. Buffalo vs. Colorado 	W 10-9 L 7-8 W 13-12 W 11-7 W 14-12 L 12-13 W 17-12 L 13-15 W 14-10
1/17/2009 1/31/2009 2/7/2009 2/14/2009 2/20/2009 2/27/2009 2/28/2009 3/14/2009 3/21/2009 3/27/2009 3/28/2009	vs. Calgary @ Rochester vs. Edmonton @ Buffalo vs. Buffalo vs. Minnesota @ Rochester @ Boston vs. Rochester @ Calgary @ Edmonton vs. Boston	L 11-13 W 16-9 L 10-25 L 16-17 L 10-13 L 10-18 W 9-8 W 16-10 W 12-10 L 12-16	Date 1/8/2011 1/15/2011 1/21/2011 1/22/2011 1/29/2011 2/5/2011 2/12/2011 2/18/2011 2/19/2011 2/26/2011	vs. Edmonton @ Rochester vs. Boston @ Buffalo vs. Buffalo @ Boston vs. Calgary vs. Rochester @ Rochester @ Philadelphia vs. Philadelphia	W 13-7 W 12-9 W 15-14 L 14-15 W 8-5 L 7-9 W 9-8 W 10-5 W 13-6 W 16-13	1/13/2013 1/19/2013 1/25/2013 1/26/2013 2/2/2013 2/8/2013 2/15/2013 2/28/2013 3/8/2013 3/16/2013	 @ Edmonton vs. Philadelphia vs. Minnesota @ Rochester @ Buffalo @ Minnesota vs. Calgary vs. Buffalo vs. Colorado @ Philadelphia 	W 10-9 L 7-8 W 13-12 W 11-7 W 14-12 L 12-13 W 17-12 L 13-15 W 14-10 W 13-8
1/17/2009 1/31/2009 2/7/2009 2/14/2009 2/20/2009 2/27/2009 2/28/2009 3/14/2009 3/21/2009 3/27/2009 4/3/2009	vs. Calgary @ Rochester vs. Edmonton @ Buffalo vs. Buffalo vs. Minnesota @ Rochester @ Boston vs. Rochester @ Calgary @ Edmonton	L 11-13 W 16-9 L 10-25 L 16-17 L 10-13 L 10-18 W 9-8 W 16-10 W 12-10 L 12-16 L 13-14	Date 1/8/2011 1/15/2011 1/21/2011 1/22/2011 1/29/2011 2/5/2011 2/12/2011 2/18/2011 2/19/2011 2/26/2011 3/4/2011	vs. Edmonton @ Rochester vs. Boston @ Buffalo vs. Buffalo @ Boston vs. Calgary vs. Rochester @ Rochester @ Philadelphia vs. Philadelphia @ Calgary	W 13-7 W 12-9 W 15-14 L 14-15 W 8-5 L 7-9 W 9-8 W 10-5 W 13-6 W 16-13 W 15-10	1/13/2013 1/19/2013 1/25/2013 1/26/2013 2/2/2013 2/8/2013 2/15/2013 2/28/2013 3/8/2013 3/16/2013 3/24/2013	@ Edmonton vs. Philadelphia vs. Minnesota @ Rochester @ Buffalo @ Minnesota vs. Calgary vs. Buffalo vs. Colorado @ Philadelphia vs. Edmonton	W 10-9 L 7-8 W 13-12 W 11-7 W 14-12 L 12-13 W 17-12 L 13-15 W 14-10 W 13-8 L 12-17
1/17/2009 1/31/2009 2/7/2009 2/14/2009 2/20/2009 2/27/2009 2/28/2009 3/14/2009 3/21/2009 3/27/2009 3/28/2009 4/3/2009 4/11/2009	vs. Calgary @ Rochester vs. Edmonton @ Buffalo vs. Buffalo vs. Minnesota @ Rochester @ Boston vs. Rochester @ Calgary @ Edmonton vs. Boston @ Philadelphia	L 11-13 W 16-9 L 10-25 L 16-17 L 10-13 L 10-18 W 9-8 W 16-10 W 12-10 L 12-16 L 13-14 L 14-16	Date 1/8/2011 1/15/2011 1/21/2011 1/22/2011 1/29/2011 2/5/2011 2/12/2011 2/18/2011 2/19/2011 2/26/2011 3/4/2011 3/25/2011	vs. Edmonton @ Rochester vs. Boston @ Buffalo vs. Buffalo @ Boston vs. Calgary vs. Rochester @ Rochester @ Philadelphia vs. Philadelphia	W 13-7 W 12-9 W 15-14 L 14-15 W 8-5 L 7-9 W 9-8 W 10-5 W 13-6 W 16-13 W 15-10 L 9-14	1/13/2013 1/19/2013 1/25/2013 1/26/2013 2/2/2013 2/8/2013 2/15/2013 2/28/2013 3/8/2013 3/16/2013 3/24/2013 3/29/2013	@ Edmonton vs. Philadelphia vs. Minnesota @ Rochester @ Buffalo @ Minnesota vs. Calgary vs. Buffalo vs. Colorado @ Philadelphia vs. Edmonton vs. Buffalo	W 10-9 L 7-8 W 13-12 W 11-7 W 14-12 L 12-13 W 17-12 L 13-15 W 14-10 W 13-8 L 12-17 W 18-11
1/17/2009 1/31/2009 2/7/2009 2/14/2009 2/20/2009 2/27/2009 2/28/2009 3/14/2009 3/21/2009 3/27/2009 3/28/2009 4/3/2009 4/11/2009	vs. Calgary @ Rochester vs. Edmonton @ Buffalo vs. Buffalo vs. Minnesota @ Rochester @ Boston vs. Rochester @ Calgary @ Edmonton vs. Boston @ Philadelphia	L 11-13 W 16-9 L 10-25 L 16-17 L 10-13 L 10-18 W 9-8 W 16-10 W 12-10 L 12-16 L 13-14 L 14-16	Date 1/8/2011 1/15/2011 1/21/2011 1/22/2011 1/29/2011 2/5/2011 2/18/2011 2/19/2011 2/26/2011 3/4/2011 3/25/2011 4/1/2011	vs. Edmonton @ Rochester vs. Boston @ Buffalo vs. Buffalo @ Boston vs. Calgary vs. Rochester @ Rochester @ Philadelphia vs. Philadelphia @ Calgary vs. Washington Stealth	W 13-7 W 12-9 W 15-14 L 14-15 W 8-5 L 7-9 W 9-8 W 10-5 W 13-6 W 16-13 W 15-10 L 9-14 W 13-12	1/13/2013 1/19/2013 1/25/2013 1/26/2013 2/2/2013 2/8/2013 2/15/2013 2/28/2013 3/8/2013 3/16/2013 3/24/2013 3/29/2013 3/30/2013	@ Edmonton vs. Philadelphia vs. Minnesota @ Rochester @ Buffalo @ Minnesota vs. Calgary vs. Buffalo vs. Colorado @ Philadelphia vs. Edmonton vs. Buffalo @ Rochester	W 10-9 L 7-8 W 13-12 W 11-7 W 14-12 L 12-13 W 17-12 L 13-15 W 14-10 W 13-8 L 12-17 W 18-11 L 8-12
1/17/2009 1/31/2009 2/7/2009 2/14/2009 2/20/2009 2/27/2009 2/28/2009 3/14/2009 3/21/2009 3/27/2009 3/28/2009 4/3/2009 4/11/2009	vs. Calgary @ Rochester vs. Edmonton @ Buffalo vs. Buffalo vs. Minnesota @ Rochester @ Boston vs. Rochester @ Calgary @ Edmonton vs. Boston @ Philadelphia	L 11-13 W 16-9 L 10-25 L 16-17 L 10-13 L 10-18 W 9-8 W 16-10 W 12-10 L 12-16 L 13-14 L 14-16	Date 1/8/2011 1/15/2011 1/21/2011 1/22/2011 1/29/2011 2/5/2011 2/12/2011 2/19/2011 2/19/2011 3/4/2011 3/25/2011 4/1/2011 4/2/2011	vs. Edmonton @ Rochester vs. Boston @ Buffalo vs. Buffalo @ Boston vs. Calgary vs. Rochester @ Rochester @ Philadelphia vs. Philadelphia @ Calgary vs. Washington Stealth @ Philadelphia	W 13-7 W 12-9 W 15-14 L 14-15 W 8-5 L 7-9 W 9-8 W 10-5 W 13-6 W 16-13 W 15-10 L 9-14 W 13-12 L 11-12	1/13/2013 1/19/2013 1/25/2013 1/26/2013 2/2/2013 2/8/2013 2/15/2013 2/28/2013 3/8/2013 3/16/2013 3/24/2013 3/29/2013 4/7/2013	@ Edmonton vs. Philadelphia vs. Minnesota @ Rochester @ Buffalo @ Minnesota vs. Calgary vs. Buffalo vs. Colorado @ Philadelphia vs. Edmonton vs. Buffalo @ Rochester vs. Rochester	W 10-9 L 7-8 W 13-12 W 11-7 W 14-12 L 12-13 W 17-12 L 13-15 W 14-10 W 13-8 L 12-17 W 18-11 L 8-12 W 10-9
1/17/2009 1/31/2009 2/7/2009 2/14/2009 2/20/2009 2/27/2009 2/28/2009 3/14/2009 3/21/2009 3/27/2009 3/28/2009 4/3/2009 4/11/2009	vs. Calgary @ Rochester vs. Edmonton @ Buffalo vs. Buffalo vs. Minnesota @ Rochester @ Boston vs. Rochester @ Calgary @ Edmonton vs. Boston @ Philadelphia	L 11-13 W 16-9 L 10-25 L 16-17 L 10-13 L 10-18 W 9-8 W 16-10 W 12-10 L 12-16 L 13-14 L 14-16	Date 1/8/2011 1/15/2011 1/21/2011 1/22/2011 1/29/2011 2/5/2011 2/12/2011 2/19/2011 2/19/2011 3/4/2011 3/25/2011 4/1/2011 4/2/2011 4/8/2011	vs. Edmonton @ Rochester vs. Boston @ Buffalo vs. Buffalo @ Boston vs. Calgary vs. Rochester @ Rochester @ Philadelphia vs. Philadelphia @ Calgary vs. Washington Stealth @ Philadelphia vs. Buffalo	W 13-7 W 12-9 W 15-14 L 14-15 W 8-5 L 7-9 W 9-8 W 10-5 W 13-6 W 16-13 W 15-10 L 9-14 W 13-12 L 11-12 L 8-11	1/13/2013 1/19/2013 1/25/2013 1/26/2013 2/2/2013 2/8/2013 2/15/2013 3/8/2013 3/16/2013 3/24/2013 3/29/2013 3/30/2013 4/7/2013 4/13/2013	@ Edmonton vs. Philadelphia vs. Minnesota @ Rochester @ Buffalo @ Minnesota vs. Calgary vs. Buffalo vs. Colorado @ Philadelphia vs. Edmonton vs. Buffalo @ Rochester vs. Rochester	W 10-9 L 7-8 W 13-12 W 11-7 W 14-12 L 12-13 W 17-12 L 13-15 W 14-10 W 13-8 L 12-17 W 18-11 L 8-12 W 10-9 L 9-10
1/17/2009 1/31/2009 2/7/2009 2/14/2009 2/20/2009 2/27/2009 2/28/2009 3/14/2009 3/21/2009 3/27/2009 3/28/2009 4/3/2009 4/11/2009	vs. Calgary @ Rochester vs. Edmonton @ Buffalo vs. Buffalo vs. Minnesota @ Rochester @ Boston vs. Rochester @ Calgary @ Edmonton vs. Boston @ Philadelphia	L 11-13 W 16-9 L 10-25 L 16-17 L 10-13 L 10-18 W 9-8 W 16-10 W 12-10 L 12-16 L 13-14 L 14-16	Date 1/8/2011 1/15/2011 1/21/2011 1/22/2011 1/29/2011 2/5/2011 2/12/2011 2/19/2011 2/19/2011 2/26/2011 3/4/2011 4/1/2011 4/2/2011 4/8/2011 4/1/2011 4/8/2011	vs. Edmonton @ Rochester vs. Boston @ Buffalo vs. Buffalo @ Boston vs. Calgary vs. Rochester @ Rochester @ Philadelphia vs. Philadelphia @ Calgary vs. Washington Stealth @ Philadelphia vs. Buffalo @ Edmonton	W 13-7 W 12-9 W 15-14 L 14-15 W 8-5 L 7-9 W 9-8 W 10-5 W 13-6 W 16-13 W 15-10 L 9-14 W 13-12 L 11-12 L 8-11 L 14-18	1/13/2013 1/19/2013 1/25/2013 1/26/2013 2/2/2013 2/8/2013 2/15/2013 3/8/2013 3/16/2013 3/24/2013 3/29/2013 3/30/2013 4/7/2013 4/13/2013	@ Edmonton vs. Philadelphia vs. Minnesota @ Rochester @ Buffalo @ Minnesota vs. Calgary vs. Buffalo vs. Colorado @ Philadelphia vs. Edmonton vs. Buffalo @ Rochester vs. Rochester	W 10-9 L 7-8 W 13-12 W 11-7 W 14-12 L 12-13 W 17-12 L 13-15 W 14-10 W 13-8 L 12-17 W 18-11 L 8-12 W 10-9 L 9-10



2014 SEASON	1		2015 SEASOI	V		2016 SEASOI	V	
Date	Opponent	Result	Date	Opponent	Result	Date	Opponent	Result
1/3/2014	vs. Calgary	W 16-11	1/3/2015	@ Rochester	W 13-12	1/9/2016	@ Georgia	L 7-12
1/10/2014	@ Buffalo	L 10-12	1/10/2015	@ Vancouver Stealth	W 20-11	1/14/2016	vs. Rochester	L 7-12
1/18/2014	@ Rochester	L 8-12	1/23/2015	vs. Buffalo	W 13-11	1/16/2016	@ Rochester	L 5-12
1/31/2014	vs. Vancouver Stealth	W 17-12	1/24/2015	@ Rochester	L 6-8	1/23/2016	@ Buffalo	L 6-12
2/1/2014	@ Buffalo	L 10-12	1/31/2015	vs. Calgary	W 12-11	1/29/2016	vs. Georgia	L 17-20
2/7/2014	vs. Philadelphia	W 20-10	2/13/2015	@ Minnesota	W 16-4	2/14/2016	@ NE Black Wolves	L 16-17
2/15/2014	vs. Rochester	L 9-17	2/14/2015	vs. Minnesota	W 14-9	2/19/2016	vs. Buffalo	W 14-12
2/22/2014	vs. Minnesota	W 14-12	2/20/2015	vs. NE Black Wolves	W 13-12	2/27/2016	vs. Rochester	W 17-6
2/28/2014	@ Edmonton	L 10-11	2/27/2015	@ Edmonton	W 16-15	3/11/2016	vs. Calgary	L 10-15
3/1/2014	@ Calgary	L 13-19	3/6/2015	@ Colorado	W 17-9	3/13/2016	vs. Vancouver Stealth	W 9-6
3/15/2014	vs. Rochester	L 12-17	3/13/2015	@ Buffalo	L 12-15	3/25/2016	vs. Saskatchewan	L 9-11
3/16/2014	@ Minnesota	W 9-8	3/14/2015	vs. Buffalo	W 11-10	3/26/2016	@ Saskatchewan	L 8-13
3/22/2014	@ Philadelphia	L 13-14	3/21/2015	vs. Edmonton	L 9-11	4/2/2016	@ Vancouver Stealth	W 13-11
3/30/2014	vs. Edmonton	L 10-13	3/28/2015	@ Calgary	W 12-10	4/9/2016	vs. NE Black Wolves	L 10-14
4/5/2014	@ Vancouver Stealth	W 17-9	4/3/2015	vs. Rochester	L 7-11	4/15/2016	vs. Buffalo	W 12-9
4/12/2014	vs. Philadelphia	W 10-9	4/10/2015	vs. Vancouver Stealth	W 14-7	4/16/2016	@ Buffalo	L 8-14
4/18/2014	vs. Buffalo	W 13-9	4/17/2015	vs. NE Black Wolves	W 15-12	4/23/2016	@ Colorado	L 5-10
4/26/2014	@ Minnesota	W 8-6	5/1/2015	@ NE Black Wolves	W 10-7	4/30/2016	@ Calgary	L 17-18
5/3/2014	vs. Buffalo	L 13-15*	5/16/2015	@ Rochester	L 9-10*			
			5/23/2015	vs. Rochester	W 11-8*			
			5/23/2015	vs. Rochester	W 8-2*m			
			5/30/2015	vs. Edmonton	L 9-15*\$			
			6/5/2015	@ Edmonton	L 10-11*\$			



TEAM INFORMATION



President/General Manager



JAMIE BATLE Head Coach



TREVOR MCMANUS

Media	Relations
Media	Relations

		Tricula relations
Team Owners:		Bill & Denise Watkins
President and General Manager:		Doug Locker
Chief Financial Officer:		David Takata
Vice President, Lacrosse Operations:		Brad Hock
Head Coach/Assistant General Manager:		Jamie Batley
Assistant Coaches:	Da	ve Evans, Clay Richardson, Jim Milligan
Scouts:	Jak	ke Henhawk, Joe Romano, Kyle Sorensen
Director of Lacrosse Operations:		Brad Hock
Media Relations:		Trevor McManus
E-Mail:		media@stealthlax.com
Broadcast Partners:		TSN, TSN GO

TEAM INFORMATION

Home Arena/Seating Capacity	Langley Events Centre/5,276
NLL Team Established	
Colors	Black, Red, White



2017 SCHEDULE

Date	Time	Away	Home
6-Jan	9:00 PM	Vancouver	Calgary
7-Jan	9:00 PM	Vancouver	Colorado
14-Jan	10:00 PM	Calgary	Vancouver
21-Jan	7:30 PM	Vancouver	Buffalo
27-Jan	8:30 PM	Vancouver	Saskatchewan
28-Jan	10:00 PM	Georgia	Vancouver
12-Feb	10:00 PM	Colorado	Vancouver
18-Feb	9:00 PM	Vancouver	Calgary
25-Feb	10:00 PM	Rochester	Vancouver
4-Mar	11:00 PM	Saskatchewan	Vancouver
12-Mar	8:00 PM	Vancouver	Colorado
17-Mar	10:30 PM	Buffalo	Vancouver
25-Mar	7:00 PM	Vancouver	Toronto
31-Mar	10:30 PM	Toronto	Vancouver
8-Apr	9:30 PM	Vancouver	Saskatchewan
15-Apr	10:00 PM	Calgary	Vancouver
22-Apr	10:00 PM	Colorado	Vancouver
29-Apr	7:00 PM	Vancouver	New England

2016 RESULTS

Regular Season Record: 5-13 • Playoffs: DNQ

Regui	in ocuson recorn s	13 - 1 шуода. Бид
Date	Away	Home
9-Jan	Vancouver 7	New England 17
15-Jan	Saskatchewan 11	Vancouver 13
23-Jan	Vancouver 5	Colorado 14
30-Jan	Calgary 15	Vancouver 13
6-Feb	Vancouver 15	Colorado 7
13-Feb	Rochester 16	Vancouver 15
20-Feb	Vancouver 14	Calgary 13
27-Feb	Colorado 11	Vancouver 10
5-Mar	Vancouver 8	Buffalo 13
13-Mar	Toronto 9	Vancouver 6
19-Mar	Vancouver 16	Saskatchewan 24
25-Mar	Buffalo 17	Vancouver 10
2-Apr	Vancouver 11	Toronto 13
9-Apr	Calgary 16	Vancouver 12
16-Apr	Vancouver 13	Calgary 12
23-Apr	Vancouver 14	Saskatchewan 12
29-Apr	Colorado 11	Vancouver 10
30-Apr	Georgia 14	Vancouver 6

						201	6 REGL	JLAR S	<i>SEASOI</i>	V STA	TISTIC	S							
#	PLAYER	POS	GP GP	G	A	PTS	PIM	PPG	PPA	SHG	SHA	GWG	LB	TO	FT	S	SPCT	SOG	FO
10	Duch, Rhys	F	18	48	63	111	8	12	20	1	1	0	83	60	5	271	.177	193	0-0
18	Schuss, Logan	F	15	29	57	86	15	6	21	1	0	1	82	52	2	189	.153	146	0-0
15	Small, Corey	F	18	37	47	84	0	9	13	0	1	3	63	41	0	262	.141	170	0-0
13	Billings, Garrett	F	11	13	47	60	0	6	9	0	0	0	52	25	1	118	.110	71	0-0
55	McCready, Joel	F	18	29	19	48	45	5	2	0	1	0	64	46	3	143	.203	122	1-1
78	Durston, Jordan	F	17	17	21	38	27	2	3	0	0	0	53	32	4	66	.258	48	0-0
9	Bal, Keegan	F	8	2	14	16	5	0	3	0	0	0	21	9	3	61	.033	44	0-0
20	Cornwall, Travis	T	15	5	6	11	0	1	1	0	0	0	74	13	15	22	.227	14	0-0
5	Smith, Cliff	T	11	4	5	9	20	1	0	0	0	1	17	7	4	37	.108	31	1-2
19	Salt, Justin	T	16	3	5	8	14	0	0	0	0	0	53	17	18	19	.158	13	0-0
23	Hoggarth, Thomas	T	8	5	2	7	0	0	0	0	0	0	15	6	4	12	.417	9	0-0
88	Hawksbee, Ian	D	18	1	6	7	20	0	0	0	1	0	119	6	19	6	.167	4	0-0
4	ODougherty, Chris	D	18	1	5	6	37	0	1	0	0	0	48	12	11	5	.200	5	0-0
6	Hodgson, Curtis	D	18	0	5	5	8	0	0	0	0	0	39	6	9	5	.000	4	0-1
3	Moleski, Jeff	D	17	0	5	5	36	0	0	0	0	0	95	18	17	8	.000	6	8-11
2	Beers, Matt	D	14	0	5	5	56	0	0	0	0	0	88	12	22	12	.000	8	2-2
00	Richards, Tyler	G	13	0	5	5	2	0	1	0	0	0	14	0	0	1	.000	0	0-0
91	Garrison, Tyler	T	7	2	2	4	19	1	0	0	0	0	28	13	11	10	.200	8	10-18
	X Hass, Tyler	T	7	1	3	4	17	1	0	0	0	0	31	5	8	6	.167	5	0-2
61	Penney, Eric	G	11	0	3	3	2	0	1	0	0	0	8	1	0	0	.000	0	0-0
32	McMichael, Mitch	T	10	0	2	2	8	0	0	0	0	0	51	19	9	12	.000	10	146-264
16	Wagner, Ryan	D	8	1	0	1	10	0	0	0	0	0	29	6	9	4	.250	3	0-0
43	Toll, Jarrett	T	8	0	1	1	5	0	0	0	0	0	44	5	8	6	.000	1	82-211
	X Clelland, Brandor	ı T	4	0	0	0	2	0	0	0	0	0	13	4	3	3	.000	1	0-0
42	Smith, Rory	D	3	0	0	0	10	0	0	0	0	0	3	1	7	0	.000	0	0-0
	X Levis, Chris	G	2	0	0	0	0	0	0	0	0	0	0	0	0	0	.000	0	0-0
	X Jonathan, Brier	D	1	0	0	0	0	0	0	0	0	0	1	0	0	0	.000	0	0-0
	X Goodwin, Conno	r F	0	0	0	0	0	0	0	0	0	0	0	0	0	0	.000	0	0-0
	X Henderson, Tim	D	0	0	0	0	0	0	0	0	0	0	0	0	0	0	.000	0	0-0
	TOTALS:	-	18	198	328	526	390	44	75	2	4	5	1188	416	192	1278	.155	916	250-512
GOA	ALTENDER																		
#	Name	GP	MIN	W	L	GA	GAA	SV	SV%										
00	Richards, Tyler	13	605:46	3	7	131	12.98	415	.760	_									
61	Penney, Eric	18	444:10	2	6	100	13.51	270	.730										
	X Levis, Chris	5	38:32	0	0	11	17.13	27	.711										
	TOTALS:	18	-	5	13	245	13.61	712	.744										



REGULAR SEASON CAREER RECORDS

GAMES PLAYED		ASSISTS		LOOSE BALLS		FORCED TURNOV	ERS	GOALTENDER SA	VES
Name	No.	Name	No.	Name	No.	Name	No.	Name	No.
Curtis Hodgson	197	Rhys Duch	421	Eric Martin	848	Matt Beers	86	Tyler Richards	3480
Gary Rosyski	132	Gary Rosyski	280	Cam Woods	799	Mike Grimes	80	Rob Blasdell	2493
Rhys Duch	131	Josh Sanderson	246	Curtis Hodgson	684	Tyler Garrison	75	Anthony Cosmo	1942
Cam Sedgwick	120	Cam Sedgwick	236	Gary Rosyski	636	Jeff Moleski	68	Matt Roik	988
Eric Martin	114	Lewis Ratcliff	219	Rhys Duch	616	Curtis Hodgson	61	Eric Penney	530
Tyler Richards	113	Jeff Zywicki	203	Phil Sanderson	524	Justin Salt	55	Brandon Miller	514
Shaydon Santos	111	Colin Doyle	193	Mike Grimes	512	Kyle Sorensen,	51	Aaron Bold	260
Cam Woods	106	Luke Wiles	155	Rob Blasdell	508	Chris O'Doughert	y 49		
Kyle Sorensen	98	Dan Teat	93	Jim Moss	488	Ilija Gajic	47	GOALTENDER MIL	NUTES
Matt Beers	94	Corey Small	87	Bob Snider	473	Tyler Hass	34	Name	No.
								Tyler Richards	5120
GOALS		<i>POINTS</i>		FACEOFF WINS		PENALTY MINUTE	S	Rob Blasdell	3966
Name	No.	Name	No.	Name	No.	Name	No.	Anthony Cosmo	3021
Rhys Duch	313	Rhys Duch	734	Bob Snider	807	Eric Martin	401	Matt Roik	1655
Gary Rosyski	250	Gary Rosyski	530	Steve Fannell	528	Matt Beers	329	Brandon Miller	921
Jeff Zywicki	191	Lewis Ratcliff	402	Mitch McMichael	396	Shaydon Santos	254	Eric Penney	790
Lewis Ratcliff	183	Jeff Zywicki	394	Tim Booth	358	Gary Rosyski	249	Aaron Bold	399
Josh Sanderson	136	Josh Sanderson	382	Jamison Koesterer	351	Kyle Sorensen	243	Kevin Croswell	149
Mike Regan	128	Cam Sedgwick	358	Chris Cercy	212	Cam Woods	229	Nick Patterson	114
Dan Teat	125	Colin Doyle	280	Tyler Garrison	187	Jim Moss	212		
Cam Sedgwick	122	Luke Wiles	271	Shaydon Santos	164	Phil Sanderson	159		
Luke Wiles	116	Dan Teat	218	Darren Reisig	140	Chris O'Doughert	y 125		
Colin Doyle	87	Mike Regan	201	Drew Virk	125	Mike Grimes	111		

				PLAYOFF CAREER	RECORI	DS .			
GAMES PLAYED		ASSISTS		LOOSE BALLS		FORCED TURNOL	/ERS	GOALTENDER SAI	/ES
Name	No.	Name	No.	Name	No.	Name	No.	Name	No.
Kyle Sorensen	14	Rhys Duch	35	Eric Martin	83	Mike Grimes	10	Tyler Richards	439
Curtis Hodgson	14	Gary Rosyski	25	Kyle Sorensen	75	Paul Rabil	5	Anthony Cosmo	103
Tyler Richards	11	Colin Doyle	25	Mike Grimes	67	Curtis Hodgson	5	Rob Blasdell	100
Mike Grimes	11	Lewis Ratcliff	25	Rhys Duch	58	Matt Beers	4		
Cam Sedgwick	11	Cam Sedgwick	23	Jeff Zywicki	50	Craig Conn	3		
Rhys Duch	11	Jeff Zywicki	20	Paul Rabil	50	_		GOALTENDER MII	NUTES
Jeff Zywicki	Zywicki 11 Luke Wile		15	Curtis Hodgson	47	PENALTY MINUT	ES	Name	No.
Eric Martin	11	Josh Sanderson	12	Bob Snider	45	Name	No.	Tyler Richards	619
Matt Roik	9	Brett Bucktooth	10	Matt Beers	34	Eric Martin	33	Anthony Cosmo	166
Matt Beers	9	Mike Grimes	10	Cam Sedgwick	33	Kyle Sorensen	20	Rob Blasdell	161
Lewis Ratcliff	9	Tyler Richards	10			Paul Rabil	18		
				FACEOFF WINS		Matt Beers	16		
GOALS		POINTS		Name	No.	Shaydon Santos	10		
Name	No.	Name	No.	Bob Snider	82	Rhys Duch	8		
Jeff Zywicki	32	Rhys Duch	65	Tim Booth	47	Mike Grimes	8		
Rhys Duch	30	Jeff Zywicki	52	Jamison Koesterer	45	Jim Moss	7		
Lewis Ratcliff	17	Lewis Ratcliff	42	Steve Fannell	32	Luke Wiles	7		
Gary Rosyski	13	Gary Rosyski	38	Andrew Biers	13				
Cam Sedgwick	10	Cam Sedgwick	33	Chris Cercys	11				
Josh Sanderson	9	Colin Doyle	31						
Luke Wiles	9	Luke Wiles	24						
Paul Rabil	8	Josh Sanderson	21						
Dan Teat	7	Paul Rabil	17						
		Brett Bucktooth	14						
		Cliff Smith	14						

 $^{^{\}star}$ - Stats prior to 2014 season recorded before franchise relocated to Vancouver.

SINGLE-SEASON RECORDS PTS SEASON **PENALTY MINUTES GOALS** G SEASON **POINTS** PIM SEASON **FORCED TURNOVERS** FT SEASON Jeff Zywicki Colin Doyle Eric Martin 48 2008 111 2009 89 2009 Tyler Garrison 36 2014 Rhys Duch 48 2016 Rhys Duch 111 2016 Eric Martin 71 2008 Mike Grimes 27 2011 Lewis Ratcliff 46 2010 Josh Sanderson 103 2002 Matt Beers 70 2014 Ilija Gajic 26 2014 Rhys Duch 45 2013 Rhys Duch 103 2015 Matt Beers 67 2010 Tyler Hass 26 2015 Mike Regan Lewis Ratcliff Mike Grimes 44 2004 97 2010 Matt Beers 60 2013 25 2014 Gary Rosyski 44 2002 Rhys Duch 96 2013 Gary Rosyski 58 2000 Kyle Sorensen 23 2013 Rhys Duch Matt Beers Matt Beers Lewis Ratcliff 92 2016 42 2011 2011 56 23 2014 Ted Dowling 41 2000 Rhys Duch 90 2011 Kyle Sorensen 55 2008 Jeff Moleski 23 2014 Lewis Ratcliff 41 2011 Jeff Zywicki 90 2008 Jim Moss 53 2002 Matt Beers 22 2016 Rhys Duch 2015 Josh Sanderson 2004 Eric Martin 2010 Tyler Garrison 41 89 53 21 2013 Rhys Duch 89 2009 Shaydon Santos 53 2002 Ilija Gajic 21 2015 **ASSISTS** SEASON **LOOSE BALLS** SEASON **FACEOFFS WON** FOW SEASON **SAVES** SVS SEASON Colin Doyle LB 73 2009 2012 Josh Sanderson 68 2002 **Bob Snider** 202 Bob Snider 319 2012 Rob Blasdell 644 2002 Rhys Duch 2016 Bob Snider 2013 Jamison Koesterer 2010 Tyler Richards 579 2013 63 169 265 Rhys Duch Rob Blasdell **Bob Snider** 2013 Anthony Cosmo 571 2008 62 2015 158 2002 262 Josh Sanderson 61 2004 Cam Woods 154 2001 Mitch McMichael 241 2015 Anthony Cosmo 524 2007 Colin Doyle 2008 Phil Sanderson 154 2001 Bob Snider 226 2011 Tyler Richards 514 2012 Paul Rabil Colin Doyle Rob Blasdell 59 2007 153 2011 Steve Fannell 215 2001 513 2003 Logan Schuss Tyler Richards 57 2016 Eric Martin 151 2008 Chris Cercy 212 2004 496 2015 Rhys Duch 54 2009 Mitch McMichael 135 2015 Tim Booth 191 2008 Tyler Richards 487 2014 Rhys Duch Tyler Garrison 176 Rob Blasdell 2001 53 2010 Eric Martin 132 2007 2014 474 John Rosa 127 2000 Tim Booth 167 2007 Tyler Richards 463 2011

Jim Moss

127



^{* -} Stats prior to 2014 season recorded before franchise relocated to Vancouver.

ALL-TIME RECORDS VS. OPPONENTS

						ALL	L-IIIVIE K	EGUI	ו כעו	va. UPP	VINCI	113						
	REGULAR SEASON											PLAYOFFS						
]	ROAI			HOM		0	OVERALL ROAD				I	OV	/ERA	\LL			
	GP	W	L	GP	W	L	GP	W	L	GP	W	L	GP	W	L	GP	W	L
Buffalo	9	3	6	11	3	8	20	6	14									
Calgary	19	10	9	22	7	15	41	17	24	3	2	1	1	0	1	4	2	2
Colorado	23	9	14	22	16	6	45	25	20	1	1	0	-	-	-	1	1	0
(as Colorado)	22	8	14	20	15	5	42	23	19	1	1	0	-	-	-	1	1	0
(as Was. Power)	1	1	0	1	0	1	2	1	1									
(as Pit. C.Fire)	-	-	-	1	1	0	1	1	0									
Georgia	8	0	8	11	7	4	19	7	12									
(as Georgia)	1	0	1	-	-	-	1	0	1									
(as Minnesota)	7	0	7	11	7	4	18	7	11	1	1	0	1	1	0	2	2	0
NE Black Wolves	9	2	7	9	4	5	18	6	12									
(as NE Black Wolves)	1	1	0	1	0	1	2	1	1									
(as Philadelphia)	8	1	7	8	4	4	16	5	11									
Rochester	10	2	8	10	3	7	20	5	15	-	-	-	2	1	1	2	1	1
Saskatchewan	15	6	9	15	8	7	30	14	16									
(as Saskatchewan)	1	1	0	2	1	1	3	2	1									
(as Edmonton)	14	5	9	13	7	6	27	12	15	-	-	-	2	2	0	2	2	0
Toronto	9	2	7	6	1	5	15	3	12	1	0	1	2	1	1	3	1	2
Anaheim	5	4	1	3	3	0	8	7	1									
(as Anaheim)	3	2	1	2	2	0	5	4	1									
(as NJ Storm)	2	2	0	1	1	0	3	3	0									
Arizona	8	4	4	8	4	4	16	8	8	1	0	1	-	-	-	1	0	1
(as Arizona)	5	1	4	5	2	3	10	3	7	1	0	1	-	-	-	1	0	1
(as Columbus)	3	3	0	3	2	1	6	5	1									
Boston	2	0	2	1	1	0	3	1	2									
Chicago	-	-	-	2	1	1	2	1	1									
Montreal	1	1	0	1	1	0	2	2	0									
NY Saints	4	2	2	4	4	0	8	6	2									
Orlando	4	3	1	-	-	-	4	3	1									
(as Orlando)	1	1	0	-	-	-	1	1	0									
(as NY Titans)	3	2	1	-	-	-	3	2	1									
Ottawa	2	2	0	3	3	0	5	5	0									
(as Ottawa)	1	1	0	2	2	0	3	3	0									
(as Syracuse)	1	1	0	1	1	0	2	2	0									
Portland	6	4	2	6	1	5	12	5	7	1	1	0	1	0	1	2	1	1
Vancouver Ravens	2	1	1	2	2	0	4	3	1									

 $^{^{\}star}$ - Stats prior to 2014 season recorded before franchise relocated to Vancouver.



ALL-TIME DRAFT HISTORY

				ALL-TIME DR	AFT HISTURY			
2016 ENTI	RV NRAFT		2011 ENTR	Y NRAFT		2NN7 FN1	RY DRAFT	
Rd (overall)	Player Chosen	From	Rd (overall)	Player Chosen	From	Rd (overall)	Player Chosen	From
2(11)	James Rahe	Robert Morris University	3 (21)	Mike Mallory	Delta, BC	1 (5)	Frank Resetarits	University of Albany
4(32)	Adam Jay	Delta Sr. A	3 (22)	Adam McGourty	Brampton, ON	1(7)	Tom Johnson	Bellarmine University
5(41)	Cody Teichroeb	Langley Thunder	4 (34)	Trevor Moore	Robert Morris University	3 (31)	Steve Panarelli	Syracuse University
6(49)	Danton Miller	Six Nations	5 (43)	Brett Hickey	Windsor, ON	4 (46)	Tyler Richards	Coquitlam, BC
0(1)	D uniton minor	om rudiono	6 (52)	Justin Salt	New Westminster, BC	5 (64)	Trevor Scott	Victoria, BC
2015 ENTI	DV NDAFT		0 (02)	juotiii ouit	Tien Westimister, 20	6 (73)	Ray Megill	University of Maryland
Rd (overall)	Player Chosen	From	2011 NISD	ERSAL DRAFT (BOS)		6 (78)	Andrew Recchione	
2 (19)	Jordan Durston	Six Nations	Rd (overall)	Player Chosen		0 (70)	rinarew recembin	City, of Mussuchusetts
2 (21)	Shayne Adams	University of Detroit Mercy	1 (8)	Jamie Rooney		2007 กเร	PERSAL DRAFT	
3 (23)	Connor Brown	Halton Hills Jr. B	2 (17)	Josh Wasson		Rd (overall)	Player Chosen	
4 (33)	Riley Campbell	Peterborough Jr. A	3 (26)	Dan Teat		1 (7)	Peter Veltman	
4 (39)	Evan Messenger	Delta Jr. A	4	Pass		2 (18)	Sean Morris	
5 (42)	Ryan Wagner	Niagara Jr. B	4	F 455		3 (31)	Keegan Davidson	
		Six Nations	2000 FN3	TOV DOACT		3 (31)	Reegan Davidson	
5 (46) 6 (49)	Keegan Letourneau			TRY DRAFT	-	2000 543	TOV DOALT	
6 (49)	Marvin Curry	Potomac State College	Rd (overall)	Player Chosen	From		TRY DRAFT	-
2011 FUT	DV DDACT		2 (13)	Matt Beers	Coquitlam, B.C.	Rd (overall)	Player Chosen	From
2014 ENTI		-	2 (23)	Erik Sage	Victoria, B.C.	1(1)	Ryan Benesch	Kitchener, ON
Rd (overall)	Player Chosen	From	3 (24)	Ben Hunt	University of North Carolina	1 (2)	Kyle Sorensen	Bellarmine University
2 (12)	Conrad Chapman	Nanaimo	3 (29)	Rhys Jones	Victoria, B.C.	1 (7)	Paul Dawson	Brampton, ON
3 (21)	Brandon Clelland	Orangeville	3 (30)	Ray Hodgkinson	Burnaby, B.C.	2 (16)	Wes Green	Adelphi University
3 (23)	Dan Keane	University of Delaware	5 (49)	Chris Taylor	Georgetown University	4 (42)	Brad Trottier	Barrie, ON
3 (25)	Jakob Doucet	New Westminster	6 (58)	Chris O'Dougherty	Rutgers University	5 (55)	Joe Vasold	New York Tech
4 (30)	Matt Delmonico	Seton Hill				6 (68)	Steve Holmes	University of Virginia
5 (39)	DJ Saari	Coquitlam		PERSAL DRAFT				
6 (48)	Steve Ferdinandi	New Westminster	Rd (overall)	Player Chosen			TRY DRAFT	
			1 (7)	Peter Morgan		Rd (overall)	Player Chosen	From
2013 ENTI			2 (18)	Brad MacDonald		1 (6)	Matt Vinc	Canisius College
Rd (overall)	Player Chosen	From	3 (29)	Derek Lowe		1 (8)	Jeff Zywicki	University of Massachusetts
1 (8)	Cody Bremner	Cornell				1 (11)	Ed Brown	Middlebury College
2 (17)	Nick Weiss	Peterborough, ON	2008 EN1	TRY DRAFT		2 (19)	Jarett Park	Syracuse University
3 (20)	Tyler Digby	Robert Morris	Rd (overall)	Player Chosen	From	3 (25)	Tony Frick	Brown University
3 (22)	Kevin Neufeld	Robert Morris	1(2)	Paul Rabil	Johns Hopkins University	4 (36)	Daryl Seymour	Bucknell University
3 (26)	Brett Dobray	Langley, BC	1(3)	Rhys Duch	University of Stony Brook	5 (47)	Grant Halford	Loyola College
4 (36)	Blair Goss	Orangeville, ON	1 (5)	Kevin Huntley	Johns Hopkins University	6 (58)	Will Patton Un	iv. of California Santa Barbara
5 (41)	Josh Hawkins	Loyola	3 (32)	Alex Turner	Simon Fraser University			
5 (45)	Brendan Rouse	New Westminster, BC	5 (57)	Trevor Wagar	University of Vermont	2005 DIS	PERSAL DRAFT	
6 (54)	Chris Wardle	Victoria, BC	6 (70)	Nick O'Hara	Duke University	Rd (overall)	Player Chosen	
						1(3)	Matt Roik	
2012 ENTI	RY DRAFT		2008 DIS	PERSAL DRAFT (CHI)	1	2 (14)	Mike Law	
Rd (overall)	Player Chosen	From	Rd (overall)	Player Chosen				
2(11)	Tyler Garrison	Coquitlam, BC	1(7)	Steve McKinlay				
2 (12)	Billy Hostrawser	(Orangeville, ON	2 (18)	Jake Byrne				
2 (19)	Justin Pychel	Six Nations, ON	/	. , .				
3 (21)	Mitch Jones	Orangeville, ON	2008 NIS	PERSAL DRAFT (AZ)				
3 (23)	Tim Henderon	Army	Rd (overall)	Player Chosen				
4 (30)	TJ Cowx	Mars Hill	1 (8)	Mike Grimes				
6 (48)	Kyle Buchanan	Robert Morris University	1 (0)					
		•						

ALL-TIME DRAFT HISTORY

2004 ENT	RY DRAFT			RY DRAFT	
Rd (overall)	Player Chosen	From	Rd (overall)	Player Chosen	From
1(3)	Ryan Boyle	Princeton Universiy	1(7)	Brian Kazarian	Orangeville, ON
2 (12)	Eric Martin	Salisbury University	2 (20)	Chris White	Peterborough, ON
2 (17)	Mike Powell	Syracuse University	3 (32)	Jeff Sonke	University of North Carolina
3 (24)	Matt Alrich	University of Delaware	3 (33)	Doug Shanahan	Hofstra University
3 (28)	Andrew Roth	Cortland State	4 (46)	Stuart Schwartz	Duke University
4 (39)	Nenad Gajic	Burnaby, BC	5 (59)	Brock Robertson	Orillia, ON
5 (51)	Drew Virk	Univeristy of Maryland	6 (72)	John Madigan	University of Massachusetts
6 (62)	Walid Hajj	Georgetown University	7 (85)	Kyle Szymaczyk	Johns Hopkins University
6 (66)	Cory O'Neill	Salisbury University	8 (98)	Bobby Gormsen	University of North Carolina
			9 (111)	Steve Field	Marymount College
2004 DIS	PERSAL DRAFT				
Rd (overall)	Player Chosen		2000 EN1	TRY DRAFT	
1(4)	Kevin Olson		Rd (overall)	Player Chosen	From
2(17)	Rich Catton		2(10)	Mike Regan	Butler University
			2 (14)	Aaron Wilson	Kitchener, ON
2003 ENT	RY DRAFT		3 (25)	Mark Steenhuis	St. Catharines, ON
Rd (overall)	Player Chosen	From	6 (50)	Charlie Parsons	Kitchener, ON
1 (7)	Scott Ranger	Victoria, BC	6 (51)	Willy Buckland	Burlington, ON
1(10)	Kelly Hall	Whittier College	7 (59)	Greg Tregunno	Burlington, ON
2 (15)	Derek Lowe	Port Coquitlam, BC	8 (68)	Darryl McDonald	St. Catharines, ON
2 (18)	Andrew Biers	Whittier College	9 (77)	Jake Henhawk	Six Nations, ON
2 (21)	Kyle McEwen	New Westminster, BC			
4 (42)	Kitan Gbadebo	Coquitlam, BC	1999 ENT	RY DRAFT	
5 (52)	Luke Gilbert	Whittier College	Rd	Player Chosen	From
6 (62)	Matt Bontaites	Syracuse University	1(6)	Scott Stewart	Burlington, ON
7 (73)	Kevin Reid	Coquitlam, B	3 (18)	Rob Kirkby	Whitby, ON
		•	4 (26)	Ken Montour	Six Nations, ON
2003 DISI	PERSAL DRAFT		5 (34)	Hamilton Pollard	Penn State University
Rd (overall)	Player Chosen		6 (42)	Kevin Howard	Edmonton, AB
1 (5)	Brennan Day		7 (50)	Dennis DeBusscher	e University of Delaware
2 (16)	Chris Konopliff		8 (58)	Bruce Murray	New Westminster, BC
3 (27)	Rick Matthews		9 (66)	Bruce Codd '	Orangeville, ON
. ,					_
2002 ENT	RY DRAFT				
Rd (overall)	Player Chosen	From			
1(8)	Josh Coffman	Syracuse University			
2(11)	Brock Boyle	Mississauga, ON			
3 (11)	Mark Morley	University of Massachusetts			
4 (48)	Josh McNaughton	Halton Hills, ON			
5 (60)	Jamie Dowdell	Orangeville, ON			
6 (72)	Michael McKay	Whitby, ON			
	Tyler Harris	Clarington, ON			
7 (84)					
7 (84) 8 (96)	Pat Magee	Toronto, ON			

							COACHI	NG HISTO	RY							
Regular Season Playoffs										Regular Season			I	Playoffs		
Season	Coach	Won	Lost	Pct.	Won	Lost	Pct.	Season	Coach	Won	Lost	Pct.	Won	Lost	Pct.	
2000	Sanderson, Terry	6	6	.500	-	-	-		Hall, Chris	4	2	.667	1	1	.500	
2001	Sanderson, Terry	5	9	.357	-	-	-	2010	Hall, Chris	11	5	.688	3	0	1.000	
	Total	11	15	.423	0	0	.000	2011	Hall, Chris	8	8	.500	2	1	.667	
2002	McMahon, Bob	14	2	.875	1	1	.500	2012	Hall, Chris	3	7	.300	-	-	-	
2002	McMahon, Bob	8	8	.500	1	1	.500	2013	Hall, Chris	9	7	.563	2	1	.667	
2003	Total	22	10	.688	1	1	.500	2014	Hall, Chris	4	14	.222	-	-	-	
	iotai	44	10	.000	1	1	.500		Total	39	43	.476	8	3	.727	
2004	Mouradian, Johnny	11	5	.688	0	1	.000	2012	Webster, Art	1	5	.167				
2005	Mouradian, Johnny	4	12	.250	-	-	-	2012	Total	1	5	.167	0	0	.000	
	Total	15	17	.469	0	1	.000		10141	1	3	.107	U	U	.000	
2006	Christianson, Walt	5	11	.313		_		2015	Perreault, Dan	5	13	.278	-	-	-	
2007	Christianson, Walt	9	7	.563	1	1	.500	2016	Perreault, Dan	3	7	.300	-	-	-	
2008	Christianson, Walt	9	7	.563	0	1	.000		Total	8	20	.286	0	0	.000	
2000	Total	23	25	.479	1	2	.333	2016	Batley, Jamie	2	6	.250		_	_	
					1	_	.555	2010	Total	2	6	.250	0	0	.000	
2009	Dowling, Jeff	3	7	.300	-	-	-			4	0	.250	U	-	.000	
	Total	3	7	.300	0	0	.000		Grand Total	124	148	.456	10	7	.588	

ALL-TIME RESULTS

3/17/2000 vs. NY Saints W 16-6 2/15/2003 vs. Buffalo W 11-1 3/11/2006 vs. Edmonton Vs. Colorado W 11-1 3/11/2006 vs. Calgary Vs. Colorado W 11-1 3/11/2006 vs. Calgary Vs. Colorado W 11-1 3/11/2006 vs. Calgary Vs. Colorado W 11-1 3/11/2006 vs. Portland Vs. Colorado W 11-1 3/11/2006 vs. Portland Vs. Buffalo W 11-1 3/11/2006 vs. Buffalo W 11-1 W 11/2006 Vs. Portland W 11-1 W 11/2006 W 11-1 W 11/2007 W 11-1 W 1	000 SEASON			2003 SEASON	I		2006 SEASO	N	
114/2000 N. P. Pithstuph CrosseFire W.21-19 1/2/2003 P. W. Saints W. 10-8 1/13/2006 C. Colorado V. Colorado			Result	Date	Opponent	Result	Date		Result
1/29/2000 © NY Saints									W 10-9
23/21/2000					-			-	L 7-9
2211/2000 w. S. Syracuse W. 13-12 1/17/2003 w. S. Columbus L. 13-14 1/27/2006 w. S. Portland 2/22/2026/2000 w. S. Colorado w. S. T. Saints W. 15-6 2/15/2003 w. S. Rochester L. 13-14 2/18/2006 w. S. Colorado w. S. T. Saints W. 16-6 2/15/2003 w. S. Rochester L. 13-14 2/18/2006 w. S. Colorado w. S. T. Saints W. 16-6 2/15/2003 w. S. Buffalo L. 11-16 3/11/2006 w. S. Calgary w. 2/17/2000 w. S. Philadelphia L. 12-13 2/28/2003 w. S. Storm W. 11-8 3/25/2006 w. S. Calgary w. 2/17/2003 w. S. Dutable W. 11-7 3/31/2006 w. S. Dutable W. 11-10 W. 11	_				-				W 10-7
226/2000 Rochester W 17-15 2/1/2003 Rochester L 1-9-12 2/1/1/2006 Rochester C 1/15/2003 Rochester L 1-9-14 2/1/1/2006 Rochester Rochester C 1/15/2003 Rochester L 1-9-14 Rochester Roche	5/2000 @ B	Buffalo	L 17-21	1/11/2003	@ Toronto	W 12-9	1/21/2006	vs. Philadelphia	L 7-10
3/11/2000 ws. Toronto	11/2000 vs. S	. Syracuse	W 13-12	1/17/2003	vs. Columbus	L 13-14	1/27/2006	vs. Portland	L 8-15
31/17/2000 ws. NY Saints W 16-6 2/15/2003 ws. Buffalo W 19-15 3/11/2006 ws. Edmonton 3/11/2006 ws. Promoton 4/12/2000 ws. Philadelphia L12-13 2/28/2003 ws. Poltonaton W 19-15 3/18/2006 ws. Calgary 4/12/2000 ws. Philadelphia L12-13 2/28/2003 ws. Poltonaton W 19-15 3/18/2006 ws. Portland 4/15/2000 ws. Buffalo W 11-17 3/31/2006 ws. Buffalo W 14/5/2000 ws. Buffalo W 11-18 3/15/2003 ws. Portland W 14/5/2006 ws. Portland W 14/5/2001 W Politadelphia U 19-18 U 1/5/2007 ws. Rochester U 1/5/2007 ws. Rochester U 1/5/2007 ws. Portland W 12-10 U 1/5/2007 ws. Portland W 14/5/2001 W Politadelphia U 14/5/2004 W Politadelphia W 12-10 W Politadelphia W 14/5/2006 W Politadelphia W 14/5/2007 W Politadelphia W 14/5/2007 W Politadelphia W 14/5/2007 W Politadelphia W 14/5/2006 W Politadelphia W 14/5/2007 W P	26/2000 @ R	Rochester	W 17-15	2/1/2003	@ Rochester	L 9-12	2/11/2006	@ Colorado	L 7-8
331/2000 @ Syracuse W 17-6 2/21/2003 vs. Colorado W 19-15 3/18/2006 ws. Calgary 4/2/2000 ws. Philadelphia L 12-13 2/28/2003 e NJ Storm W 11-8 3/15/2006 e Portland 4/8/2000 e Toronto L 8-17 3/7/2003 ws. Driband W 11-7 3/31/2006 ws. Buffalo W 11-8 3/15/2000 ws. Buffalo L 13-15 3/15/2003 ws. NY Saints W 13-8 4/1/2006 ws. Portland 4/8/2000 ws. Buffalo W 13-8 4/1/2006 ws. Portland W 12-8 4/1/2006 ws. Portland W 14-1 W 12/2003 ws. Vancouver Ravens W 12-8 4/1/2006 ws. Arizona W 14-1 W 12/2001 ws. NY Saints W 11-10 W 11/20/2001 W 11-10 W 11-10 W 11/20/2001 W 11-10 W 11-10 W 11/20/2001 W 11-10 W 11/20/2001 W 11-10 W 11/20/2001 W 11-10 W 11-10 W 11/20/2001 W 11-10 W 11-10 W 11/20/2001 W 11-10 W 11/20/2001 W 11-10 W 11-10 W 11/20/2001 W 11/20/2001 W 11/20/2	11/2000 vs.	. Toronto	W 8-7	2/2/2003	vs. Rochester	L 13-14	2/18/2006	@ Rochester	W 13-12
	17/2000 vs. N	. NY Saints	W 16-6	2/15/2003	vs. Buffalo	L 11-16	3/11/2006	vs. Edmonton	W 12-11
Affiliary Affi	31/2000 @ S	Syracuse	W 17-6	2/21/2003	vs. Colorado	W 19-15	3/18/2006	vs. Calgary	W 14-13
### A/15/2000 vs. Buffalo	2/2000 vs. I	. Philadelphia	L 12-13	2/28/2003	@ NJ Storm	W 11-8	3/25/2006	@ Portland	L 10-11
2800 SEASON	8/2000 @ T	Toronto	L 8-17	3/7/2003	@ Columbus	W 11-7	3/31/2006		L 9-11
Minesota	15/2000 vs. I	. Buffalo	L 13-15	3/15/2003	vs. NY Saints	W 13-8	4/1/2006	@ Calgary	L 10-12
Date Opponent Result 4/4/2003 vs. Philadelphia W 14-13 4/14/2006 @ Arizona 1/2/29/2000 vs. Ottawa W 14-7 4/12/2003 vs. Vancouver Ravens W 12-8 4/15/2006 vs. Arizona V 12-8 4/15/2006 vs. Arizona V 12/29/2000 vs. Ottawa W 14-7 W 14-12 Date Opponent Result Date Opponent Result Date Opponent Result Date Opponent C 2/29/2001 @ Ottawa W 13-10 1/10/2004 vs. Colorado W 13-12 1/12/2007 @ Calgary Vs. Philadelphia W 12-10 1/13/2007 vs. Arizona Vs. Philadelphia W 12-10 Vs. Philadelphia W 12-10 Vs. Colorado W 13-12 Vs. Colorado W 13-12 Vs. Philadelphia W 12-10 Vs. Philadelphia Vs. Philadelphia W 12-10 Vs. Colorado W 13-12 Vs. Philadelphia W 12-10 Vs. Colorado W 13-12 W				3/21/2003	@ Vancouver Ravens	L 15-16	4/7/2006	vs. Portland	L 6-9
Date Opponent Result 4/4/2003 vs. Philadelphia W 14-13 4/14/2006 @ Arizona 12/29/2000 vs. Ottawa W 14-7 4/12/2003 vs. Vancouver Ravens W 12-8 4/15/2006 vs. Arizona 12/29/2001 vs. NY Saints W 11-10 Third W	001 SEASON			3/28/2003	@ Colorado	L 16-19	4/9/2006	@ Minnesota	L 8-9
12/25/2000 vs. Ottawa W 14-7 4/12/2003 vs. Vancouver Ravens W 12-8 4/15/2006 vs. Arizona		pponent	Result	4/4/2003	vs. Philadelphia	W 14-13	4/14/2006	@ Arizona	L 13-16
1/5/2001 vs. NY Saints		• •		4/12/2003	vs. Vancouver Ravens	W 12-8	4/15/2006	vs. Arizona	L 7-12
1/11/2001 @ Toronto L 4-7 2004 SEASON Date Opponent Result Date Opponent C Opponent Op									
1/20/2001 vs. Rochester				2004 SEASON	v .		2007 SEASO	N	
1/27/2001	_				=	Docult			Result
2/9/2001					**				L 11-14
2/16/2001		•			-				W 17-16
2/18/2001 vs. Washington Power L 15-18 1/25/2004 @ Anaheim W 8-7 1/20/2007 @ Philadelphia 2/24/2001 @ NY Saints L 11-13 1/30/2004 @ Arizona L 13-16 1/26/2007 vs. Chicago vs. Columbus W 11-8 2/8/2004 @ Vancouver Ravens W 13-11 2/3/2007 vs. Calgary 3/17/2001 @ Buffalo L 13-18 2/14/2004 @ Rochester L 9-10 2/24/2007 @ NY Titans 3/30/2001 vs. Buffalo L 14-17 2/20/2004 @ Calgary W 19-12 3/2/2007 @ Edmonton 4/17/2001 @ Rochester L 7-14 2/28/2004 vs. Calgary W 19-12 3/2/2007 @ Edmonton 4/14/2001 vs. Philadelphia L 4-9 3/13/2004 vs. Calgary L 14-17 3/24/2007 ws. Portland 4/14/2001 vs. Philadelphia L 4-9 3/13/2004 vs. Calgary L 14-17 3/24/2007 ws. Edmonton 3/26/2004 ws. Vancouver Ravens W 15-11 3/25/2007 vs. Edmonton 3/26/2004 ws. Vancouver Ravens W 15-11 3/25/2007 ws. Edmonton 4/11/26/2001 vs. NJ Storm W 20-16 4/2/2004 ws. Anaheim W 16-13 4/6/2007 @ Portland 4/12/2001 ws. Philadelphia W 20-16 4/2/2004 ws. Anaheim W 12-9 4/7/2007 ws. Edmonton 4/12/2001 ws. Philadelphia W 20-16 4/10/2004 vs. Calgary W 14-13 4/12/2007 ws. Colorado 4/12/2001 ws. Philadelphia W 20-16 4/10/2004 vs. Calgary W 14-13 4/12/2007 ws. Colorado Vs. Arizona W 19-13 4/13/2007 ws. Colorado Vs. Arizona W 19-13 4/13/2007 ws. Colorado Vs. Arizona W 19-13 4/13/2007 ws. Colorado Vs. Arizona W 18-17 Date Opponent Result 4/28/2007 W Arizona A/28/2007 W Arizona Vs. Arizona W 18-17 Date Opponent A/28/2007 W Arizona A/28/2009 W Rochester L 14-17 A/28/2005 ws. Calgary L 10-14 A/28/2008 Calgary A/28/2002 W S. Galgary W 12-7 A/28/2005 W S. Galgary W 12-10 A/28/2008 Calgary W 12-10 A/28/2008 Colorado W 11-9 A/28/2005 W S. Minnesota L 8-9 A/28/2008 W S. Calgary W 12-10 A/28/2008 W S. Calgary W 12-10 A/28/2008 W S. Minnesota W 13-18 A/28/2005									L 11-14
2/24/2001									L 8-9
3/9/2001 vs. Columbus W 11-8 2/8/2004 @ Vancouver Ravens W 13-11 2/3/2007 vs. Calgary 3/17/2001 @ Buffalo L 13-18 2/14/2004 @ Rochester L 9-10 2/24/2007 @ NY Titans 3/30/2001 vs. Buffalo L 14-17 2/20/2004 @ Calgary W 19-12 3/2/2007 @ Edmonton W 14/12/201 @ Rochester L 7-14 2/28/2004 vs. Arizona W 13-12 3/17/2007 vs. Portland W 14/12/201 vs. Philadelphia L 4-9 3/13/2004 vs. Calgary L 14-17 3/24/2007 @ Portland W 14/12/2007 ws. Philadelphia L 4-9 3/13/2004 vs. Vancouver Ravens W 15-11 3/25/2007 vs. Edmonton W 15-10 3/25/2007 vs. Edmonton W 15-11 3/25/2007 vs. Edmonton W 15-10 3/25/2007 vs. Edmonton W 15-11 3/25/2007 vs. Edmonton W 15-11 3/25/2007 vs. Edmonton W 15-11 4/6/2007 @ Portland W 11/6/2001 W 15-15 4/2/2004 @ Anaheim W 12-9 4/7/2007 ws. Edmonton W 12/24/2001 @ Rochester L 16-22 4/3/2004 vs. Calgary W 14-13 4/12/2007 @ Colorado W 12/12/2001 ws. Philadelphia W 20-16 4/10/2004 vs. Calgary W 14-13 4/13/2007 ws. Colorado W 12/21/2001 ws. NY Saints W 20-8 W 12-10 W 13-5 4/18/2004 vs. Calgary L 14-15 W 12/28/2007 @ Arizona W 12/21/2002 @ Calgary W 12-7 1/7/2005 @ Calgary W 12-10 Date Opponent Opponent Opponent W 12/2/2002 @ Ry Saints W 13-8 1/8/2005 vs. Calgary W 12-10 Date Opponent W 12/2/2002 @ Buffalo W 11-9 1/22/2005 vs. Minnesota L 8-9 1/26/2008 @ Colorado W 12/16/2002 @ Washington Power W 17-9 1/29/2005 ws. Minnesota L 8-9 1/26/2008 ws. Chicago W 12-10 W 13/2008 ws. Chicago W 12-10 W 13/2008 W 13-10 W 13/2005 W 13/2005 W 13/2007 W 13/2008 W 13/2008 W 13/2005 W 13/2005 W 13/2007 W 13/2008 W 13/2008 W 13/2008 W 13/2005 W		O							L 10-11
3/17/2001					-				L 11-15
3/30/2001 vs. Buffalo									W 12-11
### African ##									W 11-9
4/14/2001 vs. Philadelphia								•	W 17-8
### 3/20/2004 vs. Vancouver Ravens ### 3/25/2007 vs. Edmonton ### 3/25/2004 ### Colorado ### L 6-18 ### 3/31/2007 ### Edmonton ### 3/26/2004 ### Colorado ### L 6-18 ### 3/31/2007 ### Edmonton ### Arizona ### Portland ### Portl									W 17-8 W 9-7
### 3/26/2004	14/2001 VS. I	. Pililadeipilia	L 4-9		υ,			-	W 14-7
Date Opponent Result 3/27/2004 vs. Anaheim W 16-13 4/6/2007 @ Portland 11/16/2001 vs. NJ Storm W 20-16 4/2/2004 @ Anaheim W 12-9 4/7/2007 vs. Edmonton 11/24/2001 @ Rochester L 16-22 4/3/2004 vs. Calgary W 14-13 4/12/2007 @ Colorado 12/1/2001 vs. Philadelphia W 20-16 4/10/2004 vs. Arizona W 19-13 4/13/2007 vs. Colorado 12/8/2001 @ NJ Storm W 13-5 4/18/2004 vs. Calgary L 14-15* 4/21/2007 @ Colorado V 12/21/2001 vs. NY Saints W 20-8 V. Calgary L 14-15* 4/21/2007 @ Colorado V 1/19/2002 vs. Rochester L 14-17 2005 SEASON V. Calgary W 12-10 Date Opponent Result 2008 SEASON Date Opponent V. Calgary W 12-10 Date Opponent Date Opponent V. Calgary V. L. 10-14 1/12/2008 @ Calgary V. Calgary <									L 9-10
11/16/2001 vs. NJ Storm W 20-16 4/2/2004 @ Anaheim W 12-9 4/7/2007 vs. Edmonton									W 9-8
11/24/2001								_	W 9-8
12/1/2001 vs. Philadelphia W 20-16 4/10/2004 vs. Arizona W 19-13 4/13/2007 vs. Colorado Vs. Philadelphia W 20-16 4/10/2004 vs. Calgary L 14-15* 4/21/2007 @ Colorado Vs.		*							
12/8/2001 @ NJ Storm					υ,			-	L 12-13
12/21/2001 vs. NY Saints W 20-8 4/28/2007		•							W 11-10
12/21/2001 vs. Rochester L 14-17 2005 SEASON		,		4/18/2004	vs. Calgary	L 14-15*			W 15-14*
1/19/2002 vs. Ottawa W 18-17 Date Opponent Result 2008 SEASON 1/27/2002 @ Calgary W 12-7 1/7/2005 @ Calgary W 12-10 Date Opponent 2/2/2002 @ NY Saints W 13-8 1/8/2005 vs. Calgary L 10-14 1/12/2008 @ Calgary 2/8/2002 vs. Columbus W 13-12 1/21/2005 @ Arizona W 14-13 1/25/2008 vs. Calgary 2/9/2002 @ Buffalo W 11-9 1/22/2005 vs. Minnesota L 8-9 1/26/2008 @ Colorado 2/16/2002 @ Washington Power W 17-9 1/29/2005 vs. Colorado W 12-10 1/31/2008 @ NY Titans 2/23/2002 vs. Buffalo W 15-14 2/5/2005 @ Philadelphia L 13-14 2/2/2008 vs. Minnesota 3/9/2002 @ Columbus W 20-15 2/18/2005 vs. Colorado L 6-14 2/9/2008 vs. Chicago			W 20-8		_		4/28/2007	@ Arizona	L 7-9*
1/27/2002	12/2002 vs. I	. Rochester	L 14-17	2005 SEASON					
2/2/2002 @ NY Saints W 13-8 1/8/2005 vs. Calgary L 10-14 1/12/2008 @ Calgary 2/8/2002 vs. Columbus W 13-12 1/21/2005 @ Arizona W 14-13 1/25/2008 vs. Calgary 2/9/2002 @ Buffalo W 11-9 1/22/2005 vs. Minnesota L 8-9 1/26/2008 @ Colorado 2/16/2002 @ Washington Power W 17-9 1/29/2005 vs. Colorado W 12-10 1/31/2008 @ NY Titans 2/23/2002 vs. Buffalo W 15-14 2/5/2005 @ Philadelphia L 13-14 2/2/2008 vs. Minnesota 3/9/2002 @ Columbus W 20-15 2/18/2005 vs. Colorado L 6-14 2/9/2008 vs. Chicago			W 18-17		**	Result			
2/8/2002 vs. Columbus W 13-12 1/21/2005 @ Arizona W 14-13 1/25/2008 vs. Calgary 2/9/2002 @ Buffalo W 11-9 1/22/2005 vs. Minnesota L 8-9 1/26/2008 @ Colorado 2/16/2002 @ Washington Power W 17-9 1/29/2005 vs. Colorado W 12-10 1/31/2008 @ NY Titans 2/23/2002 vs. Buffalo W 15-14 2/5/2005 @ Philadelphia L 13-14 2/2/2008 vs. Minnesota 3/9/2002 @ Columbus W 20-15 2/18/2005 vs. Colorado L 6-14 2/9/2008 vs. Chicago		0 ,			0 1			* *	Result
2/9/2002 @ Buffalo W 11-9 1/22/2005 vs. Minnesota L 8-9 1/26/2008 @ Colorado 2/16/2002 @ Washington Power W 17-9 1/29/2005 vs. Colorado W 12-10 1/31/2008 @ NY Titans 2/23/2002 vs. Buffalo W 15-14 2/5/2005 @ Philadelphia L 13-14 2/2/2008 vs. Minnesota 3/9/2002 @ Columbus W 20-15 2/18/2005 vs. Colorado L 6-14 2/9/2008 vs. Chicago	2/2002 @ N	NY Saints	W 13-8	1/8/2005	vs. Calgary	L 10-14		0 ,	W 13-12
2/16/2002 @ Washington Power W 17-9 1/29/2005 vs. Colorado W 12-10 1/31/2008 @ NY Titans 2/23/2002 vs. Buffalo W 15-14 2/5/2005 @ Philadelphia L 13-14 2/2/2008 vs. Minnesota 3/9/2002 @ Columbus W 20-15 2/18/2005 vs. Colorado L 6-14 2/9/2008 vs. Chicago	8/2002 vs. (. Columbus	W 13-12	1/21/2005	@ Arizona			0 /	L 13-16
2/23/2002 vs. Buffalo W 15-14 2/5/2005 @ Philadelphia L 13-14 2/2/2008 vs. Minnesota 3/9/2002 @ Columbus W 20-15 2/18/2005 vs. Colorado L 6-14 2/9/2008 vs. Chicago			W 11-9	1/22/2005	vs. Minnesota				L 6-11
3/9/2002 @ Columbus W 20-15 2/18/2005 vs. Colorado L 6-14 2/9/2008 vs. Chicago	16/2002 @ V	Washington Power	W 17-9	1/29/2005	vs. Colorado	W 12-10		_	W 12-7
	23/2002 vs. I	. Buffalo	W 15-14	2/5/2005	@ Philadelphia	L 13-14	2/2/2008		L 12-14
3/15/2002 @ Montreal W 14-13 2/24/2005 @ Colorado L 8-14 2/23/2008 @ Edmonton	9/2002 @ C	Columbus	W 20-15	2/18/2005	vs. Colorado	L 6-14	2/9/2008	vs. Chicago	W 17-11
	15/2002 @ N	Montreal	W 14-13	2/24/2005	@ Colorado	L 8-14	2/23/2008		W 11-8
3/24/2002 vs. Montreal W 14-6 3/11/2005 @ Arizona L 12-13 3/8/2008 @ Colorado	24/2002 vs. I	. Montreal	W 14-6	3/11/2005	@ Arizona	L 12-13	3/8/2008	@ Colorado	W 12-8
4/6/2002 vs. Rochester W 14-10* 3/12/2005 vs. Arizona L 10-12 3/14/2008 @ Philadelphia	6/2002 vs. J	. Rochester	W 14-10*	3/12/2005	vs. Arizona	L 10-12	3/14/2008		L 13-16
		. Toronto					3/22/2008	vs. Calgary	W 13-12
3/19/2005 vs. Calgary L 10-11 3/29/2008 @ Edmonton					0 1		3/29/2008	@ Edmonton	L 5-12
3/25/2005 vs. Anaheim W 15-14 4/5/2008 @ Portland					0 ,		4/5/2008	@ Portland	W 12-9
3/26/2005 @ Anaheim L 12-13 4/6/2008 vs. Portland							4/6/2008	vs. Portland	L 10-12
4/8/2005 vs. Rochester L 7-8 4/13/2008 vs. Edmonton							4/13/2008	vs. Edmonton	W 14-6
4/16/2005 @ Buffalo L 10-13 4/18/2008 vs. Portland								vs. Portland	L 11-12
4/26/2008 vs. Colorado					- " " -			vs. Colorado	W 11-6
							5/4/2008		L 16-18*

SCHEDULE KEY

*-Playoffs \$-Championship Game m-mini-game

2009 SEASO	N		2012 SEASOI	v		2015 SEASON					
Date	Opponent	Result	Date	Opponent	Result	Date	Opponent	Result			
1/9/2009	vs. Calgary	L 10-12	1/14/2012	vs. Calgary	L 10-13	1/3/2015	@ Calgary	W 18-14			
1/10/2009	@ Minnesota	L 7-10	1/21/2012	@ Philadelphia	L 9-10	1/10/2015	vs. Toronto	L 11-20			
1/18/2009	vs. Rochester	W 16-6	1/28/2012	vs. Edmonton	L 5-16	1/17/2015	vs. Buffalo	L 13-14			
1/24/2009	@ Calgary	L 13-16	2/4/2012	@ Buffalo	W 11-10	1/24/2015	@ Colorado	L 9-20			
1/31/2009	vs. Edmonton	W 16-6	2/10/2012	vs. Calgary	L 11-12	1/31/2015	vs. Colorado	W 16-13			
2/7/2009	@ Portland	L 13-16	2/18/2012	@ Rochester	L 12-15	2/14/2015	vs. Calgary	W 13-9			
2/21/2009	vs. Colorado	W 14-9	2/24/2012	vs. Minnesota	L 7-15	2/21/2015	@ Calgary	L 13-16			
2/28/2009	@ Boston	L 10-16	3/3/2012	@ Toronto	W 14-9	2/28/2015	vs. Minnesota	W 21-15			
3/1/2009	@ NY Titans	L 14-15	3/10/2012	@ Colorado	L 11-13	3/14/2015	@ Edmonton	L 7-19			
3/14/2009	vs. Colorado	L 11-14	3/11/2012	vs. Colorado	W 11-8	3/21/2015	vs. Colorado	L 11-14			
3/21/2009	vs. Edmonton	W 11-10	3/24/2012	@ Edmonton	L 9-10	3/29/2015	@ Colorado	L 6-12			
3/28/2009	vs. Portland	L 12-14	3/25/2012	vs. Minnesota	W 20-13	4/3/2015	@ Edmonton	L 14-15			
3/29/2009	@ Portland	W 13-8	3/31/2012	@ Calgary	L 11-13	4/4/2015	vs. Edmonton	L 10-17			
4/3/2009	vs. Minnesota	W 18-8	4/14/2012	@ Minnesota	L 9-14	4/10/2015	@ Toronto	L 7-14			
4/11/2009	@ Colorado	W 11-10	4/20/2012	vs. Toronto	L 13-16	4/12/2015	@ NE Black Wolves	W 11-9			
4/18/2009	@ Toronto	L 11-15	4/28/2012	vs. Buffalo	L 16-17	4/18/2015	vs. Rochester	L 9-13			
5/1/2009	@ Portland	W 20-16*	4/20/2012	vs. Dullaio	L 10-17	4/25/2015	@ Buffalo	L 9-17			
5/9/2009	@ Calgary	L 5-17*	2013 SEASOI	v		5/2/2015	vs. Calgary	L 13-14			
31712007	e Caigai y	L J-1/			D1+	01414013	vo. Caigai y	F 12-14			
2010 SEASOI	v		Date 1/5/2013	Opponent vs. Rochester	Result W 13-12	2016 SEASOI	v				
		D14						D14			
Date	Opponent	Result	1/12/2013	@ Colorado	W 17-13	Date	Opponent	Result			
1/9/2010	vs. Colorado	W 17-8	1/20/2013	vs. Edmonton	L 10-18	1/9/2016	vs. NE Black Wolves	L 7-17			
1/15/2010	vs. Edmonton	W 15-7	1/25/2013	@ Edmonton	W 12-10	1/15/2016	@ Saskatchewan	W 13-11			
1/22/2010	vs. Buffalo	W 13-11	1/26/2013	@ Minnesota	L 14-15	1/23/2016	vs. Colorado	L 5-14			
1/23/2010	@ Calgary	W 16-15	2/2/2013	@ Rochester	L 6-7	1/30/2016	@ Calgary	L 13-15			
1/30/2010	@ Colorado	W 12-11	2/9/2013	vs. Colorado	W 13-6	2/6/2016	vs. Colorado	W 15-7			
2/5/2010	vs. Minnesota	W 12-9	2/15/2013	@ Edmonton	L 10-15	2/13/2016	@ Rochester	L 15-16			
2/13/2010	@ Minnesota	L 12-16	2/23/2013	vs. Calgary	W 16-14	2/20/2016	vs. Calgary	W 14-13			
2/19/2010	vs. Calgary	L 9-13	3/3/2013	vs. Minnesota	W 11-8	2/27/2016	@ Colorado	L 10-11			
2/27/2010	@ Boston	L 9-11	3/9/2013	@ Philadelphia	W 16-10	3/5/2016	vs. Buffalo	L 8-13			
3/13/2010	@ Calgary	W 12-11	3/16/2013	@ Minnesota	L 5-12	3/13/2016	@ Toronto	L 6-9			
3/26/2010	@ Colorado	W 15-14	3/30/2013	vs. Calgary	L 11-13	3/19/2016	vs. Saskatchewan	L 16-24			
3/27/2010	vs. Colorado	W 12-9	4/6/2013	@ Calgary	W 12-11	3/25/2016	@ Buffalo	L 10-17			
4/2/2010	@ Edmonton	L 13-14	4/13/2013	vs. Buffalo	L 10-15	4/2/2016	vs. Toronto	L 11-13			
4/10/2010	@ Orlando	W 17-7	4/20/2013	vs. Philadelphia	W 17-13	4/9/2016	@ Calgary	L 12-16			
4/17/2010	vs. Edmonton	L 13-14	4/27/2013	vs. Edmonton	W 12-11*	4/16/2016	vs. Calgary	W 13-12			
4/24/2010	vs. Rochester	W 14-9	5/4/2013	@ Calgary	W 14-13*	4/23/2016	vs. Saskatchewan	W 14-12			
5/1/2010	vs. Minnesota	W 14-10*	5/11/2013	vs. Rochester	L 10-11*\$	4/29/2016	@ Colorado	L 10-11			
5/8/2010	vs. Edmonton	W 12-11*				4/30/2016	@ Georgia	L 6-14			
5/15/2010	vs. Toronto	W 15-11*\$	2014 SEASOI								
			Date	Opponent	Result						
2011 SEASON			1/4/2014	@ Colorado	L 12-13						
Date	Opponent	Result	1/11/2014	vs. Minnesota	W 8-5						
1/8/2011	@ Colorado	W 11-10	1/17/2014	vs. Colorado	W 14-13						
1/9/2011	vs. Calgary	L 11-13	1/18/2014	@ Calgary	L 12-15						
1/14/2011	vs. Minnesota	L 8-16	1/25/2014	vs. Edmonton	L 8-9						
1/22/2011	@ Calgary	W 19-14	1/31/2014	@ Toronto	L 12-17						
1/29/2011	@ Minnesota	L 10-11	2/1/2014	@ Philadelphia	L 9-15						
2/5/2011	@ Colorado	W 10-8	2/8/2014	vs. Colorado	L 9-10						
2/11/2011	@ Edmonton	L 12-14	2/14/2014	@ Colorado	W 19-9						
2/12/2011	vs. Edmonton	L 14-15	2/15/2014	@ Calgary	L 9-20						
2/18/2011	vs. Colorado	W 20-7	3/8/2014	@ Edmonton	L 9-10						
3/5/2011	@ Edmonton	W 18-10	3/21/2014	vs. Calgary	L 8-13						
3/13/2011	vs. Calgary	L 13-17	3/29/2014	vs. Buffalo	W 12-8						
3/25/2011	vs. Boston	W 9-8	4/5/2014	vs. Toronto	L 9-17						
4/1/2011	@ Toronto	L 12-13	4/12/2014	@ Rochester	L 7-10						
4/2/2011	@ Buffalo	W 10-9	4/19/2014	vs. Philadelphia	L 11-15						
4/9/2011	vs. Minnesota	W 16-15	4/25/2014	@ Edmonton	L 5-10						
4/16/2011	vs. Rochester	L 10-18	4/26/2014	vs. Calgary	L 8-14						
4/30/2011	@ Minnesota	W 14-8*									
5/7/2011	@ Calgary	W 10-8*									
5/15/2011	@ Toronto	L 7-8*\$									
I											

PRO LACROSSE TIMELINE

1986

3-13-86: Chris Fritz and Russ Cline incorporate the Eagle Pro Box Lacrosse League. Fritz is named President and Cline Executive Vice President. The League was to play in 1987 with four teams: Washington Wave at the Capital Centre; Baltimore Thunder at the Baltimore Arena; Philadelphia Wings at the Spectrum; and the New Jersey Saints at the Meadowlands Arena.

1987

- **1-9-87:** The League makes final preparations to begin its first season with each of the four teams playing a six-game schedule, with three games at home and three on the road.
- **1-10-87:** The first game in the League features Philadelphia at New Jersey in which the Saints defeat the Wings by the score of 11-8 before a crowd of 5,976 fans
- **1-31-87:** The Philadelphia Wings defeat the New Jersey Saints 17-11 at the Spectrum before a crowd of 14,903, the largest of 1987.
- **2-26-87:** The Baltimore Thunder defeat the New Jersey Saints 14-9 in first round playoff action before a crowd of 8,586 at the Meadowlands. The Thunder advances to the championship game.
- **3-8-87:** The Washington Wave advances to the championship game by defeating the Philadelphia Wings, 20-15.
- **3-21-87:** The Baltimore Thunder, coached by Bob Griebe, defeat the Washington Wave by a score of 11-10 to capture the first League Championship. A crowd of 7,019 was on hand at the Capital Centre.
- **3-22-87:** The League announces a total of 124,536 fans attend Eagle Pro Box Lacrosse League games in its first year.
- **5-13-87:** The League announces that Darrell Russell has been named Commissioner of the League.

1988

- 1-2-88: The League begins its second year with each of the four teams playing an eight-game schedule.
- 1-3-88: The New Jersey Saints and the defending champion Baltimore Thunder open the season in New Jersey. The Saints downed the defending champs 16-10 in front of 7,130 fans at the Meadowlands.
- **3-6-88:** The New Jersey Saints eliminate the Philadelphia Wings from the playoffs with a 12-10 victory in front of a crowd of 4,118.
- **3-20-88:** The New Jersey Saints become the second League champions by defeating the Washington Wave, 17-16 before 8,125 fans at the Capital Centre. For the Wave, it was the second time in as many years they reached the championship game, only to come away on the short end of a one-goal game.
- **5-15-88:** The league becomes known as the Major Indoor Lacrosse League (MILL)
- 10-18-88: The League announces that it will award expansion teams to Detroit and Boston. The teams will begin play in the 1989 season. The Detroit team will be named the Turbos and play in the Joe Louis Arena. Their team colors will be purple, silver and black. The Boston entry will be called the New England Blazers and play their home games at the Worcester Centrum. The Blazers team colors will be green, orange, and white.
- **10-27-88:** The League announces that the Saints will relocate to the Nassau Coliseum on Long Island beginning in the 1989 season. The team name will be changed to the New York Saints to reflect their new home.

1989

- **1-6-89:** The League prepares to open its third season with six teams Baltimore Thunder, Detroit Turbos, New England Blazers, New York Saints, Philadelphia Wings and Washington Wave. Each of the six teams will play an eightgame schedule, with four home games and four road games.
- 1-7-89: In its first ever regular season game, 12,171 Detroit fans watch the expansion Turbos defeat the Washington Wave, 11-9, in the 1989 League opener.
- **2-4-89:** The New York Saints defeat the Baltimore Thunder, 12-11, in the lone overtime game of the 1989 season.
- **3-19-89:** Regular season attendance figures for the League total 230,724 for 24 regular season games, an average of 9,614 per game.
- **4-1-89:** The New York Saints knock the Detroit Turbos out of the playoffs with a 9-8 win.
- **4-7-89:** The Philadelphia Wings became the third different team to capture the League Championship. In front of a record post-season crowd of 16,042 Philadelphia fans at the Spectrum, the Wings defeat the New York Saints, 11-10, to win the title.
- **4-8-89:** The League announces its attendance figures for the 1989 regular and post-season games. Attendance reached 255,088 in 1989, an average of 9,811 per game.
- **6-14-89:** The League announces a new expansion team, the Pittsburgh Bulls. The Bulls will call the Civic Arena home and sport the traditional Pittsburgh colors of black and gold.

- **1-4-90:** The League prepares to open its fourth season with six teams Baltimore Thunder, Detroit Turbos, New England Blazers, New York Saints, Philadelphia Wings and Pittsburgh Bulls. Each of the six teams will once again play an eight-game schedule featuring four home and away games.
- **1-5-90:** In its first ever-regular season game, 9,213 Pittsburgh fans watch the expansion Bulls defeat the New England Blazers, 14-11, in the League's regular season opener.
- **2-17-90:** A crowd of 10,904 witnessed the first regular season double overtime game in League history, as the Philadelphia Wings edge the Baltimore Thunder 13-12.
- **3-24-90:** The New York Saints defeat the Philadelphia Wings, 8-5, before the first sellout and largest crowd in League history 17,177 at the Spectrum in Philadelphia. The Saints victory forces a rematch the next week in the playoffs.
- **3-25-90:** The League announces that the 1990 regular season attendance figures reached 262,554.
- **3-26-90:** The League announces its first All-Pro teams. First team honors go to Rick Sowell of the Baltimore Thunder, Brad Kotz and John Tucker of the Philadelphia Wings, Brian Nikula of the Pittsburgh Bulls, Jay Fay of the New England Blazers and Ted Sawicki of the Detroit Turbos. Second team honors go to Toby Boucher and Dan O'Neill of the New England Blazers, Tim Welsh of the Baltimore Thunder, Don Borges of the New York Saints, Dave Pietramala of the Pittsburgh Bulls and Ron Martinello of the Detroit Turbos.
- **4-7-90:** The Philadelphia Wings become the first team to win two League Championship Games, as the defeat the New England Blazers 17-7, in front of 11,479 fans at the Spectrum.
- **4-14-90:** The League announces that attendance for the 26 games were 287,585, an average of 11,060 per game.
- **5-27-90:** The League announces that identical twins Paul and Gary Gait, who earned three-time All-American status at Syracuse University, were drafted and signed to play with the Detroit Turbos. The Gaits were the leaders on the Syracuse NCAA Championship teams of 1988, 1989, and 1990.

PRO LACROSSE TIMELINE

- 12-4-90: The season schedule is increased from eight games to ten, with each team playing five games at home and on the road.
- **12-29-90:** The professional debuts of Detroit rookie twin brothers Paul and Gary Gait was successful, as they paced the Turbos to a 20-16 victory over the Baltimore Thunder.

1991

- **2-8-91:** Rick Nichols is appointed as Vice President and General Manager of the League.
- **2-10-91:** The Detroit Turbos outpace the Philadelphia Wings, 14-12, at the Spectrum before 16,642 fans, the largest crowd of the season.
- **3-27-91:** 1991 was a record-breaking year, especially in Detroit. Rookies Paul and Gary Gait set new standards in most offensive categories. Paul scored a record 47 goals, while Gary was second in the league with 32. Gary established new records with 36 assists and 68 points. Both Gait brothers are named First Team All-Pro. As a team, the Turbos set records for goals scored with 184, assists with 227 and total points with 411.
- **4-6-91:** The Detroit Turbos defeat the Baltimore Thunder, 14-12, to claim the League's fifth title and the Turbos first. The World Championship Game was attended by 10,814 at the Baltimore Arena.
- **4-20-91:** The National Division All-Stars defeat the American Division All-Stars, 25-20, in the inaugural League All-Star Game. A crowd of 7,658 witnesses the All-Star gala at the Spectrum in Philadelphia.
- 10-1-91: The League announces the Buffalo Bandits as an expansion team to join the league for the 1992 season. The Bandits name Bob "Buff" McCready as head coach, Johnny Mouradian as General Manager, and Peter Crawford as assistant coach.
- **10-15-91:** The League announces the New England Blazers will move their home games to the historic Boston Garden, and will be known as the Boston Blazers.

1992

- 1-4-92: The expansion Buffalo Bandits lose to the New York Saints, 21-17, in their debut with 9,052 in attendance at the Memorial Auditorium in Buffalo.
- **2-28-92:** The Buffalo Bandits defeat the Philadelphia Wings, 20-11, in their first ever sellout of 16,325 in Memorial Auditorium. It marks the second sellout in League history.
- **4-11-92:** For the first time since the League's inaugural season, an expansion team wins the League's World Championship, as the Buffalo Bandits defeat the Philadelphia Wings, 11-10, in an exciting overtime game. The game was broadcast live in Buffalo on Empire Sports Network.

1993

- **1-9-93:** The League begins its seventh season of indoor lacrosse when the Baltimore Thunder defeats the Boston Blazers, 18-17, before 8,134 fans at the Baltimore Arena.
- **2-6-93:** Paul Gait becomes the first League player to score 100 career goals during a six-goal, two-assist night in helping his new team, the Philadelphia Wings, defeat the arch-rival New York Saints, 13-8, before 16,731 at the Spectrum.
- **3-13-93:** The "Blizzard of the Century" slams the Northeastern United States, forcing the first cancellations in League history, when three venues (Buffalo, Boston and Philadelphia) are closed because of severe weather conditions.
- **3-20-93:** The defending champion Buffalo Bandits become the first team to sell out every regular season home game, defeating the Detroit Turbos, 20-14, before 16,325 fans.

- **4-10-93:** Buffalo wins their second consecutive League Championship with a 13-12 comeback victory over the Philadelphia Wings before 16,325 in sold out Memorial Auditorium. The Bandits keep their 18-game winning streak alive, the longest in league history. Buffalo joins the Wings as the only team to win back-to-back championships.
- **6-7-93:** Bruce Lucker joins the League as its third owner, heading a minority investment consortium.
- **11-30-93:** ESPN signs a six-year agreement, making them the network of the League. Regular season games will be shown on ESPN2, as well as the playoff broadcasts on both ESPN and ESPN2.
- 12-8-93: The League and the Players Association announce a three-year contract agreement.

1994

- **1-8-94:** The League begins its eighth season when the Detroit Turbos defeat the Baltimore Thunder, 15-8, at the Baltimore Arena.
- **1-17-94:** ESPN2's first Monday night broadcast features the Detroit Turbos against the Baltimore Thunder.
- **2-26-94:** The record for fewest goals in a game was broken by the Philadelphia Wings when they scored only four goals against the New York Saints, in a 13-4 loss at Nassau Coliseum.
- **3-26-94:** Paul Gait of the Philadelphia Wings breaks his own League record of eight goals in a game by scoring ten against the Boston Blazers at Boston Garden.
- **4-16-94:** The Philadelphia Wings deny the Buffalo Bandits a third consecutive World Championship by defeating the Bandits, 26-15, in front of a sellout crowd of 16,284 at Memorial Auditorium. The win gives the Wings their third League Championship, the most of any team in the league. ESPN broadcasts the game live from Buffalo, marking the first live telecast by ESPN of a League game.
- **8-1-94:** The League announces the Detroit Turbos will discontinue operations for future seasons.
- **10-4-94:** The League announces the an expansion team in Rochester, New York will be named the Knighthawks, wear the colors white, teal, purple, and black and will play at the Rochester War Memorial.

- 1-7-95: The expansion Rochester Knighthawks won their inaugural game, 12-8, against the New York Saints in the War Memorial.
- **1-20-95:** For the first time in League history, Paul Gait (Rochester) played against his twin brother Gary Gait (Philadelphia).
- **3-11-95:** Philadelphia breaks the League's attendance record as 17,380 fans witness the Wings defeat of the Baltimore Thunder in the regular season finale.
- **4-8-95:** The Philadelphia Wings win back-to-back championships by defeating the Rochester Knighthawks, 15-14, in a thrilling overtime game. The Wings have won four League titles in their nine-year history.
- **10-3-95:** The League announced the addition of the Charlotte Cobras for the 1996 season. The team will play at the Independence Arena and will wear the colors red, bronze and black.
- **10-10-95:** The League announced its 1996 schedule with an expanded 10-game regular season. In addition, the Boston Blazers announced they will play at the new Fleet Center in 1996.
- **12-1-95:** The 1996 television schedule was announced with the ESPN2 Game of the Week to be broadcast Monday nights from 7:30 p.m.-9:30 p.m. ET during the season
- **12-30-95:** The League kicks off its 10th Anniversary celebration season as the Baltimore Thunder defeat the Boston Blazers 15-11, before 5,122 fans at the Baltimore Arena.

PRO LACROSSE TIMELINE

1996

- **1-12-96:** The expansion Charlotte Cobras open their inaugural season at the Independence Arena with a 17-4 loss to the Boston Blazers.
- **2-24-96**: The fourth largest crowd in League history (16,818) watched the Philadelphia Wings defeat the Charlotte Cobras 26-11, at the CoreStates Spectrum in Philadelphia.
- **4-6-96:** The Philadelphia Wings advance to their fifth consecutive World Championship Game by defeating the Boston Blazers 10-8, in the CoreStates Spectrum. This game marks the final game to be played in the Spectrum building, as the Wings move to the brand new CoreStates Center in 1997.
- **4-12-96:** The Buffalo Bandits deny the Philadelphia Wings a third consecutive League World Championship by defeating the Wings 15-10, in front of a sold-out Memorial Auditorium in Buffalo. The win gives the Bandits their third League Championship in their history. The game also marks the final League game to be played in the historical Auditorium.
- **8-19-96:** The League announces the Charlotte Cobras will discontinue operations for future seasons.
- **9-11-96:** The League conducts its annual Entry Draft for the 1997 season via conference call with each team's head coach selecting players over five rounds. The New York Saints selected forward Tim Langton of Towson State as the number one pick in the draft.

1997

- 1-4-97: The eleventh season opens with three games, including Rochester playing Buffalo at the Bandits' new home, Marine Midland Arena, in front of a new League record (sellout) crowd of 18,595.
- **1-18-97:** The League plays at another new facility as the Philadelphia Wings defeat the visiting Baltimore Thunder 16-11 at the CoreStates Center.
- **3-15-97:** The Bandits match their opening night league attendance record, taking on the rival Wings before another capacity crowd of 18,595.
- **4-5-97:** Rochester and Buffalo post semi-final playoff victories, marking the first time since 1991 that the League's World Championship Game will not include the Philadelphia Wings.
- **4-12-97:** The Rochester Knighthawks claim their first World Championship in the league's final title game during the time it was known as the MILL. The visitors won before the third largest crowd in league history, with 18,055 in attendance at Marine Midland Arena.
- 7-21-97: A new entity, combining the tradition of the Major Indoor Lacrosse League with two expansion teams and individual team ownership is announced the National Lacrosse League. Syracuse, New York (nicknamed Smash and playing at the Onondaga County War Memorial) and Hamilton, Ontario (nicknamed Raiders and playing at Copps Coliseum) are the new professional indoor lacrosse entries.
- **9-11-97:** John Livsey, Jr. is named as the first Commissioner of the National Lacrosse League.
- **9-18-97:** A blockbuster trade sees seven-time All-Pro Paul Gait go to the expansion Syracuse Smash in exchange for draft picks and player compensation.
- **11-8-97:** A three-year collective bargaining agreement between the NLL and the Professional Lacrosse Players Association (PLPA) is announced.
- 11-24-97: The 1998 regular season schedule is announced, with teams now playing 12 games (six at home and six on the road) and facing their six opponents twice each (once at home and once on the road). In addition, the playoff format will see a best-of-three Championship Series with Semifinal playoff action to still take place in a single-game elimination format.

1998

- **1-3-98:** The league plays its first ever game in Canada, as the expansion Ontario Raiders make their debut at Copps Coliseum in Hamilton. In the game, Rochester defeated Ontario in overtime, 15-14.
- **1-9-98:** A television schedule providing game coverage over regional sports networks Comcast SportsNet, Empire Sports Network, and Home Team Sports is announced.
- **1-17-98:** The Smash make their debut in Syracuse, defeating Thruway rival Rochester 14-12 at the Onondaga County War Memorial after starting off the season with two road losses.
- **3-21-98:** The largest crowd of the season, 17,077, watch the host Philadelphia Wings drop a 15-14 decision to the New York Saints.
- **4-19-98:** Baltimore plays their first post-season contest since 1993 and defeat Rochester to advance to the Championship Series against Philadelphia, who had defeated Buffalo one night earlier.
- **4-28-98:** The Philadelphia Wings sweep the best-of-three Championship Series with a 17-12 win over the Thunder after having won 16-12 two days earlier. Game Two marks the first title game appearance by Baltimore since 1991 and the win is Philadelphia's fifth in franchise history. Wings goaltender Dallas Eliuk is named Championship Series MVP.
- **7-7-98:** Over 40 players, coaches, and staff members from NLL teams represent their countries at the World Lacrosse Championships in Baltimore.
- **9-14-98:** The League announces that for the first time the annual entry draft will be taken out of the office and held on-site, with Empire Sports Network providing coverage from the proceedings at the ESL Sports Centre in Rochester, New York.
- **9-22-98:** Syracuse University all-time points leader Casey Powell is the first player chosen overall in the draft, selected by Rochester.
- **9-30-98:** The League announces that the Board of Governors have approved the sale of the Ontario Raiders, who will be moved to Toronto where they will play their home games at Maple Leaf Gardens. The 1999 schedule is released; featuring seven teams playing 12 games each (six home, six away).
- 11-12-98: Ron Wicks, a former National Hockey League referee, is hired as the League's Director of Officials.
- 12-3-98: Toronto announces that their nickname will be "Rock" and unveils their logo and uniforms.

- **1-9-99:** Gary Gait of Baltimore scores ten times to tie the record for most goals in one game set by his twin brother Paul almost five years earlier.
- **1-22-99:** Casey Powell makes his pro debut with one goal and three assists as Rochester wins in Philadelphia.
- **2-20-99:** The All-Star Game is played, with the Canadians defeating the Americans 25-24 in overtime after a dramatic comeback by the Canadians. A crowd of 9,070 at the Blue Cross Arena in Rochester watches the game.
- **4-3-99:** The largest crowd of the season, and fifth largest in the almost 13 years of pro indoor lacrosse, 17,573, watch the Philadelphia Wings edge the visiting New York Saints 10-9 at the First Union Center.
- **4-9-99:** Three games close out the regular season, with a total of 384,761 fans attending the 42 League games in 1998-99, an average of 9,161 per game, a figure which is 1,400 more than the previous year.
- **4-14-99:** Gary Gait is named Most Valuable Player for the fifth straight season.
- **4-16-99:** A new record is set for fewest goals in a game by one team as the Philadelphia Wings beat Toronto goaltender Bob Watson just twice in a 13-2 Rock win at Maple Leaf Gardens in a Semifinal Playoff Game. The victory, coupled with Rochester's win in Baltimore the next day, sets the stage for a Championship Game in Toronto.

PRO LACROSSE TIMELINE

- **4-23-99:** The Toronto Rock finish the season with a perfect home record, going a combined 8-0 (regular season and playoffs) after a 13-10 win over the Rochester Knighthawks in the Championship Game before a sellout crowd of 15,691 in Maple Leaf Gardens. The game is televised throughout Canada by CTV SportsNet, and in the United States on ESPN2
- **7-1-99:** A press conference is held at the Pepsi Arena to announce Albany, New York as an expansion team, the Albany Attack, to be owned by Herb Chorbaiian.
- **8-2-99:** A press conference is held at the Civic Arena in Pittsburgh, Pennsylvania to announce that the Baltimore Thunder have moved there and will be re-named
- **9-21-99:** The Entry Draft is held at Marine Midland Arena in Buffalo, with the Rochester Knighthawks making a trade which enables them to make the first selection overall 1999 NCAA Division I Outstanding Player and Outstanding Attackman of the Year, John Grant, Jr. from the University of Delaware.

2000

- **2-12-00:** The Pittsburgh CrosseFire acquire Paul Gait in a mid-season trade with the Syracuse Smash that reunites Paul with his brother Gary Gait for the first time in their pro careers since 1994.
- **2-26-00:** 18,911 fans pack the First Union Center in Philadelphia to watch their Philadelphia Wings defeat the Pittsburgh CrosseFire 14-8. This is the largest single-game crowd to ever see a professional indoor lacrosse game.
- **4-19-00:** Buffalo Bandits Captain and team leading scorer John Tavares, is named the 2000 Most Valuable Player. This marks the first time since 1994 that Gary Gait does not receive MVP honor. John Grant Jr. caps off his breakout rookie season by capturing the 2000 Rookie of the Year Award.
- **4-21-00:** The Rochester Knighthawks defeat the Buffalo Bandits 15-11 in their Semifinal Game to earn their second straight berth in the Championship Game
- **4-22-00:** The Toronto Rock hold off the Philadelphia Wings 14-10 in their Semifinal Game for the right to defend their 1999 title, and set up a rematch of last year's final against Rochester.
- **5-6-00:** Kaleb Toth beats Knighthawks goaltender Pat O'Toole with 1.1 seconds remaining in regulation time to give the Toronto Rock a 14-13 victory, and their second straight Championship. Dubbed the "Greatest Professional Indoor Lacrosse Game of All-Time", the 2000 Final is the last sporting event to be held in the historic Maple Leaf Gardens.
- 9-16-00: The city of Columbus, Ohio is granted an Expansion team.
- **9-17-00:** At a press conference at the ESPNZone in New York City, Jim Jennings is named the new Commissioner of the National Lacrosse League. Jennings announces that League's Headquarters will be relocated from Buffalo, New York to Lyndhurst, New Jersey.
- **9-20-00:** Commissioner Jim Jennings appoints George Daniel to the position of Deputy Commissioner and General Counsel for the NLL
- **1-21-00:** The League holds it 2000 Entry Draft at the Air Canada Centre. The Columbus Landsharks drafted Tracey Kelusky from the University of Hartford as the first overall selection.
- **10-16-00:** The sale of the Syracuse Smash is complete and the franchise will be relocated to Ottawa, Ontario. The Ottawa Rebel will begin play in the Corel Center in the 2000-2001 season.
- **10-25-00:** The Pittsburgh CrosseFire are sold and relocated to Washington D.C., and the franchise is later re-named the Washington Power.
- **12-21-00:** The season opens up with the Back-to-Back World Champion Toronto Rock hosting the Ottawa Rebel at the Air Canada Centre. The Rock won by a score of 17-7 in front of a crowd of 13,333.

- **12-30-00:** The Washington Power mark the League's return to Washington DC. The Power loses to the Buffalo Bandits by a score of 20-19 at the MCI Center in Washington.
- **12-30-00:** The expansion Columbus Landsharks play their first ever game on their home floor at the Nationwide Arena. Columbus loses to New York, 17-12, in front of 8,123.

- **1-5-01:** The League expands its growth in Canada as the Ottawa Rebel play their first-ever home game at the Corel Centre in Kanata, Ontario. The Rebel loses to the Toronto Rock, 16-7 in front of 12,193 fans.
- **3-17-01:** Buffalo Bandits forward John Tavares collected his 86th point to break the League's single season scoring record at the HSBC Arena against the Albany Attack.
- **3-28-01:** A press conference is held in Calgary, Alberta to announce the Calgary Roughnecks as the tenth League franchise. The Roughnecks are owned by Calgary businessman Brad Banister. The Roughnecks will play their home games at the Penngrowth Saddledome, starting in the 2001-2002 season.
- **3-31-01:** The Toronto Rock sells out the Air Canada Centre. 19,059 fans pack the ACC as the Rock defeat the Columbus Landsharks 11-8. The crowd sets a new League single-game attendance record.
- **4-9-01:** A press conference is held in Vancouver, British Columbia to announce the Vancouver Ravens as the eleventh League franchise. The Ravens will play their home games at General Motors Place, starting in the 2001-2002 season.
- **4-27-01:** In front of the League's largest crowd in history, the Philadelphia Wings won their sixth League Championship Title with a 9-8 win over the Toronto Rock at the Air Canada Centre in front of 19,409 fans. Wings goaltender Dallas Eliuk is named Most Valuable Player.
- **5-2-01:** A press conference is held in East Rutherford, New Jersey to announce the New Jersey Storm as the twelfth League franchise. The Storm is owned by former New Jersey Nets All-Star Jayson Williams. The Storm will play their home games at the Continental Airlines Arena in East Rutheford, New Jersey, starting in the 2001-2002 season.
- **5-4-01:** A press conference is held in Montreal to announce the Montreal Express as the thirteenth League franchise. Randy Gilles and Michael Holliday are the principal owners. The Express will play their home games at the Molson Centre, starting in the 2001-2002 season.
- **8-13-01:** The League relocates its office from Lyndhurst, NJ to New York City. The offices are located in the heart of midtown Manhattan.
- **8-20-01:** The League announces a two-year agreement with CNN/Sports Illustrated to be the League's national broadcast partner in the United States for the 2001-02 and 2002-03 seasons. CNN/SI will broadcast 23 games throughout each season, including 17 "Game of the Week" broadcasts and all five playoff games, including the Championship Game in April of 2002.
- **8-25-01:** The 2001 Entry Draft is held at the HSBC Arena in Buffalo. The New York Saints use the number one pick to draft Gavin Prout, a high-scoring forward from Whitby, Ontario.
- **9-5-01:** The League announces a second national television partner in the United States. HDNet, the world's first all high-definition sports and entertainment network, announces it will carry 34 games during the upcoming season.
- **9-11-01:** The terrorist attacks on the World Trade Center claim thousands of lives, including a former member of the New York Saints. John Salerno of Port Washington, New York played for the Saints in 1993. Salerno was an employee of Cantor Fitzgerald Securities, one of the hardest hit firms on September 11th.
- **9-20-01:** The League announces Rogers Sportsnet to be the league's national broadcast partner in Canada. Sportsnet will broadcast 26 games during the 2001-2002 regular season. Sportsnet will also carry the 2001-2002 Playoffs, including the Championship Game in April of 2002.

PRO LACROSSE TIMELINE

- **11-16-01:** The 2001-2002 regular season opens with the New Jersey Storm playing their inaugural game. The Storm fall to the Albany Attack by a score of 20-16 at the Pepsi Arena in Albany, New York.
- 11-24-01: The Calgary Roughnecks host the Montreal Express in the inaugural game for both clubs. History is made at the Penngrowth Saddledome in Calgary as the Express defeat the Roughnecks by a score of 32-17. The game sets new League records for most combined goals scored in one game (49), and most goals scored by one team in a single game (32). A crowd of 9,517 saw the historic game.
- 11-26-01: Paul Gait announces that his twelfth season in the League will be his last, set to retire following the 2001-2002 season. The Washington Power forward comes into the season as the League's second-leading goal scorer of all time, trailing only his brother Gary. The eight teams hosting home games against the Washington Power this season begin planning events as part of Paul Gait's Farewell Tour.
- 11-29-01: The Montreal Express hosted their first ever home-game. The Express beat Calgary 23-16 in front of 7,634 at the Molson Centre in Montreal.
- **11-30-01:** The New Jersey Storm play their inaugural home game. The Storm fall to the New York Saints, 14-9 in front of 7,634 at the Continental Airlines Arena in East Rutherford, New Jersey.
- **12-1-01:** The Vancouver Ravens play their inaugural home game at General Motors Place in Vancouver. The Ravens give the crowd of 13,772 much to cheer about, beating the Toronto Rock 13-12. The crowd makes history as the largest ever to attend the first home game of a new League franchise.

2002

- 1-12-02: The league holds its first-ever "Scoop n' Shoot" event. Scoop n' Shoot is a skills competition for children ages 6-14. The first Scoop n' Shoot participants test their skills during halftime of the New York Saints home game against the Philadelphia Wings. The program is an instant success hundreds of youngsters would take part at Scoop n' Shoot events throughout the season.
- **1-26-02:** The Toronto Rock fans make history again. A crowd of 18,543 fill the Air Canada Centre as the Rock defeat the Rochester Knighthawks, 14-9. The crowd is the sixth-largest in League history, and gives Toronto three of the top six single-game attendance records of all-time.
- **2-3-02:** In Toronto, fans rally for a young lacrosse player recovering from a tragic accident. 15-year old Dustin Sanderson of Orangeville, Ontario was paralyzed from the waist down after being injured while playing lacrosse. The crowd of 14,515 join the team's corporate sponsors in raising thousands of dollars to assist in paying the medical bills for Dustin's recovery. Dustin conducted the ceremonial opening face-off, and the Toronto Rock defeated the Montreal Express, 17-12.
- **3-7-02:** The Ottawa Rebel play for the first time at their new home, the Ottawa Civic Centre. The Rebel had played their first season and half of their second season at the Corel Centre in Kanata, Ontario. In the game, Ottawa loses to the Washington Power by a score of 18-15.
- **3-24-02:** A new individual player record is set for assists in a single-season. Albany Attack forward Josh Sanderson tallies four assists, giving him a final total of 68 for the season. Sanderson breaks the previous record of 64, set by Buffalo Bandits forward John Tavares during the 2000-2001 season. The Tavares mark is still the highest for all seasons with fourteen regular season games or less.
- **3-24-02:** Washington Power forward Paul Gait wins the League scoring title in his final regular season before retirement. Gait tallied 54 goals and 60 assists for 114 points.
- **3-24-02:** The 2001-2002 regular season is complete. For the first time in League history, the Champions Cup Playoffs will feature six teams. Albany is the top seed, followed by Toronto, Washington, Rochester, Vancouver and Philadelphia.

- **3-28-02:** The League's Board of Governors vote unanimously to raise the price of expansion franchises to three million dollars, U.S. funds. The previous price was one million.
- **4-5-02:** In the first semi-final, the Toronto Rock defeat the Washington Power, 12-11 in double overtime. The loss eliminates Washington, and marks the end of Paul Gait's twelve-year career in the League. Gait retires with 404 regular-season goals (second highest of all time), 299 assists (fourth) for a total of 703 points (third). Gait was awarded with the League MVP Award for the 2001-2002 season.
- **4-13-02:** The Albany Attack host the Toronto Rock in the 2002 Champion's Cup Final. The Rock defeat the Attack by a score of 13-12 to capture their third title, all won in the past four seasons. 9,289 fans watch the game at the Pepsi Arena in Albany. Toronto forward Colin Doyle was voted Championship Game MVP, scoring three goals and one assist.
- **4-21-02:** The 2002 All-Star Game is played at the Mohegan Sun Arena in Uncasville, Connecticut. The All-Stars of the North Team, composed of players from Calgary, Montreal, Ottawa, Rochester, Toronto and Vancouver defeat the All-Stars of the South Team, composed of players from Albany, Buffalo, Columbus, New Jersey, New York, Philadelphia and Washington by a score of 14-10. Toronto Rock forward Steve Toll wins the All-Star Game MVP Award, scoring three goals and adding one assist.
- **7-9-02:** The League announces the sale and relocation of the Washington Power franchise to the city of Denver, Colorado. The franchise will play its home games at the Pepsi Center. The team is now owned by Kroenke Sports Enterprises, whose holdings include the Colorado Avalanche, Denver Nuggets, Pepsi Center, and the yet-to-be-named Colorado NLL team. The new team marks the League's first United States team west of the Mississippi River.
- **8-16-02:** The League grants a one-year suspension of operations to the Montreal Express franchise. The Express players will be dispersed to the other twelve NLL clubs via Dispersal Draft, to be held on the day of the 2002 Entry Draft.
- **9-17-02:** The 2002 Entry Draft is held at the Air Canada Centre in Toronto. The Toronto Rock use the first selection to draft defenseman Patrick Merrill of Orangeville, Ontario and Mercyhurst College.
- **9-17-02:** A Dispersal Draft of Montreal Express players is held prior to the Entry Draft. The Calgary Roughnecks use the first selection to draft forward Tracey Kelusky, a former number one Entry Draft selection and Rookie of the Year Winner in 2001.
- 10-16-02: The League introduces Labatt Blue as the official beer sponsor of the NLL.
- 10-24-02: Kroenke Sports Enterprises introduces the name and logo of the Colorado Mammoth.
- 12-6-02: New Jersey Storm goaltender Ginny Capicchoni becomes the first woman to play in the NLL. Capicchoni stops ten out of fifteen shots faced in helping the Storm defeat the Buffalo Bandits 14-12 in a preseason contest at HSBC Arena in Buffalo.

- 1-3-03: The Colorado Mammoth play their inaugural home game at the Pepsi Center in Denver. The Mammoth treated the home crowd of 16,121 fans to a thrilling 13-12 win in double overtime against the Toronto Rock. The crowd broke the previous record for an inaugural home game attendance, previously held by the Vancouver Ravens (13,772 in 2001).
- **1-31-03:** In front of a sellout crowd of 18,207 at the Pepsi Center, the Colorado Mammoth defeat the New York Saints by a score of 19-13. The crowd was the first of two sellout crowds the Mammoth would host during their first season.
- **4-11-03:** In front of a season high crowd of 13,869 at the Saddledome, the Calgary Roughnecks defeat the Buffalo Bandits 16-14 in their final regular season game. The win propels the Roughnecks to their first franchise playoff appearance.

PRO LACROSSE TIMELINE

- **5-2-03:** Colorado Forward Gary Gait is named the Most Valuable Player for the 2002-03 season while scoring 61 goals and picking up 35 assists for 96 points. Gait's teammate, Mammoth forward Brian Langtry, also earned Rookie of the Year honors.
- **5-3-03:** The Rochester Knighthawks host the Toronto Rock in the 2003 Champion's Cup Final. The Rock defeated the Knighthawks by a score of 8-6 to capture their fourth title, all won in the past five seasons. 11,051 fans attend the game at the Blue Cross Arena in Rochester. Toronto goalie Bob Watson earns Championship Game MVP honors with his 40 saves.
- **6-9-03:** The League announces the sale and relocation of the Albany Attack franchise to the city of San Jose, California. The franchise will play its home games at the HP Pavilion. The team will be owned and operated by a partnership consisting of two entities: Silicon Valley Sports and Entertainment, the marketing and business arm of the San Jose Sharks of the National Hockey League; the second partnership is a group of investors, lead by John Bergsma and Peter Wendell. The new team marks the League's first United States team on the west coast of the United States.
- **7-24-03:** The League announces the sale and relocation of the New Jersey Storm to Anaheim, California. Home games will be played at the Arrowhead Pond of Anaheim. The team will be operated by the management and staff of the Arrowhead Pond. The new Anaheim team gives the league a presence in the second largest population and television market in the United States.
- **7-30-03:** The League grants a one-year suspension of operations to the Ottawa Rebel franchise. The Ottawa players are dispersed to the other eleven teams via Dispersal Draft. The Anaheim, California franchise selects veteran goaltender Matt Disher with the first selection in the Dispersal Draft.
- **8-11-03:** The League awards the 2004 All-Star Game to the city of Denver. The Colorado Mammoth and Pepsi Center are designated as the host team and arena for the All-Star Game, to be played on February 22nd, 2004.
- **8-22-03:** The League grants a one-year suspension of operations to the New York Saints franchise. The Saints players are declared free agents. The team played its games at the Nassau Coliseum on Long Island.
- **8-28-03:** The League announces the sale and relocation of the Columbus Landsharks to the city of Phoenix, Arizona. The Arizona team will be partially owned and operated by the Phoenix Coyotes of the National Hockey League. The team will join the Coyotes in playing at the brand new Glendale Arena, located in suburban Phoenix.
- **9-8-03:** A new divisional format is announced for the regular season. The first ever Western Division will consist of Anaheim, Arizona, Calgary, Colorado, San Jose and Vancouver. The East will consist of Buffalo, Philadelphia, Rochester and Toronto. The top three teams in each division shall earn playoff berths, with the division champions receiving byes. The second and third place finishers shall face each other in the opening round with the winners facing their respective division champions in the semi-final round. The semi-final winners shall meet in the 2004 Champion's Cup Final with the higher seed hosting.
- **9-10-03:** The Score network becomes the league's new national broadcast partner in Canada. The Score will consist of fifteen live regular season game broadcasts, spread across a "Game of the Week" format. The Score will also carry the 2002-2003 All-Star Game and Playoffs, including the Championship's Cup Game in April of 2003.
- **9-16-03:** Bay Area Lacrosse introduces the name and logo of the San Jose Stealth.
- **9-17-03:** Anaheim Lacrosse announces that the team will retain the same Storm logo and colors as used in their previous two seasons in New Jersey.
- **10-25-03:** The 2003 Entry Draft is held at the Westin Harbour Castle in Toronto. The Vancouver Ravens use the first selection to draft Mark Miyashita from Canisius College.
- 11-15-03: Arizona Lacrosse introduces the name and logo of the Arizona Sting

- **12-17-03:** League announces a new partnership with Fox Sports Net to broadcast NLL games to over 50 million homes during the 2003-04 season.
- 12-18-03: Toronto Rock forward Kevin Finneran announced his retirement from the National Lacrosse League after 13 seasons. Coined as the "Iron Man", Finneran holds the record for most consecutive indoor lacrosse games played in league history (138). In his career he accumulated 644 points on 262 goals and 382 assists.
- 12-22-03: The National Lacrosse League announces a return to the YES Network (Yankees Entertainment and Sports Network) for the 2003-04 season. The YES Network will carry eight regular season games with an emphasis on the league's two New York teams, the Buffalo Bandits and the Rochester Knighthawks.
- 12-26-03: The Arizona Sting play their inaugural game at the Glendale Arena against the Vancouver Ravens. The Sting defeated the Ravens 16-12. The Vancouver-Arizona game was part of the Grand Opening Weekend of the Arena, which also serves as home of the Phoenix Coyotes of the National Hockey League.

- **1-10-04:** The Arizona Sting defeated the Anaheim Storm in triple-overtime, 19-18, in front of 6,476 fans at the Arrowhead Pond in the NLL's first ever regular season game in Southern California. The game marked the first time an NLL game was decided in triple overtime.
- **1-10-04:** The San Jose Stealth played their inaugural home opener. The Stealth defeated Colorado by score of 13-12 in front of 8,137 fans at HP Pavilion in San Jose. The Stealth went on to post a regular season home record of 7-1 in their inaugural season.
- **1-30-04:** The Colorado Mammoth host a sellout crowd of 18,305 at Pepsi Center in a 14-13 loss to the Calgary Roughnecks. The Mammoth went on to record five sellout crowds on the season.
- **2-22-04:** The 2004 All-Star Game was played in front of 16,742 fans at Pepsi Center in Denver, home of the Colorado Mammoth. The crowd was the largest All-Star Game crowd in league history. The East Division All-Stars defeated the West Division All-Stars by a score of 19-15.
- **2-29-04:** Calgary Roughnecks goaltender Curtis Palidwor ties the goals against record for a single regular season game by holding the Arizona Sting to four goals in a 14-4 win. It was the eight time in league history that a team was held to four goals.
- **3-6-04:** Arizona Sting goaltender Mike Miron ties the goals against record for a single regular season game by holding the Rochester Knighthawks to four goals in a 14-4 win. Miron tied the record only one week after Curtis Palidwor of the Roughnecks tied the same record against the Sting. It is the ninth time in league history that a team was held to four goals.
- **3-25-04:** Gary Gait became the first player in league history to reach 1,000 career points. Gait scored six goals and added two assists for eight points to reach the milestone in an 18-6 victory over the San Jose Stealth in front of a sellout crowd of 18,305 at Pepsi Center in Denver.
- **5-6-04:** Jim Veltman of the Toronto Rock was named the league MVP for the 2003-04 season. The award was Veltman's first league MVP award. Veltman totaled 12 goals and 53 assists for 65 points and led that league in loose balls for the twelfth time with 179. He has led the league in loose balls for each of his twelve seasons played.
- **5-7-04:** The Calgary Roughnecks won their first ever Champion's Cup by defeating the Buffalo Bandits 14-11 at Pengrowth Saddledome in Calgary. The game was played in front of 19,289 fans. The sellout crowd is the largest in Roughnecks history and the second high single game attendance total in NLL history.

PRO LACROSSE TIMELINE

- **8-10-04:** The league announces the placement of a franchise in Minnesota. The new team will be owned and operated by Minnesota Sports and Entertainment, owners of the Minnesota Wild of the National Hockey League. The Minnesota team will enter the league for the 2005 season and play its home games at the Xcel Energy Center in St. Paul.
- **10-01-04:** The National Lacrosse League reached a new three-year Collective Bargaining Agreement with the Professional Lacrosse Player's Association (PLPA). The agreement covers the league's 2005, 2006 and 2007 seasons.
- 10-25-04: Minnesota Lacrosse introduces the name and logo of the Minnesota Swarm
- 12-11-04: A new pre-season attendance record is set as 14,084 fans come to the Xcel Energy Center in St. Paul for the first home exhibition game of the expansion Minnesota Swarm. The game marks the first professional lacrosse game ever played in the state of Minnesota. The Swarm lose to Colorado by a score of 16-6.

- **1-1-05:** The Minnesota Swarm defeated the Rochester Knighthawks, 12-11, in front of 8,532 fans at the Blue Cross Arena in Rochester, to open the 2005 season. The expansion Swarm became only the third expansion team to win their inaugural game.
- **1-30-05:** The league announced a historic television agreement with NBC Sports that would bring the game of lacrosse to network television for the first time in history of the sport. The announcement was made by Ken Schanzer, President, NBC Sports and NLL Commissioner Jim Jennings. NBC would provide live broadcasts of the NLL All-Star Game and Champion's Cup Final.
- **2-1-05:** The league announced a weekly television broadcast schedule in the United States for the remainder of the 2005 season. The league would broadcast the "NLL Game of the Week" into millions of homes each week through its new broadcast partnerships with the America One Television Network and a host of regional sports networks across the country, including Cox Sports Television and Comcast stations across the country.
- **2-2-05:** The league announced that the 2005 All-Star Game and Champion's Cup Final would each air on the CNBC Europe and CNBC Asia networks. The two networks, members of the NBC Universal family of stations, reach a combined 50 million homes throughout Europe and Asia.
- **2-11-05:** Buffalo Bandits forward John Tavares tallied his 500th career assist in a 20-9 win over the Anaheim Storm as part of an eleven point performance (2G, 9A) that evening. The veteran forward was the first player to ever tally 500 career assists in league history.
- **2-19-05:** Buffalo Bandits forward John Tavares reached another career milestone tallying his 1,000th career point in an 11-7 win over the Rochester Knighthawks. Tavares scored seven points on the evening (3 goals, 4 assists) and became just the second ever player to reach the 1,000 career point milestone. He reached the milestone in his 154th career regular season game, three games quicker than the only other player to reach the milestone, Colorado Mammoth forward Gary Gait. Gait tallied his 1,000th point on March 26, 2004 in his 157th career regular season game.
- **2-23-05:** The league announced the television broadcast team for the 2005 All-Star Game, on NBC. Veteran National Hockey League announcer Mike "Doc" Emrick would handle the play-by-play, while Brian Shanahan from the Score would serve as the color analyst. NBC's Mark Morgan would be the sideline reporter.
- **2-26-05:** The National Lacrosse League All-Star Game aired live on NBC at 2pm Eastern. The game became the first live broadcast of lacrosse on national U.S. network television. The game was also televised in Canada on The Score, and internationally via CNBC International, CNBC Asia and on Armed Forces Network. The East Division (Buffalo, Minnesota, Philadelphia, Rochester, Toronto) defeated the West Division (Anaheim, Arizona, Calgary, Colorado, San Jose) 11-10 in overtime in front of 11,511 fans at Pengrowth Saddledome in Calgary

- **3-11-05:** Buffalo Bandits veteran forward John Tavares scored his 500th career goal and was just the second ever player to reach the milestone. Tavares netted five goals on the evening and added five assists for ten points in a 23-16 victory over the Minnesota Swarm. After reaching the 500 goals mark, Tavares became the first ever player to reach all three major career milestones 500 goals, 500 assists, and 1,000 points.
- **3-14-05:** The NLL announced an agreement with Bell Express Vu, Canada's leading direct-to-home satellite television company to broadcast games to out-of-market fans on its pay-per-view channels to regions of Canada that are out-side of the regional broadcast territories.
- **3-24-05:** Legendary lacrosse superstars and twin brothers Paul and Gary Gait were reunited when Paul ended his retirement signing with the Colorado Mammoth. Paul Gait would join his brother, Mammoth captain Gary, for the remaining four games of the regular season and the team's playoff run. He would make his Mammoth debut on April 1 at Minnesota and then returned to Denver for the team's final regular-season home game on April 2 against the Anaheim Storm at Pepsi Center.
- **3-31-05:** Veteran Philadelphia Wings forward and all-time franchise scoring leader Tom "Hollywood" Marechek announced he would retire at the end of the 2005 season after 12 seasons in the league, all with the Wings.
- **4-11-05:** The league awarded its 2006 All-Star Game to the Toronto Rock, at the Air Canada Centre on Saturday, February 25th, 2006 and the 2006 All-Star Game logo was unveiled.
- **4-15-05:** NLL greats and twin brothers Gary and Paul Gait played their final regular season game in a 13-12 road loss to the Rochester Knighthawks. Gary scored six points (5g, 1a) and Paul scored two points (1g, 1a) in the game.
- **4-15-05:** Veteran Philadelphia Wings forward and all-time franchise scoring leader Tom Marechek played his final NLL game in a 14-12 loss to the Minnesota Swarm and had five points (3g, 2a) in the contest. He retired from the NLL after twelve seasons all with the Wings and as the league's third all-time leading scorer with 773 career points, as the league's fourth all-time goal scorer with 399, and as the league's fourth all-time assists leader with 373.
- **4-25-05:** The Arizona Sting defeat the Colorado Mammoth 16-13 in the franchise's first ever playoff game. The Sting would go on to advance to their first ever appearance in the Champion's Cup Final against the Toronto Rock. Colorado Mammoth veteran forwards Gary and Paul Gait played their final NLL game in the loss to the Sting. Gary scored five points (1g, 4a) and Paul scored a goal in the loss.
- **5-6-05:** The league awards a franchise to the city of Edmonton, Alberta to begin play in the 2006 season. The Edmonton franchise plays its home games at Rexall Place, also the home arena of the Edmonton Oilers of the National Hockey League.
- **5-11-05:** The league awards a franchise to the City of Portland, Oregon to begin play in the 2006 season. Portland will play their home games at the Global Spectrum-managed Rose Garden home of the NBA's Trail Blazers.
- **5-12-05:** Colin Doyle of the Toronto Rock was name the league's Most Valuable Player for the 2005 season. The award was Doyle's first league MVP award. Doyle led the league in scoring during the regular season with 111 points on 42 goals and 69 assists.
- 5-14-05: The 2005 Edge NLL Championship Game is played in front of an NLL record 19,432 fans at the Air Canada Centre in Toronto and in front of a national network television audience in the US on NBC and in Canada on the Score. The Toronto Rock defeated the Arizona Sting 19-13 capturing their fifth title in seven seasons. Colin Doyle was named MVP of the game after leading the Rock with five goals and three assists.

PRO LACROSSE TIMELINE

- 5-15-05: Legendary coach Les Bartley passes away after an 18 month battle with colon cancer. Bartley served as Head Coach and General Manager of the Toronto Rock between 1999 and 2003. He posted a 51-19 regular season record and 9-1 post-season record in five seasons. He also led the team to a 37-5 regular season home record in the same time. Bartley began his coaching career in 1991 and would go on to lead his teams to eleven Championship games, winning seven League Championships. Four of those seven were with the Rock; back-to-back titles in 1999/2000 and 2002/2003. Prior to coming to Toronto, Bartley coached the Bandits to titles in 1992, 1993 and 1996.
- **5-23-05:** The league announces that the 2005 attendance average was 10,400, a 3% increase over 2004's average of 10,088.
- **6-3-05:** The NLL announces that the league will consist of eleven teams for the 2006 season. The eleven-team league will include expansion teams in Edmonton, Alberta and Portland, Oregon. The league announces that Anaheim Storm lacrosse club has suspended operations.
- **6-9-05:** The expansion Edmonton team announces the team name to be the Edmonton Rush
- **6-15-05:** The league announces the divisional alignments and an expanded Champion's Cup Playoffs format for the 2006 season. The league continues playing with two divisions, the East (Buffalo, Minnesota, Philadelphia, Rochester, Toronto) and West (Arizona, Calgary, Colorado, Edmonton, Portland, San Jose). The divisional alignments were expanded so the top four teams in each division will advance to the playoffs.
- **6-16-05:** The league announces the establishment of the National Lacrosse League Hall of Fame. The Hall of Fame opens with five charter members who have made immeasurable contributions to the league and the sport of lacrosse. The five charter members are league founders Russ Cline and Chris Fritz; legendary lacrosse stars Gary Gait and Paul Gait, and the late Les Bartley, the winningest coach in league history.
- **6-21-05:** The Colorado Mammoth announce Hall of Fame forward Gary Gait as Head Coach.
- **7-12-05:** The expansion Portland team announces the team name to be the Portland LumberJax and unveils the team logo and colors.
- **8-29-05:** The 2005 NLL Entry Draft is held at Rexall Place in Edmonton, home of the Edmonton Rush. The Portland LumberJax selected Georgetown University graduate Brodie Merrill with the first overall selection.
- 11-14-05: The NLL unveils a special logo commemorating the league's 20th season
- 11-15-05: The NLL and Reebok announce a multi-year exclusive partnership in which all NLL players will use Reebok equipment and will be exclusively outfitted in the brand's footwear and apparel. The partnership makes the brand the official equipment, uniform and footwear provider of the league. The agreement makes Reebok the exclusive licensee of official NLL apparel including authentic and replica jerseys, caps, shirts and additional clothing.
- 12-30-05: The league's 20th season begins as the Colorado Mammoth host the Philadelphia Wings at Pepsi Center in Denver, Colorado. The Wings went on to defeat the Mammoth 13-11 in the contest. The game also marked Hall of Fame player Gary Gait's first game as a coach in the league, serving as Colorado Mammoth Head Coach. Prior to the game, the Mammoth retired Gait's #22 jersey.

- **1-6-06:** The Edmonton Rush play their inaugural game and home opener in front of 11,385 fans at Rexall Place in Edmonton, Alberta. The Rush lost 10-9 in overtime to the San Jose Stealth. The game was only the second time in league history that an expansion team forced overtime in their inaugural game.
- $\hbox{$1$-$13-06:} \ \ The \ \ Portland \ \ Lumber Jax \ play \ their \ inaugural \ game \ on \ the \ road \ against the Arizona Sting. \ The \ \ Lumber Jax \ fell \ 12-7 \ to \ the Sting.$

- **1-21-06:** The Portland LumberJax win their inaugural home game 12-11 over the Colorado Mammoth at Rose Garden in Portland, Oregon in front of 9,916 fans.
- **2-5-06:** Toronto Rock veteran and team captain Jim "Scoop" Veltman collected his 2,000th loose ball in a 14-10 win over the Calgary Roughnecks. Veltman is the first player in league history to reach the milestone.
- **2-16-06:** The NLL announces it has awarded a franchise to the city of Chicago for the 2007 season. The Chicago team becomes the league's twelfth franchise, and it will play its home games at the Sears Centre, a brand new, state-of-theart, indoor arena in Hoffman Estates, a northwest suburb of Chicago.
- **2-18-06**: Buffalo Bandits veteran forward John Tavares tied the NLL All-Time Career Points record held by Gary Gait at 1,091 points. Tavares scored the historic point at 8:02 into the third period on an assist to Cory Bomberry in a 14-9 win over the Minnesota Swarm.
- **2-23-06:** The Inaugural Class of the National Lacrosse League Hall of Fame was officially inducted into the Hall of Fame. The ceremony was held in Toronto, Ontario as part of the 2006 Hall of Fame and All-Star Game weekend. League founders Russ Cline and Chris Fritz, legendary players Paul and Gary Gait, and the late Les Bartley, the winningest coach in league history, were all enshrined as the first members of the National Lacrosse League Hall of Fame.
- **2-24-06**: The Toronto Rock host the Philadelphia Wings in the inaugural Hall of Fame Game, a regular season game played in honor of the first class of the NLL Hall of Fame. The Rock defeated the Wings 12-11 in overtime in front of 16,164 fans at Air Canada Centre.
- **2-25-06:** The 2006 National Lacrosse League All-Star Game was held at the Air Canada Centre in Toronto, Ontario, home of the Toronto Rock. The West Division (Arizona Sting, Calgary Roughnecks, Colorado Mammoth, Edmonton Rush, Portland LumberJax, San Jose Stealth) defeated the East Division (Buffalo Bandits, Minnesota Swarm, Philadelphia Wings, Rochester Knighthawks, Toronto Rock) by a score of 14-13 in front of 15,924 fans. Calgary Roughnecks forward Lewis Ratcliff scored the game winning goal with 4.4 seconds remaining. Ratcliff was named the Game MVP.
- **3-4-06:** Buffalo Bandits veteran forward John Tavares broke the all-time career points record passing Gary Gait (1,091 points). Tavares scored the record breaking 1,092nd point of his career on an assist to Mark Steenhuis at 11:57 into the second quarter against the Minnesota Swarm. Tavares dished a pass to Steenhuis on the power play, and Steenhuis scored a goal past Minnesota Swarm goaltender Matt Disher.
- **4-15-06:** The Portland LumberJax defeated the Minnesota Swarm 13-8 to complete an 11-5 regular season record and winning the West Division regular season title. The LumberJax became the first expansion team in league history to win a regular season title.
- **4-28-06:** The National Lacrosse League sets a new attendance record as more than 1 million fans attend NLL games during the 2006 season. The NLL reached the milestone for the first time in the league's 20-year existence hitting the one million mark at the West Division final playoff game between the Colorado Mammoth and Arizona Sting at Pepsi Center.
- **5-8-06:** Portland LumberJax Managing Partner Angela Batinovich is named the NLL's Executive of the Year for the 2006 season for successfully introducing the sport of professional lacrosse to Portland and the Pacific Northwest. Batinovich, 25, becomes the leagues first female recipient of the award, and the youngest ever recipient of the award.
- **5-11-06:** Buffalo Bandits goaltender Steve Dietrich wins the NLL's 2006 Jet Blue Most Valuable Player award. Dietrich becomes the first goaltender in league history to win season MVP honors. Dietrich led the Bandits to an 11-5 record and to the top overall seed in the 2006 playoffs.
- **5-13-06:** The Colorado Mammoth defeat the Buffalo Bandits 16-9 in front of 16,104 fans at HSBC Arena in Buffalo to secure the first championship Colorado Mammoth history. Mammoth forward Gavin Prout is named game MVP scoring four goals and adding three assists for seven points in the win.

PRO LACROSSE TIMELINE

- **5-13-06:** The National Lacrosse League finishes its 20th season by setting an all-ime single season attendance mark, reaching a total of 1,037,147 fans for the 2006 season, including 88 regular season games, six playoff games, the 2006 All-Star Game in Toronto, and the 2006 RBK NLL Championship Game presented by Edge Active Care. The league season average attendance was 10,804.
- **6-12-06:** The National Lacrosse League and OLN announce a historic partnership bringing the NLL to live national television every week throughout the 2007 season. The telecasts will air primarily in primetime on Saturday nights, starting in January and running through mid-April on OLN, which, as of September of 2006 will be known as VERSUS.
- 7-11-06: The National Lacrosse League announces the awarding of a franchise to New York City for the 2007 season. The official announcement was made during a press conference at East River Park in Manhattan by the honorable Michael Bloomberg, Mayor of New York City and National Lacrosse League Commissioner Jim Jennings. The New York team becomes the league's thirteenth franchise and will play it's games at Madison Square Garden.
- 7-18-06: The NLL awards the 2007 All-Star Game to the Portland LumberJax, who will host the contest at Rose Garden on Saturday, March 10th at 10PM Eastern/7 PM Pacific. The announcement was made at Portland City Hall, by NLL Commissioner Jim Jennings, LumberJax Managing Partner Angela Batinovich and Portland Mayor Tom Potter. The league also announced a live national telecast of the 2007 All-Star Game on OLN, which will be changing its name to Versus in September 2006. Versus will telecast NLL games weekly throughout the league's 2007 regular season.
- **9-13-06:** The expansion New York franchise announces the team name to be the "New York Titans". The team also unveiled its logo, website and inaugural season schedule. The team will play four home games at Madison Square Garden and four home games at Nassau Coliseum.
- **9-13-06:** The 2006 NLL Entry Draft is held at the Theater Lobby at Madison Square Garden in New York City. Ryan Benesch is taken with the first overall selection by the San Jose Stealth.

2007

- **1-6-07:** The expansion Chicago Shamrox and expansion New York Titans each play their inaugural game as the Shamrox hosted the Titans at Sears Centre in Illinois. Chicago defeated New York 15-12.
- **1-20-07:** The expansion New York Titans play their home opener at Madison Square Garden in the first ever professional lacrosse game at the World's Most Famous Arena. The Titans defeated the expansion Chigaco Shamrox 11-9 in front of 13,127 fans.
- **1-27-07:** Rochester Knighthawks veteran forward John Grant sets an NLL single game points record. Grant broke out with 15 points on nine goals and six assists in Rochester's 22-18 win over the New York Titans.
- **2-1-07:** The NLL & SIRIUS Satellite Radio sign a multi-year broadcasting agreement that makes SIRIUS the exclusive Official Satellite Radio Partner of the NLL. SIRIUS also debuted a weekly one-hour show later in the 2007 season featuring highlights, news and analysis.
- **2-16-07:** The NLL inducts the second class into the National Lacrosse League Hall of Fame at a ceremony at the Racquet Club in Philadelphia. Darris Kilgour (Buffalo Bandits), Tom Marechek (Philadelphia Wings) and Mike French (Philadelphia Wings) are officially inducted into the hall. Tom Borrelli (Buffalo News) was officially recognized by the Hall of Fame, becoming the first member of the National Lacrosse League media to be recognized with the honor.
- **2-17-07:** The Buffalo Bandits defeat the Philadelphia Wings 12-8 at Wachovia Center in Philadelphia in the second ever National Lacrosse League Hall of Fame Game.

- **3-10-07:** The Eastern Division defeats the Western Division 20-16 in front of 12,856 fans at Rose Garden in Portland, Oregon, home of the Portland LumberJax, in the 2007 National Lacrosse League All-Star Game. Buffalo Bandits forward Mark Steenhuis was named the game's Most Valuable Player, becoming the first player in NLL history to win two All-Star Game MVP honors. Steenhuis also won the award in 2004.
- **3-12-07:** The National Lacrosse League awards its 2008 All-Star Game to the Edmonton Rush, who will host the contest at Rexall Place on Sunday, March 16, 2008.
- **3-31-07:** The NLL reaches a milestone as the league plays its 1,000th regular season game. The Minnesota Swarm hosted the Colorado Mammoth at Xcel Energy Center in Minneapolis/St Paul in the historic game. The Mammoth beat the Swarm 11-9.
- **5-9-07:** The league announced it has awarded a franchise to the city of Boston. The Boston team becomes the league's fourteenth franchise, and will play its home games at TD Banknorth Garden, the home arena of the NHL's Boston Bruins and the NBA's Boston Celtics. The team also announced that former Philadelphia Wings player Tom Ryan will be Head Coach. The expansion Boston team will begin play in January of 2009.
- **5-12-07:** The Rochester Knighthawks defeated the Arizona Sting, 13-11, in the 2007 NLL Championship presented by Edge Active Care at Jobing.com Arena. John Grant was named Championship Game MVP with a three goal, five assist performance. The victory marks the first time Rochester has won the title since 1997.
- **5-12-07:** The Rochester Knighthawks defeated the Arizona Sting, 13-11, in the 2007 NLL Championship presented by Edge Active Care at Jobing.com Arena. John Grant was named Championship Game MVP with a three goal, five assist performance. The victory marks the first time Rochester has won the title since 1997.
- **9-1-07:** The 2007 NLL Entry Draft is held at Pepsi Center in Denver. Jordan Hall is selected first overall by the New York Titans.
- 10-5-07: The league's new Boston team which will begin play in 2009 unveils their name -- the Blazers -- and logo at a press conference at TD Banknorth Garden
- 10-25-07: The NLL reaches a new seven-year agreement with the players'

- **1-19-08:** John Tavares breaks Gary Gait's all-time goal scoring record. Tavares, who had already captured the all-time points and assists records, notched his record-breaking 597th career goal in the third quarter of Buffalo's 17-13 victory over New York.
- **2-28-08:** The league honors its newest members of the NLL Hall of Fame. The 2008 class consisted of three inductees: Johnny Mouradian, Tony Resch and Sal LoCascio. The league also recognized Neil Stevens, the second member of the media to be recognized by the Hall of Fame.
- **4-12-08:** Despite seeing his team lose 15-14 to Minnesota, Philadelphia Forward Athan Iannucci breaks Gary Gait's single season scoring record of 61 goals. His three goals on the night increased his total to 63, and he went on to finish the season with 71 goals.
- **5-17-08:** The Buffalo Bandits defeated the Portland Lumberjax by the score of 14-13 in the 2008 Edge NLL Championship game at HSBC Arena. The event, which aired nationally on ESPN2, drew a sellout crowd of 18,690 fans. Mark Steenhuis captured the game's MVP honors with five goals and one assist.
- **9-7-08:** The expansion Boston Blazers choose Darryl Veltman with the first overall pick in the 2008 entry draft, held in Boston, MA.
- **10-14-08:** All-time great Gary Gait comes out of retirement to play for the Rochester Knighthawks. Gait's rights were acquired in a trade with the Colorado Mammoth.

PRO LACROSSE TIMELINE

- **11-20-08:** Tom Borrelli, the first media member recognized by the NLL Hall of Fame, passes away at the age of 51. A reporter for the Buffalo News, Borrelli died from complications suffered in an accident while covering a high school football game in Buffalo on November 8th.
- **11-25-08:** The league announces the addition of instant replay for officials to review disputed goals and crease violations during games.

2009

- $\ensuremath{\textbf{1-10-09:}}$ George Daniel is appointed Commissioner of the National Lacrosse League.
- **1-17-09:** The expansion Boston Blazers play their first home game at TD Banknorth Garden. The Blazers fall to the Titans, 13-9, in front of 9,313 fans.
- **2-14-09:** Buffalo Bandits transition player Mark Steenhuis sets two singlegame records in Buffalo's 25-10 victory over the Toronto Rock at HSBC Arena. Steenhuis recorded 13 assists to break the previous mark of 11 held by Derek Malawsky and added four goals to finish the contest with 17 points, breaking the previous single-game points record of 15 held by John Grant.
- **3-5-09:** Dallas Eliuk and Jim Veltman are inducted into the NLL Hall of Fame at a ceremony in Denver. Eliuk was a legendary goaltender, while Veltman was a team captain and picked up more loose balls than any player in league history.
- **5-15-09:** Calgary wins its second championship, defeating New York 12-10 in front of 13,042 at Pengrowth Saddledome. Josh Sanderson was named Championship Game MVP, finishing with two goals and three assists.
- **8-11-09:** The Titans relocate from New York to Orlando. The Orlando Titans will play home games at Amway Arena.

2010

- **2-20-10:** The Boston Blazers defeated the Orlando Titans 12-11 at Amway Arena in the longest game in league history. Blazers forward Sean Morris scored the game winner 16:06 into overtime.
- **3-12-10:** The Buffalo Bandits defeated the Toronto Rock, 11-10, in overtime. With the win, Buffalo Bandits Head Coach Darris Kilgour passes Les Bartley for most regular season wins all-time with 94. Kilgour finished the season with 98.
- **4-27-10:** The first NLL video game in nearly a decade was released as "NLL Lacrosse 2010 presented by Reebok Lacrosse" became available for the Xbox 360 platform. The game would go on to be named "Best Indie Sports Game of the Year" by a leading video gaming website.
- **5-15-10:** The Washington Stealth defeated the Toronto Rock 15-11 in the NLL Championship game at Comcast Arena in front of a sellout crowd of 8,609. Lewis Ratcliff was awarded the Reebok Championship game MVP with five goals. Stealth forward Rhys Duch tied the records for most assists (8) and most points (11) in Championship Game history.
- **9-8-10:** The 2010 NLL Entry Draft is held at the Westin Harbour Castle in Toronto. Cody Jamieson is selected first overall by the Rochester Knighthawks.
- **9-9-10:** The NLL inducts Rich Kilgour, Dan Stroup, and John Tucker into the National Lacrosse League Hall of Fame. The ceremony also took place at the Westin Harbour Castle in Toronto.

2011

- 1-8-11: The league begins its 25th Anniversary season with all teams in action.
- **2-19-11:** John Tavares becomes the first player in league history to reach 1,500 career regular season points. The league's all-time goals and assists leader reached the milestone with an assist on a goal scored by Brendan Thenhaus in the first quarter of a Buffalo Bandits home game against the Philadelphia Wings.

- **5-12-11:** Calgary Roughnecks transition player Jeff Shattler wins the Most Valuable Player Award for the 2011 season. Shattler becomes the first transition player and the first player in Roughnecks franchise history to win the MVP award.
- 5-15-11: The league's 25th Anniversary Season concludes in thrilling fashion, as the Toronto Rock & Washington Stealth meet in the Championship Game for the second consecutive year. Playing his final game before retirement, Rock goaltender Bob Watson makes 46 saves and is named Championship Game MVP as Toronto holds off Washington 8-7 before a crowd of 14,488 fans at Air Canada Centre. The game airs live across North America on VERSUS & TSN.
- **9-20-11:** Bob Watson is inducted into the NLL Hall of Fame, the lone member of the Class of 2011. The Toronto goaltender and six-time champion wins induction in his first year of eligibility.
- **9-21-11:** At the 2011 Entry Draft, the Philadelphia Wings select Kevin Crowley of Stony Brook University with the first overall selection.
- 11-14-11: The league and CBS Sports Network announce a two-year broadcast partnership for regular season and playoff games to air live and in primetime on Saturday nights.

- **1-21-12:** Colorado Mammoth forward John Grant, Jr. becomes the fifth player in NLL history to record 1,000 career points with an assist on the game-winning goal in a 13-12 overtime win over the Calgary Roughnecks.
- **1-27-12:** Toronto Rock captain Colin Doyle ties Steve Toll for the NLL ironman record by playing his 188th consecutive game. Doyle's streak was snapped the following week and surpassed by Shawn Williams later in the season.
- **2-25-12:** The 2012 NLL All-Star Game is held in Buffalo, NY for the first time at First Niagara Center, home of the Buffalo Bandits. The West All-Stars defeated the East by a score of 20-18 in front of 13,466 fans while Calgary's Geoff Snider was named ASG MVP.
- **3-2-12:** Colorado Mammoth forward John Grant, Jr. becomes just the third player in NLL history to score 500 career goals, joining Gary Gait and John Tavares.
- **3-10-12:** Edmonton Rush forward Shawn Williams becomes just the sixth player in league history to record 1,000 career points, joining Gary Gait, John Tavares, Colin Doyle, Josh Sanderson and John Grant, Jr.
- **3-17-12:** Edmonton Rush forward Shawn Williams passes Colin Doyle and Steve Toll to set the new NLL record for consecutive games played with his 189th consecutive game. Williams finished the season with an active ironman streak of 196 games.
- **3-31-12:** Toronto Rock forward Garrett Billings becomes the first player in NLL history to record a point on each of his team's goals (minimum 10 goals) after recording 15 points (4+11) in Toronto's 15-9 win over the Buffalo Bandits.
- **4-7-12:** The NLL makes its debut on CBS Sports Network with a live telecast of the Buffalo Bandits 17-7 win over the Philadelphia Wings in Buffalo.
- **4-28-12:** Two significant NLL records were broken on the same night. Colorado Mammoth forward John Grant, Jr. set the single-season scoring record with his 116th point of the season on his league-high 50th goal to surpass the 115 points recorded by John Tavares in 2001. Toronto's Garrett Billings set the new single-season assist record with his 82nd assist of year, surpassing Philadelphia's Dan Dawson, who finished 2012 with 78 assists. Both players broke Dawson's previous record of 74 assists shared with Josh Sanderson, both set in 2009.
- **5-19-12:** The Rochester Knighthawks defeated the Edmonton Rush at home by a score of 9-6 in the 2012 NLL Championship Game at Blue Cross Arena. Knighthawks forward Cody Jamieson was named game MVP after recording four goals and four assists. The game marked the fifth different NLL team to win the championship over the last five years and the fifth consecutive year in which the home team won the title.

PRO LACROSSE TIMELINE

- **10-1-12:** At the 2012 NLL Entry Draft, the Edmonton Rush selected Mark Matthews from the University of Denver with the first overall pick. With the second, third and fourth overall selections in the first round, the Minnesota Swarm became the first team in NLL history to hold three of the first four draft picks.
- **10-2-12:** Steve Dietrich is inducted into the NLL Hall of Fame as the lone member of the Class of 2012. The 18-year veteran goaltender won a championship with Rochester in 1997 and became the first goalie in NLL history to be named league MVP in 2006.
- 11-12-12: The NLL, in partnership with The Lacrosse Network, announces that the league's online game broadcasts will air live on YouTube during the 2013 season.

2013

- **1-5-13:** The 2013 season, the 27th year of professional indoor lacrosse, begins with the Washington Stealth hosting the defending champion Rochester Knighthawks.
- **1-26-13:** Buffalo Bandits forward Shawn Williams plays in his 200th consecutive game. The NLL's ironman finished the 2013 season with an active streak of 212 straight games played.
- **3-30-13:** Colorado Mammoth forward John Grant, Jr. surpasses Gary Gait (1,165) to move into third on the league's all-time scoring list behind John Tavares and Colin Doyle.
- **4-20-13:** The playoff race concludes in thrilling fashion with a record crowd of 19,070 at sold-out First Niagara Center for the regular season finale between the Buffalo Bandits and Rochester Knighthawks. Rochester goaltender Matt Vinc passes Rob Blasdell (644) to set the new NLL single-season saves record (662). The 12-11 overtime win by the Calgary Roughnecks over the Edmonton Rush in the finale marked the fifth-longest game in NLL history (70:05). One of the most competitive regular seasons in league history, 22 of the 72 games were decided by just one goal (30%).
- **5-9-13:** Calgary Roughnecks forward Shawn Evans wins the Most Valuable Player award for the 2013 season. Evans lead the league with 112 points, tied for fifth-most in league history, while his 80 assists were the second-most in NLL single-season history.
- 5-11-13: The Rochester Knighthawks defeat the Washington Stealth in the 2013 NLL Championship Game by a score of 11-10 before a sold-out crowd at Langley Events Centre in British Columbia. The contest, which aired live on CBS Sports Network, marked 12th title game in league's 27-year history decided by just one goal. Knighthawks become just the sixth team to win back-to-back championships and the first team in a decade to do so. Rochester's Cody Jamieson wins second Championship Game MVP award, becomes sixth player to accomplish the feat and only the second to do it consecutively.
- **8-2-13:** NLL returns to British Columbia as the Stealth franchise relocates from its previous home in Everett, Washington to the Langley, B.C. The Vancouver Stealth will begin play at Langley Events Centre during the 2014 NLL season.
- **8-23-13:** First-ever Jr. NLL Tournament takes place at Toronto Rock Athletic Centre in Oakville, Ont. with six of the league's nine teams represented by youth teams during the weekend-long event.
- **9-16-13:** The 2013 NLL Entry Draft at Toronto Rock Athletic Centre is broadcast live on The Lacrosse Network. The Minnesota Swarm selected Logan Schuss from Ohio State University with the first overall pick, in addition to three more first-round picks, while a total of 55 players were drafted.
- 10-22-13: League reaches accord with PLPA for new seven-year collective bargaining agreement through the 2020 season. Highlights of the CBA included increase to 18-game regular season schedule, expanded playoff format, division realignment and modifications to the free agency system.

- **10-24-13:** New Era, the international lifestyle brand rooted in sports, announces the addition of the NLL to its sports headwear collections. The two-year agreement league makes New Era the league's exclusive cap supplier through the 2015 season.
- 11-25-13: NLL announces Under Armour as the league's new exclusive supplier of performance apparel, footwear and equipment starting with the 2014 season through 2016.
- 12-5-13: The NLL announces that the league's online game broadcasts will air live on YouTube via The Lacrosse Network during the 2014 season.
- 12-7-13: Pat O'Toole is inducted into the NLL Hall of Fame as the lone member of the Class of 2013. The goaltender won two championships during his 16-year career and retired in 2010 as the league's all-time saves leader. The 2003 NLL Goaltender of the Year, who spent 12 years with the Rochester Knighthawks, was a two-time All-Pro and won the 1996 Championship Game MVP award with the Buffalo Bandits.
- **12-28-13:** The 2014 NLL season commences with three Face Off 2014 openers to begin the league's 28th year featuring an 18-game schedule per team for the first time along with an expanded playoff format.

- **1-11-14:** League officially returns to British Columbia with the Vancouver Stealth hosting the Minnesota Swarm for its home opener at Langley Events Centre. Vancouver earned an 8-5 win for the team's first-ever victory at the LEC.
- **2-1-14:** Toronto Rock forward Josh Sanderson surpasses Gary Gait (1,165 points) for fourth on the NLL all-time scoring list. By the end of the season, Sanderson moved into seventh in league history in career goals (419) by passing Paul Gait (410) and Tom Marechek (399).
- **2-22-14:** Toronto Rock forward Colin Doyle joined John Tavares, Gary Gait and John Grant, Jr. as just the fourth player in league history to register 500 career goals by scoring against the Minnesota Swarm.
- **3-1-14:** Doyle joined Tavares as just the second player in NLL history to record 1,300 career points. Doyle also recorded his 800th career assist in the same game against the Calgary Roughnecks, joining Tavares as the only other player to reach that plateau as well.
- **3-8-14:** Edmonton Rush become the first team in NLL history to start the regular season with nine consecutive wins after a 10-9 victory over the Vancouver Stealth.
- **3-20-14:** League announces partnership with Universal Sports Network to broadcast seven NLL games over the remainder of the 2014 regular season. The NLL "Game of the Week" will be showcased live on UniversalSports.com in addition to airing later on Universal Sports Network.
- **3-21-14:** Buffalo Bandits forward John Tavares, the league's all-time leader in goals, assists, points and games played, becomes first player in league history to record 1,700 career points with assist at the 9:29 mark of the first quarter against the Edmonton Rush.
- **3-23-14:** League-record 185-game point streak dating back to January 2002 ends for Buffalo Bandits forward John Tavares who was held without a point in a game against the Minnesota Swarm. The Buffalo vs. Minnesota game also marked the first game with a scoreless first quarter in the history of the league.
- **3-30-14:** Edmonton Rush set new NLL single-season record for consecutive wins by winning their 13th-straight game, a 13-10 victory over the Toronto Rock, surpassing the 12 straight wins posted by the 2007 Rochester Knighthawks. The Rush won its next game with a 12-11 win over the Colorado Mammoth on April 5 to extend the record to 14 consecutive wins.
- **4-5-14:** Buffalo Bandits forward John Tavares scores league-record 800th career goal at the 13:49 mark of the third quarter against the Calgary Roughnecks, continuing historic all-time scoring run in his 23rd season.

PRO LACROSSE TIMELINE

- **4-11-14:** Historic 14-0 undefeated start by the Edmonton Rush comes to an end with the team's first loss of the season, an 11-9 defeat to the Colorado Mammoth on the road.
- **4-12-14:** Edmonton Rush make NLL history with their league-record 15th regular season win after a 15-11 victory over the Calgary Roughnecks. Despite the new 18-game schedule, Edmonton needed only 16 games to set the record.
- **4-18-14:** Buffalo Bandits goaltender Anthony Cosmo breaks NLL single-season saves record, surpassing previous record of 662 saves set by Rochester Knighthawks goaltender Matt Vinc in 2013. Cosmo extended the mark by finishing the year with 752 saves.
- **4-19-14:** Colorado Mammoth forward John Grant, Jr. joined John Tavares and Gary Gait as just the third player in league history to score 600 goals by scoring in a game against the Minnesota Swarm.
- **4-26-14:** The 2014 NLL regular season and playoff race wraps up with five games in Week 18. Edmonton Rush defeat Vancouver Stealth 10-5 on April 25 to finish the season with a record of 16-2, extending the NLL single-season win record to 16 games, en route to the team's first-ever home playoff game.
- **5-3-14:** First round of 2014 NLL Playoffs takes place with single-elimination Division Semifinal games. Buffalo Bandits defeat the Toronto Rock to advance to East Division Finals while the Calgary Roughnecks beat the Colorado Mammoth in overtime to move on to West Finals.
- **5-17-14:** East and West Division Finals end in thrilling fashion as the Rochester Knighthawks edged the Buffalo Bandits at home in overtime of the Game 3 mini-game while the Calgary Roughnecks upset the Edmonton Rush on the road in the 10-minute Game 3 tiebreaker.
- 5-31-14: Rochester Knighthawks make league history as the first team to win three-straight championships after Champion's Cup Finals series Game 3 win at home at Blue Cross Arena over the Calgary Roughnecks. Down 1-0 in the series after a 10-7 road loss in Game 1, Rochester won Game 2 decisively 16-10 and used a last-minute comeback in the tiebreaker for a 3-2 mini-game win to capture its third-consecutive title. Knighthawks forward Dan Dawson named Cup Finals Most Valuable Player.
- **8-29-14:** Second-annual Jr. NLL Tournament, hosted by the Toronto Rock featuring 21 youth teams representing NLL franchises, returned to Toronto Rock Athletic Centre for the second-straight year. The Jr. Knighthawks (Bantam & Midget) and Jr. Rock (PeeWee) teams won championships in their respective age groups during the Labor Day weekend event.
- **9-3-14:** Pat Coyle & Chris Hall inducted into NLL Hall of Fame Class of 2014 as the league's 22nd and 23rd members. The former defenseman Coyle played 12 seasons in the league, seven years with the Toronto Rock from 1998-2004 and four years with the Colorado Mammoth from 2005-2008, where he won a combined five championships. Hall served as a head coach in the league for 12 seasons, first with the Calgary Roughnecks from 2002-2007 before finishing his coaching career with the Stealth franchise from 2009-2014. After winning a championship with Calgary in 2004, Hall became just the second coach in NLL history to win the Champion's Cup with two different teams when he led the Stealth to its first-ever title in 2010.
- **9-19-14:** New England Black Wolves franchise officially introduced at Mohegan Sun Arena in Uncasville, Connecticut. Mohegan Sun and the Mohegan Tribal Gaming Authority (MTGA) entered into a partnership with the owners of the former Philadelphia Wings franchise on August 6 with approval from the league's Board of Governors for the team to relocate for the 2015 season and beyond.

- **9-21-14:** First-ever NLL Season Awards Ceremony takes place in Toronto during NLL Draft weekend. Along with NLL All-Pro and All-Rookie Teams, the league honored three finalists for the 10 awards and announced winners including Most Valuable Player. Rochester Knighthawks forward Cody Jamieson won the 2014 NLL MVP award after leading the league with 108 points. Minnesota Swarm forward Logan Schuss, the first overall pick from the 2013 NLL Draft, was voted as the 2014 NLL Rookie of the Year. Earlier in the offseason, the league announced IL Indoor co-editor Bob Chavez as the Tom Borrelli Award winner (NLL Media Person of the Year) for 2014.
- **9-22-14:** The 2014 NLL Draft returns to Toronto Rock Athletic Centre with 55 players drafted during the six-round event in Oakville, Ont. which was highlighted by trades and high-profile selections. Ben McIntosh from Drexel University was taken with the first overall pick by the Edmonton Rush while Denver University's Jeremy Noble (Rochester Knighthawks) and University at Albany's Miles Thompson (Minnesota Swarm) rounded out the top three. The league also announced the expansion of the Champion's Cup Finals to a full best-of-three format for the championship series, effective for the 2015 post-season.
- 11-5-14: League announces New Era as presenting sponsor for NLL Face Off Weekend 2015 set for January 2-3 as the league opens its 29th season with every team in action. Opening weekend features five games starting with the New England Black Wolves hosting the Buffalo Bandits on Friday, Jan. 2 at Mohegan Sun Arena.

- 1-2-15: League's 29th season opens with NLL Face Off Weekend 2015 presented by New Era Cap as New England Black Wolves defeat Buffalo Bandits 12-8 at home in first-ever regular season game at Mohegan Sun Arena. Week 1 culminates with four more home openers for the Bandits, Roughnecks, Swarm and Knighthawks the following night.
- **2-28-15:** Rochester Knighthawks forward Dan Dawson becomes just ninth player to score 400 career goals, passing Tom Marechek (399) on the all-time goal scoring list. Dawson finished the 2016 NLL season ranked eighth all-time with 411 career goals, one ahead of Paul Gait (410).
- **3-21-15:** Colorado Mammoth forward John Grant, Jr. passes Colin Doyle to move into second all-time in league history with 1,335 career points. Grant finished the 2016 NLL season with 1,366 points, trailing only John Tavares (1,749).
- **4-11-15:** Calgary Roughnecks forward Shawn Evans passes John Grant, Jr. (116) to set new NLL single-season points record with 117th point of the year. Evans finished regular season and extended his league record to 130 points, and tied the league's assists record (83) with Josh Sanderson, all en route to the NLL MVP award in 2015, his second in three seasons. Evans became just fourth player in NLL history to win MVP award more than once.
- **4-17-15:** Colorado Mammoth's John Grant, Jr. passes Gary Gait for second on the NLL all-time goal scoring list with 636th career goal, trailing only John Tavares (815).
- 5-2-15: 2015 NLL regular season concludes in thrilling fashion with five Week 18 games including winner-take-all finale for the final playoff spot in West Division between Calgary Roughnecks and Vancouver Stealth, which Calgary won on the road to clinch postseason berth, 14-13. Toronto Rock finish as top overall seed and first in East with 14-4 record with Edmonton Rush on top in West at 13-5.
- **5-8-15:** Rochester Knighthawks defeat Buffalo Bandits at home 14-11 in the East Division Semifinal to advance to fourth-straight East Division Final, this time to take on Toronto Rock.
- **5-9-15:** Calgary Roughnecks upend Colorado Mammoth on the road 11-6 in West Division Semifinal and move on to take on Edmonton Rush in West Division Final for second-straight year.

PRO LACROSSE TIMELINE

- 5-23-15: After Rochester Knighthawks took Game 1 from Toronto Rock by a score of 10-9, Rock bounces back to even series with 11-8 win over Knighthawks in Game 2 and again with decisive 8-2 win in tiebreaker Game 3 at home. Toronto returns to Champion's Cup Finals for first time since title win in 2011, Rochester's historic league-record streak of three-straight championships comes to an end. After Edmonton Rush edged Calgary Roughnecks at home in Game 1 by a score of 10-8, Roughnecks rebound with 12-9 at home in Game 2 to force tiebreaker Game 3 which the Rush won, 4-1 to make the team's first championship appearance since 2012.
- **6-5-15:** Edmonton Rush wins team's first-ever Champion's Cup by defeating the Toronto Rock, 11-10, on a goal by Matthew Dinsdale with 1:02 remaining in Game 2 of best-of-three series to cap off franchise's 10th anniversary year. The Rush won Game 1 of the series on the road, 15-9.
- **5-29-15:** Swarm announces franchise's relocation from Minnesota to Metro-Atlanta area ahead of team's inaugural season at Infinite Energy Center in Duluth, GA. Georgia Swarm unveils team to media with introductory press conference in Gwinnett County on July 16.
- **6-20-15:** Rush franchise announces relocation from Edmonton to Saskatoon with Saskatchewan Rush's inaugural season at new home of 15,000+ seat Sask-Tel Centre set for 2016 as team begins title defense after first-ever champion-ship.
- **8-30-15:** 3rd Annual Jr. NLL Tournament featuring 21 youth teams representing NLL franchises returns to TRAC with event hosted by Toronto Rock for the third-straight year. Rochester Jr. Knighthawks complete title sweep with championships in Bantam, Midget and Pee Wee levels. League hands out first-ever 'Tucker Williams Award' and 'Braver Than Brave Award' honors in memory of NLL veteran Shawn Williams' late son who passed away in December 2014.
- **9-2-15:** Lacrosse legend John Tavares announces retirement after league-record 24-year career, all with Buffalo Bandits. Four-time NLL champion retired as league's all-time leader in games played (306), goals (815), assists (934) and points (1,749) and second in loose balls (2,169). Tavares played in record 10 NLL All-Star games and was named to All-Pro Teams an NLL-record 19 times and won league's Most Valuable Player award in 1994, 2000 and 2001.
- 9-28-15: League welcomes 55 prospects selected at 2015 NLL Draft at TRAC in Oakville, Ont. Georgia Swarm drafts Lyle Thompson (Albany) with first overall selection, adds Jesse King (Ohio State), Chad Tutton (UNC) and Randy Staats (Syracuse) with third, fifth and six picks, respectively. Rochester Knighthawks draft Graeme Hossack (Lindenwood) with second overall selection and get Brad Gillies (RIT) at ninth overall, Calgary Roughnecks take Wes Berg (Denver) at fourth overall and Reilly O'Connor (Georgetown) with seventh pick. New England Black Wolves take Dan Lintner (Cornell) with eighth pick in star-studded first round.
- 9-29-15: NLL Season Awards & Hall of Fame Ceremony returns to Toronto as the league honors finalists and announced winners for 13 awards including Most Valuable Player to Calgary Roughnecks forward Shawn Evans, who led the league with an NLL single-season record 130 points. Edmonton Rush forward Ben McIntosh, the first overall selection from the 2014 NLL Draft, earned 2015 NLL Rookie of the Year honors. Rochester Knighthawks goalie Matt Vinc earns third-straight Goaltender of the Year award as only goalie ever to win the award five times while Edmonton Rush defenseman Kyle Rubisch wins fourth-straight Defensive Player of the Year award as first player ever to win the award four times. Vancouver Stealth's Joel McCready wins league's first-ever Teammate of the Year Award. The Province's Steve Ewen was announced as the 2015 Tom Borrelli Award winner (NLL Media Person of the Year) earlier in the offseason.

Terry Sanderson inducted posthumously as 24th member of NLL Hall of Fame and lone inductee of Class of 2015. Sanderson became just fifth coach/general manager in history to receive the league's highest honor. Sanderson was an NLL head coach for seven seasons with Albany from 2000-2006, which included a Champion's Cup win with Toronto Rock in 2005. Sanderson served as Rock's GM for five seasons (2010-2014), highlighted by a title in 2011. Sanderson passed away suddenly in November 2014 at the age of 62, leaving behind an iconic lacrosse legacy.

12-28-15: League announces more than 50 games during 2016 NLL season will be live streamed in partnership with FOX Sports including NLL's own branded channel within FOX Sports GO, the app that provides streaming video of FOX Sports at home or on-the-go.

2016

- 1-1-16: League opens 30th anniversary year with NLL Face Off Weekend 2016 presented by New Era Cap as Colorado Mammoth defeat Georgia Swarm in 16-15 thriller at Pepsi Center in Denver. NLL 30th Anniversary Team unveiled with John Tavares, Gary Gait, John Grant, Jr., Colin Doyle and Paul Gait rounding out the top five all-time players as voted by the media.
- 1-7-16: Nick Sakiewicz appointed Commissioner of the National Lacrosse League. Sakiewicz brings over two decades of experience to the NLL after helping launch Major League Soccer, managing two inaugural MLS teams, building two stadiums, launching an expansion team and raising over half a billion dollars in investment capital, stadium funding, sponsorship and ticket sales. Sakiewicz succeeds George Daniel, who had served as Commissioner since 2009, and now shifts into legal counsel role with the league.
- **1-9-16:** A crowd of 9,087 witness the first ever box lacrosse game in the State of Georgia as the Georgia Swarm beat the Toronto Rock, 12-7.
- **2-5-16:** The Saskatchewan Rush get a franchise-record seven goals by Zack Greer as they defeat the Calgary Roughnecks, 19-12.
- **2-27-16:** Colorado Mammoth's Adam Jones sets the League record for goals in a quarter by scoring six in a come-from-behind 11-10 win over the Vancouver Stealth.
- **3-5-16:** Colorado Mammoth's Adam Jones enters the record books again by scoring in his 56th consecutive game in a 14-13 win over the New England Black Wolves. He broke the previous mark of 55 consecutive games set by John Grant during the 2006-2011 seasons.
- **3-25-16**: The Saskatchewan Rush and Vancouver Stealth combine for a seasonhigh 40 goals as the Rush prevail, 24-16. The 24 goals by Saskatchewan are the most by a winning road team since the Montreal scored 32 in defeating the Calgary Roughnecks on Nov. 24, 2001.
- **4-23-16:** Buffalo Bandits' Dhane Smith establishes a new League record for scoring with his 131st point in a 15-13 win at Rochester; breaking the old mark set by New England Black Wolves' Shawn Evans. Smith would finish the year with 137 points.
- **4-30-16**: Buffalo's Dhane Smith found the record books for the second consecutive week as he scored his 72nd goal of the season in front of a sellout crowd of 19,070. The Bandits defeat the New England Black Wolves, 12-7, for the top overall seed.
- **6-4-16:** The Saskatchewan Rush win their second consecutive Champions Cup when Jeff Cornwall scores with 12 seconds left to sweep the Buffalo Bandits, 11-10.
- 11-28-16: The league launched its first OTT platform announcing all games would be streamed live via NLLTV.com.
- 12-17-16: The league unveiled its new logo and branding at Mohegan Sun Arena live on NLLTV.com.

ALL-TIME HONORS AND AWARDS

LEAGUE	MVP
--------	-----

1999

1998

1997

1996

1995

1994

2016	Dhane Smith, Buffalo Bandits
2015	Shawn Evans, Calgary Roughnecks
2014	Cody Jamieson, Rochester Knighthawks
2013	Shawn Evans, Calgary Roughnecks
2012	John Grant, Jr., Colorado Mammoth
2011	Jeff Shattler, Calgary Roughnecks
2010	Casey Powell, Orlando Titans
2009	Dan Dawson, Boston Blazers
2008	Athan Iannucci, Philadelphia Wings
2007	John Grant Jr., Rochester Knighthawks
2006	Steve Dietrich, Buffalo Bandits
2005	Colin Doyle, Toronto Rock
2004	Jim Veltman, Toronto Rock
2003	Gary Gait, Colorado Mammoth
2002	Paul Gait, Washington Power
2001	John Tavares, Buffalo Bandits
2000	John Tavares, Buffalo Bandits

Gary Gait, Baltimore Thunder

Gary Gait, Baltimore Thunder

Gary Gait, Philadelphia Wings

Gary Gait, Philadelphia Wings

Gary Gait, Philadelphia Wings

John Tavares, Buffalo Bandits

DEFENSIVE PLAYER OF THE YEAR

2016	Ryan Dilks, Saskatchewan Rush
2015	Kyle Rubisch, Edmonton Rush
2014	Kyle Rubisch, Edmonton Rush
2013	Kyle Rubisch, Edmonton Rush
2012	Kyle Rubisch, Edmonton Rush
2011	Pat McCready, Rochester Knighthawks
2010	Sandy Chapman, Toronto Rock
2009	Billy Dee Smith, Buffalo Bandits
2008	Ryan Cousins, Minnesota Swarm
2007	Ryan Cousins, Minnesota Swarm
2006	Brodie Merrill, Portland LumberJax
2005	Andrew Turner, Rochester Knighthawks
2004	Cam Woods, San Jose Stealth
	Taylor Wray, Calgary Roughnecks
2003	Jim Moss, Albany Attack
2002	Pat Coyle, Toronto Rock

GOALTENDER OF THE YEAR

2002

OONLIL	IDEN OF THE TEAM
2016	Evan Kirk, New England Black Wolves
2015	Matt Vinc, Rochester Knighthawks
2014	Matt Vinc, Rochester Knighthawks
2013	Matt Vinc, Rochester Knighthawks
2012	Mike Poulin, Calgary Roughnecks
2011	Matt Vinc, Rochester Knighthawks
2010	Matt Vinc, Orlando Titans
2009	Ken Montour, Buffalo Bandits
2008	Bob Watson, Toronto Rock
2007	Anthony Cosmo, Minnesota Swarm
2006	Steve Dietrich, Buffalo Bandits
2005	Steve Dietrich, Buffalo Bandits
2004	Gee Nash, Colorado Mammoth
2003	Pat O'Toole, Rochester Knighthawks

Bob Watson, Toronto Rock

ROOKIE OF THE YEAR

KUUKIL	UF THE TEAK
2016	Randy Staats, Georgia Swarm
2015	Ben McIntosh, Edmonton Rush
2014	Logan Schuss, Minnesota Swarm
2013	Mark Matthews, Edmonton Rush
2012	Adam Jones, Colorado Mammoth
2011	Curtis Dickson, Calgary Roughnecks
2010	Stephan LeBlanc, Toronto Rock
2009	Rhys Duch, San Jose Stealth
2008	Craig Point, Minnesota Swarm
2007	Ryan Benesch, Toronto Rock
2006	Brodie Merrill, Portland LumberJax
2005	Ryan Boyle, San Jose Stealth
2004	Taylor Wray, Calgary Roughnecks
2003	Brian Langtry, Colorado Mammoth
2002	Blaine Manning, Toronto Rock
2001	Tracey Kelusky, Columbus Landsharks
2000	John Grant Jr., Rochester Knighthawks
1999	Jesse Hubbard, Baltimore Thunder
1998	Colin Doyle, Ontario Raiders
1997	Jeff Wilfong, Boston Blazers
1996	Darren Fridge, Boston Blazers
1995	Charlie Lockwood, New York Saints
1994	Tom Marechek, Philadelphia Wings
1992	Derek Keenan, Buffalo Bandits
1991	Gary Gait, Detroit Turbos
еппрт	SMANSHIP AWARD
JFUKI	INIANJIII AMARU

SPORT	SPORTSMANSHIP AWARD		
2016	Ben McIntosh, Saskatchewan Rush		
2015	Kyle Buchanan, New England Black Wolves		
2014	Garrett Billings, Toronto Rock		
2013	Garrett Billings, Toronto Rock		
2012	Johnny Powless, Rochester Knighthawks		
2011	Jordan Hall, Rochester Knighthawks		
2010	Shawn Williams, Rochester Knighthawks		
2009	Dan Dawson, Boston Blazers		
2008	Dan Carey, Colorado Mammoth		
2007	Tracey Kelusky, Calgary Roughnecks		
2006	Sean Greenhalgh, Philadelphia Wings		
2005	Gary Gait, Colorado Mammoth		
2004	Gary Gait, Colorado Mammoth		
	Peter Lough, Arizona Sting		

2003 Chris Driscoll, NY Saints/Toronto Rock 2002 Jim Veltman, Toronto Rock

TRANSITION DI AVER OF THE VEAR

IKANJIIIUN PLAIEK UP INE IEAK		
2016	Brad Self, Rochester Knighthawks	
2015	Joey Cupido, Colorado Mammoth	
2014	Jordan MacIntosh, Minnesota Swarm	
2013	Jordan MacIntosh, Minnesota Swarm	
2012	Andrew Suitor, Minnesota Swarm	
2011	Jeff Shattler, Calgary Roughnecks	
2010	Brodie Merrill, Edmonton Rush	
2009	Brodie Merrill, Portland Lumberjax	
2008	Mark Steenhuis, Buffalo Bandits	
2007	Steve Toll, Rochester Knighthawks	
TEAMMATE OF THE YEAR		

2016	Mike Poulin, Calgary Roughnecks
2015	Joel McCready, Vancouver Stealth

WINGMAN OF THE YEAR

2016	Callum Crawford, Colorado Mammoth
2015	Josh Sanderson, Toronto Rock

GENERAL MANAGER OF THE YEAR

2016	Steve Dietrich, Buffalo Bandits
2015	Terry Sanderson, Toronto Rock
2014	Derek Keenan, Edmonton Rush
2013	Doug Locker, Washington Stealth
2012	John Arlotta, Minnesota Swarm
2011	Curt Styres, Rochester Knighthawks
2010	Derek Keenan, Edmonton Rush
2009	Ed Comeau, New York Titans
2008	Marty O'Neill, Minnesota Swarm
2007	Marty O'Neill, Minnesota Swarm
2006	Derek Keenan, Portland LumberJax
2005	Bob Hamley, Arizona Sting
2004	Johnny Mouradian, San Jose Stealth
2003	Kurt Silcott, Buffalo Bandits
2002	Dave Evans, Vancouver Ravens

EXECUTIVE OF THE YEAR

2016

2015

2014

2013

2012

2016 2015

2014

2005

2011	Curt Styres, Rochester Knighthawks
2010	David Takata, Washington Stealth
2009	John J. Arlotta, Minnesota Swarm
2008	Tom Garrity, Minnesota Swarm
2007	Dave Zygaj, Buffalo Bandits
2006	Angela Batinovich, Portland LumberJax
2005	Les Bartley, Toronto Rock
2004	Steve Govett, Colorado Mammoth
2003	Brad Banister, Calgary Roughnecks
2002	Tom Mayenknecht, Vancouver Ravens

Russ Cline, Philadelphia Wings

John Lovell, Toronto Rock Derek Keenan, Edmonton Rush

Glenn Clark, New England Black Wolves

Lee Genier, Saskatchewan Rush

Bruce Urban, Edmonton Rush

Jamie Dawick, Toronto Rock

John Bean, Calgary Roughnecks

Andy Arlotta, Minnesota Swarm

"LES BARTLEY AWARD" **HEAD COACH OF THE YEAR**

-011	2 cress recessari, 2 amonton readin
2013	Troy Cordingley, Toronto Rock
2012	Joe Sullivan, Minnesota Swarm
2011	Mike Hasen, Rochester Knighthawks
2010	Derek Keenan, Edmonton Rush
	Chris Hall, Washington Stealth
2009	Troy Cordingley, Calgary Roughnecks
2008	Adam Mueller, New York Titans
2007	Ed Comeau, Rochester Knighthawks
2006	Derek Keenan, Portland LumberJax
2005	Bob Hamley, Arizona Sting
2004	Paul Day, Rochester Knighthawks
2003	Darris Kilgour, Buffalo Bandits
2002	Bob McMahon, Albany Attack
2001	Tony Resch, Philadelphia Wings

"THE TOM BORRELLI AWARD" MEDIA PERSON OF THE YEAR

2016	Teddy Jenner, IL Indoor
2015	Steve Ewen, The Province
2014	Bob Chavez, Inside Lacrosse
2013	Stephen Stamp, Inside Lacrosse
2012	Jake Elliott, Minnesota Swarm
2011	Budd Bailey, The Buffalo News
2010	Paul Tutka, NLLInsider.com/Inside Lacrosse
2009	Paul Tutka, NLLInsider.com/Inside Lacrosse
2008	Paul Tutka, NLLInsider.com/Inside Lacrosse
2007	Ty Pilson, Calgary Sun
2006	Sal Maiorana, Rochester D&C

Mike Koreen, Toronto Sun

I FAGIIF ALL-PRO TFAMS

LEAGUE ALL-PRO TEAMS												
	2016			2013		2010						
First Team			First Team			First Team						
Player	Position	Team	Player	Position	Team	Player	Position	Team				
Dhane Smith	Forward	Buffalo	Shawn Evans	Forward	Calgary	Casey Powell	Forward	Orlando				
Shawn Evans	Forward	New England	Garrett Billings	Forward	Toronto	Josh Sanderson	Forward	Calgary				
Mark Matthews	Forward	Saskatchewan	Rhys Duch	Forward	Washington	Dan Dawson	Forward	Boston				
Brad Self	Transition	Rochester	Jordan MacIntosh		Minnesota	Brodie Merrill	Transition	Edmonton				
Ryan Dilks	Defense	Saskatchewan	Kyle Rubisch	Defense	Edmonton	Sandy Chapman	Defense	Toronto				
Evan Kirk	Goaltender	New England	Matt Vinc	Goaltender	Rochester	Matt Vinc	Goalie	Orlando				
Second Team			Second Team			Second Team						
Player	Position	Team	Player	Position	Team	Player	Position	Team				
Curtis Dickson	Forward	Calgary	Callum Crawford	Forward	Minnesota	Colin Doyle	Forward	Toronto				
Callum Crawford	Forward	Colorado	Curtis Dickson	Forward	Calgary	Lewis Ratcliff	Forward	Washington				
Rob Hellyer	Forward	Toronto	John Grant, Jr.	Forward	Colorado	Rhys Duch	Forward	Washington				
Jeremy Thompson		Saskatchewan	Jesse Gamble	Transition	Toronto	Jordan Hall	Transition	Orlando				
Chris Corbeil	Defense	Saskatchewan	Mike Grimes	Defense	Washington	John Orsen	Defense	Orlando				
Dillon Ward	Goaltender	Colorado	Brandon Miller	Goaltender	Philadelphia	Anthony Cosmo	Goalie	Boston				
	2015			2012			2009					
First Team			First Team		-	First Team		-				
Player	Position	Team	Player	Position	Team	Player	Position	Team				
Shawn Evans	Forward	Calgary	John Grant, Jr.	Forward	Colorado	Dan Dawson	Forward	Boston				
Ryan Benesch	Forward	Buffalo	Garrett Billings	Forward	Toronto	Casey Powell	Forward	New York				
Mark Matthews	Forward Transition	Edmonton Colorado	Dan Dawson Andrew Suitor	Forward Transition	Philadelphia Minnesota	Colin Doyle Brodie Merrill	Forward Transition	San Jose Portland				
Joey Cupido Kyle Rubisch	Defense	Edmonton	Kyle Rubisch	Defense	Edmonton	Billy Dee Smith	Defense	Buffalo				
Matt Vinc	Goaltender	Rochester	Mike Poulin	Goalie	Calgary	Ken Montour	Goalie	Buffalo				
1,1400 7 1110	Gourieraer	1100110101	THE TOURING	Counc	ouigur y	11011 1/101110 41	Gourie	Dunino				
Second Team			Second Team			Second Team						
Player	Position	Team	Player	Position	Team	Player	Position	Team				
Josh Sanderson	Forward	Toronto	John Tavares	Forward	Buffalo	Josh Sanderson	Forward	Calgary				
Cody Jamieson	Forward	Rochester	Cody Jamieson	Forward	Rochester	John Taveres	Forward	Buffalo				
Adam Jones	Forward	Colorado	Shawn Evans	Forward	Calgary	Jordan Hall	Forward	New York				
Brodie Merrill	Transition	Toronto	Brodie Merrill	Transition	Philadelphia	Mark Steenhuis	Transition	Buffalo				
Steve Priolo	Defense	Buffalo	Jeff Gilbert	Defense	Minnesota	Mac Allen	Defense	Rochester				
Aaron Bold	Goaltender	Edmonton	Scott Carnegie Aaron Bold	Defense Goalie	Calgary Edmonton	Anthony Cosmo	Goalie	Boston				
	2014		Adroit bold	Goane	Edinoliton		2008					
First Team	2017			2011		First Team	2000					
Player	Position	Team	First Team			Player	Position	Team				
Cody Jamieson	Forward	Rochester	Player	Position	Team	Athan Iannucci	Forward	Philadelphia				
Garrett Billings	Forward	Toronto	Ryan Benesch	Forward	Minnesota	Casey Powell	Forward	New York				
Shawn Evans	Forward	Calgary	Rhys Duch	Forward	Washington	John Tavares	Forward	Buffalo				
Jordan MacIntosh	Transition	Minnesota	Dan Dawson	Forward	Boston	Mark Steenhuis	Transition	Buffalo				
Kyle Rubisch	Defense	Edmonton	Jeff Shattler	Transition	Calgary	Ryan Cousins	Defense	Minnesota				
Matt Vinc	Goaltender	Rochester	Pat McCready	Defense	Rochester	Bob Watson	Goal	Toronto				
			Matt Vinc	Goalie	Rochester							
Second Team	B 141	m.	0 175			Second Team	D 1.1	an .				
Player	Position	Team	Second Team	D '4'	T	Player	Position	Team				
Dane Dobbie	Forward	Calgary	Player	Position	Team	Colin Doyle	Forward	San Jose				
Adam Jones	Forward Forward	Colorado	Lewis Ratcliff John Tavares	Forward Forward	Washington Buffalo	Gavin Prout	Forward Forward	Colorado San Jose				
Curtis Dickson Brodie Merrill	Transition	Calgary Philadelphia	Stephen Leblanc	Forward	Toronto	Jeff Zywicki Geoff Snider	Transition	Philadelphia				
Chris Corbeil	Defense	Edmonton	Brodie Merrill	Transition	Edmonton	Scott Self	Defense	Chicago				
Aaron Bold	Goaltender	Edmonton	Mike Carnegie	Defense	Calgary	Matt Vinc	Goal	New York				
			Anthony Cosmo	Goalie	Boston							
			, , , , , ,	· · · · · · ·								

			LEAG	UE ALL-PR	O TEAMS			
	2007			2004			2001	
First Team			First Team			First Team		
Player	Position	Team	Player	Position	Team	Player	Position	Team
John Grant Jr.	Forward	Rochester	Jim Veltman	Forward	Toronto	John Tavares	Forward	Buffalo
John Tavares	Forward	Buffalo	Gary Gait	Forward	Colorado	Gary Gait	Forward	Washington
Dan Dawson	Forward	Arizona	John Tavares	Forward	Buffalo	Roy Colsey	Forward	New York
Steve Toll	Transition	Rochester	Shawn Williams	Forward	Rochester	John Grant Jr	Forward	Rochester
Ryan Cousins	Defense	Minnesota	Taylor Wray	Defense	Calgary	Tom Marechek	Forward	Philadelphia
Anthony Cosmo	Goal	San Jose	Cam Woods	Defense	San Jose	Bob Watson	Goal	Toronto
0 170			Gee Nash	Goal	Colorado	C 177		
Second Team	D!4!	Т	C 1 T			Second Team	D!4!	Т
Player	Position Forward	Team Colorado	Second Team	Position	Т	Player Jake Bergey	Position	Team
Gavin Prout	Forward	San Jose	Player Gavin Prout	Forward	Team Colorado	Jim Veltman	Forward Defense	Philadelphia Toronto
Colin Doyle Casey Powell	Forward	New York	Josh Sanderson	Forward	San Jose	Kim Squire	Forward	Toronto
Lewis Ratcliff	Forward	Calgary	Blaine Manning	Forward	Toronto	Colin Doyle	Forward	Toronto
Shawn Williams	Forward	Rochester	Colin Doyle	Forward	Toronto	Tracey Kelusky	Forward	Columbus
Nick Patterson	Goal	Minnesota	Tracey Kelusky	Forward	Calgary	Gee Nash	Goal	New York
NICK Fatterson	Goai	Milliesota	Pat O'Toole	Goal	Rochester	Gee Nasii	Goai	New IOIK
	2006		1 at O 1001c	Goai	Rochester		2000	
First Team	2000			2003		First Team	2000	
Player	Position	Team	First Team	2000		Player	Position	Team
Colin Doyle	Forward	Toronto	Player	Position	Team	John Tavares	Forward	Buffalo
John Grant Jr.	Forward	Rochester	Colin Doyle	Forward	Toronto	Gary Gait	Forward	Pittsburgh
Gavin Prout	Forward	Colorado	Tracey Kelusky	Forward	Calgary	Jim Veltman	Forward	Toronto
Josh Sanderson	Forward	Toronto	John Tavares	Forward	Buffalo	John Grant Jr.	Forward	Rochester
Brodie Merrill	Defense	Portland	Gary Gait	Forward	Colorado	Tom Marechek	Forward	Philadelphia
Steve Dietrich	Goal	Buffalo	Jim Moss	Defense	Albany	Bob Watson	Goal	Toronto
			Pat O'Toole	Goal	Rochester			
Second Team						Second Team		
Player	Position	Team	Second Team			Player	Position	Team
Craig Conn	Forward	Arizona	Player	Position	Team	Josh Sanderson	Forward	Albany
Dan Dawson	Forward	Arizona	Blaine Manning	Forward	Toronto	Roy Colsey	Defense	New York
Lewis Ratcliff	Forward	Calgary	John Grant Jr.	Forward	Rochester	Ted Dowling	Forward	Albany
John Tavares	Forward	Buffalo	Tom Marechek	Forward	Philadelphia	Paul Gait	Forward	Pittsburgh
Jay Jalbert	Defense	Colorado	Josh Sanderson	Forward	Albany	Mike Accursi	Forward	Buffalo
Nick Patterson	Goal	Minnesota	Jim Veltman	Defense	Toronto	Dallas Eliuk	Goal	Philadelphia
			Matt Disher	Goal	Ottawa			
	2005						1999	
First Team				2002		First Team		
Player	Position	Team	First Team	D 141	T	Player	Position	Team
Colin Doyle	Forward	Toronto	Player	Position	Team	Gary Gait	Forward	Baltimore
John Tavares	Forward	Buffalo	Paul Gait	Forward	Washington	Jim Veltman	Forward	Toronto
Dan Dawson	Forward	Arizona	Pay Coyle	Defense	Toronto	Jake Bergey	Forward Forward	Philadelphia
John Grant Jr.	Forward	Rochester	Josh Sanderson	Forward	Albany	John Tavares		Buffalo
Andrew Turner Steve Dietrich	Defense Goal	Rochester Buffalo	Gary Gait Tracey Kelusky	Forward Forward	Washington Montreal	Tom Marechek Dallas Eliuk	Forward Goal	Philadelphia Philadelphia
Steve Dietricii	Goai	Dullalo	Rob Blasdell	Goal	Albany	Dallas Elluk	Goai	rimadeipina
Second Team			ROD Diasticii	Goar	Moany	Second Team		
Player	Position	Team	Second Team			Player	Position	Team
Tracey Kelusky	Forward	Calgary	Player	Position	Team	Paul Gait	Forward	Syracuse
Josh Sanderson	Forward	Toronto	Colin Doyle	Forward	Toronto	Duane Jacobs	Forward	Rochester
Blaine Manning	Forward	Toronto	Chris Gill	Forward	Vancouver	Joe Hiltz	Forward	Baltimore
Jim Veltman	Forward	Toronto	John Grant Jr.	Forward	Rochester	Matt Panetta	Forward	New York
Gary Gait	Forward	Colorado	Gavin Prout	Forward	New York	Mark Millon	Forward	New York
Bob Watson	Goal	Toronto	John Tavares	Forward	Buffalo	Bob Watson	Goal	Toronto
			Dwight Maetche	Goal	Vancouver			
			-					

LEAGUE ALL-PRO TEAMS

ı	LEAGUE ALL-PRO TEAMS												
l		1998			1995			1992					
ı	First Team			First Team			First Team						
ı	Player	Position	Team	Player	Position	Team	Player	Position	Team				
	Gary Gait	Forward	Baltimore	Gary Gait	Forward	Philadelphia	Rick Sowell	Forward	Baltimore				
ı	Kevin Finneran	Forward	Philadelphia	John Tavares	Forward	Buffalo	Paul Gait	Forward	Detroit				
ı	Mark Millon	Forward	New York	Paul Gait	Forward	Rochester	Gary Gait	Forward	Detroit				
ı	Darris Kilgour	Forward	Buffalo	Ted Dowling	Forward	Boston	John Tucker	Forward	Philadelphia				
ı	John Tavares	Forward	Buffalo	Jim Veltman	Forward	Buffalo	Dave Pietramala	Forward	Pittsburgh				
ı	Dallas Eliuk	Goal	Philadelphia	Dallas Eliuk	Goal	Philadelphia	Sal LoCascio	Goal	New York				
ı	Second Team			Second Team			Second Team						
ı	Player	Position	Team	Player	Position	Team	Player	Position	Team				
ı	Tom Marechek	Forward	Philadelphia	Tom Carmean	Forward	Boston	Jeff Jackson	Forward	Baltimore				
ı	Jim Veltman	Forward	Ontario	Tim Hormes	Forward	Baltimore	Derek Keenan	Forward	Buffalo				
ı	Colin Doyle	Forward	Ontario	Tom Marechek	Forward	Philadelphia	Darris Kilgour	Forward	Buffalo				
ı	Paul Gait	Forward	Syracuse	Mark Millon	Forward	Baltimore	Jim Veltman	Forward	Buffalo				
ı	Duane Jacobs	Forward	Rochester	Bob Martino	Forward	Baltimore	John Nostrant	Forward	Philadelphia				
ı	Bob Watson	Goal	Ontario	Steve Dietrich	Goal	Rochester	Dallas Eliuk	Goal	Philadelphia				
l		1007			10011			1991					
ı	First Team	1997		First Team	1994		First Team	ıssı					
ı	Player	Position	Team	Player	Position	Team	Player	Position	Team				
ı	John Tavares	Forward	Buffalo	John Tavares	Forward	Buffalo	Rick Sowell	Forward	Baltimore				
ı	Paul Gait	Forward	Rochester	Paul Gait	Forward	Philadelphia	Paul Gait	Forward	Detroit				
ı	Gary Gait	Forward	Philadelphia	Gary Gait	Forward	Philadelphia	Gary Gait	Forward	Detroit				
ı	Tom Marechek	Forward	Philadelphia	Jim Veltman	Forward	Buffalo	John Tucker	Forward	Philadelphia				
ı	Mark Millon	Forward	New York	Tim Soudan	Forward	Boston	John Conley	Forward	Philadelphia				
ı	Dallas Eliuk	Goal	Philadelphia	Dallas Eliuk	Goal	Philadelphia	Ted Sawicki	Goal	Detroit				
l	Dunus Enux	Gour	rimacipina	Dunus Bhuk	Gour	типистрин	rea ouwrena	Gour	Detroit				
ı	Second Team			Second Team			Second Team						
ı	Player	Position	Team	Player	Position	Team	Player	Position	Team				
ı	Duane Jacobs	Forward	Rochester	Ted Dowling	Forward	Detroit	Butch Marino	Forward	Pittsburgh				
ı	Tom Carmean	Forward	Boston	Tom Carmean	Forward	Boston	Jeff Jackson	Forward	Baltimore				
ı	Bob Martino	Forward	Baltimore	Stu Aird	Forward	Buffalo	Mike Cummings	Forward	New York				
ı	Darris Kilgour	Forward	Buffalo	Kevin Finneran	Forward	Philadelphia	John Nostrant	Forward	Philadelphia				
ı	Jeff Klodzen	Forward	Baltimore	Lindsay Dixon	Forward	Baltimore	Brian Nikula	Forward	Pittsburgh				
l	Sal LoCascio	Goal	New York	Sal LoCascio	Goal	New York	Sal LoCascio	Goal	New York				
l		1996			1993			1990					
ı	First Team			First Team			First Team						
ı	Player	Position	Team	Player	Position	Team	Player	Position	Team				
ı	Gary Gait	Forward	Philadelphia	Paul Gait	Forward	Philadelphia	Rick Sowell	Forward	Baltimore				
ı	John Tavares	Forward	Buffalo	Gary Gait	Forward	Philadelphia	John Tucker	Forward	Philadelphia				
ı	Jim Veltman	Forward	Buffalo	John Tavares	Forward	Buffalo	Brad Kotz	Forward	Philadelphia				
ı	Paul Gait	Forward	Rochester	Jim Veltman	Forward	Buffalo	Brian Nikula	Forward	Pittsburgh				
ı	Tom Marechek	Forward	Philadelphia	Dave Pietramala	Forward	Pittsburgh	John Fay	Forward	New England				
ı	Dallas Eliuk	Goal	Philadelphia	Dallas Eliuk	Goal	Philadelphia	Ryan Painter	Forward	Ottawa				
ı							Ted Sawicki	Goal	Detroit				
ı	Second Team	D '4'	TT.	Second Team	D '4'	TT.	0 170						
ı	Player	Position	Team	Player	Position	Team	Second Team	D '4'	m				
ı	Tom Carmean	Forward	Boston	John Tucker	Forward	Baltimore	Player	Position	Team				
	Duane Jacobs	Forward	Rochester	Tom Carmean	Forward	Boston	Toby Boucher	Forward	New England				
	Kevin Finneran	Forward	Philadelphia	Rob Shek	Forward	Philadelphia	Tim Welsh	Forward	Baltimore				
	Chris Bates	Forward	Charlotte Rochester	Jeff Jackson	Forward	Baltimore Buffalo	Don Borges	Forward	New York				
	Chris Driscoll	Forward	Rochester	Derek Keenan	Forward		Dave Pietramala Ron Martinello	Forward Forward	Pittsburgh				
	Steve Dietrich	Goal	Rochester	Sal LoCascio	Goal	New York	Dan O'Neill	Goal	Detroit				
							Dan O Nelli	Guai	New England				

LEAGUE ALL-ROOKIE TEAMS

			LEAUUE	ALL-KUUI	NE I EAIVIO
	2016			2009	
Diaman	Position	Team	Dlawan	Position	Team
Player			Player		
Randy Staats	Forward	Georgia	Rhys Duch	Forward	San Jose
Wesley Berg	Forward	Calgary	Kevin Buchanan	Forward	Minnesota
Jesse King	Forward	Georgia	Daryl Veltman	Forward	Boston
Lyle Thompson	Forward	Georgia	Paul Rabil	Transition	San Jose
Chad Tutton	Forward	Georgia	Stephen Peyser	Defense	New York
Graeme Hossack	Defense	Rochester	Tyler Richards	Goalie	San Jose
			•		
	2015			2008	
Player	Position	Team	Player	Position	Team
Ben McIntosh	Forward	Edmonton	Craig Point	Forward	Minnesota
	Forward		-	Transition	Portland
Miles Thompson		Georgia	Tyler Codron		New York
Jeremy Noble	Forward	Colorado	Jordan Hall	Transition	
Eli McLaughlin	Forward	Colorado	Bobby McBride	Transition	Chicago
Robert Hope	Defense	Colorado	Jamie Rooney	Forward	Philadelphia
Alex Buque	Goaltender	Colorado	Merrick Thomson	Forward	Philadelphia
	2014			2007	
Player	Position	Team	Player	Position	Team
Logan Schuss	Forward	Minnesota	Ryan Benesch	Forward	Toronto
Dillon Ward	Goaltender	Colorado	Geoff Snider	Transition	Philadelphia
Robert Church	Forward	Edmonton	Athan Iannucci	Forward	Philadelphia
Karsen Leung	Transition	Calgary	Jamie Shewchuk	Forward	Colorado
Tyler Digby	Forward	Vancouver	Bill McGlone	Forward	Chicago
Garrett Thul	Forward	Philadelphia	Nenad Gajic	Transition	Colorado
Garrett Illui	101 ward	1 iiiiaacipiiia	richad Gajie	114113111011	Colorado
	2013			2006	
Dlaver	Position	Team	Dlavor	Position	Team
Player	Forward	Edmonton	Player	Defense	Portland
Mark Matthews			Brodie Merrill		
Shayne Jackson	Forward	Minnesota	Sean Greenhalgh	Forward	Philadelphia
Curtis Knight	Forward	Edmonton	Dan Carey	Forward	Colorado
Joe Resetarits	Forward	Calgary	Jeff Zywicki	Forward	San Jose
Joey Cupido	Transition	Colorado	Shawn Evans	Forward	Rochester
Kiel Matisz	Transition	Minnesota	Luke Wiles	Forward	San Jose
Dhane Smith	Transition	Buffalo			
				2005	
	2012		Player	Position	Team
Player	Position	Team	Ryan Boyle	Forward	San Jose
Adam Jones	Forward	Colorado	Delby Powless	Forward	Buffalo
Kevin Crowley	Forward	Philadelphia	Andrew Burkholder	Forward	Philadelphia
Johnny Powless	Forward	Rochester	Rory Glaves	Defense	Anaheim
Stephen Keogh	Forward	Rochester	Ryder Bateman	Forward	Minnesota
Jordan Macintosh	Transition	Minnesota	Dan Finck	Forward	Philadelphia
Evan Kirk	Goalie	Minnesota			r
				2004	
	2011		Dlaver	Position	Team
Player	Position	Team	Player	Defense	
Curtis Dickson	Forward	Calgary	Taylor Wray		Calgary
		0 ,	Scott Evans	Forward	Rochester
Cody Jamieson	Forward	Rochester	Craig Conn	Forward	Vancouver
Aaron Pascas	Forward	Toronto	Ryan Ward	Forward	Philadelphia
Andrew Suitor	Transition	Minnesota	AJ Shannon	Forward	Buffalo
Tyler Hass	Transition	Minnesota	Thomas Hajek	Defense	Philadelphia
Kyle Rubisch	Defense	Boston			
				2003	
	2010		Player	Position	Team
Player	Position	Team	Brian Langtry	Forward	Colorado
Stephan Leblanc	Forward	Toronto	Marc Morley	Forward	New Jersey
Garrett Billings	Forward	Toronto	Lewis Ratcliff	Forward	Calgary
Alex Gajic	Forward	Colorado	Chris Schiller	Defender	Rochester
Curtis Manning	Defense	Calgary		Forward	Vancouver
Matt Beers	Defense	Washington	Cam Sedgwick		
Chris Corbeil	Defense	Buffalo	Aaron Wilson	Forward	Toronto
CITTIS COLDEIL	DCICIISE	Dunaio			

2002

Team

Columbus

Vancouver

New York

Columbus

Toronto

Ottawa

Team

Ottawa

Albany

Buffalo

Columbus

Philadelphia Columbus

Position

Forward

Forward

Forward

Forward

Forward

Position

Forward

Forward

Forward

Defense

Forward

Goal

2001

Goal

Player

Mike Miron

Peter Morgan

Gavin Prout

Kasey Beirnes

Ryan Painter

Tracey Kelusky

Marshall Abrams

Kris Bryde

Jeff Ratcliffe

Mike Regan

Phil Wetherup

Player

Blaine Manning

REGULAR SEASON CAREER RECORDS

GAMES PLAYED		ASSISTS		LOOSE BALLS		FORCED TURNOVERS	,	GOALTENDER SAVES	;
Name	No.	Name	No.	Name	No.	Name	No.	Name	No.
John Tavares	306	John Tavares	934	Jim Veltman	2417	Kyle Rubisch	240	Anthony Cosmo	6785
Josh Sanderson	268	Josh Sanderson	908	John Tavares	2191	Brodie Merrill	143	Bob Watson	6471
Colin Doyle	266	Colin Doyle	857	Brodie Merrill	2014	Ryan Dilks	137	Pat O'Toole	6464
Shawn Williams	257	John Grant	775	Geoff Snider	1857	Chris Corbeil	135	Dallas Eliuk	6356
Dan Dawson	241	Dan Dawson	766	Pat McCready	1593	Brett Mydske	128	Matt Vinc	5875
Anthony Cosmo	238	Shawn Williams	708	Steve Toll	1562	Mike Carnegie	123	Steve Dietrich	5514
Derek Suddons	238	Gavin Prout	621	Mark Steenhuis	1544	Ilija Gajic	109	Brandon Miller	5002
Mark Steenhuis	237	Shawn Evans	577	Cam Woods	1371	Sid Smith	107	Matt Disher	4904
Mike Accursi	237	Gary Gait	530	Phil Sanderson	1266	Jeff Gilbert	106	Gee Nash	4328
John Grant	236	Blaine Manning	526	Josh Sanderson	1216	Dan MacRae	104	Rob Blasdell	4287
Scott Self	236	POINTS		FACEOFF WINS		Greg Downing	104	GOALTENDER MINUT	TES
GOALS		Name	No.	Name	No.	PENALTY MINUTES		Name	No.
Name	No.	John Tavares	1749	Geoff Snider	2468	Name	No.	Anthony Cosmo	10,602
John Tavares	815	John Grant	1441	Jamie Hanford	2091	Kyle Laverty	627	Bob Watson	10,442
John Grant	666	Colin Doyle	1384	Peter Jacobs	1774	Bille Dee Smith	597	Pat O'Toole	10,282
Gary Gait	635	Josh Sanderson	1357	Jay Thorimbert	1702	Geoff Snider	582	Dallas Eliuk	9,714
Colin Doyle	527	Dan Dawson	1217	Stephen Hoar	1650	Patrick Merrill	564	Matt Vinc	9,101
Dan Dawson	451	Gary Gait	1165	Bob Snider	1335	Pat McCready	470	Steve Dietrich	8,340
Josh Sanderson	449	Shawn Williams	1152	Pat Jones	1247	Shawn Evans	455	Brandon Miller	7,744
Shawn Williams	444	Lewis Ratcliff	959	Rodney Tapp	1118	Dan Ladouceur	428	Matt Disher	7,475
Lewis Ratcliff	440	Mark Steenhuis	933	Jordan MacIntosh	995	Eric Martin	418	Rob Blasdell	6,936
Mark Steenhuis	431	Gavin Prout	922	Jeremy Thompson	989	Rory Smith	415	Gee Nash	6,578
Mark Steemings	451	Gaviii Fiout	922	jereniy mompson	202	Roi y Silliui	413	Gee Nasii	0,576

nınvner	PANFEN	nrenne
DI UVIIFF	I_UKFFK	RECORDS

GAMES PLAYED		ASSISTS		LOOSE BALLS		FORCED TURNOVERS	3	GOALTENDER SAVES		
Name	No.	Name	No.	Name	No.	Name	No.	Name	No.	
John Tavares	38	John Tavares	116	Jim Veltman	330	Kyle Rubisch	32	Pat O'Toole	802	
Colin Doyle	34	Dan Dawson	92	John Tavares	273	Ryan Dilks	28	Dallas Eliuk	774	
Pat McCready	31	Colin Doyle	83	Pat McCready	198	Dan MacRae	19	Matt Vinc	752	
Mark Steenhuis	29	Josh Sanderson	65	Mark Steenhuis	193	Chris Corbeil	17	Bob Watson	749	
Andrew McBride	29	Jim Veltman	63	Steve Toll	160	Jon Harnett	17	Steve Dietrich	643	
Sandy Chapman	28	Shawn Evans	58	Dallas Eliuk	157	Andrew Watt	16	Anthony Cosmo	589	
Dan Dawson	27	Jeff Shattler	58	Colin Doyle	145	Brett Mydske	16	Mike Poulin	553	
Mike Accursi	26	Gary Gait	57	Brodie Merrill	139	Geoff Snider	14	Aaron Bold	522	
Patrick Merrill	26	Shawn Williams	53	Pat O'Toole	132	Mike Carnegie	14	Tyler Richards	439	
Jeff Shattler	26	Kevin Finneran	53	Jeff Shattler	132	Five tied with	13	Rob Blasdell	332	
									GOALTENDER MINUTES	
GOALS		POINTS		FACEOFF WINS		PENALTY MINUTES		GOALTENDER MINUT	'ES	
GOALS Name	No.	POINTS Name	No.	FACEOFF WINS Name	No.	PENALTY MINUTES Name	No.	GOALTENDER MINUT Name	'E\$ No.	
	No. 84		No. 200		No. 208		No. 82			
Name		Name		Name		Name		Name	No.	
Name John Tavares	84	Name John Tavares	200	Name Geoff Snider	208	Name Pat Coyle	82	Name Matt Vinc	No. 1,266	
Name John Tavares Gary Gait	84 67	Name John Tavares Dan Dawson	200 146	Name Geoff Snider Jay Thorimbert	208 208	Name Pat Coyle Billy Dee Smith	82 75	Name Matt Vinc Pat O'Toole	No. 1,266 1,241	
Name John Tavares Gary Gait Colin Doyle	84 67 61	Name John Tavares Dan Dawson Colin Doyle	200 146 144	Name Geoff Snider Jay Thorimbert Stephen Hoar	208 208 199	Name Pat Coyle Billy Dee Smith Darris Kilgour	82 75 67	Name Matt Vinc Pat O'Toole Dallas Eliuk	No. 1,266 1,241 1,224	
Name John Tavares Gary Gait Colin Doyle John Grant	84 67 61 60	Name John Tavares Dan Dawson Colin Doyle Gary Gait	200 146 144 124	Name Geoff Snider Jay Thorimbert Stephen Hoar Jamie Hanford	208 208 199 189	Name Pat Coyle Billy Dee Smith Darris Kilgour Patrick Merrill	82 75 67 64	Name Matt Vinc Pat O'Toole Dallas Eliuk Bob Watson	No. 1,266 1,241 1,224 1,213	
Name John Tavares Gary Gait Colin Doyle John Grant Mike Accursi	84 67 61 60 58	Name John Tavares Dan Dawson Colin Doyle Gary Gait John Grant	200 146 144 124 111	Name Geoff Snider Jay Thorimbert Stephen Hoar Jamie Hanford Jeremy Thompson	208 208 199 189 152	Name Pat Coyle Billy Dee Smith Darris Kilgour Patrick Merrill Regy Thorpe	82 75 67 64 55	Name Matt Vinc Pat O'Toole Dallas Eliuk Bob Watson Anthony Cosmo	No. 1,266 1,241 1,224 1,213 934	
Name John Tavares Gary Gait Colin Doyle John Grant Mike Accursi Mark Steenhuis	84 67 61 60 58 54	Name John Tavares Dan Dawson Colin Doyle Gary Gait John Grant Shawn Evans	200 146 144 124 111 101	Name Geoff Snider Jay Thorimbert Stephen Hoar Jamie Hanford Jeremy Thompson Patrick Merrill	208 208 199 189 152 135	Name Pat Coyle Billy Dee Smith Darris Kilgour Patrick Merrill Regy Thorpe Pat McCready	82 75 67 64 55	Name Matt Vinc Pat O'Toole Dallas Eliuk Bob Watson Anthony Cosmo Steve Dietrich	No. 1,266 1,241 1,224 1,213 934 912	
Name John Tavares Gary Gait Colin Doyle John Grant Mike Accursi Mark Steenhuis Dan Dawson	84 67 61 60 58 54	Name John Tavares Dan Dawson Colin Doyle Gary Gait John Grant Shawn Evans Josh Sanderson	200 146 144 124 111 101 100	Name Geoff Snider Jay Thorimbert Stephen Hoar Jamie Hanford Jeremy Thompson Patrick Merrill Cory Bomberry	208 208 199 189 152 135 118	Name Pat Coyle Billy Dee Smith Darris Kilgour Patrick Merrill Regy Thorpe Pat McCready Ian Llord	82 75 67 64 55 51	Name Matt Vinc Pat O'Toole Dallas Eliuk Bob Watson Anthony Cosmo Steve Dietrich Aaron Bold	No. 1,266 1,241 1,224 1,213 934 912 874	

SINGL	F-SFA	SNN	RFCN	RNS
UIIIUL	L ULA	UUII	NLUU	NUU

				OINGL	L OLAGON NI	LOUND	9				
GOALS				LOOSE BALLS				FORCED TURNOVE	RS (SINCE 2011)		
Name	Team	Year	Goals	Name	Team	Year	LBs	Name	Team	Year	FTO
Dhane Smith	Buffalo	2016	72	Jay Thorimbert	Buffalo	2015	246	Kyle Rubisch	Edmonton	2014	61
Athan Iannucci	Philadelphia	2008	71	Geoff Snider	Philadelphia	2010	245	Ryan Dilks	Saskatchewan	2016	51
Gary Gait	Colorado	2003	61	Geoff Snider	Philadelphia	2008	244	Kyle Rubisch	Edmonton	2013	44
Curtis Dickson	Calgary	2016	61	Geoff Snider	Calgary	2013	235	Kyle Rubisch	Edmonton	2012	43
Gary Gait	Baltimore	1998	57	Geoff Snider	Calgary	2012	232	Joey Cupido	Colorado	2015	40
Gary Gait	Colorado	2004	55	Jim Veltman	Toronto	2006	226	Tyler Garrison	Vancouver	2014	36
Ryan Benesch	Buffalo	2015	55	Geoff Snider	Philadelphia	2009	220	Kyle Rubisch	Edmonton	2015	36
Paul Gait	Washington	2002	54	Brodie Merrill	Portland	2009	216	Kyle Rubisch	Saskatchewan	2016	36
John Grant	Rochester	2006	54	Brodie Merrill	Portland	2006	214	Ryan Dilks	Edmonton	2015	33
Chris Gill	Vancouver	2002	53	Brodie Merrill	Portland	2008	211	Four players tied v	with		32
Mark Matthews	Edmonton	2015	53								
				PENALTY MINUTES	5			SAVES			
ASSISTS				Name	Team	Year	PIM	Name	Team	Year	Saves
Name	Team	Year	Assists	Rory Smith	Orlando	2010	104	Anthony Cosmo	Buffalo	2014	752
Shawn Evans	Calgary	2015	83	Geoff Snider	Philadelphia	2008	103	Anthony Cosmo	Buffalo	2015	681
Josh Sanderson	Toronto	2015	83	Brian Reese	Washington	2002	98	Matt Vinc	Rochester	2013	662
Callum Crawford	Colorado	2016	83	Billy Hostrawser	Toronto	2015	90	Matt Vinc	Rochester	2015	655
Garrett Billings	Toronto	2012	82	Eric Martin	San Jose	2009	89	Rob Blasdell	Albany	2002	644
Shawn Evans	Calgary	2013	80	Travis Hill	Minnesota	2008	86	Curtis Palidwor	Montreal	2002	639
Shawn Evans	Calgary	2014	79	Billy Hostrawser	Toronto	2016	85	Evan Kirk	New England	2016	620
Dan Dawson	Philadelphia	2012	78	Tony Millon	Syracuse	2000	84	Matt Vinc	New York	2009	609
Dan Dawson	Boston	2009	74	Kyle Laverty	Rochester	2009	83	Matt Vinc	Orlando	2010	609
Josh Sanderson	Calgary	2009	74	Scott Evans	Rochester	2010	79	Dallas Eliuk	Philadelphia	2003	608
Colin Doyle	San Jose	2009	73	Geoff Snider	Philadelphia	2010	79				
POINTS				FACE-OFFS WON							
Name	Team	Year	Points	Name	Team	Year	FOW				
Dhane Smith	Buffalo	2016	137	Jay Thorimbert	Buffalo	2015	338				
Shawn Evans	Calgary	2015	130	Bob Snider	Washington	2012	319				
Shawn Evans	New England	2016	118	Peter Jacobs	Philadelphia	2005	318				
John Grant	Colorado	2012	116	Geoff Snider	Philadelphia	2008	318				
John Tavares	Buffalo	2001	115	Geoff Snider	Calgary	2014	317				
Mark Matthews	Edmonton	2015	115	Geoff Snider	Calgary	2013	310				
Callum Crawford	Colorado	2016	115	Geoff Snider	Philadelphia	2010	295				
Paul Gait	Washington	2002	114	Jay Thorimbert	Buffalo	2016	289				
Garrett Billings	Toronto	2012	114	Jamie Hanford	Colorado	2005	280				
Ryan Benesch	Buffalo	2015	113	Peter Jacobs	Philadelphia	2006	280				
Rob Hellyer	Toronto	2016	113	•	•						
•											

CONSECUTIVE GAMES PLAYED STREAKSRegular Season Only – Players with at least 100 consecutive games.

Name	2016 Team	Total Games	Date Streak Started (current streaks only)
Dan Dawson	ROC	233	Mar. 9, 2002 with Columbus vs. Albany
Shawn Williams		230	
Colin Doyle		188	
Steve Toll		188	
Lewis Ratcliff		184	
Blaine Manning		162	
Sandy Chapman		148	
Aaron Wilson		146	
Josh Sanderson		141	
Gavin Prout		136	
Player streaks act	ive at end of 2016	season in bold.	

SINGLE-SEASON ROOKIE RECORDS


GOALS				LOOSE BALLS				FORCED TURNOV	ERS (SINCE 2011)		
Name	Team	Year	Goals	Name	Team	Year	LBs	Name	Team	Year	FTO
Paul Gait	Detroit	1991	47	Brodie Merrill	Portland	2006	214	Robert Hope	Colorado	2015	28
Ryan Painter	Ottawa	2002	45	Geoff Snider	Philadelphia	2007	180	Mitch de Snoo	Buffalo	2016	26
Mark Matthews	Edmonton	2013	38	Jordan MacIntosh	Minnesota	2012	153	Chad Tutton	Georgia	2016	24
John Grant Jr.	Rochester	2001	37	Bill Greer	Columbus	2002	152	Tyler Garrison	Washington Stealth	2013	21
Ben McIntosh	Edmonton	2015	37	Kyle Rubisch	Boston	2011	143	Graeme Hossack	Rochester	2016	21
Stephan Leblanc	Toronto	2010	36	Derek Suddons	Columbus	2002	138	Kyle Rubisch	Boston	2011	20
Kevin Crowley	Philadelphia	2012	36	Stephen Peyser	New York Titans	2009	137	Alex Crepinsek	Minnesota	2013	18
Logan Schuss	Minnesota	2014	36	Ethan O'Connor	Toronto	2014	133	Jordan Gilles	Colorado	2016	17
Randy Staats	Georgia	2016	36	Travis Gillespie	Columbus	2003	131	Dan MacRae	Calgary	2011	16
Rhys Duch	San Jose	2009	35	Athan Iannucci	Philadelphia	2007	123	Ethan O'Connor	Toronto	2014	15
								Nick Weiss	Vancouver Stealth	2014	15
ASSISTS				PENALTY MINUTE	S						
Name	Team	Year	Assists	Name	Team	Year	PIM	SAVES			
Randy Staats	Georgia	2016	59	Bill O'Brien	NE Black Wolves	2015	68	Name	Team	Year	Saves
Jesse King	Georgia	2016	55	Jamie Floris	Edmonton	2009	67	Matt King	Calgary	2002	603
Rhys Duch	San Jose	2009	54	Matt Beers	Washington Stealth	2010	67	Dillon Ward	Colorado	2014	592
Gavin Prout	New York Saints	2002	52	Ryan Painter	Ottawa	2002	64	Matt Roik	New Jersey Storm	2002	430
Garrett Billings	Toronto	2010	50	Geoff Snider	Philadelphia	2007	62	Chris Sanderson	Baltimore	1999	388
Blaine Manning	Toronto	2002	50	Shawn Evans	Rochester	2006	59	Zach Higgins	Minnesota	2014	331
Ben McIntosh	Edmonton	2015	49	Gary Rosyski	Albany	2000	58	Mike Miron	Columbus	2002	319
Adam Jones	Colorado	2012	47	Kerry Susheski	New Jersey Storm	2002	56	Phil Wetherup	Buffalo	2001	318
Stephan Leblanc	Toronto	2010	46	Thomas Hajek	Philadelphia	2004	55	Andrew Leyshon		2002	299
Dan Carey	Colorado	2006	45	Tom Phair	Buffalo	1996	53	Tyler Carlson	Minnesota	2012	297
Jordan Hall	New York Titans	2008	45	John Gallant	Washington Power		53	Evan Kirk	Minnesota	2012	284
				Jesse Phillips	Calgary	2002	53				
POINTS											
Name	Team	Year	Points	FACE-OFFS WON							
Randy Staats	Georgia	2016	95	Name	Team	Year	FOW				
Rhys Duch	San Jose	2009	89	Stephen Peyser	New York Titans	2009	239				
Ben McIntosh	Edmonton	2015	86	Jay Thorimbert	Boston	2009	217				
Garrett Billings	Toronto	2010	83	Chris Cercy	San Jose	2004	212				
Gavin Prout	New York Saints	2002	82	Geoff Snider	Philadelphia	2007	201				
Stephan Leblanc	Toronto	2010	82	Jordan Sundher	Calgary	2002	172				
John Grant Jr.	Rochester	2000	77	Mark Miyashita		2004	168				
Daryl Veltman	Boston	2009	77	Tim Booth	San Jose	2007	167				
Jesse King	Georgia	2016	77		Colorado	2010	167				
Adam Jones	Colorado	2012	76	Ryan Hotaling	Boston	2010	162				
				Jordan MacIntosh	Minnesota	2012	151				



SINGLE-GAME TEAM AND INDIVIDUAL RECORDS

INDIVIDUAL PLAYER

Category	Stat	Player, Team and Opponent (Date)
Goals	10	Paul Gait, Philadelphia @ Boston (Mar. 26, 1994)
	10	Gary Gait, Baltimore vs. Toronto (Jan. 9, 1999)
Assists	13	Mark Steenhuis, Buffalo vs. Boston (Feb. 14, 2009)
Points	17	Mark Steenhuis, Buffalo vs. Boston (Feb. 14, 2009)
Penalty Minutes	49	Rory Smith, Orlando vs. Philadelphia (Jan. 8, 2010)
PP Goals	5	Joe Hiltz, Baltimore @ Buffalo (Jan. 16, 1999)
SH Goals	3	Done 6x,
		MR: Shawn Evans, Calgary vs. New England (Mar. 20, 2015)
Total Shots	34	Paul Gait, Baltimore vs. Syracuse (Apr. 3, 1999)
Shots on goal	30	Paul Gait, Baltimore vs. Syracuse (Apr. 3, 1999)
Loose Balls ^	32	Geoff Snider, Philadelphia @ Minnesota (Apr. 12, 2008)
Forced Turnovers	* 9	Geoff Snider, Calgary vs. Colorado (Jan. 19, 2013)
FO Taken	51	Todd Katanchik, Calgary vs. Montreal (Nov. 24, 2001)
FO Won	30	Done 2x,
		MR: Bob Snider, Washington vs. Buffalo (Apr. 28, 2012)
Shots Faced	87	Matt King, Calgary @ Toronto (Feb. 23, 2002)
Saves	73	Matt King, Calgary @ Toronto (Feb. 23, 2002)



TEAM

Most goals - Visiting Team

32 - Montreal @ Calgary, November 24, 2001

Most goals - Home Team

- 28 Buffalo vs. Charlotte, February 24, 1996
- 28 Boston vs. Baltimore, March 23, 1996

Most goals - Combined

49 - Montreal (32) @ Calgary (17), November 24, 2001

Most goals - Road team losing

21 - Syracuse (21) @ Buffalo (22), January 29, 2000

Most goals - Home team losing

22 - Washington (22) vs. Buffalo (23), March 23, 2002

Fewest goals - Visiting Team

- 2 Philadelphia @ Toronto, April 16, 1999 *
- 2 Minnesota @ Rochester, April 4, 2015

Fewest goals - Home Team

- 3 Pittsburgh vs. Detroit, March 21, 1992
- 3 Minnesota vs. Edmonton, May 12, 2012 *
- 3 Rochester vs. Edmonton, March 28, 2015

Fewest goals - Combined

11 - Albany (4) @ Toronto (7), January 11, 2001

Fewest goals - Road team winning

7 - Minnesota @ Edmonton, February 3, 2006

Fewest goals - Home team winning

- 7 Toronto vs. Albany, January 11, 2001
- 7 Colorado vs. Edmonton, April 2, 2011
- 7 Toronto vs. Buffalo, May 5, 2012 *
- 7 Rochester vs. Washington Stealth, February 2, 2013
- 7 Minnesota vs. Rochester, February 6, 2015
- * Playoff Game ** Championship Game

MISCELLANEOUS SINGLE-GAME RECORDS

LONGEST OVERTIME GAMES IN LEAGUE HISTORY

Time	Date	Final Score	GW Goal
76:06	Feb. 20, 2010	Boston Blazers 12 @ Orlando Titans 11 (2OT)	Sean Morris
72:23	Feb. 10, 2012	Minnesota Swarm 10 @ Edmonton Rush 9	Ryan Benesch
71:42	Jan. 13, 2007	San Jose Stealth 17 @ Calgary Roughnecks 16	Luke Wiles
71:34	Feb. 18, 2005	Arizona Sting 17 vs. Minnesota Swarm 16	Jonas Derks
70:45	Jan. 10, 2004	Arizona Sting 19 @ Anaheim Storm 18 (3OT*)	Peter Lough
70:19	May 2, 2015	Rochester Knighthawks 12 @ Minnesota Swarm 13	Jason Noble
70:17	May 7, 2016 (P)	Calgary Rouchnecks 11 @ Colorado Mammoth 10	Dane Dobbie
70:05	Apr. 20, 2013	Calgary Roughnecks 12 @ Edmonton Rush 11	Shawn Evans

(P) = Playoff game

Note: Following the 2004 season, the league changed the length of overtime periods from five to fifteen minutes.

HIGHEST ATTENDED GAMES IN LEAGUE HISTORY

Attendance	Date	Game and Score
19,432	May 14, 2005**	Toronto 19 vs. Arizona 13
19,409	Apr. 27, 2001**	Philadelphia 9 @ Toronto 8
19,289	May 7, 2004**	Calgary 14 vs. Buffalo 11
19,070	Apr. 20, 2013	Rochester 10 @ Buffalo 9
19,070	Apr. 26, 2014	Rochester 16 @ Buffalo 14
19,070	Apr. 30, 2016	Buffalo 12 vs. New England 7
19,059	Mar. 31, 2001	Toronto 11 vs. Columbus 8
** - Championsh	ip Game	

QUICKEST GOALS TO START ...

A game:

Time Date Scored by:

0:05 Jan. 26, 2008 Geoff Snider, Philadelphia vs. Buffalo

A quarter:

Time Date Scored by:

0:03 Jan. 1, 2005 Brad MacDonald, Calgary @ Colorado (2nd quarter)

Overtime:

Time Date Scored by:

0:07 Apr. 5, 2008 Bobby McBride, Chicago vs. Philadelphia

GOALS SCORED BY GOALTENDERS (IN CHRONOLOGICAL ORDER)

Date	Goalie, Team	Opponent
2001 season	Pat O'Toole, Rochester	
December 1, 2001	Rob Blasdell, Albany	vs. Philadelphia
January 12, 2002	Pat O'Toole, Rochester	at Albany
March 7, 2003	Rob Blasdell, Albany	at Columbus
April 26, 2003	Pat O'Toole, Rochester	vs. Buffalo (Playoffs)
April 2, 2004	Brandon Miller, San Jose	at Anaheim
January 8, 2005	Matt Roik, Anaheim	vs. Philadelphia
December 30, 2005	Gee Nash, Colorado	vs. Philadelphia
January 27, 2006	Dallas Eliuk, Portland	at San Jose
March 16, 2007	Rob Blasdell, Arizona	vs. Calgary
January 12, 2008	Matt Vinc, New York Titans	at Portland
March 14, 2008	Rob Blasdell, Philadelpha	vs. San Jose
March 28, 2009	Brandon Miller, Philadelphia	vs. Colorado
May 9, 2009	Matt King, Calgary	vs. San Jose (Playoffs)
February 28, 2015	Tyler Richards, Vancouver	vs. Minnesota
February 19, 2016	Nick Rose, Toronto	vs. Buffalo

CAREER LEADERS (WITH SEASONS SCORING A GOAL)

- 4 Rob Blasdell (2001, 2003, 2007, 2008)
- 3 Pat O'Toole (2001, 2002, 2003)
- 2 Brandon Miller (2004, 2009)
- 1 Matt Roik (2005), Dallas Eliuk (2006), Gee Nash (2006), Matt Vinc (2008), Matt King (2009), Tyler Richards (2015), Nick Rose (2016)

ALL-TIME REGULAR SEASON COACHING RECORDS

SORTED ALPHABETICALLY

Coach	Games	Won	Lost	Win %	Coach	Games	Won	Lost	Win %	Coach	Games	Won	Lost	Win %
Alexander, Kevin	12	2	10	.167	Govett, Steve	7	2	5	.286	Pfeifer, Vinnie	25	10	15	.400
Bartley, Les	131	93	38	.710	Griebe, Bob	14	4	10	.286	Phillips, John	7	4	3	.571
Batley, Jamie	92	45	47	.489	Hall, Chris	170	85	85	.500	Powless, Barry	28	15	13	.536
Beardmore, Clayton	"Bud" 6	2	4	.333	Hamley, Bob	173	79	94	.457	Pym, Dave	48	33	15	.688
Brady, Jim	9	2	7	.222	Harrison, Blane	36	10	26	.278	Quinlan, Jim	2	0	2	.000
Bucktooth, Freeman	n 12	3	9	.250	Hasen, Mike	106	60	46	.566	Resch, Tony	78	53	25	.679
Bullen, Terry	4	2	2	.500	Hinkson, Jim	16	5	11	.313	Roy, Ron	9	4	5	.444
Christianson, Walt	48	23	25	.479	Huff, Scott	24	8	16	.333	Ryan, Tom	32	18	14	.563
Clark, Glenn	49	22	27	.449	Huntley, Dave	48	22	26	.458	Sanderson, Lindsay	59	23	36	.390
Colley, Wayne	7	1	6	.143	Jacobs, Duane	48	25	23	.521	Sanderson, Shane	16	8	8	.500
Comeau, Ed	104	62	42	.596	Jensen, Rod	9	4	5	.444	Sanderson, Terry	100	51	49	.510
Cooper, Marty	19	4	15	.211	Keenan, Derek	201	111	90	.552	Sawicki, Ted	35	21	14	.600
Cordingley, Troy	151	89	62	.589	Kilgour, Darris	206	121	85	.587	Sawyer, Matt	16	8	8	.500
Coyle, Pat	44	25	19	.568	Lichtfuss, Ernest "S	kip" 26	8	18	.308	Scaramuzzino, Steve	e 12	3	9	.250
Dal Monte, Paul	48	24	24	.500	Lines, Mike	38	16	22	.421	Seivold, Joseph	10	0	10	.000
Day, Paul	151	82	69	.543	Little, Glenn	16	7	9	.438	Silcott, Kurt	1	1	0	1.000
Donahue, Patrick	24	4	20	.167	LoCascio, Sal	30	11	19	.367	Simpson, Mike	16	5	11	.313
Dougherty, William	n 24	9	15	.375	Lovell, John	59	30	29	.508	Stewart, John	42	19	23	.452
Dowling, Jeff	17	7	10	.412	Malawsky, Curt	74	38	36	.514	Stroup, Dan	44	25	19	.568
Engelke, Bob	48	30	18	.625	Martinello, Medo	34	21	13	.618	Sullivan, Joe	62	23	39	.371
Engelke, Norm	7	4	3	.571	McCabe, Pat	29	4	25	.138	Tucker, John	62	29	33	.468
Evans, Dave	42	27	15	.643	McComb, Jeff	2	0	2	.000	Vipond, Peter	10	1	9	.100
Fraser, Ron	78	34	44	.436	McCready, Bob	3	0	3	.000	Vitarelli, Mark	14	1	13	.071
French, Mike	8	6	2	.750	McMahon, Bob	66	38	28	.576	Wakeling, Les	24	10	14	.417
Gait, Gary	32	22	10	.688	Mouradian, Johnny	64	29	35	.453	Webster, Art	6	1	5	.167
Gait, Paul	32	14	18	.438	Mueller, Adam	96	45	51	.469	Wey, Dennis	34	10	24	.294
Gallagher, Chris	7	1	6	.143	Nielsen, Frank	7	3	4	.429	Wey, Steve	14	6	8	.429
Gill, Chris	44	25	19	.568	Perreault, Dan	28	8	20	.286					

SORTED BY NUMBER OF COACHING WINS

Coach	Games	Won	Lost	Win %	Coach	Games	Won	Lost	Win %	Coach
Kilgour, Darris	206	121	85	.587	Martinello, Medo	34	21	13	.618	Nielsen, Frank
Keenan, Derek	201	111	90	.552	Sawicki, Ted	35	21	14	.600	Scaramuzzino, Ste
Bartley, Les	131	93	38	.710	Stewart, John	42	19	23	.452	Beardmore, Clayton
Cordingley, Troy	151	89	62	.589	Ryan, Tom	32	18	14	.563	Brady, Jim
Hall, Chris	170	85	85	.500	Lines, Mike	38	16	22	.421	Govett, Steve
Day, Paul	151	82	69	.543	Powless, Barry	28	15	13	.536	Bullen, Terry
Hamley, Bob	173	79	94	.457	Gait, Paul	32	14	18	.438	Alexander, Kevin
Comeau, Ed	104	62	42	.596	LoCascio, Sal	30	11	19	.367	Vitarelli, Mark
Hasen, Mike	106	60	46	.566	Wey, Dennis	34	10	24	.294	Silcott, Kurt
Resch, Tony	78	53	25	.679	Pfeifer, Vinnie	25	10	15	.400	Webster, Art
Sanderson, Terry	100	51	49	.510	Harrison, Blane	36	10	26	.278	Colley, Wayne
Mueller, Adam	96	45	51	.469	Wakeling, Les	24	10	14	.417	Vipond, Peter
Batley, Jamie	92	45	47	.489	Dougherty, William	24	9	15	.375	Gallagher, Chris
Malawsky, Curt	74	38	36	.514	Sanderson, Shane	16	8	8	.500	Seivold, Joseph
McMahon, Bob	66	38	28	.576	Huff, Scott	24	8	16	.333	McCready, Bob
Fraser, Ron	78	34	44	.436	Sawyer, Matt	16	8	8	.500	McComb, Jeff
Pym, Dave	48	33	15	.688	Perreault, Dan	28	8	20	.286	Quinlan, Jim
Engelke, Bob	48	30	18	.625	Lichtfuss, Ernest "Sk	ip" 26	8	18	.308	
Lovell, John	59	30	29	.508	Little, Glenn	16	7	9	.438	
Mouradian, Johnny	64	29	35	.453	Dowling, Jeff	17	7	10	.412	
Tucker, John	62	29	33	.468	Wey, Steve	14	6	8	.429	
Evans, Dave	42	27	15	.643	French, Mike	8	6	2	.750	
Stroup, Dan	44	25	19	.568	Simpson, Mike	16	5	11	.313	
Coyle, Pat	44	25	19	.568	Hinkson, Jim	16	5	11	.313	
Gill, Chris	44	25	19	.568	Engelke, Norm	7	4	3	.571	
Jacobs, Duane	48	25	23	.521	Cooper, Marty	19	4	15	.211	
Dal Monte, Paul	48	24	24	.500	Donahue, Patrick	24	4	20	.167	
Sullivan, Joe	62	23	39	.371	Griebe, Bob	14	4	10	.286	
Christianson, Walt	48	23	25	.479	Phillips, John	7	4	3	.571	
Sanderson, Lindsay	59	23	36	.390	McCabe, Pat	29	4	25	.138	
Huntley, Dave	48	22	26	.458	Jensen, Rod	9	4	5	.444	
Clark, Glenn	49	22	27	.449	Roy, Ron	9	4	5	.444	
Gait, Gary	32	22	10	.688	Bucktooth, Freeman	12	3	9	.250	
·										

Coach	Games	Won	Lost	Win %
Nielsen, Frank	7	3	4	.429
Scaramuzzino, Steve	12	3	9	.250
Beardmore, Clayton '	'Bud" 6	2	4	.333
Brady, Jim	9	2	7	.222
Govett, Steve	7	2	5	.286
Bullen, Terry	4	2	2	.500
Alexander, Kevin	12	2	10	.167
Vitarelli, Mark	14	1	13	.071
Silcott, Kurt	1	1	0	1.000
Webster, Art	6	1	5	.167
Colley, Wayne	7	1	6	.143
Vipond, Peter	10	1	9	.100
Gallagher, Chris	7	1	6	.143
Seivold, Joseph	10	0	10	.000
McCready, Bob	3	0	3	.000
McComb, Jeff	2	0	2	.000
Ouinlan, Iim	2	0	2	.000

ALL-TIME PLAYOFF COACHING RECORDS

SORTED ALPHABETICALLY

Coach	Games	Won	Lost	Win %
Bartley, Les	22	18	4	.818
Batley, Jamie	4	1	3	.250
Beardmore, Clayton	"Bud" 2	1	1	.500
Christianson, Walt	3	1	2	.333
Clark, Glenn	1	0	1	.000
Comeau, Ed	10	7	3	.700
Cordingley, Troy	18	12	6	.667
Coyle, Pat	1	0	1	.000
Dal Monte, Paul	2	0	2	.000
Day, Paul	13	5	8	.385
Dougherty, William	n 3	1	2	.333
Dowling, Jeff	1	0	1	.000
Engelke, Bob	7	3	4	.429
Evans, Dave	8	6	2	.750
Fraser, Ron	6	1	5	.167
French, Mike	2	2	0	1.000
Gait, Gary	4	3	1	.750
Gait, Paul	1	0	1	.000
Gill, Chris	1	0	1	.000
Griebe, Bob	2	2	0	1.000
Hall, Chris	17	11	6	.647
Hamley, Bob	11	5	6	.455
Hasen, Mike	13	10	3	.769
Huntley, Dave	1	0	1	.000
Jacobs, Duane	2	0	2	.000
Keenan, Derek	14	6	8	.429
Kilgour, Darris	23	12	11	.522
Lines, Mike	2	0	2	.000

Coach	Games	Won	Lost	Win %
Little, Glenn	1	0	1	.000
Lovell, John	1	0	1	.000
Malawsky, Curt	9	5	4	.556
Martinello, Medo	3	1	2	.333
McMahon, Bob	4	1	3	.250
Mouradian, Johnny	3	0	3	.000
Mueller, Adam	4	1	3	.250
Pfeifer, Vinnie	1	0	1	.000
Powless, Barry	5	3	2	.600
Pym, Dave	4	1	3	.250
Resch, Tony	12	8	4	.667
Ryan, Tom	2	0	2	.000
Sanderson, Shane	2	0	2	.000
Sanderson, Terry	4	2	2	.500
Sawicki, Ted	1	0	1	.000
Sawyer, Matt	1	0	1	.000
Stewart, John	3	0	3	.000
Stroup, Dan	1	0	1	.000
Sullivan, Joe	4	2	2	.500
Гucker, John	4	1	3	.250
Wakeling, Les	1	0	1	.000
Wey, Steve	2	0	2	.000

SORTED BY NUMBER OF COACHING WINS

Gaines	WOII	LUST	VV 111 70
22	18	4	.818
18	12	6	.667
23	12	11	.522
17	11	6	.647
13	10	3	.769
12	8	4	.667
10	7	3	.700
14	6	8	.429
8	6	2	.750
9	5	4	.556
13	5	8	.385
11	5	6	.455
7	3	4	.429
5	3	2	.600
4	3	1	.750
4	2	2	.500
2	2	0	1.000
2	2	0	1.000
4	2	2	.500
4	1	3	.250
4	1	3	.250
4	1	3	.250
3	1	2	.333
"Bud" 2	1	1	.500
4	1	3	.250
n 3	1	2	.333
3	1	2	.333
6	1	5	.167
	22 18 23 17 13 12 10 14 8 9 13 11 7 5 4 4 2 2 4 4 4 4 4 4 4 4 4 4 4 4 4	22 18 18 12 23 12 17 11 13 10 12 8 10 7 14 6 8 6 9 5 13 5 11 5 7 3 5 3 4 3 4 2 2 2 2 4 2 4 1 4 1 4 1 4 1 6 3 1 6 8 6 9 7 3 7 3 7 3 8 4 3 8 6 9 5 8 6 9 5 8 6 9 5 8 6 9 5 8 7 8 8 6 9 5 8 8 6 9 6 9 7 8 8 8 6 9 7 8 8 8 6 9 8 8 6 9 8 8 6 9 8 8 6 9 9 9 5 8 8 8 6 9 8 8 8 8 8 6 9 9 5 8 8 8 6 9 8 8 8 8 8 6 9 9 5 8 8 8 6 9 8 8 8 8 8 6 9 9 5 8 8 8 6 8 8 8 6 9 9 5 8 8 8 8 8 8 6 8 9 5 8 8 8 8 8 8 6 8 9 8 8 8 8 8 6 8 9 8	22 18 4 18 12 6 23 12 11 17 11 6 13 10 3 12 8 4 10 7 3 14 6 8 8 6 2 9 5 4 13 5 8 11 5 6 7 3 4 5 3 2 4 3 1 4 2 2 2 2 2 0 4 2 2 2 2 0 4 2 2 4 1 3 4 1 3 4 1 3 4 1 3 4 1 3 4 1 3 6 3 1 2 7 Bud" 2 1 1 6 3 1 2

JUKIEU DI NUIVI	DEK UF L	UALIII	NO WII	IJ					
Coach	Games	Won	Lost	Win %	Coach	Games	Won	Lost	Win %
Bartley, Les	22	18	4	.818	Batley, Jamie	4	1	3	.250
Cordingley, Troy	18	12	6	.667	Stewart, John	3	0	3	.000
Kilgour, Darris	23	12	11	.522	Sanderson, Shane	2	0	2	.000
Hall, Chris	17	11	6	.647	Lovell, John	1	0	1	.000
Hasen, Mike	13	10	3	.769	Clark, Glenn	1	0	1	.000
Resch, Tony	12	8	4	.667	Sawicki, Ted	1	0	1	.000
Comeau, Ed	10	7	3	.700	Coyle, Pat	1	0	1	.000
Keenan, Derek	14	6	8	.429	Lines, Mike	2	0	2	.000
Evans, Dave	8	6	2	.750	Dowling, Jeff	1	0	1	.000
Malawsky, Curt	9	5	4	.556	Ryan, Tom	2	0	2	.000
Day, Paul	13	5	8	.385	Mouradian, Johnny	3	0	3	.000
Hamley, Bob	11	5	6	.455	Gill, Chris	1	0	1	.000
Engelke, Bob	7	3	4	.429	Dal Monte, Paul	2	0	2	.000
Powless, Barry	5	3	2	.600	Sawyer, Matt	1	0	1	.000
Gait, Gary	4	3	1	.750	Pfeifer, Vinnie	1	0	1	.000
Sanderson, Terry	4	2	2	.500	Stroup, Dan	1	0	1	.000
French, Mike	2	2	0	1.000	Huntley, Dave	1	0	1	.000
Griebe, Bob	2	2	0	1.000	Little, Glenn	1	0	1	.000
Sullivan, Joe	4	2	2	.500	Wakeling, Les	1	0	1	.000
Mueller, Adam	4	1	3	.250	Gait, Paul	1	0	1	.000
Pym, Dave	4	1	3	.250	Wey, Steve	2	0	2	.000
Tucker, John	4	1	3	.250	Jacobs, Duane	2	0	2	.000
Christianson Walt	3	1	2	333					

YEAR-BY-YEAR LEADERS

GOALS	;			ASSIS	TS			POINT	S			LOOSE	BALLS		
1987	M. French	Phi	14	1987	J. Tucker	Phi	14	1987	J. Tucker	Phi	26	1992	J. Veltman	Buf	111
1988	M. Gold	Wsh	22		J. Lamon	Wsh	14	1988	J. Gold	Wsh	34	1993	J. Veltman	Buf	102
1989	B. Kotz	Phi	28	1988	J. Gold	Wsh	14	1989	B. Kotz	Phi	44	1994	J. Veltman	Buf	130
1990	B. Nikula	Pit	20	1989	J. Tucker	Phi	24	1990	T. Martinello	Det	34	1995	J. Veltman	Buf	91
1991	P. Gait	Det	47	1990	T. Martinello	Det	20	1991	G. Gait	Det	68	1996	J. Veltman	Buf	125
1992	P. Gait	Det	33	1991	G. Gait	Det	36	1992	P. Gait	Det	53	1997	J. Tavares	Buf	104
1993	J. Tavares	Buf	35	1992	D. Keenan	Buf	23	1993	J. Tavares	Buf	58	1998	J. Veltman	Ont	194
1994	P. Gait	Phi	31		J. Veltman	Buf	23	1994	J. Tavares	Buf	47	1999	J. Veltman	Tor	166
1995	G. Gait	Phi	30	1993	J. Tavares	Buf	23	1995	G. Gait	Phi	48	2000	J. Veltman	Tor	164
1996	G. Gait	Phi	43	1994	J. Veltman	Buf	24	1996	J. Tavares	Buf	81	2001	J. Veltman	Tor	161
1997	G. Gait	Phi	40	1995	T. Carmean	Bos	27	1997	G. Gait	Phi	72	2002	J. Veltman	Tor	203
1998	G. Gait	Bal	57	1996	J. Tavares	Buf	40	1998	G. Gait	Bal	85	2003	J. Veltman	Tor	207
1999	G. Gait	Bal	50	1997	G. Gait	Phi	32	1999	G. Gait	Bal	82	2004	J. Veltman	Tor	179
2000	T. Dowling	Alb	41	1998	J. Veltman	Ont	40	2000	G.Gait	Pit	83	2005	J. Veltman	Tor	193
	T. Marechek	Phi	41	1999	J. Hiltz	Bal	46		J. Tavares	Buf	83	2006	J. Veltman	Tor	226
2001	J. Tavares	Buf	51	2000	J. Tavares	Buf	49	2001	J. Tavares	Buf	115	2007	B. Merrill	Por	196
2002	P. Gait	Was	54	2001	J. Tavares	Buf	64	2002	P. Gait	Was	114	2008	G. Snider	Phi	244
2003	G. Gait	Col	61	2002	J Sanderson	Alb	68	2003	J. Tavares	Buf	107	2009	G. Snider	Phi	220
2004	G. Gait	Col	55	2003	J. Tavares	Buf	58	2004	G. Gait	Col	93	2010	G. Snider	Phi	245
2005	J. Grant Jr.	Roc	49	2004	J. Sanderson	SJ	61		J. Tavares	Buf	93	2011	B. Merrill	Edm	187
2006	J. Grant Jr.	Roc	54	2005	J. Sanderson	Tor	71	2005	C. Doyle	Tor	111	2012	G. Snider	Cal	232
2007	J. Grant Jr.	Roc	51	2006	J. Sanderson	Tor	69	2006	J. Sanderson	Tor	98	2013	G. Snider	Cal	235
2008	A. Iannucci	Phi	71	2007	J. Tavares	Buf	61	2007	J. Grant Jr.	Roc	111	2014	G. Snider	Cal	209
2009	M. Steenhuis	Buf	51	2008	G. Prout	Col	67	2008	A. Iannucci	Phi	100	2015	J. Thorimbert	Buf	246
	J. Tavares	Buf	51	2009	D. Dawson	Bos	74	2009	C. Doyle	SJ	111	2016	J. MacIntosh	GA	182
2010	L. Ratcliff	Was	46		J. Sanderson	Cal	74	2010	J. Sanderson	Cal	104				
2011	R. Benesch	Min	46	2010	J. Sanderson	Cal	70	2011	R. Benesch	Min	95				
2012	J. Grant	Col	50	2011	D. Dawson	Bos	59	2012	J. Grant	Col	116				
2013	R. Duch	Was	45	2012	G. Billings	Tor	82	2013	Sh. Evans	Cal	115				
2014	D. Dobbie	Cal	51	2013	Sh. Evans	Cal	80	2014	C. Jamieson	Roc	108				
2015	R. Benesch	Buf	55	2014	Sh. Evans	Cal	79	2015	Sh. Evans	Cal	130				
2016	D. Smith	Buf	72	2015	Sh. Evans	Cal	83	2016	D. Smith	Buf	137				
					J. Sanderson	Tor	83								
				2016	C. Crawford	Col	83								



Retired Buffalo Bandit John Tavares

YEAR-BY-YEAR LEADERS

PENALI	TY MINUTES			FACE-0	FFS WON			SAVES			
1987	Three tied with	18		1992	P. Talmo	Bos	108	1992	D. Eliuk	Phi	312
1988	F. Tashman	NJ	12	1993	P. Talmo	Bos	97	1993	S. LoCascio	NY	319
1989	J. Goldberg	NY	28	1994	B. Silcott	Buf	78	1994	S. LoCascio	NY	300
1990	K. Forrester	Pit	28	1995	P. Talmo	Bos	75	1995	S. Dietrich	Roc	322
1991	N. Doddridge	Det	39	1996	R. Tapp	Bos	121	1996	S. Dietrich	Roc	377
1992	D. Kilgour	Buf	49	1997	R. Tapp	Bos	141	1997	S. Dietrich	Roc	396
1993	P. Welsh	Bal	38	1998	R. Tapp	Syr	209	1998	D. Eliuk	Phi	435
1994	B. Kroneberger	·Bal	25	1999	R. Graham	Tor	144	1999	D. Eliuk	Phi	474
1995	S. Govett	Phi	39	2000	R. Klausner	Syr	174	2000	R. Blasdell	Alb	434
1996	T. Phair	Buf	53	2001	S. Fannell	Álb	215	2001	G. Nash	NY	571
1997	T. Phair	Buf	58	2002	J. Hanford	NJ	232	2002	R. Blasdell	Alb	644
1998	P. Coyle	Ont	48	2003	J. Hanford	Col	271	2003	D. Eliuk	Phi	608
1999	T. Millon	Syr	59	2004	C. Cercy	SJ	212	2004	M. Miron	Ari	572
2000	T. Millon	Syr	84	2005	P. Jacobs	Phi	318	2005	G. Nash	Col	601
2001	B.Reese	Was	98	2006	P. Jacobs	Phi	280	2006	P. O'Toole	Roc	598
2003	C. Zaph	Roc	59	2007	J. Hanford	Col	275	2007	B. Miller	Chi	602
2004	T. Bonterre	Arz	73	2008	G. Snider	Phi	318	2008	N. Patterson	Min	598
2005	J. Phillips	Cal	69	2009	G. Snider	Phi	260	2009	M. Vinc	NYT	609
2006	R. Van Beek	Phi	72	2010	G. Snider	Phi	295	2010	M. Vinc	NYT	609
2007	S. Ditzell	Rock	68	2011	G. Snider	Cal	235	2011	M. Vinc	Roc	585
2008	G. Snider	Phi	103	2012	B. Snider	Was	319	2012	C. Levis	Col	603
2009	K. Laverty	Roc	78	2013	G. Snider	Cal	310	2013	M. Vinc	Roc	662
2010	R. Smith	Orl	104	2014	G. Snider	Cal	317	2014	A. Cosmo	Buf	752
2011	G. Snider	Cal	74	2015	J. Thorimbert	Buf	338	2015	A. Cosmo	Buf	681
2012	A. Suitor	Min	74	2016	J. Thorimbert	Buf	289	2016	E. Kirk	NE	620
2013	G. Snider	Cal	69								
2014	A. Suitor	Min	73								



	D. 111411111115		
2004	B. Manning	Tor	19
2005	K. Hall	Min	19
2006	C. Gill	Col	17
2007	G. Rosyski	SJ	18
2008	M. McLellan	NY	19
2009	J. Zwyicki	SJ	17
2010	L. Ratcliff	Was	13
2011	C. Powell	Bos	14
2011	J. Tavares	Buf	21
2012	G. Billings	Tor	15
2013	D. Dobbie	Cal	15
	J. Grant, Jr.	Col	15
2014	J. Grant, Jr.	Col	15
2015	T. Digby	Van	15
2013	D. Dobbie	Cgy	15
2016	R. Church	Sas	17
0//0DT			
	HANDED GOALS		_
1998	G. Gait	Bal	6
1999	E. Fay	Syr	7
2000	C. Gill	Tor	6
	T. Dowling	Alb	6
2001	P. Maddalena	Buf	5
2002	S. Toll	Tor	7
2003	M. Steenhuis	Buf	6
	B. Prepchuk	Col	6
2004	M. Steenhuis	Buf	5
2005	A. Wilson	Tor	4
	P. Maddalena	Arz	4
2006	C. Conn	Arz	5
	C. Seller	Arz	5
2007	J. Grant Jr.	Roc	5
	B. McGlone	Chi	5
	J. Moleski	Cal	5
2008	J. Zywicki	SJ	7
2009	T. Kelusky	Cal	4
	A. Watt	Min	4
2010	Six tied with		3
2011	A. Watt	Min	4
	J. Shattler	Cal	4
	C. Dickson	Cal	4
	S. Evans	Roc	4
2012	C. Jamieson	Roc	4
	R. Duch	Was	4
	A. Watt	Min	4
2013	C. Dickson	Cal	6
2014	C. Corbeil	Edm	5
	C. Crawford	Min	5
2015	Sh. Evans	Cgy	5
2016	C. Dickson	Cgy	6
FORCE	D TURNOVERS		
2011	B. Merrill	Edm	30
2012	K. Rubisch	Edm	43
2013	K. Rubisch	Edm	44
2014	K. Rubisch	Edm	61
2015	J. Cupido	Col	40
2016			
	R. Dilks	Sas	51

POWER PLAY GOALS 1998 D. Kilgour

2001 J. Tavares

2002 R. Painter

2003 B. Manning

J. Hiltz

R. Colsey

S. Williams

T. Marechek Phi

1999

2000

Buf

Bal

NY

Buf

Buf

Ott

Tor

16

15

13

13

22

22

19

17

2015 B. Hostrawser Tor

2016 B. Hostrawser Tor

90

85

CHAMPIONSHIP GAME HISTORY

Year	Game and Score	Attendance	MVP
2016	Saskatchewan Rush def. Buffalo Bandits, Two games to none (bes	t-of-three series).	Aaron Bold - Series MVP
	• Game 1: Saskatchewan (11) @ Buffalo (9)	12,692	Robert Church (2 G + 3 A)
	• Game 2: Saskatchewan (11) vs. Buffalo (10)	15,182	Robert Church (2 G + 4 A)
2015	Edmonton Rush def. Toronto Rock, Two games to none (best-of-	three series).	Mark Matthews - Series MVP
	• Game 1: Edmonton (15) @ Toronto (9)	9,257	Mark Matthews (3 G + 3 A)
	Game 2: Rochester (16) vs. Calgary (10)	12,275	Mark Matthews (5 G + 3 A)
2014	Rochester Knighthawks def. Calgary Roughnecks, Two games to	one (best-of-three series)	Dan Dawson - Series MVP
	Game 1: Calgary (10) vs. Rochester (7)	16,541	Dane Dobbie, Calgary (3 G + 1 A)
	Game 2: Rochester (16) vs. Calgary (10)	9,188	Dan Dawson, Rochester (3 G + 4 A)
	• Game 3: Rochester (3) vs. Calgary (2)^		Craig Point, Rochester (2 G)
2013	Rochester Knighthawks (11) @ Washington Stealth (10)*	5,200	Cody Jamieson, Rochester (3 G + 3 A)
2012	Rochester Knighthawks (9) vs. Edmonton Rush (6)	9,277	Cody Jamieson, Rochester (4 G + 4 A)
2011	Toronto Rock (8) vs. Washington Stealth (7)	14,488	Bob Watson, Toronto (46 Svs)
2010	Washington Stealth (15) vs. Toronto Rock (11)	8,609	Lewis Ratcliff, Washington (5 G + 1 A)
2009	Calgary Roughnecks (12) vs. New York Titans (10)	13,042	Josh Sanderson, Calgary (2 G + 3 A)
2008	Buffalo Bandits (14) vs. Portland LumberJax (13)	18,690	Mark Steenhuis (5 G + 1 A)
2007	Rochester Knighthawks (13) @ Arizona Sting (11)	9,796	John Grant, Rochester (3 G + 5 A)
2006	Colorado Mammoth (16) @ Buffalo Bandits (9)	16,104	Gavin Prout, Colorado (4 G + 3 A)
2005	Toronto Rock (19) vs. Arizona Sting (13)	19,432	Colin Doyle, Toronto (5 G + 3 A)
2004	Calgary Roughnecks (14) vs. Buffalo Bandits (11)	19,289	Curtis Palidwor, Calgary (41 Svs)
2003	Toronto Rock (8) @ Rochester Knighthawks (6)	11,051	Bob Watson, Toronto (40 Svs)
2002	Toronto Rock (13) @ Albany Attack (12)	9,289	Colin Doyle, Toronto (3 G + 1 A)
2001	Philadelphia Wings (9) @ Toronto Rock (8)	19,409	Dallas Eliuk, Philadelphia (40 Svs)
2000	Toronto Rock (14) vs. Rochester Knighthawks (13)	14,211	Dan Stroup, Toronto (5 G)
1999	Toronto Rock (13) vs. Rochester Knighthawks (10)	15,691	Colin Doyle, Toronto (4 G + 2 A)
1998	Philadelphia Wings def. Baltimore Thunder, Two games to none	(best-of-three series)	Dallas Eliuk (Series MVP)
	Game 1: Philadelphia (16) vs. Baltimore (12)	9,860	Dallas Eliuk, Philadelphia (35 Svs)
	• Game 2: Philadelphia (17) @ Baltimore (12)	3,137	Bill Miller, Philadelphia (3 G + 2 A)
1997	Rochester Knighthawks (15) @ Buffalo Bandits (12)	18,055	Steve Dietrich, Rochester (54 Svs)
1996	Buffalo Bandits (15) vs. Philadelphia Wings (10)	16,230	Pat O'Toole, Buffalo (40 Svs)
1995	Philadelphia Wings (15) vs. Rochester Knighthawks (14) – OT	14,284	Gary Gait, Philadelphia (6 G + 1 A)
1994	Philadelphia Wings (26) @ Buffalo Bandits (15)	16,284	Paul Gait, Philadelphia (8 G + 3 A)
1993	Buffalo Bandits (13) vs. Philadelphia Wings (12)	16,325	John Tavares, Buffalo (4 G + 3 A)
1992	Buffalo Bandits (11) @ Philadelphia Wings (10) – OT	13,572	John Tavares, Buffalo (4 G + 1 A)
1991	Detroit Turbos (14) @ Baltimore Thunder (12)	10,814	Gary Gait, Detroit (3 G + 3 A)
1990	Philadelphia Wings (17) @ New England Blazers (7)	11,479	Brad Kotz, Philadelphia (3 G + 4 A)
1989	Philadelphia Wings (11) vs. New York Saints (10)	16,042	John Tucker, Philadelphia (1 G + 4 A)
1988	New Jersey Saints (17) @ Washington Wave (16)	8,215	Larry Quinn, New Jersey (32 Svs) & Jeff Goldberg, New Jersey (4 G)
1987	Baltimore Thunder (11) @ Washington Wave (10)	7,019	Buzz Sheain, Baltimore (46 Svs)

^{*}Game played in Langley, British Columbia, Canada; $^{\wedge}$ - Mini-game



CHAMPIONSHIP GAME RECORDS

CHAMPIONSHIP GAME PLAYER RECORDS

Stat	Player, Date and Opponent
8	Paul Gait, Philadelphia vs. Buffalo (Apr. 16, 1994)
8	Kevin Finneran, Philadelphia vs. Buffalo (Apr. 16, 1994)
	Rhys Duch, Washington vs. Toronto (May 15, 2010)
11	Paul Gait, Philadelphia vs. Buffalo (Apr. 16, 1994)
	Rhys Duch, Washington vs. Toronto (May 15, 2010)
19	Billy Dee Smith, Buffalo vs. Colorado (May 13, 2006)
4	Paul Gait, Philadelphia vs. Buffalo (Apr. 16, 1994)
2	Steve Toll, Toronto vs. Rochester (May 3, 2003)
27	Curtis Dickson, Calgary @ Rochester (May 31, 2014 - Game 2)
19	Dhane Smith, Buffalo @ Saskatchewan (June 4, 2016)
19	Paul Gait, Philadelphia vs. Buffalo (Apr. 16, 1994)
5	Mike Grimes, Washington @ Toronto (May 15, 2011)
	Ryan Dilks, Saskatchewan @ Buffalo (May 28, 2016)
35	Patrick Merrill, Toronto vs. Arizona (May 14, 2005)
23	Patrick Merrill, Toronto vs. Arizona (May 14, 2005)
66	Steve Dietrich, Rochester @ Buffalo (Apr. 12, 1997)
54	Steve Dietrich, Rochester @ Buffalo (Apr. 12, 1997)
	8 8 11 19 4 2 27 19 19 5 35 23 66

^{^ -} Position Players only; * - Official since 2011

CHAMPIONSHIP GAME TEAM RECORDS

Category	Team(s) - record	Year
Most Goals (single team)	Philadelphia – 26	1994
Fewest Goals (single team)	Rochester – 6	2003
Most Goals (combined)	Philadelphia/Buffalo – 41	1994
Fewest Goals (combined)	Toronto/Rochester – 14	2003
Greatest Margin of Victory	Philadelphia def. Buffalo – 11	1994
Appearances	Philadelphia – 9	1989, 90, 92-96, 98, 2001
Wins	Philadelphia – 6	1989, 90, 94, 95, 98, 2001
	Toronto – 6	1999-2000, 02-03, 05, 11

OVERTIME GAMES

Teams (score)	Year	OT Winner (Time)
Buffalo (11) @ Philadelphia (10)	1992	John Tavares (1:45)
Philadelphia (15) v. Rochester (14)	1995	Gary Gait (0:51)

CHAMPIONSHIP GAME CAREER RECORDS

Category	Stat	Player
Games Played	10	Jim Veltman
Goals	23	Paul Gait
	22	John Tavares
	21	Gary Gait
	19	Colin Doyle
	12	Jim Veltman
	12	Lewis Ratcliff
	12	Mark Matthews
Assists	26	Kevin Finneran
	24	Dan Dawson
	23	Jim Veltman
	22	John Tavares
	17	Colin Doyle
	17	Joe Walters

ALL-STAR GAME HISTORY

February 25, 2012

The 2012 NLL All-Star Game is held in Buffalo, NY for the first time at First Niagara Center, home of the Buffalo Bandits. The West All-Stars defeated the East by a score of 20-18 in front of 13,466 fans while Calgary's Geoff Snider was named ASG MVP.

February 28, 2011

The East defeated the West 30-26 in the 2011 NLL All-Star Game at the Event Center at the Turning Stone Resort Casino in Verona, NY, presented by the Oneida Indian Nation. Shawn Evans of the Rochester Knighthawks was the game's MVP, with 12 points on 4 goals and 8 assists.

March 7, 2009

The Colorado Mammoth became the first team in league history to host an All-Star Game for a second time, having also hosted the event in 2004. The East Division defeated the West Division 27-21 in the second highest goal scoring All-Star Game in league history.

March 16, 2008

The East Division defeated the West Division 17-16 in overtime. It was the league's eighth All-Star Game and the third time the game went into overtime. Shawn Williams of the Rochester Knighthawks scored the game winner, as the game was held at Rexall Place in Edmonton and hosted by the Edmonton Rush.

March 10, 2007

The East Division defeated the West Division 20-16 in front of 12,856 fans at Rose Garden in Portland, Oregon, home of the Portland LumberJax. Buffalo transition player Mark Steenhuis scored five goals and added an assist en route to winning his second career All-Star Game MVP Award (won first in 2004). Gavin Prout led the West with eight points (3 goals, 5 assists) and home team representative Ryan Powell scored four goals in the game. The game marked the first professional sports All-Star Game ever hosted in the city of Portland.

February 25, 2006

The West Division defeated the East Division 14-13 in front of 15,924 fans at the Air Canada Centre, home of the Toronto Rock. The game aired on regional sports networks across the US and Canada. The East held a 13-9 lead in the fourth quarter, but Portland LumberJax goaltender Dallas Eliuk and the West defense held their opposition scoreless for the final 12 minutes of the game, as the rest of the West stars rallied for five consecutive goals to win the game. Calgary Roughnecks forward Lewis Ratcliff was named Game MVP, as he scored four goals, including the gamewinner with 4.4 seconds remaining in regulation.

February 26, 2005

The East Division defeated the West Division 11-10 in overtime at Penngrowth Saddledome, home of the Calgary Roughnecks. In front of 11,511 fans at the Saddledome, and a live national television audience on NBC, the East trailed 9-7 heading into the fourth quarter, but scored three straight goals to take a 10-9 lead. Arizona's Dan Dawson fired back for the West scoring with less then three minutes remaining to tie the game and force overtime. In overtime, Buffalo Bandits veteran forward John Tavares scored the game-winning overtime goal at 1:15 into the extra period.

February 22, 2004

The East Division defeated the West Division by a score of 19-15 in front of 16,742 fans at Pepsi Center in Denver, home of the Colorado Mammoth. The Eastern Division All-Stars used a seven-goal run in the fourth quarter to pull away for a 19-15 victory over the Western Division All-Stars in front of a live television audience on Fox Sports Net. Buffalo Bandits forward Mark Steenhuis was named MVP, leading all scorers with six goals.

April 21, 2002

The North Division defeated the South Division by a score of 14-10 at the Mohegan Sun Arena in Uncasville, CT. The North reeled off seven straight goals late in the contest to overcome the South. The Toronto Rock's Steve Toll was named the game MVP. Toll scored three goals and added an assist.

February 20, 1999

Team Canada defeated Team USA, by a score of 25-24 in overtime in front of 9,070 fans at the Blue Cross Arena, in Rochester, NY. The All-Stars were placed into their respective teams by their Nationality.

April 20, 1991

The National Division defeated the American Division, by a score of 25-20, in front of 7,658 fans at the Spectrum in Philadelphia.



							YE	AR-BY-YEA	IR STANDINGS							
2016 REGUL East	AR SI	EASOI	V						2014 REGULAR S East	SEASON	1					
Team	W	L	PCT	GB	GF	GA	Home	Away	Team	W	L	PCT	GB	GF	GA	Division
Buffalo	13	5	-	.722	251	214	8-1	5-4	Rochester	14	4	-	.778	210	167	12-1
New England Georgia	10 8	8 10	3 5	.556 .444	229 238	212 240	6-3 4-5	4-5 4-5	Toronto Buffalo	9 8	9 10	5.0 6.0	.500 .444	219 190	213 200	6-6 6-7
Rochester	7	11	6	.389	200	215	3-6	4-5	Philadelphia	6	12	8.0	.333	202	218	3-9
Toronto	5	13	8	.278	190	224	4-5	1-8	Minnesota	4	14	10.0	.222	180	219	4-8
West									West							
Team	W	L	PCT	GB	GF	GA	Home	Away	Team	W	L	PCT	GB	GF	GA	Division
Saskatchewan	13	5	-	.722	233	190	7-2	6-3	Edmonton	16	2	-	.889	220	157	9-2
Colorado	12	6	1	.667	203	202	8-1	4-5	Calgary	12	6	4.0	.667	237	215	6-5
Calgary Vancouver	8 5	10 13	5 8	.444 .278	216 198	216 245	5-4 4-5	3-6 1-8	Colorado Vancouver	8 4	10 14	8.0 12.0	.444 .222	201 181	228 223	5-6 2-9
PLAYOFFS		10	· ·	.2,0	1,0	210	10	1 0	PLAYOFFS	-		12.0		101		
Divisional Ro	und								Divisional Round							
Opponents	1.6.0		Score	Arena			At	tendance	Opponents		Score	Arena			At	ttendance
New England of Calgary def. Co		-	14-13 OT 11-10 OT	Moheş Pepsi (gan Sun A Center	rena		3,266 13,116	Buffalo d. Toronto Calgary d. Colorado	n 16	15-13 5-15 (OT)		ınada Cen bank Sadd			7,867 12,375
Divisional Fin				repor	Control			10,110	Divisional Finals		, 10 (01)	ococia	ourin ou u u	104101110		12,070
Opponents	1415		Score	Arena			At	tendance	Opponents		Score	Arena			At	ttendance
Buffalo def. Ne	ew Eng	gland	15-10		gan Sun A	rena		3,697	Buffalo d. Rocheste	r	12-8		liagara Ce	nter		9,209
Buffalo def. Ne	ew Eng	gland	20-15	First N	Jiagara Ce	nter		14,255	Rochester d. Buffalo		13-8		Cross Aren			8,651
Saskatchewan	def. C	algary	16-10	Scotia	Bank Sado	lledome		12,211	Rochester d. Buffalo	0 2	2-1 (OT)	Blue C	Cross Aren	a		8,651
Saskatchewan CHAMPION'S				SaskTe	el Centre			15,192	Calgary d. Edmonto Edmonton d. Calga Calgary d. Edmonto	ry	2-11 (OT) 15-13 2-1	Scotial Rexall Rexall		ledome		13,618 9,120 9,120
Opponents			Score	Arena			At	ttendance				ICAdii	1 facc			2,120
Saskatchewan			11-9		Niagara Ce	nter		12,692	CHAMPION'S CU	P FINAL						11
Saskatchewan	aer. Bi	ипаю	11-10	Sask 16	el Centre			15,182	Opponents Calgary d. Rocheste	er	Score 10-7	Arena Scotial	bank Sadd	ledome	A	ttendance 16,541
2015 REGUL East	AR SI	EASOI	V						Rochester d. Calgar Rochester d. Calgar	y	16-10 3-2	Blue C	Cross Aren Cross Aren	a		9,188 9,188
Team		W	L	PCT	GB	GF	GA	Division								
Toronto		14	4	.778		230	185	8-3	2013 REGULAR S	EASUN						
Rochester Buffalo		12 11	6 7	.667 .611	2.0 3.0	205 236	173 208	8-4 6-7	East Team	W	L	PCT	GB	GF	GA	Division
Minnesota		6	12	.333	8.0	185	226	5-7	Toronto	10	6	0.625	-	194	176	5-4
New England		4	14	.222	10.0	186	249	4-10	Rochester	8	8	0.5	2	179	165	5-5
West									Philadelphia Buffalo	7 6	9 10	0.438 0.375	3 4	170 171	207 211	5-4 4-6
Team		w	L	PCT	GB	GF	GA	Division	Dullalo	U	10	0.575	4	1/1	211	4-0
Edmonton		13	5	.722		241	177	9-2	West							
Colorado		9	9	.500	4.0	212	218	5-6	Team	W	L	PCT	GB	GF		Division
Calgary Vancouver		7 5	11 13	.389 .278	6.0 8.0	212 211	217 265	5-6 3-8	Calgary Washington	9 9	7 7	0.563 0.563	-	222 193	211 192	8-4 6-5
vancouver		3	13	.270	0.0	211	203	3-0	Edmonton	9	7	0.563	-	203	170	5-6
PLAYOFFS									Colorado	7	9	0.438	2	185	202	4-6
Divisional Ro	und								Minnesota	7	9	0.438	2	219	202	4-6
Opponents	D 07 1		Score	Arena			At	tendance	PLAYOFFS							
Rochester def. Calgary def. Co			14-11 11-6		Cross Aren Center	a		6,527 16,027	PLATUFF Divisional Round							
		10	11-0	теры	Center			10,027	Opponents		Score	Arena			At	ttendance
Divisional Fin Opponents	iais		Score	Arena			At	tendance	Rochester d. Philad		10-8		cross Aren	a		5,963
Rochester def.	Toron	ito	10-9		ross Aren	a	711	5,808	Washington d. Edm		12-11		ast Arena			3,022
Toronto def. R			11-8		ınada Cen			10,210	Calgary d. Colorado Minnesota d. Toron		15-10 20-11		bank Sadd ınada Cen			8,726 9,066
Toronto def. Re			8-2		ınada Cen	tre		10,210			20 11	7111 Ca	uuu Cell			2,000
Edmonton def. Calgary def. Ed	_	•	10-8 12-9	Rexall Scotial	Place bank Sadd	lledome		7,690 12,785	Divisional Finals Opponents		Score	Arena			Д	ttendance
Edmonton def.			4-1		bank Sadd bank Sadd			12,785	Rochester d. Minne	esota	12-10		Cross Aren	a	111	5,093
CHAMPION'S		•	10						Washington d. Calg		14-13	Scotial	bank Sadd	ledome		9,583
Opponents	J GUP	FINA	Score	Arena			Αı	ttendance	CHAMPIONSHIP	GAME						
Edmonton def	. Toro	nto	15-9		ınada Cen	tre	111	9,257	Opponents		Score	Arena			At	ttendance
Edmonton def		nto	11-10	Rexall	Place			12,275	Rochester d. Washii	ngton	11-10	Langle	ey Events (Center		5,200
* - Mini Game																

						YE	AR-BY-YEA	IR STANDII	IGS							
2012 REGULAR S	SEASON	ı						2010 REG	ULAR S	EASON	V					
East Team	W	L	PCT	GB	GF	GA	Division	East Team	W	L	GB	PCT	GF	GA	Home	Away
Toronto	9	7	0.563	- GD	198	196	5-4	Orlando	11	5		.688	172	154	5-3	6-2
Rochester	7	9	0.438	2	191	197	4-5	Toronto	9	7	2	.562	197	156	6-2	3-5
Philadelphia	7	9	0.438	2	176	207	4-5	Buffalo	8	8	3	.500	169	170	4-4	4-4
Buffalo	7	9	0.438	2	198	204	5-4	Boston	8	8	3	.500	161	162	5-3	3-5
T17 4								Rochester	7	9	4	.438	155	181	4-4	3-5
West Team	W	L	PCT	GB	GF	GA	Division	Philadelphia	a 5	11	6	.312	168	194	3-5	2-6
Calgary	12	4	0.75	-	216	170	9-2	West								
Colorado	11	5	0.688	1	217	201	6-4	Team	W	L	GB	PCT	GF	GA	Home	Away
Minnesota	9	7	0.563	3	202	190	5-5	Washington	11	5 6		.688	211 193	179	6-2 5-3	5-3 5-3
Edmonton	6	10	0.375	6	167	175	4-7	Calgary Edmonton	10	6	1 1	.625 .625	193	169 201	5-3 5-3	5-3 5-3
Washington	4	12	0.25	8	179	204	2-8	Minnesota	5	11	6	.312	189	201	3-5	2-6
D/ 4V0550								Colorado	4	12	7	.250	167	201	0-8	4-4
PLAYOFFS								DI AVOEEC	,							
Divisional Round		C	A				Hond	PLAYOFFS		ala						
Opponents Rochester d. Philac	lelphia	Score 14-13	Arena Blue C	ross Aren	а	A	ttendance 5,176	Divisional S Opponents	эетіпп	als	Score	Arena	1		Δ++-	endance
Toronto d. Buffalo	icibilia	7-6		nada Cen			9,472	Orlando d. 1	Boston		12-11		ı ay Arena		Att	4,205
Minnesota d. Colo	rado	14-10	Pepsi (14,152	Toronto d. I			13-11		anada Cen	tre		9,367
Edmonton d. Calga		19-11		oank Sado	lledome		11,161	Washington		nesoto	14-10		ast Arena			3,268
Divisional Finals								Edmonton o			14-10		ast Arena owth Sadd	lledome		10,388
Opponents		Score	Arena			At	ttendance			1	/	1 21161				,000
Rochester d. Toron	ito	17-13	Air Ca	nada Cen	tre		9,384	Divisional l Opponents	Finals		Score	Arena			A ++	endance
Edmonton d. Minr	nesota	15-3	Xcel E	nergy Cer	nter		6,491	Toronto d. (Orlando		15-10		ı ay Arena		Atto	4,651
CHAMPIONSHIP	GAME							Washington				Key A	•			4,242
Opponents		Score	Arena			At	ttendance	CHAMPIO	NSHIP	GAME						
Rochester d. Edmo	nton	9-6	Blue C	ross Aren	a		9,277	Opponents			Score	Arena	ı		Atte	endance
2011 REGULAR S	EASON	1						Washington			15-11	Comc	ast Arena			8,609
East Team	W	L	PCT	GB	GF	GA	Division	2009 REG	ULAR	SEASO.	N					
Buffalo	10	6	0.625	- -	169	159	8-4	East								
Toronto	10	6	0.625	-	187	168	7-4	Team	W	L	GB	PCT	GF	GA	Home	Away
Rochester	10	6	0.625	-	176	159	6-6	Buffalo Boston	10 10	6		.625 .625	223 181	170 168	5-3 4-4	5-3 6-2
Boston	8	8	0.5	2	166	155	5-6	New York	10	6		.625	190	180	5-3	5-3
Philadelphia	5	11	0.313	5	143	179	3-9	Rochester	7	9	3	.438	169	197	6-2	1-7
West								Philadelphia	a 7	9	3	.438	188	193	4-4	3-5
Team	W	L	PCT	GB	GF	GA	Division	Toronto	6	10	4	.375	194	218	3-5	3-5
Calgary	11	5	0.688	-	198	181	8-4	West								
Minnesota	8	8 8	0.5	3	187	180	7-3	Team	W	L	GB	PCT	GF	GA	Home	Away
Washington Colorado	8 5	8 11	0.5 0.313	6	203 151	198 172	6-6 4-8	Calgary	12	4		.750	206	167	5-3	7-1
Edmonton	5	11	0.313	6	175	204	4-8	Portland	9	7	3	.563	181	177	4-4	5-3
		-		-			-	San Jose	7	9	5	.438	200	185	5-3	2-6
PLAYOFFS								Colorado Minnesota	7 6	9 10	5 6	.438 .375	174 141	198 197	4-4 2-6	3-5 4-4
Divisional Semifir	nals	C ac	A				Hondor	Edmonton	5	11	7	.313	159	200	4-4	1-7
Opponents Buffalo d. Boston		Score 11-10	Arena HSBC			Al	ttendance 11,273				·					
Toronto d. Rochest	er	10-8		nada Cen	tre		10,228	PLAYOFFS								
								Divisional S		als	C	A			4	
Calgary d. Colorad		10-6 14-8		oank Sado nergy Cer			10,092 5,878	Opponents New York d		cter	Score 11-10	Arena	ı son Square	Gardan	Atto	endance 4,878
Washington d. Mir	mesold	14-0	Acei E	iicigy Cei	1111		3,070	San Jose d. I			20-16		on Square Garden	Garutil		6,053
Divisional Finals		6.								-						
Opponents		Score	Arena			A	ttendance	Buffalo d. B		_	11-8		Arena	11 - J		13,343
Toronto d. Buffalo Washington d. Cal	garv	12-11 10-8	HSBC Scotial	Arena oank Sado	lledome		12,349 10,125	Calgary d. C		J	15-8	rengr	owth Sadd	пеаоте		9,760
		10-0	ocotiai	Jank Jack	nedonie		10,123	Divisional 1								
CHAMPIONSHIP	GAME							Opponents			Score	Arena	ı ntial Cent		Atte	endance
Opponents		Score	Arena			At	ttendance	New York d Calgary d. S			9-3 17-5		owth Sadd			5,644 9,639
Toronto d. Washin	gton	8-7	Air Ca	nada Cen	tre		14,488				17-3	1 Cligi	o 11 da Oadu			2,022
								CHAMPIO		GAME						
								Opponents			Score	Arena			Atte	endance
								Calgary d. N	New Yor	K	12-10	Pengr	owth Sadd	lledome		13,0

								YEAR-BY-YEA	AR STANDII	NGS							
2008 REG East	GULAR S	SEASO	N						2006 REC East	GULAR S	SEASO	N					
Team	W	L	GB	PCT	GF	GA	Home	Away	Team	w	L	GB	PCT	GF	GA	Home	Away
Buffalo	10	6		.625	203	174	7-2	3-4	Buffalo	11	5		.688	193	167	6-2	5-3
Minnesota		6		.625	199	196	6-2	4-4	Rochester	9	7	2	.563	196	180	6-2	3-5
New York	10	6		.625	197	186	5-1	5-5	Toronto	8	8	3	.500	182	179	5-3	3-5
Philadelphi	ia 10	6		.625	225	220	7-1	3-5	Minnesota	8	8	3	.500	158	171	3-5	5-3
Rochester	8	8	2	.500	197	171	4-4	4-4	Philadelphi	a 8	8	3	.500	184	184	5-3	3-5
Toronto	7	9	3	.438	172	174	4-5	3-4	•								
Chicago	6	10	4	.375	176	212	3-5	3-5	West Team	W	т	GB	PCT	GF	GA	TT	A
West									Portland	11	L 5		.688	188	177	Home 5-3	Away 6-2
Team	W	L	GB	PCT	GF	GA	Home	Away	Colorado	10	6	1	.625	200	172	6-2	4-4
San Jose	9	7		.563	185	172	4-4	5-3	Calgary	9	7	2	.563	183	178	4-4	5-3
Colorado	9	7		.563	184	167	6-2	3-5	Arizona	8	8	3	.500	198	199	4-4	4-4
Calgary	7	9	2	.438	183	178	5-3	2-6	San Jose	5	11	6	.313	151	174	3-5	2-6
Portland	6	10	3	.375	179	194	3-5	3-5	Edmonton	1	15	10	.063	150	202	0-8	1-7
Edmonton	4	12	5	.250	141	197	3-5	1-7		_							
	_								<i>PLAYOFFS</i>								
<i>PLAYOFFS</i>									Divisional		als						
Divisional		als							Opponents			Score	Are				Attendance
Opponents			Score	Are				Attendance	Buffalo d. N			11-10		3C Arena			8,110
Buffalo d. P	1		14-12		C Arena			9,344	Rochester d			16-8		e Cross A	rena		7,295
New York d			11-8		Energy (Center		11,088	Arizona d. 1			14-11		e Garden			10,843
Calgary d. (15-13		si Center	D 11:		15,554	Colorado d	. Calgary	7 1	8-17 (OT)	Peps	si Center			13,426
Portland d.	San Jose	2	18-16	San	Jose HP l	Pavilion		2,697	Divisional	Finals							
Divisional	Finals								Opponents	;		Score	Are	na			Attendance
Opponents	S		Score	Are				Attendance	Buffalo d. R			15-10	HSE	3C Arena			10,897
Buffalo d. N			19-12		BC Arena			11,012	Colorado d	. Arizona	a	13-12	Peps	si Center			12,537
Portland d.	Calgary		16-12	Peng	growth Sa	addledor	ne	9,327	CHAMPIO	NCUIN	CAME						
CHAMPIO	NCHID	GAME							Opponents	NJIIIF	DAINL	Score	Arei	na			Attendance
Opponents		UMINIL	Score	Are	na			Attendance	Colorado d	Buffalo		16-9		na 3C Arena			16,109
Buffalo d. P			14-13		BC Arena			18,690	Colorado d	. Dullaio		10-7	1131	Alciia			10,109
Danaio a. 1	ortiuna		11 13	1101	/C / II chu			10,000	2005 REG	2111 AD G	ernen	M					
2007 REG	2111 AD 9	SENGO	M						East	JULAK 2	JEAJU	N					
East	JULAN L	JLAJU							Team	W	L	PCT	GB	GF	GA	Home	Away
Team	W	L	GB	PCT	GF	GA	Home	Away	Toronto	12	4	.750		227	190	6-2	6-2
Rochester	14	2		.875	249	194	8-0	6-2	Buffalo	11	5	.688	1	217	183	5-3	6-2
Buffalo	10	6	4	.625	207	188	6-2	4-4	Rochester	10	6	.625	2	193	179	5-3	5-3
Minnesota		7	5	.563	200	207	4-4	5-3	Philadelphi		10	.375	6	213	218	3-5	3-5
Toronto	6	10	8	.375	187	183	3-5	3-5	Minnesota	5	11	.313	7	188	231	2-6	3-5
Chicago	6	10	8	.375	176	191	4-4	2-6	747								
Philadelphi	ia 6	10	8	.375	178	186	4-4	2-6	West	W	L	рст	CD	GF	CA	TT	A
New York	4	12	10	.250	195	233	3-5	1-7	Team Calgary	10	6	PCT .625	GB	216	GA 208	Home 6-2	Away 4-4
West									Arizona	9	7	.563	1	209	209	5-3	4-4
Team	W	L	GB	PCT	GF	GA	Home	Away	Colorado	8	8	.500	2	201	182	5-3	3-5
Colorado	12	4		.750	209	179	7-1	5-3	Anaheim	5	11	.313	5	175	212	2-6	3-5
Calgary	9	7	3	.563	219	202	4-4	5-3	San Jose	4	12	.250	6	170	197	2-6	2-6
Arizona	9	7	3	.563	188	181	6-2	3-5					-	-, -			
San Jose	9	7	3	.563	181	170	4-4	5-3	<i>PLAYOFFS</i>	j							
Edmonton	6	10	6	.375	160	189	4-4	2-6	Divisional	Semifina	als						
Portland	4	12	8	.250	153	199	3-5	1-7	Opponents	;		Score	Are	na			Attendance
D	_								Arizona d.			16-13		ndale Are			5,549
<i>PLAYOFFS</i>									Rochester d	l. Buffalo)	19-14	HSE	3C Arena			10,014
Divisional		als							Divisional	Finals							
Opponents			Score	Are				Attendance	Opponents			Score	Are	na			Attendance
Rochester d	d. Toront		10-6		Cross A			7,003	Toronto d.		r	12-10		Canada (Centre		17,289
	£ .		14-8	HSE	3C Arena			9,003	Arizona d.			19-15		growth Sa		me	11,468
Buffalo d. M		.a	12.0	T ³	0 0	י וננ.		100==	minimum di				1 0111		addiction	110	
Buffalo d. M Arizona d. (Calgary		13-9	,	growth Sa	addledor	ne	10,057		0 ,			1 0117	5101111101	addicaoi	iic	
Buffalo d. M	Calgary		13-9 15-14	,	growth Sa si Center	addledor	ne	10,057 16,309	CHAMPIO	NSHIP	GAME		·		iduicuoi	iic	
Buffalo d. M Arizona d. (Calgary Colorad			,	_	addledor	ne		CHAMPIO Opponents	NSHIP	GAME	Score	Are	na		iic	Attendance
Buffalo d. M Arizona d. G San Jose d.	Calgary Colorad Finals	o		,	si Center	addledor	ne		CHAMPIO	NSHIP	GAME		Are			ne	

9-7

Score

13-11

Jobing.com Arena

Jobing.com Arena

Arena

Arizona d. San Jose

Rochester d. Arizona

Opponents

CHAMPIONSHIP GAME

6,924

9,796

Attendance

								YEAR-BY-YE	IR STANNIN	IGS							
2004 REG	CIII AD 4	SFASO	N				•		2002 REG		SFASN	N					
East	DULAN C	JLMJU							North	ULAN	JLMJU						
Team	W	L	PCT	GB	GF	GA	Home	Away	Team	W	L	PCT	GB	GF	GA	Home	Away
Toronto	10	6	.625		202	176	5-3	5-3	Toronto	11	5	.688		223	176	8-0	3-5
Rochester Buffalo	8 8	8	.500 .500	2 2	173 205	186 198	6-2 4-4	2-6 4-4	Vancouver Calgary	10 4	6 12	.625 .250	1 7	236 224	191 264	6-2 2-6	4-4 2-6
Philadelphi		9	.438	3	192	198	3-5	4-4	Ottawa	4	12	.250	7	202	245	1-7	3-5
West									Central								
Team	W	L	PCT	GB	GF	GA	Home	Away	Team	W	L	PCT	GB	GF	GA	Home	Away
Colorado	13	3	.813		223	173	7-1	6-2	Albany	14	2	.875		250	194	7-1	7-1
San Jose	11	5	.688	2	204	201	7-1	4-4	Rochester	13	3	.813	1	258	200	8-0	5-3
Calgary Arizona	10 7	6 9	.667 .438	3 6	214 200	187 208	4-4 6-2	6-2 1-7	Buffalo Montreal	8	8 8	.500 .500	6 6	208 236	212 225	4-4 4-4	4-4 4-4
Vancouver	5	11	.313	8	183	213	3-5	2-6	Columbus	5	11	.313	9	198	230	2-6	3-5
Anaheim	1	15	.063	12	171	227	1-7	0-8	East								
PLAYOFFS	2								Team	w	L	PCT	GB	GF	GA	Home	Away
Divisional	_	ale							Washington		7	.563		253	233	6-2	3-5
Opponents		413	Score	Are	na			Attendance	Philadelphia		8	.500	1	222	237	6-2	2-6
Buffalo d. R	Rochester	•	13-9		e Cross A	rena		7,029	New Jersey	5	11	.313	4	178	232	2-6	3-5
Calgary d. S	San Jose		15-14	HP	Pavilion			4,874	New York	5	11	.313	4	200	249	3-5	2-6
Divisional	Finals								<i>PLAYOFFS</i>								
Opponents			Score	Are				Attendance	Divisional S	emifin	als						
Calgary d. (Buffalo d. T)	13-11		si Center	`antwa		14,283	Opponents	a phil	a dalmbi.	Score	Arei	na t Union C	`antan		Attendance
bullaio d. 1	toronto		19-10	Air	Canada C	entre		14,618	Washington Rochester d.					Cross A			10,041 8,266
CHAMPIO	NSHIP	GAME										110(01)	Diac	0100011			0,200
Opponents			Score	Are		1.11. 1		Attendance	Divisional F Opponents	inais		Score	Arei	na			Attendance
Calgary d. I	Buffalo		14-11	Pen	growth Sa	iddledoi	ne	19,289	Toronto d. W	√ashing	gton 1	2-11 (OT)		Canada C	Centre		14,442
2003 REG	CIII AD 9	SFASO	N						Albany d. Ro	cheste	r	14-10	Peps	si Arena			5,074
North	JULAN L	JLAJU	"						CHAMPION	ISHIP	GAME						
Team	W	L	PCT	GB	GF	GA	Home	Away	Opponents			Score	Arei	na			Attendance
Toronto	11	5	.688		195	164	6-2	5-3	Toronto d. A	lbany		13-12		si Arena			9,289
Calgary	9 9	7	.562	2 2	209	207	6-2	3-5									
Vancouver Ottawa	4	7 12	.562 .250	7	208 174	196 214	5-3 3-5	4-4 1-7	2001 REGU								
	_			•				- /	Team	W	L	PCT	GB	GF	GA	Home	Away
Central Team										1.1	2	706		1.00	125	(1	5-2
	w	ī.	PCT	GB	GF	GA	Home	Away	Toronto	11 10	3	.786 714	 1	168 205	125 177	6-1 6-1	4-3
Rochester	W 12	L 4	PCT .750	GB	GF 214	GA 173	Home 6-2	Away 6-2			3 4 4	.786 .714 .714	1 1	168 205 198	125 177 159	6-1 6-1 6-1	4-3 4-3
			.750 .750					•	Toronto Philadelphia	10 10	4	.714	1	205	177	6-1	
Rochester Buffalo Albany	12 12 8	4 4 8	.750 .750 .500	 4	214 231 198	173 188 191	6-2 8-0 4-4	6-2 4-4 4-4	Toronto Philadelphia Rochester Washington Buffalo	10 10 9 8	4 4 5 6	.714 .714 .643 .571	1 1 2 3	205 198 226 248	177 159 204 218	6-1 6-1 4-3 4-3	4-3 5-2 4-3
Rochester Buffalo	12 12	4	.750 .750		214 231	173 188	6-2 8-0	6-2 4-4	Toronto Philadelphia Rochester Washington Buffalo New York	10 10 9 8 6	4 4 5 6 8	.714 .714 .643 .571 .429	1 1 2 3 5	205 198 226 248 179	177 159 204 218 181	6-1 6-1 4-3 4-3 3-4	4-3 5-2 4-3 3-4
Rochester Buffalo Albany Columbus East	12 12 8 8	4 4 8	.750 .750 .500	 4 4	214 231 198 184	173 188 191 203	6-2 8-0 4-4 4-4	6-2 4-4 4-4 4-4	Toronto Philadelphia Rochester Washington Buffalo New York Albany	10 10 9 8 6 5	4 4 5 6 8 9	.714 .714 .643 .571 .429	1 1 2 3 5 6	205 198 226 248 179 152	177 159 204 218 181 169	6-1 6-1 4-3 4-3 3-4 3-4	4-3 5-2 4-3 3-4 2-5
Rochester Buffalo Albany Columbus East Team	12 12 8 8	4 4 8 8 8	.750 .750 .500 .500	4 4 4 GB	214 231 198 184 GF	173 188 191 203	6-2 8-0 4-4 4-4 Home	6-2 4-4 4-4 4-4 Away	Toronto Philadelphia Rochester Washington Buffalo New York	10 10 9 8 6	4 4 5 6 8	.714 .714 .643 .571 .429	1 1 2 3 5	205 198 226 248 179	177 159 204 218 181	6-1 6-1 4-3 4-3 3-4	4-3 5-2 4-3 3-4
Rochester Buffalo Albany Columbus East Team Colorado	12 12 8 8 8	4 4 8 8 8	.750 .750 .500 .500 PCT .562	 4 4 	214 231 198 184 GF 226	173 188 191 203 GA 223	6-2 8-0 4-4 4-4 Home 6-2	6-2 4-4 4-4 4-4 Away 3-5	Toronto Philadelphia Rochester Washington Buffalo New York Albany Columbus Ottawa	10 10 9 8 6 5 3	4 4 5 6 8 9	.714 .714 .643 .571 .429 .357 .214	1 1 2 3 5 6 8	205 198 226 248 179 152 134	177 159 204 218 181 169 201	6-1 6-1 4-3 4-3 3-4 3-4 1-6	4-3 5-2 4-3 3-4 2-5 2-5
Rochester Buffalo Albany Columbus East Team	12 12 8 8 8 W 9	4 4 8 8 8	.750 .750 .500 .500	4 4 4 GB	214 231 198 184 GF	173 188 191 203	6-2 8-0 4-4 4-4 Home	6-2 4-4 4-4 4-4 Away	Toronto Philadelphia Rochester Washington Buffalo New York Albany Columbus Ottawa PLAYOFFS	10 10 9 8 6 5 3	4 4 5 6 8 9	.714 .714 .643 .571 .429 .357 .214	1 1 2 3 5 6 8 10	205 198 226 248 179 152 134 144	177 159 204 218 181 169 201	6-1 6-1 4-3 4-3 3-4 3-4 1-6 0-7	4-3 5-2 4-3 3-4 2-5 2-5 1-6
Rochester Buffalo Albany Columbus East Team Colorado Philadelphi	12 12 8 8 8 W 9	4 4 8 8 8 L 7 8	.750 .750 .500 .500 .500 PCT .562 .500	 4 4 5 6 6 6 7	214 231 198 184 GF 226 203	173 188 191 203 GA 223 209	6-2 8-0 4-4 4-4 Home 6-2 6-2	6-2 4-4 4-4 4-4 Away 3-5 2-6	Toronto Philadelphia Rochester Washington Buffalo New York Albany Columbus Ottawa PLAYOFFS Opponents	10 10 9 8 6 5 3 1	4 4 5 6 8 9 11 13	.714 .714 .643 .571 .429 .357 .214 .071	1 1 2 3 5 6 8 10	205 198 226 248 179 152 134 144	177 159 204 218 181 169 201 220	6-1 6-1 4-3 4-3 3-4 3-4 1-6 0-7	4-3 5-2 4-3 3-4 2-5 2-5 1-6
Rochester Buffalo Albany Columbus East Team Colorado Philadelphi New Jersey New York	12 12 8 8 8 W 9 ia 8 3 3	4 4 8 8 8 L 7 8 13	.750 .750 .500 .500 .500 PCT .562 .500 .188	 4 4 4 1 6	214 231 198 184 GF 226 203 187	173 188 191 203 GA 223 209 220	6-2 8-0 4-4 4-4 Home 6-2 6-2 2-6	6-2 4-4 4-4 4-4 Away 3-5 2-6 1-7	Toronto Philadelphia Rochester Washington Buffalo New York Albany Columbus Ottawa PLAYOFFS	10 10 9 8 6 5 3 1	4 4 5 6 8 9 11 13	.714 .714 .643 .571 .429 .357 .214	1 1 2 3 5 6 8 10	205 198 226 248 179 152 134 144	177 159 204 218 181 169 201 220	6-1 6-1 4-3 4-3 3-4 3-4 1-6 0-7	4-3 5-2 4-3 3-4 2-5 2-5 1-6
Rochester Buffalo Albany Columbus East Team Colorado Philadelphi New Jersey New York	12 12 8 8 W 9 ia 8 3 3	4 4 8 8 8 L 7 8 13	.750 .750 .500 .500 .500 PCT .562 .500 .188	 4 4 4 1 6	214 231 198 184 GF 226 203 187	173 188 191 203 GA 223 209 220	6-2 8-0 4-4 4-4 Home 6-2 6-2 2-6	6-2 4-4 4-4 4-4 Away 3-5 2-6 1-7	Toronto Philadelphia Rochester Washington Buffalo New York Albany Columbus Ottawa PLAYOFFS Opponents Philadelphia Toronto d. W	10 10 9 8 6 5 3 1	4 4 5 6 8 9 11 13	.714 .714 .643 .571 .429 .357 .214 .071 Score 12-11 10-9	1 1 2 3 5 6 8 10	205 198 226 248 179 152 134 144	177 159 204 218 181 169 201 220	6-1 6-1 4-3 4-3 3-4 3-4 1-6 0-7	4-3 5-2 4-3 3-4 2-5 2-5 1-6 Attendance 10,259
Rochester Buffalo Albany Columbus East Team Colorado Philadelphi New Jersey New York	12 12 8 8 8 W 9 ia 8 3 3	4 4 8 8 8 L 7 8 13	.750 .750 .500 .500 .500 PCT .562 .500 .188	 4 4 4 1 6	214 231 198 184 GF 226 203 187 198	173 188 191 203 GA 223 209 220	6-2 8-0 4-4 4-4 Home 6-2 6-2 2-6	6-2 4-4 4-4 4-4 Away 3-5 2-6 1-7	Toronto Philadelphia Rochester Washington Buffalo New York Albany Columbus Ottawa PLAYOFFS Opponents Philadelphia Toronto d. W 2001 CHAM	10 10 9 8 6 5 3 1	4 4 5 6 8 9 11 13	.714 .714 .643 .571 .429 .357 .214 .071 Score 12-11 10-9	1 1 2 3 5 6 8 10 Arei	205 198 226 248 179 152 134 144 ma t Union C	177 159 204 218 181 169 201 220	6-1 6-1 4-3 4-3 3-4 3-4 1-6 0-7	4-3 5-2 4-3 3-4 2-5 2-5 1-6 Attendance 10,259 14,442
Rochester Buffalo Albany Columbus East Team Colorado Philadelphi New Jersey New York PLAYOFFS Divisional Opponents Buffalo d.C.	12 12 8 8 8 W 9 ia 8 3 3 Semifinas	4 4 8 8 8 L 7 8 13 13	.750 .750 .500 .500 .500 PCT .562 .500 .188 .188	GB 1 6 6 6	214 231 198 184 GF 226 203 187 198	173 188 191 203 GA 223 209 220	6-2 8-0 4-4 4-4 Home 6-2 6-2 2-6	6-2 4-4 4-4 4-4 Away 3-5 2-6 1-7 0-8	Toronto Philadelphia Rochester Washington Buffalo New York Albany Columbus Ottawa PLAYOFFS Opponents Philadelphia Toronto d. W	10 10 9 8 6 5 3 1 d. Roce	4 4 5 6 8 9 11 13	.714 .714 .643 .571 .429 .357 .214 .071 Score 12-11 10-9	1 1 2 3 5 6 8 10 Arec Arec	205 198 226 248 179 152 134 144 ma t Union C	177 159 204 218 181 169 201 220	6-1 6-1 4-3 4-3 3-4 3-4 1-6 0-7	4-3 5-2 4-3 3-4 2-5 2-5 1-6 Attendance 10,259
Rochester Buffalo Albany Columbus East Team Colorado Philadelphi New Jersey New York PLAYOFFS Divisional Opponents	12 12 8 8 8 W 9 ia 8 3 3 Semifinas	4 4 8 8 8 L 7 8 13 13	.750 .750 .500 .500 .500 PCT .562 .500 .188 .188	GB 1 6 6 6	214 231 198 184 GF 226 203 187 198	173 188 191 203 GA 223 209 220	6-2 8-0 4-4 4-4 Home 6-2 6-2 2-6	6-2 4-4 4-4 4-4 Away 3-5 2-6 1-7 0-8	Toronto Philadelphia Rochester Washington Buffalo New York Albany Columbus Ottawa PLAYOFFS Opponents Philadelphia Toronto d. W 2001 CHAM Opponents	10 10 9 8 6 5 3 1 d. Roce	4 4 5 6 8 9 11 13	.714 .714 .643 .571 .429 .357 .214 .071 Score 12-11 10-9	1 1 2 3 5 6 8 10 Arec Arec	205 198 226 248 179 152 134 144 ma t Union C	177 159 204 218 181 169 201 220	6-1 6-1 4-3 4-3 3-4 3-4 1-6 0-7	4-3 5-2 4-3 3-4 2-5 2-5 1-6 Attendance 10,259 14,442
Rochester Buffalo Albany Columbus East Team Colorado Philadelphi New Jersey New York PLAYOFFS Divisional Opponents Buffalo d.C.	12 12 8 8 8 W 9 ia 8 3 3 Semifinas salgary	4 4 8 8 8 L 7 8 13 13	.750 .750 .500 .500 .500 PCT .562 .500 .188 .188	GB 1 6 6 6	214 231 198 184 GF 226 203 187 198	173 188 191 203 GA 223 209 220	6-2 8-0 4-4 4-4 Home 6-2 6-2 2-6	6-2 4-4 4-4 4-4 Away 3-5 2-6 1-7 0-8	Toronto Philadelphia Rochester Washington Buffalo New York Albany Columbus Ottawa PLAYOFFS Opponents Philadelphia Toronto d. W 2001 CHAM Opponents	10 10 9 8 6 5 3 1 d. Roce	4 4 5 6 8 9 11 13	.714 .714 .643 .571 .429 .357 .214 .071 Score 12-11 10-9	1 1 2 3 5 6 8 10 Arec Arec	205 198 226 248 179 152 134 144 ma t Union C	177 159 204 218 181 169 201 220	6-1 6-1 4-3 4-3 3-4 3-4 1-6 0-7	4-3 5-2 4-3 3-4 2-5 2-5 1-6 Attendance 10,259 14,442
Rochester Buffalo Albany Columbus East Team Colorado Philadelphi New Jersey New York PLAYOFFS Divisional Opponents Buffalo d.C. Colorado d Divisional Opponents	12 12 8 8 8 W 9 ia 8 3 3 Semifinas salgary L. Vancou	4 4 8 8 8 1 7 8 13 13	750 750 500 500 500 PCT 562 500 188 188 188	GB 1 6 6 6 Are: HSE Peps	214 231 198 184 GF 226 203 187 198 ac Arena si Center	173 188 191 203 GA 223 209 220 239	6-2 8-0 4-4 4-4 Home 6-2 6-2 2-6	6-2 4-4 4-4 4-4 Away 3-5 2-6 1-7 0-8 Attendance 6,761 17,129	Toronto Philadelphia Rochester Washington Buffalo New York Albany Columbus Ottawa PLAYOFFS Opponents Philadelphia Toronto d. W 2001 CHAM Opponents	10 10 9 8 6 5 3 1 d. Roce	4 4 5 6 8 9 11 13	.714 .714 .643 .571 .429 .357 .214 .071 Score 12-11 10-9	1 1 2 3 5 6 8 10 Arec Arec	205 198 226 248 179 152 134 144 ma t Union C	177 159 204 218 181 169 201 220	6-1 6-1 4-3 4-3 3-4 3-4 1-6 0-7	4-3 5-2 4-3 3-4 2-5 2-5 1-6 Attendance 10,259 14,442
Rochester Buffalo Albany Columbus East Team Colorado Philadelphi New Jersey New York PLAYOFFS Divisional Opponents Buffalo d.C. Colorado d. Divisional Opponents Toronto d. C.	12 12 8 8 8 W 9 ia 8 3 3 Semifinas calgary I. Vancou Finals SColorado	4 4 8 8 8 L 7 8 13 13	750 750 750 500 500 PCT 562 500 188 188 188 Score 16-9 15-12	GB 1 6 6 6 Are: HSE Peps	214 231 198 184 GF 226 203 187 198 BC Arena si Center	173 188 191 203 GA 223 209 220 239	6-2 8-0 4-4 4-4 Home 6-2 6-2 2-6	6-2 4-4 4-4 4-4 Away 3-5 2-6 1-7 0-8 Attendance 6,761 17,129 Attendance 16,733	Toronto Philadelphia Rochester Washington Buffalo New York Albany Columbus Ottawa PLAYOFFS Opponents Philadelphia Toronto d. W 2001 CHAM Opponents	10 10 9 8 6 5 3 1 d. Roce	4 4 5 6 8 9 11 13	.714 .714 .643 .571 .429 .357 .214 .071 Score 12-11 10-9	1 1 2 3 5 6 8 10 Arec Arec	205 198 226 248 179 152 134 144 ma t Union C	177 159 204 218 181 169 201 220	6-1 6-1 4-3 4-3 3-4 3-4 1-6 0-7	4-3 5-2 4-3 3-4 2-5 2-5 1-6 Attendance 10,259 14,442
Rochester Buffalo Albany Columbus East Team Colorado Philadelphi New Jersey New York PLAYOFFS Divisional Opponents Buffalo d.C. Colorado d Divisional Opponents Toronto d. G. Rochester d	12 12 8 8 8 W 9 ia 8 3 3 Semifinas calgary I. Vancou Finals Colorado I. Buffalo	4 4 8 8 8 L 7 8 13 13	750 750 500 500 500 PCT 562 500 188 188 188	GB 1 6 6 6 Are: HSE Peps	214 231 198 184 GF 226 203 187 198 ac Arena si Center	173 188 191 203 GA 223 209 220 239	6-2 8-0 4-4 4-4 Home 6-2 6-2 2-6	6-2 4-4 4-4 4-4 Away 3-5 2-6 1-7 0-8 Attendance 6,761 17,129	Toronto Philadelphia Rochester Washington Buffalo New York Albany Columbus Ottawa PLAYOFFS Opponents Philadelphia Toronto d. W 2001 CHAM Opponents	10 10 9 8 6 5 3 1 d. Roce	4 4 5 6 8 9 11 13	.714 .714 .643 .571 .429 .357 .214 .071 Score 12-11 10-9	1 1 2 3 5 6 8 10 Arec Arec	205 198 226 248 179 152 134 144 ma t Union C	177 159 204 218 181 169 201 220	6-1 6-1 4-3 4-3 3-4 3-4 1-6 0-7	4-3 5-2 4-3 3-4 2-5 2-5 1-6 Attendance 10,259 14,442
Rochester Buffalo Albany Columbus East Team Colorado Philadelphi New Jersey New York PLAYOFFS Divisional Opponents Buffalo d.C. Colorado d Divisional Opponents Toronto d. C. Rochester d	12 12 8 8 8 W 9 ia 8 3 3 Semifinas calgary I. Vancou Finals Colorado I. Buffalo	4 4 8 8 8 L 7 8 13 13	750 750 750 750 500 500 PCT 562 500 188 188 Score 16-9 15-12 Score 15-11 16-13	GB 1 6 6 6 Are HSE Peps	214 231 198 184 GF 226 203 187 198 BC Arena si Center na Canada Ce Cross Arena	173 188 191 203 GA 223 209 220 239	6-2 8-0 4-4 4-4 Home 6-2 6-2 2-6	6-2 4-4 4-4 4-4 4-4 Away 3-5 2-6 1-7 0-8 Attendance 6,761 17,129 Attendance 16,733 8,834	Toronto Philadelphia Rochester Washington Buffalo New York Albany Columbus Ottawa PLAYOFFS Opponents Philadelphia Toronto d. W 2001 CHAM Opponents	10 10 9 8 6 5 3 1 d. Roce	4 4 5 6 8 9 11 13	.714 .714 .643 .571 .429 .357 .214 .071 Score 12-11 10-9	1 1 2 3 5 6 8 10 Arec Arec	205 198 226 248 179 152 134 144 ma t Union C	177 159 204 218 181 169 201 220	6-1 6-1 4-3 4-3 3-4 3-4 1-6 0-7	4-3 5-2 4-3 3-4 2-5 2-5 1-6 Attendance 10,259 14,442
Rochester Buffalo Albany Columbus East Team Colorado Philadelphi New Jersey New York PLAYOFFS Divisional Opponents Buffalo d.C. Colorado d. Divisional Opponents Toronto d. G. Rochester d.	12 12 8 8 8 W 9 ia 8 3 3 Semifinas calgary I. Vancou Finals Colorado I. Buffalo	4 4 8 8 8 1 7 8 13 13 13 als	750 750 750 750 750 500 500 PCT 562 500 188 188 Score 16-9 15-12 Score 15-11 16-13	4 4 4 4 GB 1 6 6 6 Are HSE Peps Are Air Blue Are	214 231 198 184 GF 226 203 187 198 BC Arena si Center na Canada Ce Cross An	173 188 191 203 GA 223 209 220 239	6-2 8-0 4-4 4-4 Home 6-2 6-2 2-6	6-2 4-4 4-4 4-4 4-4 Away 3-5 2-6 1-7 0-8 Attendance 6,761 17,129 Attendance 16,733 8,834	Toronto Philadelphia Rochester Washington Buffalo New York Albany Columbus Ottawa PLAYOFFS Opponents Philadelphia Toronto d. W 2001 CHAM Opponents	10 10 9 8 6 5 3 1 d. Roce	4 4 5 6 8 9 11 13	.714 .714 .643 .571 .429 .357 .214 .071 Score 12-11 10-9	1 1 2 3 5 6 8 10 Arec Arec	205 198 226 248 179 152 134 144 ma t Union C	177 159 204 218 181 169 201 220	6-1 6-1 4-3 4-3 3-4 3-4 1-6 0-7	4-3 5-2 4-3 3-4 2-5 2-5 1-6 Attendance 10,259 14,442
Rochester Buffalo Albany Columbus East Team Colorado Philadelphi New Jersey New York PLAYOFFS Divisional Opponents Buffalo d.C. Colorado d Divisional Opponents Toronto d. C. Rochester d	12 12 8 8 8 W 9 ia 8 3 3 Semifinas calgary I. Vancou Finals Colorado I. Buffalo	4 4 8 8 8 1 7 8 13 13 13 als	750 750 750 750 500 500 PCT 562 500 188 188 Score 16-9 15-12 Score 15-11 16-13	4 4 4 4 GB 1 6 6 6 Are HSE Peps Are Air Blue Are	214 231 198 184 GF 226 203 187 198 BC Arena si Center na Canada Ce Cross Arena	173 188 191 203 GA 223 209 220 239	6-2 8-0 4-4 4-4 Home 6-2 6-2 2-6	6-2 4-4 4-4 4-4 4-4 Away 3-5 2-6 1-7 0-8 Attendance 6,761 17,129 Attendance 16,733 8,834	Toronto Philadelphia Rochester Washington Buffalo New York Albany Columbus Ottawa PLAYOFFS Opponents Philadelphia Toronto d. W 2001 CHAM Opponents	10 10 9 8 6 5 3 1 d. Roce	4 4 5 6 8 9 11 13	.714 .714 .643 .571 .429 .357 .214 .071 Score 12-11 10-9	1 1 2 3 5 6 8 10 Arec Arec	205 198 226 248 179 152 134 144 ma t Union C	177 159 204 218 181 169 201 220	6-1 6-1 4-3 4-3 3-4 3-4 1-6 0-7	4-3 5-2 4-3 3-4 2-5 2-5 1-6 Attendance 10,259 14,442

					Y	EAR-BY-YEA	IR STANDIN	GS							
2000 REGULAR SEASE)N						1997 REGU	LAR S	EASON						
Team W L	PCT	GB	GF	GA	Home	Away	Team	W	L	PCT	GB	GF	GA	Home	Away
Toronto 9 3	.750		162	130	5-1	4-2	Philadelphia		3	.700		137	115	3-2	4-1
Buffalo 8 4 Rochester 8 4	.667	1	202	194	5-1	3-3	New York	6	4	.600	1	134	127	4-1	2-3 3-2
Rochester 8 4 Philadelphia 7 5	.667 .583	1 2	187 172	149 165	5-1 4-2	3-3 3-3	Buffalo Rochester	6 5	4 5	.600 .500	1 2	158 156	153 136	3-2 2-3	3-2 3-2
Albany 6 6	.500	3	169	160	4-2	2-4	Boston	4	6	.400	3	120	135	3-2	1-4
Pittsburgh 6 6	.500	3	184	164	4-2	2-4	Baltimore	2	8	.200	5	125	165	1-4	1-4
New York 3 9	.250	6	152	194	2-4	1-5									
Syracuse 1 11	.083	8	135	207	1-5	0-6	PLAYOFFS								
PLAYOFFS							Opponents			Score	Arei	na			Attendance
Opponents	Score	Are	ma			Attendance	Rochester d.			15-13	Core	eStates Ce	enter		9,372
Toronto d. Philadelphia	14-10		ple Leaf G	ardens		10,561	Buffalo d. Ne	w York	ζ	19-10	Mar	ine Midla	nd Aren	ıa	12,115
Rochester d. Buffalo	15-11		BC Arena			7,873	1997 CHAN	IDINN.	SHIP G	ΔMF					
OUANDIONOUD OANI							Opponents	,,,,,,,,,,,,,,,,,,,,,,,,,,,,,,,,,,,,,,,	J J	Score	Arei	na			Attendance
CHAMPIONSHIP GAME						A 1	Rochester d.	Buffalo)	15-12		ine Midla	nd Aren	ıa	18,055
Opponents Toronto d. Rochester	Score 14-13	Are	e na ple Leaf G	ardone		Attendance 14,211									
Toronto d. Rochester	14-13	iviaț	pie Leai G	aruens		14,211	1996 REGU	ILAR S	EASON	1					
1999 REGULAR SEASO	N						Team	W	L	PCT	GB	GF	GA	Home	Away
Team W L	PCT	GB	GF	GA	Home	Away	Buffalo	8	2	.800		172	127	3-2	5-0
Toronto 9 3	.750		157	139	6-0	3-3	Philadelphia		2	.800		165	114	4-1	4-1
Baltimore 8 4	.667	1	211	175	5-1	3-3	Boston	6	4	.600	2	146	113	4-1	2-3
Rochester 8 4	.667	1	169	160	4-2	4-2	Rochester Baltimore	6 4	4 6	.600 .400	2 4	148 144	137 163	4-1 3-2	2-3 1-4
Philadelphia 5 7	.417	4	153	153	4-2	1-5	New York	3	7	.300	5	125	144	2-3	1-4
New York 5 7	.417	4	149	156	2-4	3-3	Charlotte	0	10	.000	8	85	186	0-5	0-5
Buffalo 4 8 Syracuse 3 9	.333	5 6	158	177	1-5	3-3									
Syracuse 3 9	.250	6	161	198	3-3	0-6	PLAYOFFS			_					
PLAYOFFS							Opponents	-14		Score	Arei	na norial Au	1:4:		Attendance
Opponents	Score	Are	ena			Attendance	Buffalo d. Ro Philadelphia			18-10 10-8		noriai Au ctrum	antorium	1	14,435 12,092
Toronto d. Philadelphia	13-2		ple Leaf G			12,026	•				орсс	.ti uiii			12,072
Rochester d. Baltimore	14-12	Balt	timore Are	ena		6,325	1996 CHAI	<i>IPION</i>	ISHIP G	AME					
CHAMPIONSHIP GAME							Opponents			Score	Arei				Attendance
Opponents	Score	Are	ena			Attendance	Buffalo d. Ph	iladelp	hia	15-10	Men	norial Au	ditorium	1	16,230
Toronto d. Rochester	13-10	Map	ple Leaf G	ardens		15,691	1005 0501		FACOL						
							1995 REGU				CD.	C.F.			
1998 REGULAR SEASO	N						Team Philadelphia	W	L 1	PCT .875	GB	GF 115	GA 94	Home 4-0	Away 3-1
Team W L	PCT	GB	GF	GA	Home	Away	Boston	5	3	.625	2	93	91	2-2	3-1
Philadelphia 9 3	.750		166	148	3-3	6-0	Rochester	4	4	.500	3	97	94	3-1	1-3
Baltimore 8 4 Rochester 6 6	.667 .500	1 3	184 168	160 159	4-2 3-3	4-2 3-3	Buffalo	3	5	.375	4	109	108	2-2	1-3
Buffalo 6 6	.500	3	166	171	3-3 4-2	2-4	Baltimore	3	5	.375	4	98	117	2-2	1-3
Ontario 6 6	.500	3	165	157	4-2	2-4	New York	2	6	.250	5	83	93	1-3	1-3
New York 5 7	.417	4	167	165	3-3	2-4	PLAYOFFS								
Syracuse 2 10	.167	7	163	219	2-4	0-6	Opponents			Score	Arei	na			Attendance
PLAYOFFS							Philadelphia	d. Buff	falo	19-16		norial Au	ditorium	1	10,557
Opponents	Score	Are				Attendance	Rochester d.	Boston	1	10-8	War	Memoria	ıl		7,024
Philadelphia d. Buffalo	17-12		eStates Co	enter		9,795	CUAMBION	icuin	CAME						
Baltimore d. Rochester	15-14		timore Ar			3,427	CHAMPION	חוחכו	GAIVIE	Caoma	A mos				Attandanca
						,	Opponents Philadelphia	d Roc	hester 1	Score 5-14 (OT)	Arei	na ctrum			Attendance 14,824
CHAMPIONSHIP SERIE							1 imaucipilla	a. 100	iicotti I.	. 14 (01)	эрсс	ar uiii			1-1,02-1
Opponents Philadelphia d. Baltimore	Score	Are				Attendance									
	16 10	0-	oCtat C												
Philadelphia d. Baltimore	16-12 17-12		eStates Co			9,860 3,137									

YEAR-	.DV_V	/EAD	CTA	NNI	NCC
TCAR'	-D T - T	EAIR	JIA	NIIII	N 13 3

								TEAK-DI-TE	AK ƏIANUIN	כטו							
1994 REG		EASOI	V						1992 REG National Di		EASO	IN					
Team	W	L	PCT	GB	GF	GA	Home	Away	Team	W	L	PCT	GB	GF	GA	Home	Away
Buffalo	6	2	.714		121	99	3-1	3-1	Detroit	6	2	.750		140	107	2-2	4-0
Detroit	5	3	.625	1	94	95	3-1	2-2	Buffalo	5	3	.625	1	161	125	2-2	3-1
Boston	4	4	.500	2	93	91	1-3	3-1	Boston	3	5	.375	3	101	116	2-2	1-3
	D: ::								Pittsburgh	3	5	.375	3	97	121	2-2	1-3
American Team	W	ı L	PCT	GB	GF	GA	Home	Away	American D	Niviai am							
Philadelph		2	.714	GD 	127	89	4-0	Away 2-2	Team	W	L	PCT	GB	GF	GA	Home	Away
New York	2	6	.250	4	81	102	2-2	0-4	New York	5	3	.625		104	101	3-1	2-2
Baltimore	1	7	.125	5	93	133	1-3	0-4	Philadelphia		5	.375	2	104	101	1-3	2-2
Daitimore	1	,	.123	3	75	133	1-3	0-4	Baltimore	3	5	.375	2	117	147	2-2	1-3
PLAYOFF	S											.575	-	117	117	2 2	1 5
Opponent	s		Score	Are	na			Attendance	PLAYOFFS	1							
Buffalo d. I	Detroit		16-10	Mei	morial Au	ıditoriun	1	15,836	Divisional S	Semifina	ıls						
Philadelph	ia d. Nev	v York	17-7	Spe	ctrum			10,794	Opponents			Score	Are	na			Attendance
-									Buffalo d. Bo	oston		22-16	Mer	norial Au	ditorium	1	15,603
CHAMPIO		<i>GAME</i>							Philadelphia	a d. Balti	more	14-12	Spe	ctrum			10,185
Opponent			Score	Are				Attendance	Divisional I	Finale							
Philadelph	ia d. Bufl	falo	26-15	Mei	morial Au	ıditoriun	1	16,284	Opponents	rinais		Score	Are	na			Attendance
									Buffalo d. D	etroit		19-16		na Louis Are	ma		4,136
1993 REG	GULAR S	EASOI	V						Philadelphia		Vork		,	sau Colise			9,678
National I	Division								1 imadeipine	i d. i te w	IOIK	0-0	1143	sau Cons	cuiii		2,070
Team	W	L	PCT	GB	GF	GA	Home	Away	CHAMPIOI	NSHIP I	GAME	Ε					
Buffalo	8	0	1.000		143	108	4-0	4-0	Opponents			Score	Are	na			Attendance
Detroit	3	5	.375	5	109	122	2-2	1-3	Buffalo d. Pl	hiladelpl	nia	11-10 (OT)	Spe	ctrum			13,572
Boston	2	6	.250	6	93	108	2-2	0-4									
Pittsburgh	1	7	.125	7	97	108	1-3	0-4	1991 REGU	ILAR SE	ASO	N					
American	Division	ı							National Di	ivision		-					
Team	W	L	PCT	GB	GF	GA	Home	Away	Team	W	L	PCT	GB	GF	GA	Home	Away
Philadelph	ia 7	1	.875		121	86	4-0	3-1	Detroit	8	2	.800		184	136	4-1	4-1
New York	5	3	.625	2	88	89	3-1	2-2	Pittsburgh	3	7	.300	5	125	158	1-4	2-3
Baltimore	2	6	.250	5	122	147	1-3	1-3	New Englan	d 3	7	.300	5	109	136	2-3	1-4
DI AVOEE	_								American D	division							
PLAYOFF	_								Team	W	L	PCT	GB	GF	GA	Home	Away
Divisional		als	_						Baltimore	6	4	.600		156	157	3-2	3-2
Opponent			Score	Are				Attendance	New York	5	5	.500	1	146	131	3-2	2-3
Boston d. I			18-5		ton Gard			3,182	Philadelphia		5	.500	1	129	131	3-2	2-3
New York	d. Baltim	ore	10-9	Nas	sau Colis	eum		5,877	1 imadeipine	. 3	3	.500	1	12)	131	3-2	2-3
Divisional	Finals								1991 CHAN	<i>IPIONS</i>	HIP	GAME					
Opponent	s		Score	Are	na			Attendance	Opponents			Score	Are	na			Attendance
Buffalo d. I	Boston		12-10	Mei	morial Au	ıditoriun	1	16,325	Detroit d. Ba	altimore		14-12	Balt	imore Ar	ena		10,814
Philadelph	ia d. Nev	v York	17-9	Spe	ctrum			13,380									
				-													
CHAMPIO		<i>GAME</i>															
Opponent			Score	Are				Attendance									
Buffalo d. I	Philadelp	hia	13-12	Mei	morial Au	ıditoriun	1	16,325									

YEAR-BY-YEAR STANDINGS

							1	CAK-DI-
1990 REGU	I AD CE	IEN	ı					
	W	L	PCT	GB	GF	GA	Home	Away
New England		2	.750		98	80	3-1	3-1
Philadelphia	6	2	.750		89	82	3-1	3-1
New York	4	4	.500	2	77	78	1-3	3-1
Baltimore	4	4	.500	2	96	95	2-2	2-2
Pittsburgh	3	5	.375	3	86	86	2-2	1-3
Detroit	1	7	.125	5	89	111	1-3	0-4
PLAYOFFS								
Opponents Philadelphia	l. New Y	ork	Score 9-8	Are: Spec	na ctrum			Attendance 13,552
CHAMPION	SHIP GA	ME.						
Opponents			Score	Are	na			Attendance
Phil. d. New I	England		17-7	Wor	cester Ce	ntrum		11,479
1989 REGUI	LAR SEA	1SON	ı					
Team	W	L	PCT	GB	GF	GA	Home	Away
Philadelphia	6	2	.750		122	96	4-0	2-2
Detroit	6	2	.750		104	87	3-1	3-1
New York	6	2	.750		103	87	2-2	4-0
Baltimore	4	4	.500	2	99	96	1-3	3-1
New England	1	7	.125	5	70	110	0-4	1-3
Washington	1	7	.125	5	80	102	0-4	1-3
PLAYOFFS								
Opponents			Score	Are				Attendance
New York d. I *Philadelphia			9-8 (2OT)	Joe .	Louis Are	na		8,319
CHAMPION:								
Opponents			Score	Are	na			Attendance
Philadelphia o	l. New Y	ork	11-10		ctrum			16,042
1988 REGUI	AR SEA	ISON	ı					
Team	W	L	PCT	GB	GF	GA	Home	Away
Washington	6	2	.750		121	119	4-0	2-2
New Jersey	5	3	.625	1	127	112	3-1	2-2
Philadelphia	3	5	.375	3	97	90	2-2	1-3
Baltimore	2	6	.250	4	98	122	2-2	0-4
PLAYOFFS								
Opponents			Score	Are				Attendance
New Jersey d. *Washington			12-10	Mea	dowlands	s Arena		4,118
CHAMPIONS	SHIP GA	IME						
Opponents			Score	Are	na			Attendance
New Jersey d.	Washing	gton	17-16	Cap	ital Centr	e		8,215
1987 REGUL	AR SEA	ISON	1					
Team	W	L	PCT	GB	GF	GA	Home	Away
New Jersey	5	1	.833		88	75	3-0	2-1
Philadelphia	3	3	.500	2	86	82	2-1	1-2
Washington	2	4	.333	3	83	97	1-2	1-2
Baltimore	2	4	.333	3	79	82	1-2	1-2
PLAYOFFS								
Opponents			Score	Are				Attendance
Baltimore d. 1			14-9		dowland	s Arena		9,015
Washington d	l. Philade	elphia	20-15	Spec	ctrum			8,027
CHAMPION	SHIP GA	IME	0					*** *
Opponents	A71. *		Score	Are				Attendance
Baltimore d. V	vashingt	on	11-10	Cap	ital Cente	er		7,019

YEAR-BY-YEAR RESULTS

1987 SEASON

Date - Game & Score

1/10/1987 - NJ Saints 11 vs Philadelphia 8 [5,976]

1/10/1987 - Washington Wave 16 vs Baltimore 13 [9,216]

1/18/1987 - NJ Saints 20 vs Washington Wave 17 [3,200]

1/24/1987 - Baltimore 20 vs Philadelphia 19 [6,593]

1/31/1987 - Philadelphia 17 vs NJ Saints 11 [14,189]

2/01/1987 - NJ Saints 19 at Washington Wave 12 [7,600]

2/07/1987 - NJ Saints 14 vs Baltimore 11 [9,000]

2/14/1987 - Philadelphia 15 vs Washington Wave 12 [10,088]

2/15/1987 - NJ Saints 13 at Baltimore 10 [7,512]

2/22/1987 - Baltimore 14 at Philadelphia 8 [11,583]

2/25/1987 - Philadelphia 19 at Washington Wave 14 [8,100]

2/26/1987 - Washington Wave 12 at Baltimore 11 [6,107]

3/07/1987* - Baltimore 14 at NJ Saints 9 [9,015]

3/08/1987* - Washington Wave 20 at Philadelphia 15 [8,027]

3/21/1987*\$ - Baltimore 11 at Washington Wave 10 [7,019]

1988 SEASON

Date - Game & Score

1/03/1988 - NJ Saints 16 vs Baltimore 10 [7,130]

1/09/1988 - NJ Saints 18 at Baltimore 14 [7,683]

1/09/1988 - Washington Wave 14 vs Philadelphia 13 [6,624]

1/16/1988 - Washington Wave 11 at Philadelphia 10 [13,814]

1/24/1988 - Baltimore 17 vs Washington Wave 15 [6,741]

1/26/1988 - NJ Saints 25 vs Washington Wave 15 [5,872]

1/30/1988 - Philadelphia 12 vs Baltimore 7 [16,028]

1/30/1988 - Washington Wave 17 vs NJ Saints 16 [9,227]

2/06/1988 - NJ Saints 10 at Philadelphia 7 [9,064]

2/06/1988 - Washington Wave 15 vs Baltimore 12 [6,720]

2/13/1988 - Baltimore 16 vs NJ Saints 15 [4,692]

2/14/1988 - Washington Wave 13 vs Philadelphia 12 [6,683]

2/20/1988 - Philadelphia 14 vs Baltimore 13 [10,004]

2/21/1988 - NJ Saints 13 vs Philadelphia 12 [6,427]

2/27/1988 - Philadelphia 17 at Baltimore 9 [5,006]

2/28/1988 - Washington Wave 21 at NJ Saints 14 [4,937]

3/06/1988* - NJ Saints 12 vs Philadelphia 10 [4,118]

3/20/1988*\$ - NJ Saints 17 at Washington Wave 16 [8,215]

1989 SEASON

Date - Game & Score

1/07/1989 - Detroit 11 vs Washington Wave 9 [12,171]

1/14/1989 - Philadelphia 19 vs New England 8 [16,269]

1/15/1989 - Baltimore 14 at Washington Wave 12 [10,210]

1/20/1989 - Baltimore 10 at NY Saints 9 [8,662]

1/21/1989 - Philadelphia 14 at Baltimore 13 [6,479]

1/21/1989 - Detroit 15 at New England 9 [10,101]

1/28/1989 - Washington Wave 16 at Baltimore 14 [6,668]

1/28/1989 - NY Saints 20 vs Philadelphia 16 [9,324]

1/29/1989 - Detroit 14 vs New England 7 [12,320]

2/04/1989 - NY Saints 12 at Baltimore 11 [5,949]

2/12/1989 - Philadelphia 14 vs Baltimore 9 [12,220]

2/12/1989 - NY Saints 15 at Washington Wave 9 [8,897]

2/17/1989 - NY Saints 13 vs Washington Wave 10 [8,322]

2/18/1989 - Baltimore 15 vs New England 9 [5,704]

2/18/1989 - Philadelphia 19 vs Detroit 10 [13,982]

2/24/1989 - Philadelphia 16 at New England 11 [8,107]

2/25/1989 - NY Saints 13 at Detroit 9 [14,031]

3/04/1989 - Detroit 16 vs Philadelphia 11 [10,637]

3/04/1989 - New England 10 at Washington Wave 7 [5,863]

3/10/1989 - Philadelphia 13 vs Washington Wave 9 [16,413]

3/11/1989 - Baltimore 13 at New England 10 [7,243]

3/12/1989 - Detroit 16 at NY Saints 11 [8,125]

3/19/1989 - NY Saints 11 at New England 6 [6,702] 3/19/1989 - Detroit 12 at Washington Wave 8 [6,347]

4/01/1989* - NY Saints 9 at Detroit 8 [8,319]

4/07/1989*\$ - Philadelphia 11 vs NY Saints 10 [16,042]

1990 SEASON

Date - Game & Score

1/05/1990 - Pittsburgh Bulls 14 vs New England 11 [9,213]

1/12/1990 - Philadelphia 9 at NY Saints 4 [10,126]

1/13/1990 - Baltimore 14 vs Detroit 13 [9,812]

1/13/1990 - NY Saints 10 at New England 9 [8,122]

1/13/1990 - Philadelphia 11 vs Pittsburgh Bulls 8 [16,101]

1/20/1990 - Detroit 12 vs Pittsburgh Bulls 11 [12,327]

1/21/1990 - Baltimore 11 vs NY Saints 8 [9,323]

2/03/1990 - New England 11 at NY Saints 9 [8,472]

2/03/1990 - Baltimore 15 at Pittsburgh Bulls 13 [11,998]

2/10/1990 - New England 12 vs Pittsburgh Bulls 10 [9,242]

2/11/1990 - Philadelphia 21 vs Detroit 19 [15,204]

2/17/1990 - Philadelphia 13 at Baltimore 12 [10,504]

2/17/1990 - New England 12 at Detroit 11 [12,458]

2/17/1990 - Pittsburgh Bulls 13 at NY Saints 9 [7,122]

2/23/1990 - New England 13 vs Detroit 9 [7,813]

3/03/1990 - New England 13 at Baltimore 6 [10,184]

3/03/1990 - NY Saints 13 at Detroit 9 [10,096]

3/03/1990 - Philadelphia 9 at Pittsburgh Bulls 8 [12,121]

3/11/1990 - Philadelphia 10 vs Baltimore 9 [16,711]

3/16/1990 - New England 14 vs Philadelphia 11 [10,551]

3/17/1990 - NY Saints 16 vs Baltimore 11 [7,102]

3/17/1990 - Pittsburgh Bulls 9 vs Detroit 7 [10,027]

3/24/1990 - Baltimore 18 at Detroit 9 [12,848]

3/24/1990 - NY Saints 8 at Philadelphia 5 [17,177]

4/07/1990* - Philadelphia 9 vs NY Saints 8 [13,552] 4/13/1990*\$ - Philadelphia 17 at New England 7 [11,479]

1991 SEASON

Date - Game & Score

12/29/1990 - Detroit 20 at Baltimore 16 [9,927]

1/05/1991 - Detroit 18 vs Philadelphia 8 [6,847]

1/05/1991 - New England 11 vs NY Saints 10 [6,314]

1/05/1991 - Pittsburgh Bulls 19 vs Baltimore 10 [8,910]

1/11/1991 - Philadelphia 11 vs New England 10 [14,789]

1/19/1991 - Baltimore 19 vs New England 15 [7,605]

1/19/1991 - Detroit 26 vs Pittsburgh Bulls 12 [7,122]

1/19/1991 - NY Saints 19 vs Philadelphia 13 [9,081]

1/26/1991 - Baltimore 21 at New England 10 [7,055]

1/26/1991 - Philadelphia 13 vs NY Saints 8 [16,282]

1/26/1991 - Detroit 23 at Pittsburgh Bulls 18 [8,391] 2/01/1991 - Pittsburgh Bulls 16 at NY Saints 14 [8,263]

2/02/1991 - NY Saints 19 at Detroit 13 [8,639]

2/09/1991 - Baltimore 15 vs NY Saints 14 [8,109]

2/10/1991 - Detroit 14 at Philadelphia 12 [16,642]

2/15/1991 - Baltimore 14 at NY Saints 10 [7,182] 2/16/1991 - New England 11 at Pittsburgh Bulls 7 [8,530]

2/22/1991 - New England 13 vs Philadelphia 11 [7,095]

2/23/1991 - Detroit 22 vs Baltimore 14 [8,367]

2/24/1991 - NY Saints 12 vs New England 8 [6,937]

2/28/1991 - Philadelphia 11 vs Pittsburgh Bulls 9 [13,712]

3/02/1991 - Baltimore 14 vs Pittsburgh Bulls 12 [8,727]

3/02/1991 - Detroit 15 at New England 8 [8,071]

3/08/1991 - NY Saints 17 vs Detroit 15 [12,134]

3/09/1991 - Philadelphia 15 at Pittsburgh Bulls 7 [8,589]

3/17/1991 - Pittsburgh Bulls 12 at New England 11 [5,597]

3/17/1991 - Baltimore 17 at Philadelphia 14 [16,289]

3/23/1991 - Philadelphia 21 at Baltimore 16 [10,265] 3/23/1991 - Detroit 18 vs New England 12 [8,294]

3/23/1991 - NY Saints 23 at Pittsburgh Bulls 13 [6,967]

4/06/1991*\$ - Detroit 14 vs Baltimore 12 [10,814]

RESULTS KEY

[Attendance in brackets] \$-Championship Game

*-Playoffs m-mini-game

YEAR-BY-YEAR RESULTS

1992 SEASON

Date - Game & Score

12/27/1991 - Baltimore 21 vs Boston 14 [7,671] 1/04/1992 - NY Saints 21 at Buffalo 17 [9,052]

1/04/1992 - Detroit 20 vs Baltimore 13 [8,258] 1/11/1992 - Boston 12 at Philadelphia 11 [15,176]

1/17/1992 - Detroit 25 vs Pittsburgh Bulls 12 [7,248] 1/18/1992 - NY Saints 19 vs Buffalo 16 [11,297]

1/24/1992 - Pittsburgh Bulls 14 vs Philadelphia 9 [6,803]

1/25/1992 - Baltimore 12 vs NY Saints 11 [8,742]

1/25/1992 - Detroit 23 at Buffalo 17 [13,581] 1/25/1992 - Boston 15 vs Pittsburgh Bulls 13 [6,634]

1/31/1992 - Detroit 13 at NY Saints 8 [13,466]

2/02/1992 - NY Saints 9 at Philadelphia 8 [13,697] 2/08/1992 - Philadelphia 16 at Detroit 15 [8,246]

2/08/1992 - Baltimore 18 at Boston 17 [5,598]

2/08/1992 - Buffalo 23 at Pittsburgh Bulls 13 [6,844]

2/14/1992 - Philadelphia 16 vs Baltimore 12 [13,814] 2/21/1992 - NY Saints 12 vs Pittsburgh Bulls 10 [10,176]

2/28/1992 - Buffalo 20 vs Philadelphia 11 [16,325] 2/28/1992 - Boston 15 vs NY Saints 12 [6,970]

2/29/1992 - Detroit 22 at Baltimore 13 [11,063]

2/29/1992 - Pittsburgh Bulls 10 vs Boston 9 [8,497]

3/07/1992 - Buffalo 22 at Detroit 9 [9,673]

3/07/1992 - Pittsburgh Bulls 19 at Philadelphia 15 [16,753]

3/13/1992 - Buffalo 27 vs Baltimore 20 [16,325] 3/14/1992 - Philadelphia 20 at Baltimore 8 [9,776]

3/14/1992 - NY Saints 12 vs Boston 10 [11,306]

3/21/1992 - Buffalo 19 at Boston 9 [8,233]

3/21/1992 - Detroit 13 at Pittsburgh Bulls 3 [9,557]

3/27/1992* - Buffalo 22 vs Boston 16 [15,603]

3/29/1992* - Philadelphia 14 vs Baltimore 12 [10,185]

4/04/1992* - Buffalo 19 at Detroit 16 [4,136]

4/04/1992* - Philadelphia 8 at NY Saints 6 [9,678]

4/11/1992*\$ - Buffalo 11 at Philadelphia 10 [13,017]

1993 SEASON

Date - Game & Score

1/09/1993 - Baltimore 18 vs Boston 17 [8,134]

1/09/1993 - Buffalo 17 at Pittsburgh Bulls 10 [5,354]

1/15/1993 - Philadelphia 17 vs Baltimore 14 [16,274]

1/16/1993 - Buffalo 18 at Detroit 14 [6,532]

1/16/1993 - NY Saints 11 vs Pittsburgh Bulls 10 [12,301]

1/22/1993 - Philadelphia 12 at Boston 9 [8,186]

1/23/1993 - Buffalo 23 vs Baltimore 13 [16,325]

1/23/1993 - Philadelphia 22 vs Detroit 15 [16,068]

1/29/1993 - NY Saints 18 vs Baltimore 15 [10,326]

1/30/1993 - Philadelphia 23 at Baltimore 9 [11,408]

1/30/1993 - Buffalo 17 at Boston 13 [6,882]

1/30/1993 - Detroit 17 at Pittsburgh Bulls 16 [6,247]

2/06/1993 - Buffalo 16 vs Boston 14 [16,325]

2/06/1993 - Detroit 16 vs Pittsburgh Bulls 13 [6,572]

2/06/1993 - Philadelphia 13 vs NY Saints 8 [16,731]

2/13/1993 - NY Saints 12 at Pittsburgh Bulls 10 [5,176]

2/20/1993 - Buffalo 19 at Baltimore 18 [7,916]

2/20/1993 - Detroit 10 vs Boston 9 [6,132]

2/20/1993 - Philadelphia 13 at NY Saints 10 [13,796]

2/27/1993 - Buffalo 13 vs Philadelphia 12 [16,325]

2/27/1993 - Boston 13 vs Detroit 12 [9,026]

2/27/1993 - Baltimore 16 at Pittsburgh Bulls 14 [6,275]

3/06/1993 - NY Saints 11 at Detroit 10 [9,211]

3/12/1993 - Pittsburgh Bulls 16 at Baltimore 9 [8,114]

3/12/1993 - NY Saints 11 vs Boston 10 [12,120]

3/20/1993 - Buffalo 20 vs Detroit 14 [16,325]

3/21/1993 - Boston 8 vs NY Saints 7 [5,502]

3/21/1993 - Philadelphia 9 vs Pittsburgh Bulls 8 [16,182]

3/28/1993* - Boston 18 vs Detroit 5 [3,182]

3/28/1993* - NY Saints 10 vs Baltimore 9 [5,877]

4/03/1993* - Buffalo 12 vs Boston 10 [16,325]

4/03/1993* - Philadelphia 17 vs NY Saints 9 [13,380]

4/10/1993*\$ - Buffalo 13 vs Philadelphia 12 [16,325]

1994 SEASON

Date - Game & Score

1/08/1994 - Detroit 15 at Baltimore 8 [7.879]

1/21/1994 - Buffalo 17 at Detroit 16 [5,147]

1/22/1994 - Detroit 10 at Boston 9 [7,811]

1/23/1994 - Buffalo 17 vs Baltimore 12 [16,284]

1/23/1994 - Philadelphia 20 vs NY Saints 7 [13,196]

1/29/1994 - Boston 17 at Baltimore 11 [8,395]

1/29/1994 - Buffalo 18 at NY Saints 10 [10,375]

2/05/1994 - Buffalo 15 vs Philadelphia 11 [16,284]

2/05/1994 - Detroit 11 vs NY Saints 8 [6,216]

2/12/1994 - Boston 12 vs NY Saints 11 [7,649]

2/13/1994 - Philadelphia 25 vs Baltimore 9 [13,483]

2/19/1994 - Philadelphia 20 at Baltimore 10 [9,707]

2/19/1994 - Boston 14 at Buffalo 10 [16,284]

2/26/1994 - NY Saints 13 vs Philadelphia 4 [9,039]

2/27/1994 - Detroit 12 vs Boston 7 [4,457]

3/04/1994 - Boston 14 at NY Saints 7 [7,530]

3/05/1994 - Detroit 14 vs Baltimore 13 [4,112]

3/11/1994 - Philadelphia 15 vs Detroit 6 [16,349]

3/12/1994 - Baltimore 12 vs NY Saints 10 [7,085]

3/12/1994 - Buffalo 14 at Boston 10 [9,125]

3/19/1994 - Philadelphia 16 vs Buffalo 12 [17,380]

3/26/1994 - Buffalo 18 vs Detroit 10 [16,284]

3/26/1994 - Philadelphia 16 at Boston 10 [8,105]

3/26/1994 - NY Saints 15 vs Baltimore 11 [7,529]

4/09/1994* - Buffalo 16 vs Detroit 10 [15,836]

4/10/1994* - Philadelphia 17 vs NY Saints 7 [10,794]

4/16/1994*\$ - Philadelphia 26 at Buffalo 15 [16,284]

1995 SEASON

Date - Game & Score

1/07/1995 - Boston 16 at Baltimore 11 [5,634]

1/07/1995 - Buffalo 17 vs Philadelphia 13 [16,230]

1/07/1995 - Rochester 12 vs NY Saints 8 [7,379]

1/14/1995 - Boston 12 vs Buffalo 11 [5,966]

1/14/1995 - Philadelphia 11 at NY Saints 10 [10,051] 1/14/1995 - Rochester 16 vs Baltimore 13 [7,385]

1/20/1995 - Philadelphia 18 vs Rochester 17 [16,305]

1/27/1995 - Baltimore 17 at NY Saints 15 [8,287]

1/28/1995 - Baltimore 9 vs NY Saints 7 [5,434] 1/28/1995 - Boston 11 vs Rochester 9 [7,127]

1/28/1995 - Philadelphia 17 vs Buffalo 10 [16,515]

2/04/1995 - Boston 16 at Buffalo 13 [15,079]

2/11/1995 - Baltimore 14 vs Rochester 10 [5,684]

2/11/1995 - Philadelphia 15 at Boston 10 [7,800]

2/11/1995 - Buffalo 16 at NY Saints 13 [8,131]

2/17/1995 - Philadelphia 11 vs NY Saints 8 [16,623]

2/18/1995 - Boston 11 at Rochester 8 [7,388]

2/25/1995 - Philadelphia 15 at Baltimore 10 [7,260]

2/25/1995 - Rochester 13 at Buffalo 8 [16,230]

3/03/1995 - NY Saints 12 vs Boston 8 [9,296]

3/04/1995 - Buffalo 23 vs Baltimore 12 [15,767]

3/04/1995 - NY Saints 12 at Boston 9 [9,428]

3/05/1995 - Rochester 12 vs Buffalo 11 [7,383]

3/11/1995 - Philadelphia 15 vs Baltimore 12 [17,380]

3/25/1995* - Philadelphia 19 at Buffalo 16 [10,557]

3/26/1995* - Rochester 10 vs Boston 8 [7,024]

YEAR-BY-YEAR RESULTS

1996 SEASON

Date - Game & Score 12/30/1995 - Baltimore 15 vs Boston 11 [5,122] 1/06/1996 - Rochester 17 vs NY Saints 11 [7,328] 1/12/1996 - Boston 17 at Charlotte 4 [3,695] 1/12/1996 - Buffalo 15 at Philadelphia 12 [13,024] 1/13/1996 - Philadelphia 17 at Baltimore 12 [5,989] 1/13/1996 - Boston 19 vs Charlotte 9 [8,081] 1/13/1996 - NY Saints 15 vs Rochester 14 [7,437] 1/20/1996 - Buffalo 18 vs Baltimore 16 [14,122] 1/20/1996 - Rochester 15 vs Charlotte 10 [7,373] 1/27/1996 - Baltimore 16 at Charlotte 6 [3,012] 1/27/1996 - Boston 12 vs Rochester 9 [9,041] 1/27/1996 - Philadelphia 23 vs NY Saints 8 [14,122] 2/02/1996 - Philadelphia 17 vs Rochester 14 [13,014] 2/03/1996 - Buffalo 18 vs Boston 11 [14,047] 2/03/1996 - Philadelphia 15 at NY Saints 6 [9,381] 2/10/1996 - Baltimore 14 vs Charlotte 10 [5,602] 2/10/1996 - Boston 14 vs NY Saints 10 [8,016]

2/10/1996 - Buffalo 14 at Rochester 9 [7,393] 2/16/1996 - NY Saints 20 at Charlotte 9 [2,108]

2/17/1996 - NY Saints 18 vs Baltimore 11 [7,059] 2/17/1996 - Rochester 18 vs Philadelphia 15 [7,394] 2/24/1996 - Buffalo 28 vs Charlotte 6 [15,741]

2/24/1996 - Philadelphia 12 vs Boston 10 [16,818] 3/02/1996 - Buffalo 25 at Baltimore 17 [4.549] 3/02/1996 - Philadelphia 14 at Charlotte 8 [2,813]

3/02/1996 - Boston 12 at NY Saints 11 [7,518] 3/09/1996 - Buffalo 13 at Boston 12 [8,567]

3/09/1996 - Philadelphia 26 vs Charlotte 11 [16,244] 3/09/1996 - Rochester 18 vs Baltimore 17 [7,393]

3/16/1996 - Rochester 17 at Buffalo 14 [15,267] 3/22/1996 - Buffalo 16 at NY Saints 13 [8,184]

3/23/1996 - Philadelphia 14 at Buffalo 12 [15,243] 3/23/1996 - Rochester 17 at Charlotte 12 [2,174]

3/23/1996 - Boston 28 vs Baltimore 13 [8,087]

3/30/1996 - Baltimore 13 vs NY Saints 12 [3,672] 4/06/1996* - Buffalo 18 vs Rochester 10 [14,435] 4/06/1996* - Philadelphia 10 vs Boston 8 [12,092]

4/12/1996*\$ - Buffalo 15 vs Philadelphia 10 [16,230]

1997 SEASON

Date - Game & Score

1/04/1997 - Boston 17 at Baltimore 11 [5,054] 1/04/1997 - Rochester 19 at Buffalo 17 [18,595] 1/04/1997 - Philadelphia 17 at NY Saints 14 [6,585] 1/11/1997 - Philadelphia 12 at Boston 11 [6,110] 1/11/1997 - NY Saints 14 at Rochester 12 [6,714] 1/18/1997 - Buffalo 15 vs Boston 13 [16,380] 1/18/1997 - NY Saints 13 vs Rochester 12 [7,422] 1/18/1997 - Philadelphia 16 vs Baltimore 11 [12,889] 1/24/1997 - Rochester 21 vs Boston 11 [6,052] 1/25/1997 - Rochester 18 at Baltimore 16 [4,803]

1/25/1997 - Boston 16 vs Buffalo 15 [5,463] 1/25/1997 - Philadelphia 10 vs NY Saints 9 [12,464]

2/07/1997 - Buffalo 22 at Baltimore 15 [5,009]

2/08/1997 - Buffalo 16 vs NY Saints 14 [17,348] 2/08/1997 - Baltimore 11 at Boston 10 [6,545]

2/09/1997 - Rochester 17 at Philadelphia 12 [13,583]

2/14/1997 - Philadelphia 18 vs Boston 11 [12,400] 2/15/1997 - Buffalo 16 at Rochester 15 [6,751]

2/21/1997 - NY Saints 18 vs Buffalo 16 [7,113]

2/22/1997 - Baltimore 11 vs Philadelphia 10 [5,407]

3/01/1997 - NY Saints 16 at Baltimore 12 [4,818] 3/01/1997 - Boston 12 vs Rochester 11 [6,125]

3/07/1997 - NY Saints 15 vs Baltimore 13 [7,276] 3/15/1997 - Philadelphia 16 at Buffalo 8 [18,595]

3/22/1997 - Boston 11 vs NY Saints 8 [6,500]

3/22/1997 - Buffalo 14 at Philadelphia 13 [17,575]

3/22/1997 - Rochester 22 vs Baltimore 11 [6,516]

3/29/1997 - Buffalo 19 vs Baltimore 14 [16,747]

3/29/1997 - NY Saints 13 vs Boston 8 [7,942]

3/29/1997 - Philadelphia 13 at Rochester 9 [6,819]

4/05/1997* - Buffalo 19 vs NY Saints 10 [12,155]

4/05/1997* - Rochester 15 at Philadelphia 13 [9,372]

4/12/1997*\$ - Rochester 15 at Buffalo 12 [18,055]

1998 SEASON

Date - Game & Score 1/03/1998 - Baltimore 23 vs Syracuse 13 [2,953] 1/03/1998 - Philadelphia 14 at Buffalo 12 [11,402] 1/03/1998 - Rochester 15 at Ontario 14 [7,536] 1/09/1998 - Philadelphia 15 at NY Saints 8 [6,032] 1/10/1998 - Rochester 17 vs Syracuse 12 [6,836] 1/16/1998 - Rochester 11 at NY Saints 9 [5,096] 1/16/1998 - Baltimore 12 at Philadelphia 9 [12,289] 1/17/1998 - Baltimore 11 vs Ontario 10 [3,815] 1/17/1998 - Buffalo 16 vs NY Saints 12 [11,255] 1/17/1998 - Syracuse 14 vs Rochester 12 [4,671] 1/24/1998 - Ontario 13 vs NY Saints 11 [4,078]

1/24/1998 - Philadelphia 17 at Syracuse 15 [3,755]

1/30/1998 - Baltimore 20 at Syracuse 11 [4,743] 1/31/1998 - Philadelphia 15 at Baltimore 9 [5,818] 1/31/1998 - NY Saints 23 vs Syracuse 10 [7,857]

1/31/1998 - Rochester 15 vs Buffalo 6 [7,353] 2/07/1998 - Philadelphia 15 vs Buffalo 9 [15,065] 2/07/1998 - Rochester 14 vs Ontario 9 [6,265]

2/13/1998 - NY Saints 11 vs Ontario 10 [5,082] 2/13/1998 - Philadelphia 14 vs Syracuse 11 [13,213] 2/14/1998 - Baltimore 20 vs Buffalo 15 [7,268]

2/20/1998 - Buffalo 16 vs Rochester 15 [14,230] 2/21/1998 - Ontario 17 vs Buffalo 15 [5,841]

2/21/1998 - Syracuse 19 vs NY Saints 17 [3,914]

2/28/1998 - Rochester 15 at Baltimore 14 [6,719] 2/28/1998 - Buffalo 14 at NY Saints 13 [7,029] 2/28/1998 - Philadelphia 12 at Ontario 11 [3,446]

3/07/1998 - Baltimore 12 at Buffalo 10 [11,989] 3/07/1998 - Ontario 15 vs Syracuse 11 [3,416]

3/13/1998 - Ontario 17 vs Baltimore 14 [4,545] 3/14/1998 - Buffalo 14 vs Ontario 12 [11,913]

3/14/1998 - NY Saints 16 at Rochester 10 [6,927] 3/21/1998 - NY Saints 15 at Philadelphia 14 [17,077]

3/27/1998 - Ontario 22 at Syracuse 21 [4,211] 3/28/1998 - NY Saints 17 vs Baltimore 16 [9,253]

3/28/1998 - Philadelphia 13 vs Rochester 12 [14,043]

4/04/1998 - Baltimore 17 vs NY Saints 15 [5,695] 4/04/1998 - Philadelphia 20 at Rochester 19 [6,480]

4/04/1998 - Buffalo 20 at Syracuse 16 [4,084]

4/11/1998 - Buffalo 19 vs Syracuse 10 [12,745] 4/11/1998 - Ontario 15 at Philadelphia 8 [13,495]

4/11/1998 - Baltimore 16 at Rochester 13 [6,373] 4/18/1998* - Philadelphia 17 vs Buffalo 12 [9,795]

4/19/1998* - Baltimore 15 vs Rochester 14 [3,427] 4/26/1998*\$ - Philadelphia 16 vs Baltimore 12 [9,860]

4/28/1998*\$ - Philadelphia 17 at Baltimore 12 [3,137]

YEAR-BY-YEAR RESULTS

1999 SEASON

Date - Game & Score

12/26/1998 - NY Saints 12 at Rochester 11 [9,415] 1/02/1999 - Baltimore 20 vs Rochester 13 [4,129] 1/08/1999 - Buffalo 18 at Philadelphia 17 [14,348] 1/09/1999 - Baltimore 21 vs Toronto 10 [5,738] 1/09/1999 - Syracuse 19 vs Philadelphia 12 [5,213] 1/16/1999 - Baltimore 22 at Buffalo 15 [10,216] 1/22/1999 - Rochester 15 at Philadelphia 12 [15,183] 1/22/1999 - Toronto 11 vs Buffalo 10 [11,052] 1/23/1999 - Baltimore 15 at NY Saints 14 [7,437] 1/23/1999 - Rochester 20 vs Syracuse 13 [9,151] 1/29/1999 - Buffalo 17 vs Syracuse 16 [8,129] 1/29/1999 - Toronto 16 vs Rochester 9 [9,691] 1/30/1999 - Baltimore 18 vs Philadelphia 17 [10,125] 1/30/1999 - Buffalo 12 at NY Saints 11 [7,826] 2/05/1999 - Philadelphia 13 at Buffalo 11 [9,205] 2/05/1999 - Syracuse 15 vs Baltimore 14 [4,984] 2/06/1999 - Rochester 11 vs Toronto 10 [9,043] 2/12/1999 - Baltimore 18 vs NY Saints 15 [7,023] 2/19/1999 - Toronto 9 vs Philadelphia 7 [10,166] 2/26/1999 - Rochester 17 at Syracuse 15 [5,347] 2/26/1999 - Toronto 13 vs NY Saints 9 [9,012] 2/27/1999 - Buffalo 16 at Baltimore 15 [8,203] 2/27/1999 - Philadelphia 12 vs Toronto 11 [17,057] 2/28/1999 - NY Saints 13 vs Syracuse 8 [6,337] 3/06/1999 - NY Saints 13 at Buffalo 12 [8,536] 3/06/1999 - Philadelphia 15 vs Syracuse 6 [15,678] 3/13/1999 - Rochester 20 at NY Saints 15 [6,491] 3/13/1999 - Philadelphia 16 vs Baltimore 13 [16,398] 3/13/1999 - Toronto 19 at Syracuse 12 [4,237] 3/20/1999 - Rochester 17 at Buffalo 11 [11,020] 3/26/1999 - NY Saints 14 vs Philadelphia 13 [6,513] 3/26/1999 - Toronto 19 vs Syracuse 12 [13,300] 3/27/1999 - Toronto 13 at Buffalo 12 [10,723] 3/27/1999 - Baltimore 14 at Rochester 11 [9,419] 3/27/1999 - NY Saints 15 at Syracuse 14 [4,044] 4/02/1999 - Toronto 16 vs Baltimore 15 [13,230] 4/03/1999 - Baltimore 26 vs Syracuse 17 [7,132] 4/03/1999 - Philadelphia 10 vs NY Saints 9 [17,573] 4/03/1999 - Rochester 15 vs Buffalo 13 [8,136] 4/09/1999 - Toronto 10 at NY Saints 9 [5,619] 4/10/1999 - Rochester 10 vs Philadelphia 9 [9,236] 4/10/1999 - Syracuse 14 vs Buffalo 11 [3,452] 4/16/1999* - Toronto 13 vs Philadelphia 2 [12,026]

4/17/1999* - Rochester 14 at Baltimore 12 [6,325]

4/23/1999*\$ - Toronto 13 vs Rochester 10 [15,691]

2000 SEASON Date - Game & Score 1/07/2000 - Philadelphia 12 vs Albany 11 [11,201] 1/08/2000 - Toronto 17 at Buffalo 14 [7,457] 1/08/2000 - Pittsburgh CrosseFire 23 at NY Saints 12 [6,101] 1/08/2000 - Rochester 16 at Syracuse 6 [5,213] 1/14/2000 - Albany 21 vs Pittsburgh CrosseFire 19 [8,044] 1/15/2000 - NY Saints 14 vs Syracuse 13 [4,210] 1/15/2000 - Rochester 18 vs Pittsburgh CrosseFire 14 [9,436] 1/21/2000 - Toronto 9 vs NY Saints 5 [13,426] 1/22/2000 - Pittsburgh CrosseFire 16 vs Philadelphia 15 [4,521] 1/28/2000 - Toronto 11 at Pittsburgh CrosseFire 9 [3,217] 1/29/2000 - Buffalo 22 vs Syracuse 21 [7,311] 1/29/2000 - NY Saints 17 vs Albany 16 [5,803] 1/29/2000 - Philadelphia 15 vs Rochester 12 [15,550] 2/05/2000 - Buffalo 21 vs Albany 17 [6,742] 2/05/2000 - Philadelphia 15 vs NY Saints 13 [16,750] 2/05/2000 - Rochester 14 vs Toronto 9 [10,181] 2/11/2000 - Albany 13 vs Syracuse 12 [6,402] 2/11/2000 - Philadelphia 17 at NY Saints 11 [5,618] 2/11/2000 - Toronto 11 vs Rochester 10 [13,646] 2/12/2000 - Pittsburgh CrosseFire 17 vs Buffalo 14 [5,218] 2/13/2000 - NY Saints 15 at Syracuse 13 [1,846] 2/18/2000 - Buffalo 18 vs Rochester 14 [7,393] 2/25/2000 - Pittsburgh CrosseFire 20 vs NY Saints 15 [5,074] 2/26/2000 - Pittsburgh CrosseFire 14 at Philadelphia 8 [18,911] 2/26/2000 - Albany 17 at Rochester 15 [6,843] 2/26/2000 - Buffalo 18 at Toronto 12 [14,075] 3/03/2000 - Toronto 15 vs Syracuse 10 [12,012] 3/10/2000 - Rochester 17 at Pittsburgh CrosseFire 12 [5,325] 3/11/2000 - Albany 8 vs Toronto 7 [4,355] 3/11/2000 - Buffalo 19 vs NY Saints 18 [9,817] 3/17/2000 - Albany 16 vs NY Saints 6 [4,330] 3/18/2000 - Rochester 16 vs Buffalo 13 [9,269] 3/18/2000 - Philadelphia 17 at Syracuse 14 [2,421] 3/25/2000 - Buffalo 21 at NY Saints 16 [7,628] 3/25/2000 - Toronto 15 at Philadelphia 13 [16,544] 3/25/2000 - Pittsburgh CrosseFire 21 vs Syracuse 9 [6,140] 3/31/2000 - Rochester 12 at NY Saints 10 [4,659] 3/31/2000 - Albany 17 at Syracuse 6 [1,873] 3/31/2000 - Toronto 14 vs Pittsburgh CrosseFire 10 [15,050]

3/31/2000 - Toronto 14 vs Pittsburgh CrosseFire 10 [15 4/01/2000 - Buffalo 16 vs Philadelphia 11 [10,396]

4/01/2000 - Rochester 23 vs Syracuse 10 [8,102] 4/02/2000 - Philadelphia 13 at Albany 12 [5,933] 4/08/2000 - Philadelphia 22 vs Buffalo 11 [16,187] 4/08/2000 - Syracuse 10 vs Pittsburgh CrosseFire 9 [2,617]

4/08/2000 - Toronto 17 vs Albany 8 [15,078]

4/08/2000 - Toronto 17 vs Albany 8 [15,0/8 4/15/2000 - Buffalo 15 at Albany 13 [5,428]

4/15/2000 - Rochester 20 vs Philadelphia 14 [10,627] 4/15/2000 - Toronto 25 at Syracuse 11 [1,987]

4/21/2000* - Rochester 15 at Buffalo 11 [7,873] 4/22/2000* - Toronto 14 vs Philadelphia 10 [10,561] 5/06/2000*\$ - Toronto 14 vs Rochester 13 [14,211]

YEAR-BY-YEAR RESULTS

2001 SEASON

Date - Game & Score

12/21/2000 - Toronto 17 vs Ottawa 7 [13,333] 12/29/2000 - Albany 14 vs Ottawa 7 [N/R] 12/30/2000 - NY Saints 17 at Columbus 12 [8,123] 12/30/2000 - Philadelphia 17 at Rochester 16 [9,870]

12/30/2000 - Buffalo 20 at Washington Power 19 [2,778]

12/31/2000 - Washington Power 13 vs Toronto 12 [1,778] 1/05/2001 - Albany 11 vs NY Saints 10 [3,864]

1/05/2001 - Toronto 16 at Ottawa 7 [12,193] 1/06/2001 - Buffalo 23 vs Columbus 10 [7,328]

1/07/2001 - Washington Power 18 vs Rochester 16 [2,144]

1/11/2001 - Toronto 7 vs Albany 4 [12,222] 1/12/2001 - Rochester 14 at NY Saints 13 [7,642] 1/12/2001 - Philadelphia 17 vs Ottawa 8 [14,386]

1/13/2001 - Washington Power 19 at Columbus 11 [6,600]

1/14/2001 - Washington Power 18 vs Ottawa 14 [N/A] 1/19/2001 - NY Saints 9 at Ottawa 8 [7,893]

1/20/2001 - Rochester 12 at Albany 11 [N/A] 1/20/2001 - Buffalo 26 vs Philadelphia 18 [8,261] 1/21/2001 - Columbus 9 at Washington Power 7 [N/A] 1/26/2001 - Columbus 11 vs Ottawa 10 [6,138]

1/26/2001 - Washington Power 16 at Toronto 13 [16,373]

1/27/2001 - Toronto 14 at Buffalo 13 [8,452]

1/27/2001 - Philadelphia 18 vs Albany 9 [N/A] 1/27/2001 - Rochester 21 vs NY Saints 12 [N/A] 2/03/2001 - Buffalo 25 vs Ottawa 14 [8,111] 2/03/2001 - Toronto 14 at NY Saints 9 [7,638] 2/03/2001 - Philadelphia 14 vs Rochester 12 [N/A]

2/09/2001 - Albany 13 at Ottawa 10 [N/A]

2/09/2001 - Toronto 17 vs Philadelphia 11 [15,497]

2/10/2001 - Washington Power 21 at Buffalo 17 [8,184] 2/10/2001 - Philadelphia 13 at NY Saints 12 [N/A]

2/16/2001 - Albany 15 at Columbus 8 [N/A]

2/16/2001 - Buffalo 21 at Ottawa 12 [7,083] 2/17/2001 - Rochester 12 vs Toronto 7 [9,361]

2/18/2001 - Washington Power 18 at Albany 15 [N/A]

2/24/2001 - NY Saints 13 vs Albany 11 [N/A] 2/24/2001 - Philadelphia 17 vs Buffalo 12 [16,566] 2/24/2001 - Rochester 18 vs Columbus 6 [N/A]

2/25/2001 - Toronto 10 vs NY Saints 9 [17,059]

3/02/2001 - Rochester 17 at Ottawa 11 [N/A]

3/03/2001 - NY Saints 18 at Washington Power 16 [N/A] 3/09/2001 - Albany 11 vs Columbus 8 [N/A]

3/10/2001 - Buffalo 22 at Columbus 19 [6,923] 3/10/2001 - NY Saints 15 vs Columbus 9 [N/A]

3/10/2001 - Toronto 11 at Philadelphia 7 [13,485] 3/16/2001 - Toronto 8 at Columbus 5 [5,120]

3/17/2001 - Buffalo 18 vs Albany 13 [7,620]

3/17/2001 - Philadelphia 14 vs NY Saints 10 [N/A] 3/17/2001 - Rochester 13 vs Washington Power 11 [N/A]

3/18/2001 - Washington Power 17 at Ottawa 13 [N/A]

3/25/2001 - Rochester 10 at Buffalo 9 [8,333] 3/30/2001 - Buffalo 17 at Albany 14 [4,108] 3/30/2001 - Ottawa 15 at NY Saints 14 [N/A]

3/31/2001 - Philadelphia 14 vs Washington Power 13 [N/A]

3/31/2001 - Rochester 19 vs Buffalo 12 [11,016] 3/31/2001 - Toronto 11 vs Columbus 8 [19,059]

4/01/2001 - Washington Power 20 vs Philadelphia 19 [N/A]

4/05/2001 - Toronto 11 vs Rochester 4 [16,700] 4/06/2001 - Columbus 11 at Ottawa 8 [N/A] 4/07/2001 - Philadelphia 17 at Columbus 7 [N/A]

4/07/2001 - NY Saints 18 vs Buffalo 13 [4,625] 4/07/2001 - Rochester 14 vs Albany 7 [N/A]

4/14/2001 - Philadelphia 9 at Albany 4 [N/A] 4/20/2001* - Philadelphia 12 vs Rochester 11 [N/A]

4/21/2001* - Toronto 10 vs Washington Power 9 [15,831]

4/27/2001*\$ - Philadelphia 9 at Toronto 8 [19,409]

2002 SEASON

Date - Game & Score

11/16/2001 - Albany 20 vs NJ Storm 16 [4,608]

11/17/2001 - Toronto 16 vs Vancouver Ravens 11 [13,049]

11/18/2001 - Ottawa 13 vs Vancouver Ravens 10 [6,230] 11/24/2001 - Buffalo 17 vs Washington Power 15 [6,718]

11/24/2001 - Montreal 32 at Calgary 17 [9,517]

11/24/2001 - Rochester 22 vs Albany 16 [8,343] 11/29/2001 - Montreal 23 vs Calgary 16 [7,634]

11/30/2001 - NY Saints 14 at NJ Storm 9 [7,634] 12/01/2001 - Albany 20 vs Philadelphia 16 [3,114]

12/01/2001 - Montreal 18 at Buffalo 17 [6,118] 12/01/2001 - NJ Storm 13 at Columbus 12 [6,138] 12/01/2001 - Vancouver Ravens 13 vs Toronto 12 [13,772]

12/01/2001 - Washington Power 13 vs Rochester 12 [3,512]

12/02/2001 - Calgary 17 at Ottawa 11 [5,140] 12/08/2001 - Albany 13 at NJ Storm 5 [4,137] 12/08/2001 - NY Saints 20 vs Calgary 14 [5,347]

12/09/2001 - Philadelphia 18 at Vancouver Ravens 14 [8,324]

12/14/2001 - Calgary 20 vs Columbus 13 [4,328]

12/14/2001 - Vancouver Ravens 17 at Montreal 13 [6,590]

12/14/2001 - Toronto 12 vs Ottawa 6 [14,169] 12/15/2001 - Rochester 15 vs Philadelphia 10 [7,864] 12/15/2001 - Washington Power 21 vs NJ Storm 9 [4,834]

12/16/2001 - Buffalo 16 at NY Saints 13 [4,363] 12/21/2001 - Albany 20 vs NY Saints 8 [3,012] 12/21/2001 - Calgary 20 vs NJ Storm 11 [6,548] 12/21/2001 - Rochester 14 at Ottawa 10 [4,654]

12/23/2001 - Vancouver Ravens 22 vs NJ Storm 10 [9,363]

12/28/2001 - NY Saints 17 at Columbus 13 [4,235] 12/28/2001 - Calgary 14 at NJ Storm 13 [5,550] 12/29/2001 - Rochester 14 vs Calgary 13 [8,487] 1/04/2002 - Columbus 15 at Ottawa 11 [5,500] 1/05/2002 - Rochester 22 at Buffalo 11 [8,934]

1/05/2002 - Washington Power 12 vs Toronto 11 [3,512]

1/11/2002 - Columbus 13 at Montreal 12 [9,296] 1/12/2002 - Rochester 17 at Albany 14 [3,758] 1/12/2002 - Toronto 15 at Calgary 12 [9,428]

1/12/2002 - NY Saints 21 vs Philadelphia 18 [6,248] 1/13/2002 - Columbus 19 vs Washington Power 15 [3,029]

1/18/2002 - Buffalo 13 at Calgary 12 [8,271] 1/18/2002 - Philadelphia 11 vs NY Saints 10 [14,013] 1/19/2002 - Albany 18 vs Ottawa 17 [3,027]

1/19/2002 - Rochester 24 vs Columbus 9 [9,840]

1/19/2002 - Washington Power 17 at Vancouver Ravens 12 [12,167]

1/20/2002 - Philadelphia 17 at NJ Storm 15 [4,922] 1/25/2002 - Columbus 12 vs Vancouver Ravens 11 [4,206]

1/25/2002 - Montreal 20 vs Ottawa 15 [7,132]

1/25/2002 - Washington Power 17 at NY Saints 12 [4,786]

1/25/2002 - Philadelphia 8 vs Buffalo 7 [11,785] 1/26/2002 - Buffalo 17 vs Vancouver Ravens 14 [6,176]

1/26/2002 - Toronto 14 vs Rochester 9 [18,543]

1/26/2002 - Washington Power 23 vs NY Saints 15 [2,747] 1/27/2002 - Albany 12 at Calgary 7 [9,217]

1/27/2002 - Montreal 13 at Ottawa 9 [6,304] 2/01/2002 - Montreal 10 vs Buffalo 7 [8,317]

2/01/2002 - Philadelphia 21 vs Rochester 13 [10,236] 2/02/2002 - Buffalo 12 vs Columbus 8 [8,826]

2/02/2002 - Albany 13 at NY Saints 8 [4,533] 2/02/2002 - Vancouver Ravens 21 vs Ottawa 10 [9,613]

2/02/2002 - Washington Power 19 vs Calgary 15 [3,011] 2/03/2002 - Toronto 17 vs Montreal 12 [14,515]

2/08/2002 - Albany 13 vs Columbus 12 [3,027]

2/08/2002 - Vancouver Ravens 13 at NJ Storm 8 [4,135] 2/09/2002 - Albany 11 at Buffalo 9 [7,136]

2/09/2002 - Ottawa 20 at Calgary 15 [8,854]

2/09/2002 - Vancouver Ravens 13 at NY Saints 7 [4,473] 2/09/2002 - Rochester 13 vs Montreal 10 [8,349]

2/10/2002 - Toronto 17 vs Washington Power 14 [13,802]

YEAR-BY-YEAR RESULTS

	2/15/2002 - NJ Storm 15 vs Washington Power 8 [5,152] 2/15/2002 - Buffalo 12 at Columbus 10 [3,874] 2/16/2002 - Toronto 15 at Ottawa 8 [7,826] 2/16/2002 - NJ Storm 13 at Philadelphia 11 [17,488]	1/24/2003 - Toronto 17 vs Buffalo 13 [15,221] 1/25/2003 - Buffalo 23 vs Calgary 17 [5,590] 1/25/2003 - Rochester 18 at NY Saints 17 [4,872] 1/25/2003 - Philadelphia 13 vs Colorado 11 [13,848]
ı	2/16/2002 - Vancouver Ravens 15 vs NY Saints 8 [7,142]	1/31/2003 - Calgary 13 vs Vancouver Ravens 12 [11,659]
	2/16/2002 - Albany 17 at Washington Power 9 [2,107]	1/31/2003 - Colorado 19 vs NY Saints 13 [18,207]
	2/17/2002 - Rochester 21 at Montreal 16 [8,101]	2/01/2003 - Buffalo 19 at Columbus 16 [3,615]
	2/22/2002 - Buffalo 19 vs Philadelphia 14 [7,526]	2/01/2003 - Ottawa 12 vs NJ Storm 8 [2,713]
	2/23/2002 - Albany 15 vs Buffalo 14 [3,958]	2/01/2003 - Toronto 13 at Philadelphia 9 [13,585]
	2/23/2002 - Columbus 15 at Philadelphia 14 [13,726]	2/01/2003 - Rochester 12 vs Albany 9 [8,469]
	2/23/2002 - Rochester 20 vs NY Saints 9 [8,471]	2/02/2003 - Rochester 14 at Albany 13 [3,101]
	2/23/2002 - Toronto 14 vs Calgary 13 [17,138]	2/02/2003 - Calgary 14 at Vancouver Ravens 11 [8,322]
	2/23/2002 - Vancouver Ravens 16 vs Montreal 11 [9,084]	2/06/2003 - Philadelphia 16 at NJ Storm 15 [7,037]
	3/02/2002 - Toronto 8 at Buffalo 7 [7,948]	2/06/2003 - NY Saints 20 vs Colorado 12 [3,472]
	3/02/2002 - Montreal 12 at Columbus 10 [3,122]	2/07/2003 - Calgary 11 vs Columbus 7 [10,149]
	3/02/2002 - Philadelphia 19 vs Ottawa 17 [14,016]	2/07/2003 - Toronto 13 vs Ottawa 10 [16,059]
	3/07/2002 - Washington Power 18 at Ottawa 15 [5,308]	2/08/2003 - Buffalo 14 vs Toronto 8 [8,414]
	3/08/2002 - Montreal 15 vs Toronto 9 [9,339]	2/08/2003 - Colorado 16 vs NJ Storm 14 [14,735]
	3/09/2002 - Albany 20 at Columbus 15 [3,214]	2/08/2003 - Rochester 12 at Philadelphia 9 [13,707]
	3/09/2002 - NY Saints 15 vs NJ Storm 9 [6,872]	2/14/2003 - Calgary 14 at Colorado 13 [15,175]
	3/09/2002 - Rochester 12 vs Buffalo 7 [9,724]	2/14/2003 - Columbus 12 vs NJ Storm 9 [2,954]
	3/09/2002 - Washington Power 19 vs Philadelphia 12 [3,586]	2/14/2003 - Toronto 12 at Vancouver Ravens 10 [7,594]
	3/15/2002 - Albany 14 at Montreal 13 [7,346]	2/15/2003 - Buffalo 16 at Albany 11 [3,074]
	3/15/2002 - Toronto 21 vs NY Saints 7 [16,796]	2/15/2003 - Ottawa 11 vs Philadelphia 9 [4,816]
	3/16/2002 - Ottawa 12 at NJ Storm 10 [6,535]	2/15/2003 - Rochester 12 vs Columbus 5 [9,128]
	3/16/2002 - Philadelphia 12 vs Washington Power 11 [13,717]	2/16/2003 - Buffalo 16 vs NY Saints 10 [6,631]
	3/16/2002 - Rochester 16 vs Toronto 14 [10,481]	2/21/2003 - Albany 19 vs Colorado 15 [3,210]
	3/16/2002 - Vancouver Ravens 17 vs Calgary 10 [12,224]	2/22/2003 - Philadelphia 16 vs NJ Storm 14 [13,344]
	3/22/2002 - Rochester 14 at Columbus 13 [5,211]	2/22/2003 - Toronto 11 vs Rochester 10 [18,209]
	3/22/2002 - Toronto 17 vs Philadelphia 9 [17,501]	2/28/2003 - Albany 11 at NJ Storm 8 [7,115]
	3/23/2002 - Vancouver Ravens 17 at Calgary 7 [14,086]	2/28/2003 - Rochester 13 vs Ottawa 7 [8,531]
	3/23/2002 - NJ Storm 10 vs Columbus 9 [7,349]	2/28/2003 - Toronto 15 vs Calgary 6 [16,169]
	3/23/2002 - Ottawa 17 at NY Saints 16 [5,452]	2/28/2003 - Vancouver Ravens 18 vs NY Saints 16 [7,174]
	3/23/2002 - Philadelphia 12 vs Toronto 11 [14,361]	3/01/2003 - Colorado 18 vs Vancouver Ravens 12 [16,032]
	3/23/2002 - Buffalo 23 at Washington Power 22 [3,210]	3/01/2003 - Philadelphia 13 vs Columbus 12 [14,035]
	3/24/2002 - Albany 14 vs Montreal 6 [3,562]	3/02/2003 - Calgary 12 vs NY Saints 8 [11,596]
	3/24/2002 - NJ Storm 12 at Ottawa 11 [6,536]	3/06/2003 - Philadelphia 18 at NY Saints 17 [2,419]
	3/30/2002* - Washington Power 12 at Philadelphia 11 [10,041]	3/07/2003 - Buffalo 12 vs Rochester 10 [8,124]
	3/30/2002* - Rochester 11 vs Vancouver Ravens 10 [8,266] 4/05/2002* - Toronto 12 vs Washington Power 11 [14,442]	3/07/2003 - Albany 11 at Columbus 7 [3,298] 3/07/2003 - Toronto 11 vs Vancouver Ravens 7 [15,723]
	4/06/2002* - Albany 14 vs Rochester 10 [5,074]	3/08/2003 - Vancouver Ravens 13 at Ottawa 10 [6,267]
	4/13/2002*\$ - Toronto 13 at Albany 12 [9,289]	3/08/2003 - Philadelphia 15 vs NY Saints 14 [12,863]
	2002 CEACON	3/14/2003 - Rochester 13 vs Toronto 10 [9,112] 3/15/2003 - Albany 13 vs NY Saints 8 [3,286]
	2003 SEASON	3/13/2003 - Albany 13 vs 1v1 Samus o [3,280]

2003 SEASON
Date - Game & Score
12/27/2002 - Toronto 13 at Albany 9 [5,179]
12/27/2002 - Columbus 15 vs NY Saints 10 [3,022]
12/28/2002 - Calgary 14 at Ottawa 9 [3,642]
12/28/2002 - NJ Storm 13 at Rochester 11 [9,283]
1/02/2003 - Albany 10 at NY Saints 8 [4,683]
1/04/2003 - Colorado 13 vs Toronto 12 [16,125]
1/03/2003 - Columbus 14 vs Ottawa 13 [2,103]
1/03/2003 - Vancouver Ravens 14 vs Philadelphia 10 [10,277]
1/04/2003 - Buffalo 11 vs Albany 10 [5,713]
1/04/2003 - Ottawa 16 at NY Saints 12 [4,274]
1/05/2003 - Columbus 10 at NJ Storm 9 [4,232]
1/10/2003 - NJ Storm 19 vs NY Saints 9 [3,129]
1/11/2003 - Buffalo 15 vs Columbus 6 [5,633]
1/11/2003 - Ottawa 13 vs Colorado 11 [3,586]
1/11/2003 - Albany 12 at Toronto 9 [17,059]
1/12/2003 - Calgary 14 vs NJ Storm 9 [10,149]
1/12/2003 - Rochester 18 at Vancouver Ravens 11 [8,156]
1/17/2003 - Columbus 14 at Albany 13 [4,460]
1/17/2003 - Toronto 13 at Calgary 10 [11,333]
1/18/2003 - Colorado 13 vs Philadelphia 9 [16,606]
1/18/2003 - Vancouver Ravens 15 at Rochester 14 [8,421]
1/19/2003 - Buffalo 10 at NJ Storm 4 [3,011]
1/23/2003 - Toronto 15 at Ottawa 6 [2,794]

3	• 2017 MEDIA GUID
	1,12,2000 Commons 17 at Ottawa 11 [3,207]
	4/12/2003 - NY Saints 13 vs NJ Storm 11 [5,847] 4/12/2003 - Columbus 17 at Ottawa 11 [5,289]
	4/12/2003 - Albany 12 vs Vancouver Ravens 8 [4,376]
	4/11/2003 - Calgary 16 vs Buffalo 14 [13,869]
	4/06/2003 - Vancouver Ravens 19 at Columbus 7 [4,328]
	4/05/2003 - Colorado 14 at Calgary 11 [13,139]
	4/05/2003 - Buffalo 19 vs NJ Storm 12 [7,967]
	4/04/2003 - Albahy 14 vs Finadeipina 13 [2,827] 4/04/2003 - Columbus 18 at NY Saints 13 [3,124]
	3/30/2003 - Calgary 26 vs Ottawa 16 [10,603] 4/04/2003 - Albany 14 vs Philadelphia 13 [2,827]
	3/29/2003 - Rochester 18 vs Buffalo 9 [10,379]
	3/28/2003 - Vancouver Ravens 10 vs Ottawa 7 [9,233]
	3/28/2003 - Colorado 19 vs Albany 16 [18,207]
	3/23/2003 - NY Saints 10 vs Calgary 9 [5,388]
	3/23/2003 - Colorado 18 at NJ Storm 17 [6,287]
	3/23/2003 - Philadelphia 19 vs Calgary 13 [15,089] 3/23/2003 - Rochester 11 at Columbus 10 [2,659]
	3/22/2003 - Buffalo 11 at Ottawa 9 [4,512] 3/22/2003 - Philadelphia 19 vs Calgary 13 [15,689]
	3/21/2003 - Vancouver Ravens 16 vs Albany 15 [8,423]
	3/21/2003 - Toronto 12 vs Philadelphia 9 [17,539]
	3/21/2003 - Rochester 16 at Colorado 12 [16,820]
	3/21/2003 - Buffalo 12 vs Ottawa 9 [7,943]
	3/16/2003 - Vancouver Ravens 14 vs Colorado 9 [7,520]
	3/15/2003 - Ny Storin To vs Ottawa 15 [0,302] 3/15/2003 - Philadelphia 15 vs Buffalo 12 [15,097]
	3/15/2003 - Albany 13 vs NY Saints 8 [3,286] 3/15/2003 - NJ Storm 16 vs Ottawa 15 [6,302]
	3/14/2003 - Rochester 13 vs Toronto 10 [9,112] 3/15/2003 - Albany 13 vs NY Saints 8 [3,286]
	3/08/2003 - Philadelphia 15 vs NY Saints 14 [12,863]
	3/08/2003 - Vancouver Ravens 13 at Ottawa 10 [6,267]
	3/07/2003 - Toronto 11 vs Vancouver Ravens 7 [15,723]
	3/07/2003 - Albany 11 at Columbus 7 [3,298]
	3/07/2003 - Buffalo 12 vs Rochester 10 [8,124]
	3/06/2003 - Philadelphia 18 at NY Saints 17 [2,419]
	3/02/2003 - Calgary 12 vs NY Saints 8 [11,596]
	3/01/2003 - Colorado 18 vs vancouver Ravens 12 [16,032] 3/01/2003 - Philadelphia 13 vs Columbus 12 [14,035]
	2/28/2003 - Vancouver Ravens 18 vs NY Saints 16 [7,174] 3/01/2003 - Colorado 18 vs Vancouver Ravens 12 [16,032]
	2/28/2003 - Toronto 15 vs Calgary 6 [16,169]
	2/28/2003 - Rochester 13 vs Ottawa 7 [8,531]
	2/28/2003 - Albany 11 at NJ Storm 8 [7,115]
	2/22/2003 - Toronto 11 vs Rochester 10 [18,209]
	2/22/2003 - Philadelphia 16 vs NJ Storm 14 [13,344]
	2/21/2003 - Albany 19 vs Colorado 15 [3,210]
	2/16/2003 - Rochester 12 vs Columbus 3 [5,128] 2/16/2003 - Buffalo 16 vs NY Saints 10 [6,631]
	2/15/2003 - Ottawa 11 vs Philadelphia 9 [4,816] 2/15/2003 - Rochester 12 vs Columbus 5 [9,128]
	2/15/2003 - Buffalo 16 at Albany 11 [3,0/4] 2/15/2003 - Ottawa 11 vs Philadelphia 9 [4,816]
	2/14/2003 - Toronto 12 at Vancouver Ravens 10 [7,594] 2/15/2003 - Buffalo 16 at Albany 11 [3,074]
	2/14/2003 - Columbus 12 vs NJ Storm 9 [2,954]
	2/14/2003 - Calgary 14 at Colorado 13 [15,175]
	2/08/2003 - Rochester 12 at Philadelphia 9 [13,707]
	2/08/2003 - Colorado 16 vs NJ Storm 14 [14,735]
	2/08/2003 - Buffalo 14 vs Toronto 8 [8,414]
	2/07/2003 - Toronto 13 vs Ottawa 10 [16,059]
	2/07/2003 - Calgary 11 vs Columbus 7 [10,149]
	2/06/2003 - Prinadelphia 16 at N/ Storm 15 [7,057] 2/06/2003 - NY Saints 20 vs Colorado 12 [3,472]
	2/02/2003 - Calgary 14 at Vancouver Ravens 11 [8,322] 2/06/2003 - Philadelphia 16 at NJ Storm 15 [7,037]
	2/02/2003 - Rochester 14 at Albany 13 [3,101] 2/02/2003 - Calgary 14 at Vancouver Rayens 11 [8,322]
	2/01/2003 - Rochester 12 vs Albany 9 [8,469]
	2/01/2003 - Toronto 13 at Philadelphia 9 [13,585]
	2/01/2003 - Ottawa 12 vs NJ Storm 8 [2,713]
	2/01/2003 - Colorado 19 vs 1v1 Saints 15 [16,207] 2/01/2003 - Buffalo 19 at Columbus 16 [3,615]
	1/31/2003 - Calgary 13 vs Vancouver Ravens 12 [11,659] 1/31/2003 - Colorado 19 vs NY Saints 13 [18,207]
	1/31/2003 Colgary 13 ve Vancouver Dayone 12 [11 650]

1/24/2003 - Columbus 14 vs Calgary 9 [3,124]

YEAR-BY-YEAR RESULTS

4/12/2003 - Rochester 12 vs Philadelphia 10 [8,551] 4/13/2003 - Vancouver Ravens 18 at NJ Storm 9 [6,761] 4/13/2003 - Colorado 13 at Toronto 10 [17,888] 4/19/2003* - Buffalo 16 vs Calgary 9 [6,761] 4/19/2003* - Colorado 15 vs Vancouver Ravens 12 [17,129] 4/26/2003* - Rochester 16 vs Buffalo 13 [8,834] 4/26/2003* - Toronto 15 vs Colorado 11 [16,733] 5/03/2003*\$ - Toronto 8 at Rochester 6 [11,051]

2004 SEASON

Date - Game & Score

12/26/2003 - Arizona 16 vs Vancouver Ravens 12 [12,789]
12/27/2003 - Philadelphia 13 at Rochester 7 [7,984]
1/02/2004 - Colorado 17 vs San Jose 8 [17,778]
1/03/2004 - Buffalo 12 vs Rochester 11 [8,595]
1/09/2004 - Colorado 12 at Arizona 11 [5,277]
1/09/2004 - Calgary 10 at Vancouver Ravens 8 [8,154]
1/10/2004 - Arizona 19 at Anaheim 18 [6,476]
1/10/2004 - Philadelphia 16 at Buffalo 13 [7,403]
1/10/2004 - San Jose 13 vs Colorado 12 [8,137]
1/16/2004 - Toronto 18 vs Calgary 12 [16,124]
1/16/2004 - Vancouver Ravens 16 vs Buffalo 15 [6,324]
1/17/2004 - Rochester 17 at Philadelphia 11 [14,217]
1/18/2004 - Buffalo 16 at Anaheim 12 [4,102]

1/18/2004 - Colorado 13 at Vancouver Ravens 12 [6,554] 1/23/2004 - San Jose 12 vs Philadelphia 10 [6,052] 1/23/2004 - Toronto 17 vs Vancouver Ravens 12 [15,400]

1/23/2004 - Toronto 17 vs Vancouver Ravens 12 [15,400 1/25/2004 - San Jose 8 at Anaheim 7 [4,378] 1/25/2004 - Vancouver Ravens 14 at Calgary 10 [9,265]

1/25/2004 - Colorado 14 vs Arizona 13 [14,857] 1/30/2004 - Arizona 16 vs San Jose 13 [6,043] 1/30/2004 - Calgary 14 at Colorado 13 [18,305] 1/31/2004 - Calgary 15 vs Arizona 6 [8,101] 1/31/2004 - Buffalo 18 at Philadelphia 10 [13,641] 1/31/2004 - Rochester 11 vs Toronto 10 [8,786] 2/06/2004 - Buffalo 10 vs Rochester 9 [9,005]

2/07/2004 - Colorado 11 vs Vancouver Ravens 10 [18,290] 2/07/2004 - Philadelphia 10 at Toronto 8 [17,550]

2/08/2004 - Filihadeiphia 10 at 1010into 8 [17,350] 2/08/2004 - San Jose 13 at Vancouver Ravens 11 [7,454] 2/09/2004 - Calgary 14 at Anaheim 13 [4,426]

2/14/2004 - Buffalo 13 vs Anaheim 11 [8,767] 2/14/2004 - Colorado 13 at Calgary 12 [10,129] 2/14/2004 - Philadelphia 16 vs Arizona 12 [12,557] 2/14/2004 - Rochester 10 vs San Jose 9 [7,469] 2/20/2004 - San Jose 19 at Calgary 12 [9,488] 2/20/2004 - Toronto 15 at Vancouver Ravens 6 [8,824]

2/13/2004 - Buffalo 13 at Toronto 9 [15,107]

2/21/2004 - Arizona 12 vs Anaheim 9 [3,500]

2/21/2004 - Buffalo 12 at Philadelphia 8 [13,686] 2/27/2004 - Colorado 13 at Anaheim 8 [4,249]

2/27/2004 - Calgary 14 vs Vancouver Ravens 7 [10,038] 2/27/2004 - Toronto 18 vs Philadelphia 15 [15,820]

2/28/2004 - Colorado 15 vs Anaheim 10 [18,029] 2/28/2004 - Toronto 11 at Philadelphia 10 [13,606] 2/28/2004 - Rochester 13 vs Buffalo 12 [9,815]

2/28/2004 - Rocnester 13 vs Arizona 12 [9,815] 2/28/2004 - San Jose 13 vs Arizona 12 [4,567] 2/29/2004 - Calgary 14 at Arizona 4 [3,200]

3/05/2004 - Anaheim 13 vs Rochester 10 [3,821] 3/05/2004 - Toronto 13 at Buffalo 11 [9,299]

3/06/2004 - Arizona 14 vs Rochester 4 [3,916] 3/06/2004 - Colorado 13 vs Philadelphia 12 [17,385]

3/06/2004 - Colorado 13 vs Philadelphia 12 [17,385] 3/12/2004 - Toronto 13 vs Rochester 9 [17,625]

3/12/2004 - Vancouver Ravens 16 vs Anaheim 6 [6,772] 3/13/2004 - Vancouver Ravens 13 at Anaheim 12 [4,910]

3/13/2004 - Buffalo 13 vs Arizona 11 [9,230] 3/13/2004 - Toronto 12 at Philadelphia 10 [14,184] 3/13/2004 - Colorado 18 at Rochester 12 [8,527]

3/13/2004 - Calgary 17 at San Jose 14 [5,245]

3/19/2004 - Arizona 14 vs Colorado 13 [5,521] 3/20/2004 - Philadelphia 14 vs Anaheim 9 [13,153] 3/20/2004 - Rochester 13 vs Buffalo 12 [9,783]

3/20/2004 - San Jose 15 vs Vancouver Ravens 11 [4,078]

3/21/2004 - Colorado 11 at Calgary 8 [11,536] 3/26/2004 - Colorado 18 vs San Jose 6 [18,274]

3/26/2004 - Toronto 14 vs Buffalo 11 [18,809] 3/27/2004 - Toronto 15 at Buffalo 9 [10,599]

3/27/2004 - Philadelphia 12 vs Rochester 8 [14,079]

3/27/2004 - San Jose 16 vs Anaheim 13 [4,782] 3/28/2004 - Calgary 19 at Vancouver Ravens 12 [6,472]

4/02/2004 - San Jose 12 at Anaheim 9 [5,635] 4/02/2004 - Calgary 11 vs Toronto 10 [12,454]

4/03/2004 - Arizona 17 vs Vancouver Ravens 10 [5,901]

4/03/2004 - Colorado 17 vs Anaheim 10 [18,024] 4/03/2004 - Rochester 12 vs Philadelphia 8 [9,715] 4/03/2004 - San Jose 14 vs Calgary 13 [4,864]

4/04/2004 - Philadelphia 17 at Buffalo 15 [8,537]

4/04/2004 - Vancouver Ravens 13 vs Arizona 10 [6,438]

4/09/2004 - Calgary 19 vs Anaheim 11 [8,939] 4/09/2004 - Rochester 13 at Toronto 11 [18,821] 4/10/2004 - San Jose 19 vs Arizona 13 [4,931]

4/17/2004* - Buffalo 13 at Rochester 9 [7,029] 4/18/2004* - Calgary 15 at San Jose 14 [4,874]

4/24/2004* - Calgary 13 at Colorado 11 [N/R] 4/25/2004* - Buffalo 19 at Toronto 10 [14,618] 5/07/2004*\$ - Calgary 14 vs Buffalo 11 [19,289]

2005 SEASON

Date - Game & Score

1/01/2005 - Colorado 12 vs Calgary 7 [16,397] 1/01/2005 - Minnesota 12 at Rochester 11 [8,532]

1/07/2005 - Philadelphia 10 at Arizona 9 (OT) [5,903]

1/07/2005 - Toronto 15 at Buffalo 13 [11,067] 1/07/2005 - San Jose 12 at Calgary 10 [10,042]

1/08/2005 - Anaheim 13 vs Philadelphia 10 [5,732] 1/08/2005 - Arizona 16 at Colorado 15 [17,289]

1/08/2005 - Calgary 14 at San Jose 10 [7,028] 1/15/2005 - Arizona 9 at Rochester 8 (OT) [7,508] 1/15/2005 - Toronto 19 vs Minnesota 15 [17,229]

1/15/2005 - Toronto 19 vs Minnesota 15 [17,229] 1/21/2005 - San Jose 14 at Arizona 13 [6,216] 1/21/2005 - Buffalo 15 at Minnesota 10 [13,198]

1/22/2005 - Rochester 15 at Anaheim 11 [4,053] 1/22/2005 - Calgary 15 vs Arizona 14 [9,886]

1/22/2005 - Colorado 11 vs Buffalo 8 [18,137] 1/22/2005 - Minnesota 9 at San Jose 8 [5,059]

1/28/2005 - Anaheim 8 at Minnesota 7 [12,514] 1/28/2005 - Buffalo 15 at Philadelphia 10 [8,849]

1/28/2005 - Rochester 15 at Toronto 6 [16,087]

1/29/2005 - Calgary 13 at Anaheim 12 [4,159] 1/29/2005 - Buffalo 20 vs Philadelphia 16 [10,945]

1/29/2005 - Rochester 12 vs Toronto 11 (OT) [8,867] 1/29/2005 - San Jose 12 vs Colorado 10 [5,107]

2/04/2005 - Arizona 17 vs Anaheim 10 [6,313] 2/04/2005 - Calgary 18 vs Colorado 16 [10,031]

2/05/2005 - Philadelphia 14 vs San Jose 13 [10,025]

2/11/2005 - Buffalo 20 vs Anaheim 9 [8,805] 2/11/2005 - Toronto 15 at Minnesota 9 [9,109]

2/12/2005 - Rochester 16 vs Philadelphia 15 [8,061] 2/12/2005 - Toronto 16 vs Calgary 10 [17,240]

2/13/2005 - Colorado 13 vs Arizona 12 (OT) [16,238] 2/18/2005 - Arizona 17 vs Minnesota 16 (OT) [6,448]

2/18/2005 - Calgary 18 vs Anaheim 15 [9,550]

2/18/2005 - Rochester 14 at Philadelphia 13 (OT) [12,311]

2/18/2005 - Colorado 14 at San Jose 6 [5,512] 2/19/2005 - Buffalo 11 at Rochester 7 [9,961] 2/20/2005 - Philadelphia 18 at Minnesota 17 [8,106]

2/24/2005 - Colorado 14 vs San Jose 8 [16,249] 2/25/2005 - Philadelphia 14 at Buffalo 8 [8,912]

YEAR-BY-YEAR RESULTS

2/25/2005 - Toronto 15 vs Rochester 9 [16,372]	1/27/2006 - Toronto 14 vs Edmonton 8 [15,104]
3/04/2005 - Colorado 13 at Anaheim 12 [4,500]	1/28/2006 - Calgary 12 at Portland 8 [9,633]
3/04/2005 - Buffalo 14 at Toronto 12 [17,756]	1/28/2006 - Rochester 11 vs Buffalo 10 (OT) [11,121]
3/05/2005 - Philadelphia 15 vs Minnesota 8 [10,846]	1/29/2006 - Rochester 10 at Minnesota 9 [7,544]
3/11/2005 - Arizona 13 vs San Jose 12 (OT) [6,614]	2/03/2006 - Colorado 18 at Arizona 17 (OT) [6,373]
3/11/2005 - Buffalo 23 at Minnesota 16 [8,254]	2/03/2006 - Minnesota 7 at Edmonton 6 [8,745]
3/12/2005 - Rochester 13 at Philadelphia 12 [12,731]	2/05/2006 - Toronto 14 at Calgary 10 [9,911]
3/12/2005 - Arizona 12 at San Jose 10 [5,069]	2/10/2006 - Buffalo 16 vs Portland 6 [10,395]
3/13/2005 - Toronto 14 at Anaheim 6 [4,499]	2/10/2006 - Minnesota 11 vs Philadelphia 10 [7,524]
3/13/2005 - Calgary 13 at Colorado 10 [17,380]	2/10/2006 - Williamsota 11 vs 1 illiadcipina 16 [7,324] 2/10/2006 - Toronto 11 vs Rochester 10 (OT) [16,235]
3/18/2005 - Buffalo 13 vs Minnesota 11 [9,116]	2/11/2006 - Colorado 8 vs San Jose 7 [18,027]
3/18/2005 - Calgary 15 vs San Jose 11 [10,517]	2/11/2006 - Colorado 6 vs Sali Jose 7 [16,627] 2/11/2006 - Toronto 13 at Edmonton 11 [11,019]
3/18/2005 - Caigary 15 vs Sair Jose 11 [10,517] 3/18/2005 - Philadelphia 15 vs Colorado 12 [11,742]	2/11/2006 - Philadelphia 10 vs Buffalo 9 [11,207]
3/18/2005 - Toronto 18 vs Arizona 10 [18,173]	2/11/2006 - Finadelphia 10 vs Bullaio 9 [11,207] 2/11/2006 - Rochester 16 vs Arizona 14 [9,386]
3/19/2005 - Colorado 16 vs Anaheim 8 [16,270]	2/17/2006 - Edmonton 12 at Calgary 11 [12,025]
3/19/2005 - Rochester 12 vs Buffalo 11 (OT) [10,102]	2/18/2006 - Calgary 13 at Arizona 7 [6,535]
3/19/2005 - Calgary 11 at San Jose 10 [5,564]	2/18/2006 - Buffalo 14 vs Minnesota 9 [12,458]
3/25/2005 - Arizona 18 vs Calgary 16 [6,584]	2/18/2006 - Portland 15 at Philadelphia 12 [12,796]
3/25/2005 - Minnesota 12 vs Rochester 11 [7,764]	2/18/2006 - San Jose 13 at Rochester 12 [9,731]
3/25/2005 - San Jose 15 vs Anaheim 14 [5,022]	2/24/2006 - Toronto 12 vs Philadelphia 11 (OT) [16,164
3/26/2005 - Anaheim 13 vs San Jose 12 (OT) [4,834]	3/03/2006 - Colorado 15 vs Edmonton 10 [16,732]
3/26/2005 - Toronto 12 at Buffalo 8 [11,309]	3/03/2006 - Toronto 13 vs Minnesota 8 [15,830]
3/26/2005 - Rochester 20 vs Minnesota 11 [8,557]	3/04/2006 - Minnesota 11 at Buffalo 8 [10,961]
4/01/2005 - Buffalo 11 vs Rochester 9 [10,014]	3/04/2006 - Arizona 15 at Edmonton 11 [9,684]
4/01/2005 - Colorado 15 at Minnesota 9 [10,054]	3/04/2006 - Philadelphia 14 vs Toronto 12 [12,165]
4/01/2005 - Toronto 16 vs Calgary 10 [17,141]	3/04/2006 - Rochester 18 at Portland 16 [6,183]
4/02/2005 - Anaheim 10 at Colorado 6 [18,326]	3/10/2006 - Arizona 13 vs Edmonton 9 [6,705]
4/02/2005 - Toronto 17 at Philadelphia 15 [12,584]	3/10/2006 - Rochester 17 vs Philadelphia 8 [9,052]
4/03/2005 - Calgary 17 vs Arizona 10 [10,140]	3/11/2006 - Toronto 10 at Buffalo 8 [14,064]
4/08/2005 - Rochester 8 at San Jose 7 [5,120]	3/11/2006 - Calgary 15 vs Colorado 14 (OT) [12,028]
4/09/2005 - Minnesota 12 at Anaheim 11 (OT) [4,967]	3/11/2006 - Philadelphia 16 vs Rochester 12 [10,959]
4/09/2005 - Arizona 15 vs Colorado 12 [6,735]	3/11/2006 - Portland 12 vs Arizona 10 [7,803]
4/09/2005 - Buffalo 14 at Calgary 9 [10,183]	3/11/2006 - San Jose 12 vs Edmonton 11 [6,141]
4/09/2005 - Toronto 15 at Philadelphia 11 [14,480]	3/12/2006 - Portland 12 at Colorado 11 [15,247]
4/10/2005 - Toronto 14 vs Philadelphia 13 [16,989]	3/17/2006 - Calgary 16 at Edmonton 9 [11,289]
4/15/2005 - Arizona 14 at Anaheim 12 [5,891]	3/17/2006 - Minnesota 14 at Portland 12 [5,487]
4/15/2005 - Minnesota 14 vs Philadelphia 12 [13,524]	3/18/2006 - Colorado 15 at Arizona 11 [6,420]
4/15/2005 - Rochester 13 vs Colorado 12 [9,342]	3/18/2006 - Buffalo 14 at Rochester 13 (OT) [10,209]
4/16/2005 - Anaheim 11 at Arizona 10 [7,731]	3/18/2006 - San Jose 14 vs Calgary 13 (OT) [5,338]
4/16/2005 - Buffalo 13 vs San Jose 10 [12,138]	3/24/2006 - Buffalo 13 at Minnesota 11 [9,533]
4/17/2005 - Calgary 20 vs Toronto 12 [11,311]	3/25/2006 - Buffalo 18 vs Rochester 13 [13,722]
4/22/2005* - Arizona 16 vs Colorado 13 [5,549]	3/25/2006 - Colorado 13 at Edmonton 7 [9,527]
4/23/2005* - Rochester 19 at Buffalo 14 [10,014]	3/25/2006 - Arizona 13 at Philadelphia 12 [11,693]
4/29/2005* - Toronto 12 vs Rochester 10 [17,289]	3/25/2006 - Portland 11 vs San Jose 10 [7,938]
4/30/2005* - Arizona 19 at Calgary 15 [11,468]	3/25/2006 - Calgary 11 at Toronto 9 [17,942]
5/14/2005*\$ - Toronto 19 vs Arizona 13 [19,432]	3/31/2006 - Portland 15 at Edmonton 11 [9,613]
	3/31/2006 - Buffalo 11 at San Jose 9 [5,143]
2006 SEASON	4/01/2006 - Buffalo 13 at Arizona 10 [6,759]
Date - Game & Score	4/01/2006 - Calgary 12 vs San Jose 10 [12,224]
12/30/2005 - Philadelphia 13 at Colorado 11 [15,726]	4/01/2006 - Minnesota 10 vs Toronto 9 [10,084]

12/30/2005 - Philadelphia 13 at Colorado 11 [15,726]
1/06/2006 - San Jose 10 at Edmonton 9 (OT) [11,385]
1/06/2006 - Philadelphia 15 at Minnesota 11 [8,024]
1/07/2006 - Colorado 12 vs Rochester 11 [16,850]
1/07/2006 - Arizona 14 at Toronto 13 (OT) [17,527]
1/13/2006 - Arizona 12 vs Portland 7 [6,127]
1/13/2006 - Calgary 11 vs Edmonton 9 [13,335]
1/13/2006 - Colorado 9 vs San Jose 7 [15,632]
1/13/2006 - Buffalo 13 at Toronto 11 [15,104]
1/14/2006 - Minnesota 13 at Philadelphia 10 [11,874]
1/14/2006 - Rochester 14 vs Toronto 9 [10,156]
1/14/2006 - San Jose 10 vs Colorado 7 [6,277]
1/20/2006 - Minnesota 12 at Calgary 8 [10,637]
1/21/2006 - Buffalo 13 vs Toronto 10 [13,072]
1/21/2006 - Calgary 12 at Edmonton 9 [11,676]
1/21/2006 - Rochester 12 at Minnesota 6 [7,124]
1/21/2006 - Portland 12 vs Colorado 11 [9,916]
1/21/2006 - Philadelphia 10 at San Jose 7 [5,217]
1/27/2006 - Arizona 11 vs Calgary 10 (OT) [6,326]
1/27/2006 - Portland 15 at San Jose 8 [5,457]

vs Philadelphia 11 (OT) [16,164] vs Edmonton 10 [16,732] vs Minnesota 8 [15,830] 11 at Buffalo 8 [10,961] at Edmonton 11 [9,684] a 14 vs Toronto 12 [12,165] 8 at Portland 16 [6,183] vs Edmonton 9 [6,705] 7 vs Philadelphia 8 [9,052] at Buffalo 8 [14,064] vs Colorado 14 (OT) [12,028] a 16 vs Rochester 12 [10,959] vs Arizona 10 [7,803] vs Edmonton 11 [6,141] at Colorado 11 [15,247] at Edmonton 9 [11,289] 14 at Portland 12 [5,487] at Arizona 11 [6,420] Rochester 13 (OT) [10,209] vs Calgary 13 (OT) [5,338] t Minnesota 11 [9,533] s Rochester 13 [13,722] at Edmonton 7 [9,527] at Philadelphia 12 [11,693] vs San Jose 10 [7,938] at Toronto 9 [17,942] at Edmonton 11 [9,613] t San Jose 9 [5,143] t Arizona 10 [6,759] vs San Jose 10 [12,224] 4/01/2006 - Minnesota 10 vs Toronto 9 [10,084] 4/01/2006 - Philadelphia 8 vs Rochester 7 [12,001] 4/02/2006 - Colorado 16 vs Arizona 11 [16,435] 4/02/2006 - Portland 14 vs Edmonton 10 [5,687] 4/07/2006 - Portland 9 at San Jose 6 [5,107] 4/08/2006 - Buffalo 14 vs Colorado 12 [11,895] 4/08/2006 - Calgary 14 vs Arizona 12 [12,173] 4/08/2006 - Rochester 10 vs Minnesota 9 [10,352] 4/08/2006 - Toronto 15 vs Philadelphia 14 (OT) [18,400] 4/09/2006 - Minnesota 9 vs San Jose 8 (OT) [7,044] 4/14/2006 - Arizona 16 vs San Jose 13 [6,575] 4/14/2006 - Buffalo 8 vs Philadelphia 7 [10,379] 4/14/2006 - Colorado 11 vs Calgary 8 [17,698] 4/14/2006 - Portland 11 vs Edmonton 7 [11,408] 4/15/2006 - Colorado 17 at Calgary 7 [11,884] 4/15/2006 - Portland 13 at Minnesota 8 [10,104] 4/15/2006 - Philadelphia 14 vs Buffalo 11 [12,796] 4/15/2006 - Rochester 10 vs Toronto 7 [9,899] 4/15/2006 - Arizona 12 at San Jose 7 [6,188] 4/22/2006* - Colorado 18 vs Calgary 17 (OT) [13,426]

YEAR-BY-YEAR RESULTS

4/22/2006* - Arizona 14 at Portland 11 [10,843]
4/22/2006* - Rochester 16 vs Toronto 8 [7,295]
4/23/2006* - Buffalo 11 vs Minnesota 10 [8,110]
4/29/2006* - Buffalo 15 vs Rochester 10 [10,897]
4/29/2006* - Colorado 13 vs Arizona 12 [12,537]
5/13/2006*\$ - Colorado 16 at Buffalo 9 [16,104]

2007 SEASON Date - Game & Score 12/30/2006 - Colorado 20 vs Rochester 15 [15,670] 12/30/2006 - Portland 11 vs Buffalo 10 (OT) [8,437] 1/05/2007 - Colorado 10 at Arizona 6 [7,179] 1/05/2007 - Rochester 14 at San Jose 11 [4,417] 1/06/2007 - Chicago 15 vs NY Titans 12 [8,456] 1/06/2007 - Edmonton 13 vs Philadelphia 12 [9,417] 1/12/2007 - Buffalo 16 vs NY Titans 14 [18,690] 1/12/2007 - San Jose 17 at Calgary 16 (OT) [12,370] 1/13/2007 - Colorado 11 vs Buffalo 10 (OT) [16,523] 1/13/2007 - Calgary 13 at Edmonton 12 [10,702] 1/13/2007 - Chicago 11 at Minnesota 10 [10,544] 1/13/2007 - Portland 14 at Philadelphia 12 [8,268] 1/13/2007 - Rochester 10 vs Toronto 6 [10,321] 1/13/2007 - Arizona 14 at San Jose 11 [3,678] 1/19/2007 - Arizona 11 vs Portland 4 [5,729] 1/19/2007 - Colorado 16 at Edmonton 9 [11,065] 1/19/2007 - Minnesota 11 vs Rochester 10 [8,174] 1/20/2007 - Buffalo 22 vs Minnesota 13 [12,883] 1/20/2007 - Calgary 17 vs Colorado 13 [11,582] 1/20/2007 - NY Titans 11 vs Chicago 9 [13,127] 1/20/2007 - Philadelphia 9 vs San Jose 8 [9,737] 1/20/2007 - Arizona 12 at Portland 9 [9,238] 1/20/2007 - Rochester 19 at Toronto 15 [16,882] 1/25/2007 - Colorado 15 vs Portland 11 [14,388] 1/26/2007 - Philadelphia 16 at NY Titans 11 [5,338] 1/26/2007 - Chicago 11 at San Jose 10 [7,941] 1/27/2007 - Calgary 15 vs Minnesota 14 [11,462] 1/27/2007 - Philadelphia 10 vs Toronto 9 [11,292] 1/27/2007 - Rochester 22 vs NY Titans 18 [9,611] 2/02/2007 - Arizona 16 vs NY Titans 15 [5,559] 2/02/2007 - Toronto 14 at Buffalo 10 [13,659] 2/02/2007 - Minnesota 11 at Portland 8 [6,281] 2/03/2007 - Colorado 16 vs Edmonton 7 [17,804] 2/03/2007 - Rochester 13 vs Chicago 8 [8,618] 2/03/2007 - Calgary 15 at San Jose 11 [6,258] 2/03/2007 - Toronto 13 vs Buffalo 8 [15,471] 2/10/2007 - Philadelphia 10 at Calgary 7 [14,175] 2/10/2007 - Edmonton 11 vs Arizona 9 [10,435] 2/11/2007 - Buffalo 12 at Chicago 11 [5,010] 2/15/2007 - Colorado 10 at Portland 8 [7,192] 2/17/2007 - Minnesota 15 at NY Titans 14 [7,026] 2/17/2007 - Buffalo 12 at Philadelphia 8 [12,688] 2/17/2007 - Rochester 18 vs Portland 12 [9,774] 2/18/2007 - Arizona 12 vs Edmonton 11 (OT) $[7,\!063]$ 2/18/2007 - Colorado 15 vs Calgary 12 [17,911] 2/18/2007 - Minnesota 17 vs NY Titans 14 [9,056] 2/18/2007 - Toronto 11 vs Chicago 10 [15,200] 2/23/2007 - Toronto 12 at Calgary 9 [13,672] 2/23/2007 - Edmonton 9 vs Portland 8 (OT) [9,177] 2/24/2007 - Buffalo 13 vs Philadelphia 12 [14,882] 2/24/2007 - Minnesota 19 at Chicago 11 [6,101] 2/24/2007 - Colorado 13 vs Portland 7 [18,024] 2/24/2007 - San Jose 12 at NY Titans 11 [7.147] 2/24/2007 - Rochester 19 vs Arizona 16 [9,352]

3/16/2007 - Arizona 14 vs Calgary 10 [5,503] 3/16/2007 - Edmonton 12 vs Toronto 9 [11,547] 3/17/2007 - Rochester 15 at Chicago 12 [8,017] 3/17/2007 - Buffalo 11 at NY Titans 8 [7,012] 3/17/2007 - San Jose 17 vs Portland 8 [4,435] 3/17/2007 - Colorado 13 at Toronto 12 (OT) [15,614] 3/18/2007 - Minnesota 11 vs Philadelphia 9 [7,524] 3/23/2007 - Toronto 13 at Minnesota 6 [8,184] 3/24/2007 - Buffalo 19 vs Colorado 15 [15,156] 3/24/2007 - Calgary 14 vs Arizona 12 [12,768] 3/24/2007 - Rochester 21 at NY Titans 15 [7,746] 3/24/2007 - Philadelphia 12 vs Chicago 11 [12,132] 3/24/2007 - San Jose 9 at Portland 7 [6,322] 3/25/2007 - Chicago 12 vs NY Titans 8 [3,854] 3/25/2007 - San Jose 14 vs Edmonton 7 [3,552] 3/30/2007 - Arizona 14 at Colorado 8 [18,027] 3/30/2007 - Portland 13 vs Calgary 12 [5,963] 3/30/2007 - Toronto 15 vs Philadelphia 6 [16,813] 3/31/2007 - Arizona 10 vs San Jose 9 [4,565] 3/31/2007 - Buffalo 15 vs Chicago 10 [16,228] 3/31/2007 - Calgary 21 vs Portland 11 [11,915] 3/31/2007 - Colorado 11 at Minnesota 9 [10,114] 3/31/2007 - NY Titans 11 vs Edmonton 10 [6,432] 3/31/2007 - Rochester 12 vs Philadelphia 10 [11,200] 4/01/2007 - Edmonton 8 at Chicago 6 [4,665] 4/06/2007 - Edmonton 13 at Calgary 12 [13,715] 4/06/2007 - San Jose 9 at Portland 8 [6,748] 4/06/2007 - Minnesota 13 at Toronto 11 [15,469] 4/07/2007 - Buffalo 15 vs Arizona 5 [13,492] 4/07/2007 - Chicago 15 vs Toronto 13 [5,007] 4/07/2007 - Philadelphia 20 vs NY Titans 8 [13,201] 4/07/2007 - Rochester 19 vs Minnesota 9 [9,536] 4/07/2007 - San Jose 9 vs Edmonton 8 [3,845] 4/12/2007 - Colorado 13 vs San Jose 12 [16,012] 4/13/2007 - Calgary 12 at Arizona 11 [6,556] 4/13/2007 - Rochester 14 at Buffalo 10 [15,334] 4/13/2007 - Minnesota 11 at Philadelphia 8 [11,738] 4/13/2007 - Portland 14 vs Edmonton 10 [10,037] 4/13/2007 - San Jose 11 vs Colorado 10 [3,288] 4/14/2007 - Chicago 17 vs Philadelphia 11 [7,092] 4/14/2007 - Calgary 17 at Edmonton 11 [14,790] 4/14/2007 - Minnesota 16 vs Arizona 15 [14,144] 4/14/2007 - Rochester 14 vs Buffalo 8 [11,200] 4/14/2007 - NY Titans 12 at Toronto 11 [16,054] 4/20/2007* - Rochester 10 vs Toronto 6 [7,003] 4/21/2007* - Arizona 13 at Calgary 9 [10,057] 4/21/2007* - San Jose 15 at Colorado 14 (OT) [16,309] 4/22/2007* - Buffalo 14 vs Minnesota 8 [9,003] 4/27/2007* - Rochester 14 vs Buffalo 13 (OT) [8,558] 4/28/2007* - Arizona 9 vs San Jose 7 [6,924] 5/12/2007*\$ - Rochester 13 at Arizona 11 [9,796]

2008 SEASON

Date - Game & Score

2/24/2007 - Calgary 17 at Toronto 13 [15,312]

3/02/2007 - San Jose 11 at Edmonton 9 [9,388]

3/03/2007 - NY Titans 13 vs Toronto 10 [7,434]

3/04/2007 - Buffalo 16 at Minnesota 15 [7,504]

3/03/2007 - Rochester 14 at Philadelphia 13 [11,491]

3/02/2007 - Arizona 11 vs Chicago 7 [6,244]

YEAR-BY-YEAR RESULTS

1/26/2008 - Calgary 13 vs Portland 6 [10,413]	
1/26/2008 - Chicago 17 vs Edmonton 11 [5,107]	
1/26/2008 - Colorado 11 vs San Jose 6 [18,007]	
1/26/2008 - Philadelphia 15 vs Buffalo 14 (OT) [10,542]	
1/26/2008 - Minnesota 18 at Rochester 17 (OT) [9,686]	
1/26/2008 - Toronto 14 vs NY Titans 10 [14,142]	
1/31/2008 - San Jose 12 at NY Titans 7 [7,332]	
2/02/2008 - Portland 11 at Edmonton 10 [7,072]	
2/02/2008 - Minnesota 14 at San Jose 12 [3,895]	
2/07/2008 - Colorado 15 vs Portland 12 [15,910]	
2/08/2008 - Buffalo 17 at Calgary 9 [10,922]	
2/08/2008 - Minnesota 16 vs NY Titans 9 [10,204]	
2/09/2008 - Rochester 11 vs Toronto 4 [9,925]	
2/09/2008 - San Jose 17 vs Chicago 11 [2,514]	
2/10/2008 - Minnesota 14 vs Portland 13 (OT) [11,244]	
2/10/2008 - NY Titans 10 vs Buffalo 9 (OT) [6,742]	
2/15/2008 - Philadelphia 15 at Colorado 13 [17,109]	
2/15/2008 - Toronto 11 vs Buffalo 8 [14,611]	
2/16/2008 - Buffalo 16 vs Minnesota 14 [14,446]	
2/16/2008 - NY Titans 14 at Chicago 9 [4,427]	
2/16/2008 - Rochester 15 vs Calgary 12 [8,871] 2/17/2008 - Portland 14 vs Edmonton 8 [6,793]	
2/22/2008 - Politand 14 vs Edinonton 8 [6,795] 2/22/2008 - Philadelphia 17 vs Minnesota 8 [10,342]	
2/22/2008 - Portland 13 vs Calgary 9 [7,349]	
2/23/2008 - San Jose 11 at Edmonton 8 [9,032]	
2/23/2008 - NY Titans 14 at Rochester 11 [10,118]	
2/24/2008 - Calgary 12 vs Colorado 9 [10,203]	
2/24/2008 - Buffalo 13 at Chicago 8 [3,250]	
2/29/2008 - Philadelphia 16 vs NY Titans 12 [11,419]	
3/01/2008 - Buffalo 21 vs Philadelphia 12 [13,720]	
3/01/2008 - Rochester 18 at Chicago 8 [5,335]	
3/01/2008 - Edmonton 9 at Portland 7 [7,744]	
3/01/2008 - Toronto 9 vs Calgary 7 [14,542]	
3/08/2008 - Buffalo 11 vs Minnesota 7 [12,313]	
3/08/2008 - Calgary 15 vs Portland 12 [18,737]	
3/08/2008 - San Jose 12 at Colorado 8 [18,201]	
3/14/2008 - Colorado 11 at Calgary 6 [11,134]	
3/14/2008 - Minnesota 13 vs Chicago 9 [13,004] 3/14/2008 - Philadelphia 16 vs San Jose 13 [11,737]	
3/14/2008 - Filliadelphia 16 vs Sail Jose 15 [11,757] 3/14/2008 - NY Titans 14 at Toronto 10 [14,233]	
3/15/2008 - Edmonton 10 vs Rochester 9 (OT) [6,711]	
3/20/2008 - Portland 16 vs Colorado 15 [6,182]	
3/21/2008 - Toronto 14 vs Edmonton 9 [14,312]	
3/22/2008 - Toronto 13 at Buffalo 9 [15,230]	
3/22/2008 - NY Titans 20 vs Philadelphia 13 [5,239]	
3/22/2008 - Chicago 12 at Rochester 11 [10,221]	
3/22/2008 - San Jose 13 vs Calgary 12 [3,303]	
3/29/2008 - Chicago 15 vs Minnesota 10 [4,036]	
3/29/2008 - Edmonton 12 vs San Jose 5 [7,250]	
3/29/2008 - Rochester 20 vs Philadelphia 12 [8,940]	
4/03/2008 - Colorado 11 vs Rochester 8 [16,860]	
4/05/2008 - Buffalo 12 vs Colorado 11 [16,905]	
4/05/2008 - Chicago 15 vs Philadelphia 14 (OT) [5,427] 4/05/2008 - Edmonton 11 vs Calgary 9 [9,433]	
4/05/2008 - Edinoriton 11 vs Calgary 9 [9,433] 4/05/2008 - Minnesota 12 vs NY Titans 9 [10,854]	
4/05/2008 - San Jose 12 at Portland 9 [10,359]	
4/05/2008 - Rochester 9 at Toronto 6 [15,422]	
4/06/2008 - Philadelphia 11 vs Toronto 9 [10,244]	
4/06/2008 - Portland 12 at San Jose 10 [3,418]	
4/11/2008 - Philadelphia 13 at Portland 10 [9,195]	
4/12/2008 - Calgary 18 vs Edmonton 7 [12,451]	
4/12/2008 - Minnesota 15 vs Philadelphia 14 (OT) [12,8	30]
4/12/2008 - NY Titans 14 vs Colorado 10 [6,337]	
4/12/2008 - Rochester 11 vs Buffalo 6 [10,517]	
4/12/2009 Chicago 12 at Toronto 12 (OT) [15 229]	
4/12/2008 - Chicago 13 at Toronto 12 (OT) [15,238]	
4/13/2008 - San Jose 14 vs Edmonton 6 [1,437]	
4/13/2008 - San Jose 14 vs Edmonton 6 [1,437] 4/18/2008 - Colorado 15 vs Edmonton 4 [18,301]	
4/13/2008 - San Jose 14 vs Edmonton 6 [1,437]	

4/19/2008 - Buffalo 13 vs Chicago 9 [13,633] 4/19/2008 - Calgary 12 vs Toronto 11 (OT) [11,808] 4/19/2008 - Colorado 13 at Edmonton 8 [8,142] 4/19/2008 - Rochester 11 at Minnesota 8 [11,568] 4/19/2008 - NY Titans 11 at Philadelphia 8 [17,340] 4/25/2008 - Chicago 12 at Minnesota 10 [11,439] 4/26/2008 - Buffalo 14 vs Portland 10 [18,325] 4/26/2008 - Minnesota 12 at Chicago 11 [6,014] 4/26/2008 - Calgary 12 at Edmonton 8 [10,817] 4/26/2008 - NY Titans 12 vs Rochester 11 [8,026] 4/26/2008 - San Jose 11 vs Colorado 6 [2,916] 4/27/2008 - Philadelphia 15 at Toronto 14 [15,332] 5/02/2008* - Buffalo 14 vs Philadelphia 12 [9,344] 5/03/2008* - Calgary 15 at Colorado 13 [15,554] 5/03/2008* - NY Titans 11 at Minnesota 8 [11,088] 5/04/2008* - Portland 18 at San Jose 16 [2,697] 5/10/2008* - Buffalo 19 vs NY Titans 12 [11,012] 5/10/2008* - Portland 16 at Calgary 12 [9,327] 5/17/2008*\$ - Buffalo 14 vs Portland 13 [18,690]

2009 SEASON

Date -	Cama	Q,	Score
Date -	Game	N	Score

Date - Game & Score	
1/03/2009 - Buffalo 15 vs Philadelphia 11 [18,690]	
1/03/2009 - Toronto 15 at NY Titans 14 [5,733]	
1/03/2009 - Minnesota 11 at Portland 7 [7,121]	
1/09/2009 - Colorado 12 at Portland 10 [6,859]	
1/09/2009 - Calgary 12 at San Jose 10 [4,538]	
1/10/2009 - Calgary 10 vs Edmonton 9 (OT) [11,197]	
1/10/2009 - Portland 14 at Colorado 5 [16,987]	
1/10/2009 - Minnesota 10 vs San Jose 7 [13,094]	
1/10/2009 - NY Titans 19 vs Boston 14 [3,208]	
1/10/2009 - Philadelphia 16 at Rochester 13 [7,422]	
1/10/2009 - Buffalo 8 at Toronto 6 [15,923]	
1/16/2009 - Buffalo 23 vs Rochester 6 [15,494]	
1/16/2009 - Edmonton 11 vs Portland 10 [8,017]	
1/17/2009 - NY Titans 13 at Boston 9 [9,313]	
1/17/2009 - Calgary 16 at Toronto 9 [12,865]	
1/18/2009 - San Jose 16 vs Rochester 6 [3,463]	
1/23/2009 - Boston 13 at Philadelphia 11 [9,462]	
1/23/2009 - Portland 15 vs Edmonton 10 [6,894]	
1/24/2009 - Boston 11 vs Philadelphia 7 [4,423]	
1/24/2009 - Calgary 16 vs San Jose 13 [9,828]	
1/24/2009 - Edmonton 11 at Colorado 9 [16,734]	
1/24/2009 - Buffalo 10 at Minnesota 9 [11,458]	
1/24/2009 - NY Titans 8 at Rochester 7 [6,739]	
1/29/2009 - Buffalo 13 at Edmonton 8 [6,298]	
1/31/2009 - Portland 9 at Boston 8 (OT) [5,029]	
1/31/2009 - Colorado 12 vs NY Titans 8 [15,023]	
1/31/2009 - Rochester 13 vs Toronto 11 [7,088]	
1/31/2009 - San Jose 16 vs Edmonton 6 [3,256]	
2/06/2009 - Calgary 13 vs Minnesota 8 [10,090]	
2/06/2009 - Philadelphia 13 vs Buffalo 11 [10,506]	
2/07/2009 - Boston 9 vs NY Titans 8 [5,713]	
2/07/2009 - Colorado 13 at Minnesota 8 [11,174]	
2/07/2009 - Portland 16 vs San Jose 13 [6,943]	
2/07/2009 - Toronto 16 vs Edmonton 9 [13,468]	
2/08/2009 - NY Titans 15 vs Philadelphia 12 [4,231]	
2/13/2009 - Boston 8 at Philadelphia 4 [9,006]	
2/14/2009 - Buffalo 25 vs Toronto 10 [18,690]	
2/14/2009 - Colorado 13 vs Calgary 12 [17,712]	
2/15/2009 - NY Titans 15 vs Rochester 9 [5,187]	
2/20/2009 - Boston 16 at Minnesota 12 [12,106]	
2/20/2009 - Buffalo 17 at Toronto 16 (OT) [12,844]	
2/21/2009 - Philadelphia 13 vs Minnesota 12 [10,559]	
2/21/2009 - Rochester 15 vs NY Titans 7 [7,142]	
2/21/2009 - San Jose 14 vs Colorado 9 [5,576]	
2/22/2009 - Boston 11 at Calgary 10 [10,045]	
2/22/2009 - Edmonton 10 vs Colorado 9 [7,249]	
2/27/2009 - Philadelphia 14 at Edmonton 9 [14,710]	

YEAR-BY-YEAR RESULTS

2/27/2009 - Minnesota 13 at Toronto 10 [13,324]
2/28/2009 - Boston 16 vs San Jose 10 [6,833]
2/28/2009 - Minnesota 16 at Buffalo 15 [18,690]
2/28/2009 - Calgary 12 at NY Titans 10 [5,487]
2/28/2009 - Portland 12 vs Philadelphia 10 [8,560]
2/28/2009 - Rochester 18 vs Toronto 10 [6,739]
3/01/2009 - NY Titans 15 vs San Jose 14 [3,287]
3/13/2009 - Calgary 22 at Edmonton 10 [8,136]
3/14/2009 - Toronto 9 at Boston 8 (OT) [6,485]
3/14/2009 - Minnesota 13 at Philadelphia 12 [10,160]
3/14/2009 - Rochester 15 vs Buffalo 14 (OT) [9,134]
3/14/2009 - Colorado 14 at San Jose 11 [3,535]
3/21/2009 - Buffalo 14 vs Portland 4 [17,822]
3/21/2009 - Calgary 13 vs Colorado 10 [10,958]
3/21/2009 - San Jose 11 vs Edmonton 10 [4,034]
3/21/2009 - Toronto 16 vs Rochester 10 [14,812]
3/22/2009 - Colorado 13 vs Minnesota 11 [15,594]
3/27/2009 - Toronto 12 at Calgary 10 [10,586] 3/28/2009 - NY Titans 11 at Buffalo 9 [18,550]
3/28/2009 - Edmonton 16 vs Toronto 12 [7,356]
3/28/2009 - Calgary 13 at Minnesota 10 [12,364]
3/28/2009 - Philadelphia 17 vs Colorado 13 [11,876]
3/28/2009 - Rochester 11 vs Boston 10 [7,329]
3/28/2009 - Portland 14 at San Jose 12 [3,018]
3/29/2009 - San Jose 13 at Portland 8 [6,473]
4/03/2009 - Rochester 12 at Colorado 8 [16,834]
4/03/2009 - Edmonton 11 vs Portland 10 [6,517]
4/03/2009 - San Jose 18 vs Minnesota 8 [5,618]
4/03/2009 - Boston 14 at Toronto 13 [12,884]
4/04/2009 - Buffalo 15 at Boston 11 [7,073]
4/04/2009 - Calgary 12 vs Rochester 9 [10,098]
4/04/2009 - Minnesota 9 vs Edmonton 7 [12,476]
4/04/2009 - Philadelphia 11 at NY Titans 7 [4,187]
4/04/2009 - Portland 13 vs Colorado 12 (OT) [7,859]
4/05/2009 - NY Titans 16 at Philadelphia 13 [10,806]
4/10/2009 - Buffalo 13 vs Rochester 9 [17,118]
4/10/2009 - Portland 11 at Calgary 9 [10,387]
4/11/2009 - Boston 10 vs Rochester 5 [8,097]
4/11/2009 - San Jose 11 at Colorado 10 (OT) [16,189]
4/11/2009 - Calgary 14 at Edmonton 13 [8,500]
4/11/2009 - Portland 19 at Minnesota 14 [12,574]
4/11/2009 - NY Titans 12 vs Buffalo 9 [6,222]
4/11/2009 - Philadelphia 16 vs Toronto 14 [11,924]
4/17/2009 - Colorado 10 vs Edmonton 9 [16,727]
4/17/2009 - Calgary 12 at Portland 9 [7,855]
4/18/2009 - Boston 13 at Buffalo 12 (OT) [18,527]
4/18/2009 - NY Titans 12 at Minnesota 10 [13,219]
4/18/2009 - Rochester 11 vs Philadelphia 8 [8,539]
4/18/2009 - Toronto 15 vs San Jose 11 [15,252]
5/01/2009* - NY Titans 11 vs Rochester 10 (OT) [4,878]
5/01/2009 - N1 Thans 11 vs Rochester 10 (O1) [4,878] 5/01/2009* - San Jose 20 at Portland 16 [6,053]
5/02/2009* - Suffalo 11 vs Boston 8 [13,343]
5/03/2009* - Calgary 15 vs Colorado 8 [9,760]
5/09/2009* - Calgary 15 vs Colorado 8 [9,760] 5/09/2009* - Calgary 17 vs San Jose 5 [9,639]
5/09/2009* - Calgary 17 vs San Jose 5 [9,639] 5/09/2009* - NY Titans 9 vs Buffalo 3 [5,644]
5/15/2009*\$ - Calgary 12 vs NY Titans 10 [13,042]

2010 SEASON Date - Game & Score 1/08/2010 - Orlando 13 vs Philadelphia 8 [8,145] 1/09/2010 - Toronto 17 at Boston 7 [8,215] 1/09/2010 - Rochester 10 vs Buffalo 5 [8,192] 1/09/2010 - Washington Stealth 17 vs Colorado 8 [4,737] 1/10/2010 - Calgary 12 vs Minnesota 7 [8,112] 1/15/2010 - Minnesota 12 vs Calgary 10 [11,758] 1/15/2010 - Toronto 8 vs Boston 7 (OT) [11,502] 1/15/2010 - Washington Stealth 15 vs Edmonton 7 [2,818] 1/16/2010 - Rochester 13 at Buffalo 11 [17,207] 1/16/2010 - Edmonton 14 at Colorado 13 [15,178] 1/16/2010 - Philadelphia 12 vs Boston 8 [9,330] 1/22/2010 - Colorado 15 at Minnesota 14 (OT) [8,648] 1/22/2010 - Washington Stealth 13 vs Buffalo 11 [2,879] 1/23/2010 - Boston 13 vs Orlando 9 [7,812] 1/23/2010 - Washington Stealth 16 at Calgary 15 [10,104] 1/23/2010 - Edmonton 11 vs Buffalo 7 [7,102] 1/23/2010 - Colorado 12 at Philadelphia 11 (OT) [8,201] 1/23/2010 - Toronto 17 vs Rochester 3 [10,104] 1/29/2010 - Orlando 13 vs Rochester 8 [7,367] 1/30/2010 - Boston 11 vs Philadelphia 9 [7,289] 1/30/2010 - Buffalo 11 vs Minnesota 7 [15,636] 1/30/2010 - Washington Stealth 12 at Colorado 11 [15,242] 1/30/2010 - Edmonton 14 vs Calgary 11 [7,815] 1/30/2010 - Rochester 16 vs Toronto 8 [6,676] 2/05/2010 - Calgary 13 vs Edmonton 8 [10,724] 2/05/2010 - Orlando 12 at Colorado 5 [13,953] 2/05/2010 - Toronto 19 vs Philadelphia 11 [10,256] 2/05/2010 - Washington Stealth 12 vs Minnesota 9 [3,526] 2/06/2010 - Boston 14 vs Rochester 8 [7,546] 2/06/2010 - Toronto 14 at Buffalo 10 [14,467] 2/12/2010 - Toronto 16 vs Edmonton 7 [10,052] 2/13/2010 - Minnesota 16 vs Washington Stealth 12 [8,952] 2/13/2010 - Buffalo 13 at Philadelphia 11 [7,723] 2/13/2010 - Rochester 11 vs Boston 9 [6,066] 2/14/2010 - Calgary 10 vs Toronto 8 [10,193] 2/19/2010 - Calgary 13 at Washington Stealth 9 [3,450] 2/20/2010 - Minnesota 15 vs Colorado 5 [9,223] 2/20/2010 - Boston 12 at Orlando 11 (2OT) [8,442] 2/20/2010 - Rochester 12 at Philadelphia 6 [10,019] 2/21/2010 - Edmonton 14 vs Toronto 13 [7,387] 2/27/2010 - Boston 11 vs Washington Stealth 9 [8,354] 2/27/2010 - Philadelphia 15 at Buffalo 11 [15,336] 2/27/2010 - Minnesota 13 at Colorado 12 [15,427] 2/27/2010 - Edmonton 12 at Rochester 11 (OT) [5,229] 2/27/2010 - Orlando 16 at Toronto 12 [10,984] 3/06/2010 - Buffalo 12 vs Orlando 10 [16,184] 3/06/2010 - Calgary 15 vs Philadelphia 7 [11,007] 3/12/2010 - Orlando 11 vs Philadelphia 9 [5,236] 3/12/2010 - Buffalo 11 at Toronto 10 (OT) [8,567] 3/13/2010 - Buffalo 9 at Boston 8 (OT) [9,062] 3/13/2010 - Washington Stealth 12 at Calgary 11 [10,402] 3/13/2010 - Edmonton 13 at Colorado 9 [14,566] 3/13/2010 - Philadelphia 20 vs Minnesota 11 [10,248] 3/13/2010 - Orlando 9 at Rochester 4 [5,930] 3/20/2010 - Boston 12 at Edmonton 5 [8,034] 3/20/2010 - Calgary 13 at Orlando 6 [6,902] 3/26/2010 - Minnesota 17 at Calgary 13 [10,486] 3/26/2010 - Washington Stealth 15 at Colorado 14 [15,102] 3/27/2010 - Edmonton 16 vs Minnesota 14 [6,200] 3/27/2010 - Orlando 10 vs Toronto 8 [5,691] 3/27/2010 - Philadelphia 13 vs Boston 7 [11,241] 3/27/2010 - Buffalo 14 at Rochester 7 [10,652] 3/27/2010 - Washington Stealth 12 vs Colorado 9 [5,808] 4/02/2010 - Edmonton 14 vs Washington Stealth 13 (OT) [7,011] 4/02/2010 - Toronto 9 vs Calgary 8 [9,108]

4/03/2010 - Orlando 13 at Boston 10 [8,168] 4/03/2010 - Colorado 12 at Buffalo 11 (OT) [16,951]

YEAR-BY-YEAR RESULTS

4/03/2010 - Edmonton 13 at Minnesota 12 (OT) [8,935]
4/03/2010 - Toronto 13 at Philadelphia 6 [10,246]
4/03/2010 - Calgary 11 at Rochester 9 [7,206]
4/09/2010 - Colorado 14 at Edmonton 10 [7,493]
4/09/2010 - Rochester 12 at Minnesota 11 [9,193]
4/10/2010 - Boston 13 vs Minnesota 8 [10,032]
4/10/2010 - Buffalo 13 vs Toronto 10 [18,575]
4/10/2010 - Calgary 12 vs Colorado 11 [12,321]
4/10/2010 - Washington Stealth 17 at Orlando 7 [7,101]
4/10/2010 - Rochester 15 vs Philadelphia 12 [7,086]
4/16/2010 - Boston 9 at Colorado 7 [15,104]
4/16/2010 - Calgary 15 at Edmonton 14 (OT) [9,423]
4/16/2010 - Orlando 9 vs Buffalo 7 [7,399]
4/16/2010 - Toronto 15 vs Rochester 7 [9,959]
4/17/2010 - Philadelphia 13 at Minnesota 12 (OT) [9,229]
4/17/2010 - Edmonton 14 at Washington Stealth 13 [4,141]
4/23/2010 - Calgary 11 at Colorado 10 [15,727]
4/23/2010 - Orlando 11 at Philadelphia 5 [8,656]
4/24/2010 - Buffalo 13 vs Boston 10 [18,480]
4/24/2010 - Orlando 12 at Minnesota 11 (OT) [10,768]
4/24/2010 - Washington Stealth 14 vs Rochester 9 [4,200]
5/01/2010* - Edmonton 11 at Calgary 7 [10,388]
5/01/2010* - Orlando 12 vs Boston 11 [4,205]
5/01/2010* - Toronto 13 vs Buffalo 11 [9,367]
5/01/2010* - Washington Stealth 14 vs Minnesota 10 [3,268]
5/08/2010* - Toronto 15 at Orlando 10 [4,651]
$5/08/2010^{\ast}$ - Washington Stealth 12 vs Edmonton 11 (OT) [4,242]
5/15/2010*\$ - Washington Stealth 15 vs Toronto 11 [8,609]
2011 SEASON
Date - Game & Score

3/13/2010 \$ - Washington Steam 13 vs 1010110 11 [8,009]
0011 054000
2011 SEASON
Date - Game & Score
1/08/2011 - Calgary 10 vs Buffalo 9 [9,590]
1/08/2011 - Washington Stealth 11 at Colorado 10 (OT) [17,029]
1/08/2011 - Rochester 11 at Minnesota 10 (OT) [8,242]
1/08/2011 - Boston 10 at Philadelphia 6 [7,940]
1/08/2011 - Toronto 13 vs Edmonton 7 [11,564]
1/09/2011 - Calgary 13 at Washington Stealth 11 [5,364]
1/14/2011 - Minnesota 16 at Washington Stealth 8 [3,362]
1/15/2011 - Boston 10 vs Edmonton 7 [8,536]
1/15/2011 - Colorado 8 at Calgary 7 [9,346]
1/15/2011 - Buffalo 9 at Philadelphia 6 [7,764]
1/15/2011 - Toronto 12 at Rochester 9 [6,025]
1/21/2011 - Toronto 15 vs Boston 14 (OT) [9,104]
1/22/2011 - Rochester 11 at Boston 10 (OT) [10,422]
1/22/2011 - Buffalo 15 vs Toronto 14 (OT) [16,685]
1/22/2011 - Washington Stealth 19 at Calgary 14 [9,362]
1/22/2011 - Philadelphia 11 at Colorado 10 [16,034]
1/22/2011 - Minnesota 9 vs Edmonton 8 [7,042]
1/28/2011 - Philadelphia 11 at Boston 5 [7,492]
1/28/2011 - Calgary 15 at Edmonton 11 [8,115]
1/29/2011 - Calgary 12 vs Edmonton 11 (OT) [10,353]
1/29/2011 - Minnesota 11 vs Washington Stealth 10 (OT) [8,911]
1/29/2011 - Philadelphia 12 vs Colorado 11 [8,616]
1/29/2011 - Boston 16 at Rochester 7 [4,945]
1/29/2011 - Toronto 8 vs Buffalo 5 [10,812]
2/04/2011 - Buffalo 15 vs Minnesota 12 [15,001]
2/05/2011 - Boston 9 vs Toronto 7 [7,598]
2/05/2011 - Washington Stealth 10 at Colorado 8 [14,091]
2/05/2011 - Rochester 11 vs Philadelphia 6 [4,560]
2/11/2011 - Edmonton 14 vs Washington Stealth 12 [6,100]
2/12/2011 - Boston 11 vs Colorado 6 [8,462]
2/12/2011 - Buffalo 16 at Philadelphia 7 [9,649]
2/12/2011 - Rochester 12 vs Minnesota 10 [4,940]
2/12/2011 - Toronto 9 vs Calgary 8 (OT) [10,364]
2/12/2011 - Edmonton 15 at Washington Stealth 14 [4,088]

```
2/19/2011 - Toronto 13 at Rochester 6 [5,656]
2/20/2011 - Minnesota 12 at Colorado 10 [15,825]
2/20/2011 - Calgary 12 at Edmonton 11 [6,998]
2/26/2011 - Toronto 16 at Philadelphia 13 [7,082]
2/26/2011 - Rochester 13 vs Edmonton 9 [5,371]
3/04/2011 - Minnesota 11 at Colorado 10 (OT) [13,957]
3/04/2011 - Toronto 15 vs Philadelphia 10 [10,120]
3/05/2011 - Buffalo 11 vs Rochester 8 [18,690]
3/05/2011 - Washington Stealth 18 at Edmonton 10 [7,370]
3/05/2011 - Calgary 13 at Philadelphia 7 [9,604]
3/06/2011 - Buffalo 9 at Boston 8 [8,524]
3/12/2011 - Buffalo 12 vs Boston 10 [16,347]
3/13/2011 - Calgary 17 at Washington Stealth 13 [3,441]
3/19/2011 - Calgary 19 vs Edmonton 14 [11,019]
3/25/2011 - Calgary 14 vs Toronto 9 [10,705]
3/25/2011 - Edmonton 14 vs Minnesota 13 [7,035]
3/25/2011 - Washington Stealth 9 vs Boston 8 [3,616]
3/26/2011 - Colorado 9 vs Boston 8 (OT) [17,123]
3/26/2011 - Rochester 13 vs Philadelphia 10 [6,875]
3/27/2011 - Buffalo 12 at Minnesota 9 [9,294]
4/01/2011 - Calgary 15 vs Minnesota 12 [10,486]
4/01/2011 - Edmonton 14 vs Colorado 10 [7,092]
4/01/2011 - Toronto 13 vs Washington Stealth 12 (OT) [11,424]
4/02/2011 - Rochester 19 at Boston 8 [9,008]
4/02/2011 - Washington Stealth 10 at Buffalo 9 (OT) [18,690]
4/02/2011 - Colorado 7 vs Edmonton 6 [15,027]
4/02/2011 - Minnesota 13 vs Calgary 8 [6,504]
4/02/2011 - Philadelphia 12 vs Toronto 11 [9,044]
4/08/2011 - Calgary 14 vs Colorado 13 [12,213]
4/08/2011 - Buffalo 11 at Toronto 8 [15,084]
4/09/2011 - Boston 9 vs Philadelphia 7 [9,654]
4/09/2011 - Colorado 13 at Edmonton 6 [7,164]
4/09/2011 - Buffalo 9 at Rochester 8 [9,216]
4/09/2011 - Washington Stealth 16 vs Minnesota 15 (OT) [4,864]
4/10/2011 - Rochester 10 at Philadelphia 6 [9,595]
4/15/2011 - Colorado 11 vs Calgary 7 [17,841]
4/16/2011 - Boston 16 at Buffalo 9 [17,318]
4/16/2011 - Edmonton 18 vs Toronto 14 [7,340]
4/16/2011 - Minnesota 11 vs Philadelphia 9 [9,635]
4/16/2011 - Rochester 18 at Washington Stealth 10 [5,161]
4/23/2011 - Rochester 15 at Buffalo 9 [18,690]
4/23/2011 - Minnesota 12 vs Colorado 8 [9,623]
4/30/2011* - Buffalo 11 vs Boston 10 [11,273]
4/30/2011* - Calgary 10 vs Colorado 6 [10,092]
4/30/2011* - Washington Stealth 14 at Minnesota 8 [5,878]
5/01/2011* - Toronto 10 vs Rochester 8 [10,228]
5/07/2011* - Toronto 12 at Buffalo 11 [12,349]
5/07/2011* - Washington Stealth 10 at Calgary 8 [10,125]
5/15/2011*$ - Toronto 8 vs Washington Stealth 7 [14,488]
```

ZUIZ SEASUN	
Date - Game & Score	
1/08/2012 - Calgary 12 at Toronto 9 [10,341]	
1/14/2012 - Buffalo 14 vs Toronto 10 [16,356]	
1/14/2012 - Colorado 20 vs Minnesota 14 [14,106]	
1/14/2012 - Rochester 22 at Philadelphia 12 [8,813]	
1/14/2012 - Calgary 13 at Washington Stealth 10 [4,687]	
1/20/2012 - Colorado 13 at Edmonton 12 [8,192]	
1/21/2012 - Colorado 13 at Calgary 12 (OT) [9,341]	
1/21/2012 - Philadelphia 10 vs Washington Stealth 9 (OT) [8,02	24]
1/21/2012 - Buffalo 12 at Rochester 9 [9,776]	
1/27/2012 - Philadelphia 13 at Buffalo 10 [14,492]	
1/27/2012 - Toronto 13 vs Rochester 11 [11,862]	
1/28/2012 - Toronto 14 at Calgary 13 (OT) [7,460]	
1/28/2012 - Colorado 14 vs Rochester 11 [15,210]	
1/28/2012 - Minnesota 19 vs Buffalo 11 [8,232]	
1/28/2012 - Edmonton 16 at Washington Stealth 5 [4,168]	
2/04/2012 - Washington Stealth 11 at Buffalo 10 (OT) [14,577]	
2/04/2012 - Colorado 11 vs Edmonton 7 [14,055]	

2/18/2011 - Toronto 10 vs Rochester 5 [9,408] 2/18/2011 - Washington Stealth 20 vs Colorado 7 [3,160] 2/19/2011 - Philadelphia 10 at Buffalo 9 [15,344] 2/19/2011 - Boston 14 at Minnesota 11 [7,051]

YEAR-BY-YEAR RESULTS

TEAK-DI	TEAK REJULIJ
2/04/2012 - Toronto 15 at Philadelphia 6 [7,807]	2012 CLACON
2/04/2012 - Tolonto 15 at Finadcipina o [7,507] 2/04/2012 - Rochester 16 vs Minnesota 14 [5,267]	2013 SEASON
2/10/2012 - Minnesota 10 vs Edmonton 9 (OT) [7,012]	Date - Game & Score
2/10/2012 - Willingsota 10 vs Editionion 5 (C17)[7,012] 2/10/2012 - Calgary 12 at Washington Stealth 11 [3,509]	1/05/2013 - Washington Stealth 13 vs Rochester 12 [7,023]
2/12/2012 - Caigary 12 at Washington Steatth 11 [3,309] 2/12/2012 - Minnesota 9 vs Rochester 6 [7,087]	1/11/2013 - Philadelphia 13 vs Buffalo 8 [9,096]
	1/12/2013 - Buffalo 13 vs Minnesota 12 [15,238]
2/12/2012 - Philadelphia 14 vs Buffalo 13 [8,119]	1/12/2013 - Toronto 13 at Calgary 11 [11,653]
2/18/2012 - Calgary 12 vs Edmonton 8 [8,049]	1/12/2013 - Washington Stealth 17 at Colorado 13 [13,148]
2/18/2012 - Colorado 12 at Minnesota 7 [9,030]	1/13/2013 - Toronto 10 at Edmonton 9 [6,523]
2/18/2012 - Rochester 15 vs Washington Stealth 12 [6,163]	1/19/2013 - Philadelphia 8 at Toronto 7 [11,703]
2/18/2012 - Philadelphia 14 at Toronto 8 [10,360]	1/19/2013 - Buffalo 14 at Rochester 13 [7,834]
2/24/2012 - Calgary 21 at Colorado 10 [15,134]	1/19/2013 - Colorado 13 at Calgary 12 (OT) [8,221]
2/24/2012 - Edmonton 12 vs Philadelphia 10 [6,708]	1/20/2013 - Edmonton 18 at Washington Stealth 10 [3,766]
2/24/2012 - Toronto 16 vs Rochester 12 [10,274]	1/25/2013 - Toronto 13 vs Minnesota 12 [10,504]
2/24/2012 - Minnesota 15 at Washington Stealth 7 [3,703]	1/25/2013 - Calgary 19 at Colorado 12 [15,103]
3/03/2012 - Colorado 16 at Buffalo 13 [15,845]	1/25/2013 - Washington Stealth 12 at Edmonton 10 [5,416]
3/03/2012 - Minnesota 15 at Calgary 11 [7,638]	1/26/2013 - Buffalo 14 vs Philadelphia 13 [13,808]
3/03/2012 - Rochester 11 at Philadelphia 8 [8,906]	1/26/2013 - Toronto 11 at Rochester 7 [5,762]
3/03/2012 - Washington Stealth 14 at Toronto 9 [10,530]	1/26/2013 - Minnesota 15 vs Washington Stealth 14 [8,782]
3/09/2012 - Calgary 13 at Edmonton 10 [7,438]	1/27/2013 - Calgary 16 at Philadelphia 8 [8,785]
3/09/2012 - Philadelphia 12 at Toronto 10 [9,804]	2/02/2013 - Toronto 14 at Buffalo 12 [14,918]
3/10/2012 - Calgary 16 vs Edmonton 9 [8,316]	2/02/2013 - Rochester 7 vs Washington Stealth 6 [7,914]
3/10/2012 - Colorado 13 vs Washington Stealth 11 [17,116]	2/02/2013 - Colorado 15 vs Minnesota 9 [16,231]
3/10/2012 - Rochester 13 vs Buffalo 10 [7,254]	2/02/2013 - Calgary 18 at Edmonton 15 [7,349]
3/11/2012 - Washington Stealth 11 vs Colorado 8 [3,919]	2/08/2013 - Rochester 20 at Philadelphia 10 [5,139]
3/16/2012 - Buffalo 21 at Toronto 14 [12,153]	2/08/2013 - Minnesota 13 vs Toronto 12 (OT) [7,722]
3/17/2012 - Buffalo 13 vs Minnesota 10 [15,003]	2/09/2013 - Rochester 15 at Buffalo 7 [14,833]
3/17/2012 - Philadelphia 16 vs Edmonton 15 [7,524]	2/09/2013 - Calgary 9 vs Edmonton 8 [10,002]
3/23/2012 - Philadelphia 13 at Colorado 12 [14,876]	2/09/2013 - Washington Stealth 13 vs Colorado 6 [3,683]
3/24/2012 - Calgary 17 vs Buffalo 6 [7,687]	2/15/2013 - Washington stealth 13 vs Colorado 6 [5,003] 2/15/2013 - Toronto 17 vs Calgary 12 [10,026]
3/24/2012 - Edmonton 10 vs Washington Stealth 9 [6,853]	2/15/2013 - Edmonton 15 vs Washington Stealth 10 [5,627]
3/24/2012 - Toronto 13 at Rochester 7 [5,714]	•
3/25/2012 - Colorado 16 at Philadelphia 15 (OT) [8,435]	2/16/2013 - Calgary 17 at Minnesota 16 [8,254]
3/25/2012 - Washington Stealth 20 vs Minnesota 13 [3,618]	2/16/2013 - Buffalo 10 at Rochester 6 [9,156]
3/30/2012 - Calgary 15 at Minnesota 10 [8,510]	2/16/2013 - Edmonton 14 at Colorado 7 [17,059]
3/31/2012 - Toronto 15 at Buffalo 9 [17,322]	2/22/2013 - Minnesota 13 at Edmonton 8 [6,292]
3/31/2012 - Calgary 13 vs Washington Stealth 11 [8,203]	2/23/2013 - Philadelphia 10 at Rochester 8 [6,674]
3/31/2012 - Edmonton 9 vs Minnesota 8 (OT) [6,011]	2/23/2013 - Washington Stealth 16 vs Calgary 14 [3,819]
3/31/2012 - Colorado 16 at Rochester 12 [5,611]	2/24/2013 - Edmonton 14 at Minnesota 9 [6,882]
4/06/2012 - Calgary 15 vs Rochester 14 [9,806]	2/24/2013 - Philadelphia 14 vs Colorado 12 [8,606]
4/06/2012 - Caigary 13 vs Rochester 14 [5,000] 4/06/2012 - Minnesota 13 at Philadelphia 9 [8,070]	2/28/2013 - Buffalo 15 at Toronto 13 [8,213]
4/07/2012 - Willingsota 13 at 1 illiadelphia 7 [15,060]	3/01/2013 - Philadelphia 11 at Buffalo 10 (OT) [14,036]
4/07/2012 - Bullato 17 vs Filinadelpina 7 [13,000] 4/07/2012 - Toronto 12 vs Edmonton 8 [14,060]	3/02/2013 - Edmonton 18 at Calgary 13 [11,385]
4/14/2012 - Toronto 12 vs Edinlonton o [14,000] 4/14/2012 - Colorado 19 vs Toronto 12 [15,215]	3/02/2013 - Rochester 12 at Colorado 11 [16,118]
	3/03/2013 - Washington Stealth 11 vs Minnesota 8 [2,663]
4/14/2012 - Edmonton 11 vs Buffalo 8 [6,897]	3/08/2013 - Toronto 14 vs Colorado 10 [10,823]
4/14/2012 - Minnesota 14 vs Washington Stealth 9 [8,239]	3/08/2013 - Calgary 19 vs Minnesota 15 [8,622]
4/14/2012 - Rochester 14 vs Calgary 12 [5,964]	3/09/2013 - Colorado 12 at Buffalo 6 [16,428]
4/20/2012 - Edmonton 14 at Colorado 11 [16,201]	3/09/2013 - Washington Stealth 16 at Philadelphia 10 [7,661]
4/20/2012 - Toronto 16 at Washington Stealth 13 [3,846]	3/16/2013 - Toronto 13 at Philadelphia 8 [7,593]
4/21/2012 - Buffalo 14 vs Rochester 9 [18,690]	3/16/2013 - Edmonton 11 at Rochester 9 [7,009]
4/21/2012 - Calgary 9 at Edmonton 6 [7,737]	3/16/2013 - Minnesota 12 vs Washington Stealth 5 [7,830]
4/21/2012 - Minnesota 15 vs Philadelphia 10 [9,357]	3/16/2013 - Colorado 16 vs Buffalo 13 [15,511]
4/28/2012 - Toronto 12 at Edmonton 11 [6,478]	3/23/2013 - Edmonton 14 at Buffalo 7 [16,629]
4/28/2012 - Minnesota 16 vs Colorado 13 [11,297]	3/23/2013 - Calgary 12 vs Colorado 11 (OT) [9,493]
4/28/2012 - Rochester 9 vs Philadelphia 7 [8,912]	3/24/2013 - Edmonton 17 at Toronto 12 [9,947]
4/28/2012 - Buffalo 17 at Washington Stealth 16 (OT) [3,770]	3/29/2013 - Toronto 18 vs Buffalo 11 [11,546]
5/04/2012* - Rochester 14 vs Philadelphia 13 [5,176]	3/29/2013 - Minnesota 20 vs Philadelphia 11 [8,079]
5/05/2012* - Edmonton 19 at Calgary 11 [11,161]	3/30/2013 - Rochester 12 vs Toronto 8 [7,013]
5/05/2012* - Minnesota 14 at Colorado 10 [14,152]	3/30/2013 - Colorado 10 vs Philadelphia 9 [15,292]
5/05/2012* - Toronto 7 vs Buffalo 6 [9,472]	3/30/2013 - Calgary 13 at Washington Stealth 11 [4,727]
5/12/2012* - Edmonton 15 at Minnesota 3 [6,491]	4/06/2013 - Rochester 14 vs Philadelphia 7 [7,467]
5/12/2012* - Rochester 17 at Toronto 13 [9,384]	4/06/2013 - Minnesota 21 vs Buffalo 7 [10,167]
5/19/2012*\$ - Rochester 9 vs Edmonton 6 [9,277]	4/06/2013 - Washington Stealth 12 at Calgary 11 [10,008]
	4/06/2013 - Colorado 9 at Edmonton 7 [7,172]
	4/07/2013 - Toronto 10 vs Rochester 9 [13,073]
	4/07/2013 - Philadelphia 15 vs Minnesota 13 [6,861]
	4/13/2013 - Philadelphia 10 vs Toronto 9 (OT) [7,437]
	4/13/2013 - Rochester 15 at Calgary 14 [12,340]
	4/13/2013 - Minnesota 17 at Colorado 12 [17 622]

4/13/2013 - Minnesota 17 at Colorado 12 [17,622] 4/13/2013 - Buffalo 15 at Washington Stealth 10 [3,442]

YEAR-BY-YEAR RESULTS

4/14/2013 - Edmonton 14 vs Rochester 10 [6,116] 4/20/2013 - Rochester 10 at Buffalo 9 [19,070] 4/20/2013 - Colorado 16 at Minnesota 14 [12,214] 4/20/2013 - Calgary 12 at Edmonton 11 (OT) [9,213] 4/20/2013 - Washington Stealth 17 vs Philadelphia 13 [4,352] 4/27/2013* - Calgary 15 vs Colorado 10 [8,726] 4/27/2013* - Rochester 10 vs Philadelphia 8 [5,963] 4/27/2013* - Washington Stealth 12 vs Edmonton 11 [3,022] 4/28/2013* - Minnesota 20 at Toronto 11 [9,066] 5/04/2013* - Washington Stealth 14 at Calgary 13 [9,583] 5/04/2013* - Rochester 12 vs Minnesota 10 [5,093] 5/11/2013*\$^ - Rochester 11 at Washington Stealth 10 [5,200] ^ - Game played in Langley, B.C.

2014 SEASON

Date - Game & Score

12/28/2013 - Philadelphia 17 at Buffalo 13 [13,564] 12/28/2013 - Rochester 8 vs Minnesota 6 [6,238] 12/28/2013 - Edmonton 13 at Colorado 10 [15,596] 1/03/2014 - Toronto 16 vs Calgary 11 [11,120] 1/04/2014 - Colorado 13 vs Vancouver Stealth 12 [15,101] 1/10/2014 - Buffalo 12 vs Toronto 10 [11,404] 1/10/2014 - Calgary 13 vs Colorado 11 [11,232] 1/11/2014 - Rochester 13 vs Philadelphia 9 [6,488] 1/11/2014 - Edmonton 17 vs Colorado 6 [7,950]

1/11/2014 - Vancouver Stealth 8 vs Minnesota 5 [5,031] 1/12/2014 - Buffalo 12 at Philadelphia 11 (OT) [7,365]

1/17/2014 - Edmonton 15 vs Calgary 8 [7,184] 1/17/2014 - Vancouver Stealth 14 vs Colorado 13 (OT) [2,981]

1/18/2014 - Minnesota 11 at Philadelphia 10 [5,164] 1/18/2014 - Rochester 12 vs Toronto 8 [8,136]

1/18/2014 - Calgary 15 vs Vancouver Stealth 12 [8,957]

1/18/2014 - Buffalo 16 at Colorado 9 [14,822] 1/19/2014 - Philadelphia 15 at Minnesota 8 [8,213]

1/25/2014 - Buffalo 11 vs Rochester 10 [13,339] 1/25/2014 - Colorado 14 at Calgary 13 (OT) [9,121] 1/25/2014 - Edmonton 9 at Vancouver Stealth 8 [3,840]

1/31/2014 - Toronto 17 vs Vancouver Stealth 12 [11,234]

2/01/2014 - Buffalo 12 vs Toronto 10 [12,768]

2/01/2014 - Philadelphia 15 vs Vancouver Stealth 9 [6,104]

2/01/2014 - Colorado 14 vs Minnesota 12 [15,127] 2/01/2014 - Edmonton 8 vs Rochester 7 (OT) [7,951]

2/07/2014 - Toronto 20 vs Philadelphia 10 [9,087] 2/08/2014 - Edmonton 8 at Philadelphia 6 [7,194]

2/08/2014 - Rochester 9 vs Buffalo 6 [9,280]

2/08/2014 - Calgary 15 at Minnesota 13 [8,468] 2/08/2014 - Colorado 10 at Vancouver Stealth 9 [3,614]

2/14/2014 - Vancouver Stealth 19 at Colorado 9 [15,023]

2/15/2014 - Rochester 17 at Toronto 9 [10,279] 2/15/2014 - Buffalo 13 vs Philadelphia 7 [13,980]

2/15/2014 - Edmonton 14 at Minnesota 9 [7,195] 2/15/2014 - Calgary 20 vs Vancouver Stealth 9 [11,162]

2/22/2014 - Toronto 14 vs Minnesota 12 [9,207]

2/22/2014 - Calgary 11 vs Rochester 10 [9,207] 2/23/2014 - Minnesota 15 at Philadelphia 14 [6,458]

2/28/2014 - Edmonton 11 vs Toronto 10 [8,015]

3/01/2014 - Calgary 19 vs Toronto 13 [8,990] 3/01/2014 - Rochester 11 at Colorado 9 [15,212]

3/08/2014 - Buffalo 12 vs Minnesota 9 [15,330]

3/08/2014 - Rochester 13 vs Philadelphia 8 [8,560] 3/08/2014 - Colorado 10 vs Calgary 9 (OT) [17,044]

3/08/2014 - Edmonton 10 vs Vancouver Stealth 9 [7,898]

3/14/2014 - Edmonton 15 at Calgary 7 [10,691] 3/15/2014 - Rochester 17 at Toronto 12 [10,832]

3/15/2014 - Buffalo 12 vs Colorado 9 [15,445] 3/16/2014 - Rochester 11 at Philadelphia 7 [7,894]

3/16/2014 - Toronto 9 at Minnesota 8 (OT) [6,628]

3/21/2014 - Edmonton 14 vs Buffalo 5 [7,071]

3/21/2014 - Calgary 13 at Vancouver Stealth 8 [3,629]

3/22/2014 - Philadelphia 14 vs Toronto 13 [7,157]

3/23/2014 - Minnesota 10 vs Buffalo 9 (OT) [6,081]

3/29/2014 - Edmonton 15 at Rochester 11 [8,632]

3/29/2014 - Calgary 15 vs Minnesota 11 [11,008]

3/29/2014 - Philadelphia 14 at Colorado 12 [16,322] 3/29/2014 - Vancouver Stealth 12 vs Buffalo 8 [3,197]

3/30/2014 - Edmonton 13 at Toronto 10 [10,655]

4/04/2014 - Calgary 13 at Philadelphia 9 [6,659]

4/04/2014 - Rochester 15 at Minnesota 14 (OT) [6,430]

4/05/2014 - Calgary 16 at Buffalo 13 [16,606]

4/05/2014 - Rochester 12 vs Minnesota 9 [6,410] 4/05/2014 - Edmonton 12 vs Colorado 11 [8,275]

4/05/2014 - Toronto 17 at Vancouver Stealth 9 [3,721]

4/11/2014 - Colorado 10 vs Edmonton 8 [17,109]

4/12/2014 - Toronto 10 vs Philadelphia 9 [10,662]

4/12/2014 - Rochester 10 vs Vancouver Stealth 7 [6,248]

4/12/2014 - Minnesota 10 vs Buffalo 9 [7,088]

4/12/2014 - Edmonton 15 at Calgary 11 [15,167]

4/18/2014 - Toronto 13 vs Buffalo 9 [11,276]

4/19/2014 - Rochester 8 vs Buffalo 4 [8,900]

4/19/2014 - Colorado 18 at Minnesota 12 [7,961]

4/19/2014 - Calgary 14 at Edmonton 13 (OT) [8,756]

4/19/2014 - Philadelphia 15 at Vancouver Stealth 11 [2,856]

4/25/2014 - Edmonton 10 vs Vancouver Stealth 5 [7,500]

4/26/2014 - Rochester 16 at Buffalo 14 [19,070]

4/26/2014 - Colorado 13 at Philadelphia 12 [7,783]

4/26/2014 - Toronto 8 at Minnesota 6 [9,056]

4/26/2014 - Calgary 14 at Vancouver Stealth 8 [3,443]

5/03/2014* - Buffalo 15 at Toronto 13 [7,867]

5/03/2014* - Calgary 16 vs Colorado 15 (OT) [12,375]

5/10/2014* - Buffalo 12 vs Rochester 8 [9,209]

5/10/2014* - Calgary 12 vs Edmonton 11 (OT) [13,618]

5/16/2014* - Edmonton 15 vs Calgary 13 [9,120]


5/16/2014*m - Calgary 2 at Edmonton 1 [9,120] 5/17/2014* - Rochester 13 vs Buffalo 8 [8,651]

5/17/2014*m - Rochester 2 vs Buffalo 1 [8,651]

5/24/2014*\$ - Calgary 10 vs Rochester 7 [16,541]

5/31/2014*\$ - Rochester 16 vs Calgary 10 [9,188]

5/31/2014*\$m - Rochester 3 vs Calgary 2 [9,188]



YEAR-BY-YEAR RESULTS

2015 SEASON

Date - Game & Score

1/02/2015 - New England Black Wolves 12 vs Buffalo 8 [5,768]

1/03/2015 - Buffalo 9 vs Edmonton 8 [14,236]

1/03/2015 - Toronto 13 at Rochester 12 [6,421]

1/03/2015 - Colorado 20 at Minnesota 13 [8,974]

1/03/2015 - Vancouver Stealth 18 at Calgary 14 [11,563]

1/10/2015 - New England Black Wolves 17 vs Rochester 7 [4,004]

1/10/2015 - Colorado 17 vs Calgary 16 (OT) [15,107]

1/10/2015 - Minnesota 14 at Edmonton 10 [7,415]

1/10/2015 - Toronto 20 at Vancouver Stealth 11 [4,724]

1/17/2015 - Buffalo 14 at Vancouver Stealth 13 [3,478]

1/23/2015 - Toronto 13 vs Buffalo 11 [11,413]

1/24/2015 - Minnesota 19 at New England Black Wolves 13 [3,563]

1/24/2015 - Rochester 8 vs Toronto 6 [6,745]

1/24/2015 - Edmonton 16 at Calgary 8 [12,266]

1/24/2015 - Colorado 20 vs Vancouver Stealth 9 [14,345]

1/30/2015 - Buffalo 15 vs Minnesota 12 [12,756]

1/30/2015 - Edmonton 18 vs New England Black Wolves 9 [5,257]

1/31/2015 - Toronto 12 vs Calgary 11 [11,716]

1/31/2015 - Rochester 17 vs Buffalo 11 [6,994]

1/31/2015 - Vancouver Stealth 16 vs Colorado 13 [3,516]

2/06/2015 - Minnesota 7 vs Rochester 6 (OT) [9,645]

2/07/2015 - Buffalo 15 at Calgary 14 (OT) [10,312]

2/13/2015 - Toronto 16 at Minnesota 4 [8,945]

2/13/2015 - Edmonton 11 at Colorado 7 [16.082]

2/14/2015 - Toronto 14 vs Minnesota 9 [8,668] 2/14/2015 - Rochester 15 at Buffalo 10 [14,737]

2/14/2015 - Vancouver Stealth 13 vs Calgary 9 [3,715]

2/15/2015 - Edmonton 13 vs Colorado 7 [6,904]

2/15/2015 - Rochester 15 at New England Black Wolves 10 [3,558]

2/20/2015 - Toronto 13 vs New England Black Wolves 12 (OT) [7,743]

2/21/2015 - Rochester 13 vs Buffalo 12 (OT) [6,669]

2/21/2015 - Calgary 16 vs Vancouver Stealth 13 [11,645]

2/22/2015 - Colorado 14 at New England Black Wolves 12 [3,711]

2/27/2015 - Toronto 16 at Edmonton 15 (OT) [6,239]

2/28/2015 - Buffalo 14 vs Colorado 11 [14,669]

2/28/2015 - Rochester 12 vs Calgary 11 [7,018]

2/28/2015 - Vancouver Stealth 21 vs Minnesota 15 [3,259]

3/06/2015 - Toronto 17 at Colorado 9 [14,116]

3/08/2015 - Calgary 12 at Edmonton 11 (OT) [6,202]

3/13/2015 - Buffalo 15 vs Toronto 12 [12,903]

3/14/2015 - Toronto 11 vs Buffalo 10 (OT) [11,460]

3/14/2015 - New England Black Wolves 10 at Minnesota 9 [8,912]

3/14/2015 - Rochester 13 at Calgary 7 [13,212]

3/14/2015 - Edmonton 19 vs Vancouver Stealth 7 [5,808]

3/15/2015 - Colorado 12 vs Minnesota 8 [13,045]

3/20/2015 - Calgary 20 vs New England Black Wolves 9 [9,478]

3/21/2015 - Edmonton 11 at Toronto 9 [10,296]

3/21/2015 - Buffalo 12 vs Minnesota 8 [14,601]

3/21/2015 - Colorado 14 at Vancouver Stealth 11 [3,678]

3/29/2015 - Minnesota 13 at New England Black Wolves 9 [5,014]

3/28/2015 - Edmonton 16 at Rochester 3 [6,801]

3/28/2015 - Toronto 12 at Calgary 10 [12,330]

3/29/2015 - Colorado 12 vs Vancouver Stealth 6 [13,509]

4/03/2015 - Rochester 11 at Toronto 7 [10,218]

4/03/2015 - Minnesota 12 vs New England Black Wolves 8 [7,599]

4/03/2015 - Colorado 9 vs Calgary 8 (OT) [15,027]

4/03/2015 - Edmonton 15 vs Vancouver Stealth 14 (OT) [6,448]

4/04/2015 - New England Black Wolves 12 at Buffalo 11 [13,674]

4/04/2015 - Rochester 10 vs Minnesota 2 [6,294]

4/04/2015 - Calgary 14 vs Colorado 9 [9,871]

4/04/2015 - Edmonton 17 at Vancouver Stealth 10 [3,365]

4/10/2015 - Toronto 14 vs Vancouver Stealth 7 [9,317]

4/10/2015 - Calgary 9 vs Edmonton 8 [14,108]

4/11/2015 - Rochester 14 vs Colorado 5 [7,988]

4/11/2015 - Buffalo 12 at Minnesota 9 [8,986] 4/11/2015 - Edmonton 11 vs Calgary 9 [7,289]

4/12/2015 - Vancouver Stealth 11 at New England Black Wolves 9 [3,066]

4/17/2015 - Toronto 15 vs New England Black Wolves 12 [9,271]

4/17/2015 - Colorado 11 vs Rochester 10 [15,621]

4/18/2015 - Calgary 10 at Minnesota 6 [8,131]

4/18/2015 - Edmonton 13 vs Colorado 12 [7,645]

4/18/2015 - Rochester 13 at Vancouver Stealth 9 [3,042]

4/25/2015 - Buffalo 17 vs Vancouver Stealth 9 [15,897]

4/25/2015 - Rochester 14 vs New England Black Wolves 6 [8,535]

4/25/2015 - Edmonton 16 at Minnesota 12 [8,013]

4/26/2015 - Buffalo 20 at New England Black Wolves 9 [3,036]

5/01/2015 - Toronto 10 at New England Black Wolves 7 [3,514]

5/02/2015 - Buffalo 20 vs New England Black Wolves 10 [15,374]

5/02/2015 - Minnesota 13 vs Rochester 12 (OT) [9,086]

5/02/2015 - Edmonton 13 at Colorado 10 [16,239]

5/02/2015 - Calgary 14 at Vancouver Stealth 13 [4,833]

5/08/2015* - Rochester 14 vs Buffalo 11 [6,527]

5/09/2015* - Calgary 11 at Colorado 6 [16,027]

5/15/2015* - Edmonton 10 vs Calgary 8 [7,690] 5/16/2015* - Rochester 10 vs Toronto 9 [5,808]

5/23/2015* - Toronto 11 vs Rochester 8 [10,210]

5/23/2015* - Calgary 12 vs Edmonton 9 [12,785]

5/23/2015*m - Toronto 8 vs Rochester 2 [10,210]

5/23/2015*m - Edmonton 4 at Calgary 1 [12,785]

5/30/2015*\$ - Edmonton 15 at Toronto 9 [9,257] 6/05/2015*\$ - Edmonton 11 vs Toronto 10 [12,275]



YEAR-BY-YEAR RESULTS

2016 SEASON

Date - Game & Score

1/01/2016 - Colorado 16 vs Georgia 15 [15,090]

1/02/2016 - Saskatchewan 10 at Calgary 8 [11,977]

1/09/2016 - Georgia 12 vs Toronto 7 [9,087]

1/09/2016 - Buffalo 10 vs Calgary 9 [14,286]

1/09/2016 - Colorado 16 at Rochester 14 [7,982]

1/09/2016 - New England Black Wolves 17 at Vancouver Stealth 7 [4,230]

1/14/2016 - Rochester 12 at Toronto 7 [9,387]

1/15/2016 - Calgary 9 at New England Black Wolves 8 [5,589]

1/15/2016 - Vancouver Stealth 13 at Saskatchewan 11 [9,147]

1/16/2016 - Rochester 12 vs Toronto 5 [8,365]

1/16/2016 - Colorado 15 vs Buffalo 14 (OT) [14,125]

1/17/2016 - New England Black Wolves 11 at Georgia 6 [4,845]

1/23/2016 - Buffalo 12 vs Toronto 6 [13,359]

1/23/2016 - Colorado 14 at Vancouver Stealth 5 [3,626]

1/29/2016 - Georgia 20 at Toronto 17 [10,345]

1/29/2016 - Saskatchewan 12 vs Colorado 10 [8,624]

1/30/2016 - New England Black Wolves 15 vs Buffalo 11 [3,874]

1/30/2016 - Georgia 13 at Rochester 9 [8,770]

1/30/2016 - Calgary 15 vs Vancouver Stealth 13 [13,769]

2/05/2016 - Saskatchewan 19 vs Calgary 12 [9,580]

2/06/2016 - Buffalo 12 vs New England Black Wolves 10 [13,556]

2/06/2016 - Calgary 12 vs Georgia 11 [9,531]

2/06/2016 - Vancouver Stealth 15 vs Colorado 7 [4,066]

2/11/2016 - Colorado 9 vs Saskatchewan 7 [10,841]

2/13/2016 - Rochester 16 vs Vancouver Stealth 15 (OT) [7,362]

2/13/2016 - Colorado 13 at Calgary 8 [9,888]

2/14/2016 - Buffalo 21 at Georgia 14 [4,971]

2/14/2016 - New England Black Wolves 17 vs Toronto 16 (OT) [3,512]

2/19/2016 - Toronto 14 vs Buffalo 12 [7,837]

2/19/2016 - Saskatchewan 11 vs Rochester 8 [11,042]

2/20/2016 - Georgia 19 at Buffalo 15 [14,515]

2/20/2016 - Vancouver Stealth 14 vs Calgary 13 (OT) [3,974]

2/26/2016 - Buffalo 19 at Saskatchewan 18 (OT) [10,433]

2/27/2016 - Colorado 11 vs Vancouver Stealth 10 [14,009]

2/27/2016 - Toronto 17 vs Rochester 6 [10,299]

2/28/2016 - New England Black Wolves 16 vs Georgia 15 [3,744]

2/28/2016 - Saskatchewan 12 at Calgary 11 (OT) [10,005]

3/05/2016 - Rochester 9 at Calgary 8 (OT) [9,101]

3/05/2016 - Colorado 14 vs New England Black Wolves 13 [15,009]

3/05/2016 - Buffalo 13 at Vancouver Stealth 8 [3,382]

3/11/2016 - Buffalo 13 vs Rochester 10 [18,751]

3/11/2016 - Calgary 15 at Toronto 10 [8,178]

3/12/2016 - Rochester 17 vs New England Black Wolves 13 $\,$ [7,589]

3/12/2016 - Saskatchewan 14 vs Georgia 8 [13,720]

3/13/2016 - Toronto 9 vs Vancouver Stealth 6 [8,185]

3/18/2016 - Rochester 11 at Georgia 4 [4,523]

3/19/2016 - Calgary 13 vs Colorado 9 [10,139]

3/19/2016 - Saskatchewan 24 at Vancouver Stealth 16 [3,425]

3/25/2016 - New England Black Wolves 16 vs Rochester 13 [3,604]

3/25/2016 - Saskatchewan 11 at Toronto 9 [8,836]

3/25/2016 - Buffalo 17 vs Vancouver Stealth 10 [14,301]

3/25/2016 - Calgary 16 at Georgia 12 [3,348]

3/26/2016 - New England Black Wolves 10 at Rochester 8 [7,582]

3/26/2016 - Colorado 13 vs Calgary 12 (OT) [14,127]

3/26/2016 - Saskatchewan 13 vs Toronto 8 [13,123]

4/02/2016 - Colorado 12 at New England Black Wolves 10 [3,554]

4/02/2016 - Buffalo 18 at Georgia 14 [3,355]

4/02/2016 - Saskatchewan 11 vs Calgary 9 [14,941]

4/02/2016 - Toronto 13 at Vancouver Stealth 11 [3,560]

4/08/2016 - New England Black Wolves $14\ vs$ Saskatchewan $13\ [2,\!892]$

4/09/2016 - New England Black Wolves 14 at Toronto 10 [10,128]

4/09/2016 - Buffalo 14 vs Rochester 12 [17,397]

4/09/2016 - Calgary 16 vs Vancouver Stealth 12 [12,856]

4/10/2016 - Georgia 17 vs Colorado 10 [3,577]

4/15/2016 - Georgia 16 vs New England Black Wolves 9 [2,957]

4/15/2016 - Toronto 12 vs Buffalo 9 [9,237]

4/15/2016 - Saskatchewan 11 at Colorado 5 [11,544]

4/16/2016 - Buffalo 14 vs Toronto 8 [17,270]

4/16/2016 - Georgia 17 at Rochester 11 [8,570]

4/16/2016 - Saskatchewan 11 vs Colorado 8 [15,027]

4/16/2016 - Vancouver Stealth 13 vs Calgary 12 [3,156]

4/23/2016 - New England Black Wolves 21 vs Georgia 11 [4,097]

4/23/2016 - Buffalo 15 at Rochester 13 [10,716]

4/23/2016 - Colorado 10 vs Toronto 5 [14,122]

4/23/2016 - Vancouver Stealth 14 vs Saskatchewan 12 [4,409]

4/29/2016 - Colorado 11 vs Vancouver Stealth 10 [15,622]

4/30/2016 - Georgia 14 vs Vancouver Stealth 6 [5,347]

4/30/2016 - Buffalo 12 vs New England Black Wolves 7 [19,070]

4/30/2016 - Saskatchewan 13 at Rochester 9 [6,547]

4/30/2016 - Calgary 18 vs Toronto 17 (OT) [15,980]

5/01/2016 - Rochester 10 at New England Black Wolves 8 [2,895]

5/06/2016* - New England Black Wolves 14 vs Georgia 13 (OT) [3,266]

5/07/2016* - Calgary 11 at Colorado 10 (OT) [13,116]


5/14/2016* - Saskatchewan 16 at Calgary 10 [12,211]

5/16/2016* - Buffalo 15 at New England Black Wolves 10 [3,697]

5/21/2016* - Buffalo 20 vs New England Black Wolves 15 [14,255]

5/21/2016* - Saskatchewan 12 vs Calgary 9 [15,192]

5/28/2016*\$ - Saskatchewan 11 at Buffalo 9 [12,692] 6/04/2016*\$ - Saskatchewan 11 at Buffalo 10 [15,182]



			FIRST ROUND	DRAF	T HISTORY		
2016	NLL FIRST ROUND			2011	NLL FIRST ROUND		
No.	Team	Player	From	No.	Team	Player	From
1.	Saskatchewan	Ryan Keenan	Quinnipiac	1	Philadelphia Wings	Kevin Crowley	Stony Brook
2.	Toronto	Challen Rogers	Stony Brook	2	Rochester Knighthawks	Stephen Keogh	Syracuse
3.	Saskatchewan	Mike Messenger	Limestone College	3	Colorado Mammoth	Adam Jones	Canisius
4.	Georgia	Bryan Cole	Maryland	4	Minnesota Swarm	Jordan MacIntosh	R.I.T.
5.	Calgary	Holden Cattoni	Johns Hopkins	5	Rochester Knighthawks	Johnny Powless	Six Nations, ON
5.	Rochester	Josh Currier	Virginia Wesleyan	6	Minnesota Swarm	Evan Kirk	Hobart
7.	Rochester	Kyle Jackson	Michigan	7	Calgary Roughnecks	Travis Cornwall	Coquitlam, BC
8.	New England	Seth Oakes	Albany	8	Colorado Mammoth	Dan Coates	Canisius
9.	Colorado	Zach Herreweyers	Loyola (Md.)				
10.	Georgia	Connor Sellars	Belmont Abbey	2010	NLL FIRST ROUND		
	8			No.		Player	From
2015	NLL FIRST ROUND			1	Rochester Knighthawks	Cody Jamieson	Syracuse
	Team	Player	From	2	Boston Blazers	Kyle Rubisch	Dowling
	Georgia Swarm	Lyle Thompson	Albany	3	Calgary Roughnecks	Curtis Dickson	Delaware
1. 2.	Rochester Knighthawks	Graeme Hossack	Lindenwood	4	Minnesota Swarm	Andrew Suitor	R.I.T.
			Ohio State	5			Bellarmine
3.	Georgia Swarm Calgary Roughnecks	Jesse King Wesley Berg	Denver	6	Rochester Knighthawks	Jarrett Davis	R.I.T.
4.		Chad Tutton			Calgary Roughnecks	Dan MacRae	
5.	Georgia Swarm		North Carolina	7	Boston Blazers	David Brock	Albany
6.	Georgia Swarm	Randy Staats	Syracuse	8	Calgary Roughnecks	Brandon Ivey	Orangeville, ON
7.	Calgary Roughnecks	Reilly O'Connor	Georgetown	9	Buffalo Bandits	Travis Irving	New Westminster, BC
8.	New England Black Wolves		Cornell	10	Rochester Knighthawks	Ryan McClelland	Colgate
9.	Rochester Knighthawks	Brad Gillies	RIT				
					9 NLL FIRST ROUND		
2014	I NLL FIRST ROUND			No.	Team	Player	From
No.	Team	Player	From	1	Rochester Knighthawks	Sid Smith	Syracuse
1.	Edmonton Rush	Ben McIntosh	Drexel University	2	Rochester Knighthawks	Ilija Gajic	Denver
2.	Rochester Knighthawks	Jeremy Noble	University of Denver	3	Minnesota Swarm	Zach Greer	Bryant
3.	Minnesota Swarn	Miles Thompson	University at Albany	4	Colorado Mammoth	Cliff Smith	Denver
4.	Colorado Mammoth	Eli McLaughlin	Coquitlam	5	Colorado Mammoth	Alex Gajic	Denver
5.	Minnesota Swarm	Shane MacDonald	Brampton	6	Toronto Rock	Garrett Billings	Univ. of Virginia
6.	New England	Mark Cockerton	University of Virginia	7	Toronto Rock	Joel Dalgarno	Ohio State
7.	Colorado Mammoth	Robert Hope	Pfeiffer University	8	Boston Blazers	Max Seibald	Cornell
8.	New England	Quinn Powless	Six Nations	9	Edmonton Rush	Corey Small	Univ. of Albany
9.	Buffalo	Brandon Goodwin	Adelphi University	10	Buffalo Bandits	Kyle Clancy	Peterborough, ON
			,	11	Toronto Rock	Stephen LeBlanc	Queens Univ.
2013	R NLL FIRST ROUND			12	Edmonton Rush	Scott Tinning	Brampton, ON
No.	Team	Player	From			0	1 ,
1.	Minnesota Swarm	Logan Schuss	Ohio State University	200	8 NLL FIRST ROUND		
2.	Minnesota Swarm	Iason Noble	Cornell University	No.		Player	From
3.	Colorado Mammoth	Dillon Ward	Bellarmine University	1	Boston Blazers	Daryl Veltman	Hobart College
<i>4</i> .	Minnesota Swarm	Cameron Flint	University of Denver	2	San Jose Stealth	Paul Rabil	Johns Hopkins
5.	Edmonton Rush	Robert Church	Drexel University	3	San Jose Stealth	Rhys Duch	Stony Brook
	Calgary Roughnecks	Tor Reinholdt	Limestone College	4	Edmonton Rush	Jamie Floris	Bellarmine
6. 7.	Minnesota Swarm	Scott Jones	UMBC	5	San Jose Stealth	Kevin Huntley	Johns Hopkins
		,					•
8.	Vancouver Stealth	Cody Bremner	Cornell University	6	Calgary Roughnecks	Curtis Manning	Simon Fraser
9.	Toronto Rock	Ethan O'Connor	Hobart College	7	Colorado Mammoth	Matt Danowski	Duke
				8	Minnesota Swarm	Andrew Watt	Robert Morris
	R NLL FIRST ROUND			9	Philadelphia Wings	Sean Thomson	Bellarmine
No.	Team	Player	From	10	Edmonton Rush	Ryan Campbell	Dowling
1	Edmonton Rush	Mark Matthews	University of Denver	11	Minnesota Swarm	Kevin Buchanan	Ohio State
2	Minnesota Swarm	Brock Sorensen	Ohio State University	12	Portland Lumberjax	Tim Campeau	N.D. de Namur
3	Minnesota Swarm	Kiel Matisz	Robert Morris Univ.	13	Minnesota Swarm	Joe Cinosky	Maryland
4	Minnesota Swarm	Shayne Jackson	Limestone College				
5	Buffalo Bandits	Dhane Smith	Kitchener, ON				
6	Calgary Roughnecks	Joe Resetarits	University of Albany				
7	Calgary Roughnecks	Matthew Dinsdale	Coquitlam, BC				
8	Edmonton Rush	Curtis Knight	Whitby, ON				
9	Colorado Mammoth	Colton Clark	Bellarmine University				
10	Minnesota Swarm	Alex Crepinsek	RIT				
		-					

YEAR-BY-YEAR RESULTS

TEAR DI TEAR RESOLIO							
200	7 NLL FIRST ROUND			200	3 NLL FIRST ROUND		
No.	Team	Player	From	No.	Team	Player	From
1	New York Titans	Jordan Hall	Delaware	1	Vancouver Ravens	Mark Miyashita	Canisus College
2	Philadelphia Wings	Merrick Thomson	Albany	2	Calgary Roughnecks	Taylor Wray	Duke University
3	Boston Blazers	Craig Point	Onondaga C.C.	3	Philadelphia Wings	Ryan Ward	Butler University
4	Calgary Roughnecks	Dane Dobbie	Burnaby, BC	4	Vancouver Ravens	Craig Conn	St. Catharines, ON
5	San Jose Stealth	Frank Resetarits	Albany	5	Rochester Knighthawks	Scott Evans	Peterborough, ON
6	Portland Lumberjax	Tyler Codron	Port Coquitlam, BC	6	Buffalo Bandits	A.J. Shannon	Virginia
7	San Jose Stealth	Tom Johnson	Bellarmine	7	San Jose Stealth	Scott Ranger	Viiginia Victoria, BC
8	Rochester Knighthawks	Matt MacLeod	Orangeville, ON	8	Toronto Rock	Josh Bergey	Salisbury
9	Minnesota Swarm	Justin Norbraten	Bellarmine	9	Philadelphia Wings	Tom Hajek	Victoria, BC
10	Calgary Roughnecks	Peter McFetridge	Burnaby, BC	10	San Jose Stealth	Kelly Hall	Whittier College
11	Boston Blazers	Matt Lyons	Orangeville, ON	11	Arizona Sting	Kyle Nuefield	St. Catharines, ON
12	Chicago Shamrox	Kevin Ross	Canisius	12	Vancouver Ravens	Kevin Olson	Burnaby, BC
13	New York Titans	Mitch Belisle	Cornell	12	variedaver raveris	reviii Olooli	Durinaoj, Do
14	Rochester Knighthawks	Andrew Potter	St. Catharines, ON	enne	2 NLL FIRST ROUND		
1-1	Rochester Ringhthawks	Amarew Totter	ot. Catharines, Orv		Team	Dlavos	From
วกก	6 NLL FIRST ROUND				Toronto Rock	Player Patrick Merrill	
		Dlarran	From	1 2	Columbus Landsharks		Merychurst UMBC
No.		Player		3		Jon Harasym	
1	San Jose Stealth	Ryan Benesch	Kitchener, ON		Buffalo Bandits	Billy Dee Smith	St. Catharines, ON
2	San Jose Stealth	Kyle Sorensen Brett Bucktooth	Bellarmine	4	Columbus Landsharks	Travis Gillespie	Limestone
3	Buffalo Bandits		Syracuse	5	New York Saints	Nick Carlson	Limestone
4	Philadelphia Wings	Geoff Snider	Denver	6	Ottawa Rebel	Peter Veltman	Orangeville, ON
5	PhiladelphiaWings	Ian Llord	St. Catharines, ON	7	Columbus Landsharks	Rory Glaves	St. Catharines, ON
6	Arizona Sting	Mike Grimes	Peterborough, ON	8	Albany Attack	Josh Coffman	Syracuse
7	San Jose Stealth	Paul Dawson	Brampton, ON	9	New York Saints	Chad Culp	Orangeville, ON
8	Philadelphia Wings	Athan Iannucci	Hofstra	10	Toronto Rock	Brian Croswell	Peterborough, ON
9	Calgary Roughnecks	Kyle Wailes	Brown University	11	Rochester Knighthawks	Peter Benedict	Onondaga
10	Rochester Knighthawks	Jack Reid	UMass	12	Columbus Landsharks	Steve Dusseau	Georgetown
11	New York Titans	Brendan Mundorf	UMBC	13	Toronto Rock	John McLellan	Toronto, ON
12	Chicago Shamrox	Josh Wasson	Hartford				
13	Colorado Mammoth	Gary Bining	Ohio State		1 NLL FIRST ROUND		
						Player	From
	S NLL FIRST ROUND		_	1	New York Saints	Gavin Prout	Loyola College
No.		Player	From	2	Calgary Roughnecks	Blaine Manning	Radford
1	PortlandLumberJax	Brodie Merrill	Georgetown	3	New Jersey Storm	Scott Stewart	Drexel University
2	Rochester Knighthawks	Shawn Evans	Bellarmine	4	Columbus Landsharks	Derek Suddons	Hartford
3	Philadelphia Wings	Sean Greenhalgh	Cornell	5	Columbus Landsharks	Ryan Cousins	Toronto, ON
4	Philadelphia Wings	Luke Wiles	Delaware	6	Columbus Landsharks	Spencer Martin	Coquitlam, BC
5	Arizona Sting	Matt Brown	Denver	7	Albany Attack	Brian Kazarian	Orangeville, ON
6	San Jose Stealth	Matt Vinc	Canisius College	8	Vancouver Ravens	Geoff Snider	Burnaby, BC
7	Colorado Mammoth	Dan Carey	Canisius College	9	Columbus Landsharks	Bill Greer	Whitby, ON
8	San Jose Stealth	Jeff Zywicki	UMass	10	Vancouver Ravens	Kevin Hanson	Burnaby, BC
9	Philadelphia Wings	Chad Thompson	Orillia, ON	11	Rochester Knighthawks	Ted Jenner	Mercyhurst
10	Buffalo Bandits	Jeff Shattler	Brampton, ON	12	Toronto Rock	Sandy Chapman	Brampton, ON
11	San Jose Stealth	Ed Brown	Middlebury	13	Ottawa Rebel	Andrew Guindon	Burnaby, BC
	W NU CIDOT BOWNS			000	O MIL FIDOT DOUND		
	4 NLL FIRST ROUND	DI.			O NLL FIRST ROUND	DI.	
No.		Player	From	No.		Player	From
1	Buffalo Bandits	Delby Powless	Rutgers	1	Columbus Landsharks	Tracey Kelusky	Hartford
2	Vancouver Ravens	Rory Glaves	Hartford	2	Buffalo Bandits	Ryan Powell	Syracuse
3	San Jose Stealth	Ryan Boyle	Princeton	3	New York Saints	Ben Prepchuk	Burnaby, BC
4	Arizona Sting	Darren Halls	Orangeville, ON	4	Philadelphia Wings	Jeff Ratcliff	UMBC
5	Philadelphia Wings	Rob Van Beek	Port Coquitlam, BC	5	Columbus Landsharks	Marshall Abrams	Syracuse
6	Minnesota Swarm	Ryder Bateman	Victoria, BC	6	Ottawa Rebel	Jake Lawson	Maple Ridge, BC
7	Vancouver Ravens	Chris McKay	Victoria, BC	7	New York Saints	A. J. Haugen	Johns Hopkins
8	Rochester Knighthawks	Mike Morrison	Brooklin, ON	8	Rochester Knighthawks	Lindsay Plunkett	Burnaby, ON
9	Calgary Roughnecks	Matt Morehouse	Surrey, BC	9	Toronto Rock	Jamie Taylor	Burlington, ON

FIRST ROUND DRAFT HISTORY

1999	NLL	FIRST	ROUND
------	-----	-------	-------

1999 NLL FIRST ROUND				
No.	Team			
1	Rochester Knighthawks			
2	New York Saints			
3	New York Saints			
4	Toronto Rock			
5	Philadelphia Wings			
6	Albany Attack			
7	Philadelphia Wings			
8	Toronto Rock			
9	Rochester Knighthawks			
1000	WILL FURGE DOUND			

Player	From
John Grant, Jr.	Delaware
Gee Nash	Whitby, ON
Mark Frye	Loyola College
John Olson	Burnaby, BC
Greg McCavera	Georgetown
Scott Stewart	Burlington, Ol
Gewas Schindler	Loyola College
Kevin Langdale	RIT
Ben Hunt	RIT

From Delaware Whitby, ON Loyola College Burnaby, BC Georgetown Burlington, ON Loyola College RIT RIT
RIT

1		

No.	Team
1	New York Saints
2	Philadelphia Wings
3	Buffalo Bandits
4	Boston Blazers
5	Rochester Knighthawks
6	Philadelphia Wings

1995 MILL FIRST ROUND

Player	From
Brian Piccola	Johns Hopkins
Matt Dwan	Loyola College
Jason Luke	St. Catharines, ON
Keith Flanigan	Springfield
Derek Collins	Scarborough, ON
Peter Jacobs	Johns Hopkins

No.	Team
1	Rochester Knighthawks
2	Toronto Rock
3	Toronto Rock
4	Baltimore Thunder
5	Rochester Knighthawks
6	Philadelphia Wings

Buffalo Bandits

Player	From
Casey Powell	Syracuse
Kaleb Toth	Burnaby, BC
Rory Graham	Burnaby, BC
Chris Sanderson	Virginia
Brad MacArthur	Brooklin, ON
Jamie Hanford	Loyola College
Matt Disher	New Westminster, BC

1994 MILL FIRST KUUND			
No.	Team	I	
1	Rochester Knighthawks	(
2	Philadelphia Wings	I	
2	D . D1		

1	Rochester Knightnawks
2	Philadelphia Wings
3	Boston Blazers
4	New York Saints
5	Buffalo Bandits

Philadelphia Wings

Player	From
Cam Bomberry	Nazareth College
Ryan Wade	North Carolina
Robert Felt	Springfield
Kevin Lowe	Princeton
Rodd Squire	Six Nations
Scott Reinhardt	Princeton

No.	NLL FIRST ROUND Team	Player	From
1	Baltimore Thunder	Matt Shearer	Loyola College
2	Boston Blazers	Brendan Glass	UMass
3	Ontario Raiders	Ken Millin	Six Nations, ON
4	Syracuse Smash	Jim Rankin	Orangeville, ON
5	New York Saints	Tom Wreggitt	Peterborough, Ol
6	Philadelphia Wings	Rusty Kruger	Orangeville, ON
7	Buffalo Bandits	Casey Zaph	Peterborough, Ol
8	Buffalo Bandits	Marty O'Brien	Whitby, ON
1996 MILL FIRST ROUND			
.500	1000 MILL I MOI MOUND		

From
Loyola College
UMass
Six Nations, ON
Orangeville, ON
Peterborough, ON
Orangeville, ON
Peterborough, ON
Whitby, ON

1993 MILL FIRST KUUNU		
No.	Team	Player
1	Philadelphia Wings	John Webs
2	Boston Blazers	Andy Tow
3	Detroit Turbos	Greg Van
1	New York Saints	Mark Mill
5	Philadelphia Wings	David Mor
5	Buffalo Bandits	Gil Nieuw
	MILL FIRST DOUMD	

Player	From
John Webster	North Carolina
Andy Towers	Brown University
Greg Van Sickle	N/A
Mark Millon	UMass
David Morrow	Princeton
Gil Nieuwendyk	N/A
·	

1996	MILL FIRST ROUND
No.	Team

110.	Icain
1	New York Saints
2	Baltimore Thunder
3	Rochester Knighthawks
4	Boston Blazers
5	Philadelphia Wings
6	Buffalo Bandits

Player	From
Tim Langton	Towson State
Brian Dougherty	Maryland
Cory Bomberry	Six Nations
Chris Panos	Hofstra
Greg Traynor	Virginia
Mike Murray	Orangeville, ON


1992 MILL FIRST ROUND No. Team Player From Pittsburgh Bulls Jim Buczek North Carolina Boston Blazers Dave Donovan Duke University Baltimore Thunder Jim Blanding Loyola College North Carolina New York Saints Steve Huff Detroit Turbos Bill Callan N/A **Buffalo Bandits** Tom Marechek Syracuse



2 3

5

NEEK	GAME#	DAY	DATE	AWAY	HOME	LOCAL	WEEK	GAME#	DAY	DATE	AWAY	HOME	LOCAL
	1	Thursday	29-Dec-16	TOR	RCH	7:30	10	42	Saturday	4-Mar-17	BUF	RCH	1:00
	2	Friday	30-Dec-16	COL	BUF	7:30	10	43	Saturday	4-Mar-17	GRG	CGY	7:00
	3	Friday	6-Jan-17	VAN	CGY	7:00	10	44	Saturday	4-Mar-17	SSK	VAN	8:00
	4	Saturday	7-Jan-17	SSK	GRG	7:05	11	45	Saturday	11-Mar-17	CGY	TOR	7:00
	5	Saturday	7-Jan-17	VAN	COL	7:00	11	46	Saturday	11-Mar-17	COL	SSK	7:30
	6	Saturday	7-Jan-17	NE	RCH	7:30	11	47	Sunday	12-Mar-17	VAN	COL	7:00
	7	Saturday	14-Jan-17	CGY	VAN	7:00	11	48	Sunday	12-Mar-17	GRG	NE	1:00
	8	Saturday	14-Jan-17	GRG	BUF	7:30	12	49	Friday	17-Mar-17	CGY	GRG	7:35
	9	Saturday	14-Jan-17	NE	COL	7:00	12	50	Friday	17-Mar-17	COL	TOR	7:30
	10	Saturday	14-Jan-17	SSK	TOR	7:00	12	51	Friday	17-Mar-17	RCH	NE	7:30
	11	Friday	20-Jan-17	CGY	COL	7:30	12	52	Friday	17-Mar-17	BUF	VAN	7:30
	12	Friday	20-Jan-17	NE	GRG	7:35	13	53	Friday	24-Mar-17	TOR	GRG	7:35
	13	Saturday	21-Jan-17	RCH	SSK	7:30	13	54	Friday	24-Mar-17	CGY	SSK	7:30
	14	Saturday	21-Jan-17	VAN	BUF	7:30	13	55	Saturday	25-Mar-17	BUF	RCH	7:30
	15	Friday	27-Jan-17	VAN	SSK	7:30	13	56	Saturday	25-Mar-17	SSK	COL	7:00
	16	Saturday	28-Jan-17	COL	CGY	7:00	13	57	Saturday	25-Mar-17	VAN	TOR	7:00
	17	Saturday	28-Jan-17	GRG	VAN	7:00	13	58	Sunday	26-Mar-17	NE	CGY 1:	00/Flex to Sat
	18	Saturday	28-Jan-17	RCH	TOR	7:00	14	59	Friday	31-Mar-17	TOR	VAN	7:30
	19	Saturday	28-Jan-17	BUF	NE	7:00	14	60	Saturday	1-Apr-17	COL	GRG	7:05
	20	Friday	3-Feb-17	BUF	TOR	7:30	14	61	Saturday	1-Apr-17	SSK	BUF	7:30
	21	Friday	3-Feb-17	RCH	NE	7:30	14	62	Saturday	1-Apr-17	CGY	RCH	7:30
	22	Saturday	4-Feb-17	SSK	CGY	7:00	14	63	Sunday	2-Apr-17	TOR	NE	1:00
	23	Saturday	4-Feb-17	GRG	COL	7:00	15	64	Friday	7-Apr-17	GRG	NE	7:30
	24	Saturday	11-Feb-17	NE	GRG	7:05	15	65	Saturday	8-Apr-17	BUF	CGY	7:00
	25	Saturday	11-Feb-17	SSK	RCH	7:30	15	66	Saturday	8-Apr-17	VAN	SSK	7:30
	26	Sunday	12-Feb-17	TOR	CGY	2:00	16	67	Friday	14-Apr-17	BUF	TOR	7:30
	27	Sunday	12-Feb-17	COL	VAN	7:00	16	68	Saturday	15-Apr-17	CGY	VAN	7:00
	28	Friday	17-Feb-17	GRG	TOR	7:30	16	69	Saturday	15-Apr-17	BUF	GRG	7:05
	29	Friday	17-Feb-17	NE	BUF	7:30	16	70	Saturday	15-Apr-17	NE	SSK	7:30
	30	Saturday	18-Feb-17	TOR	RCH	7:30	16	71	Saturday	15-Apr-17	RCH	COL 7	:00/Flex to Fr
	31	Saturday	18-Feb-17	VAN	CGY	7:00	17	72	Saturday	22-Apr-17	TOR	SSK	7:30
	32	Saturday	18-Feb-17	COL	SSK	7:30	17	73	Saturday	22-Apr-17	COL	VAN	7:00
	33	Sunday	19-Feb-17	RCH	GRG	6:05	17	74	Saturday	22-Apr-17	NE	RCH	7:30
	34	Sunday	19-Feb-17	BUF	NE	1:00	17	75	Saturday	22-Apr-17	GRG	BUF 7	:30/Flex to Fr
	35	Saturday	25-Feb-17	TOR	BUF	7:30	18	76	Friday	28-Apr-17	GRG	RCH	7:30
	36	Saturday	25-Feb-17	RCH	VAN	7:00	18	77	Friday	28-Apr-17	SSK	COL 7:	30/Flex to Su
	37	Saturday	25-Feb-17	CGY	SSK	7:30	18	78	Saturday	29-Apr-17	RCH	GRG	7:05
	38	Sunday	26-Feb-17	COL	NE	1:00	18	79	Saturday	29-Apr-17	SSK	CGY	7:00
	39	Friday	3-Mar-17	NE	TOR	7:30	18	80	Saturday	29-Apr-17	TOR		:30/Flex to Fr
	40	Friday	3-Mar-17	RCH	BUF	7:00	18	81	Saturday	29-Apr-17	VAN	NE	7:00
)	41	Eridov	3 Mar 17	CCV	COI	7:30				1			





NATIONAL NLLTV.COM

GETALL THE ACTION, ALL THE TIME!

