



# 2016 ROCHESTER KNIGHTHAWKS MEDIA GUIDE

### INTRODUCTION

### TABLE OF CONTENTS

| INTRODUCTION                      |    |
|-----------------------------------|----|
| Table of Contents/Staff Directory | 1  |
| COACHES AND STAFF BIOS            |    |
| Curt Styres                       | 2  |
| Paul Gait                         | 3  |
| Jody Gage                         | 4  |
| Ted Nolan                         | 5  |
| Mike Hasen                        | 6  |
| Jason Johnson                     | 7  |
| Paul Day                          | 8  |
| Andy Secore                       | 9  |
| Pat O'Toole                       | 10 |
| Stephen Lobsinger                 | 11 |
| Mike Accursi                      |    |
| Tom Cincebox                      | 13 |
| Chris Driscoll                    |    |
| Craig Rybczynski                  |    |
| Lacrosse Staff/Support Staff      | 16 |
| 2016 ROSTER                       | 17 |
| PLAYER BIOS                       |    |
| Adam Bomberry                     | 18 |
| Scott Campbell                    |    |
| Dan Dawson                        |    |
| Paul Dawson                       | 21 |
| Dylan Evans                       |    |
| Brad Gillies                      |    |
| Angus Goodleaf                    |    |
| Jordan Hall                       |    |
|                                   |    |

| Graeme Hossack              | 26 |
|-----------------------------|----|
| Cody Jamieson               | 27 |
| Stephen Keogh               |    |
| Mike Kirk                   |    |
| lan Llord                   | 30 |
| Greg Longboat               | 31 |
| Joel Matthews               |    |
| Craig Point                 | 33 |
| Joe Resetarits              | 34 |
| Derek Searle                | 35 |
| Brad Self                   | 36 |
| Scott Self                  | 37 |
| Sid Smith                   | 38 |
| Brandon Styres              | 39 |
| Jon Sullivan                | 40 |
| Ty Thompson                 | 41 |
| Matt Vinc                   | 42 |
| Cory Vitarelli              | 43 |
| Joe Walters                 | 44 |
| BLUE CROSS ARENA            | 45 |
| 2015 REVIEW                 |    |
| Schedule/Results            | 46 |
| Regular Season Statistics   |    |
| Playoff Statistics          |    |
| Game-by-Game Summaries      |    |
| Regular Season Highs & Lows |    |
| - g                         |    |

Webcasts

| NATIONAL LACROSSE LEAGUE        |         |
|---------------------------------|---------|
| 2015 Review                     | 53      |
| Career & Single-Season Records  |         |
| Year-by-Year Standings          |         |
| HISTORY AND RECORDS             |         |
| Year-by-Year Records            | 61      |
| All-Time Records vs. Opponents  | 62      |
| Regular Season Highs & Lows     |         |
| Playoff Highs & Lows            |         |
| Single-Season Records           |         |
| Regular Season Career Records   | 66      |
| Playoff Career Records          |         |
| All-Time Results                |         |
| Year-by-Year Statistics         | 71-110  |
| All-Pro Selections/Team Awards  |         |
| All-Time Award Winners          | 112-113 |
| All-Time Regular Season Scoring |         |
| All-Time Playoff Scoring        |         |
| Alumni                          |         |
| Draft History                   |         |
| MEDIA INFORMATION               |         |
|                                 | 101     |
| Media Guidelines                |         |
| NLL PR Directory                |         |
| Media Directory                 | 122-123 |
|                                 |         |

|                                      | •                    |
|--------------------------------------|----------------------|
| FRONT OFFICE                         |                      |
| Owner/General Manager                | Curt Styres          |
| Vice President of Lacrosse           | Paul Gait            |
| Vice President of Operations         | Tracy Johnson        |
| Vice President of Player Personnel   | Jody Gage            |
| Vice President of Sales              | John Catalano        |
| Special Advisor                      | Ted Nolan            |
| Director of Communications           | Craig Rybczynski     |
| Director of Tickets                  | Nate Snyder          |
| Manager of Ticket Operations         | Ben Cerow            |
| Community Relations Liaison          | Joe Walters          |
| Account Executive                    | Charlie Ragusa       |
| Account Executive                    | Colton Seeberg       |
| Account Executive                    | Matthew Stathopoulos |
| Business Services Manager            | Avery Light          |
| Finance and Administration           | Suzanne Marr         |
| Graphic Designer                     | Pedro Ugalde         |
| COACUMO OTAFF# ACROOCE CURRORT OTAFF |                      |

Suzanne Marr Pedro Ugalde **COACHING STAFF/LACROSSE SUPPORT STAFF** Head Coach Mike Hasen **Assistant Coach** Jason Johnson Paul Day **Assistant Coach Assistant Coach** Pat O'Toole **Assistant Coach** Andy Secore Stephen Lobsinger **Assistant Coach** Team Operations/Assistant Coordinator Mike Accursi Lacrosse Operations Stu Brown American NCAA Scout Brian Hobart Ontario Scout Chris Driscoll Bruce Clark and Kevin Hill Western Scouts Director of Player Relations Tom Cincebox Team Orthopedic Surgeon Dr. Ilya Voloshin **General Practitioner** Dr. Mark Mirabelli **Team Chiropractor** Dr. Donald Dudley Team Massage Therapist Jennifer Maher Assistant Trainer & Equipment Manager Dave Sowden **GENERAL INFORMATION** 

Executive Offices. Rochester Knighthawks LLC 144 Exchange Blvd., Suite 102, Rochester, NY 14614 Telephone/Executive Offices (585) 454-HAWK (4295) Fax Number (585) 454-6614 www.knighthawks.com Website knighthawkslacrosse@gmail.com E-Mail Home Turf Connors & Ferris Field at The Blue Cross Arena Dimensions of Rink 197' x 85' Seating Capacity 10,424

Location of Press Box Suite Level Club Colors Teal, Purple and White Home Uniforms Base - White; Trim - Purple, Teal Base - Teal; Trim - White, Purple Road Uniforms \$15, \$20, \$25 and \$28 Ticket Prices Home Game Times 7:30 and 8:00 p.m. TV Station Time Warner Cable Sports Channel Radio Station 107.3 The Bull

www.1073thebull.com



# **CURT STYRES**

**Owner/General Manager** 

Over the past seven seasons, the Rochester Knighthawks have experienced their greatest period of success in the team's 21-year history. One of the big reasons for the Knighthawks continued excellence has been the arrival of Curt Styres.

The owner and general manager of the second oldest team in the National Lacrosse League purchased majority ownership of the Knighthawks in June of 2008. Styres immediately went to work overhauling the roster and making key additions to his management team and lacrosse operations staff. The result has been unprecedented success on and off the floor.

In 2016, he will enter his eighth season as the owner of the Knighthawks, and seventh as the team's general manager. Since his first season with the team in 2009, the Knighthawks have been the most consistent team in the nine-team NLL. Rochester has made the postseason in six of Styres' seven seasons and won a league-record three straight Champion's Cups from 2012-14.

His formula for success has been based on a family atmosphere and a culture of winning. Styres has surrounded himself with a Hall of Fame coaching staff, which is led by head coach Mike Hasen. Hasen is one of three Knighthawks Hall of Famers on the Rochester bench, joining assistant coaches Paul Day and Pat O'Toole. They are complemented by assistant coaches and rising stars Jason Johnson and Andy Secore. His lacrosse staff also includes Knighthawks Hall of Famer Jody Gage, who is the team's VP of Player Personnel. Former Knighthawks and future Hall of Famers Mike Accursi and Chris Driscoll have also been valuable assets to team operations and the scouting department.

The product on the floor has also benefited from Styres' keen eye for talent. With a solid core of players, led by team captain Sid Smith, the Knighthawks have become the dominant team of this decade. No team has won more Cups (3) or more playoff games (12) since 2010. The team has also won 18 league year-end awards and earned eight All-Pro honors. In 2014, Cody Jamieson became the second Knighthawk to capture the NLL MVP award and Matt Vinc won his league-record fifth Goaltender of the Year award in 2015. Styres won two of those awards, capturing NLL GM of the Year and Executive of the Year honors in 2011.

The team's success on the turf translated into success at the box office with an increase in ticket sales. In the summer of 2015, the Knighthawks added over 900 season ticket holders. Their greatest offseason increase has the team closing in on 3,000 season ticket holders for the first time since the late 90s. Last season, Rochester ended its regular season schedule with the two highest attended games of the season, drawing crowds of over 7,900 and 8,500 respectively.

This past season, the Knighthawks also made great strides to reach out to the community and its local heroes. One of the new policies was admitting military members, past and present, to all home games for free. Keeping with that theme, the Knighthawks put a twist on Fan Appreciation Night to end the season. The team instead held a Military Appreciation Night, which drew a season-high crowd of 8,535 and included veterans from WWII, Korea, Vietnam, Desert Storm, and Operation Enduring Freedom and Operation Iraqi Freedom. The team also raised funds for Veterans Count and Honor Flight Rochester through the sale of military T-shirts.

Under Styres, the team has become one of the most generous sports teams in Rochester. At the Knighthawks Annual Give Back charitable fundraising event, 21 charities received net proceeds for their causes through the sale of Knighthawks tickets. The K-Hawks also raised \$7,000 through their annual jersey auction to benefit Urology Associates of Rochester's mission of fighting prostate cancer. In

addition, the team donated tickets to dozens of local charities, including Strong Hospital, Happiness House, Big Brothers Big Sisters, American Lung Association, Golisano Children's Hospital and Catholic Charities.

The Knighthawks have continued to make strides in reaching their younger fans. In 2015 alone, Healthy Hawks and the "We Got Your Back" anti-bullying program engaged over 5,200 students at 30 school appearances. Healthy Hawks educates students on the importance of maintaining a healthy lifestyle, while the anti-bullying effort teaches kids the signs of bullying and where to go for help. Anti-bullying, which has been a cornerstone program since 2012, has reached over 15,000 kids over the last three seasons with forward Joe Walters serving as the spokesperson. In 2015, the team added Lacrosse 101 to their community roster to introduce the game to local kids.

The Knighthawks also launched their own lacrosse camps with Walters serving as the head instructor. Under his direction, the team took the camps in-house and ran two boys and one girls summer camp in 2015. The Knighthawks also held three box lacrosse specific camps during the season, which included a camp for kids in the Seneca Nation. The team continued to support Breaking Barriers Lacrosse, which offers an alternative to those who are unable to play in mainstream lacrosse. The program is the first adaptive lacrosse program in New York.

Styres' success should not surprise anyone, as he has become accustomed to building winning products and franchises. He began his first business back in 1991, owning a gas station and variety store. From there, he went on to become a founding partner in Grand River Enterprises in 1993. Currently, Grand River Enterprises is the largest native-owned company in Canada. It's the No. 1 exporter in Canada in its field and the seventh-largest in North America.

Driven by the need to give back to his community, Styres and his business partners founded the "Dreamcatcher Fund" to aid native youth in education and athletics. Thousands of people have been helped by the fund with over 1,100 applications coming in each year. He also built a school for kindergarten through 12th grade students in the Iroquois Lacrosse Arena (ILA). The ILA was built in 2004 with support of Styres. The \$7 million arena in Six Nations has hosted international and local sporting events, while producing numerous professional All-Pros and nearly a dozen championships.

Styres has also displayed his generosity to the Knighthawks' fanbase. That was especially true during the 2015 campaign, which was known as the Year of the Seventh Man. The season began with Styres presenting Paul Graham with an authentic NLL Championship Ring from the three-peat season. He made the presentation to the winner of the "Knighthawks' "7th Man Championship Ring Raffle" on the field during halftime of Rochester's home preseason game. On opening night, Styres also invited over a dozen season ticket holders to escort the Champion's Cup onto the turf for a special pregame ceremony.

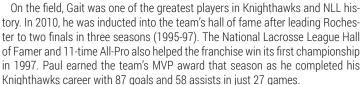
To cap off the season, he once again chartered buses to a road playoff game. In a repeat of 2012, the Knighthawks booked fan buses to a playoff game in Toronto. Over 250 fans rode on the buses, along with several hundred more arriving from Rochester and southern Ontario, to cheer on the Knighthawks at the Air Canada Centre.

The 2016 campaign should be another exciting season in Rochester with Styres at the helm. Powered by his love and passion for the game of lacrosse, he has driven the growth of the sport throughout western New York, southern Ontario and his home in Six Nations. It is that same desire that has made the Knighthawks one of the most competitive and entertaining teams in Rochester.



operational matters.

### **PAUL GAIT** Vice President of Lacrosse



in 1997, 2012 and 2013. In his role with the Knighthawks, he serves as a member of the senior management team, and works with the general manager to assure the overall successful management of all business and lacrosse operations. Further, Gait is the Knighthawks alternate governor and the primary liaison with the NLL on lacrosse

of Lacrosse. In 2014, he won his fourth National Lacrosse League Champion-

ship with the Knighthawks, winning previous Champion's Cups with Rochester

His additional responsibilities include overseeing player recruitment, travel and practice schedules, preparing annual budgets for lacrosse operations, scouting and serving an integral role in ticket sales, corporate sales, marketing and community relations on behalf of the Knighthawks.

Prior to making the move to the front office, he served as the Knighthawks' head coach for two seasons (2009-10). During his tenure, he guided the Knighthawks to a 14-18 record and a berth in the 2009 NLL Playoffs. He was hired in December of 2008 as the franchise's fifth head coach.

Those three seasons were part of an unprecedented 13-year playing career that began in 1991 and ended in 2005. Gait played in 128 regular season games for teams in Detroit, Philadelphia, Rochester, Syracuse, Washington and Colorado. In Syracuse, he was also the Director of Player Personnel. He won titles in 1991 (Detroit), 1994 (Philadelphia) and 1997 (Rochester), and was named the league's MVP in 2002. He was an eight-time First Team All-Pro and a three-time Second Team All-Pro. He ranks ninth all-time in league history in goals (410), and finished his career with 712 points.

Gait led the league in goals in four seasons (1991, 1992, 1994, and 2002). He was also outstanding in the playoffs, scoring a record-setting eight goals in the 1994 Championship Game for the Philadelphia Wings, the most goals ever scored in a league championship game. Gait also holds the record for most career championship game goals with 23. After retiring following the 2002 season, Gait, made a brief comeback with the Colorado Mammoth in order to play again professionally with his brother Gary, who retired in 2005.

To go along with his three NLL titles, Gait captured an additional nine championships in his career. He earned a Minto Cup in 1998 with the Esquimalt-Victoria Legion, and won four Mann Cups: 1990 with Brooklin, 1994 and 1995 with Six Nations and 1999 with Victoria. In 2001, Gait helped the Long Island Lizards win the inaugural Major League Lacrosse championship. At the collegiate level, he earned First Team All-American honors from 1988 to 1990 and helped Syracuse win three straight national championships.

He was named the NCAA Tournament's Most Outstanding Player in 1989 and was named to the USILA North-South All-Star Game in 1990. Gait played for the Canadian National Team in the ILF World Championships in 1990, 1994, 1998 and 2002, earning All-World recognition in 1994. Lacrosse Magazine named him to its All-20th Century Team and the NCAA named him to its 25th Anniversary Team. In 2003-04, he was named to the Knighthawks' All-Time Team. In 2005, both brothers were inducted into the United States Lacrosse National Hall of Fame. In 2006, Paul and Gary were also among the five charter members to be voted into the National Lacrosse League Hall of Fame.

In November 2011, Gait joined Team 22 as its president and co-owner. Team 22, under the Under Armour® banner, designs, manufactures and distributes lacrosse equipment. Under Armour® stands as a world-wide developer, marketer, and distributor of branded performance apparel, footwear, and accessories. Gait added instant credibility to Team 22 after a remarkable playing career and a successful business career in the lacrosse equipment manufacturing industry. Gait has 20 years of industry experience, most recently serving as the president of deBeer and Gait Lacrosse. In 2013, the NLL named Team 22 as the league's official equipment supplier.

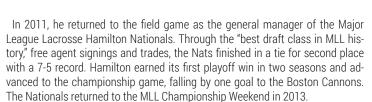


### **PERSONAL**

Married: wife: Cathleen.



# JODY GAGE Vice President of Player Personnel



Gage's first stint in the MLL was with Rochester Rattlers. In seven seasons, the Rattlers also advanced to the MLL Semifinals in 2001, 2004, 2005 and 2007, and captured the 2008 Steinfeld Cup.

Gage officially rejoined the Rochester Knighthawks management team on September 29, 2010, as the Vice President of Player Personnel. In this position, he works closely with Owner and General Manager Curt Styres and the scouting staff. Gage offers input into the day-to-day decision making for the Knighthawks team. He also remains a key point of contact for the Knighthawks on all team business matters in Rochester. In 2014, he became only the second person in team history to win all five Championships (1997, 2007, 2012-14), joining Tom Cincebox.

Jody Gage is the only person to grace the Hall of Fames for two Rochester professional sports teams: the Knighthawks and the Rochester Americans. Gage served as the Knighthawks general manager for 12 seasons and built the organization into a lacrosse dynasty (1997-2008). Rochester advanced to five championship games and won two titles during his tenure. In 2007, he assembled a Knighthawks team that won a league record 17 games and suffered only two losses. Rochester also won 15 straight games, which is the second most in NLL history, en route to the championship. Rochester won 12 straight games to close the regular season and tied for the best single-season record by any team after the NLL switched to the 16-game schedule.

He had a hand in drafting future superstars John Grant, Casey Powell, Curt Malawsky, Josh Sanderson and Colin Doyle. He also was a masterful GM when it came to trades, acquiring notable players such as Mike Accursi, Chris Schiller, Steve Toll and Shawn Williams during his tenure.

Gage was inducted into the Amerks Hall of Fame in 1999 and is only one of three players to have his number retired. He stands as the Amerks' all-time leader in games played, goals, assists and points. He also holds numerous team and American Hockey League records. He was inducted into the AHL Hall of Fame in 2006. After retiring from hockey, he moved into the front office where he still works for the Amerks Director of Strategic Planning. He was the team's general manager from 1997 to 2009 and was the assistant GM when the Amerks won their sixth Calder Cup in 1996.

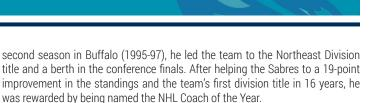
#### **PERSONAL**

He lives in Chili with his wife, Charlotte, and daughter, Stefanie. His son, Ryan, resides in Rochester and works in real estate.





# TED NOLAN Special Adviser



Ted Nolan has been a member of the Rochester Knighthawks family for the past seven years. For five of those seasons, Nolan has served as the Knighthawks Special Advisor. Nolan joined Owner Curt Styres during the 2009-10 season, as he returned to Rochester to serve as the team's Vice President of Hockey Operations. In 2011, he took on his current role as the Special Advisor to the organization.

In 2012, he achieved two milestones as his son Jordan won the Stanley Cup with the Los Angeles Kings one month after the Knighthawks won the 2012 Champion's Cup. Nolan earned his second NLL Championship Ring in 2013, as the Knighthawks won back-to-back titles. In 2014, he celebrated two championships as Jordan won his second Stanley Cup with the Kings and Rochester made NLL history by winning its league-record third straight Champion's Cup.

It was a season to remember for Nolan, who not only coached the Latvian men's national ice hockey team at the 2014 Winter Olympics, but he returned to the National Hockey League. On November 13, 2013, Nolan was hired as the interim head coach of the Buffalo Sabres. In his second stint in Buffalo, he coached the Sabres for two seasons, 2013-14 and 2014-15.

Since his days in Rochester, Nolan has enjoyed success as a player, coach and humanitarian. His resume includes six seasons as a head coach in the National Hockey League, the Jack Adams Trophy as NHL Coach of the Year, a Calder Cup championship, a Memorial Cup title and numerous honors for his philanthropic efforts.

Nolan was born in Garden River First Nation just outside Sault Ste. Marie, Ontario, and played for the Soo Greyhounds of the Ontario Hockey League. The left winger was selected by the Detroit Red Wings in the fifth round (78th overall) of the 1978 NHL Amateur Draft. His pro career spanned eight seasons, most of them in the American Hockey League (1978-85). He played in 374 AHL games with teams in Adirondack, Rochester and Baltimore. During that time, Nolan also appeared in 78 NHL games between the Detroit Red Wings and Pittsburgh Penquins.

He broke into the pros with the Kansas City Red Wings of the Central Hockey League in 1978-79, before spending the next five seasons with the Adirondack Red Wings. In 1980-81, he was a member of the Red Wings' Calder Cup championship team. He appeared in 299 games with the Red Wings from 1979-84 and recorded 84 goals, 126 assists and 455 penalty minutes. Nolan played in 60 NHL games with Detroit and scored five goals, added 15 assists and collected 71 penalty minutes. While with the Detroit organization, he befriended another rising star, Jody Gage. The two played together for five seasons before Nolan departed for the Buffalo Sabres/Rochester Americans in 1984-85.

Nolan, a former captain with the Amerks, finished his only season in Rochester sixth on the team in points (62) and third in penalty minutes (152). He ended his playing career in 1985-86 as he split time with the AHL Baltimore Skipjacks and the NHL's Pittsburgh Penguins.

He returned to the Sault Ste. Marie Greyhounds as an assistant coach and then became head coach in 1988, as a mid-season replacement. He remained with the Greyhounds until the end of the 1994 season. Nolan led the Greyhounds to three consecutive Memorial Cup tournament berths, winning the Memorial Cup in 1993.

Nolan was promoted to the NHL following the 1993-94 season, taking an assistant job with the Hartford Whalers. The next season, he accepted the head coach coaching position with the Buffalo Sabres, where he had his best success. In his

He returned to competitive coaching after an eight-year absence as the head coach and director of hockey operations for the Moncton Wildcats of the Quebec Major Junior Hockey League. In 2005-06, he led Moncton to its first-ever President Cup as QMJHL champion, finishing first overall in the regular season at 52-15-0-2. The Wildcats advanced to the finals of the Memorial Cup where they finished runner-up to the Quebec Remparts. For his efforts, he was named the QMJHL All-Star head coach and the league's General Manager of the Year.

He returned to the professional ranks in 2006 with the NY Islanders after a nine-year layoff from coaching in the NHL and confounded experts by leading the team to the Stanley Cup Playoffs. In a March 2008 Sports Illustrated player survey, he was rated second to only Detroit's Mike Babcock as the coach players would most like to play for. In two seasons on Long Island, he guided the Islanders to a record of 73-68-0.

Away from the rink, Nolan has devoted himself to First Nations causes, including teaching hockey to First Nations children. His work in this area earned him numerous awards, including the National Aboriginal Achievement Award, the Sault Ste. Marie Medal of Merit, the Order of Ontario (1991), Sault Ste. Marie Kiwanis Citizen of the Year and in 1986 he was chosen as a role model in the National Native Alcohol and Drug Abuse Program. He has also received an honorary diploma for human relations from Niagara College (1997) and accepted an honorary doctorate degree in law from Laurentien University (2002).

Nolan is an active member in the Aboriginal community and in 2003 established the Ted Nolan Foundation in honor of his late mother, Rose. The Ted Nolan Foundation is "committed to the healing process to renew and revitalize the mind, body and spirit of young people." They are committed to helping train a new cadre of Aboriginal leaders today, to take their rightful place in Canadian society tomorrow. The foundation also helps develop programs at the community level for First Nations youth in communities no matter how isolated or poverty stricken. The Ted Nolan Foundation raises scholarship funds for First Nation women wishing to complete their education.

Ted and his wife Sandra reside in Garden River First Nation and are the proud parents of Brandon, a former player with the Carolina Hurricanes organization; and Jordan, a member of the Los Angeles Kings organization.



# **MIKE HASEN**

Head Coach • Sixth Season
Date of Birth: June 19, 1972 • Place of Birth: Toronto, Ontario
Hometown: Toronto, Ontario • College/University: Brock University

Head coach Mike Hasen enters the 2016 season after leading the Rochester Knighthawks to a fifth straight postseason appearance. In 2015, Hasen was once again a finalist for NLL Coach of the Year, following a 12-6 season and a return back to the East Division Finals. His defense was also the stingiest in the league, allowing a league-low 173 goals against.

In five seasons behind the Rochester bench, he has a 51-33 regular season record and a 12-5 postseason mark. From 2012-14, he also made National Lacrosse League history by winning three straight Champion's Cups. For his efforts the past several seasons, the Knighthawks voted Hasen the winner of the 2015 Wolf Pack Award, which goes to the person who has shown outstanding dedication and commitment to the team.

In 2014, Hasen led Rochester to the top of the East Division with a 14-4 record, which was the second best mark in the NLL. Rochester went 12-1 in the division and posted an 8-1 record at home. The Knighthawks allowed 167 goals, second-fewest in the league, and boasted two players in the league's top five for scoring, including the NLL's leading scorer. He capped off the season by defeating the Calgary Roughnecks in the NLL Championship Series.

In 2013, he became the first Rochester coach to lead his team to consecutive titles, following an 11-10 victory over the Washington Stealth in the Champion's Cup Finals. In 2012, he guided Rochester to its first NLL Championship since the 2007 season.

On September 14, 2010, Hasen became the club's sixth head coach. Prior to his promotion, he spent two seasons as an assistant under Paul Gait (2009-10). He moved behind the bench after a stellar 13-year playing career, which included nine seasons in Rochester (1999-2007).

In 2011, he made league history with his selection as the NLL Coach of the Year, becoming the first rookie head coach to win the Les Bartley Award. That season, the Knighthawks returned to the playoffs for the first time since the 2009 campaign. The team ended the regular season on a four-game road winning streak and finished in a three-way tie for first in the East Division at 10-6.

In February of 2011, Hasen was inducted into the Knighthawks Hall of Fame for his work as a player. He helped anchor the Rochester defense from 1999 to 2007, ending his career by winning the 2007 Champion's Cup. At the time of his retirement, he ranked fifth in games played (114), loose balls (575) and penalty minutes (188). He served as the team captain for five seasons (2002-03 to 2007). In his career, he played in 150 games and recorded 23 goals, 82 assists and 704 loose balls. He was also named the team MVP in 2003-04 and was a two-time winner of the team's Unsung Hero Award (2000-01 to 2001-02) and a three-time recipient of the Knighthawks' Best Defenseman honor.

Hasen was also named to the Canadian All-Star team for the inaugural NLL All-Star Game in 1999. Prior to arriving in Rochester, he played with the Buffalo Bandits from 1996 to 1999. He tallied 45 points (10+35) in four seasons with Buffalo and was honored as the Bandits' top defensive player in 1997. He was also selected the Unsung Hero of Buffalo's 1996 MILL championship team.

Hasen also excelled in the Ontario Lacrosse Association's Major Series. He was a member of the 2003 and 2004 OLA champions during his playing days. He also captained the Mann Cup champion Excelsiors in 1998 and 2002. Hasen won the Merv McKenzie Award as the Most Valuable Defensive Player four times. In the summer of 2008 and 2009, Hasen was the defensive coach for the OLA Senior "A" Brampton Excelsiors, as the team captured back-to-back Mann Cups.



Hasen was elevated to head coach of Brampton and in his first season, he led the Excelsiors to within one win of the 2010 Mann Cup Finals. In 2011, he capped off an amazing year by leading the third-place Brampton Excelsiors to a Major Series Lacrosse crown and the 2011 Mann Cup Championship. In 2015, he took the Peterborough Lakers to the Mann Cup. Later that summer, he coached Team England to a fifth-place finish at the FIL World Indoor Lacrosse Championship.

#### **PERSONAI**

Married: wife, Melissa; son, Austin; daughters Karlie and Lexie. He owns and operates The Box Lacrosse Store.

### **Regular Season Record**

| Year    | Team      | W  | L  | Finish                              |
|---------|-----------|----|----|-------------------------------------|
| 2011    | Rochester | 10 | 6  | Tied for first in the East Division |
| 2012    | Rochester | 7  | 9  | Second Place in the East Division   |
| 2013    | Rochester | 8  | 8  | Second Place in the East Division   |
| 2014    | Rochester | 14 | 4  | First Place in the East Division    |
| 2015    | Rochester | 12 | 6  |                                     |
| Totals: |           | 51 | 33 |                                     |

### **Playoff Record**

| Totals: |           | 12 | 5 |                          |
|---------|-----------|----|---|--------------------------|
| 2015    | Rochester | 2  | 2 | East Division Finals     |
| 2014    | Rochester | 4  | 2 | Won Champion's Cup       |
| 2013    | Rochester | 3  | 0 | Won Champion's Cup       |
| 2012    | Rochester | 3  | 0 | Won Champion's Cup       |
| 2011    | Rochester | 0  | 1 | East Division Semifinals |
| Year    | Team      | W  | L | Finish                   |



# **JASON JOHNSON**

Assistant Coach • Sixth Season Date of Birth: April 22, 1972

Place of Birth: Six Nations • Hometown: Six Nations



Johnson has immersed himself in the sport as a professional coach and as the Arrow Express Sports Lacrosse Director. In 2015, he won a gold medal as an assistant coach with Team Ontario at the U15 field nationals. Later that summer, he was once again a scout for the Iroquois, but this time won a silver medal at the 2015 FIL World Indoor Lacrosse Championship. In October, Johnson worked alongside his daughter Tawnie, as an assistant coach, and led the Western Mustangs women's lacrosse team to their fifth straight Ontario University Athletics (OUA) championship.

In 2013, Johnson served as the head coach of the Team Iroquois midget box team, and guided the 15- to 16-year-olds to a silver medal at the STX Midget Lacrosse Championship of Canada. The previous summer, he led the Six Nations Bantams to the gold medal at the 2012 Provincials. Johnson, along with Curt Styres, received Six Nations Minor Lacrosse Association Coaching Staff of the Year honors after leading the Bantams to the Provincial Championship.

In the summer of 2012, Johnson worked as an assistant coach for the Iroquois Nationals at the U19 World Championships in Turku, Finland. The Iroquois won bronze and defeated Team USA in pool play to earn its first victory over the Americans in the tournament. In addition to the Iroquois team, he served as an assistant coach for the U16 Six Nations field team. He also worked as an assistant coach with the Iroquois Nationals at the Bowhunter Cup (2012-13). In 2014, he was a scout for the Iroquois Nationals and won a bronze medal at the 2014 FIL World Lacrosse Championship.

The much sought-after coach was the offensive coordinator coach for U19 Team Ontario at the 2011 Field Lacrosse National Championships. While working under Head Coach Clancy Almas, the team captured the gold in Burnaby, BC. Additionally, he was the head coach for the Six Nations U16 and U19 men's field teams. The U16 team won gold in 2011.

His resume also includes assistant coaching duties with the Senior "A" Six Nations Chiefs (MSL) from 2008-09. In 2009, he was the head coach for the Six Nations U19 women's field teams as well. Johnson also assists with minor box teams throughout his community. In addition, he was a player/coach on the Six Nations Senior Men's Field Team in 2008 that won the Ontario Championship and the 2009 team that won the Canadian Field Nationals.

He was the offensive coach for the Six Nations Arrows from 2004 to 2006 and helped the team win three consecutive Ontario Championships and advance to three Minto Cup Finals. He was also the offensive coach at the Indoor World Games for the silver medalists: the Iroquois Nationals. Further, Johnson was an assistant coach for the Six Nations Arrows in 2009 and 2010.

As a player, Johnson spent his entire career in the Six Nations lacrosse system, working his way through minor, Junior "B", Junior "A", Senior "A" and the Cam-Am ranks. Johnson won two championships, capturing the 1992 Minto Cup and the 1994 Mann Cup. In his junior career, he notched 53 goals and 70 assists in 59 games. In his senior career, he recorded 27 goals and 36 assists in 68 games. He also collected 27 goals and 30 assists in 36 postseason contests. Johnson was drafted in the third round of the National Lacrosse League Entry Draft by the Syracuse Smash.

#### **PERSONAL**

Married: wife, Tracy; daughters Tawnie and Taylor. He works for Arrow Express Sports. From 2004-06, he worked as an ironworker.





# **PAUL DAY**

Assistant Coach • 18th Season

Date of Birth: June 3, 1968 • Place of Birth: Peterborough Ontario

Hometown: Peterborough, Ontario • College/University: Hobart/Carleton University

Paul Day enters his 18th season with the Rochester Knighthawks and sixth as one of the team's assistant coaches.

In 2014, he won his fourth National Lacrosse League Championship as a coach, which included three straight with the Knighthawks (2012-14).

It was the type of success Day had imagined when he returned to the team in 2011. Day had two previous tenures with the club, serving as the team's senior lacrosse advisor in 2009, and coaching Rochester for 11 seasons (1995-2005). He still remains the winningest head coach in team history with a 75-39 record. Day served as Rochester's head coach for eight seasons (1998-2005) and worked as an assistant for three (1995-97). He was behind the bench for Rochester's first league championship in 1997. In eight seasons as head coach, he led Rochester to three appearances in the NLL championship game (1999, 2000 & 2003) and eight postseason berths. In 2003, he added assistant general manager to his title and the following season was named the NLL Les Bartley Coach of the Year. In 2001, he was named the NLL Coach of the Year by Inside Lacrosse. He still remains the winningest head coach in team history with a 75-39 record. For three seasons (2006-08), he served as the head coach/general manager

For three seasons (2006-08), he served as the head coach/general manager of the Edmonton Rush. The Peterborough, Ontario, native ranks third all-time in league history with 82 wins. In 2009, he was inducted into the Rochester Knighthawks Hall of Fame.

In the summer of 2010, he was the assistant coach for the Brampton Excelsiors of Major Series Lacrosse. In 2007, he was the general manager for Team Canada and won gold at the World Indoor Lacrosse Championship in Halifax. Four years later, he was one of the primary coaches for Team Canada, which won gold at the 2011 event. Day was named Team Canada's defensive assistant coach for the 2015 World Indoor Lacrosse Championship, and once again won a gold medal.

During his playing days, he was a member of the 1992 World Champion Buffalo Bandits. He also competed in the Canadian Professional League and played college lacrosse at Hobart in 1987-88.

### **PERSONAL**

Married: wife, Angela, who has a daughter, Abby. The couple has a son, McGillen (Mac). He works as a sergeant for the Niagara Regional Police Service. He has a psychology degree from Carleton University in Ottawa, Ontario. His favorite singer is Bruce Springsteen.





# **ANDY SECORE**

Assistant Coach • Fifth Season

Date of Birth: April 28, 1984 • Place of Birth: Hamilton, Ontario

Hometown: Hamilton, Ontario • College/University: Mohawk College

Andy Secore is entering his fifth year as an assistant coach for the Rochester Knighthawks. In his four years in Rochester, the Knighthawks have advanced to the postseason four straight seasons and won three straight Champion's Cups (2012-14).

Before becoming an assistant with the Knighthawks, Secore played six seasons in the National Lacrosse League (2006 to 2011). In 75 career games, he recorded 95 goals, 150 assists and 255 loose balls. In six postseason games, he collected nine goals and 12 assists.

Secore was drafted with the 20th overall pick in the 2005 NLL Entry Draft by the Calgary Roughnecks and was then traded to the Arizona Sting. In his first two professional seasons with the Sting, he scored 10 goals and added 15 assists in 17 games. In 2007, his second season with the Sting, he reached the NLL Championship Game against the Knighthawks.

With the Minnesota Swarm in 2008, Secore registered career highs with 28 goals and 48 assists for 76 points, and was named an NLL All-Star. He set a career-high with eight points (4+4) in Minnesota's 14-13 win over Portland on 2/10/08. Secore played the final three seasons of his NLL career with the Edmonton Rush. In 44 games, he posted 57 goals and 87 assists. His best season with the Rush came in 2009, when he finished with 23 goals and 40 assists. The left-handed forward scored a career-best five goals in Edmonton's 16-12 win over Toronto on 3/28/09, tying his career-high with eight points.

Internationally, the Hamilton, Ontario native has won silver medals with the Iroquois Nationals at the 2007 and 2011 World Indoor Lacrosse Championship. He also won the 2012 Bowhunter Cup with the Iroquois, as they defeated Team USA at The Blue Cross Arena in Rochester. Secore served as an assistant coach for the Nationals at the 2013 Bowhunter Cup.


Prior to his career in the NLL, Secore spent most of his junior career with the Junior "A" Brampton Excelsiors. He played five seasons with Brampton from 2000 to 2004, and earned call-ups to Brampton's Major Series Excelsiors in 2003 and 2004. He finished third in the Ontario Lacrosse Association's Junior "A" circuit with 90 points (43+47). He then played his final junior season with the Six Nations Arrows, who were finalists for the Minto Cup. In 95 junior games, Secore totaled 105 goals and 135 assists. He won the Jim Veltman Trophy as the Ontario Lacrosse Association's Most Outstanding Junior "A" Player, and in 2004, he earned the Gaylord Powless Award for Sportsmanship.

Secore began his senior career in the Western Lacrosse Association with Coquitlam from 2006 to 2009, and closed his Canadian box career in 2010 with the Six Nations Chiefs. He was a candidate for the WLA's Rookie of the Year in 2006, finishing second on the Adanacs with 65 points (31+34).

From 2012-14, Secore moved behind the bench, working as an assistant coach for the Six Nations Junior "A" program. In 2014, he led the Arrows to an Ontario Championship, which was their third Minto Cup in team history.

### **PERSONAL**

Girlfriend: Alex Goodbrand... Works for the city of Hamilton... Studied law and security at Mohawk College.





# PAT O'TOOLE

Assistant Coach • Sixth Season
Date of Birth: December 24, 1971
Place of Birth: East York, Ontario • Hometown: Brampton, Ontario

Pat O'Toole enters his sixth season as one of the team's assistant coaches. During his tenure, Rochester has made the playoffs five straight seasons and won a league-record three straight Champion's Cups from 2012-14. It was his fifth NLL title and fourth with the Knighthawks.

The championship was his fourth as a coach after working on the Brampton Excelsiors' staff in 2011. While an assistant coach under Head Coach Mike Hasen, the Excelsiors captured the Mann Cup to give him his first title as a coach, to go along with four as a player. In 2015, he worked along Hasen as an assistant coach with Team England at the FIL World Lacrosse Championship.

O'Toole made a smooth transition to coaching after a Hall of Fame playing career. Known as one of the greatest goalies in team and league history, O'Toole announced his retirement on December 23, 2010. He made the announcement after playing 16 seasons of professional lacrosse, 12 of those in Rochester.

O'Toole played for three teams over his career: Rochester, Buffalo and New York (Saints). He was a workhorse in goal, logging 10,285 minutes while finishing second all-time in saves with 6,464. He won two championships, 1996 with Buffalo and 2007 with Rochester, and earned a record of 115-56. He also registered an 11.40 goals-against average and a .768 save percentage.

O'Toole finished his stint in Rochester as the franchise's all-time leader in wins (102) and saves (5,756). In 173 games, he recorded a 102-51 record, an 11.21 goals-against average and a .771 save percentage. He revolutionized the game as he became a legitimate scoring threat, netting three goals as a Rochester Knighthawk, which is the NLL record for goals by a goaltender. He also chipped in 136 assists, hitting teammates with memorable floor-length passes.

O'Toole guided the Knighthawks to their second NLL championship (2007), and is Rochester's all-time leader in postseason wins (9) and saves (644). Additionally, he guided the Knighthawks to Finals appearances in 1999, 2000 and 2003. O'Toole was one of the keys to Rochester's 17-2 championship season in 2007. He was popular amongst his teammates as he was three times voted the team's MVP. He was also a two-time All-Pro and the league's 2003 Goaltender of the Year. In 2013, he was named to the Knighthawks Hall of Fame, and the NLL Hall of Fame.

O'Toole was originally drafted by the New York Saints in 1995. He played for the Buffalo Bandits and was a member of the 1996 MILL champion Bandits team. That season, he led the MILL in save percentage in 1996 and was named the Bandits' Best Defensive Player. Further, he was MVP of the MILL Championship Game. O'Toole would then sign with the Knighthawks as a free agent on January 23, 1999 and the rest, they say, is history.

#### **PERSONAL**

Married: wife, Lynne; son, Connor; daughter, Kayla.





# STEPHEN LOBSINGER

Assistant Coach • Sixth Season • Date of Birth: August 12, 1979 Place of Birth: Kitchener, Ontario • Hometown: Guelph, Ontario College/University: University of Waterloo/Sheridan College



Stephen Lobsinger enters his sixth season behind the bench with the National Lacrosse League's Rochester Knighthawks. During his tenure with the team, Rochester has advanced to the postseason five times and won three Champion's Cups (2012-14).

Since 2005, he has worked with numerous competitive lacrosse teams, including the Kitchener-Waterloo Kodiaks of Major Series Lacrosse and the Chicago Shamrox of the NLL. His first two titles came when the KW Kodiaks won the 2005 President's Cup Senior "B" National Championship and the Toronto Nationals won the 2009 Major League Lacrosse Championship. He was also part of the 2013 and 2014 back-to-back Mann Cup champion Six Nations Chiefs.

Internationally, Lobsinger won a silver medal with Team Canada at the 2010 FIL World Field Lacrosse Championship. He has also captured three gold medals with Canada, earning his first at the 2011 FIL World Indoor Lacrosse Championship. Lobsinger then won back-to-back golds, winning championships at the 2014 FIL World Field Lacrosse Championship and at the World Indoor Lacrosse Championship.







# **MIKE ACCURSI**

Team Operations/Assistant Coordinator • Third Season
Date of Birth: Feb. 25, 1975
Place of Birth: Welland, Ontario • Hometown: St. Catharines, Ontario

Mike Accursi is entering his third season as the Rochester Knighthawks Team Operations/Assistant Coordinator after playing 17 seasons in the National Lacrosse League (1998-2014). In his current position, Accursi assists with the breakdown of visiting team tendencies to create strategies for upcoming games. Furthermore, he serves as a liaison between management and the players, which also includes mentoring the younger members of the team.

In 2014, he contributed on and off the field. After starting the season in an executive role, he made a triumphant return to the turf on February 1st, scoring one goal and adding one assist against Edmonton. Rochester went 3-1 with Accursi in the lineup, as he scored five times and collected one assist. In his second game back, he scored twice to help the Knighthawks defeat the Buffalo Bandits 9-6. His most important goal, however, was on March 1st in Denver, when he netted the game-winner in an 11-9 victory over Colorado. In March, he returned to the front office and two months later celebrated the team's historic third straight NLL Championship.

In seven seasons with Rochester, Accursi ranked third in assists (222) and points (364), and seventh in goals (142). In Knighthawks' playoff history, the three-time team assistant captain ranked second in goals (28) and third in points (43). He set the team record for most goals in a playoff game with seven against the Buffalo Bandits on April 23, 2005. His numbers and leadership ability place him among the top clutch playoff performers in team history.

In his NLL career, Accursi played for teams in Rochester, Buffalo, Syracuse, Ontario and Edmonton. In 17 seasons, he scored 391 goals, while adding 436 assists for 827 points in 237 games. In the postseason, he ranks fifth in the NLL in goals (58), seventh in games played (26) and points (99). Accursi is a five-time NLL champion. He won his first two Champion's Cups in back-to-back seasons, winning in 2007 with the Knighthawks and in 2008 with the Buffalo Bandits. He repeated that feat in 2013, as he helped Rochester win back-to-back titles for the first time in team history. He was a major part of the team's success in 2014 when the Knighthawks became the first team in the NLL to three-peat.

Accursi also won two Canadian Senior "A" Championships in his 14 seasons in the Ontario Lacrosse Association's Major Series. He captured the 2002 Mann Cup with the Brampton Excelsiors and the 2004 Mann Cup with the Peterborough Lakers. In 2004, he posted 36 goals and 28 assists for 64 points – MSL career highs – in only 19 games. As a junior player, he won the 1993 P.C.O. Trophy as the top rookie in the OLA's Junior "A" series. That year, he notched 44 goals and 50 assists for 94 points in 21 games with Burlington. Internationally, he played for Team Canada in the 1999 World Cup.

His previous coaching experience includes both the men's and women's teams at Brock University in St. Catharines. He was the head coach of the women's team from 1998-2002, and from 2002-04, he was the offensive coordinator for the men's team. The men's lacrosse team won the Canadian University Field Lacrosse Association Championship from 2002-04. Accursi has also coached the men's team at Holy Cross Secondary School, where he works as a school teacher. In 2014, he was an assistant coach for the St. Catharines Athletics Junior "A" squad. In the summer of 2015, he worked as an assistant coach for the Peterborough Lakers of Major Series Lacrosse.

Accursi graduated from Brock University with a Bachelor of Science degree. He earned his education degree from D'Youville College.



### **PERSONAL**

He and his wife, Julie, have a son, Carter, and twin daughters, Abigail and Isabella. One of his career highlights was carrying the Olympic Flame when the Olympic torch relay passed through St. Catharines in 2009.



# TOM CINCEBOX

Director of Player Relations • 21st Season



Tom Cincebox enters his 21st season with the Rochester Knighthawks and eighth as the team's Director of Player Relations. For 13 seasons, he was one of the Knighthawks' assistant coaches, having joined the team in its second year of existence: 1996. He is only one of two men to work for all five Knighthawks championship teams (1997, 2007, 2012-14).

Cincebox also has one coaching win to his credit. On February 28, 1998, he was forced to lead the team against the first-place Baltimore Thunder due to leaguewide immigration problems that prevented Canadian-born coaches and players from participating. Thus, the Knighthawks hit the floor without Head Coach Paul Day and a handful of players. That night, Cincebox -- with a team of recently signed players and American-born players -- pulled off one of the biggest upsets in team history, winning 15-14.

Cincebox played his college lacrosse at Nazareth from 1985-89 and was honored with the 1989 Nazareth Lacrosse Block "N" Award. After graduating, he worked as an assistant coach for the Golden Flyers from 1993-96 and was Chairman of the Nazareth Sports Hall of Fame. Further, he founded the Rochester Lacrosse Club and is active in the Rochester Chapter of the Lacrosse Foundation. In 1998, he was the recipient of the Monroe County Section V Lacrosse Man of the Year Award.

#### **PERSONAL**

Tom resides in Pittsford with his wife, Becky; daughters Brooke, Courtney and Grace, and son, Thomas. He is currently employed as a medical consultant for Synthes Spine. He is also active with Pittsford Youth Lacrosse.





# **CHRIS DRISCOLL**

Ontario Scout • Fifth Season

Date of Birth: September 12, 1971

Place of Birth: Fergus, Ontario • Hometown: Guelph, Ontario



Knighthawks. In 2014, he won his sixth Champion's Cup and fourth with the Knighthawks. The 2016 campaign will also mark his 12th season in Rochester, which also includes serving as the team's color analyst for radio and TV games. In 2015, he served as the head coach of the Junior "A" Kitchener-Waterloo Braves, while also coaching Team Ontario to a gold medal at the Midget Canadian Nationals. He also won a gold medal as an assistant coach for Team Ontario at the U15 field nationals. Then in September, Driscoll made his international coaching debut as an assistant coach with England Lacrosse at the 2015 FIL World Indoor Lacrosse Championship.

Chris Driscoll enters his fifth season as the Ontario Scout for the Rochester

In December 2011, Rochester added one of the most accomplished players in National Lacrosse League history by signing Driscoll. The Fergus, Ontario, native played 19 seasons in the NLL. On February 5, 2010, he returned to Rochester for the second time in his career via a trade with the Buffalo Bandits. His retirement from professional lacrosse thus ended in the place where he played one of his first and his last NLL game.

In his professional career, he notched 240 goals, 378 assists and 1,035 loose balls in 234 games. He won three championships along the way: 1997, 2003 and 2005. It was in Rochester where he won his first championship. The Knighthawks defeated the Buffalo Bandits 15-12 at Marine Midland Arena to capture a title in only their third season of operation. Driscoll had one goal and two assists in the MILL championship game.

Driscoll collected 72 goals and 108 assists as a Knighthawk after arriving in Rochester in 1995. He was one of five players assigned to the expansion Knighthawks. The former Detroit Turbo was one of the founders of the team and helped establish the Western NY team as a premier franchise. From 1995 to 1999, he was a member of the four playoff teams and played in two MILL Finals with the Knighthawks.

After four years in Buffalo and two in New York, Driscoll continued to have success as he joined the Toronto Rock for parts of seven seasons (2003-09). In 2003, he was given the National Lacrosse League Sportsmanship Award and won the first of two NLL championships in three seasons with the Rock. In November 2008, he replaced the retired Jim Veltman to become only the second team captain in Rock history. In 2010, Driscoll returned to the Knighthawks, where he spent the final two seasons of his professional career. In 2011, he recorded 11 points to finish with 198 points as a Knighthawk.

#### **PERSONAL**

He has a daughter, Kate, and a son, Kyle. He works as the technical director for the Ontario Lacrosse Association.





# **CRAIG RYBCZYNSKI**

Director of Communications/Broadcaster • 17th Season



Craig Rybczynski is in his 15th season as the radio and TV play-by-play broadcaster for the Rochester Knighthawks. He is the longest tenured broadcaster in National Lacrosse League history, and in 2013 established a league record by calling his 200th straight NLL broadcast.

Rybczynski also serves as the team's Director of Communications, a position he has held since 1999. His responsibilities include publications, social media and public, community and media relations. In 2006, he was named the National Lacrosse League's Public Relations Executive of the Year.

In 2015, he was a member of the media team for gold-medal winning Team Canada at the FIL World Indoor Lacrosse Championship. It was his second appearance at the Worlds, having previously worked as the Media Relations Manager for the United States National Team at the 2011 World Indoor Lacrosse Championship in Prague. For five seasons (2010-14), he also managed the media relations for the Bowhunter Cup, which was an annual lacrosse game between the Iroquois Nationals and the United States.

Rybczynski has an extensive background in radio and television, handling the play-by-play duties for the Knighthawks on 107.3 The Bull, Time Warner Cable Sports Channel and the NLL Network. He has also appeared on SIRIUS Satellite Radio, SportsNet New York (TV), The Score Television Network in Canada, WYSL 1040-AM, ESPN Radio and Fox Sports 1280.

When not working in sports, he sits on the executive board of the Rochester Press-Radio Club, which raises money for local children's charities through its annual dinner and gala. In 2011, he also accepted a position on the board for the Rochester Chapter of U.S. Lacrosse.

Rybczynski previously worked as the Director of Communications for the Hamilton Nationals and Rochester Rattlers of Major League Lacrosse. From 1999 to 2011, he managed the communications department for the Rochester Americans (American Hockey League). Additionally, he worked in the same capacity with the Rochester Rhinos (USL First Division), W-League Rhinos, Rattlers (Major League Lacrosse) and PAETEC Park. He was a member of the Rhinos' front office in 2005, when it was honored as the United Soccer Leagues First Division Organization of the Year.

Prior to working for the Amerks, Rybczynski spent two years as the assistant sports information director at Mercyhurst University. His duties included teaching two classes in the college's communications department and serving as the sports information director at the junior college, Mercyhurst North East. At Mercyhurst, his hockey media guides were honored three times as "Best in the Nation" by the College of Sports Information Directors of America (CoSIDA).

Rybczynski has a B.A. in communications from Mercyhurst University and a master's degree from Syracuse University's S.I. Newhouse School of Public Communications. He graduated in 1996 from Newhouse with a degree in newspaper journalism. He is also a 1991 graduate of St. Francis High School in Athol Springs, NY.

### **PERSONAL**

Craig currently resides in Greece with his wife, Amy, and sons Jacob and Carter.



### **KNIGHTHAWKS LACROSSE STAFF**



Tracy Johnson VP of Lacrosse Operations



Stu Brown Lacrosse Operations



Brian Hobart American NCAA Scout



Bruce Clark Western Scout



Kevin Hill Western Scout

### **KNIGHTHAWKS SUPPORT STAFF**



Dr. Ilya Voloshin Team Orthopedic Surgeon



Dr. Mark Mirabelli General Practitioner



Dr. Donald Dudley Team Chiropractor



Dave Sowden Equipment Manager/ Assistant Trainer



Jennifer Maher Team Massage Therapist



Thomas Cincebox Equipment Assistant

| No. | Name           | Pos. | Ht.  | Wt. | DOB      | Birthplace           | Hometown              | College/Team          |
|-----|----------------|------|------|-----|----------|----------------------|-----------------------|-----------------------|
| 00  | Brandon Styres | G    | 6-2  | 205 | 10/23/93 | Six Nations          | Six Nations           | Ohsweken (CLax)       |
| 48  | Matt Vinc      | G    | 6-1  | 212 | 6/9/82   | Vineland, Ontario    | St. Catharines, Ont   | Canisius College      |
| 55  | Angus Goodleaf | G    | 6-1  | 312 | 3/6/87   | Kahnawake            | Kahnawake             | Rochester (2015)      |
| 1   | Joe Walters    | F    | 6-0  | 187 | 11/30/84 | Rochester, NY        | Rochester, NY         | Maryland              |
| 2   | Paul Dawson    | D    | 6-5  | 230 | 9/16/85  | Oakville, Ontario    | Oakville, Ontario     | University of Windsor |
| 4   | Graeme Hossack | D    | 6-2  | 228 | 7/22/92  | Guelph, Ontario      | Port Perry, Ontario   | Lindenwood            |
| 5   | Scott Self     | D    | 6-1  | 213 | 8/7/79   | Peterborough, Ont    | Peterborough, Ont     | Rochester (2015)      |
| 6   | Dan Dawson     | F    | 6-5  | 216 | 12/11/81 | Oakville, Ontario    | Oakville, Ontario     | Sheridan College      |
| 9   | Craig Point    | F    | 5-11 | 243 | 1/19/86  | Six Nations          | Ohsweken, Ontario     | Onondaga CC           |
| 10  | Brad Gillies   | D/T  | 6-0  | 195 | 6/14/91  | Mississauga, Ontario | Oakville, Ontario     | RIT                   |
| 12  | Greg Longboat  | D    | 6-1  | 187 | 8/24/94  | Brantford, Ontario   | Six Nations           | Western University    |
| 15  | Joe Resetarits | F    | 6-0  | 176 | 8/22/89  | Hamburg, NY          | Hamburg, NY           | Albany                |
| 16  | Dylan Evans    | D    | 5-11 | 193 | 1/17/88  | Brampton, Ont        | Brampton, Ont         | Dowling               |
| 18  | Derek Searle   | D    | 5-11 | 217 | 1/3/93   | Hamilton, Ontario    | Dundas, Ontario       | RIT                   |
| 19  | Ty Thompson    | F    | 5-11 | 198 | 7/12/91  | Cornwall, Ontario    | Akwesasne             | Albany                |
| 23  | Cory Vitarelli | F    | 5-10 | 220 | 6/30/85  | Peterborough, Ont    | Peterborough, Ontario | Prince Edward Island  |
| 25  | Brad Self      | D/T  | 5-11 | 187 | 2/27/81  | Peterborough, Ont    | Peterborough, Ontario | St. Mary's University |
| 26  | Mike Kirk      | D    | 6-2  | 226 | 7/29/82  | Orangeville, Ont     | Orangeville, Ontario  | Dickinson College     |
| 28  | Stephen Keogh  | F    | 5-10 | 199 | 2/16/87  | Toronto, Ont         | Toronto, Ont          | Syracuse              |
| 29  | Ian Llord      | D    | 6-3  | 203 | 6/9/85   | St. Catharines, Ont  | St. Catharines, Ont   | Rochester (2015)      |
| 32  | Jon Sullivan   | D    | 6-1  | 198 | 6/30/82  | St. Catharines, Ont  | St. Catharines, Ont   | Brock University      |
| 37  | Scott Campbell | D    | 6-0  | 213 | 10/23/81 | Ajax, Ontario        | Markham, Ont          | Elmira College        |
| 44  | Jordan Hall    | F/T  | 6-0  | 191 | 8/31/84  | Vancouver, BC        | Surrey, BC            | Delaware              |
| 51  | Adam Bomberry  | D/T  | 6-2  | 215 | 2/18/94  | Six Nations          | Six Nations           | Onondaga CC           |
| 79  | Sid Smith      | D    | 6-0  | 211 | 7/24/86  | Six Nations          | Six Nations           | Syracuse/Onondaga CC  |
| 88  | Cody Jamieson  | F    | 5-9  | 216 | 7/17/87  | Six Nations          | Six Nations           | Syracuse              |
| 91  | Joel Matthews  | Т    | 6-3  | 219 | 2/28/91  | St. Catharines, Ont  | St. Catharines, Ont   | Detroit Mercy         |

### **LACROSSE STAFF**

Owner/General Manager: Curt Styres Vice President of Lacrosse: Paul Gait VP of Operations: Tracy Johnson Lacrosse Operations: Stu Brown Vice Pres. of Player Personnel: Jody Gage Special Advisor: Ted Nolan Head Coach: Mike Hasen Jason Johnson Assistant Coach: Assistant Coach: Paul Day Assistant Coach: Andy Secore Assistant Coach: Pat O'Toole Assistant Coach: Stephen Lobsinger Team Operations/Asst. Coordinator: Mike Accursi Director of Player Relations: Tom Cincebox American NCAA Scout: Brian Hobart Ontario Scout: Chris Driscoll Western Scout: Bruce Clark Western Junior Scout: Kevin Hill Asst. Trainer & Equipment Mgr.: Dave Sowden Thomas Cincebox Equipment Assistant:

Team Chiropractor: Dr. Donald Dudley Team Massage Therapist: Jennifer Maher Craig Rybczynski Broadcaster:

### **PRONUNCIATION GUIDE**

| No. | Name           | Pronunciation     | No. | Name           | Pronunciation    | Name                               | Pronunciation |
|-----|----------------|-------------------|-----|----------------|------------------|------------------------------------|---------------|
| 00  | Brandon Styres |                   | 19  | Ty Thompson    |                  | Head Coach: Mike Hasen             | (HAZE-in)     |
| 48  | Matt Vinc      | (VINCE)           | 23  | Cory Vitarelli | (VIT-a-rell-lee) | Assistant Coach: Jason Johnson     | ,             |
| 55  | Angus Goodleaf |                   | 25  | Brad Self      |                  | Assistant Coach: Paul Day          |               |
|     | •              |                   | 26  | Mike Kirk      |                  | Assistant Coach: Andy Secore       | (see-core)    |
| 1   | Joe Walters    |                   | 28  | Stephen Keogh  | (KEY-oh)         | Assistant Coach: Pat O'Toole       | (oh-TOOL)     |
| 2   | Paul Dawson    |                   | 29  | Ian Llord      |                  | Assistant Coach: Stephen Lobsinger |               |
| 4   | Graeme Hossack | (Graham HOSS-ick) | 32  | Jon Sullivan   |                  |                                    |               |
| 5   | Scott Self     |                   | 37  | Scott Campbell |                  |                                    |               |
| 6   | Dan Dawson     |                   | 44  | Jordan Hall    |                  |                                    |               |
| 9   | Craig Point    |                   | 51  | Adam Bomberry  |                  |                                    |               |
| 10  | Brad Gillies   | (GILL-lees)       | 79  | Sid Smith      |                  |                                    |               |
| 12  | Greg Longboat  | ,                 | 88  | Cody Jamieson  |                  |                                    |               |
| 15  | Joe Resetarits | (res-uh-TARE-its) | 91  | Joel Matthews  |                  |                                    |               |
| 16  | Dylan Evans    | •                 |     |                |                  |                                    |               |
| 18  | Derek Searle   | (SIR-rul)         |     |                |                  |                                    |               |



# **ADAM BOMBERRY**

Defense/Transition • 6-2 • 215 lbs. • Shoots: Left Hometown: Six Nations

Date of Birth: February 18, 1994



### **TRANSACTIONS**

Signed a one-year deal with the Knighthawks on October 20, 2015... Rochester Knighthawks' second-round selection (16th overall) in the 2015 NLL Entry Draft.

### **CAREER**

Played collegiately for Onondaga Community College where he ranked fourth on the team with 57 ground balls in 2015... He was named All-Conference by the Mid-State Athletic Conference, First Team All-Region and First-Team All-American by the NJCAA... Won 2014 and 2015 NJCAA Championship with Onondaga... Over his two seasons at Onondaga, the Lazers were 35-0, with two National Championships, two Regional Championships, and two Conference titles... In 2015, he was also a member of the Iroquois Nationals team that took home the silver medal at the FIL World Indoor Lacrosse Championship... Won back-to-back Minto Cups with the Six Nations Arrows (2014-15) and a Founders Cup with Akwesasne (2015)... Won a bronze medal with the Iroquois Nationals at the 2014 FIL World Field Lacrosse Championship.



|        |                 |          |    | Reg | ular Se | ason |     | Playoffs |    |    |    |     |     |    |  |
|--------|-----------------|----------|----|-----|---------|------|-----|----------|----|----|----|-----|-----|----|--|
| Season | Team            | League   | GP | G   | Α       | PTS  | PIM | LB       | GP | G  | Α  | PTS | PIM | LB |  |
| 2010   | Akwesasne       | OLA Jr B | 2  | 1   | 1       | 2    | 6   |          |    |    |    |     |     |    |  |
| 2011   | Akwesasne       | OLA Jr A | 13 | 8   | 11      | 19   | 24  |          |    |    |    |     |     |    |  |
| 2011   | Akwesasne       | OLA Jr B | 7  | 5   | 4       | 9    | 17  |          | 7  | 5  | 3  | 8   | 41  |    |  |
| 2012   | Akwesasne       | OLA Jr B | 7  | 2   | 6       | 8    | 12  |          | 11 | 3  | 8  | 11  | 19  |    |  |
| 2013   | Six Nations     | OLA Jr A | 5  | 3   | 8       | 11   | 4   |          | 4  | 2  | 0  | 2   | 4   |    |  |
| 2013   | Akwesasne       | OLA Jr B | 21 | 21  | 26      | 47   | 47  |          | 9  | 11 | 15 | 26  | 17  |    |  |
| 2014   | Six Nations     | OLA Jr A |    |     |         |      |     |          | 11 | 3  | 8  | 11  | 59  |    |  |
| 2014   | Akwesasne       | OLA Jr B | 4  | 3   | 3       | 6    | 0   |          | 5  | 5  | 12 | 17  | 34  |    |  |
| 2015   | Six Nations     | OLA Jr A | 1  | 0   | 1       | 1    | 0   |          | 3  | 2  | 4  | 6   | 2   |    |  |
| 2015   | Akwesasne       | OLA Jr B | 8  | 8   | 15      | 23   | 80  |          | 19 | 6  | 21 | 27  | 64  |    |  |
|        | JUNIOR "B" TOT  | ALS      | 49 | 40  | 55      | 95   | 162 |          | 51 | 30 | 59 | 89  | 175 |    |  |
|        | JUNIOR "A" TOTA | ALS      | 19 | 11  | 20      | 31   | 28  |          | 18 | 7  | 12 | 19  | 65  |    |  |



# SCOTT CAMPBELL

Defense • 6-0 • 213 lbs. • Shoots: Left **Hometown: Ajax, Ontario** Date of Birth: October 23, 1981

#### **TRANSACTIONS**

He re-signed and agreed to a two-year deal with the Knighthawks on August 11, 2014... Drafted by the Minnesota Swarm in the second round (10th overall) of the 2004 NLL Draft.

#### **CAREER**

He enters his 12th season in the NLL and sixth with the Knighthawks... Played in a career-high 18 games in 2015... Won three straight Champion's Cups (2012-14)... In 2014, he led the team with 24 forced turnovers... Played in his 100th professional game on 1/5/13... In 2012, he won his first championship at any level of lacrosse... Named the team's Unsung Hero in 2011... Named NLL Defensive Player of the Week after he recorded his first career hat trick on 3/26/11... Made his Knighthawks' debut on 1/29/11... Was acquired by Boston from the Toronto Rock on 7/6/10 in exchange for the Blazers' 2010 second-round draft selection... In 2010, he recorded a career-best 13 points (5+8) in 11 games... Played for the Toronto Rock from 2006-10... Won a gold medal with Team Canada at the 2015 FIL World Indoor Lacrosse Championship... Played for Scotland at the 2007 World Indoor Lacrosse Championship... Spent 10 seasons with the Brooklin Redmen of Major Series Lacrosse (2003-13)... Collected MSL playoff career highs with eight goals and 13 points in 2013... Played Junior "A" lacrosse for Whitby (2000-02)... Played college lacrosse at Elmira College (2001-04).

### **PERSONAL**

Married, wife: Carolyn... Daughters Grace and Miller... Works in sales for Bell... Has a business degree from Elmira College.



|        |             |        |     | Reg | ular Se | ason |     |     |    |   |   | Playoffs | 3   |    |  |
|--------|-------------|--------|-----|-----|---------|------|-----|-----|----|---|---|----------|-----|----|--|
| Season | Team        | League | GP  | G   | Α       | PTS  | PIM | LB  | GP | G | Α | PTS      | PIM | LB |  |
| 2005   | Minnesota   | NLL    | 7   | 0   | 1       | 1    | 18  | 43  |    |   |   |          |     |    |  |
| 2006   | Toronto     | NLL    | 10  | 1   | 0       | 1    | 26  | 13  | 1  | 0 | 0 | 0        | 4   | 2  |  |
| 2007   | Toronto     | NLL    | 11  | 0   | 4       | 4    | 21  | 31  | 1  | 0 | 0 | 0        | 5   | 0  |  |
| 2008   | Toronto     | NLL    | 13  | 5   | 4       | 9    | 27  | 59  |    |   |   |          |     |    |  |
| 2009   | Toronto     | NLL    | 15  | 5   | 2       | 7    | 34  | 93  |    |   |   |          |     |    |  |
| 2010   | Toronto     | NLL    | 11  | 5   | 8       | 13   | 11  | 48  | 1  | 0 | 0 | 0        | 0   | 5  |  |
| 2011   | Rochester   | NLL    | 13  | 7   | 4       | 11   | 13  | 69  | 1  | 0 | 1 | 1        | 2   | 3  |  |
| 2011   | Boston      | NLL    | 4   | 0   | 1       | 1    | 4   | 11  |    |   |   |          |     |    |  |
| 2012   | Rochester   | NLL    | 15  | 1   | 5       | 6    | 11  | 62  | 3  | 0 | 1 | 1        | 0   | 12 |  |
| 2013   | Rochester   | NLL    | 16  | 3   | 1       | 4    | 12  | 62  | 3  | 0 | 1 | 1        | 0   | 9  |  |
| 2014   | Rochester   | NLL    | 17  | 2   | 5       | 7    | 8   | 54  | 6  | 1 | 3 | 4        | 4   | 17 |  |
| 2015   | Rochester   | NLL    | 18  | 3   | 4       | 7    | 20  | 69  | 4  | 0 | 1 | 1        | 2   | 15 |  |
|        | KNIGHTHAWKS | TOTALS | 79  | 16  | 19      | 35   | 64  | 316 | 17 | 1 | 7 | 8        | 8   | 56 |  |
|        | PRO TOTALS  |        | 150 | 32  | 39      | 71   | 205 | 614 | 20 | 1 | 7 | 8        | 17  | 63 |  |



# DAN DAWSON

Forward • 6-5 • 216 lbs. • Shoots: Right Hometown: Oakville, Ontario

Date of Birth: December 11, 1981



#### **TRANSACTIONS**

Re-signed and agreed to a seven-year deal on October 31, 2013... Was acquired in a six-player, two draft pick deal with Philadelphia on 12/14/12... Drafted in the sixth round (68th overall) by the Columbus Landsharks in the 2001 NLL Entry Draft.

#### **CAREER**

He enters his 15th season in the NLL and fourth with the Knighthawks... Scored the game-winning goal with 36 seconds to play in Game One of the East Division Finals on 5/16/15... In 2015, he led the team with 62 assists and finished second with 85 points... His 62 assists tied him for fourth best in the league... On 4/17/15, he became the sixth player in NLL history to reach 700 career assists... Became only the seventh player in NLL history to hit 1,100 points on 4/11/15... Became only the ninth player in NLL history to score 400 career goals on 2/28/15... Set a career high with 11 assists on 2/1/15... Won back-to-back Champion's Cups (2013-14)... Has played in every regular season game for 12 consecutive years (2003-14), and owns the second longest consecutive games played streak in NLL history at 215... Sixth on NLL's all-time assist list (709) and seventh in points (1,119)... Seventh all-time in team history in assists (186)... Second in NLL playoff assists (81), second in points (133) and tied for sixth in goals (52)... Six-time NLL All-Star and seven-time NLL All-Pro Selection... In 2014, he broke the Knighthawks' single-season assist record with 72 assists, along with Cody Jamieson... Finished tied for second in the NLL in assists and tied for fourth in points (91)... Collected his 1,000th career point on 3/15/14... Notched his 600th career assist on 2/15/14, as part of a 10-assist night... Won his first Champion's Cup in 2013... In 2013, he finished second on the team in points and assists... Was seventh in the NLL with 52 assists and 10th in points with 75... Named the NLL Offensive Player of the Week after notching 17 points (5+12) in two games (4/13 to 4/14)... Notched his 550th career assist on 3/2/13... Scored his 350th career goal on 2/8/13 as part of a four-goal, seven-assist performance... Eclipsed the 100-point mark for the third time in his career in 2012 with the Philadelphia Wings...

Registered 25 goals and a career-high 78 assists for 103 points... Collected a game-high seven points (1+6) in 2012 NLL All-Star Game... Scored at least 30 goals each season from 2009-11 with Boston... 2009 NLL MVP with the Boston Blazers... Led the Portland LumberJax to the NLL Championship Game against Buffalo in 2008... Led Portland with 31 points (15+16) in three playoff games in 2008... Posted a career-high 107 points (47+60) in 2007 with the Arizona Sting... Netted career-high 48 goals in 2005... Won four Mann Cups with the Brampton Excelsiors (2002, 2008, 2009, 2011) and two with the Victoria Shamrocks (2005, 2015)... Named a 2015 Mann Cup Second Team All-Star... Won a gold medal with Team Canada at the 2007, 2011 and 2015 FIL World Indoor Lacrosse Championship... Won silver in 2010 with Team Canada at the World Lacrosse Championship... In 2007, he was named a First Team WLA All-Star... In 2005 and 2006, he won the Bill Ellison Award as the WLA Senior "A" MVP... Played for Brampton for six seasons (2008-13)... Named the 2002 OLA Junior "A" MVP.

### **PERSONAL**

Married, wife: Alyse... Son, Theo Joseph... Works as a firefighter in Brampton, Ontario... Attended Sheridan College in Oakville... Playing alongside his brother, Paul, for the third time in his career (2012 with Philadelphia and 2010 in Boston).

|         |              |        |     |     |     | Playoffs | 3   |     |    |    |    |     |     |    |  |
|---------|--------------|--------|-----|-----|-----|----------|-----|-----|----|----|----|-----|-----|----|--|
| Season  | Team         | League | GP  | G   | Α   | PTS      | PIM | LB  | GP | G  | Α  | PTS | PIM | LB |  |
| 2001-02 | Columbus     | NLL    | 11  | 3   | 3   | 6        | 6   | 29  |    |    |    |     |     |    |  |
| 2002-03 | Columbus     | NLL    | 16  | 28  | 24  | 52       | 12  | 51  |    |    |    |     |     |    |  |
| 2003-04 | Arizona      | NLL    | 16  | 26  | 48  | 74       | 19  | 43  |    |    |    |     |     |    |  |
| 2005    | Arizona      | NLL    | 16  | 48  | 36  | 84       | 8   | 73  | 3  | 10 | 5  | 15  | 2   | 16 |  |
| 2006    | Arizona      | NLL    | 16  | 34  | 48  | 82       | 8   | 76  | 2  | 4  | 7  | 11  | 0   | 3  |  |
| 2007    | Arizona      | NLL    | 16  | 47  | 60  | 107      | 16  | 65  | 3  | 6  | 12 | 18  | 0   | 5  |  |
| 2008    | Portland     | NLL    | 16  | 38  | 43  | 81       | 11  | 96  | 3  | 15 | 16 | 31  | 2   | 14 |  |
| 2009    | Boston       | NLL    | 16  | 30  | 74  | 104      | 8   | 54  | 1  | 0  | 7  | 7   | 0   | 6  |  |
| 2010    | Boston       | NLL    | 16  | 36  | 52  | 88       | 36  | 75  | 1  | 1  | 7  | 8   | 0   | 5  |  |
| 2011    | Boston       | NLL    | 16  | 31  | 59  | 90       | 6   | 65  | 1  | 2  | 6  | 8   | 0   | 3  |  |
| 2012    | Philadelphia | NLL    | 16  | 25  | 78  | 103      | 6   | 58  | 1  | 1  | 5  | 6   | 0   | 5  |  |
| 2013    | Rochester    | NLL    | 16  | 23  | 52  | 75       | 4   | 67  | 3  | 6  | 8  | 14  | 0   | 7  |  |
| 2014    | Rochester    | NLL    | 18  | 19  | 72  | 91       | 8   | 60  | 5  | 7  | 8  | 15  | 0   | 2  |  |
| 2015    | Rochester    | NLL    | 18  | 23  | 62  | 85       | 19  | 59  | 4  | 2  | 11 | 13  | 0   | 8  |  |
|         | KNIGHTHAWKS  | TOTALS | 52  | 65  | 186 | 251      | 31  | 186 | 12 | 15 | 27 | 42  | 0   | 17 |  |
|         | PRO TOTALS   |        | 223 | 411 | 711 | 1,122    | 167 | 871 | 27 | 54 | 92 | 146 | 4   | 74 |  |



# PAUL DAWSON

Defense • 6-5 • 225 lbs. • Shoots: Right Hometown: Oakville, Ontario Date of Birth: September 16, 1985



#### **TRANSACTIONS**


Re-signed and agreed to a four-year deal on November 8, 2013... Was acquired in a six-player, two draft pick deal with Philadelphia on 12/14/12... Drafted as a goaltender with the seventh overall pick in the 2006 NLL Entry Draft by the San Jose Stealth.

### **CAREER**


He enters his 10th season in the NLL and fourth with the Knighthawks... Played in 128 straight games from 1/31/08 to 4/25/15; it was the 11th longest games played streak in NLL history... in 2015, he recorded a career-high 73 penalty minutes... Won back-to-back Champion's Cups (2013-14)... Tied career highs with two goals and three points on 3/1/14... Played in his 100th career NLL game on 1/18/14... Won his first Champion's Cup in 2013... Scored the first game-winning playoff goal of his career on 4/27/13... Scored his first goal as a Knighthawk on 2/23/13... Finished his first season as a Knighthawk with 34 penalty minutes and 38 loose balls... Converted to a defenseman from goaltender in his second season in 2008... In 2012, he was third in the league with a career-high 67 penalty minutes... In 2011, he notched a career-high five goals and 14 points (5+9)... Grabbed a career-high 75 loose balls in 2010 with the Boston Blazers... Won Mann Cups with the Brampton Excelsiors in 2009 and 2010... Played 100 Junior "A" games with Burlington (2002-04) and Brampton (2005-06) as a goaltender... Won a gold medal with Team Canada at the 2015 FIL World Indoor Lacrosse Championship... Was an assistant coach with the Six Nations Arrows and helped lead the team to the 2015 Minto Cup.

#### **PERSONAL**

Works as a firefighter in Brampton, Ontario... Has a bachelor's degree from the University of Windsor... Playing alongside his brother, Dan, for the third time in his career (2012 in Philadelphia and 2010 in Boston).



|        |              |        |     | Reg | ular Se | ason |     |     |    |   |   | Playoffs |     |    |
|--------|--------------|--------|-----|-----|---------|------|-----|-----|----|---|---|----------|-----|----|
| Season | Team         | League | GP  | G   | Α       | PTS  | PIM | LB  | GP | G | Α | PTS      | PIM | LB |
| 22007  | San Jose     | NLL    | 2   | 0   | 0       | 0    | 0   | 0   |    |   |   |          |     | -  |
| 2008   | San Jose     | NLL    | 15  | 0   | 5       | 5    | 32  | 31  | 1  | 1 | 1 | 2        | 0   | 3  |
| 2009   | Boston       | NLL    | 16  | 3   | 9       | 12   | 33  | 50  | 1  | 0 | 0 | 0        | 0   | 1  |
| 2010   | Boston       | NLL    | 16  | 2   | 4       | 6    | 65  | 75  | 1  | 0 | 0 | 0        | 0   | 7  |
| 2011   | Philadelphia | NLL    | 16  | 5   | 9       | 14   | 35  | 50  |    |   |   |          |     |    |
| 2012   | Philadelphia | NLL    | 16  | 0   | 6       | 6    | 67  | 53  | 1  | 0 | 0 | 0        | 0   | 3  |
| 2013   | Rochester    | NLL    | 16  | 1   | 0       | 1    | 34  | 38  | 3  | 1 | 0 | 1        | 2   | 9  |
| 2014   | Rochester    | NLL    | 18  | 2   | 3       | 5    | 29  | 61  | 6  | 1 | 1 | 2        | 8   | 14 |
| 2015   | Rochester    | NLL    | 17  | 3   | 3       | 6    | 73  | 59  | 4  | 0 | 0 | 0        | 0   | 10 |
|        | KNIGHTHAWKS  | TOTALS | 51  | 6   | 6       | 12   | 136 | 158 | 13 | 2 | 1 | 3        | 10  | 33 |
|        | PRO TOTALS   |        | 132 | 16  | 39      | 55   | 368 | 417 | 17 | 3 | 2 | 5        | 10  | 47 |



# **DYLAN EVANS**

Defense • 5-11 • 193 lbs. • Shoots: Right Hometown: Brampton, Ontario Date of Birth: January 17, 1988



#### **TRANSACTIONS**

Re-signed and agreed to a three-year deal on October 31, 2013.

#### CAREER

He enters his sixth season in the NLL and sixth with the Knighthawks... Ranks third on the team's all-time faceoff wins list (530)... First all-time in postseason faceoff wins (111)... He scored a career-high two goals in 2015... Won a seasonhigh 22 faceoffs and collected a season-high 19 loose balls on 5/2/15... Won three straight Champion's Cups (2012-14)... Named the 2014 winner of the Wolf Pack Award, which goes to the Knighthawks player who best exemplifies team work and dedication... Won a career-high 205 faceoffs to become only the second player in team history to win 200-plus faceoffs in a season... Collected a career-high nine assists and 129 loose balls... Had a career night on 4/4/14, collecting career highs in loose balls (21), assists (3) and points (3)... On 2/15/14, he tied his career high with two assists, while recording a career-best 13 loose balls and winning 18 faceoffs... Played in 16 games in 2013... Won his first NLL Championship in just his second season of pro lacrosse... Scored his first career playoff goal on 5/14/12... Named the 2012 Knighthawks Most Improved Player... Scored his first pro goal on 2/24/12... Earned his first pro point/assist on 1/22/11... Made his pro debut on 1/08/11... Reached the Mann Cup in his first season with the Western Lacrosse Association's Victoria Shamrocks in 2013... Won 145 faceoffs, over 59%, for Shamrocks... Played under Knighthawks head coach Mike Hasen for three summers for the MSL Brampton Excelsiors (2010-12)... Won his first Mann Cup in 2011 with the Senior "A" Brampton Excelsiors... Was a member of the Brampton Junior "A" team for six seasons... In 2009, he was named the winner of the B.W. (Billy) Evans Award as the OLA's Top Graduating Player... In 2010, he helped Brampton reach the Minto Cup Finals... In 2007, the forward finished in the Top 10 in playoff scoring and tied for the team lead with 27 points (11+16)... Played college lacrosse at Dowling College in 2006 and helped the Golden Lions to the Division II National Championship Game... He was second on the team with 44 points (35+9) in 14 games.

### **PERSONAL**

He works as a carpenter... Attended Dowling College and Waterloo University.



|        |             |        |    | Reg | Jular Se | ason |     |     |    |   |   | Playoffs | <b>S</b> |    |  |
|--------|-------------|--------|----|-----|----------|------|-----|-----|----|---|---|----------|----------|----|--|
| Season | Team        | League | GP | G   | Α        | PTS  | PIM | LB  | GP | G | Α | PTS      | PIM      | LB |  |
| 2011   | Rochester   | NLL    | 2  | 0   | 1        | 1    | 7   | 2   |    |   |   |          |          |    |  |
| 2012   | Rochester   | NLL    | 13 | 1   | 4        | 5    | 4   | 61  | 3  | 1 | 1 | 2        | 0        | 11 |  |
| 2013   | Rochester   | NLL    | 16 | 0   | 3        | 3    | 23  | 50  | 3  | 0 | 0 | 0        | 5        | 10 |  |
| 2014   | Rochester   | NLL    | 18 | 0   | 9        | 9    | 10  | 129 | 6  | 0 | 1 | 1        | 2        | 29 |  |
| 2015   | Rochester   | NLL    | 18 | 2   | 5        | 7    | 19  | 126 | 4  | 0 | 3 | 3        | 2        | 16 |  |
|        | KNIGHTHAWKS | TOTALS | 67 | 3   | 22       | 25   | 63  | 368 | 16 | 1 | 5 | 6        | 9        | 66 |  |
|        | PRO TOTALS  |        | 67 | 3   | 22       | 25   | 63  | 368 | 16 | 1 | 5 | 6        | 9        | 66 |  |



### **BRAD GILLIES**

Defense/Transition • 6-0 • 195 lbs. • Shoots: Left Hometown: Mississauga, Ontario Date of Birth: June 14, 1991

### **TRANSACTIONS**

Signed a one-year deal with the Knighthawks on October 20, 2015... Rochester Knighthawks' first-round selection (ninth overall) in the 2015 NLL Entry Draft.

### **CAREER**

Was named a 2015 USILA Scholar All-American and an Honorable Mention Division III All-American after excelling for RIT on both the defensive and offensive ends of the field... Finished his college career with 27 goals, 70 assists and 97 points in 83 games from 2012-15... Was a Liberty League All-Academic selection in 2014 and 2015... Was a team captain during the 2015 season... The senior midfielder played in all 22 games, finishing fifth on the team in scoring with career highs in goals (11), assists (42) and points (53)... Led the team in assists, which was the eighth best total in school history... He also finished second on the team with 87 ground balls and was tied for fifth with 14 caused turnovers... Was a Second Team All-Liberty League selection... Played in the North/South Senior All-Star Game... Tallied season-high six points versus Rensselaer on 4/4/15 and Cortland on 3/11/15... He tallied 13 multiple-point games and had seven points, nine ground balls and three caused turnovers in two Liberty League Tournament contests... In four NCAA Tournament games, he tallied seven points on two goals and five assists and 12 ground balls... Played for the Oakville Rock of Major Series Lacrosse in 2014 and 2015... Won Minto Cups in 2009 and 2012 with Orangeville... Played for Edge Lacrosse prior to going to RIT.

#### **PERSONAL**

Was a biomedical sciences major at RIT... His brother, Sean, was an Honorable Mention All-American at RIT in 2010.



|        |                |          |    | Reg | ular Se | ason |     |     |    |    |    | Playoffs | •   |    |  |
|--------|----------------|----------|----|-----|---------|------|-----|-----|----|----|----|----------|-----|----|--|
| Season | Team           | League   | GP | G   | Α       | PTS  | PIM | LB  | GP | G  | Α  | PTS      | PIM | LB |  |
| 2008   | Burlington     | OLA Jr A | 1  | 0   | 0       | 0    | 0   |     |    |    |    |          |     |    |  |
| 2009   | Orangeville    | OLA Jr A | 20 | 9   | 9       | 18   | 0   |     | 11 | 1  | 8  | 9        | 0   |    |  |
| 2010   | Orangeville    | OLA Jr A | 22 | 11  | 16      | 27   | 0   |     | 18 | 5  | 8  | 13       | 2   |    |  |
| 2011   | Orangeville    | OLA Jr A | 22 | 8   | 11      | 19   | 6   |     | 17 | 6  | 4  | 10       | 5   |    |  |
| 2012   | Orangeville    | OLA Jr A | 17 | 1   | 3       | 4    | 2   |     | 16 | 4  | 2  | 6        | 6   |    |  |
| 2012   | RIT            | NCAA     | 18 | 5   | 2       | 7    | 2   | 28  |    |    |    |          |     |    |  |
| 2013   | Kitchener      | MSL      | 9  | 0   | 1       | 1    | 4   |     |    |    |    |          |     |    |  |
| 2013   | RIT            | NCAA     | 22 | 8   | 15      | 23   | 1.5 | 48  |    |    |    |          |     |    |  |
| 2014   | RIT            | NCAA     | 21 | 3   | 11      | 14   | 3.5 | 56  |    |    |    |          |     |    |  |
| 2014   | Oakville       | MSL      | 16 | 4   | 3       | 7    | 4   |     |    |    |    |          |     |    |  |
| 2015   | RIT            | NCAA     | 22 | 11  | 42      | 53   | 1   | 87  |    |    |    |          |     |    |  |
| 2015   | Oakville       | MSL      | 13 | 2   | 6       | 8    | 4   |     | 5  | 1  | 3  | 4        | 0   |    |  |
|        | JUNIOR "A" TOT | ALS      | 82 | 29  | 39      | 68   | 8   |     | 62 | 16 | 22 | 38       | 13  |    |  |
|        | MSL TOTALS     |          | 38 | 6   | 10      | 16   | 12  |     | 5  | 1  | 3  | 4        | 0   |    |  |
|        | NCAA TOTALS    |          | 83 | 27  | 70      | 97   | 8   | 219 |    |    |    |          |     |    |  |



### **ANGUS GOODLEAF**

Goalie • 6-1 • 312 lbs. • Shoots: Left Hometown: Kahnawake (Mohawk Nation) Date of Birth: March 6, 1987



#### **TRANSACTIONS**

Re-signed and agreed to a three-year deal with the Knighthawks on August 3, 2015... Originally drafted in 2007 by the Minnesota Swarm in the fourth round (51st overall).

### **CAREER**

He enters his seventh season in the NLL and fourth with Rochester... In 2015, he tied his career high with two wins... Won his first start of the season in a 32-save effort on 4/25/15... Stopped 11 of 12 shots in a win over Buffalo on 1/31/15... Won back-to-back Champion's Cups (2013-14)... He finished the 2014 season with the highest save percentage in team history (.840) for goalies playing 50 or more minutes... Notched a career high in wins (2) and tied his career high in games played (16)... In his first start as a Knighthawk, he tied his career high with 42 saves to earn his second win of the season on 4/5/14... Notched his second career win, in a 27-save effort, on 3/15/14... Won his first Champion's Cup in 2013... Finished the season with a 0.00 goals-against average and a 1.000 save percentage with seven saves in 4:28 minutes in 2013... Made six saves in his Knighthawks' debut on 2/9/13... Played three seasons with the Buffalo Bandits (2010-12)... In 2012, he notched a 13.37 goals-against average and a .708 save percentage... On 2/12/12, he made 15 saves on 18 shots in just over 20 relief minutes with a season-high .833 save percentage... Started three games in 2011... Allowed seven goals in a loss to Toronto on 1/29/11... Made career-high 46 saves in overtime loss to Washington on 4/2/2011, posting a .852 save percentage... Stopped 22 of 28 shots in relief of Mike Thompson in second round of playoffs on 5/7/11... Made his pro debut with Buffalo on 1/22/10 against Washington... Made 17 saves in 34:25 while allowing six goals... Earned first win against Philadelphia on 2/13/10... Was named Defensive Player of the Week for his effort as he stopped 37 of the 43 shots he faced, allowing only six goals over the game's final 53 minutes, as the visiting Bandits came from behind to win the contest 13-11 in Philadelphia... Made his first playoff appearance in 2010, allowing no goals in approximately five minutes of playing time against Toronto on 5/1/2010... In 2014, he led the Kahnawake Mohawks to the President's Cup tournament... In 2013, he was 8-1 with a 7.89 goals-against average for the Senior "B" Six Nations Rivermen... Member of the 2010 Mann Cup Champion Peterborough Lakers... Spent three seasons with the Lakers (2010-12)... In 2009, he appeared in 12 games for St. Regis Indians (Major Series Lacrosse) and was 5-2... He played in 472:45 minutes and recorded a GAA of 11.04... At the Junior "A" level, he was a member of the Six Nations Arrows in 2008 and led the team to a berth in the Ontario Finals... The previous season, he guided Burnaby to an appearance in the Minto Cup... Led the Six Nations Rivermen to a President's Cup title in 2015... Played for the Iroquois Nationals at the 2011 and 2015 World Indoor Lacrosse Championship, and won back-to-back silver medals... Played for the Iroquois in the Bowhunter Cup from 2011-12.



|        |            |          |    | Reg | ular Se | ason  |       |     |    | Playoff | fs |       |       |
|--------|------------|----------|----|-----|---------|-------|-------|-----|----|---------|----|-------|-------|
| Season | Team       | League   | GP | W   | L       | GAA   | SV%   | SVS | GP | W       | L  | GAA   | SV%   |
| 2010   | Buffalo    | NLL      | 13 | 1   | 3       | 10.75 | .785  | 124 | 1  | 0       | 0  | 0.00  | 1.000 |
| 2011   | Buffalo    | NLL      | 16 | 0   | 3       | 10.19 | .767  | 115 | 2  | 0       | 1  | 8.41  | .786  |
| 2012   | Buffalo    | NLL      | 6  | 0   | 2       | 13.37 | .708  | 34  | 0  | 0       | 0  | 0.00  | .000  |
| 2013   | Rochester  | NLL      | 15 | 0   | 0       | 0.00  | 1.000 | 7   | 3  | 0       | 0  | 0.00  | .000  |
| 2014   | Rochester  | NLL      | 16 | 2   | 1       | 7.08  | .840  | 84  | 6  | 0       | 0  | 0.00  | .000  |
| 2015   | Rochester  | NLL      | 18 | 2   | 0       | 7.85  | .813  | 52  | 4  | 0       | 0  | 30.00 | .400  |
|        | KNIGHTHAWK | S TOTALS | 49 | 4   | 1       | 7.27  | .836  | 143 | 13 | 0       | 0  | 30.00 | .400  |
|        | PRO TOTALS |          | 84 | 5   | 9       | 9.69  | .789  | 416 | 16 | 0       | 1  | 10.59 | .757  |



# **JORDAN HALL**

Forward/Transition • 6-0 • 191 lbs. • Shoots: Left Hometown: Vancouver, British Columbia Date of Birth: August 31, 1984

#### **TRANSACTIONS**


Signed a five-year deal with the Knighthawks on October 2, 2014... Acquired from the New England Black Wolves for three draft picks on September 22, 2014... Selected with the third overall pick by the Rochester Knighthawks in the NLL Dispersal Draft of Orlando Titans players... Was the first pick overall in the 2007 NLL Entry Draft by the New York Titans.

#### **CAREER**

He enters his ninth season in the NLL and fourth with the Knighthawks... In 2015, he was tied for second on the team in goals with 25... Finished third on the team with 39 assists and 64 points... Was only one of two Rochester players to record a point in all 18 regular season games... Notched his 300th career assist on 3/28/15... Spent two seasons with the Philadelphia Wings (2013-14)... In 2014, he scored a career-high 34 goals... His 76 points were the second most of his career... Played for the Knighthawks from 2011-12... Won his first Champion's Cup in 2012... Recorded his 200th career assist on 2/24/12... Named the winner of the 2011 NLL Sportsmanship Award... Finished with 40 points in 12 games... Was named the NLL Transition Player of the Week five times during the 2011 season... He first won the honor after scoring three goals and adding one assist in his Rochester debut on 2/05/11... In 2010, he was named a Second Team All-Pro and led all transition players in assists with 58, finishing fourth overall in the league in that category... His 74 points were tied for the 16th most in the league... Was named to the 2008 NLL All-Rookie Team... Won a gold medal with Team Canada at the 2011 FIL World Indoor Lacrosse Championship... Played for Team Canada at the World Lacrosse Championship, winning gold in 2006 and 2014, and silver in 2010... Played for the Western Lacrosse Association New Westminster Salmonbellies and advanced to three straight Mann Cup Finals (2008-10)... Advanced to the 2011 Major League Lacrosse Finals with the Hamilton Nationals... Has won two MLL titles, capturing the 2008 title with the Rochester Rattlers and the 2009 crown with the Toronto Nationals... Had an outstanding collegiate career at Delaware (2004-07), where he started 63 of a possible 68 games... Named an Honorable Mention All-American as both a sophomore and a senior... Named to the Colonial Athletic Conference All-Conference team three times and was the CAC Player of the Year as a sophomore... Finished his career as Delaware's career scoring leader among midfielders with 140 points (85+55)... Voted to the first unit of Delaware's All-Time 60th Anniversary Team (1949-2009).

#### **PERSONAL**

Has a business marketing degree from Delaware.



|        |              |        |     | Reg | ular Sea |     |     |     |    | Playoffs | ;  |     |     |    |  |
|--------|--------------|--------|-----|-----|----------|-----|-----|-----|----|----------|----|-----|-----|----|--|
| Season | Team         | League | GP  | G   | Α        | PTS | PIM | LB  | GP | G        | Α  | PTS | PIM | LB |  |
| 2008   | New York     | NLL    | 16  | 24  | 45       | 69  | 12  | 109 | 2  | 0        | 3  | 3   | 2   | 10 |  |
| 2009   | New York     | NLL    | 16  | 25  | 56       | 81  | 12  | 97  | 3  | 2        | 6  | 8   | 4   | 22 |  |
| 2010   | Orlando      | NLL    | 15  | 16  | 58       | 74  | 18  | 67  | 2  | 1        | 4  | 5   | 2   | 13 |  |
| 2011   | Rochester    | NLL    | 12  | 18  | 22       | 40  | 2   | 58  | 1  | 2        | 3  | 5   | 0   | 5  |  |
| 2012   | Rochester    | NLL    | 10  | 7   | 24       | 31  | 11  | 61  |    |          |    |     |     |    |  |
| 2013   | Philadelphia | NLL    | 15  | 14  | 28       | 42  | 12  | 78  | 1  | 0        | 1  | 1   | 0   | 4  |  |
| 2014   | Philadelphia | NLL    | 16  | 34  | 42       | 76  | 12  | 95  |    |          |    |     |     |    |  |
| 2015   | Rochester    | NLL    | 18  | 25  | 39       | 64  | 2   | 72  | 4  | 4        | 7  | 11  | 2   | 17 |  |
|        | KNIGHTHAWKS  | TOTALS | 40  | 50  | 85       | 135 | 15  | 191 | 5  | 6        | 10 | 16  | 2   | 22 |  |
|        | PRO TOTALS   |        | 118 | 163 | 314      | 477 | 81  | 637 | 13 | 9        | 24 | 33  | 10  | 71 |  |



# **GRAEME HOSSACK**

Defense • 6-2 • 228 lbs. • Shoots: Left Hometown: Guelph, Ontario Date of Birth: July 22, 1992



#### **TRANSACTIONS**

Signed a two-year deal with the Knighthawks on November 23, 2015... Rochester Knighthawks' first-round selection (second overall) in the 2015 NLL Entry Draft.

### **CAREER**

In 2015, he became the first player from Lindenwood University to be selected as a First Team All-American... He earned ECAC Specialist of the Year honors in 2014 and 2015... Named First Team All-ECAC three times (2013-15)... Named Team MVP in 2013 and 2014... Concluded his four-year college career with 33 goals, 18 assists, 51 points, 452 ground balls and 145 caused turnovers... In 2015, he was recognized as a Division II All-American by Lacrosse Magazine... Finished third in Division II lacrosse in ground balls per game with 8.50, and second in total ground balls with 153... Won the ECAC Specialist of the Week award four separate times... Was sixth in the country in caused turnovers per game with 2.33... He also contributed offensively with a career-high 16 goals, which included two game-winners... His OT winner against Seton Hill clinched Lindenwood's first men's lacrosse victory over that school since joining the NCAA... He also registered an astounding .833 shots-on-goal percentage... In 2014, he won the first of two ECAC Specialist of the Year awards... Earned First Team All-ECAC, Team MVP and Defensive MVP honors... Named the ECAC Specialist of the Week three times during the season... Led the team with 90 ground balls and 41 caused turnovers... Finished first in Division II with 3.42 caused turnovers a game, and was sixth with 7.50 ground balls per contest... Also recorded two goals and six assists... Named to the ECAC All-Academic team... In 2013, he was named First Team All-ECAC and Team MVP... Scored nine goals to go along with three assists... Led the team and conference with 115 ground balls... Caused a team-high 37 turnovers... Named to the ECAC All-Academic team... In 2012, he earned First Team All-WILA honors as the top long-stick midfielder in the conference... Was voted the Team Defensive Player of the Year as well as the Team Rookie of the Year... Led the team and the league in ground balls with 94... Ranked first on the team with 25 caused turnovers... At the junior level, he won Minto Cups in 2011 and 2013 with the Whitby Warriors... In 2012 he was named a Second Team All-Star and in 2013 he earned First Team honors... Played Major Series Lacrosse for the Brooklin Redmen in 2014 and 2015.



### **PERSONAL**

Was an environmental biology major at Lindenwood University... His brother, Matt, plays lacrosse at RIT.

|        |                 |          |    |    |    | Playoffs | 8     |     |    |   |    |     |     |    |  |
|--------|-----------------|----------|----|----|----|----------|-------|-----|----|---|----|-----|-----|----|--|
| Season | Team            | League   | GP | G  | Α  | PTS      | PIM   | LB  | GP | G | Α  | PTS | PIM | LB |  |
| 2010   | Whitby          | OLA Jr A | 1  | 0  | 0  | 0        | 2     |     |    |   |    |     |     |    |  |
| 2011   | Whitby          | OLA Jr A | 7  | 0  | 1  | 1        | 8     |     | 13 | 0 | 3  | 3   | 4   |    |  |
| 2012   | Lindenwood      | NCAA     | 15 | 6  | 3  | 9        | 4:30  | 94  |    |   |    |     |     |    |  |
| 2012   | Whitby          | OLA Jr A | 20 | 2  | 8  | 10       | 12    |     | 12 | 1 | 3  | 4   | 27  |    |  |
| 2013   | Lindenwood      | NCAA     | 13 | 9  | 3  | 12       | 8:00  | 115 |    |   |    |     |     |    |  |
| 2013   | Whitby          | OLA Jr A | 19 | 7  | 12 | 19       | 16    |     | 21 | 3 | 13 | 16  | 10  |    |  |
| 2014   | Lindenwood      | NCAA     | 12 | 2  | 6  | 8        | 5:00  | 90  |    |   |    |     |     |    |  |
| 2014   | Brooklin        | MSL      | 18 | 8  | 3  | 11       | 8     |     | 5  | 0 | 0  | 0   | 0   |    |  |
| 2015   | Lindenwood      | NCAA     | 18 | 16 | 6  | 22       | 7:00  | 153 |    |   |    |     |     |    |  |
| 2015   | Brooklin        | MSL      | 18 | 3  | 7  | 10       | 2     |     |    |   |    |     |     |    |  |
|        | JUNIOR "A" TOTA | ALS      | 47 | 9  | 21 | 30       | 38    |     | 46 | 4 | 19 | 23  | 41  |    |  |
|        | NCAA TOTALS     |          | 58 | 33 | 18 | 51       | 24:30 | 452 |    |   |    |     |     |    |  |
|        | MSL TOTALS      |          | 36 | 11 | 10 | 21       | 10    |     | 5  | 0 | 0  | 0   | 0   |    |  |



# **CODY JAMIESON**

Forward • 5-9 • 216 lbs. • Shoots: Left **Hometown: Six Nations** Date of Birth: July 17, 1987

#### **TRANSACTIONS**

Signed the longest contract in NLL history, inking a 10-year deal with the Knighthawks on December 23, 2010... Rochester Knighthawks' first-round selection (first overall) in the 2010 NLL Entry Draft.

### **CAREER**

He enters his sixth season in the NLL and sixth with the Knighthawks... He opened the postseason with a career-high nine playoff points on 5/8/15... Named the 2015 Knighthawks Offensive MVP and a Second Team All-Pro... Led the team with 36 goals and 92 points... He was tied for the league-lead with four gamewinning goals... Was only one of two Rochester players to record a point in all 18 regular season games... Reached 400 career points on 4/11/15... Scored backto-back game-winning goals (2/21/15 to 2/28/15)... Collected a career-high nine assists on 2/14/15... Named the 2014 NLL MVP and a First Team All-Pro... Has served as an assistant captain the past three seasons (2013-15)... Third all-time in team assists (263) and points (427), and fourth in goals (164)... Won three straight Champion's Cups (2012-14)... For the third straight postseason, he led the Knighthawks in points... In 2014, he was named the Team MVP for the second time in his career... Became the second Knighthawk to win the NLL Scoring Title... Finished the season with a career-high 108 points and 72 assists, which set a single-season franchise record... Tied his best season with 36 goals... Won the Rochester Press-Radio Club's Elliot Cushing Award for promoting lacrosse on a national level... On 4/26/14, he became the first Knighthawk since John Grant Jr. to break 100 points in a season; he also recorded his 200th career assist as part of an eight-assist night... On 3/29/14, he recorded his 300th career point... On 3/15/14, he set a career high with 11 points... Scored his 100th career goal on 1/25/14... The second player in NLL history to win back-to-back Championship Game MVP Awards, joining John Tavares (1992-93)... In 2013, he had a then career-high 61 assists, which was the second most in team single-season history... Fourth in the NLL in assists and sixth with 89 points... Notched his 200th career point on 4/6/13... Recorded his 100th career assist on 2/23/13... Named the NLL Offensive Player of the Week after notching five goals and 11 assists in two games (2/8-2/9/13)... Notched his 150th professional point on 1/26/13... Was an alternate captain for the first time in his career on 1/19/13... Named the 2012 Championship Game MVP after notching four goals and four assists in the title game... Was second in playoff points (17), tied for second in goals (8) and tied for fourth in assists (9)... Second Team All-Pro... Named Knighthawks' MVP... Notched his 100th career point on 3/03/12... Named a starter for the East Division All-Star team and had six points (2+4)... Named to the NLL All-Rookie Team... Won Rookie of the Month for April after recording 10 goals and 12 assists in five games... Captured the NLL Rookie points title... Led the Knighthawks

with 28 goals in 2011... Named the Knighthawks' Rookie of the Year... Played for the Hamilton Nationals of Major League Lacrosse from 2010-13... Played at Syracuse University (2009-10)... Scored the OT game-winning goal in the 2009 National Championship Game... Played for Onondaga Community College (OCC) from 2006-07... Was inducted into the OCC Hall of Fame in 2014... Won back-toback junior college national championships with a combined record of 33-0 in his two seasons (18-0 in 2006 and 15-0 in 2007)... From 2010-13, he played for the Iroquois Nationals in the Bowhunter Cup, winning it in 2011, 2012 and 2013... Won a silver medal with the Iroquois team at the 2007, 2011 and 2015 FIL World Indoor Lacrosse Championship... Named the 2011 Transition Player of the tournament and All-World... From 2010-13, he won four straight Nations Cups with the Ohsweken Aces... Was the 2013 Nations Cup MVP... Won a bronze medal with the Iroquois Nationals at the 2014 FIL World Lacrosse Championship... Named to the Iroquois Nationals for the 2010 FIL World Lacrosse Championship... Won back-to-back Mann Cups with the Six Nations Chiefs (2013-14) of Major Series Lacrosse... In 2014, he won his second straight Johnny "Shooter" Davis Award as MSL Playoff MVP... Won the Mann Cup in 2013 and earned the Mike Kelly Trophy as Mann Cup MVP... Led all Mann Cup scorers with 29 points (12+17) in six games... In 2013, he received the first Johnny "Shooter" Davis Award as MSL Playoff MVP... In 2009, he won the Jim Murphy Award as the league MVP, the Gene Dopp Award as outstanding rookie and the Buck McDonald Award as the league's top scorer with 48 goals, 48 assists and 96 points... Was the first time in MSL history anyone won all three awards in the same season... In his junior career, he had 199 goals and 196 assists in 103 regular season games for the Six Nations Arrows... Inaugural winner of the NLL Insider Junior Player of the Year Award in 2008... Was a First Team All-Star (2007-08)... In 2008, he won the Bobby Allen Award as the top scorer in Junior "A" lacrosse... He led the league with 101 points and 59 goals in 21 games... Voted MVP of the Minto Cup after leading the Arrows to the 2007 title... Winner of the Tom Longboat Award as Canadian Aboriginal Athlete of the Year... Won four straight Ontario championships (2004-07).

#### **PERSONAL**

Has a son, Comyn Ryan, with his fiancée, Michelle... In 2011, he was named the Innovation Captain of Team 22 Lacrosse, which is the official Licensee of Under Armour® Lacrosse... Majored in communications and rhetorical studies at Syracuse.

|        |             |        |    | Reg |     |     |     |     | Playoffs | 3  |    |     |     |    |  |
|--------|-------------|--------|----|-----|-----|-----|-----|-----|----------|----|----|-----|-----|----|--|
| Season | Team        | League | GP | G   | Α   | PTS | PIM | LB  | GP       | G  | Α  | PTS | PIM | LB |  |
| 2011   | Rochester   | NLL    | 16 | 28  | 25  | 53  | 30  | 45  | 1        | 0  | 3  | 3   | 0   | 1  |  |
| 2012   | Rochester   | NLL    | 15 | 36  | 49  | 85  | 15  | 56  | 3        | 8  | 9  | 17  | 0   | 7  |  |
| 2013   | Rochester   | NLL    | 16 | 28  | 61  | 89  | 25  | 56  | 3        | 5  | 9  | 14  | 0   | 13 |  |
| 2014   | Rochester   | NLL    | 18 | 36  | 72  | 108 | 26  | 70  | 6        | 9  | 13 | 22  | 4   | 13 |  |
| 2015   | Rochester   | NLL    | 18 | 36  | 56  | 92  | 40  | 67  | 2        | 2  | 7  | 9   | 0   | 9  |  |
|        | KNIGHTHAWKS | TOTALS | 83 | 164 | 263 | 427 | 136 | 294 | 15       | 24 | 41 | 65  | 4   | 43 |  |
|        | PRO TOTALS  |        | 83 | 164 | 263 | 427 | 136 | 294 | 15       | 24 | 41 | 65  | 4   | 43 |  |



# STEPHEN KEOGH

Forward • 5-10 • 199 lbs. • Shoots: Right Hometown: Toronto, Ontario Date of Birth: February 16, 1987




#### **TRANSACTIONS**

Re-signed a four-year deal with the Knighthawks on October 2, 2014... Rochester Knighthawks' first-round selection (second overall) in the 2011 NLL Entry Draft.

**CAREER** 

He enters his fifth season in the NLL and fifth with the Knighthawks... Scored a playoff career-high six goals in Game Two of the 2015 East Division Finals on 5/23/15... Recorded points in 10 of his 11 games in 2015... Scored his first hat trick of the season on 2/14/15... Had one assist in his 2015 debut on 2/6/15... Won three straight Champion's Cups (2012-14)... Named the Knighthawks Offensive MVP for 2014... Set career highs in goals (33), assists (38) and points (71)... Second on the team in goals and third in points... Scored a career-high six goals on 4/4/14... On 3/15/14, he had a career-best five assists in tying his career high with seven points... Scored a then career-high five goals on 3/1/14... Reached the 100-point plateau on 2/15/14 in a four-goal, seven-point performance... In 2012, he was named to the NLL All-Rookie Team... He recorded three points (2+1) in his playoff debut on 5/04/12... Named one of the winners of the team's Community Service Award in 2012... Finished third on the team with 58 points and third among rookie point producers... Recorded his second straight three-goal, six-point effort on 4/14/12... Scored his first pro hat trick on 4/06/12... In his pro debut, he scored two goals and added four assists and seven loose balls on 1/14/12... Played for Team Ireland at the 2015 FIL World Lacrosse Championship; named to the WILC President's team... Played for the Florida Launch of Major League Lacrosse (2014)... Won back-to-back Mann Cups with the Six Nations Chiefs (2013-14) of Major Series Lacrosse... Played for the Hamilton Nationals from 2011-13... In 2012, he led the Nationals with 26 goals, which was tied for seventh in the MLL... Was third on the team with 32 points... Hamilton Nationals' fifth-round selection (25th overall) in the 2011 MLL Collegiate Draft... Won two national championships at Syracuse University (2008 and 2009)... Received Second Team All-American honors in 2011 after earning honorable mention status the previous two years... The 2011 BIG EAST Attack Player of the Year led the Orange in goals (33) and tied for the team lead in points (41)... He finished his career ninth in Syracuse history with 133 goals... Named to the 2011 Inside Lacrosse Preseason All-American Second Team... In 2010, he was a USILA Honorable Mention All-American and an All-BIG EAST Second Team selection... Tied for first in the BIG EAST in goals per game (2.07)... Led the team with 31 goals... Tied for the team lead with five hat tricks... Paced the Orange with six man-up goals... Tied for the BIG EAST lead with three game-winning goals, including the clincher with 43 seconds left in overtime at Hobart... In 2009, he was named an USILA Honorable Mention All-American... Led the Orange with 49 goals... Led the nation with 12 man-up goals... Ranked fourth nationally in goals per game (2.72)... Second on the team in scoring with 55 points (49+6)... In 2008, he led all SU freshmen in

points (22) and goals (20)... Led the Orangeville Northmen to the Junior "A" Minto Cup Championship in 2008... Scored 10 goals in four games to claim tournament MVP honors... In 2007, he was named a Second Team OLA Junior "A" All-Star... Ontario Lacrosse Association Junior "A" Rookie of the Year in 2004.



|        |             |        |    | Reg | ular Se | ason |     |     |    |    | Playoffs | ;   |     |    |  |
|--------|-------------|--------|----|-----|---------|------|-----|-----|----|----|----------|-----|-----|----|--|
| Season | Team        | League | GP | G   | Α       | PTS  | PIM | LB  | GP | G  | Α        | PTS | PIM | LB |  |
| 2012   | Rochester   | NLL    | 16 | 26  | 32      | 58   | 14  | 43  | 3  | 4  | 4        | 8   | 0   | 11 |  |
| 2013   | Rochester   | NLL    | 12 | 13  | 11      | 24   | 14  | 25  | 2  | 1  | 4        | 5   | 0   | 5  |  |
| 2014   | Rochester   | NLL    | 16 | 33  | 38      | 71   | 28  | 63  | 6  | 6  | 4        | 10  | 5   | 17 |  |
| 2015   | Rochester   | NLL    | 11 | 13  | 9       | 22   | 7   | 32  | 4  | 7  | 1        | 8   | 2   | 11 |  |
|        | KNIGHTHAWKS | TOTALS | 55 | 85  | 90      | 175  | 63  | 163 | 15 | 18 | 13       | 31  | 7   | 44 |  |
|        | PRO TOTALS  |        | 55 | 85  | 90      | 175  | 63  | 163 | 15 | 18 | 13       | 31  | 7   | 44 |  |



# MIKE KIRK

Defense • 6-2 • 228 lbs. • Shoots: Right Hometown: Orangeville, Ontario Date of Birth: July 29, 1982



#### **TRANSACTIONS**

He re-signed and agreed to a four-year deal on December 3, 2013... He was acguired with the fifth overall selection in the NLL Dispersal Draft of Boston players on September 9, 2011... Selected in the third round (27th overall) of the 2006 NLL Entry Draft by the Chicago Shamrox.

### **CAREER**

He enters his 10th season in the NLL and fifth with the Knighthawks... In 2014, he recorded a career-high 75 loose balls... Won three straight Champion's Cups from 2012-14... Named Knighthawks alternate captain in 2014 and 2015... Recorded two assists and 12 loose balls on 4/6/13... Played in his 100th career game on 2/2/13... Played in 105 consecutive regular season games; streak ended on 3/16/13... Won his first NLL Championship in 2012... Netted his first career playoff goal on 5/12/12... Scored one goal and added one assist in his All-Star debut in 2012... Named an East Division All-Star Reserve... Made his Knighthawks' debut on 1/14/12... Played two seasons in Boston (2010-11)... Was team captain for the Dickinson College Red Devils in 2006, and led them to a record of 11-4... Kirk, a four-year starter, received All-Centennial Conference honors as a junior and led Dickinson to three Centennial Conference playoff appearances... Played 10 straight seasons for the Major Series Lacrosse Brampton Excelsiors (2005-14)... Played for the Peterborough Lakers in 2015... In 2011, he won his third Mann Cup with the Brampton Excelsiors... Won back-to-back Mann Cups with the Excelsiors from 2008-09... Played in the Minto Cup in 2003 with the Orangeville Northmen.

### **PERSONAL**

Married: wife, Erna... The couple as a son, Bennett, and a daughter, Emmerson... Works as a restaurant manager for Dairy Queen... Was an international business and management major at Dickinson College... His brother Evan plays for the New England Black Wolves.



|        |             |        |     | Reg | ular Se | ason |     |     |    |   | Playoffs | ;   |     |    |  |
|--------|-------------|--------|-----|-----|---------|------|-----|-----|----|---|----------|-----|-----|----|--|
| Season | Team        | League | GP  | G   | Α       | PTS  | PIM | LB  | GP | G | Α        | PTS | PIM | LB |  |
| 2007   | Chicago     | NLL    | 16  | 5   | 8       | 13   | 34  | 68  |    |   |          |     |     |    |  |
| 2008   | Chicago     | NLL    | 16  | 5   | 5       | 10   | 37  | 44  |    |   |          |     |     |    |  |
| 2009   | San Jose    | NLL    | 16  | 2   | 11      | 13   | 28  | 62  | 2  | 0 | 0        | 0   | 2   | 4  |  |
| 2010   | Boston      | NLL    | 16  | 1   | 7       | 8    | 29  | 70  | 1  | 0 | 0        | 0   | 0   | 6  |  |
| 2011   | Boston      | NLL    | 16  | 0   | 5       | 5    | 13  | 37  | 1  | 0 | 0        | 0   | 0   | 0  |  |
| 2012   | Rochester   | NLL    | 16  | 0   | 3       | 3    | 42  | 51  | 3  | 1 | 2        | 3   | 2   | 16 |  |
| 2013   | Rochester   | NLL    | 15  | 0   | 6       | 6    | 12  | 72  | 3  | 0 | 0        | 0   | 2   | 15 |  |
| 2014   | Rochester   | NLL    | 18  | 2   | 4       | 6    | 18  | 75  | 6  | 0 | 0        | 0   | 2   | 16 |  |
| 2015   | Rochester   | NLL    | 17  | 0   | 0       | 0    | 19  | 56  | 4  | 0 | 1        | 1   | 2   | 13 |  |
|        | KNIGHTHAWKS | TOTALS | 66  | 2   | 13      | 15   | 91  | 254 | 16 | 1 | 3        | 4   | 8   | 60 |  |
|        | PRO TOTALS  |        | 146 | 15  | 49      | 64   | 232 | 535 | 20 | 1 | 3        | 4   | 10  | 70 |  |
|        |             |        |     |     |         |      |     |     |    |   |          |     |     |    |  |



### **IAN LLORD**

Defense • 6-3 • 203 lbs. • Shoots: Left Hometown: St. Catharines, Ontario Date of Birth: June 9, 1985



#### **TRANSACTIONS**

Re-signed and agreed to a three-year deal with the Knighthawks on August 14, 2015... Originally drafted by the Philadelphia Wings in the first round (fifth overall) of 2006 NLL Entry Draft.

### **CAREER**

He enters his 10th season in the NLL and fourth with the Knighthawks... Played in a career-high 17 games in 2015... In 2014, he played in a then career-high 16 games and notched his 50th career point... One of the top shot-blocking defensemen in the league... Won back-to-back Champion's Cups (2013-14)... Won three championships in 2013, which included a Champion's Cup... Notched his first point/assist as a Knighthawk on 2/8/13... Gathered 42 loose balls and 34 penalty minutes in his first season in Rochester... Played in 65 games with Buffalo from 2008 to 2012... Played in 14 games in 2012, forcing six turnovers and collecting 36 loose balls... Career-high 53 penalty minutes in 2010, tied for team lead... Had a career season in 2008, his first in Buffalo... Notched a career-best five goals, 12 assists and 71 loose balls, while also recording single-game highs with four assists and 11 loose balls on 3/1/08 vs. Philadelphia... Won the Champion's Cup in 2008 in Buffalo... Spent his rookie season with Philadelphia... Made debut on 1/6/2007 with an assist and four loose balls against Edmonton... Won back-to-back Mann Cups with the Six Nations Chiefs (2013-14) of Major Series Lacrosse... In 2013, he also won the President's Cup with the Senior "B" St. Catharines Saints... Won a Mann Cup with the Brampton Excelsiors in 2008... Member of the 2003 Minto Cup Champion St. Catharines Athletics... Played with Junior "A" St. Catharines from 2002-06... In 2002 with Junior "B" St. Catharines Spartans, earned 112 penalty minutes in 16 regular season games and 67 more in 11 playoff games.

### **PERSONAL**

Married, wife: Brooke... Son, Hudson and daughter, Delilah June... Works for the city of St. Catharines... Brother, Dylan, was also a member of the Presidents' Cup winning St. Catharines Saints.



|        |              |        |     |    |    |     | Playoffs | ;   |    |   |   |     |     |    |  |
|--------|--------------|--------|-----|----|----|-----|----------|-----|----|---|---|-----|-----|----|--|
| Season | Team         | League | GP  | G  | Α  | PTS | PIM      | LB  | GP | G | Α | PTS | PIM | LB |  |
| 2007   | Philadelphia | NLL    | 11  | 2  | 6  | 8   | 18       | 49  |    |   |   |     |     |    |  |
| 2008   | Buffalo      | NLL    | 15  | 5  | 12 | 17  | 26       | 71  | 3  | 0 | 1 | 1   | 23  | 10 |  |
| 2009   | Buffalo      | NLL    | 14  | 1  | 6  | 7   | 23       | 50  | 2  | 0 | 0 | 0   | 11  | 8  |  |
| 2010   | Buffalo      | NLL    | 12  | 1  | 7  | 8   | 53       | 44  | 1  | 0 | 0 | 0   | 0   | 1  |  |
| 2011   | Buffalo      | NLL    | 10  | 0  | 1  | 1   | 4        | 32  | 2  | 0 | 0 | 0   | 6   | 6  |  |
| 2012   | Buffalo      | NLL    | 14  | 1  | 4  | 5   | 12       | 36  | 1  | 0 | 1 | 1   | 0   | 2  |  |
| 2013   | Rochester    | NLL    | 14  | 1  | 2  | 3   | 34       | 42  | 3  | 0 | 0 | 0   | 0   | 4  |  |
| 2014   | Rochester    | NLL    | 16  | 0  | 1  | 1   | 19       | 33  | 6  | 0 | 2 | 2   | 4   | 7  |  |
| 2015   | Rochester    | NLL    | 17  | 1  | 5  | 6   | 38       | 59  | 4  | 0 | 0 | 0   | 4   | 9  |  |
|        | KNIGHTHAWKS  | TOTALS | 47  | 2  | 8  | 10  | 91       | 134 | 13 | 0 | 2 | 2   | 8   | 20 |  |
|        | PRO TOTALS   |        | 123 | 12 | 44 | 56  | 227      | 416 | 22 | 0 | 4 | 4   | 48  | 47 |  |
|        |              |        |     |    |    |     |          |     |    |   |   |     |     |    |  |



# **GREG LONGBOAT**

Defense • 6-0 • 187 lbs. • Shoots: Left Hometown: Six Nations Date of Birth: August 24, 1994



### **TRANSACTIONS**

Signed a one-year deal with the Knighthawks on October 14, 2015... Rochester Knighthawks' fourth-round selection (38th overall) in the 2015 NLL Entry Draft.

### **CAREER**

Played for the Six Nations Arrows the past two seasons and won back-to-back Minto Cups (2014-15)... In 2015, he also appeared in one game with the Major Series Lacrosse Six Nations Chiefs... Won three straight Founders Cups with the Six Nations Rebels (2011-13)... Posted 20 goals and 38 assists in 34 regular season Junior "B" games... On the international stage, the hard-working defenseman won a bronze medal with the Iroquois Nationals at the 2014 FIL World Field Lacrosse Championship... Was a second-round pick of the Iroquois Ironmen in the 2012 CLax Entry Draft.

### **PERSONAL**

Attends Western University.



|        |                 |          |    | Reg | ular Se | ason |     |    |    |   |    | Playoffs | <b>S</b> |    |  |
|--------|-----------------|----------|----|-----|---------|------|-----|----|----|---|----|----------|----------|----|--|
| Season | Team            | League   | GP | G   | Α       | PTS  | PIM | LB | GP | G | Α  | PTS      | PIM      | LB |  |
| 2011   | Six Nations     | OLA Jr B | 12 | 2   | 9       | 11   | 4   |    | 9  | 2 | 7  | 9        | 0        |    |  |
| 2012   | Six Nations     | OLA Jr B | 9  | 11  | 13      | 24   | 19  |    |    |   |    |          |          |    |  |
| 2013   | Six Nations     | OLA Jr B | 13 | 7   | 16      | 23   | 14  |    | 14 | 5 | 17 | 22       | 2        |    |  |
| 2014   | Six Nations     | OLA Jr A | 16 | 2   | 2       | 4    | 14  |    | 11 | 1 | 2  | 3        | 2        |    |  |
| 2015   | Six Nations     | MSL      | 1  | 0   | 0       | 0    | 0   |    |    |   |    |          |          |    |  |
| 2015   | Six Nations     | OLA Jr A | 16 | 4   | 6       | 10   | 15  |    | 19 | 3 | 4  | 7        | 8        |    |  |
|        | JUNIOR "B" TOT  | ALS      | 34 | 20  | 38      | 58   | 37  |    | 23 | 7 | 24 | 31       | 2        |    |  |
|        | JUNIOR "A" TOTA | ALS      | 32 | 6   | 8       | 14   | 29  |    | 30 | 4 | 6  | 10       | 10       |    |  |
|        | MSL TOTALS      |          | 1  | 0   | 0       | 0    | 0   |    |    |   |    |          |          |    |  |



# JOEL MATTHEWS

Forward • 6-3 • 219 lbs. • Shoots: Right Hometown: St. Catharines, Ontario Date of Birth: February 28, 1991



#### **TRANSACTIONS**

Re-signed and agreed to a one-year deal with the Knighthawks on August 27, 2015... Originally drafted by the Buffalo Bandits in the fourth-round (31st overall) of the 2012 NLL Entry Draft.


### **CAREER**

He enters his third season in the NLL and second with the Knighthawks... Named the 2015 Knighthawks Rookie of the Year... Notched career highs in goals (4), assists (9), points (13) and loose balls (17)... Tied his career high with two assists and three points on 2/28/15... Made his Knighthawks' debut on 1/24/15 and collected one goal and one assist... Played in two games with the Buffalo Bandits in 2014 and registered two goals and four loose balls... Played his collegiate ball at Detroit Mercy... Finished his career third in school history in goals (61), fourth in points (87) and sixth in assists (26)... In 2014, he played for Brooklin and

Kitchener-Waterloo in Major Series Lacrosse... He recorded 13 points (5+8) in 10 games... He also appeared in five games with the St. Catharines Saints Senior "B" team... Played Junior "B" and Junior "A" for St. Catharines (2007-12)... In his final season of juniors, he was dealt to the Six Nations Arrows, where he played three regular season games and nine playoff games... In five seasons in the Junior "A" circuit, he notched 124 goals and 156 assists in 76 games... In 2011, he was sixth in scoring in the junior series... In 2010, he was named a Junior "A" Second Team All-Star as he finished second in the league in scoring.

#### **PERSONAL**

Works at General Motors.



|        |             |        |    | Reg | ular Se | ason |     |    |    |   |   | Playoffs | 8   |    |  |
|--------|-------------|--------|----|-----|---------|------|-----|----|----|---|---|----------|-----|----|--|
| Season | Team        | League | GP | G   | Α       | PTS  | PIM | LB | GP | G | Α | PTS      | PIM | LB |  |
| 2014   | Buffalo     | NLL    | 2  | 2   | 0       | 2    | 2   | 4  | 0  | 0 | 0 | 0        | 0   | 0  |  |
| 2015   | Rochester   | NLL    | 6  | 4   | 9       | 13   | 6   | 17 | 0  | 0 | 0 | 0        | 0   | 0  |  |
|        | KNIGHTHAWKS | TOTALS | 6  | 4   | 9       | 13   | 6   | 17 | 0  | 0 | 0 | 0        | 0   | 0  |  |
|        | PRO TOTALS  |        | 8  | 6   | 9       | 15   | 8   | 21 | 0  | 0 | 0 | 0        | 0   | 0  |  |



# **CRAIG POINT**

Forward • 5-11 • 243 lbs. • Shoots: Right **Hometown: Six Nations** 

Date of Birth: January 19, 1986



### **TRANSACTIONS**

He re-signed and agreed to a seven-year deal with the Knighthawks on November 4, 2013... On February 19, 2009, he was acquired by Rochester, along with forward Dean Hill, from the Minnesota Swarm for forward Aaron Wilson and a conditional draft pick... Selected by Boston in the first round (third overall) of the 2007 NLL Entry Draft.

### **CAREER**

He enters his ninth season in the NLL and eighth with the Knighthawks... Played in his 100th pro game on 4/25/15... Notched his 300th career point on 3/14/15... Tied his career-high with four goals on 2/14/15... On 1/10/15, he notched the 200th point of his Knighthawks career... Won three straight Champion's Cups (2012-14)... In 2015, he broke the 30-point plateau for the fifth time in his career... Scored the game-winning goal in the 2014 Champion's Cup 10-minute tie-breaker game... Tied his career high with four goals, and added one assist, on 3/16/14... Tied his career-high with four goals in the East Division Finals on 5/4/13 and on 4/22/13... Recorded his 150th point as a Knighthawk on 2/16/13... Played in his 50th game as a Knighthawk on 1/19/13... Won his first Champion's Cup in 2012... He averaged over three points per game in the playoffs and the regular season... Tied his career best with five points in first round of the playoffs on 5/04/12... In 2011, he was fourth on the team with 47 points and third with 27 assists... He had a career season in 2010, scoring a career-best 31 goals to finish second on the team... He also collected a personal-best 95 loose balls... Point also showed his versatility by winning a team-high 107 faceoffs... In 2008, he set the Minnesota rookie records for goals (27), assists (34) and points (61) in his first NLL season with the Swarm... Ranked first on team with 10 power-play goals and 19 powerplay assists and finished third in goals and scoring... Played in all 16 games and collected eight PIM and 74 loose balls... Named the NLL Rookie of the Year and a member of the NLL's All-Rookie Team... Was named Rookie of the Week four times... Acquired by Minnesota along with Darren Halls in exchange for Brock Boyle, Minnesota's first-round picks in the 2007 NLL Entry Draft (eighth and 11th) and a third-round pick in the 2008 NLL Entry Draft... Plays for the Six Nations Chiefs of Major Series Lacrosse (2008-15)... Won back-to-back Mann Cups with the Chiefs (2013-14)... Played for the Hamilton Nationals in 2011... Played for the Toronto Nationals of Major League Lacrosse in 2009 and 2010, and won the 2009 MILL championship... In 2010, 2012 and 2013, he won the Nations Cup with the Ohsweken Aces... Won a silver medal with the Iroquois Nationals at the

2015 FIL World Indoor Lacrosse Championship... Won a bronze medal with the Iroquois Nationals at the 2014 FIL World Lacrosse Championship... Named to the Iroquois Nationals for the 2010 FIL World Lacrosse Championship... Was a member of the 2007 Minto Cup winning Six Nations Arrows of the Junior "A" Ontario Lacrosse Association... Recorded 245 points (140+105) in 85 games in parts of six seasons with Six Nations (2002-07) and won four straight Ontario Championships... Played for the Six Nations team that went undefeated in the Canadian field lacrosse national championships, defeating BC representative Ladner in the final, 11-6, to win the 2009 Ross Cup... Led the Iroquois Nationals in scoring at the 2007 World Indoor Lacrosse Championship en route to a silver medal... Guided Onondaga Community College to a perfect 18-0 record and a National Championship in 2006... Won the 2012 and 2013 Bowhunter Cups with the Iroquois Nationals.

### **PERSONAL**

Girlfriend, Hayli Sault... Kids: Keelan and Tyler... Works as an ironworker... He was a member of the Six Nations Olympic Team who participated in the 2010 Vancouver Olympic Torch Relay.



|        |  |        |     | Reg | ular Se | ason |     |     |    |    | Playoffs | ;   |     |    |  |
|--------|--|--------|-----|-----|---------|------|-----|-----|----|----|----------|-----|-----|----|--|
| Season | Team                                     | League | GP  | G   | Α       | PTS  | PIM | LB  | GP | G  | Α        | PTS | PIM | LB |  |
| 2008   | Minnesota                                | NLL    | 16  | 27  | 34      | 61   | 8   | 74  | 1  | 1  | 1        | 2   | 0   | 4  |  |
| 2009   | Minnesota                                | NLL    | 4   | 2   | 6       | 8    | 8   | 13  |    |    |          |     |     |    |  |
| 2009   | Rochester                                | NLL    | 10  | 17  | 11      | 28   | 10  | 47  | 1  | 2  | 3        | 5   | 0   | 5  |  |
| 2010   | Rochester                                | NLL    | 16  | 31  | 15      | 46   | 38  | 95  |    |    |          |     |     |    |  |
| 2011   | Rochester                                | NLL    | 15  | 20  | 27      | 47   | 0   | 67  | 1  | 0  | 0        | 0   | 0   | 0  |  |
| 2012   | Rochester                                | NLL    | 7   | 10  | 14      | 24   | 2   | 22  | 3  | 4  | 6        | 10  | 0   | 7  |  |
| 2013   | Rochester                                | NLL    | 10  | 9   | 11      | 20   | 7   | 18  | 3  | 6  | 2        | 8   | 0   | 5  |  |
| 2014   | Rochester                                | NLL    | 7   | 18  | 13      | 31   | 19  | 18  | 4  | 5  | 4        | 9   | 0   | 6  |  |
| 2015   | Rochester                                | NLL    | 15  | 22  | 24      | 46   | 2   | 35  | 3  | 4  | 2        | 6   | 4   | 4  |  |
|        | KNIGHTHAWKS TOTALS 80 127 115 242 78 302 |        |     |     |         |      |     |     |    | 21 | 17       | 38  | 4   | 27 |  |
|        | PRO TOTALS                               |        | 100 | 156 | 155     | 311  | 94  | 389 | 16 | 22 | 18       | 40  | 0   | 31 |  |



# **JOE RESETARITS**

Forward • 6-0 • 176 lbs. • Shoots: Right Hometown: Hamburg, NY

Date of Birth: August 22, 1989



#### **TRANSACTIONS**


Signed a three-year deal with the Knighthawks on July 31, 2015... Acquired on March 31, 2015 from the Buffalo Bandits, along with a third-round pick in the 2016 National Lacrosse League Entry Draft, in exchange for defenseman Jamie Batson and Rochester's second-round selections in the 2016 and 2017 drafts.

### **CAREER**

He enters his fourth season in the NLL and second with the Knighthawks... Scored a career-high four goals in the 2015 East Division Semifinals on 5/8/15... Notched career highs in assists (28) and points (48)... Tied his career high with four assists and six points on 5/2/15... Tied his single-game career high with three goals on 4/4/15... Scored two goals in his Knighthawks debut on 4/3/15... Was traded to Rochester after playing in 27 games with the Buffalo Bandits from 2014-15... In 2014, he established a then career high in goals with 25... He was originally selected sixth overall by the Calgary Roughnecks in the 2012 NLL Entry Draft... Won a bronze medal with Team USA at the 2015 FIL World Indoor Lacrosse Championship... Plays for the Brampton Excelsiors and in 2015 was named the Major Series Lacrosse MVP... Won a Mann Cup with Brampton in 2011... Played for the Major League Lacrosse Hamilton Nationals in 2012... Prior to playing pro lacrosse, Resetarits was a standout at the University at Albany (2009-12), where he was named an Honorable Mention All-American in 2012... Resetarits, who led the America East Conference in scoring that season, was the Conference Player of the Year... He finished his career with the Great Danes with 169 points (125+44) in 50 games... He ranked seventh nationally with 4.13 points per game and fourth in goals per game at 2.94... The three-time First Team All-Conference selection averaged 5.60 points per game... In 2011, he led the Great Danes with 31 goals and 13 assists... Was fourth in the league in both goals and scoring in 2011... In 2010, he was tied for first among the American East Conference leaders with six man-up goals... In 2009, he posted 43 points, 34 goals, and 9 assists... Voted First Team All-Conference... Member of American East All-Rookie Team... Ranked 12th among NCAA leaders in goals with 2.43 points per game... Played for the Junior "A" St. Catharines Athletics from 2007-10... In 2009. he finished sixth in the league in scoring and was named a Second Team All-Star.

### **PERSONAL**

Majored in journalism with a minor in history... Works for UPS... Was an assistant lacrosse coach at Canisius High School in Buffalo.



|                    |            |        | Regular Season |    |    |     |     |     |    | Playoffs |   |     |     |    |  |  |  |
|--------------------|------------|--------|----------------|----|----|-----|-----|-----|----|----------|---|-----|-----|----|--|--|--|
| Season             | Team       | League | GP             | G  | Α  | PTS | PIM | LB  | GP | G        | Α | PTS | PIM | LB |  |  |  |
| 2013               | Calgary    | NLL    | 14             | 8  | 16 | 24  | 2   | 24  | 2  | 2        | 1 | 3   | 0   | 0  |  |  |  |
| 2014               | Buffalo    | NLL    | 17             | 25 | 17 | 42  | 2   | 65  | 4  | 1        | 4 | 5   | 2   | 12 |  |  |  |
| 2015               | Buffalo    | NLL    | 10             | 7  | 14 | 21  | 4   | 34  |    |          |   |     |     |    |  |  |  |
| 2015               | Rochester  | NLL    | 7              | 13 | 14 | 27  | 0   | 21  | 4  | 6        | 0 | 6   | 0   | 13 |  |  |  |
| KNIGHTHAWKS TOTALS |            | 7      | 13             | 14 | 27 | 0   | 21  | 4   | 6  | 0        | 6 | 0   | 13  |    |  |  |  |
|                    | PRO TOTALS |        | 48             | 53 | 61 | 114 | 8   | 144 | 10 | 9        | 5 | 14  | 2   | 25 |  |  |  |



# **EREK SEARLE**

Defense • 5-11 • 217 lbs. • Shoots: Left **Hometown: Dundas, Ontario** 

Date of Birth: January 3, 1993



### **TRANSACTIONS**

Signed a one-year deal with the Knighthawks on October 16, 2015... Rochester Knighthawks' second-round selection (14th overall) in the 2015 NLL Entry Draft.

### **CAREER**

Spent the 2015 season with the Major Series Lacrosse Kitchener-Waterloo Kodiaks... Was the fourth overall pick by Kitchener in the 2015 MSL Draft... During his rookie season in the MSL, he appeared in 17 games and collected two goals and nine assists... Prior to making the jump to Senior "A" ball, he played four seasons with the Burlington Chiefs... Was voted to a First Team All-Star in the Junior "A" Series in 2013 and 2014... Named the 2013 winner of the Gus McCauley award as a top defensive player in Junior "A" lacrosse... Spent one season of college lacrosse at RIT (2014)... Co-captain of silver medal winning Team Canada at the 2012 U19 World Lacrosse Championship... Played for Edge Lacrosse and was named the 2009 winner of the Ted Sawicki Award, which is given to the graduating Midget Defensive Player who demonstrates high proficiency in field lacrosse as well as sportsmanship.



|        |                       |          |    | Playoffs |    |     |     |    |    |   |   |     |     |    |
|--------|-----------------------|----------|----|----------|----|-----|-----|----|----|---|---|-----|-----|----|
| Season | Team                  | League   | GP | G        | Α  | PTS | PIM | LB | GP | G | Α | PTS | PIM | LB |
| 2008   | Hamilton              | OLA Jr B | 1  | 0        | 0  | 0   | 0   |    |    |   |   |     |     |    |
| 2009   | Six Nations           | OLA Jr B | 1  | 0        | 1  | 1   | 0   |    |    |   |   |     |     |    |
| 2010   | Six Nations           | OLA Jr A | 21 | 1        | 3  | 4   | 9   |    | 12 | 1 | 4 | 5   | 8   |    |
| 2011   | Six Nations           | OLA Jr A | 19 | 2        | 6  | 8   | 15  |    | 8  | 1 | 1 | 2   | 8   |    |
| 2012   | Six Nations           | OLA Jr A | 9  | 1        | 3  | 4   | 43  |    | 10 | 0 | 1 | 1   | 12  |    |
| 2013   | Burlington            | OLA Jr A | 20 | 4        | 14 | 18  | 22  |    | 5  | 0 | 1 | 1   | 9   |    |
| 2014   | Burlington            | OLA Jr A | 17 | 1        | 10 | 11  | 22  |    | 3  | 0 | 0 | 0   | 12  |    |
| 2015   | Kitchener             | MSL      | 17 | 2        | 9  | 11  | 27  |    |    |   |   |     |     |    |
|        | JUNIOR "B" TOT        | TALS     | 2  | 0        | 1  | 1   | 0   |    |    |   |   |     |     |    |
|        | <b>JUNIOR "A" TOT</b> | ALS      | 86 | 9        | 36 | 45  | 111 |    | 38 | 2 | 7 | 9   | 49  |    |
|        | MSL TOTALS            |          | 17 | 2        | 9  | 11  | 27  |    |    |   |   |     |     |    |



## **BRAD SELF**

Defense/Transition • 5-11 • 187 lbs. • Shoots: Left Hometown: Peterborough, Ontario Date of Birth: February 27, 1981



#### **TRANSACTIONS**

He re-signed and agreed to a four-year deal with the Knighthawks on November 14, 2013... Acquired by the Knighthawks on October 27, 2010 in a four-player, four-draft pick deal with the Colorado Mammoth... Drafted in the second round (18th overall) in the 2001 NLL Entry Draft by the Buffalo Bandits.

#### **CAREER**

He enters his 10th season in the NLL and fifth with the Knighthawks... Had a career-high six points (3+3) and 16 loose balls in Game One of the East Division Finals on 5/16/15... His career-high 133 loose balls in 2015 were the sixth best total in single-season team history... Ranked seventh in the league in loose balls... Tied for third in points among NLL defensemen with 20... Played in his 100th pro game on 3/14/15... Collected his 600th loose ball on 2/28/15... Won three straight Champion's Cups (2012-14)... In 2014, he led the team with a then career-high 131 loose balls... In the postseason, he was tied for second on the team with 21 loose balls... His 25 points were the third most of his career... Was third in points among NLL defensemen/transition men... Notched his 100th career assist on 2/8/14... In 2013, he collected a career-high 96 loose balls and played in 16 games for only the second time in his career... Led the team with 25 loose balls in the postseason, and tied his season-high of 12 in the first round against Philadelphia... In 2013, he led all defensemen in points with 22 and was tied for the lead with nine goals... Netted his 50th career goal on 2/8/13... Won his first Champion's Cup in 2012... Had a six-game goal-scoring streak (2/4 to 3/12/12)... Had a seven-game assist streak from 1/14 to 2/18/12... Made his Knighthawks' debut on 1/14/12... Returned to pro lacrosse after playing five seasons of pro hockey in Germany (2006-11)... Broke into the NLL with the Ottawa Rebel and registered a career-high 12 goals as part of a 26-point season... Was acquired by the Colorado Mammoth in the first round (eighth overall) of the 2003 NLL Dispersal Draft... Scored a career-best 24 assists and 29 points in 2004... Played one more season with the Mammoth before being acquired in a deal by the Philadelphia Wings... Played one year with the Wings (2006) before playing in Chicago in 2008... Won a gold medal with Team Canada at the 2015 FIL World Indoor Lacrosse Championship... Has spent his entire junior and senior career in Peterborough... Has played for the Major Series Lacrosse's Peterborough Lakers since 2002... Won Mann Cups with Peterborough in 2004 and 2012... In 2012, named the Peterborough Lakers' Transition Player of the Year... In 2003, he was the co-winner of the Gene Dopp Memorial Trophy as the Top Rookie in the Major

Series... In 2002, he won the Jim Veltman Award as the Most Outstanding Player in Junior "A"... That season, he also received the Jack Bionda Memorial Trophy as the top player in the Junior "A" All-Star Game and was the co-winner of the Bobby Allen Award given to the top scorer in Junior "A" lacrosse... Scored career-high 93 points (40+53) in 2001.

#### **PERSONAL**

Married, wife: Alicia... Son, Coleman... Played four years of hockey at St. Mary's University (Halifax, Nova Scotia) and five years of professional hockey in Germany... His brother, Scott, plays for the Knighthawks... He was selected by the Buffalo Sabres in the eighth round (235th overall) of the 1999 NHL Entry Draft.



|        |              |        |     |    |     | Playoffs | 3   |     |    |   |    |     |     |     |  |
|--------|--------------|--------|-----|----|-----|----------|-----|-----|----|---|----|-----|-----|-----|--|
| Season | Team         | League | GP  | G  | Α   | PTS      | PIM | LB  | GP | G | Α  | PTS | PIM | LB  |  |
| 2003   | Ottawa       | NLL    | 10  | 12 | 14  | 26       | 0   | 41  |    |   |    |     |     |     |  |
| 2004   | Colorado     | NLL    | 9   | 5  | 24  | 29       | 2   | 60  | 1  | 0 | 0  | 0   | 2   | 5   |  |
| 2005   | Colorado     | NLL    | 8   | 7  | 6   | 13       | 0   | 35  | 1  | 3 | 0  | 3   | 2   | 9   |  |
| 2006   | Philadelphia | NLL    | 8   | 6  | 11  | 17       | 6   | 62  |    |   |    |     |     |     |  |
| 2008   | Chicago      | NLL    | 5   | 8  | 8   | 16       | 4   | 25  |    |   |    |     |     |     |  |
| 2012   | Rochester    | NLL    | 16  | 7  | 16  | 23       | 6   | 87  | 3  | 0 | 1  | 1   | 2   | 12  |  |
| 2013   | Rochester    | NLL    | 16  | 9  | 13  | 22       | 8   | 96  | 3  | 1 | 2  | 3   | 2   | 25  |  |
| 2014   | Rochester    | NLL    | 18  | 7  | 18  | 25       | 4   | 131 | 6  | 0 | 4  | 4   | 0   | 21  |  |
| 2015   | Rochester    | NLL    | 18  | 6  | 14  | 20       | 2   | 133 | 4  | 4 | 6  | 10  | 0   | 33  |  |
|        | KNIGHTHAWKS  | TOTALS | 68  | 29 | 61  | 90       | 20  | 447 | 16 | 5 | 13 | 18  | 4   | 91  |  |
|        | PRO TOTALS   |        | 108 | 67 | 124 | 191      | 32  | 670 | 18 | 8 | 13 | 21  | 8   | 105 |  |



## SCOTT SELF

Defense • 6-2 • 212 lbs. • Shoots: Right Hometown: Peterborough, Ontario Date of Birth: August 7, 1979



#### **TRANSACTIONS**

He re-signed and agreed to a three-year deal with the Knighthawks on December 30, 2013... Acquired by the Knighthawks from the Buffalo Bandits on March 13, 2013 in exchange for Alex "Kedoh" Hill... Originally drafted in the fourth round (28th overall) of the 1999 NLL Entry Draft by Buffalo.

#### **CAREER**

He enters his 16th season in the NLL and fourth with the Knighthawks... He tied his career high with 18 games played in 2015... Won back-to-back Champion's Cups from 2013-14... In 2014, he collected a career-high 106 loose balls... In the 2014 postseason, he was tied for second on the team with 21 loose balls... Played in his 200th pro game on 3/15/14... The defenseman is a three-time NLL All-Star (2006, 2008 and 2012)... Won his first Champion's Cup in 2013... During his career, he has made stops in Rochester, Minnesota, Ottawa, Arizona, New York, Chicago, Buffalo and Edmonton... Made his Knighthawks' debut on 3/16/13... Was acquired at the Trade Deadline from Buffalo on 3/13/13... Spent three seasons with the Bandits (2011-13) before becoming a Knighthawk... In 2013 with the Bandits, he played 10 games and recorded four goals, two assists and 32 loose balls... In 2012, he led the team with 78 loose balls and led all Bandits defensemen in scoring with 17 points (6+11)... He also tied his career high with six goals... Recorded four points (1+3) and eight loose balls in the 2012 NLL All-Star Game... With Arizona, he tied or led team defensemen in scoring all four seasons (2004-07)... Played in two NLL Championship Games with Arizona (2005, 2007)... Won his fifth Mann Cup with the Peterborough Lakers in 2012 (2004, 2006, 2007, 2010)... Named a 2015 Mann Cup Second Team All-Star... Has also won the prestigious Merv McKenzie Memorial Trophy as the Top Defensive Player in Major Series four times (2005-07, 2014)... On the international scene, he won a gold medal with Team Canada at the 2007 World Indoor Lacrosse Championship.

#### **PERSONAL**

His brother Brad is also a member of the Knighthawks... The 2013 season marked the third time the brothers played together on the same NLL team... Played collegiate hockey at the University of Guelph.



|        |             |        |     | Reg | Jular Sea | ason |     |      |    |   |   | Playoffs | 6   |     |  |
|--------|-------------|--------|-----|-----|-----------|------|-----|------|----|---|---|----------|-----|-----|--|
| Season | Team        | League | GP  | G   | Α         | PTS  | PIM | LB   | GP | G | Α | PTS      | PIM | LB  |  |
| 2001   | Buffalo     | NLL    | 1   | 0   | 0         | 0    | 2   | 5    |    |   |   |          |     |     |  |
| 2002   | New York    | NLL    | 15  | 6   | 5         | 11   | 6   | 58   |    |   |   |          |     |     |  |
| 2003   | Ottawa      | NLL    | 16  | 4   | 9         | 13   | 15  | 90   |    |   |   |          |     |     |  |
| 2004   | Arizona     | NLL    | 16  | 3   | 12        | 15   | 19  | 71   |    |   |   |          |     |     |  |
| 2005   | Arizona     | NLL    | 13  | 4   | 15        | 19   | 16  | 64   | 3  | 0 | 3 | 3        | 4   | 12  |  |
| 2006   | Arizona     | NLL    | 16  | 1   | 17        | 18   | 8   | 86   | 2  | 1 | 1 | 2        | 0   | 9   |  |
| 2007   | Arizona     | NLL    | 16  | 3   | 14        | 17   | 21  | 91   | 3  | 2 | 3 | 5        | 6   | 11  |  |
| 2008   | Chicago     | NLL    | 16  | 4   | 11        | 15   | 13  | 100  |    |   |   |          |     |     |  |
| 2009   | Edmonton    | NLL    | 16  | 5   | 8         | 13   | 14  | 90   |    |   |   |          |     |     |  |
| 2010   | Minnesota   | NLL    | 16  | 1   | 11        | 12   | 12  | 76   | 1  | 0 | 0 | 0        | 0   | 5   |  |
| 2011   | Buffalo     | NLL    | 15  | 2   | 8         | 10   | 36  | 77   | 2  | 0 | 0 | 0        | 0   | 9   |  |
| 2012   | Buffalo     | NLL    | 16  | 6   | 11        | 17   | 8   | 78   | 1  | 1 | 1 | 2        | 0   | 7   |  |
| 2013   | Buffalo     | NLL    | 10  | 4   | 2         | 6    | 4   | 32   |    |   |   |          |     |     |  |
| 2013   | Rochester   | NLL    | 7   | 0   | 1         | 1    | 2   | 22   | 3  | 0 | 0 | 0        | 4   | 12  |  |
| 2014   | Rochester   | NLL    | 18  | 1   | 8         | 9    | 13  | 106  | 6  | 1 | 1 | 2        | 2   | 21  |  |
| 2015   | Rochester   | NLL    | 18  | 2   | 3         | 5    | 15  | 53   | 4  | 0 | 0 | 0        | 4   | 14  |  |
|        | KNIGHTHAWKS | TOTALS | 43  | 3   | 12        | 15   | 30  | 181  | 13 | 1 | 1 | 2        | 10  | 47  |  |
|        | PRO TOTALS  |        | 225 | 46  | 135       | 181  | 204 | 1099 | 25 | 5 | 9 | 14       | 20  | 100 |  |



## **SID SMITH**

Defense • 6-0 • 211 lbs. • Shoots: Left Hometown: Six Nations

Date of Birth: July 24, 1986



#### **TRANSACTIONS**

He re-signed and agreed to a seven-year deal with the Knighthawks on October 30, 2013... Rochester Knighthawks' first-round selection (first overall) in the 2009 NLL Entry Draft.

#### **CAREER**

He enters his seventh season in the NLL and seventh with the Knighthawks... In 2015, he was named the team's Best Defenseman for the fifth time in his career (2010-11, 2013-15)... Named the 2015 Knighthawks Teammate of the Year... In 2015, he caused a team-best 30 turnovers... Had a career high in goals (2), assists (5) and points (7)... Team captain the past three seasons (2013-15)... Scored his first professional goal on 4/26/14... Collected a career high 87 loose balls... Won three straight Champion's Cups (2012-14)... Earned one assist in each playoff game in 2013... Won his first Champion's Cup in 2012... Named a reserve for the 2011 NLL East Division All-Star team... Won back-to-back Mann Cups with the Six Nations Chiefs (2013-14) of Major Series Lacrosse... In 2010, 2011 and 2012, he played for the Iroquois Nationals in the Bowhunter Cup, winning it in 2011 and 2012... From 2010-12, he won the Nations Cup with the Ohsweken Aces... Played for the Toronto Nationals in 2009 and won a Major League Lacrosse championship... Returned to play in the MLL with the Hamilton Nationals in 2013... Played two seasons at Syracuse University and won back-to-back NCAA titles... Named an All-American both seasons... In 2009 was named to the Second Team and in 2008 was named an Honorable Mention All-American... Started all 36 games in his SU career... Named to the 2008 NCAA Championship All-Tournament Team... That season, he was also part of an Orange defense that posted a 7.62 team goals-against average, the lowest mark for an SU squad since 1970... In 2006, he played for Onondaga Community College... Led the Lazers to the 2006 NJ-CAA national championship and an 18-0 overall record... Lazers also captured the 2006 Region III and Mid-State Conference titles... 2006 NJCAA All-America First Team... Won a bronze medal with the Iroquois Nationals at the 2014 FIL World Lacrosse Championship... Won a silver medal with the Iroquois Nationals at the 2007, 2011 and 2015 FIL World Indoor Lacrosse Championship... In 2011, he was named the tournament's Top Defenseman and All-World... Named to the Iroquois Nationals for the 2010 FIL World Lacrosse Championship... Competed for the Iroquois Nationals at the 2006 International Lacrosse Federation (ILF) World Lacrosse Championship... Captained the Six Nations Arrows to the 2007 Minto Cup title... Recipient of the 2007 John "Gus" McCauley Memorial Trophy as the Ontario Junior "A" League's Defender of the Year... Named a First Team All-Star and the recipient of the B.W. "Bill" Evans Trophy as the top graduating player

in the OLA Junior series... Guided the Arrows to a 17-0-1 record and the 2007 Ontario Junior "A" League championship... Winner of the Dean McLeod Award as the Ontario Junior "A" Playoff MVP... Winner of the 2006 Jim Bishop Memorial Award as the tournament's Most Sportsmanlike Player... 2006 co-winner of the John "Gus" McCauley Memorial Trophy as the Ontario Junior "A" League's Defender of the Year... Played for four straight Ontario championship teams with Six Nations (2004-07)... In 2006, he was named the winner of the Tom Longboat Award as the Canadian Aboriginal Male Athlete of the Year.

#### **PERSONAL**

He and his girlfriend, Leah Sault, have a daughter, Sylken Ellejay... Majored in social work at Syracuse... Just 19 days prior to his NLL debut, he was a member of the Six Nations Olympic Team that participated in the 2010 Vancouver Olympic Torch Relay.



|        |             |        |    | Reg | ular Se | ason |     |     |    |   |   | Playoffs | ;   |    |
|--------|-------------|--------|----|-----|---------|------|-----|-----|----|---|---|----------|-----|----|
| Season | Team        | League | GP | G   | Α       | PTS  | PIM | LB  | GP | G | Α | PTS      | PIM | LB |
| 2010   | Rochester   | NLL    | 16 | 0   | 1       | 1    | 15  | 62  |    |   |   |          |     |    |
| 2011   | Rochester   | NLL    | 11 | 0   | 3       | 3    | 17  | 39  | 1  | 0 | 0 | 0        | 2   | 2  |
| 2012   | Rochester   | NLL    | 15 | 0   | 1       | 1    | 8   | 45  | 3  | 0 | 0 | 0        | 4   | 9  |
| 2013   | Rochester   | NLL    | 16 | 0   | 3       | 3    | 14  | 68  | 3  | 0 | 3 | 3        | 0   | 15 |
| 2014   | Rochester   | NLL    | 17 | 1   | 3       | 4    | 10  | 87  | 6  | 0 | 0 | 0        | 4   | 20 |
| 2015   | Rochester   | NLL    | 16 | 2   | 5       | 7    | 29  | 81  | 4  | 0 | 2 | 2        | 6   | 21 |
|        | KNIGHTHAWKS | TOTALS | 91 | 3   | 16      | 19   | 93  | 382 | 17 | 0 | 5 | 5        | 16  | 67 |
|        | PRO TOTALS  |        | 91 | 3   | 16      | 19   | 93  | 382 | 17 | 0 | 5 | 5        | 16  | 67 |



# BRANDON STYRES Goalie • 6-2 • 205 lbs. • Shoots: Left

**Hometown: Six Nations** 

Date of Birth: October 23, 1993



#### **TRANSACTIONS**

Signed a one-year deal with the Knighthawks on November 23, 2015... Rochester Knighthawks' sixth-round selection (55th overall) in the 2013 NLL Entry Draft.

#### **CAREER**

In 2015, he played for the Ohsweken Demons in the Canadian Lacrosse League (CLax)... In 2014, he had a career-best summer in which he registered a 9-2 record, a 7.44 goals-against average and an .803 save percentage in the Junior "B" circuit... He began the season with a win with the eventual Founders Cup champion Six Nations Rebels, and finished the year by backstopping the Niagara

Thunderhawks to a berth in the postseason... Even more impressive was his play against Six Nations, as he limited the Rebels, who averaged over 17 goals per game, to single-digits in two of the three postseason games... He was rewarded for his stellar 2014 season with a call up to the Six Nations Arrows for the Junior "A" Minto Cup... He made NLL history when he was selected by his father, Curt Styres, at the 2013 NLL Entry Draft.

#### **PERSONAL**

He and his life partner, Lauren, have two daughters, Vaida and Aubrey... He works as a millwright apprentice.



|        |                   |          |    | Reg | ular Se | ason |      |     |    |   | Playoff | s    |      |
|--------|-------------------|----------|----|-----|---------|------|------|-----|----|---|---------|------|------|
| Season | Team              | League   | GP | W   | L       | GAA  | SV%  | SVS | GP | W | L       | GAA  | SV%  |
| 2014   | Six Nations       | OLA Jr B | 1  | 1   | 0       | 6.01 | .793 | 23  |    |   |         |      |      |
| 2014   | Niagara           | OLA Jr B | 10 | 8   | 2       | 7.60 | .804 | 271 | 6  | 3 | 3       | 9.91 | .801 |
|        | JUNIOR "B" TOTALS |          | 11 | 9   | 2       | 7.44 | .803 | 294 | 6  | 3 | 3       | 9.91 | .801 |



## **JON SULLIVAN**

Defense • 6-1 • 198 lbs. • Shoots: Right Hometown: St. Catharines, Ontario Date of Birth: June 30, 1982



#### **TRANSACTIONS**

He re-signed and agreed to a two-year deal with the Knighthawks on July 23, 2015... Acquired on March 12, 2013, along with a third-round pick in the 2014 NLL Entry Draft, from the Colorado Mammoth in exchange for Casey Powell... Originally drafted by the Knighthawks in the fifth round (47th overall) of the 2003 NLL Entry Draft.

#### **CAREER**

He enters his 12th season in the NLL and fourth with the Knighthawks... In 2015, he posted the most points he has had since the 2011 season... Played in a careerhigh 18 games... Won back-to-back Champion's Cups from 2013-14... Recorded his 500th career loose ball on 4/26/14... Earned his first point as a Knighthawk on 2/22/14... Won his first Champion's Cup in 2013... Made his Knighthawks' debut on 3/30/13 after coming over in a trade with Colorado... In 2013, he played in 10 games for the Mammoth and recorded two assists and 31 loose balls... In his second season with the Mammoth, he served as one of Colorado's two assistant captains... After playing seven seasons with the Minnesota Swarm, Sullivan was traded to the Mammoth on 9/7/11, along with teammates Sean Pollock and Rory Smith... Had a career-high nine assists in 2011... He spent seven seasons with the Swarm and was a member of the inaugural Minnesota team in 2005... He was named the Swarm Defensive Player of the Year in 2010... Originally signed by Minnesota as a free agent on December 10, 2004... Won back-to-back Mann Cups with the Six Nations Chiefs of Major Series Lacrosse (2013-14)... Won a Minto Cup with the St. Catharines Athletics in 2003... Won gold with Team Canada at the 2011 World Indoor Lacrosse Championship... Sullivan also represented Canada at the 2010 FIL World Lacrosse Championship and captured a silver medal... He added to his field lacrosse resume by playing two seasons in Major League Lacrosse with the Toronto Nationals... He played seven games in 2009 and 2010 for the Nats... In 2009, he was a member of the MLL Championship Team.



#### **PERSONAL**

Married, wife: Melissa... Son, Jack; daughter, Isla... Works as a firefighter in Brampton, Ontario... Attended Brock University.

|        | Regular Season |        |     |    |    |     |     |     |    |   |   | Playoffs | 3   |    |  |
|--------|----------------|--------|-----|----|----|-----|-----|-----|----|---|---|----------|-----|----|--|
| Season | Team           | League | GP  | G  | Α  | PTS | PIM | LB  | GP | G | Α | PTS      | PIM | LB |  |
| 2005   | Minnesota      | NLL    | 9   | 2  | 4  | 6   | 16  | 22  |    |   |   |          |     |    |  |
| 2006   | Minnesota      | NLL    | 16  | 2  | 5  | 7   | 16  | 61  | 1  | 0 | 0 | 0        | 0   | 4  |  |
| 2007   | Minnesota      | NLL    | 16  | 0  | 6  | 6   | 18  | 53  | 1  | 1 | 0 | 1        | 2   | 4  |  |
| 2008   | Minnesota      | NLL    | 16  | 3  | 6  | 9   | 20  | 65  | 1  | 0 | 0 | 0        | 7   | 5  |  |
| 2009   | Minnesota      | NLL    | 15  | 1  | 6  | 7   | 8   | 52  |    |   |   |          |     |    |  |
| 2010   | Minnesota      | NLL    | 16  | 3  | 3  | 6   | 14  | 72  | 1  | 0 | 0 | 0        | 0   | 8  |  |
| 2011   | Minnesota      | NLL    | 16  | 0  | 9  | 9   | 8   | 60  | 1  | 0 | 3 | 3        | 0   | 3  |  |
| 2012   | Colorado       | NLL    | 15  | 1  | 4  | 5   | 15  | 49  | 1  | 0 | 1 | 1        | 0   | 2  |  |
| 2013   | Colorado       | NLL    | 10  | 0  | 3  | 3   | 21  | 31  |    |   |   |          |     |    |  |
| 2013   | Rochester      | NLL    | 1   | 0  | 0  | 0   | 0   | 1   | 0  | 0 | 0 | 0        | 0   | 0  |  |
| 2014   | Rochester      | NLL    | 12  | 0  | 2  | 2   | 16  | 34  | 6  | 1 | 2 | 3        | 0   | 16 |  |
| 2015   | Rochester      | NLL    | 18  | 2  | 4  | 6   | 10  | 66  | 4  | 0 | 0 | 0        | 0   | 11 |  |
|        | KNIGHTHAWKS    | TOTALS | 31  | 2  | 6  | 8   | 26  | 101 | 10 | 1 | 2 | 3        | 0   | 27 |  |
|        | PRO TOTALS     |        | 160 | 14 | 52 | 66  | 162 | 566 | 16 | 2 | 6 | 8        | 9   | 53 |  |



## Y THOMPSON

Forward • 5-11 • 198 lbs. • Shoots: Left Hometown: Cornwall, Ontario Date of Birth: July 12, 1991



#### **TRANSACTIONS**

Signed a one-year deal with the Knighthawks on October 19, 2015... New England Black Wolves' third-round selection (26th overall) in the 2014 NLL Entry Draft.

#### **CAREER**

He played collegiately at the University at Albany, where he had a stellar four-year career... With the Great Danes, he posted 154 goals, 41 assists and 195 points... He currently ranks fourth on the school's all-time goal-scoring list... In his final two seasons with the Great Danes (2013-14), he received back-to-back Division I Honorable Mention All-American and Second Team All-America East honors... In 2014, he finished seventh in America East and 38th in Division I in goals per game (2.28), 10th in America East and 66th in Division in points per game (2.94)... Collected at least a point in all 18 games, scored at least three goals in seven games... After an outstanding junior season, he was drafted in the fourth round (28th overall) by the Rochester Rattlers in the Major League Lacrosse Draft... During the 2013 campaign, he achieved career highs in goals (54), assists (14) and points (68), as he finished third on the team in scoring behind his cousins, Lyle and Miles Thompson... In 2014, the trio led the Great Danes to their greatest season in school history... Ty spent this past summer playing for the Kahnawake Mohawks in the Quebec Senior "B" Lacrosse League... In five games, he registered nine goals and 13 assists... In 2014, he played with Knighthawks goalie Angus Goodleaf and was a member of the Quebec League championship team... That same year, Thompson was named to the Iroquois Nationals and won a bronze medal at the 2014 FIL World Lacrosse Championship... Played his high school ball at Salmon River... Named to the 2009 U.S. Lacrosse High School All-America Team... Northern Athletic Conference MVP... Section X's top scorer with 73 goals and 38 assists... Named First Team All-NAC twice and registered 230 career points... Played in the Adidas All-America National Lacrosse Classic... Was a 2009 Brogden Cup champion.



|             |                                      |  |  |  | Playoffs  | 3  |   |  |  |   |  |   |   |  |
|-------------|--------------------------------------|--|--|--|---|--|---|--|--|---|--|---|---|--|
| Team        | League                               | GP   | G  | Α  | PTS   | PIM  | LB  | GP   | G  | Α   | PTS  | PIM   | LB  |  |
| Albany      | NCAA                                 | 15   | 26   | 4  | 30  | 0:00   | 12  |  |  |   |  |   |   |  |
| Albany      | NCAA                                 | 16   | 33   | 11   | 44  | 2:00   | 18  |  |  |   |  |   |   |  |
| Albany      | NCAA                                 | 18   | 54   | 14   | 68  | 4:30   | 21  |  |  |   |  |   |   |  |
| Albany      | NCAA                                 | 18   | 41   | 12   | 53  | 1:00   | 19  |  |  |   |  |   |   |  |
| NCAA TOTALS |                                      | 67   | 154  | 41   | 195   | 7:30   | 70  |  |  |   |  |   |   |  |
|             | Albany<br>Albany<br>Albany<br>Albany | Albany NCAA<br>Albany NCAA<br>Albany NCAA<br>Albany NCAA | Albany NCAA 15<br>Albany NCAA 16<br>Albany NCAA 18<br>Albany NCAA 18 | Team         League         GP         G           Albany         NCAA         15         26           Albany         NCAA         16         33           Albany         NCAA         18         54           Albany         NCAA         18         41 | Team         League         GP         G         A           Albany         NCAA         15         26         4           Albany         NCAA         16         33         11           Albany         NCAA         18         54         14           Albany         NCAA         18         41         12 | Albany         NCAA         15         26         4         30           Albany         NCAA         16         33         11         44           Albany         NCAA         18         54         14         68           Albany         NCAA         18         41         12         53 | Team         League         GP         G         A         PTS         PIM           Albany         NCAA         15         26         4         30         0:00           Albany         NCAA         16         33         11         44         2:00           Albany         NCAA         18         54         14         68         4:30           Albany         NCAA         18         41         12         53         1:00 | Team         League         GP         G         A         PTS         PIM         LB           Albany         NCAA         15         26         4         30         0:00         12           Albany         NCAA         16         33         11         44         2:00         18           Albany         NCAA         18         54         14         68         4:30         21           Albany         NCAA         18         41         12         53         1:00         19 | Team         League         GP         G         A         PTS         PIM         LB         GP           Albany         NCAA         15         26         4         30         0:00         12            Albany         NCAA         16         33         11         44         2:00         18            Albany         NCAA         18         54         14         68         4:30         21            Albany         NCAA         18         41         12         53         1:00         19 | Team         League         GP         G         A         PTS         PIM         LB         GP         G           Albany         NCAA         15         26         4         30         0:00         12             Albany         NCAA         16         33         11         44         2:00         18             Albany         NCAA         18         54         14         68         4:30         21             Albany         NCAA         18         41         12         53         1:00         19 | Team         League         GP         G         A         PTS         PIM         LB         GP         G         A           Albany         NCAA         15         26         4         30         0:00         12              Albany         NCAA         16         33         11         44         2:00         18              Albany         NCAA         18         54         14         68         4:30         21              Albany         NCAA         18         41         12         53         1:00         19 | Team         League         GP         G         A         PTS         PIM         LB         GP         G         A         PTS           Albany         NCAA         15         26         4         30         0:00         12 | Team         League         GP         G         A         PTS         PIM         LB         GP         G         A         PTS         PIM           Albany         NCAA         15         26         4         30         0:00         12 | Team         League         GP         G         A         PTS         PIM         LB         GP         G         A         PTS         PIM         LB           Albany         NCAA         15         26         4         30         0:00         12 |



## **MATT VINC**

Goalie • 6-1 • 212 lbs. • Shoots: Right Hometown: Vineland, Ontario Date of Birth: June 9, 1982 48

#### **TRANSACTIONS**

He re-signed and agreed to a five-year deal with the Knighthawks on October 30, 2013... Acquired by the Knighthawks on October 27, 2010 in a four-player, four-draft pick deal with the Colorado Mammoth... He was originally a first-round selection (sixth overall) in the 2005 NLL Entry Draft by San Jose.

#### **CAREER**

He enters his 11th season in the NLL and sixth with the Knighthawks... In 2015, he was named the winner of the NLL Goaltender of the Year award for a leaguerecord fifth time (2010, 2011, 2013-15)... Named an NLL All-Pro for the sixth time in his career, fifth as a First-Team selection... In 2015, he was named the Team MVP for the third time in his career (2012, 2014-15)... In 2015, he was tied for the league-lead with an .803 save percentage... Was second in saves (655) and goals-against average (9.64)... In April, he was 4-1 with a 6.80 goals-against average and an .853 save percentage... Made his 3,000th save as a Knighthawk on 4/18/15... On 4/4/15, he held Minnesota to a league regular-season record two goals in a 10-2 victory... On 3/14/15, he became only the sixth player in NLL history to reach 5,000 saves... Was named the Democrat & Chronicle Pro Athlete of the Year... In 2014, he was honored as the NLL Goaltender of the Year... Won three straight Champion's Cups (2012-14)... He is fifth in NLL history in playoff saves with 640, and sixth during the regular season (5,283)... In 2014, he posted the second best goals-against goals of his career at 9.56... Won a career-high 12 games, which was tied for second best in the NLL... Was second in save percentage (.798), and third in goals-against average and saves (595)... Made his 2,000th save as a Knighthawk on 2/1/14... Named the winner of the 2013 NLL Goaltender of the Year award... He won back-to-back Goaltender of the Year awards in 2010 with Orlando and 2011 with Rochester... He led the NLL in saves and set a new single-season record (662)... He also led the NLL in goals-against average (10.17) and save percentage (.803)... First Knighthawks' goalie to record over 600 saves and earn an .800 save percentage in a season... Made his 4,000th career save on 4/14/13... Passed Steve Dietrich for second on the Knighthawks' all-time saves list with 1,830 saves... Won his 50th career game on 2/8/13... Won his first Champion's Cup in 2012... Posted incredible numbers in the postseason, recording 134 saves in only three games, and a .807 save percentage... In the NLL Finals, he limited Edmonton to a record-tying low six goals (5/19/12)... Made 51 saves in a 17-13 win at Toronto in East Division Finals (5/12/12), Rochester's

first postseason win on the road against Toronto... He was second in the NLL in saves, tied for third in wins (7) and fifth in goals-against average (12.21)... Made his 3,000th career save as part of a 50-save effort in a 15-12 win over Washington on 2/18/12... Led the NLL in saves for a third straight season, equaling Steve Dietrich's league record... Named the Knighthawks' MVP... In 2010, he earned NLL Goaltender of the Year honors... He became the first NLL goalie to post back-toback 600-save seasons, recording 609 stops in 2009 and 2010... In 2009, he led the New York Titans to the NLL Finals... Arrived with the Titans organization in 2006 in a deal that sent Vinc, Ryan Boyle and Matt Alrich from San Jose to New York for the first overall pick in the 2006 Draft... In 2014 and 2015, he played for the Peterborough Lakers of Major Series Lacrosse... Named a 2015 Mann Cup Second Team All-Star... In 2013, he played for the Victoria Shamrocks of the Western Lacrosse Association, making an appearance in the Mann Cup... Spent one season in Brampton (2012) and six with Six Nations (2005-11)... In 2011 with Six Nations, Vinc, Mike Poulin and Jeff Powless won the Harry Lumley award for the MSL goaltenders allowing the least goals during the season... In his junior career, he played for the St. Catharines Athletics (1999-2003)... He won three Ontario Championships and two Minto Cup Championships (2001 and 2003)... Named the Minto Cup MVP in 2001 and the OLA Jr. "A" MVP in 2003... Won the B.W. "Bill" Evans Trophy as the top graduating player in the OLA Junior series in 2003... Named the Named the OLA Playoff MVP from 2000-02... Three-time winner of the Junior "A" Bob Melville Memorial Trophy for lowest team goals against (2001-03)... In the field game, he won gold in 2006 and 2014, and silver in 2010 with Canada as a long-pole defenseman at the FIL World Lacrosse Championship... Won a gold medal with Team Canada at the 2011 and 2015 FIL World Indoor Lacrosse Championship... In 2011, he took home the Championship Game MVP award... In 2011 and 2015, he was named to the All-World Team as the Top Goaltender... In 2006 he was a member of the Rochester Rattlers and in 2010 he played for the Toronto Nationals of Major League Lacrosse... In college, he was a four-year starter at defense for Canisius... Team captain (2004-05)... Second Team All-MAAC honors (2004-05)... Was a three-time All-Academic selection.

#### **PERSONAL**

Married, wife: Lisa... He works as a teacher in St. Catharines... He has a degree in secondary education from Canisius College.

|        |            |          |     | Reg | Jular Se | ason  |      |      |    |    | Playof | fs    |      |
|--------|------------|----------|-----|-----|----------|-------|------|------|----|----|--------|-------|------|
| Season | Team       | League   | GP  | W   | L        | GAA   | SV%  | SVS  | GP | W  | Ĺ      | GAA   | SV%  |
| 2006   | San Jose   | NLL      | 4   | 0   | 1        | 16.97 | .556 | 5    |    |    |        |       |      |
| 2007   | New York   | NLL      | 14  | 3   | 9        | 13.23 | .727 | 419  |    |    |        |       |      |
| 2008   | New York   | NLL      | 16  | 9   | 5        | 11.35 | .770 | 562  | 2  | 1  | 1      | 13.04 | .693 |
| 2009   | New York   | NLL      | 16  | 9   | 6        | 11.33 | .779 | 609  | 3  | 2  | 1      | 8.23  | .815 |
| 2010   | Orlando    | NLL      | 16  | 10  | 5        | 9.51  | .810 | 608  | 2  | 1  | 1      | 12.77 | .739 |
| 2011   | Rochester  | NLL      | 16  | 10  | 6        | 9.77  | .794 | 585  | 1  | 0  | 1      | 10.00 | .815 |
| 2012   | Rochester  | NLL      | 16  | 7   | 9        | 12.21 | .753 | 583  | 3  | 3  | 0      | 10.67 | .807 |
| 2013   | Rochester  | NLL      | 16  | 8   | 8        | 10.17 | .803 | 662  | 3  | 3  | 0      | 9.33  | .769 |
| 2014   | Rochester  | NLL      | 18  | 12  | 3        | 9.56  | .798 | 595  | 6  | 4  | 2      | 9.85  | .764 |
| 2015   | Rochester  | NLL      | 18  | 10  | 6        | 9.62  | .803 | 655  | 4  | 2  | 2      | 11.73 | .757 |
|        | KNIGHTHAWK | S TOTALS | 84  | 47  | 32       | 10.26 | .790 | 3080 | 17 | 12 | 5      | 10.32 | .778 |
|        | PRO TOTALS |          | 150 | 78  | 58       | 10.69 | .783 | 5283 | 24 | 16 | 8      | 10.49 | .773 |



## **CORY VITARELLI**

Forward • 5-10 • 220 lbs. • Shoots: Left Hometown: Peterborough, Ontario Date of Birth: June 30, 1985



#### **TRANSACTIONS**

He re-signed and agreed to a three-year deal with the Knighthawks on November 28, 2013... Signed a three-year deal with the Knighthawks on December 11, 2010... Rochester Knighthawks' fifth-round selection (61st overall) in the 2006 NLL Entry Draft.

#### **CAREER**

He enters his sixth season in the NLL and sixth with the Knighthawks... Has scored 20 goals for four straight seasons (2012-15)... In 2015, he was tied for second on the team in goals with 25... Collected a season-high four goals, three assists and seven points on 4/18/15... On 2/21/15, he scored the 100th goal of his career... Won three straight Champion's Cups (2012-14)... In the 2014 Playoffs, he was tied for second on the team with seven goals... In the 10-minute tie-breaker game, he netted the overtime game-winner to put Rochester back into the NLL Finals on 5/17/14... In 2014, he was fourth on the team with 33 goals... On 4/5/14, he registered a then career-high six points... Was named the team's Unsung Hero for the second straight season (2012-13)... In 2013, he notched a career-high 19 assists... Was second on the team in goals (25) and third in points (44)... Earned the No. 7 spot on SportsCenter's Top Plays with a diving goal on 2/9/13... Won his first Champion's Cup in 2012... Finished second on the team with 29 goals... Netted his first professional hat trick on 4/2/11... Scored two goals and added one assist in his pro debut on 3/26/11... In the past nine seasons (2007-15), he has played with the Peterborough Lakers of Major Series Lacrosse... Recorded a MSL career-high 26 goals and 45 points in 2015... Won Mann Cups with the Peterborough Lakers in 2007, 2010 and 2012... In 2012, he posted a playoff career-high 52 combined points (25+27) in the MSL Playoffs and Mann Cup series... Won the 2010 Lakers Fan Favorite Award... Was a member 2006 Minto Cup Championship team in Peterborough... He played junior lacrosse in the Lakers system from 2001 to 2006.

#### **PERSONAL**

Played hockey from 2006 to 2011 for the University of Prince Edward Island... A graduate of Holy Cross Secondary School, Cory was a sociology major... He played in the OHL for St. Mike's from 2002 to 2006... Cory lists his family, especially his father, Mark, as his greatest athletic influences... His dad won four straight Minto Cups with Peterborough from 1972-75... The team was inducted into the Canadian Lacrosse Hall of Fame in 2010... His great uncle, "Dootch" Vitarelli, won three Mann Cups.



|        | Regular Season |          |    |     |    |     |     |     |    |    |    | Playoffs | 8   |    |  |
|--------|----------------|----------|----|-----|----|-----|-----|-----|----|----|----|----------|-----|----|--|
| Season | Team           | League   | GP | G   | Α  | PTS | PIM | LB  | GP | G  | Α  | PTS      | PIM | LB |  |
| 2011   | Rochester      | NLL      | 6  | 7   | 6  | 13  | 2   | 19  | 1  | 0  | 0  | 0        | 2   | 2  |  |
| 2012   | Rochester      | NLL      | 16 | 29  | 17 | 46  | 10  | 64  | 3  | 4  | 3  | 7        | 2   | 12 |  |
| 2013   | Rochester      | NLL      | 15 | 25  | 19 | 44  | 17  | 75  | 2  | 2  | 2  | 4        | 6   | 5  |  |
| 2014   | Rochester      | NLL      | 14 | 23  | 17 | 40  | 10  | 68  | 6  | 7  | 3  | 10       | 6   | 18 |  |
| 2015   | Rochester      | NLL      | 12 | 25  | 14 | 39  | 11  | 43  | 4  | 4  | 6  | 10       | 2   | 8  |  |
|        | KNIGHTHAWKS    | S TOTALS | 63 | 109 | 73 | 182 | 50  | 269 | 16 | 17 | 14 | 31       | 18  | 45 |  |
|        | PRO TOTALS     |          | 63 | 109 | 73 | 182 | 50  | 269 | 16 | 17 | 14 | 31       | 18  | 45 |  |



## **JOE WALTERS**

Forward • 6-0 • 187 lbs. • Shoots: Left

Hometown: Rochester, NY

Date of Birth: November 30, 1984



#### **TRANSACTIONS**

He re-signed and agreed to a four-year deal with the Knighthawks on November 23, 2015... Buffalo Bandits' second-round selection (18th overall) in the 2006 National Lacrosse League Entry Draft.

#### **CAREER**

He enters his eighth season in the NLL and eighth with the Knighthawks... In 2015, he set career highs in goals (20), assists (33) and points (53)... Has the longest point streak in team playoff history at 15 games (5/04/12 to present)... Was second on the team with three game-winning goals... Named the team's Community Service Award winner for the sixth time in his career (2010-15)... On 3/14/15, he tied his career high with seven points (2+5)... Collected a career-high six assists on 2/21/15... Scored game-winning goals in back-to-back games for the first time in his career (2/14-2/15/15)... Collected a career-high five goals and seven points on 1/31/15... Won three straight Champion's Cups (2012-14)... Scored the game-tying goal and assisted on the game-winner in the decisive game of the 2014 NLL Championship Series... In 2014, he reached the 40-point plateau for the first time in his career... Finished second on the team with 18 playoff points... On 4/19/14, he collected a career high in assists and points with five... Netted the first regular season hat trick of his career on 2/15/14... Collected his 100th career point on 1/25/14... Scored the game-winning goal in the 2013 NLL Championship Game... Named to the NLL All-Green Team for his work in the Rochester community... Recorded the first five-assist night of his career on 4/13/13... In 2012, he finished fifth in the NLL in playoff points (13) en route to his first NLL Championship... Was tied for first on the team in postseason assists with nine... Netted his first game-winning goal and added three assists on 2/18/12... In 2009, he recorded 20 points (8+12) in 15 games and 50 loose balls in his rookie NLL season... In 2014 and 2015, he played for the Chesapeake Bayhawks of Major League Lacrosse... Played for the Hamilton Nationals from 2011-13... He was the Nats' all-time leader in goals, assists and points... Played in his seventh MLL All-Star Game in 2014... All-MLL Team selection (2008-09, 2011)... Played for the Toronto Nationals in 2009 and won the MLL title... In 2008, he helped the Rochester Rattlers win their first Major League Lacrosse title and was named the Playoff MVP... Won a bronze medal with Team USA at the 2015 FIL World Indoor Lacrosse Championship... Won a silver medal with Team USA at the 2006 World Lacrosse Championship... Completed a storied college career at the University of Maryland... With the Terrapins, he was a four-time All-American and the 2006 recipient of the Jack Turnbull Memorial Award as the Attackman of the Year...

He was also a candidate for the Tewaaraton Trophy, given to the National Player of the Year... Maryland's all-time leader in points and goals with 227 and 153, respectfully... Three-time All-ACC selection and two-time ACC Player of the Year... In 2011, he made his Senior "A" box lacrosse debut with the Brampton Excelsiors... Won his first Mann Cup in 2011 with the Excels... Represented the United States at three Bowhunter Cups (2010-12)... In 2013, he won the Rochester Press-Radio Club's Eliot Cushing Award for promoting lacrosse on a national level.

#### **PERSONAL**

He works in the Knighthawks' front office in the community relations department... Majored in criminology and criminal justice at Maryland... Founder of Sharp Shooter Lacrosse (small group instruction & Sharp Shooter Academy)... Co-founder of Run N' Gun Lacrosse Camps with Kyle Harrison... Author of "The Sharp Shooter" (lacrosse shooting instruction), which is available at www. thesharpeshooterbook.com.



|        |             |        |    | Reg | jular Sea | ason |     |     |    |    |    | Playoffs | <b>S</b> |    |  |
|--------|-------------|--------|----|-----|-----------|------|-----|-----|----|----|----|----------|----------|----|--|
| Season | Team        | League | GP | G   | Α         | PTS  | PIM | LB  | GP | G  | Α  | PTS      | PIM      | LB |  |
| 2009   | Rochester   | NLL    | 15 | 8   | 12        | 20   | 9   | 50  | 1  | 0  | 0  | 0        | 0        | 1  |  |
| 2010   | Rochester   | NLL    | 14 | 1   | 10        | 11   | 4   | 39  |    |    |    |          |          |    |  |
| 2011   | Rochester   | NLL    | 5  | 1   | 10        | 11   | 0   | 12  |    |    |    |          |          |    |  |
| 2012   | Rochester   | NLL    | 6  | 3   | 13        | 16   | 0   | 9   | 3  | 4  | 9  | 13       | 0        | 3  |  |
| 2013   | Rochester   | NLL    | 15 | 9   | 25        | 34   | 7   | 22  | 3  | 3  | 9  | 12       | 2        | 6  |  |
| 2014   | Rochester   | NLL    | 16 | 15  | 26        | 41   | 15  | 29  | 6  | 4  | 14 | 18       | 0        | 8  |  |
| 2015   | Rochester   | NLL    | 17 | 20  | 33        | 53   | 4   | 35  | 3  | 1  | 5  | 6        | 2        | 4  |  |
|        | KNIGHTHAWKS | TOTALS | 88 | 57  | 129       | 186  | 39  | 196 | 16 | 12 | 37 | 49       | 4        | 22 |  |
|        | PRO TOTALS  |        | 88 | 57  | 129       | 186  | 39  | 196 | 16 | 12 | 37 | 49       | 4        | 22 |  |

### **BLUE CROSS ARENA**



The downtown Blue Cross Arena at the Rochester War Memorial enters its 22nd season as the home of the National Lacrosse League Rochester Knighthawks in 2016. Last season, the arena on lacrosse game days was rebranded as Connors & Ferris Field at The Blue Cross Arena.

Opened to the public on October 27, 1955, as The Rochester War Memorial, it has since hosted two American Hockey League All-Star Games (1957, 2000), 16 Calder Cup Finals and one NLL All-Star Game in its history.

In addition, the War Memorial hosted its first professional game for the National Basketball Association's Rochester Royals on November 5, 1955.

The first hockey game played in the War Memorial took place later that month as the Buffalo Bisons faced off against the Montreal Canadiens on November 21st. Montreal's Maurice "Rocket" Richard scored the first goal at the War Memorial 54 seconds into the first period.

The Rochester War Memorial became known as The Blue Cross Arena after its \$40 million renovation was completed during the 1998-99 season. During the 2002-03 season, the \$1.25 million Constellation Video Board was installed to add the crown jewel to the downtown entertainment center.

The BCA has hosted four NLL Championship Games. The first was in 2003 and the second was in 2012. The Rochester Knighthawks won their third NLL Championship, and first on their home turf, defeating the Edmonton Rush 9-6 on May 19, 2012. Most recently, the Knighthawks won two games on May 31, 2015 to become the first team in NLL history to win three straight Champion's Cups.

Besides hosting NLL games, the arena also hosts major college basketball games, college and pro hockey games, cheerleading competitions, and youth lacrosse and hockey games.

### **Knighthawks All-Time Attendance**

| Season  | Total Attendance | Average Attendance |
|---------|------------------|--------------------|
| 1995    | 29,535           | 7,383              |
| 1996    | 36,881           | 7,376              |
| 1997    | 32,852           | 6,570              |
| 1998    | 40,234           | 6,706              |
| 1999    | 54,400           | 9,067              |
| 2000    | 54,458           | 9,077              |
| 2000-01 | 64,032           | 9,147              |
| 2001-02 | 71,499           | 8,937              |
| 2002-03 | 71,874           | 8,984              |
| 2003-04 | 69,293           | 8,662              |
| 2005    | 70,930           | 8,866              |
| 2006    | 79,906           | 9,988              |
| 2007    | 79,612           | 9,951              |
| 2008    | 79,217           | 9,902              |
| 2009    | 60,492           | 7,562              |
| 2010    | 57,037           | 7,130              |
| 2011    | 47,588           | 5,949              |
| 2012    | 54,740           | 6,842              |
| 2013    | 58,829           | 7,354              |
| 2014    | 68,892           | 7,655              |
| 2015    | 63,465           | 7,052              |
| Total   | 1,245,766        | 8,142              |

- Total attendance for 21 seasons: 1,245,766 (153 games).
- · Average total attendance per season: 59,322.
- · Average attendance per game per season: 8,142.

Seating capacity at The Blue Cross Arena is 10,424 (as of 2016).

Last sellout: 3/27/10 vs. Buffalo

Blue Cross Arena single-game high: 11,200 - 3/31/07 vs. Philadelphia and 4/14/07 vs. Buffalo

War Memorial single-game high: 7,393 vs. Buffalo on 2/10/96 and 3/09/96 vs. Baltimore.

### **2015 REGULAR SEASON GAME-BY-GAME**

| GM# | DATE        | OPPONENT        | RESULT     | RECORD | GOALIE        | HOME ATT. | ROAD ATT. |
|-----|-------------|-----------------|------------|--------|---------------|-----------|-----------|
| 1   | January 3   | vs. Toronto     | L 12-13    | 0-1    | Vinc          | 6,421     |           |
| 2   | January 10  | @ New England   | L 7-17     | 0-2    | Vinc          |           | 4,004     |
| 3   | January 24  | vs. Toronto     | W 8-6      | 1-2    | Vinc          | 6,745     |           |
| 4   | January 31  | vs. Buffalo     | W 17-11    | 2-2    | Vinc/Goodleaf | 6,994     |           |
| 5   | February 6  | @ Minnesota     | L 6-7 OT   | 2-3    | Vinc          |           | 9,645     |
| 6   | February 14 | @ Buffalo       | W 15-10    | 3-3    | Vinc          |           | 17,737    |
| 7   | February 15 | New England     | W 15-10    | 4-3    | Vinc          |           | 3,558     |
| 8   | February 21 | vs. Buffalo     | W 13-12 OT | 5-3    | Vinc          | 6,669     |           |
| 9   | February 28 | vs. Calgary     | W 12-11    | 6-3    | Vinc          | 7,018     |           |
| 10  | March 14    | @ Calgary       | W 13-7     | 7-3    | Vinc          |           | 13,212    |
| 11  | March 28    | vs. Edmonton    | L 3-16     | 7-4    | Vinc/Goodleaf | 6,801     |           |
| 12  | April 3     | @ Toronto       | W 11-7     | 8-4    | Vinc          |           | 10,218    |
| 13  | April 4     | vs. Minnesota   | W 10-2     | 9-4    | Vinc          | 6,294     |           |
| 14  | April 11    | vs. Colorado    | W 14-5     | 10-4   | Vinc          | 7.988     |           |
| 15  | April 17    | @ Colorado      | L 10-11    | 10-5   | Vinc          |           | 15,621    |
| 16  | April 18    | @ Vancouver     | W 13-9     | 11-5   | Vinc          |           | 3,042     |
| 17  | April 25    | vs. New England | W 14-6     | 12-5   | Goodleaf      | 8,535     |           |
| 18  | May 2       | @ Minnesota     | L 12-13 OT | 12-6   | Vinc          |           | 9,086     |

### **2015 PLAYOFF GAME-BY-GAME**

| GM#     | DATE              | OPPONENT    | RESULT  | RECORD | GOALIE        | HOME ATT. | ROAD ATT. |
|---------|-------------------|-------------|---------|--------|---------------|-----------|-----------|
| East Di | vision Semifinals |             |         |        |               |           |           |
| 19      | May 8             | vs. Buffalo | W 14-11 | 13-6   | Vinc          | 6,527     |           |
| East Di | vision Finals     |             |         |        |               |           |           |
| 20      | May 16            | vs. Toronto | W 10-9  | 14-6   | Vinc          | 5,808     |           |
| 21      | May 23            | at Toronto  | L 8-11  | 14-7   | Vinc          |           | 10,210    |
| 22      | May 23            | at Toronto  | L 2-8   |        | Vinc/Goodleaf |           | 10,210    |

### **Regular Season**

2015 total home attendance = 63,465 2015 average home attendance = 7,052

### **Playoffs**

2015 total home attendance = 12,335 2015 average home attendance = 6,168

### **KNIGHTHAWKS 2015 REGULAR SEASON STATISTICS**

| #   | PLAYER          | POS | GP | G   | Α   | PTS | PIM | PPG | PPA | SHG | SHA | GWG | LB   | TO  | FT  | S    | SPCT | SOG | F0      |
|-----|-----------------|-----|----|-----|-----|-----|-----|-----|-----|-----|-----|-----|------|-----|-----|------|------|-----|---------|
| 88  | Jamieson, Cody  | F   | 18 | 36  | 56  | 92  | 40  | 11  | 11  | 0   | 3   | 4   | 67   | 49  | 7   | 218  | .165 | 149 | 0-0     |
| 6   | Dawson, Dan     | F   | 18 | 23  | 62  | 85  | 19  | 5   | 19  | 0   | 2   | 1   | 59   | 46  | 1   | 142  | .162 | 104 | 0-0     |
| 44  | Hall, Jordan    | Τ   | 18 | 25  | 39  | 64  | 2   | 5   | 12  | 1   | 1   | 1   | 72   | 47  | 10  | 129  | .194 | 80  | 0-0     |
| 1   | Walters, Joe    | F   | 17 | 20  | 33  | 53  | 4   | 0   | 0   | 1   | 0   | 3   | 35   | 25  | 2   | 139  | .144 | 98  | 0-0     |
| 15  | Resetarits, Joe | F   | 7  | 13  | 14  | 27  | 0   | 1   | 1   | 1   | 0   | 0   | 21   | 12  | 1   | 63   | .206 | 48  | 0-0     |
| 9   | Point, Craig    | F   | 15 | 22  | 24  | 46  | 2   | 6   | 8   | 0   | 1   | 1   | 35   | 31  | 2   | 139  | .158 | 96  | 3-17    |
| 23  | Vitarelli, Cory | F   | 12 | 25  | 14  | 39  | 11  | 5   | 3   | 1   | 0   | 1   | 43   | 21  | 1   | 105  | .238 | 73  | 0-0     |
| 28  | Keogh, Stephen  | F   | 11 | 13  | 9   | 22  | 7   | 3   | 1   | 0   | 0   | 1   | 32   | 17  | 0   | 98   | .133 | 63  | 0-0     |
| 25  | Self, Brad      | D   | 18 | 6   | 14  | 20  | 2   | 0   | 0   | 0   | 0   | 0   | 133  | 19  | 24  | 27   | .222 | 23  | 0-0     |
| 91  | Matthews, Joel  | Τ   | 6  | 4   | 9   | 13  | 6   | 0   | 0   | 0   | 0   | 0   | 17   | 2   | 1   | 31   | .129 | 22  | 0-0     |
| 10  | Wilson, Aaron   | F   | 4  | 3   | 7   | 10  | 8   | 0   | 0   | 0   | 0   | 0   | 9    | 5   | 0   | 38   | .079 | 32  | 0-0     |
| 37  | Campbell, Scott | D   | 18 | 3   | 4   | 7   | 20  | 0   | 0   | 0   | 0   | 0   | 69   | 12  | 14  | 12   | .250 | 8   | 1-2     |
| 16  | Evans, Dylan    | D   | 18 | 2   | 5   | 7   | 19  | 1   | 0   | 0   | 0   | 0   | 126  | 13  | 7   | 11   | .182 | 6   | 213-423 |
| 79  | Smith, Sid      | D   | 16 | 2   | 5   | 7   | 29  | 0   | 0   | 0   | 0   | 0   | 81   | 2   | 30  | 9    | .222 | 6   | 0-0     |
| 2   | Dawson, Paul    | D   | 17 | 3   | 3   | 6   | 73  | 0   | 0   | 0   | 0   | 0   | 59   | 9   | 13  | 8    | .375 | 7   | 0-0     |
| 32  | Sullivan, Jon   | D   | 18 | 2   | 4   | 6   | 10  | 0   | 0   | 0   | 0   | 0   | 66   | 2   | 10  | 4    | .500 | 3   | 0-0     |
| 29  | Llord, Ian      | D   | 17 | 1   | 5   | 6   | 38  | 0   | 1   | 0   | 0   | 0   | 59   | 6   | 15  | 4    | .250 | 3   | 0-0     |
| 5   | Self, Scott     | D   | 18 | 2   | 3   | 5   | 15  | 0   | 0   | 0   | 0   | 0   | 53   | 15  | 12  | 6    | .333 | 4   | 1-7     |
| 74  | Boucher, Colin  | D   | 1  | 0   | 0   | 0   | 4   | 0   | 0   | 0   | 0   | 0   | 1    | 0   | 3   | 0    | .000 | 0   | 0-0     |
| 48  | Vinc, Matt      | G   | 17 | 0   | 1   | 1   | 0   | 0   | 0   | 0   | 0   | 0   | 14   | 0   | 0   | 1    | .000 | 1   | 0-0     |
| 26  | Kirk, Mike      | D   | 17 | 0   | 0   | 0   | 19  | 0   | 0   | 0   | 0   | 0   | 56   | 5   | 8   | 5    | .000 | 5   | 0-0     |
| 55  | Goodleaf, Angus | G   | 3  | 0   | 0   | 0   | 0   | 0   | 0   | 0   | 0   | 0   | 2    | 0   | 0   | 0    | .000 | 0   | 0-0     |
| 19  | Reid, Zac       | D   | 2  | 0   | 0   | 0   | 0   | 0   | 0   | 0   | 0   | 0   | 5    | 1   | 1   | 1    | .000 | 1   | 0-0     |
| 4   | Batson, Jamie   | D   | 2  | 0   | 0   | 0   | 0   | 0   | 0   | 0   | 0   | 0   | 2    | 0   | 0   | 0    | .000 | 0   | 1-2     |
| 17  | Jonathan, Brier | Τ   | 0  | 0   | 0   | 0   | 0   | 0   | 0   | 0   | 0   | 0   | 0    | 0   | 0   | 0    | .000 | 0   | 0-0     |
| 77  | Attwood, Chris  | F   | 0  | 0   | 0   | 0   | 0   | 0   | 0   | 0   | 0   | 0   | 0    | 0   | 0   | 0    | .000 | 0   | 0-0     |
| 81  | Hill, Marty     | Τ   | 0  | 0   | 0   | 0   | 0   | 0   | 0   | 0   | 0   | 0   | 0    | 0   | 0   | 0    | .000 | 0   | 0-0     |
|     | TOTALS:         | -   | 18 | 205 | 311 | 516 | 346 | 37  | 57  | 4   | 8   | 12  | 1116 | 370 | 169 | 1190 | .172 | 832 | 219-451 |
| GOA | LTENDER         |     |    |     |     |     |     |     |     |     |     |     |      |     |     |      |      |     |         |

| #  | GOALTENDER      | GP | MIN     | W  | L | GA  | GAA  | SV  | SV%  |  |
|----|-----------------|----|---------|----|---|-----|------|-----|------|--|
| 55 | Goodleaf, Angus | 18 | 91:44   | 2  | 0 | 12  | 7.85 | 52  | .813 |  |
| 48 | Vinc, Matt      | 18 | 1003:58 | 10 | 6 | 161 | 9.62 | 655 | .803 |  |
|    | TOTALS:         | 18 | -       | 12 | 6 | 173 | 9 61 | 707 | 803  |  |

### **KNIGHTHAWKS 2015 PLAYOFF STATISTICS**

| #  | PLAYER          | POS | GP | G  | Α  | PTS | PIM | PPG | PPA | SHG | SHA | GWG | LB  | TO | FT | S   | SPCT | SOG | F0    |
|----|-----------------|-----|----|----|----|-----|-----|-----|-----|-----|-----|-----|-----|----|----|-----|------|-----|-------|
| 6  | Dawson, Dan     | F   | 4  | 2  | 11 | 13  | 0   | 1   | 1   | 0   | 0   | 2   | 8   | 3  | 0  | 18  | .111 | 13  | 0-0   |
| 44 | Hall, Jordan    | Τ   | 4  | 4  | 7  | 11  | 2   | 1   | 0   | 0   | 0   | 0   | 17  | 10 | 0  | 20  | .200 | 16  | 0-0   |
| 23 | Vitarelli, Cory | F   | 4  | 4  | 6  | 10  | 2   | 0   | 1   | 0   | 0   | 0   | 8   | 3  | 1  | 32  | .125 | 25  | 0-0   |
| 25 | Self, Brad      | D   | 4  | 4  | 6  | 10  | 0   | 0   | 0   | 0   | 0   | 0   | 33  | 4  | 6  | 11  | .364 | 10  | 0-0   |
| 88 | Jamieson, Cody  | F   | 2  | 2  | 7  | 9   | 0   | 0   | 1   | 0   | 0   | 0   | 9   | 4  | 0  | 21  | .095 | 15  | 0-0   |
| 28 | Keogh, Stephen  | F   | 4  | 7  | 1  | 8   | 2   | 1   | 0   | 0   | 0   | 0   | 11  | 0  | 0  | 32  | .219 | 21  | 0-0   |
| 15 | Resetarits, Joe | F   | 4  | 6  | 0  | 6   | 0   | 0   | 0   | 0   | 0   | 0   | 13  | 3  | 0  | 41  | .146 | 28  | 0-0   |
| 9  | Point, Craig    | F   | 3  | 4  | 2  | 6   | 4   | 0   | 0   | 0   | 0   | 0   | 4   | 4  | 0  | 24  | .167 | 20  | 0-0   |
| 1  | Walters, Joe    | F   | 3  | 1  | 5  | 6   | 2   | 0   | 0   | 0   | 0   | 0   | 4   | 1  | 0  | 14  | .071 | 10  | 0-0   |
| 16 | Evans, Dylan    | D   | 4  | 0  | 3  | 3   | 2   | 0   | 0   | 0   | 0   | 0   | 16  | 0  | 4  | 1   | .000 | 1   | 39-84 |
| 79 | Smith, Sid      | D   | 4  | 0  | 2  | 2   | 6   | 0   | 0   | 0   | 0   | 0   | 21  | 0  | 6  | 2   | .000 | 1   | 0-0   |
| 26 | Kirk, Mike      | D   | 4  | 0  | 1  | 1   | 2   | 0   | 0   | 0   | 0   | 0   | 13  | 0  | 2  | 0   | .000 | 0   | 0-0   |
| 37 | Campbell, Scott | D   | 4  | 0  | 1  | 1   | 2   | 0   | 0   | 0   | 0   | 0   | 15  | 1  | 1  | 2   | .000 | 2   | 0-0   |
| 2  | Dawson, Paul    | D   | 4  | 0  | 0  | 0   | 0   | 0   | 0   | 0   | 0   | 0   | 10  | 3  | 4  | 1   | .000 | 1   | 0-0   |
| 5  | Self, Scott     | D   | 4  | 0  | 0  | 0   | 4   | 0   | 0   | 0   | 0   | 0   | 14  | 3  | 6  | 4   | .000 | 4   | 0-1   |
| 29 | Llord, Ian      | D   | 4  | 0  | 0  | 0   | 4   | 0   | 0   | 0   | 0   | 0   | 9   | 1  | 5  | 2   | .000 | 2   | 0-0   |
| 32 | Sullivan, Jon   | D   | 4  | 0  | 0  | 0   | 0   | 0   | 0   | 0   | 0   | 0   | 11  | 1  | 0  | 1   | .000 | 1   | 0-0   |
| 48 | Vinc, Matt      | G   | 4  | 0  | 0  | 0   | 0   | 0   | 0   | 0   | 0   | 0   | 4   | 0  | 0  | 0   | .000 | 0   | 0-0   |
| 55 | Goodleaf, Angus | G   | 1  | 0  | 0  | 0   | 0   | 0   | 0   | 0   | 0   | 0   | 0   | 0  | 0  | 0   | .000 | 0   | 0-0   |
| 74 | Boucher, Colin  | D   | 0  | 0  | 0  | 0   | 0   | 0   | 0   | 0   | 0   | 0   | 0   | 0  | 0  | 0   | .000 | 0   | 0-0   |
| 19 | Reid, Zac       | D   | 0  | 0  | 0  | 0   | 0   | 0   | 0   | 0   | 0   | 0   | 0   | 0  | 0  | 0   | .000 | 0   | 0-0   |
|    | TOTALS:         | -   | 4  | 34 | 52 | 86  | 36  | 3   | 3   | 0   | 0   | 2   | 220 | 41 | 35 | 226 | .150 | 170 | 39-85 |
|    |                 |     |    |    |    |     |     |     |     |     |     |     |     |    |    |     |      |     |       |

### **GOALTENDER**

| #  | GOALTENDER      | GP | MIN    | W | L | GA | GAA   | SV  | SV%  |  |
|----|-----------------|----|--------|---|---|----|-------|-----|------|--|
| 48 | Vinc, Matt      | 4  | 184:13 | 2 | 2 | 36 | 11.73 | 112 | .757 |  |
| 55 | Goodleaf, Angus | 4  | 5:47   | 0 | 0 | 3  | 31.12 | 2   | .400 |  |
|    | TOTAL C.        | 1  | _      | 2 | 2 | 30 | 0.75  | 114 | 745  |  |

### **2015 GAME-BY-GAME SUMMARY (GAMES 1-10)**

|         | DATE          | 1/3    | 1/10       | 1/24       | 1/31       | 2/6     | 2/14   | 2/15       | 2/21       | 2/28       | 3/14   |
|---------|---------------|--------|------------|------------|------------|---------|--------|------------|------------|------------|--------|
| NO      | PLAYER        | TOR    | @NE        | TOR        | BUFF       | @MINN   | @BUFF  | @NE        | BUFF       | CAL        | @CAL   |
| 1       | J. WALTERS    | 1-1    | 1-0        | 0-2        | 5-2        | 1-2     | 3-1    | 1-3        | 0-6        | 2-1        | 2-5    |
| 2       | P. DAWSON     | 0-0    | 0-0        | 1-0        | 0-0        | 0-0     | 0-0    | 0-1        | 0-0        | 0-0        | 1-1    |
| 4       | J. BATSON     | DND    | DND        | DND        | DND        | DND     | 0-0    | 0-0        | DND        | DND        | DND    |
| 5       | S. SELF       | 0-0    | 0-0        | 0-1        | 0-0        | 0-0     | 0-0    | 0-0        | 0-0        | 0-0        | 0-0    |
| 6       | D. DAWSON     | 2-4    | 0-2        | 1-0        | 0-11       | 2-1     | 2-6    | 2-5        | 2-1        | 1-3        | 0-2    |
| 9       | C. POINT      | 2-1    | 1-1        | 0-0        | 2-3        | 1-3     | 4-1    | 3-3        | 2-3        | 1-2        | 2-2    |
| 10      | A. WILSON     | 1-2    | 0-1        | IR         | IR         | IR      | IR     | IR         | IR         | IR         | 2-3    |
| 15      | J. RESETARITS | BUFF   | BUFF       | BUFF       | BUFF       | BUFF    | BUFF   | BUFF       | BUFF       | BUFF       | BUFF   |
| 16      | D. EVANS      | 0-0    | 0-0        | 1-0        | 0-0        | 0-1     | 0-1    | 0-0        | 0-0        | 0-0        | 0-0    |
| 17      | B. JONATHAN   | PUP    | PUP        | PUP        | PUP        | PUP     | PUP    | PUP        | PUP        | PUP        | PRT    |
| 19      | Z. REID       | PRT    | PRT        | PRT        | PRT        | PRT     | PRT    | PRT        | PRT        | PRT        | PRT    |
| 23      | C. VITARELLI  | 3-1    | 3-2        | 2-0        | 2-2        | 0-0     | DND    | 3-2        | 3-1        | 2-1        | 0-0    |
| 25      | B. SELF       | 0-0    | 0-1        | 0-1        | 0-0        | 0-1     | 0-2    | 1-1        | 0-1        | 1-1        | 1-0    |
| 26      | M. KIRK       | 0-0    | 0-0        | 0-0        | 0-0        | 0-0     | 0-0    | 0-0        | 0-0        | 0-0        | 0-0    |
| 28      | S. KEOGH      | PUP    | PUP        | PUP        | PUP        | 0-0     | 3-0    | 1-2        | DND        | DND        | DND    |
| 29      | I. LLORD      | 0-0    | 0-0        | 0-0        | 0-0        | 0-0     | 0-0    | 0-1        | 0-0        | 0-0        | 1-0    |
| 32      |               | 0-0    | 0-0        | 0-0<br>0-1 | 0-0<br>0-1 | 0-0     | 0-0    | 0-1        | 0-0        | 0-0<br>0-1 | 0-0    |
|         | J. SULLIVAN   |        |            |            |            |         |        |            |            |            |        |
| 37      | S. CAMPBELL   | 0-0    | 0-0        | 0-0        | 0-0        | 0-0     | 0-1    | 0-0        | 1-0        | 0-1        | 0-0    |
| 40      | J. PYCHEL     | PRT    | PRT        | PRT        | PRT        | PRT     | PRT    | PRT        | PRT        | PRT        | PRT    |
| 44      | J. HALL       | 1-2    | 2-2        | 0-1        | 3-2        | 0-1     | 3-2    | 1-5        | 0-5        | 1-2        | 3-0    |
| 48      | M. VINC       | 0-0    | 0-0        | 0-1        | 0-0        | 0-0     | 0-0    | 0-0        | 0-0        | 0-0        | 0-0    |
| 55      | A. GOODLEAF   | 0-0    | 0-0        | 0-0        | 0-0        | 0-0     | 0-0    | 0-0        | 0-0        | 0-0        | 0-0    |
| 66      | Z. WILLIAMS   | PRT    | PRT        | PRT        | PRT        | PRT     | PRT    | PRT        | PRT        | PRT        | REL    |
| 77      | C. ATTWOOD    | DND    | DND        | DND        | DND        | REL     | REL    | REL        | REL        | REL        | REL    |
| 79      | S. SMITH      | 0-0    | 0-0        | 0-1        | 0-1        | 0-0     | DND    | DND        | 0-0        | 0-0        | 1-0    |
| 31      | M. HILL       |        |            |            | DND        | PRT     | PRT    | PRT        | PRT        | PRT        | PRT    |
| 88      | C. JAMIESON   | 2-6    | 0-3        | 2-2        | 4-4        | 2-2     | 0-9    | 3-2        | 4-1        | 3-4        | 0-2    |
| 91      | J. MATTHEWS   | PRT    | PRT        | 1-1        | 1-2        | DND     | 0-0    | DND        | 1-2        | 1-2        | PUP    |
| 18      | M. VINC       | L/13   | L/17       | W/6        | ND/10      | L/7     | W/10   | W/10       | W/12       | W/11       | W/7    |
|         | (saves)>      | 35     | 30         | 47         | 23         | 42      | 45     | 38         | 37         | 46         | 41     |
| 55      | A. GOODLEAF   |        |            |            | W/1        |         |        |            |            |            |        |
|         | (saves)>      |        |            |            | 11         |         |        |            |            |            |        |
| SCORE   |               | 12-13  | 7-17       | 8-6        | 17-11      | 6-7*    | 15-10  | 15-10      | 13-12*     | 12-11      | 13-7   |
| POWER   |               | 3-5    | 2-3        | 0-2        | 2-3        | 1-3     | 4-5    | 5-8        | 2-4        | 2-5        | 0-2    |
|         |               | 3-8    | 2-3<br>3-7 | 0-2<br>2-2 | 2-3<br>1-1 | 2-3     | 2-2    | 3-6<br>4-8 | 2-4<br>1-3 |            | 2-3    |
|         | TY KILL       |        |            |            |            |         |        |            |            | 2-4        |        |
| ROCH    |               | 21     | 52         | 26         | 10         | 30      | 10     | 39         | 12         | 12         | 10     |
| OPP. PI |               | 15     | 44         | 16         | 18         | 8       | 23     | 58         | 17         | 14         | 8      |
|         | SHOTS (on)    | 39     | 41         | 49         | 48         | 40      | 53     | 47         | 51         | 41         | 41     |
|         | HOTS (on)     | 48     | 47         | 53         | 45         | 49      | 55     | 48         | 49         | 57         | 48     |
| GW GC   |               | TOR-33 | NE-21      | ROC-88     | ROC-44     | MINN-98 | ROC-1  | ROC-1      | ROC-88     | ROC-88     | ROC-1  |
| GW AS   |               | TOR-37 | NE-27      | ROC-1      | ROC-32     | MINN-18 |        | ROC-6      | ROC-1      | ROC-25     | ROC-9  |
| GW AS   |               |        |            | ROC-5      |            |         |        | ROC-28     | ROC-44     |            | ROC-2  |
| EN GO   |               |        |            | ROC-88     |            |         |        | ROC-25     |            |            | ROC-25 |
| 1ST GO  | )AL           | ROC-23 | NE-91      | TOR-11     | ROC-44     | MINN-32 | ROC-44 | ROC-88     | ROC-37     | ROC-1      | ROC-29 |
|         |               |        |            |            |            |         |        |            |            |            |        |

### **KEY**

\* = Overtime Game

^ = Double Overtime Game

# = Empty Net Goal ND = No Decision

R = Replaced Starting Goalie

RET = Retired BUFF = Buffalo SUSP = Suspended

DNP = Did Not Play DND = Did Not Dress

INJ = Did Not Play - Injured

SICK = Did Not Play - Sick

HOLD = Holdout List

REL = Released

NA = Not Available

FA = Free agent

PRS = Practice Squad

PUP = Physically unable to perform

VAN = Vancouver

### **2015 GAME-BY-GAME SUMMARY (GAMES 11-18)**

|        | DATE          | 3/28     | 4/3    | 4/4        | 4/11    | 4/17   | 4/18    | 4/25      | 5/2        |
|--------|---------------|----------|--------|------------|---------|--------|---------|-----------|------------|
| NO     | PLAYER        | EDM      | @TOR   | MINN       | COL     | @COL   | @VAN    | NE        | @MINN      |
| 1      | J. WALTERS    | 0-0      | 1-4    | 0-3        | 1-0     | 1-0    | DND     | 1-1       | 0-2        |
| 2      | P. DAWSON     | 0-0      | 0-0    | 0-0        | 0-1     | 0-0    | 1-0     | 0-0       | SUSP       |
| 4      | J. BATSON     | DND      | TRD    | TRD        | TRD     | TRD    | TRD     | TRD       | TRD        |
| 5      | S. SELF       | 0-0      | 0-0    | 1-0        | 0-0     | 1-0    | 0-0     | 0-2       | 0-0        |
| 6      | D. DAWSON     | 2-1      | 3-2    | 1-2        | 1-5     | 1-7    | 1-2     | 1-3       | 1-5        |
| 9      | C. POINT      | 0-0      | 0-2    | DND        | 2-2     | DND    | 1-1     | 1-0       | DND        |
| 10     | A. WILSON     | 0-1      | REL    | REL        | REL     | REL    | REL     | REL       | REL        |
| 15     | J. RESETARITS | BUFF     | 2-0    | 3-0        | 1-2     | 2-2    | 0-3     | 3-3       | 2-4        |
| 16     | D. EVANS      | 0-0      | 0-1    | 0-0        | 0-0     | 0-0    | 0-0     | 1-1       | 0-1        |
| 17     | B. JONATHAN   | PRT      | PRT    | PRT        | PRT     | PRT    | PRT     | PRT       | PRT        |
| 19     | Z. REID       | PRT      | DND    | 0-0        | DND     | PRT    | PRT     | PRT       | 0-0        |
|        |               |          |        |            |         |        |         |           |            |
| 23     | C. VITARELLI  | IR       | IR     | IR         | IR      | 1-0    | 4-3     | DND       | 2-2        |
| 25     | B. SELF       | 0-0      | 1-2    | 1-0        | 0-0     | 0-2    | 0-0     | 1-2       | 0-0        |
| 26     | M. KIRK       | 0-0      | 0-0    | DND        | 0-0     | 0-1    | 0-0     | 0-0       | 0-0        |
| 28     | S. KEOGH      | 0-0      | 1-2    | 1-1        | 4-0     | 0-1    | 1-0     | 2-0       | 0-2        |
| 29     | I. LLORD      | 0-0      | 0-0    | 0-0        | 0-1     | 0-0    | 0-1     | 0-2       | DND        |
| 32     | J. SULLIVAN   | 0-0      | 0-1    | 0-0        | 1-0     | 0-0    | 1-0     | 0-0       | 0-0        |
| 37     | S. CAMPBELL   | 0-0      | 0-0    | 0-0        | 1-1     | 0-0    | 1-0     | 0-0       | 0-1        |
| 40     | J. PYCHEL     | PRT      | PRT    | PRT        | PRT     | PRT    | PRT     | PRT       | PRT        |
| 44     | J. HALL       | 0-3      | 1-3    | 2-3        | 1-2     | 1-2    | 2-1     | 1-1       | 3-2        |
| 48     | M. VINC       | 0-0      | 0-0    | 0-1        | 0-0     | 0-0    | 0-0     | 0-0       | 0-0        |
| 55     | A. GOODLEAF   | 0-0      | 0-0    | 0-0        | 0-0     | 0-0    | 0-0     | 0-0       | 0-0        |
| 66     | Z. WILLIAMS   | REL      | REL    | REL        | REL     | REL    | REL     | REL       | REL        |
| 74     | C. BOUCHER    | VAN      | VAN    | IR         | IR      | IR     | IR      | IR        | IR         |
| 77     | C. ATTWOOD    | REL      | REL    | REL        | REL     | REL    | REL     | REL       | REL        |
| 79     | S. SMITH      | 0-0      | 0-0    | 0-0        | 1-0     | 0-0    | 0-0     | 0-1       | 0-2        |
| 81     | M. HILL       | PRT      | REL    | REL        | REL     | REL    | REL     | REL       | REL        |
| 88     | C. JAMIESON   | 1-1      | 2-1    | 1-3        | 1-1     | 3-2    | 1-5     | 3-7       | 4-1        |
|        |               |          |        |            |         |        |         |           |            |
| 91     | J. MATTHEWS   | DND      | PRT    | 0-2        | DND     | PRT    | PRT     | PRT       | PRT        |
| 48     | M. VINC       | L/11     | W/7    | W/2        | W/5     | L/11   | W/9     |           | L/13       |
|        | (saves)>      | 39       | 49     | 39         | 29      | 38     | 42      |           | 35         |
| 55     | A. GOODLEAF   | ND/5     |        |            |         |        |         | W/6       |            |
|        | (saves)>      | 9        |        |            |         |        |         | 32        |            |
| 0000   | ,             |          |        | 10.0       | 1 / -   | 10 11  |         |           |            |
| SCOR   |               | 3-16     | 11-7   | 10-2       | 14-5    | 10-11  | 13-9    | 14-6      | 12-13*     |
|        | ER-PLAY       | 0-2      | 2-3    | 2-3        | 3-6     | 4-7    | 3-5     | 1-4       | 0-3        |
|        | LTY KILL      | 2-4      | 4-6    | 5-5        | 2-3     | 2-6    | 1-3     | 1-1       | 2-4        |
| ROCH   |               | 13       | 16     | 14         | 8       | 24     | 11      | 28        | 10         |
| OPP. F | PIM           | 8        | 10     | 10         | 14      | 23     | 15      | 37        | 8          |
| ROCH   | SHOTS (on)    | 34       | 40     | 42         | 45      | 51     | 49      | 54        | 67         |
| OPP. S | SHOTS (on)    | 64       | 56     | 41         | 34      | 49     | 51      | 38        | 48         |
| GW G   | ` '           | EDM-90   | ROC-88 | ROC-28     | ROC-6   | COL-51 | ROC-23  | ROC-9     | MINN-45    |
|        | SSIST         | EDM-17   | ROC-6  | ROC-88     | ROC-2   | COL-88 | ROC-44  | ROC-15    |            |
|        | SSIST         | EDM-10   |        | ROC-91     | ROC-15  |        |         | ROC-6     |            |
|        | DAL (S)       |          |        |            |         |        |         |           |            |
| 1ST G  |               | EDM-42   | TOR-33 | ROC-88     | ROC-79  | COL-35 | VAN-55  |           | MINN-37    |
|        | JOIAL         | LUIVI 4Z | 101100 | 1100 00    | 1100 13 | OOL 33 | ALIA OO | 1100 00   | IVIIIVIN J |
| KEY    |               |          |        |            |         |        |         |           |            |
| * - O  | vartima Gama  |          | 12112  | D - Suchar | hahr    |        | REI -   | - Ralasca | Ч          |

\* = Overtime Game ^ = Double Overtime Game

# = Empty Net Goal ND = No Decision

R = Replaced Starting Goalie

RET = Retired BUFF = Buffalo SUSP = Suspended DNP = Did Not Play

DND = Did Not Dress INJ = Did Not Play - Injured

SICK = Did Not Play - Sick HOLD = Holdout List

REL = Released NA = Not Available

FA = Free agent

PRS = Practice Squad

PUP = Physically unable to perform

VAN = Vancouver

### **2015 GAME-BY-GAME SUMMARY (PLAYOFFS)**

| NO     | DATE<br>Player | 5/8<br>BUFF | 5/16<br>TOR | 5/23<br>@TOR | 5/23<br>@TOR |   |
|--------|----------------|-------------|-------------|--------------|--------------|---|
| 1      | J. WALTERS     | 0-3         | DND         | 0-3          | 1-1          | _ |
| 2      | P. DAWSON      | 0-0         | 0-0         | 0-0          | 0-0          |   |
| 4      | J. BATSON      | TRD         | TRD         | TRD          | TRD          |   |
| 5      | S. SELF        | 0-0         | 0-0         | 0-0          | 0-0          |   |
| 6      | D. DAWSON      | 1-5         | 1-1         | 0-4          | 0-1          |   |
| 9      | C. POINT       | DND         | 3-1         | 1-0          | 0-1          |   |
| 10     | A. WILSON      | REL         | REL         | REL          | REL          |   |
| 15     | J. RESETARITS  | 4-0         | 1-0         | 0-0          | 1-0          |   |
| 16     | D. EVANS       | 0-1         | 0-0         | 0-2          | 0-0          |   |
| 17     | B. JONATHAN    | PRT         | PRT         | PRT          | PRT          |   |
| 19     | Z. REID        | PRT         | PRT         | PRT          | PRT          |   |
| 23     | C. VITARELLI   | 3-1         | 1-3         | 0-2          | 0-0          |   |
| 25     | B. SELF        | 0-2         | 3-3         | 1-1          | 0-0          |   |
| 26     | M. KIRK        | 0-1         | 0-0         | 0-0          | 0-0          |   |
| 28     | S. KEOGH       | 1-1         | 0-0         | 6-0          | 0-0          |   |
| 29     | I. LLORD       | 0-0         | 0-0         | 0-0          | 0-0          |   |
| 32     | J. SULLIVAN    | 0-0         | 0-0         | 0-0          | 0-0          |   |
| 37     | S. CAMPBELL    | 0-0         | 0-1         | 0-0          | 0-0          |   |
| 40     | J. PYCHEL      | PRT         | PRT         | PRT          | PRT          |   |
| 44     | J. HALL        | 3-1         | 1-4         | 0-2          | 0-0          |   |
| 48     | M. VINC        | 0-0         | 0-0         | 0-0          | 0-0          |   |
| 55     | A. GOODLEAF    | 0-0         | 0-0         | 0-0          | 0-0          |   |
| 66     | Z. WILLIAMS    | REL         | REL         | REL          | REL          |   |
| 74     | C. BOUCHER     | IR          | IR          | DND          | DND          |   |
| 77     | C. ATTWOOD     | REL         | REL         | REL          | REL          |   |
| 79     | S. SMITH       | 0-0         | 0-1         | 0-1          | 0-0          |   |
| 81     | M. HILL        | REL         | REL         | REL          | REL          |   |
| 88     | C. JAMIESON    | 2-7         | 0-0         | DND          | DND          |   |
| 91     | J. MATTHEWS    | PRT         | PRT         | PRT          | PRT          |   |
| 48     | M. VINC        | W/11        | W/9         | L/11         | L/5          |   |
|        | (saves)>       | 44          | 35          | 32           | 1            |   |
| 55     | A. GOODLEAF    |             |             |              | R/3          |   |
|        | (saves)>       |             |             |              | 2            |   |
| SCOR   |                | 14-11       | 10-9        | 8-11         | 2-8          |   |
|        | R-PLAY         | 2-5         | 0-2         | 1-5          | 0-0          |   |
|        | LTY KILL       | 2-5         | 0-1         | 3-5          | 0-1          |   |
| ROCH   |                | 16          | 4           | 14           | 2            |   |
| OPP. F |                | 27          | 6           | 12           | 0            |   |
|        | SHOTS (on)     | 55          | 57          | 51           | 7            |   |
|        | SHOTS (on)     | 55          | 44          | 43           | 11           |   |
| GW G   |                | ROC-6       | ROC-6       | TOR-17       | TOR-7        |   |
| GW A   |                | ROC-88      | ROC-9       | TOR-19       | TOR-12       |   |
| GW A   |                |             | ROC-23      | TOR-10       |              |   |
|        | OAL (S)        |             |             |              |              |   |
| 1ST G  | OAL            | BUFF-19     | TOR-10      | TOR-11       | TOR-19       |   |
|        |                |             |             |              |              |   |

#### **KEY**

\* = Overtime Game ^ = Double Overtime Game # = Empty Net Goal ND = No Decision

R = Replaced Starting Goalie RET = Retired

BUFF = Buffalo

SUSP = Suspended DNP = Did Not Play DND = Did Not Dress INJ = Did Not Play - Injured SICK = Did Not Play - Sick HOLD = Holdout List

REL = Released NA = Not Available FA = Free agent PRS = Practice Squad

PUP = Physically unable to perform

VAN = Vancouver

### **2015 REGULAR SEASON HIGHS AND LOWS**

| EUIS NEUULAN SEASU                        |             | GHJ               | AIID              | LOVIS  |
|---|-------------|-------------------|-------------------|--|
| SCORING                                   |             |                   |                   |  |
| MOST GOALS SCORED - GAME                  | 17          |                   | vs. Buffalo       | , 1/31/15  |
| MOST GOALS SCORED - HALF                  | 10          |                   | vs. Buffalo       | , 1/31/15 (First Half); vs. Colorado, 4/11/15 (First Half)   |
| MOST GOALS SCORED - QUARTER               | 7           |                   |                   | , 1/31/15 (Fourth Quarter)   |
| MOST GOALS ALLOWED - GAME                 | 17          |                   |                   | gland, 1/10/15   |
| MOST GOALS ALLOWED - HALF                 | 11          |                   |                   | gland, 1/10/15 (Second Half)   |
| FEWEST GOALS SCORED - GAME                | 3           |                   |                   | ton, 3/28/15 (Ties Team Record)  |
| FEWEST GOALS SCORED - HALF                | 1           |                   |                   | ota, 2/6/15 (First Half); vs. Edmonton, 3/28/15 (First Half)   |
|   |             |                   |                   |  |
| FEWEST GOALS SCORED - QUARTER             | 0           |                   |                   | s, last time at Colorado, 4/17/15 (Third Quarter) (Ties Team Record)                                 |
| FEWEST GOALS ALLOWED – GAME               | 2           |                   |                   | ota, 4/4/15 (NLL Record)   |
| LARGEST MARGIN OF VICTORY                 | 8           |                   |                   | ota, 4/4/15  |
| LARGEST MARGIN OF DEFEAT                  | 13          |                   | vs. Edmon         | ton, 3/28/15   |
| SHOOTING (ON GOAL)                        |             |                   |                   |  |
| MOST SHOTS TAKEN - GAME                   | 68          |                   | at Minneso        | ota, 5/2/15  |
| MOST SHOTS TAKEN - QUARTER                | 21          |                   | at Minneso        | ota, 5/2/15 (Fourth Quarter)   |
| MOST SHOTS TAKEN - HALF                   | 32          |                   |                   | , 1/31/15 (First Half); vs. New England, 4/25/15 (First Half); at Minnesota, 5/2/15 (Second Half)    |
| FEWEST SHOTS TAKEN - GAME                 | 34          |                   |                   | ton, 3/28/15   |
| FEWEST SHOTS TAKEN - QUARTER              | 6           |                   |                   | ton, 3/28/15 (Fourth Quarter)  |
| FEWEST SHOTS TAKEN - HALF                 | 15          |                   |                   | ton, 3/28/15 (Second Half)   |
|   |             |                   |                   |  |
| MOST SHOTS ALLOWED - GAME                 | 64          |                   |                   | ton, 3/28/15   |
| MOST SHOTS ALLOWED - QUARTER              | 20          |                   |                   | ton, 3/28/15 (Third Quarter)   |
| MOST SHOTS ALLOWED - HALF                 | 34          |                   |                   | , 2/14/15 (First Half)   |
| FEWEST SHOTS ALLOWED - GAME               | 34          |                   | vs. Colorad       |  |
| FEWEST SHOTS ALLOWED - QUARTER            | 7           |                   |                   | do, 4/11/15 (First Quarter); vs. New England, 4/25/15 (Third Quarter)                                |
| FEWEST SHOTS ALLOWED - HALF               | 18          |                   | at New En         | gland, 1/10/15 (Second Half); vs. Minnesota, 4/4/15 (First Half); vs. Colorado, 4/11/15 (First Half) |
| PENALTY MINUTES                           |             |                   |                   |  |
| MOST PENALTY MINUTES - GAME               | 49          |                   | vs. Toronto       | 1/3/15   |
| MOST PENALTY MINUTES - QUARTER            | 27          |                   |                   | gland, 2/15/15 (First Quarter)   |
| MOST PENALTY MINUTES - HALF               | 33          |                   |                   | gland, 2/15/15 (First Half)  |
| FEWEST PENALTY MINUTES - GAME             | 10          |                   |                   | , 1/31/15; at Calgary, 3/14/15   |
| MOST PENALTY MINUTES - OPPONENTS - GAME   | 54          |                   | vs. Toronto       |  |
| FEWEST PENALTY MINUTES - OPPONENTS - GAMI |             |                   | vs. Toronto       |  |
|   | _ 0         |                   | vo. 101011tt      | 1, 1, 2, 1, 10   |
| TEAM STREAKS                              |             |                   |                   |  |
| LONGEST WINNING STREAK                    | 5           |                   | 2/14/15-3,        |  |
| LONGEST HOME WINNING STREAK               | 4           |                   | 1/24/15-2         | /28/15   |
| LONGEST ROAD WINNING STREAK               | 4           |                   | 2/14/15-4         |  |
| LONGEST LOSING STREAK                     | 2           |                   | 1/3/15-1/1        |  |
| LONGEST HOME LOSING STREAK                | 1           |                   | 1/3/15; 3/        | 28/15  |
| LONGEST ROAD LOSING STREAK                | 2           |                   | 1/10/15-2         | 6/15   |
| INDIVIDUAL RECORDS                        |             |                   |                   |  |
| MOST GOALS - GAME                         | 5           |                   | Joe Walter        | s vs. Buffalo, 1/31/15   |
| MOST ASSISTS - GAME                       | 11          |                   |                   | on vs. Buffalo, 1/31/15  |
| MOST POINTS - GAME                        | 11          |                   |                   | on vs. Buffalo, 1/31/15  |
| PENALTY MINUTES - GAME                    | 27          |                   |                   | at New England, 1/10/15  |
| MOST SHOTS ON GOAL - GAME                 | 13          |                   |                   | eson vs. Buffalo, 2/21/15  |
| MOST SAVES IN A GAME                      | 49          |                   |                   | vs. Toronto, 4/3/15  |
|   | 13          |                   | matt vino         | 70. Totolico, 170/10   |
| INDIVIDUAL STREAKS                        | _           |                   |                   | (* ** ** * * * * * * * * * * * * * * *   |
| CONSECUTIVE GAME GOAL-SCORING STREAK      | 7           |                   |                   | t (1-31-15-3/14/15)  |
| CONSECUTIVE GAME ASSIST STREAK            | 18          |                   |                   | Il and Cody Jamieson   |
| CONSECUTIVE GAME POINT STREAK             | 18          |                   | Jordan Ha         | II and Cody Jamieson   |
| KNIGHTHAWKS WHEN:                         | TIMES       | HOME              | ROAD              | OVERALL  |
| SCORING FIRST GOAL OF GAME                | 10          | 6-1               | 3-0               | 9-1  |
| ALLOWING FIRST GOAL OF GAME               | 8           | 1-1               | 2-4               | 3-5  |
| OUTSHOOTING THE OPPONENT                  | 7           | 5-0               | 0-2               | 5-2  |
| WHEN SHOTS ARE TIED                       | 0           | 0-0               | 0-0               | 0-0  |
| WHEN OUTSHOT                              | 11          | 2-2               | 5-2               | 7-4  |
| LEADING ENTERING SECOND HALF              | 10          | 6-1               | 2-1               | 8-2  |
| LLADING LIVI LIVING SECOND HALI           |             | J .               |                   |  |
|   | 3           | 1-0               | 2-0               | 3-0  |
| TIED ENTERING SECOND HALF                 | 3<br>5      | 1-0<br>0-1        | 2-0<br>1-3        | 3-0<br>1-4   |
|   | 3<br>5<br>6 | 1-0<br>0-1<br>2-1 | 2-0<br>1-3<br>0-3 | 3-0<br>1-4<br>2-4  |

### **2015 NATIONAL LACROSSE LEAGUE SEASON REVIEW**

| 2015 NLL ST                            | ANDING    | S                 |        |                            |         |          |        |
|--|-----------|-------------------|--------|----------------------------|---------|----------|--------|
| East                                   |           |                   |        |                            |         |          |        |
| Team                                   | W         | L                 | PCT    | GB                         | GF      | GA       | Divisi |
| Toronto                                | 14        | 4                 | .778   |                            | 230     | 185      | 8-3    |
| Rochester                              | 12        | 6                 | .667   | 2.0                        | 205     | 173      | 8-4    |
| Buffalo                                | 11        | 7                 | .611   | 3.0                        | 236     | 208      | 6-7    |
| Minnesota                              | 6         | 12                | .333   | 8.0                        | 185     | 226      | 5-7    |
| New England                            | 4         | 14                | .222   | 10.0                       | 186     | 249      | 4-10   |
| West                                   |           |                   |        |                            |         |          |        |
| Team                                   | W         | L                 | PCT    | GB                         | GF      | GA       | Divisi |
| Edmonton                               | 13        | 5                 | .722   |                            | 241     | 177      | 9-2    |
| Colorado                               | 9         | 9                 | .500   | 4.0                        | 212     | 218      | 5-6    |
| Calgary                                | 7         | 11                | .389   | 6.0                        | 212     | 217      | 5-6    |
| Vancouver                              | 5         | 13                | .278   | 8.0                        | 211     | 265      | 3-8    |
| PLAYOFFS                               |           |                   |        |                            |         |          |        |
| <b>Divisional Round</b>                |           |                   |        |                            |         |          |        |
| Opponents                              |           | Score             |        | Arena                      |         | Attendan | ce     |
| Rochester def. But                     |           | 14-11             |        | ue Cross A                 |         | 6,527    |        |
| Calgary def. Colora                    | ado       | 11-6              |        | Pepsi Cent                 | er      | 16,027   |        |
| Divisional Finals                      |           |                   |        |                            |         |          |        |
| Opponents                              |           | Score             | D.I    | Arena                      |         | Attendan | ce     |
| Rochester def. Tor                     |           | 10-9              |        | ue Cross A                 |         | 5,808    |        |
| Toronto def. Roch<br>Toronto def. Roch |           | 11-8<br>8-2       |        | · Canada Ce<br>· Canada Ce |         | 10,210   |        |
| Toronto dei. Roch                      | ester*    | 8-2               | All    | Canada Ce                  | entre   | 10,210   |        |
| Edmonton def. Cal                      | lgary     | 10-8              |        | Rexall Place               |         | 7,690    |        |
| Calgary def. Edmo                      | nton      | 12-9              |        | abank Sado                 |         | 12,785   |        |
| Edmonton def. Cal                      | lgary*    | 4-1               | Scotia | abank Sado                 | lledome | 12,785   |        |
| 2015 CHAMPION                          | S CUP FIN |                   |        |                            |         | 1        |        |
|  |           | <b>Score</b> 15-9 | Α:     | <b>Arena</b><br>Canada Ce  |         | Attendan | ce     |
| Opponents                              |           |                   |        | Canada Ce                  | entre   | 9,257    |        |
| Edmonton def. Toı                      |           |                   | ΛII    | Davall Dis                 |         |          |        |
|  |           | 11-10             | All    | Rexall Place               | ce      | 12,275   |        |

#### **ALL-NATIONAL LACROSSE LEAGUE TEAMS**

| First Team<br>Player<br>Shawn Evans<br>Ryan Benesch<br>Mark Matthews<br>Joey Cupido<br>Kyle Rubisch<br>Matt Vinc       | Team Calgary Roughnecks Buffalo Bandits Saskatchewan Rush Colorado Mammoth Saskatchewan Rush Rochester Knighthawks | Position Forward Forward Forward Transition Defense Goaltender |
|--|--|--|
| Second Team<br>Player<br>Josh Sanderson<br>Cody Jamieson<br>Adam Jones<br>Brodie Merrill<br>Steve Priolo<br>Aaron Bold | Team Toronto Rock Rochester Knighthawks Colorado Mammoth Toronto Rock Buffalo Bandits Saskatchewan Rush            | Position Forward Forward Forward Transition Defense Goaltender |

| Player         | Position          | Team      |
|----------------|-------------------|-----------|
| Ben McIntosh   | Saskatchewan Rush | Forward   |
| Miles Thompson | Georgia Swarm     | Forward   |
| Jeremy Noble   | Colorado Mammoth  | Forward   |
| Eli McLaughlin | Colorado Mammoth  | Forward   |
| Robert Hope    | Colorado Mammoth  | Defense   |
| Alex Buque     | Colorado Mammoth  | Goaltende |
|                |                   |           |

#### **NLL AWARD WINNERS**

| Most Valuable Player                       | Shawn Evans, Calgary Roughnecks         |
|--|---|
| Rookie of the Year                         | Ben McIntosh, Saskatchewan Rush         |
| Goaltender of the Year                     | Matt Vinc, Rochester Knighthawks        |
| Defensive Player of the Year               | Kyle Rubisch, Saskatchewan Rush         |
| Transition Player of the Year              | Joey Cupido, Colorado Mammoth           |
| General Manager of the Year                | Terry Sanderson, Toronto Rock           |
| "Les Bartley Trophy" for Head Coach of the | YearJohn Lovell, Toronto Rock           |
|  | Kyle Buchanan, New England Black Wolves |
| Teammate of the Year Award                 | Joel McCready, Vancouver Stealth        |
| Pinty's Wingman of the Year Award          | Josh Sanderson, Toronto Rock            |
| "The Tom Borrelli Award" Media Person of t | the YearSteve Ewen, The Province        |
| Executive of the Year                      | Bruce Urban, Saskatchewan Rush          |
|  |   |

#### **2015 NLL STATISTICAL LEADERS**

| 20                           | J15 NLL ST  | ATISTIC  | jal                                    | LE                                | ADERS  |  |   |
|------------------------------|---|--|--|-----------------------------------|--|--|---|
| #<br>1<br>2<br>3<br>4<br>5   | Points<br>Shawn Evans<br>Mark Matthews<br>Ryan Benesch<br>Dhane Smith<br>Rhys Duch  | Team<br>Calgary<br>Edmonton<br>Buffalo<br>Buffalo<br>Vancouver             | PTS<br>130<br>115<br>113<br>107<br>103 | #<br>1<br>2<br>3<br>4<br>5        | Faceoff Wins Jay Thorimbert Geoff Snider Jeremy Thompson Mitch McMichael Ryan Hotaling   | <b>Team</b> Buffalo Calgary Edmonton Vancouver New Englan          | FOW<br>338<br>256<br>246<br>241<br>ad 217                 |
| #<br>1<br>2<br>3<br>4<br>5   | Goals<br>Ryan Benesch<br>Mark Matthews<br>Adam Jones<br>Brett Hickey<br>Curtis Dickson  | Team Buffalo Edmonton Colorado Toronto Calgary                             | <b>G</b> 55 53 51 50 48                | #<br>1<br>2<br>3<br>4             | Forced Turnovers Joey Cupido Kyle Rubisch Ryan Dilks Brodie Merrill Chris Corbeil        | <b>Team</b> Colorado Edmonton Edmonton Toronto Edmonton            | FT<br>40<br>36<br>33<br>32<br>32                          |
| #<br>1<br>2<br>3<br><b>4</b> | Assists Shawn Evans Josh Sanderson Dhane Smith Dan Dawson Rhys Duch Mark Matthews   | Team Calgary Toronto Buffalo Rochester Vancouver Edmonton                  | <b>A</b> 83 83 68 <b>62</b> 62 62      | #<br>1<br>2<br>3<br>4<br>5        | Loose Balls Jay Thorimbert Joel White Jeremy Thompson Jordan MacIntosh Brodie Merrill    |  | 246<br>182<br>181<br>171<br>151                           |
| <b>#</b><br>1                | Power-Play Goals Tyler Digby Dane Dobbie Curtis Dickson Adam Jones Robert Church  | <b>Team</b> Vancouver Calgary Calgary Colorado Edmonton                    | PPG<br>15<br>15<br>14<br>14<br>14      | #<br>1<br>2<br>3<br>4<br>5        | Altending Leaders Player Aaron Bold Matt Vinc Nick Rose Brandon Miller Frankie Scigliano | Team<br>Edmonton<br>Rochester<br>Toronto<br>Toronto<br>Calgary     | 9.44<br>9.62<br>9.70<br>10.36<br>11.12                    |
| #<br>1<br><b>2</b><br>4<br>5 | Penalty Minutes Billy Hostrawser Paul Dawson Patrick Merrill Bill O'Brien Mike Manley   | Team Toronto Rochester Toronto New England New England                     |  | #<br>1<br><b>2</b><br>4<br>5      | Wins Aaron Bold Matt Vinc Anthony Cosmo Brandon Miller Dillon Ward                       | Team Edmonton Rochester Buffalo Toronto Colorado                   | Wins 12 10 10 8 7   |
| #<br>1<br>2<br>3<br>4        | Shots on Goal<br>Curtis Dickson<br>Mark Matthews<br>Dhane Smith<br>Ryan Benesch<br>Rhys Duch  | ,  | <b>SOG</b> 218 215 188 185 185         | #<br>1<br><b>2</b><br>3<br>4<br>5 | Saves Anthony Cosmo Matt Vinc Evan Kirk Aaron Bold Dillon Ward                           | Team<br>Buffalo<br>Rochester<br>New Englar<br>Edmonton<br>Colorado | <b>Saves</b><br>681<br><b>655</b><br>1d 571<br>565<br>547 |
| #<br>1<br>2<br>4             | Shorthanded Goals<br>Shawn Evans<br>Ryan Benesch<br>Joey Cupido<br>Dhane Smith<br>Curtis Dickson<br>Stephan Leblanc<br>Brett Hickey<br>Jordan MacIntosh<br>Brodie Merrill | Calgary<br>Buffalo<br>Colorado<br>Buffalo<br>Calgary<br>Toronto<br>Toronto | 5 4 4 3 3 3 3 3 3 3 3                  | #<br>1<br>3<br>4<br>5             | SAVE % Matt Vinc Nick Rose Brandon Miller Anthony Cosmo Aaron Bold                       | <b>TEAM Rochester</b> Toronto Toronto Buffalo Edmonton             | <b>SV% .803</b> .803 .792 .781 .779                       |

### **NLL REGULAR SEASON CAREER RECORDS**

| <b>GAMES PLAYED</b> |     | ASSISTS        |      | LOOSE BALLS    |      | FORCED TURNOVE  | RS  | GOALTENDER SAVI | S      |
|---------------------|-----|----------------|------|----------------|------|-----------------|-----|-----------------|--------|
| Name                | No. | Name           | No.  | Name           | No.  | Name            | No. | Name            | No.    |
| John Tavares        | 306 | John Tavares   | 934  | Jim Veltman    | 2417 | Kyle Rubisch    | 204 | Bob Watson      | 6471   |
| Josh Sanderson      | 257 | Josh Sanderson | 877  | John Tavares   | 2191 | Brodie Merrill  | 112 | Pat O'Toole     | 6464   |
| Shawn Williams      | 257 | Colin Doyle    | 822  | Geoff Snider   | 1857 | Chris Corbeil   | 108 | Dallas Eliuk    | 6356   |
| Colin Doyle         | 256 | John Grant     | 730  | Brodie Merrill | 1834 | Mike Carnegie   | 99  | Anthony Cosmo   | 6284   |
| Mike Accursi        | 237 | Dan Dawson     | 711  | Pat McCready   | 1593 | Brett Mydske    | 96  | Steve Dietrich  | 5514   |
| Chris Driscoll      | 234 | Shawn Williams | 708  | Steve Toll     | 1562 | Jeff Gilbert    | 92  | Matt Vinc       | 5283   |
| Scott Self          | 225 | Gavin Prout    | 621  | Mark Steenhuis | 1476 | Ilija Gajic     | 91  | Matt Disher     | 4904   |
| Dan Dawson          | 223 | Gary Gait      | 530  | Cam Woods      | 1371 | Andrew Suitor   | 90  | Brandon Miller  | 4780   |
| John Grant          | 221 | Blaine Manning | 526  | Phil Sanderson | 1266 | Sid Smith       | 87  | Gee Nash        | 4328   |
| Derek Suddons       | 220 | Lewis Ratcliff | 519  | Josh Sanderson | 1178 | Ryan Dilks      | 86  | Rob Blasdell    | 4287   |
| Anthony Cosmo       | 220 | POINTS         |      | FACEOFF WINS   |      | PENALTY MINUTES | S   | GOALTENDER MINI | JTES   |
| GOALS               |     | Name           | No.  | Name           | No.  | Name            | No. | Name            | No.    |
| Name                | No. | John Tavares   | 1749 | Geoff Snider   | 2468 | Kyle Laverty    | 627 | Bob Watson      | 10,442 |
| John Tavares        | 815 | John Grant     | 1366 | Jamie Hanford  | 2091 | Geoff Snider    | 582 | Pat O'Toole     | 10,282 |
| John Grant          | 636 | Colin Doyle    | 1339 | Peter Jacobs   | 1774 | Patrick Merrill | 558 | Anthony Cosmo   | 9,891  |
| Gary Gait           | 635 | Josh Sanderson | 1315 | Stephen Hoar   | 1639 | Billy Dee Smith | 548 | Dallas Éliuk    | 9,714  |
| Colin Doyle         | 517 | Gary Gait      | 1165 | Jay Thorimbert | 1413 | Pat McCready    | 470 | Steve Dietrich  | 8,340  |
| Shawn Williams      | 444 | Shawn Williams | 1152 | Bob Snider     | 1295 | Dan Ladouceur   | 428 | Matt Vinc       | 8,211  |
| Lewis Ratcliff      | 440 | Dan Dawson     | 1122 | Pat Jones      | 1247 | Eric Martin     | 418 | Matt Disher     | 7,475  |
| Josh Sanderson      | 438 | Lewis Ratcliff | 959  | Rodney Tapp    | 1118 | Scott Evans     | 416 | Brandon Miller  | 7,380  |
| Dan Dawson          | 411 | Gavin Prout    | 922  | Paul Cantabene | 982  | Cam Woods       | 414 | Rob Blasdell    | 6,936  |
| Paul Gait           | 410 | Mark Steenhuis | 861  | Cory Bomberry  | 917  | Rory Smith      | 405 | Gee Nash        | 6,578  |
| Tom Marechek        | 399 |                |      |                |      |                 |     |                 |        |

### **NLL SINGLE-SEASON RECORDS**

| GOALS            |              |      |         | LOOSE BALLS      |              |      |         | FORCED TURNOV   | FRS (Sinca 2011 | ١         |       |
|------------------|--------------|------|---------|------------------|--------------|------|---------|-----------------|-----------------|-----------|-------|
| Name             | Team         | Year | Goals   | Name             | Team         | Year | LBs     | Name            | Team            | ,<br>Year | FT0   |
| Athan lannucci   | Philadelphia | 2008 | 71      | Jay Thorimbert   | Buffalo      | 2015 | 246     | Kyle Rubisch    | Edmonton        | 2014      | 61    |
| Gary Gait        | Colorado     | 2003 | 61      | Geoff Snider     | Philadelphia | 2010 | 245     | Kyle Rubisch    | Edmonton        | 2013      | 44    |
| Gary Gait        | Baltimore    | 1998 | 57      | Geoff Snider     | Philadelphia | 2008 | 244     | Kyle Rubisch    | Edmonton        | 2012      | 43    |
| Gary Gait        | Colorado     | 2004 | 55      | Geoff Snider     | Calgary      | 2013 | 235     | Joey Cupido     | Colorado        | 2015      | 40    |
| Ryan Benesch     | Buffalo      | 2015 | 55      | Geoff Snider     | Calgary      | 2012 | 232     | Tyler Garrison  | Vancouver       | 2014      | 36    |
| Paul Gait        | Washington   | 2002 | 54      | Jim Veltman      | Toronto      | 2006 | 226     | Kyle Rubisch    | Edmonton        | 2015      | 36    |
| John Grant       | Rochester    | 2006 | 54      | Geoff Snider     | Philadelphia | 2009 | 220     | Ryan Dilks      | Edmonton        | 2015      | 33    |
| Chris Gill       | Vancouver    | 2002 | 53      | Brodie Merrill   | Portland     | 2009 | 216     | Brodie Merrill  | Toronto         | 2015      | 32    |
| Mark Matthews    | Edmonton     | 2015 | 53      | Brodie Merrill   | Portland     | 2006 | 214     | Chris Corbeil   | Edmonton        | 2015      | 32    |
| John Grant       | Rochester    | 2002 | 52      | Brodie Merrill   | Portland     | 2008 | 211     | Steve Priolo    | Buffalo         | 2014      | 31    |
|                  | Hoonester    | 2002 | 02      |                  |              | 2000 | 211     | Andrew Suitor   | Minnesota       | 2014      | 31    |
| ASSISTS          |              |      |         | PENALTY MINUTE   |              |      |         |                 | Willingsota     | 2017      | 01    |
| Name             | Team         | Year | Assists | Name             | Team         | Year | Minutes | SAVES           |                 |           |       |
| Shawn Evans      | Calgary      | 2015 | 83      | Rory Smith       | Orlando      | 2010 | 104     | Name            | Team            | Year      | Saves |
| Josh Sanderson   | Toronto      | 2015 | 83      | Geoff Snider     | Philadelphia | 2008 | 103     | Anthony Cosmo   | Buffalo         | 2014      | 752   |
| Garrett Billings | Toronto      | 2012 | 82      | Brian Reese      | Washington   | 2002 | 98      | Anthony Cosmo   | Buffalo         | 2015      | 681   |
| Shawn Evans      | Calgary      | 2013 | 80      | Billy Hostrawser | Toronto      | 2015 | 90      | Matt Vinc       | Rochester       | 2013      | 662   |
| Shawn Evans      | Calgary      | 2014 | 79      | Eric Martin      | San Jose     | 2009 | 89      | Matt Vinc       | Rochester       | 2015      | 655   |
| Dan Dawson       | Philadelphia | 2012 | 78      | Travis Hill      | Minnesota    | 2008 | 86      | Rob Blasdell    | Albany          | 2002      | 644   |
| Dan Dawson       | Boston       | 2009 | 74      | Tony Millon      | Syracuse     | 2000 | 84      | Curtis Palidwor | Montreal        | 2002      | 639   |
| Josh Sanderson   | Calgary      | 2009 | 74      | Kyle Laverty     | Rochester    | 2009 | 83      | Matt Vinc       | New York        | 2009      | 609   |
| Colin Doyle      | San Jose     | 2009 | 73      | Scott Evans      | Rochester    | 2010 | 79      | Matt Vinc       | Orlando         | 2010      | 609   |
| Dan Dawson       | Rochester    | 2014 | 72      | Geoff Snider     | Philadelphia | 2010 | 79      | Dallas Eliuk    | Philadelphia    | 2003      | 608   |
| Cody Jamieson    | Rochester    | 2014 | 72      | FACE-OFFS WON    |              |      |         | Nick Rose       | Toronto         | 2013      | 607   |
| POINTS           |              |      |         | Name             | Team         | Year | FOW     |                 |                 |           |       |
| Name             | Team         | Year | Points  | Jay Thorimbert   | Buffalo      | 2015 | 338     |                 |                 |           |       |
| Shawn Evans      | Calgary      | 2015 | 130     | Bob Snider       | Washington   | 2012 | 319     |                 |                 |           |       |
| John Grant       | Colorado     | 2012 | 116     | Peter Jacobs     | Philadelphia | 2005 | 318     |                 |                 |           |       |
| John Tavares     | Buffalo      | 2001 | 115     | Geoff Snider     | Philadelphia | 2008 | 318     |                 |                 |           |       |
| Mark Matthews    | Edmonton     | 2015 | 115     | Geoff Snider     | Calgary .    | 2014 | 317     |                 |                 |           |       |
| Paul Gait        | Washington   | 2002 | 114     | Geoff Snider     | Calgary      | 2013 | 310     |                 |                 |           |       |
| Garrett Billings | Toronto      | 2012 | 114     | Geoff Snider     | Philadelphia | 2010 | 295     |                 |                 |           |       |
| Ryan Benesch     | Buffalo      | 2015 | 113     | Jamie Hanford    | Colorado     | 2005 | 280     |                 |                 |           |       |
| Gary Gait        | Washington   | 2002 | 112     | Peter Jacobs     | Philadelphia | 2006 | 280     |                 |                 |           |       |
| Shawn Evans      | Calgary      | 2013 | 112     | Bob Snider       | Colorado     | 2014 | 279     |                 |                 |           |       |
| Colin Doyle      | Toronto      | 2005 | 111     |                  |              |      |         |                 |                 |           |       |
| John Grant       | Rochester    | 2007 | 111     |                  |              |      |         |                 |                 |           |       |
| Colin Doyle      | San Jose     | 2009 | 111     |                  |              |      |         |                 |                 |           |       |

| 2015 REGULAR SEAS                              | SON      |               |              |                                |            |                 |            | 2013 REGULAR SEA               | ASON           |                    |                  |                     |                  |                   |                 |
|--|----------|---------------|--------------|--------------------------------|------------|-----------------|------------|--------------------------------|----------------|--------------------|------------------|---------------------|------------------|-------------------|-----------------|
| East<br>Team                                   | W        | L             | PCT          | GB                             | GF         | GA              | Division   | East<br>Team                   | W              | L                  | PCT              | GB                  | GF               | GA                | Division        |
| Toronto  | 14       | 4             | .778         |                                | 230        | 185             | 8-3        | Toronto                        | 10             | 6                  | 0.625            | -                   | 194              | 176               | 5-4             |
| Rochester<br>Buffalo                           | 12<br>11 | 6<br>7        | .667<br>.611 | 2.0<br>3.0                     | 205<br>236 | 173<br>208      | 8-4<br>6-7 | Rochester<br>Philadelphia      | 8<br>7         | 8<br>9             | 0.5<br>0.438     | 2                   | 179<br>170       | 165<br>207        | 5-5<br>5-4      |
| Minnesota                                      | 6        | 12            | .333         | 8.0                            | 185        | 208<br>226      | 6-7<br>5-7 | Buffalo                        | 6              | 10                 | 0.438            | 4                   | 170              | 207               | 5-4<br>4-6      |
| New England                                    | 4        | 14            | .222         | 10.0                           | 186        | 249             | 4-10       | Barraio                        | Ü              |                    | 0.0.0            |                     |                  |                   | . 0             |
| West   |          |               |              |                                |            |                 |            | West                           |                |                    |                  |                     |                  |                   |                 |
| Team   | W        | L             | PCT          | GB                             | GF         | GA              | Division   | <b>Team</b><br>Calgary         | <b>W</b><br>9  | <b>L</b><br>7      | <b>PCT</b> 0.563 | GB                  | <b>GF</b> 222    | <b>GA</b><br>211  | Division<br>8-4 |
| Edmonton                                       | 13       | 5             | .722         |                                | 241        | 177             | 9-2        | Washington                     | 9              | 7                  | 0.563            | -                   | 193              | 192               | 6-5             |
| Colorado<br>Calgary                            | 9<br>7   | 9<br>11       | .500<br>.389 | 4.0<br>6.0                     | 212<br>212 | 218<br>217      | 5-6<br>5-6 | Edmonton                       | 9              | 7                  | 0.563            | -                   | 203              | 170               | 5-6             |
| Vancouver                                      | 5        | 13            | .278         | 8.0                            | 211        | 265             | 3-8        | Colorado                       | 7<br>7         | 9<br>9             | 0.438            | 2                   | 185<br>219       | 202<br>202        | 4-6<br>4-6      |
| D. 11/2  |          |               |              |                                |            |                 |            | Minnesota                      | 1              | 9                  | 0.438            | Ζ                   | 219              | 202               | 4-0             |
| PLAYOFFS<br>Divisional Round                   |          |               |              |                                |            |                 |            | PLAY0FFS                       |                |                    |                  |                     |                  |                   |                 |
| Opponents                                      |          | Score         |              | Arena                          |            | Attendand       | ce         | Divisional Round               |                | 0                  |                  | <b>A</b>            |                  | A44 d             |                 |
| Rochester def. Buffalo                         |          | 14-11         | [            | Blue Cross Ar                  |            | 6,527           |            | Opponents Rochester d. Philade | elnhia         | <b>Score</b> 10-8  | RI               | Arena<br>ue Cross A | rena             | Attendan<br>5,963 | ice             |
| Calgary def. Colorado                          |          | 11-6          |              | Pepsi Cente                    | er         | 16,027          |            | Washington d. Edmo             |                | 12-11              |                  | omcast Ar           |                  | 3,022             |                 |
| <b>Divisional Finals</b>                       |          |               |              |                                |            |                 |            | Calgary d. Colorado            |                | 15-10              |                  | abank Sado          |                  |                   |                 |
| Opponents                                      |          | Score         | r            | Arena                          |            | Attendand       | ce         | Minnesota d. Toront            | 0              | 20-11              | Air              | Canada Ce           | entre            | 9,066             |                 |
| Rochester def. Toront<br>Toronto def. Rocheste |          | 10-9<br>11-8  |              | Blue Cross Ar<br>iir Canada Ce |            | 5,808<br>10,210 |            | <b>Divisional Finals</b>       |                |                    |                  |                     |                  |                   |                 |
| Toronto def. Rocheste                          |          | 8-2           |              | ir Canada Ce                   |            | 10,210          |            | Opponents Rochester d. Minnes  | oto            | <b>Score</b> 12-10 | DI               | Arena<br>ue Cross A | rono             | Attendan<br>5,093 | ice             |
| Edmonton def. Calgar                           | v        | 10-8          |              | Rexall Plac                    | e          | 7,690           |            | Washington d. Calga            |                | 14-13              |                  | abank Sado          |                  |                   |                 |
| Calgary def. Edmonto                           |          | 12-9          | Scot         | tiabank Sadd                   |            | ,               |            | 2013 CHAMPIONS                 |                |                    | 0001.1           | abaim oaac          |                  | 3,000             |                 |
| Edmonton def. Calgar                           | 'y*      | 4-1           | Scot         | tiabank Sadd                   | ledome     | 12,785          |            | Opponents                      | IIF GAML       | Score              |                  | Arena               |                  | Attendan          | ice             |
| 2015 CHAMPION'S C                              | UP FIN   |               |              |                                |            |                 |            | Rochester d. Washir            | ngton          | 11-10              | Lang             | ley Events          | Center           | 5,200             |                 |
| Opponents                                      |          | Score         |              | Arena                          |            | Attendand       | ce         | 0010 DEOULAD OF                |                |                    |                  |                     |                  |                   |                 |
| Edmonton def. Toront Edmonton def. Toront      |          | 15-9<br>11-10 | P            | ir Canada Ce<br>Rexall Plac    |            | 9,257<br>12,275 |            | 2012 REGULAR SEA               | ASUN           |                    |                  |                     |                  |                   |                 |
| 2014 REGULAR SEAS                              |          | 11 10         |              | пелантнас                      |            | 12,210          |            | Team                           | W              | L                  | PCT              | GB                  | GF               | GA                | Division        |
| East   | SUN      |               |              |                                |            |                 |            | Toronto                        | 9              | 7                  | 0.563            | -                   | 198              | 196               | 5-4             |
| Team   | W        | L             | PCT          | GB                             | GF         | GA              | Division   | Rochester<br>Philadelphia      | 7<br>7         | 9<br>9             | 0.438<br>0.438   | 2                   | 191<br>176       | 197<br>207        | 4-5<br>4-5      |
| Rochester                                      | 14       | 4             | -            | .778                           | 210        | 167             | 12-1       | Buffalo                        | 7              | 9                  | 0.438            | 2                   | 198              | 204               | 5-4             |
| Toronto<br>Buffalo                             | 9<br>8   | 9<br>10       | 5.0<br>6.0   | .500<br>.444                   | 219<br>190 | 213<br>200      | 6-6<br>6-7 |                                |                |                    |                  |                     |                  |                   |                 |
| Philadelphia                                   | 6        | 12            | 8.0          | .333                           | 202        | 218             | 3-9        | West                           |                |                    | PCT              | GB                  | 0.5              | 0.4               | District        |
| Minnesota                                      | 4        | 14            | 10.0         | .222                           | 180        | 219             | 4-8        | <b>Team</b><br>Calgary         | <b>W</b><br>12 | <b>L</b><br>4      | 0.75             | GB<br>-             | <b>GF</b><br>216 | <b>GA</b><br>170  | Division<br>9-2 |
| West   |          |               |              |                                |            |                 |            | Colorado                       | 11             | 5                  | 0.688            | 1                   | 217              | 201               | 6-4             |
| Team   | W        | L             | PCT          | GB                             | GF         | GA              | Division   | Minnesota                      | 9              | 7                  | 0.563            | 3                   | 202              | 190               | 5-5             |
| Edmonton<br>Calgary                            | 16<br>12 | 2<br>6        | 4.0          | .889<br>.667                   | 220<br>237 | 157<br>215      | 9-2<br>6-5 | Edmonton<br>Washington         | 6<br>4         | 10<br>12           | 0.375<br>0.25    | 6<br>8              | 167<br>179       | 175<br>204        | 4-7<br>2-8      |
| Colorado                                       | 8        | 10            | 8.0          | .444                           | 201        | 228             | 5-6        | wasiiiigtoii                   | 4              | 12                 | 0.23             | O                   | 119              | 204               | 2-0             |
| Vancouver                                      | 4        | 14            | 12.0         | .222                           | 181        | 223             | 2-9        | PLAY0FFS                       |                |                    |                  |                     |                  |                   |                 |
| PLAYOFFS                                       |          |               |              |                                |            |                 |            | Divisional Round<br>Opponents  |                | Score              |                  | Arena               |                  | Attendan          |                 |
| Divisional Round                               |          |               |              |                                |            |                 |            | Rochester d. Philade           | elphia         | 14-13              | Bl               | ue Cross A          | rena             | 5,176             | ice             |
| Opponents                                      |          | Score         |              | Arena                          |            | Attendand       | ce         | Toronto d. Buffalo             |                | 7-6                |                  | Canada Ce           |                  | 9,472             |                 |
| Buffalo d. Toronto                             |          | 15-13         |              | ir Canada Ce                   |            | 7,867           |            | Minnesota d. Colora            |                | 14-10              |                  | Pepsi Cent          |                  | 14,152            |                 |
| Calgary d. Colorado                            |          | 16-15 (OT)    | 5001         | tiabank Sadd                   | ieaome     | 12,375          |            | Edmonton d. Calgar             | у              | 19-11              | SCOU             | abank Sado          | ileaome          | 11,161            |                 |
| Divisional Finals<br>Opponents                 |          | Score         |              | Arena                          |            | Attendand       | 00         | Divisional Finals<br>Opponents |                | Score              |                  | Arena               |                  | Attendan          | 100             |
| Buffalo d. Rochester                           |          | 12-8          | Fi           | rst Niagara C                  | enter      | 9,209           |            | Rochester d. Toronto           | 0              | 17-13              | niA              | Canada Ce           | entre            | 9,384             | ice .           |
| Rochester d. Buffalo                           |          | 13-8          |              | Blue Cross Ar                  |            | 8,651           |            | Edmonton d. Minnes             | sota           | 15-3               | Xce              | el Energy C         | enter            | 6,491             |                 |
| Rochester d. Buffalo                           | *        | 2-1 (OT)      |              | Blue Cross Ar                  |            | 8,651           |            | 2012 CHAMPIONS                 | IIP GAME       |                    |                  |                     |                  |                   |                 |
| Calgary d. Edmonton                            |          | 12-11 (OT)    | Scot         | tiabank Sadd                   |            | -,              |            | Opponents                      |                | Score              |                  | Arena               |                  | Attendan          | ice             |
| Edmonton d. Calgary<br>Calgary d. Edmonton     | *        | 15-13<br>2-1  |              | Rexall Plac<br>Rexall Plac     |            | 9,120<br>9,120  |            | Rochester d. Edmon             | iton           | 9-6                | BI               | ue Cross A          | rena             | 9,277             |                 |
| 3 ,  |          |               |              | nexdii MidC                    | C          | 9,120           |            |                                |                |                    |                  |                     |                  |                   |                 |
| 2014 CHAMPION'S C<br>Opponents                 | UP FIN   | IALS<br>Score |              | Arena                          |            | Attendand       | ce         |                                |                |                    |                  |                     |                  |                   |                 |
| Calgary d. Rochester                           |          | 10-7          | Scot         | tiabank Sadd                   | ledome     |                 | o-c        |                                |                |                    |                  |                     |                  |                   |                 |
| Rochester d. Calgary                           |          | 16-10         | [            | Blue Cross Ar                  | ena        | 9,188           |            |                                |                |                    |                  |                     |                  |                   |                 |
| Rochester d. Calgary                           | *        | 3-2           | E            | Blue Cross Ar                  | ena        | 9,188           |            |                                |                |                    |                  |                     |                  |                   |                 |
| * - Mini Game                                  |          |               |              |                                |            |                 |            |                                |                |                    |                  |                     |                  |                   |                 |

| 2011 REGULAR SEAS<br>East     | SON      |                       |       |                      |         |                     |            | 2009 REGUL<br>East   | AR SEAS    | ON   |       |       |            |            |          |      |
|-------------------------------|----------|-----------------------|-------|----------------------|---------|---------------------|------------|--|------------|------|-------|-------|------------|------------|----------|------|
| Team                          | W        | L                     | PCT   | GB                   | GF      | GA                  | Division   | Team   | W          | L    | GB    | PCT   | GF         | GA         | Home     | Away |
| Buffalo                       | 10       | 6                     | 0.625 | -                    | 169     | 159                 | 8-4        | Buffalo  | 10         | 6    |       | .625  | 223        |            | 5-3      | 5-3  |
| Toronto                       | 10       | 6                     | 0.625 | -                    | 187     | 168                 | 7-4        | Boston   | 10         | 6    |       | .625  | 181        | 168        | 4-4      | 6-2  |
| Rochester                     | 10       | 6                     | 0.625 | -                    | 176     | 159                 | 6-6        | New York   | 10         | 6    |       | .625  | 190        |            | 5-3      | 5-3  |
| Boston                        | 8        | 8                     | 0.5   | 2                    | 166     | 155                 | 5-6        | Rochester  | 7          | 9    | 3     | .438  | 169        |            | 6-2      | 1-7  |
| Philadelphia                  | 5        | 11                    | 0.313 | 5                    | 143     | 179                 | 3-9        | Philadelphia   | 7          | 9    | 3     | .438  | 188        |            | 4-4      | 3-5  |
| rillaueipilla                 | 5        | 11                    | 0.515 | J                    | 143     | 119                 | 3-9        | Toronto  | 6          | 10   | 4     | .375  | 194        |            | 3-5      | 3-5  |
| West                          |          |                       |       |                      |         |                     |            | TOTOTILO   | 0          | 10   | 4     | .313  | 194        | 210        | 3-0      | 3-0  |
| Team                          | W        | L                     | PCT   | GB                   | GF      | GA                  | Division   | West   |            |      |       |       |            |            |          |      |
| Calgary                       | 11       | 5                     | 0.688 | -                    | 198     | 181                 | 8-4        | Team   | W          | L    | GB    | PCT   | GF         | GA         | Home     | Away |
| Minnesota                     | 8        | 8                     | 0.5   | 3                    | 187     | 180                 | 7-3        | Calgary  | 12         | 4    |       | .750  | 206        | 167        | 5-3      | 7-1  |
| Washington                    | 8        | 8                     | 0.5   | 3                    | 203     | 198                 | 6-6        | Portland   | 9          | 7    | 3     | .563  | 181        | 177        | 4-4      | 5-3  |
| Colorado                      | 5        | 11                    | 0.313 | 6                    | 151     | 172                 | 4-8        | San Jose   | 7          | 9    | 5     | .438  | 200        | 185        | 5-3      | 2-6  |
| Edmonton                      | 5        | 11                    | 0.313 | 6                    | 175     | 204                 | 4-8        | Colorado   | 7          | 9    | 5     | .438  | 174        | 198        | 4-4      | 3-5  |
|                               |          |                       |       |                      |         |                     |            | Minnesota  | 6          | 10   | 6     | .375  | 141        |            | 2-6      | 4-4  |
| PLAYOFFS                      |          |                       |       |                      |         |                     |            | Edmonton   | 5          | 11   | 7     | .313  | 159        | 200        | 4-4      | 1-7  |
| Divisional Semifinals         | 5        | •                     |       |                      |         |                     |            | DI AVOFFO  |            |      |       |       |            |            |          |      |
| Opponents                     |          | Score                 |       | Arena                |         | Attendance          | 9          | PLAYOFFS   |            |      |       |       |            |            |          |      |
| Buffalo d. Boston             |          | 11-10                 |       | HSBC Aren            |         | 11,273              |            | Divisional Se  | emitinals  |      | _     |       |            |            |          |      |
| Toronto d. Rochester          |          | 10-8                  | P     | Air Canada Ce        | entre   | 10,228              |            | Opponents  |            |      | Score |       | Aren       |            | Attendan | ce   |
| Calgary d. Colorado           |          | 10-6                  | Sco   | tiabank Sadd         | ledome  | 10,092              |            | New York d. F  |            |      | 11-10 | Mac   |            | ire Garden | 4,878    |      |
| Washington d. Minnes          | sota     | 14-8                  |       | cel Energy C         |         | 5,878               |            | San Jose d. F  | Portland   |      | 20-16 |       | Rose Ga    | rden       | 6,053    |      |
| -                             | Jota     | 110                   | ,,    | ioer Energy of       | circoi  | 0,010               |            | Buffalo d. Bos   | ston       |      | 11-8  |       | HSBC A     | rena       | 13,343   |      |
| Divisional Finals             |          |                       |       |                      |         |                     |            | Calgary d. Co  |            |      | 15-8  | Pen   |            | ddledome   | 9,760    |      |
| Opponents                     |          | Score                 |       | Arena                |         | Attendance          | <u> </u>   |  |            |      | 100   | 1 011 | growaroa   | adicadine  | 3,100    |      |
| Toronto d. Buffalo            |          | 12-11                 |       | HSBC Aren            |         | 12,349              |            | Divisional Fi  | nals       |      |       |       |            |            |          |      |
| Washington d. Calgar          | у        | 10-8                  | Sco.  | tiabank Sadd         | ledome  | 10,125              |            | Opponents  |            |      | Score |       | Aren       |            | Attendan | ce   |
| 2011 CHAMPIONSHI              | P GAME   |                       |       |                      |         |                     |            | New York d. E  |            |      | 9-3   |       | Prudential |            | 5,644    |      |
| Opponents                     | OAME     | Score                 |       | Arena                |         | Attendance          | ,          | Calgary d. Sa  | ın Jose    |      | 17-5  | Pen   | growth Sa  | ddledome   | 9,639    |      |
| Toronto d. Washingto          | n        | 8-7                   | _     | Air Canada Ce        | ntre    | 14,488              | •          | 2009 CHAMF   | ыприсні    | CAME |       |       |            |            |          |      |
| Toronto a. Washingto          | "        | 0 1                   | ,     | ui ouridad oc        | intic   | 17,700              |            | Opponents  | 101101111  | OAME | Score |       | Aren       | a          | Attendan | Ce   |
| 2010 REGULAR SEAS             | RUS      |                       |       |                      |         |                     |            | Calgary d. Ne  | w York     |      | 12-10 | Pen   |            | ddledome   | 13,0     | 00   |
| East                          |          |                       |       |                      |         |                     |            | odigary d. 14c   | 10110      |      | 12 10 | 1 011 | growaroa   | adicaonic  | 10,0     |      |
| Team W                        | L        | GB                    | PCT   | GF                   | GA      | Home                | Away       | 2008 REGUL   | AR SFAS    | ΩN   |       |       |            |            |          |      |
| Orlando 11                    | 5        |                       | .688  | 172                  | 154     | 5-3                 | 6-2        | East   | AII JEAJ   | OIT  |       |       |            |            |          |      |
| Toronto 9                     | 7        | 2                     | .562  | 197                  | 156     | 6-2                 | 3-5        |  | w          |      | CD    | DOT   | C.F.       | CA         | Hama     | A    |
| Buffalo 8                     | 8        | 3                     | .502  | 169                  | 170     | 4-4                 | 4-4        | Team   | W          | L    | GB    | PCT   | GF         | GA         | Home     | Away |
| Boston 8                      | 8        | 3                     | .500  | 161                  | 162     | 5-3                 | 3-5        | Buffalo  | 10         | 6    |       | .625  | 203        | 174        | 7-2      | 3-4  |
| Rochester 7                   | 9        | 4                     | .438  | 155                  | 181     | 3-3<br>4-4          | 3-5        | Minnesota  | 10         | 6    |       | .625  | 199        | 196        | 6-2      | 4-4  |
|                               | 9<br>11  | 6                     | .430  | 168                  | 194     | 3-5                 | 3-3<br>2-6 | New York   | 10         | 6    |       | .625  | 197        | 186        | 5-1      | 5-5  |
| Philadelphia 5                | 11       | 0                     | .312  | 100                  | 194     | 3-3                 | Z-0        | Philadelphia   | 10         | 6    |       | .625  | 225        | 220        | 7-1      | 3-5  |
| West                          |          |                       |       |                      |         |                     |            | Rochester  | 8          | 8    | 2     | .500  | 197        | 171        | 4-4      | 4-4  |
| Team W                        | L        | GB                    | PCT   | GF                   | GA      | Home                | Away       | Toronto  | 7          | 9    | 3     | .438  | 172        | 174        | 4-5      | 3-4  |
| Washington 11                 | 5        |                       | .688  | 211                  | 179     | 6-2                 | 5-3        | Chicago  | 6          | 10   | 4     | .375  | 176        | 212        | 3-5      | 3-5  |
| Calgary 10                    | 6        | 1                     | .625  | 193                  | 169     | 5-3                 | 5-3        | , and the second |            |      |       |       |            |            |          |      |
| Edmonton 10                   | 6        | 1                     | .625  | 186                  | 201     | 5-3                 | 5-3        | West   |            |      |       |       |            |            |          |      |
| Minnesota 5                   | 11       | 6                     | .312  | 189                  | 201     | 3-5                 | 2-6        | Team   | W          | L    | GB    | PCT   | GF         | GA         | Home     | Away |
| Colorado 4                    | 12       | 7                     | .250  | 167                  | 201     | 0-8                 | 4-4        | San Jose   | 9          | 7    |       | .563  | 185        | 172        | 4-4      | 5-3  |
|                               |          |                       |       |                      |         |                     |            | Colorado   | 9          | 7    |       | .563  | 184        | 167        | 6-2      | 3-5  |
| PLAYOFFS                      |          |                       |       |                      |         |                     |            | Calgary  | 7          | 9    | 2     | .438  | 183        | 178        | 5-3      | 2-6  |
| Divisional Semifinals         | 3        |                       |       |                      |         |                     |            | Portland   | 6          | 10   | 3     | .375  | 179        | 194        | 3-5      | 3-5  |
| Opponents                     |          | Score                 |       | Arena                |         | Attendance          | 9          | Edmonton   | 4          | 12   | 5     | .250  | 141        | 197        | 3-5      | 1-7  |
| Orlando d. Boston             |          | 12-11                 |       | Amway Are            |         | 4,205               |            |  |            |      |       |       |            |            |          |      |
| Toronto d. Buffalo            |          | 13-11                 | A     | Air Canada Ce        | entre   | 9,367               |            | PLAYOFFS   |            |      |       |       |            |            |          |      |
| Washington d. Minnes          | sota     | 14-10                 |       | Comcast Are          | ena     | 3,268               |            | Divisional Se  | emifinals  |      |       |       |            |            |          |      |
| Edmonton d. Calgary           | Jota     | 11-7                  |       | growth Sadd          |         |                     |            | Opponents  |            |      | Score |       | Arena      | At         | tendance |      |
|                               |          |                       | 1 011 | igiowiii oada        | icuomic | 10,000              |            | Buffalo d. Phi   | iladelphia |      | 14-12 | H     | ISBC Aren  | а          | 9,344    |      |
| Divisional Finals             |          |                       |       |                      |         |                     |            | New York d. N  | Minnesota  | 3    | 11-8  | Xcel  | Energy Ce  | enter      | 11,088   |      |
| Opponents                     |          | Score                 |       | Arena                |         | Attendance          | 2          | 0-1  | la al a    |      | 15 10 | _     |            |            | 15554    |      |
| Toronto d. Orlando            |          | 15-10                 |       | Amway Are            | na      | 4,651               |            | Calgary d. Co  |            |      | 15-13 |       | epsi Cente |            | 15,554   |      |
| Washington d. Edmor           | nton     | 12-11 OT              |       | Key Arena            | ì       | 4,242               |            | Portland d. Sa   | an Jose    |      | 18-16 | San   | Jose HP Pa | avilion    | 2,697    |      |
| 2010 CHAMPIONSHI              | D CAME   |                       |       |                      |         |                     |            | Divisional Fi  | nale       |      |       |       |            |            |          |      |
|                               | F GAIVIE |                       |       | Arono                |         | Attendence          |            | Opponents  | iiuis      |      | Score |       | Arena      | Λ+         | tendance |      |
| Opponents Washington d Toront |          | <b>Score</b><br>15-11 |       | Arena<br>Comcast Are | nno     | Attendance<br>8,609 | :          | Buffalo d. Ne  | w Vork     |      | 19-12 | 1     | ISBC Aren  |            | 11,012   |      |
| Washington d. Toront          | U        | 10-11                 |       | ounicast Aft         | ııa     | 0,009               |            |  |            |      |       |       |            |            | ,        |      |
|                               |          |                       |       |                      |         |                     |            | Portland d. Ca   | aiyai y    |      | 16-12 | reng  | 10Mft1 290 | dledome    | 9,321    |      |
|                               |          |                       |       |                      |         |                     |            | 2008 CHAMF   | PIONSHIP   | GAME |       |       |            |            |          |      |
|                               |          |                       |       |                      |         |                     |            | Opponents  |            |      | Score |       | Arena      | At         | tendance |      |
|                               |          |                       |       |                      |         |                     |            | Buffalo d. Por   | rtland     |      | 14-13 | H     | ISBC Aren  | а          | 18,690   |      |
|                               |          |                       |       |                      |         |                     |            |  |            |      |       |       |            |            |          |      |

| 2007 REGUL     | AR SEAS  | ON     |            |      |             |        |            |      | 2005 REGUL     | AR SEAS   | ON   |       |       |                    |         |            |      |
|----------------|----------|--------|------------|------|-------------|--------|------------|------|----------------|-----------|------|-------|-------|--------------------|---------|------------|------|
| Team           | w        | L      | GB         | PCT  | GF          | GA     | Home       | Away | Team           | W         | L    | PCT   | GB    | GF                 | GA      | Home       | Away |
| Rochester      | 14       | 2      |            | .875 | 249         | 194    | 8-0        | 6-2  | Toronto        | 12        | 4    | .750  |       | 227                | 190     | 6-2        | 6-2  |
| Buffalo        | 10       | 6      | 4          | .625 | 207         | 188    | 6-2        | 4-4  | Buffalo        | 11        | 5    | .688  | 1     | 217                | 183     | 5-3        | 6-2  |
| Minnesota      | 9        | 7      | 5          | .563 | 200         | 207    | 4-4        | 5-3  | Rochester      | 10        | 6    | .625  | 2     | 193                | 179     | 5-3        | 5-3  |
| Toronto        | 6        | 10     | 8          | .375 | 187         | 183    | 3-5        | 3-5  | Philadelphia   | 6         | 10   | .375  | 6     | 213                | 218     | 3-5        | 3-5  |
| Chicago        | 6        | 10     | 8          | .375 | 176         | 191    | 3-3<br>4-4 | 2-6  | Minnesota      | 5         | 11   | .313  | 7     | 188                | 231     | 2-6        | 3-5  |
| 5              | 6        | 10     | 8          | .375 | 178         | 186    | 4-4<br>4-4 | 2-6  | Millinesota    | 5         | 11   | .313  | 1     | 100                | 231     | 2-0        | 3-3  |
| Philadelphia   |          |        |            |      |             |        |            |      | West           |           |      |       |       |                    |         |            |      |
| New York       | 4        | 12     | 10         | .250 | 195         | 233    | 3-5        | 1-7  | Team           | W         | L    | PCT   | GB    | GF                 | GA      | Home       | Away |
| West           |          |        |            |      |             |        |            |      | Calgary        | 10        | 6    | .625  |       | 216                | 208     | 6-2        | 4-4  |
| Team           | W        | L      | GB         | PCT  | GF          | GA     | Home       | Away | Arizona        | 9         | 7    | .563  | 1     | 209                | 209     | 5-3        | 4-4  |
| Colorado       | 12       | 4      |            | .750 | 209         | 179    | 7-1        | 5-3  | Colorado       | 8         | 8    | .500  | 2     | 201                | 182     | 5-3        | 3-5  |
| Calgary        | 9        | 7      | 3          | .563 | 219         | 202    | 4-4        | 5-3  | Anaheim        | 5         | 11   | .313  | 5     | 175                | 212     | 2-6        | 3-5  |
| Arizona        | 9        | 7      | 3          | .563 | 188         | 181    | 6-2        | 3-5  | San Jose       | 4         | 12   | .250  | 6     | 170                | 197     | 2-6        | 2-6  |
| San Jose       | 9        | 7      | 3          | .563 | 181         | 170    | 4-4        | 5-3  | DI 11/0==0     |           |      |       |       |                    |         |            |      |
| Edmonton       | 6        | 10     | 6          | .375 | 160         | 189    | 4-4        | 2-6  | PLAYOFFS       |           |      |       |       |                    |         |            |      |
| Portland       | 4        | 12     | 8          | .250 | 153         | 199    | 3-5        | 1-7  | Divisional Se  | emifinals |      |       |       |                    |         |            |      |
|                |          |        |            |      |             |        |            |      | Opponents      |           |      | Score |       | Arena              |         | Attendance |      |
| PLAYOFFS       |          |        |            |      |             |        |            |      | Arizona d. Co  |           |      | 16-13 |       | lendale Are        |         | 5,549      |      |
| Divisional Se  | mifinals |        |            |      |             |        |            |      | Rochester d.   | Buffalo   |      | 19-14 |       | HSBC Aren          | а       | 10,014     |      |
| Opponents      |          |        | Score      |      | Arena       |        | Attendance |      | Divisional Fi  | nals      |      |       |       |                    |         |            |      |
| Rochester d.   |          |        | 10-6       |      | e Cross Are |        | 7,003      |      | Opponents      |           |      | Score |       | Arena              |         | Attendance |      |
| Buffalo d. Mir | nesota   |        | 14-8       | ŀ    | HSBC Arena  | 3      | 9,003      |      | Toronto d. Ro  | chester   |      | 12-10 | Δir   | Canada Ce          | ntre    | 17,289     |      |
| Arizona d. Cal | laarv    |        | 13-9       | Pend | rowth Sad   | dladon | ne 10,057  |      | Arizona d. Ca  |           |      | 19-15 |       | growth Sad         |         | ,          |      |
| San Jose d. C  | ,        |        | 15-14      |      | Pepsi Cente |        | 16,309     |      |                |           |      | 13 10 | 1 (11 | growthoud          | uicuoii | 10 11,400  |      |
|                |          |        | 10 14      |      | сра остис   | 1      | 10,509     |      | 2005 CHAMF     | PIONSHIP  | GAME |       |       |                    |         |            |      |
| Divisional Fir | ıals     |        |            |      |             |        |            |      | Opponents      |           |      | Score |       | Arena              |         | Attendance |      |
| Opponents      |          |        | Score      |      | Arena       |        | Attendance |      | Toronto d. Ari | izona     |      | 19-13 | Air   | Canada Ce          | ntre    | 19,432     |      |
| Rochester d. I | Buffalo  |        | 14-13      | Blu  | e Cross Are | ena    | 8,558      |      |                |           |      |       |       |                    |         |            |      |
| Arizona d. Sar | n Jose   |        | 9-7        | Job  | ing.com Ar  | ena    | 6,924      |      | 2004 REGUL     | AR SEAS   | ON   |       |       |                    |         |            |      |
| 2007 CHAMP     | IUNGHIE  | CVM    | :          |      |             |        |            |      | East           |           |      |       |       |                    |         |            |      |
| Opponents      | IONSTIII | GAIVIL | Score      |      | Arena       |        | Attendance |      | Team           | W         | L    | PCT   | GB    | GF                 | GA      | Home       | Away |
| Rochester d.   | Arizono  |        | 13-11      | loh  | ing.com Ar  | ono    | 9,796      |      | Toronto        | 10        | 6    | .625  |       | 202                | 176     | 5-3        | 5-3  |
| nochester u. / | AIIZUIIa |        | 13-11      | JUL  | ilig.com Ai | ena    | 9,190      |      | Rochester      | 8         | 8    | .500  | 2     | 173                | 186     | 6-2        | 2-6  |
| 2006 DECILI    | AD CEAC  | ON     |            |      |             |        |            |      | Buffalo        | 8         | 8    | .500  | 2     | 205                | 198     | 4-4        | 4-4  |
| 2006 REGULA    | AK SEAS  | UN     |            |      |             |        |            |      | Philadelphia   | 7         | 9    | .438  | 3     | 192                | 198     | 3-5        | 4-4  |
| East           | w        |        | CD         | DOT  | C.F.        |        | Hama       | A    | West           |           |      |       |       |                    |         |            |      |
| Team           | W        | L      | GB         | PCT  | GF          | GA     | Home       | Away | West           | ***       |      | DOT   | 0.0   | 0.5                |         |            |      |
| Buffalo        | 11       | 5      |            | .688 | 193         | 167    | 6-2        | 5-3  | Team           | <b>W</b>  | L    | PCT   | GB    | GF                 | GA      | Home       | Away |
| Rochester      | 9        | 7      | 2          | .563 | 196         | 180    | 6-2        | 3-5  | Colorado       | 13        | 3    | .813  | -     | 223                | 173     | 7-1        | 6-2  |
| Toronto        | 8        | 8      | 3          | .500 | 182         | 179    | 5-3        | 3-5  | San Jose       | 11        | 5    | .688  | 2     | 204                | 201     | 7-1        | 4-4  |
| Minnesota      | 8        | 8      | 3          | .500 | 158         | 171    | 3-5        | 5-3  | Calgary        | 10        | 6    | .667  | 3     | 214                | 187     | 4-4        | 6-2  |
| Philadelphia   | 8        | 8      | 3          | .500 | 184         | 184    | 5-3        | 3-5  | Arizona        | 7         | 9    | .438  | 6     | 200                | 208     | 6-2        | 1-7  |
| West           |          |        |            |      |             |        |            |      | Vancouver      | 5         | 11   | .313  | 8     | 183                | 213     | 3-5        | 2-6  |
| Team           | W        | L      | GB         | PCT  | GF          | GA     | Home       | Away | Anaheim        | 1         | 15   | .063  | 12    | 171                | 227     | 1-7        | 0-8  |
| Portland       | 11       | 5      |            | .688 | 188         | 177    | 5-3        | 6-2  | PLAYOFFS       |           |      |       |       |                    |         |            |      |
| Colorado       | 10       | 6      | 1          | .625 | 200         | 172    | 6-2        | 4-4  | Divisional Se  | mifinals  |      |       |       |                    |         |            |      |
| Calgary        | 9        | 7      | 2          | .563 | 183         | 178    | 4-4        | 5-3  | Opponents      |           |      | Score |       | Arena              |         | Attendance |      |
| Arizona        | 8        | 8      | 3          | .500 | 198         | 199    | 4-4        | 4-4  | Buffalo d. Ro  | chester   |      | 13-9  | Blu   | ue Cross Ar        | ena     | 7,029      |      |
| San Jose       | 5        | 11     | 6          | .313 | 151         | 174    | 3-5        | 2-6  | Calgary d. Sa  | n Jose    |      | 15-14 |       | <b>HP</b> Pavilior | 1       | 4,874      |      |
| Edmonton       | 1        | 15     | 10         | .063 | 150         | 202    | 0-8        | 1-7  |                |           |      |       |       |                    |         |            |      |
| DI AVOFFO      |          |        |            |      |             |        |            |      | Divisional Fi  | nais      |      | •     |       |                    |         |            |      |
| PLAYOFFS       |          |        |            |      |             |        |            |      | Opponents      |           |      | Score |       | Arena              |         | Attendance |      |
| Divisional Se  | mitinals |        |            |      | _           |        |            |      | Calgary d. Co  |           |      | 13-11 |       | Pepsi Cente        |         | 14,283     |      |
| Opponents      |          |        | Score      |      | Arena       |        | Attendance |      | Buffalo d. Tor | onto      |      | 19-10 | Air   | Canada Ce          | ntre    | 14,618     |      |
| Buffalo d. Mir |          |        | 11-10      |      | HSBC Arena  |        | 8,110      |      | 2004 CHAME     | PIONSHIP  | GAME |       |       |                    |         |            |      |
| Rochester d.   | Ioronto  |        | 16-8       | Blu  | e Cross Are | ena    | 7,295      |      | Opponents      |           |      | Score |       | Arena              |         | Attendance |      |
| Arizona d. Poi | rtland   |        | 14-11      | F    | Rose Garde  | n      | 10,843     |      | Calgary d. Bu  | ffalo     |      | 14-11 | Pen   | growth Sad         | dledon  |            |      |
| Colorado d. C  |          |        | 18-17 (OT) |      | Pepsi Cente |        | 13,426     |      | , g , a. Da    |           |      |       | . 0.1 | , oaa              | ,       | -,         |      |
|                |          |        | (51)       |      |             |        | . 5, 120   |      |                |           |      |       |       |                    |         |            |      |
| Divisional Fir | nals     |        |            |      |             |        |            |      |                |           |      |       |       |                    |         |            |      |
| Opponents      |          |        | Score      |      | Arena       |        | Attendance |      |                |           |      |       |       |                    |         |            |      |
| Buffalo d. Roo |          |        | 15-10      |      | HSBC Arena  |        | 10,897     |      |                |           |      |       |       |                    |         |            |      |
| Colorado d. A  | rizona   |        | 13-12      | F    | Pepsi Cente | r      | 12,537     |      |                |           |      |       |       |                    |         |            |      |
| 2006 CHAMP     | IUNSHIE  | СВМ    |            |      |             |        |            |      |                |           |      |       |       |                    |         |            |      |
| Opponents      | .0.10111 | JAM    | Score      |      | Arena       |        | Attendance |      |                |           |      |       |       |                    |         |            |      |
| Colorado d. B  | uffalo   |        | 16-9       | ı    | HSBC Arena  | 3      | 16,109     |      |                |           |      |       |       |                    |         |            |      |
|                |          |        |            |      |             |        | -,. 55     |      |                |           |      |       |       |                    |         |            |      |

| 2003 REGULA<br>North   | AR SEAS   | SON  |   |   |   |   |   |   |
|--|---|--|---|---|---|---|---|---|
| Team   | W   | L  | PCT   | GB  | GF  | GA  | Home  | Away  |
| Toronto  | 11  | 5  | .688  |   | 195   | 164   | 6-2   | 5-3   |
| Calgary  | 9   | 7  | .562  | 2   | 209   | 207   | 6-2   | 3-5   |
| Vancouver  | 9   | 7  | .562  | 2   | 208   | 196   | 5-3   | 4-4   |
| Ottawa   | 4   | 12   | .250  | 7   | 174   | 214   | 3-5   | 1-7   |
| Central  |   |  |   |   |   |   |   |   |
| Team   | W   | L  | PCT   | GB  | GF  | GA  | Home  | Away  |
| Rochester  | 12  | 4  | .750  |   | 214   | 173   | 6-2   | 6-2   |
| Buffalo  | 12  | 4  | .750  |   | 231   | 188   | 8-0   | 4-4   |
| Albany   | 8   | 8  | .500  | 4   | 198   | 191   | 4-4   | 4-4   |
| Columbus   | 8   | 8  | .500  | 4   | 184   | 203   | 4-4   | 4-4   |
| East   |   |  |   |   |   |   |   |   |
| Team   | W   | L  | PCT   | GB  | GF  | GA  | Home  | Away  |
| Colorado   | 9   | 7  | .562  |   | 226   | 223   | 6-2   | 3-5   |
| Philadelphia   | 8   | 8  | .500  | 1   | 203   | 209   | 6-2   | 2-6   |
| New Jersey   | 3   | 13   | .188  | 6   | 187   | 220   | 2-6   | 1-7   |
| New York   | 3   | 13   | .188  | 6   | 198   | 239   | 3-5   | 0-8   |
| PLAYOFFS   |   |  |   |   |   |   |   |   |
| Divisional Ser   | mifinale  |  |   |   |   |   |   |   |
| Opponents  | IIIIIIIIais   | •  | Score   |   | Arena   |   | Attendance  |   |
| Buffalo d.Calg   | orv   |  | 16-9  |   | HSBC Aren   | ^   | 6,761   |   |
| Colorado d. Va   | ,   | r  | 15-12   |   | Pepsi Cente   |   | 17,129  |   |
| Colorado d. Va   | ancouve   | :1   | 10-12   |   | repsi cente   | :1  | 11,129  |   |
| Divisional Fin   | als   |  |   |   |   |   |   |   |
| Opponents  |   |  | Score   |   | Arena   |   | Attendance  |   |
| Toronto d. Col   |   |  | 15-11   |   | Canada Ce   |   | 16,733  |   |
| Rochester d. E   | Buffalo   |  | 16-13   | Blι   | ue Cross Ar   | ena   | 8,834   |   |
| 2003 CHAMP   | IONSHI  | P GAME   |   |   |   |   |   |   |
| Opponents  |   |  | Score   |   | Arena   |   | Attendance  |   |
| Toronto d. Roo   | chester   |  | 8-6   | Blι   | ue Cross Ar   | ena   | 11,051  |   |
|  |   |  |   |   |   |   |   |   |
| 2002 REGUL   | AR SEAS   | SON  |   |   |   |   |   |   |
|  |   |  |   |   |   |   |   |   |
| North  |   |  | DOT   | O.D.  | 05  | 0.4   |   | <b>4</b>  |
| North<br>Team  | <b>W</b>  | L  | PCT   | GB  | <b>GF</b>   | <b>GA</b>   | Home  | Away  |
| North<br>Team<br>Toronto   | 11  | 5  | .688  |   | 223   | 176   | 8-0   | 3-5   |
| North<br>Team<br>Toronto<br>Vancouver  | 11<br>10  | 5<br>6   | .688<br>.625  | 1   | 223<br>236  | 176<br>191  | 8-0<br>6-2  | 3-5<br>4-4  |
| North<br>Team<br>Toronto<br>Vancouver<br>Calgary   | 11  | 5<br>6<br>12   | .688<br>.625<br>.250  | 1<br>7  | 223<br>236<br>224   | 176<br>191<br>264   | 8-0<br>6-2<br>2-6   | 3-5<br>4-4<br>2-6   |
| North<br>Team<br>Toronto<br>Vancouver<br>Calgary<br>Ottawa   | 11<br>10<br>4   | 5<br>6   | .688<br>.625  | 1   | 223<br>236  | 176<br>191  | 8-0<br>6-2  | 3-5<br>4-4  |
| North<br>Team<br>Toronto<br>Vancouver<br>Calgary<br>Ottawa<br>Central  | 11<br>10<br>4<br>4  | 5<br>6<br>12<br>12   | .688<br>.625<br>.250<br>.250  | 1<br>7<br>7                                       | 223<br>236<br>224<br>202  | 176<br>191<br>264<br>245  | 8-0<br>6-2<br>2-6<br>1-7  | 3-5<br>4-4<br>2-6<br>3-5  |
| North Team Toronto Vancouver Calgary Ottawa Central Team   | 11<br>10<br>4<br>4  | 5<br>6<br>12<br>12   | .688<br>.625<br>.250<br>.250  | 1<br>7<br>7                                       | 223<br>236<br>224<br>202  | 176<br>191<br>264<br>245  | 8-0<br>6-2<br>2-6<br>1-7  | 3-5<br>4-4<br>2-6<br>3-5  |
| North<br>Team<br>Toronto<br>Vancouver<br>Calgary<br>Ottawa<br>Central<br>Team<br>Albany  | 11<br>10<br>4<br>4<br>4<br><b>W</b><br>14   | 5<br>6<br>12<br>12<br>12   | .688<br>.625<br>.250<br>.250<br><b>PCT</b><br>.875  | 1<br>7<br>7<br><b>GB</b>                          | 223<br>236<br>224<br>202<br><b>GF</b><br>250  | 176<br>191<br>264<br>245<br><b>GA</b><br>194  | 8-0<br>6-2<br>2-6<br>1-7<br><b>Home</b><br>7-1  | 3-5<br>4-4<br>2-6<br>3-5<br><b>Away</b><br>7-1                                      |
| North Team Toronto Vancouver Calgary Ottawa  Central Team Albany Rochester   | 11<br>10<br>4<br>4<br><b>W</b><br>14<br>13  | 5<br>6<br>12<br>12<br>12<br><b>L</b><br>2<br>3   | .688<br>.625<br>.250<br>.250<br>.250<br><b>PCT</b><br>.875<br>.813  | 1 7 7 7 <b>GB</b> 1                               | 223<br>236<br>224<br>202<br><b>GF</b><br>250<br>258   | 176<br>191<br>264<br>245<br><b>GA</b><br>194<br>200   | 8-0<br>6-2<br>2-6<br>1-7<br><b>Home</b><br>7-1<br>8-0   | 3-5<br>4-4<br>2-6<br>3-5<br><b>Away</b><br>7-1<br>5-3                               |
| North Team Toronto Vancouver Calgary Ottawa  Central Team Albany Rochester Buffalo   | 11<br>10<br>4<br>4<br>4<br><b>W</b><br>14   | 5<br>6<br>12<br>12<br>12<br><b>L</b><br>2<br>3<br>8  | .688<br>.625<br>.250<br>.250<br>.250<br>PCT<br>.875<br>.813<br>.500   | 1 7 7 7 <b>GB</b> 1 6                             | 223<br>236<br>224<br>202<br><b>GF</b><br>250<br>258<br>208  | 176<br>191<br>264<br>245<br><b>GA</b><br>194<br>200<br>212  | 8-0<br>6-2<br>2-6<br>1-7<br><b>Home</b><br>7-1<br>8-0<br>4-4  | 3-5<br>4-4<br>2-6<br>3-5<br><b>Away</b><br>7-1                                      |
| North Team Toronto Vancouver Calgary Ottawa  Central Team Albany Rochester   | 11<br>10<br>4<br>4<br><b>W</b><br>14<br>13<br>8   | 5<br>6<br>12<br>12<br>12<br><b>L</b><br>2<br>3   | .688<br>.625<br>.250<br>.250<br>.250<br><b>PCT</b><br>.875<br>.813  | 1 7 7 7 <b>GB</b> 1                               | 223<br>236<br>224<br>202<br><b>GF</b><br>250<br>258   | 176<br>191<br>264<br>245<br><b>GA</b><br>194<br>200   | 8-0<br>6-2<br>2-6<br>1-7<br><b>Home</b><br>7-1<br>8-0   | 3-5<br>4-4<br>2-6<br>3-5<br><b>Away</b><br>7-1<br>5-3<br>4-4                        |
| North Team Toronto Vancouver Calgary Ottawa  Central Team Albany Rochester Buffalo Montreal Columbus   | 11<br>10<br>4<br>4<br><b>W</b><br>14<br>13<br>8<br>8  | 5<br>6<br>12<br>12<br>12<br><b>L</b><br>2<br>3<br>8<br>8   | .688<br>.625<br>.250<br>.250<br><b>PCT</b><br>.875<br>.813<br>.500  | <br>1<br>7<br>7<br><b>GB</b><br><br>1<br>6<br>6   | 223<br>236<br>224<br>202<br><b>GF</b><br>250<br>258<br>208<br>236   | 176<br>191<br>264<br>245<br><b>GA</b><br>194<br>200<br>212<br>225   | 8-0<br>6-2<br>2-6<br>1-7<br><b>Home</b><br>7-1<br>8-0<br>4-4<br>4-4   | 3-5<br>4-4<br>2-6<br>3-5<br><b>Away</b><br>7-1<br>5-3<br>4-4<br>4-4                 |
| North Team Toronto Vancouver Calgary Ottawa  Central Team Albany Rochester Buffalo Montreal Columbus  East   | 11<br>10<br>4<br>4<br>4<br><b>W</b><br>14<br>13<br>8<br>8<br>8<br>5   | 5<br>6<br>12<br>12<br>12<br><b>L</b><br>2<br>3<br>8<br>8   | .688<br>.625<br>.250<br>.250<br>.250<br>PCT<br>.875<br>.813<br>.500<br>.500   | 1<br>7<br>7<br>7<br><b>GB</b><br>1<br>6<br>6<br>9 | 223<br>236<br>224<br>202<br><b>GF</b><br>250<br>258<br>208<br>236<br>198  | 176<br>191<br>264<br>245<br><b>GA</b><br>194<br>200<br>212<br>225<br>230  | 8-0<br>6-2<br>2-6<br>1-7<br><b>Home</b><br>7-1<br>8-0<br>4-4<br>4-4<br>2-6  | 3-5<br>4-4<br>2-6<br>3-5<br><b>Away</b><br>7-1<br>5-3<br>4-4<br>4-4<br>3-5          |
| North Team Toronto Vancouver Calgary Ottawa  Central Team Albany Rochester Buffalo Montreal Columbus  East Team  | 11<br>10<br>4<br>4<br><b>W</b><br>14<br>13<br>8<br>8  | 5<br>6<br>12<br>12<br>12<br><b>L</b><br>2<br>3<br>8<br>8   | .688<br>.625<br>.250<br>.250<br>.250<br>PCT<br>.875<br>.813<br>.500<br>.500<br>.313   | <br>1<br>7<br>7<br><b>GB</b><br><br>1<br>6<br>6   | 223<br>236<br>224<br>202<br><b>GF</b><br>250<br>258<br>208<br>236<br>198  | 176<br>191<br>264<br>245<br><b>GA</b><br>194<br>200<br>212<br>225<br>230  | 8-0<br>6-2<br>2-6<br>1-7<br><b>Home</b><br>7-1<br>8-0<br>4-4<br>4-4<br>2-6  | 3-5<br>4-4<br>2-6<br>3-5<br><b>Away</b><br>7-1<br>5-3<br>4-4<br>4-4<br>3-5          |
| North Team Toronto Vancouver Calgary Ottawa  Central Team Albany Rochester Buffalo Montreal Columbus  East Team Washington   | 11<br>10<br>4<br>4<br>4<br><b>W</b><br>14<br>13<br>8<br>8<br>5  | 5<br>6<br>12<br>12<br>12<br><b>L</b><br>2<br>3<br>8<br>8<br>11   | .688<br>.625<br>.250<br>.250<br>.250<br>PCT<br>.875<br>.813<br>.500<br>.500   | 1 7 7 7 <b>GB</b> — 1 6 6 9 <b>GB</b>             | 223<br>236<br>224<br>202<br><b>GF</b><br>250<br>258<br>208<br>236<br>198  | 176<br>191<br>264<br>245<br><b>GA</b><br>194<br>200<br>212<br>225<br>230  | 8-0<br>6-2<br>2-6<br>1-7<br><b>Home</b><br>7-1<br>8-0<br>4-4<br>4-4<br>2-6  | 3-5<br>4-4<br>2-6<br>3-5<br><b>Away</b><br>7-1<br>5-3<br>4-4<br>4-4<br>3-5          |
| North Team Toronto Vancouver Calgary Ottawa  Central Team Albany Rochester Buffalo Montreal Columbus  East Team  | 11<br>10<br>4<br>4<br>4<br><b>W</b><br>14<br>13<br>8<br>8<br>5  | 5<br>6<br>12<br>12<br>12<br><b>L</b><br>2<br>3<br>8<br>8<br>11   | .688<br>.625<br>.250<br>.250<br>.250<br>PCT<br>.875<br>.813<br>.500<br>.500<br>.313   | 1 7 7 7 <b>GB</b> — 1 6 6 9 <b>GB</b> — 9         | 223<br>236<br>224<br>202<br><b>GF</b><br>250<br>258<br>208<br>236<br>198  | 176<br>191<br>264<br>245<br><b>GA</b><br>194<br>200<br>212<br>225<br>230<br><b>GA</b><br>233                      | 8-0<br>6-2<br>2-6<br>1-7<br><b>Home</b><br>7-1<br>8-0<br>4-4<br>4-4<br>2-6  | 3-5<br>4-4<br>2-6<br>3-5<br><b>Away</b> 7-1 5-3 4-4 4-4 3-5                         |
| North Team Toronto Vancouver Calgary Ottawa  Central Team Albany Rochester Buffalo Montreal Columbus  East Team Washington Philadelphia  | 11<br>10<br>4<br>4<br>4<br><b>W</b><br>14<br>13<br>8<br>8<br>5<br><b>W</b><br>9<br>8                          | 5<br>6<br>12<br>12<br>12<br><b>L</b><br>2<br>3<br>8<br>8<br>11   | .688<br>.625<br>.250<br>.250<br>PCT<br>.875<br>.813<br>.500<br>.500<br>.313   | GB 1 6 6 9 GB 1                                   | 223<br>236<br>224<br>202<br><b>GF</b><br>250<br>258<br>208<br>236<br>198<br><b>GF</b><br>253<br>222                 | 176<br>191<br>264<br>245<br><b>GA</b><br>194<br>200<br>212<br>225<br>230<br><b>GA</b><br>233<br>237               | 8-0<br>6-2<br>2-6<br>1-7<br><b>Home</b><br>7-1<br>8-0<br>4-4<br>4-4<br>2-6<br><b>Home</b><br>6-2<br>6-2   | 3-5<br>4-4<br>2-6<br>3-5<br><b>Away</b> 7-1 5-3 4-4 4-4 3-5                         |
| North Team Toronto Vancouver Calgary Ottawa  Central Team Albany Rochester Buffalo Montreal Columbus  East Team Washington Philadelphia New Jersey New York  | 11<br>10<br>4<br>4<br>4<br><b>W</b><br>14<br>13<br>8<br>8<br>5<br><b>W</b><br>9<br>8<br>5                     | 5<br>6<br>12<br>12<br>12<br><b>L</b><br>2<br>3<br>8<br>8<br>11   | .688<br>.625<br>.250<br>.250<br>PCT<br>.875<br>.813<br>.500<br>.500<br>.313<br>PCT<br>.563<br>.500<br>.313                      | GB 1 6 6 9 GB 1 4                                 | 223<br>236<br>224<br>202<br><b>GF</b><br>250<br>258<br>208<br>236<br>198<br><b>GF</b><br>253<br>222<br>178          | 176<br>191<br>264<br>245<br><b>GA</b><br>194<br>200<br>212<br>225<br>230<br><b>GA</b><br>233<br>237<br>232        | 8-0<br>6-2<br>2-6<br>1-7<br><b>Home</b><br>7-1<br>8-0<br>4-4<br>4-4<br>2-6<br><b>Home</b><br>6-2<br>6-2<br>2-6  | 3-5<br>4-4<br>2-6<br>3-5<br><b>Away</b> 7-1 5-3 4-4 4-4 3-5 <b>Away</b> 3-5 2-6 3-5 |
| North Team Toronto Vancouver Calgary Ottawa  Central Team Albany Rochester Buffalo Montreal Columbus  East Team Washington Philadelphia New Jersey New York  PLAYOFFS  | 11<br>10<br>4<br>4<br>4<br><b>W</b><br>14<br>13<br>8<br>8<br>5<br><b>W</b><br>9<br>8<br>5<br>5                | 5<br>6<br>12<br>12<br>12<br><b>L</b><br>2<br>3<br>8<br>8<br>11<br><b>L</b><br>7<br>8                   | .688<br>.625<br>.250<br>.250<br>PCT<br>.875<br>.813<br>.500<br>.500<br>.313<br>PCT<br>.563<br>.500<br>.313                      | GB 1 6 6 9 GB 1 4                                 | 223<br>236<br>224<br>202<br><b>GF</b><br>250<br>258<br>208<br>236<br>198<br><b>GF</b><br>253<br>222<br>178          | 176<br>191<br>264<br>245<br><b>GA</b><br>194<br>200<br>212<br>225<br>230<br><b>GA</b><br>233<br>237<br>232        | 8-0<br>6-2<br>2-6<br>1-7<br><b>Home</b><br>7-1<br>8-0<br>4-4<br>4-4<br>2-6<br><b>Home</b><br>6-2<br>6-2<br>2-6  | 3-5<br>4-4<br>2-6<br>3-5<br><b>Away</b> 7-1 5-3 4-4 4-4 3-5 <b>Away</b> 3-5 2-6 3-5 |
| North Team Toronto Vancouver Calgary Ottawa Central Team Albany Rochester Buffalo Montreal Columbus East Team Washington Philadelphia New Jersey New York PLAYOFFS Divisional Sei  | 11<br>10<br>4<br>4<br>4<br><b>W</b><br>14<br>13<br>8<br>8<br>5<br><b>W</b><br>9<br>8<br>5<br>5                | 5<br>6<br>12<br>12<br>12<br><b>L</b><br>2<br>3<br>8<br>8<br>11<br><b>L</b><br>7<br>8                   | .688<br>.625<br>.250<br>.250<br>PCT<br>.875<br>.813<br>.500<br>.500<br>.313<br>PCT<br>.563<br>.500<br>.313                      | GB 1 6 6 9 GB 1 4                                 | 223<br>236<br>224<br>202<br><b>GF</b><br>250<br>258<br>208<br>236<br>198<br><b>GF</b><br>253<br>222<br>178          | 176<br>191<br>264<br>245<br><b>GA</b><br>194<br>200<br>212<br>225<br>230<br><b>GA</b><br>233<br>237<br>232        | 8-0<br>6-2<br>2-6<br>1-7<br><b>Home</b><br>7-1<br>8-0<br>4-4<br>4-4<br>2-6<br><b>Home</b><br>6-2<br>6-2<br>2-6  | 3-5<br>4-4<br>2-6<br>3-5<br><b>Away</b> 7-1 5-3 4-4 4-4 3-5 <b>Away</b> 3-5 2-6 3-5 |
| North Team Toronto Vancouver Calgary Ottawa  Central Team Albany Rochester Buffalo Montreal Columbus  East Team Washington Philadelphia New Jersey New York  PLAYOFFS  | 111<br>100<br>4 4<br>4<br><b>W</b><br>114<br>113<br>8 8<br>5<br>5<br><b>W</b><br>9 9 8<br>5 5                 | 5<br>6<br>12<br>12<br>12<br><b>L</b><br>2<br>3<br>8<br>8<br>11<br><b>L</b><br>7<br>8<br>11             | .688<br>.625<br>.250<br>.250<br>PCT<br>.875<br>.813<br>.500<br>.500<br>.313<br>PCT<br>.563<br>.500<br>.313                      | 1 7 7 7 GB — 1 6 6 6 9 GB — 1 4 4                 | 223<br>236<br>224<br>202<br><b>GF</b><br>250<br>258<br>208<br>236<br>198<br><b>GF</b><br>253<br>222<br>178<br>200   | 176<br>191<br>264<br>245<br><b>GA</b><br>194<br>200<br>212<br>225<br>230<br><b>GA</b><br>233<br>237<br>232<br>249 | 8-0<br>6-2<br>2-6<br>1-7<br><b>Home</b><br>7-1<br>8-0<br>4-4<br>4-4<br>2-6<br><b>Home</b><br>6-2<br>6-2<br>2-6<br>3-5                                 | 3-5<br>4-4<br>2-6<br>3-5<br><b>Away</b> 7-1 5-3 4-4 4-4 3-5 <b>Away</b> 3-5 2-6 3-5 |
| North Team Toronto Vancouver Calgary Ottawa  Central Team Albany Rochester Buffalo Montreal Columbus  East Team Washington Philadelphia New Jersey New York  PLAYOFFS Divisional Sei Opponents   | 111<br>110<br>4<br>4<br>4<br>W<br>114<br>113<br>8<br>8<br>8<br>5<br>5<br>W<br>9<br>9<br>8<br>5<br>5<br>5<br>9 | 5<br>6<br>12<br>12<br>12<br><b>L</b> 2<br>3<br>8<br>8<br>11<br><b>L</b> 7<br>8<br>11<br>11             | .688<br>.625<br>.250<br>.250<br>.250<br>PCT<br>.875<br>.813<br>.500<br>.500<br>.313<br>.500<br>.313<br>.500                     | 1 7 7 7 <b>GB</b> — 1 6 6 9 9 <b>GB</b> — 1 4 4   | 223<br>236<br>224<br>202<br><b>GF</b><br>250<br>258<br>208<br>236<br>198<br><b>GF</b><br>253<br>222<br>178<br>200   | 176<br>191<br>264<br>245<br><b>GA</b><br>194<br>200<br>212<br>225<br>230<br><b>GA</b><br>233<br>237<br>232<br>249 | 8-0<br>6-2<br>2-6<br>1-7<br><b>Home</b><br>7-1<br>8-0<br>4-4<br>4-4<br>2-6<br><b>Home</b><br>6-2<br>6-2<br>2-6<br>3-5                                 | 3-5<br>4-4<br>2-6<br>3-5<br><b>Away</b> 7-1 5-3 4-4 4-4 3-5 <b>Away</b> 3-5 2-6 3-5 |
| North Team Toronto Vancouver Calgary Ottawa Central Team Albany Rochester Buffalo Montreal Columbus East Team Washington Philadelphia New Jersey New York PLAYOFFS Divisional Set Opponents Washington d Rochester d. N  | 111<br>100<br>4 4 4<br>W 14<br>133<br>8 8 8 5 5<br>W 9 8 8 5 5 5  | 5<br>6<br>12<br>12<br>12<br><b>L</b> 2<br>3<br>8<br>8<br>11<br><b>L</b> 7<br>8<br>11<br>11             | .688<br>.625<br>.250<br>.250<br>.250<br>PCT<br>.875<br>.813<br>.500<br>.500<br>.313<br>.500<br>.313                             | 1 7 7 7 <b>GB</b> — 1 6 6 9 9 <b>GB</b> — 1 4 4   | 223<br>236<br>224<br>202<br><b>GF</b><br>250<br>258<br>208<br>236<br>198<br><b>GF</b><br>253<br>222<br>178<br>200   | 176<br>191<br>264<br>245<br><b>GA</b><br>194<br>200<br>212<br>225<br>230<br><b>GA</b><br>233<br>237<br>232<br>249 | 8-0<br>6-2<br>2-6<br>1-7<br><b>Home</b> 7-1 8-0 4-4 4-4 2-6 <b>Home</b> 6-2 6-2 2-6 3-5   | 3-5<br>4-4<br>2-6<br>3-5<br><b>Away</b> 7-1 5-3 4-4 4-4 3-5 <b>Away</b> 3-5 2-6 3-5 |
| North Team Toronto Vancouver Calgary Ottawa Central Team Albany Rochester Buffalo Montreal Columbus East Team Washington Philadelphia New Jersey New York PLAYOFFS Divisional Set Opponents Washington d Rochester d. N Divisional Fin   | 111<br>100<br>4 4 4<br>W 14<br>133<br>8 8 8 5 5<br>W 9 8 8 5 5 5  | 5<br>6<br>12<br>12<br>12<br><b>L</b> 2<br>3<br>8<br>8<br>11<br><b>L</b> 7<br>8<br>11<br>11             | .688<br>.625<br>.250<br>.250<br>.250<br>PCT<br>.875<br>.813<br>.500<br>.500<br>.313<br>.500<br>.313                             | 1 7 7 7 <b>GB</b> — 1 6 6 9 9 <b>GB</b> — 1 4 4   | 223<br>236<br>224<br>202<br><b>GF</b><br>250<br>258<br>208<br>236<br>198<br><b>GF</b><br>253<br>222<br>178<br>200   | 176<br>191<br>264<br>245<br><b>GA</b><br>194<br>200<br>212<br>225<br>230<br><b>GA</b><br>233<br>237<br>232<br>249 | 8-0<br>6-2<br>2-6<br>1-7<br><b>Home</b> 7-1 8-0 4-4 4-4 2-6 <b>Home</b> 6-2 6-2 2-6 3-5   | 3-5<br>4-4<br>2-6<br>3-5<br><b>Away</b> 7-1 5-3 4-4 4-4 3-5 <b>Away</b> 3-5 2-6 3-5 |
| North Team Toronto Vancouver Calgary Ottawa  Central Team Albany Rochester Buffalo Montreal Columbus  East Team Washington Philadelphia New Jersey New York  PLAYOFFS Divisional Set Opponents Washington d Rochester d. N Divisional Fin Opponents                                      | 111<br>100<br>4 4<br>4 4 W 114<br>113<br>8 8 8 5 5 W 9 9 8 8 5 5 5 Philade/ancouv.                            | 5<br>6<br>12<br>12<br>12<br><b>L</b><br>2<br>3<br>8<br>8<br>11<br>7<br>8<br>11<br>11                   | .688 .625 .250 .250  PCT .875 .813 .500 .500 .313  PCT .563 .500 .313 .313  Score 12-11 11-10 (OT)  Score                       | GB 1 6 6 9 9 GB 1 4 4 4                           | 223 236 224 202  GF 250 258 208 236 198  GF 253 222 178 200  Arena st Union Ce lie Cross And                        | 176<br>191<br>264<br>245<br><b>GA</b><br>194<br>200<br>212<br>225<br>230<br><b>GA</b><br>233<br>237<br>232<br>249 | 8-0<br>6-2<br>2-6<br>1-7<br><b>Home</b> 7-1 8-0 4-4 4-4 2-6 <b>Home</b> 6-2 6-2 2-6 3-5   | 3-5<br>4-4<br>2-6<br>3-5<br><b>Away</b> 7-1 5-3 4-4 4-4 3-5 <b>Away</b> 3-5 2-6 3-5 |
| North Team Toronto Vancouver Calgary Ottawa Central Team Albany Rochester Buffalo Montreal Columbus East Team Washington Philadelphia New Jersey New York PLAYOFFS Divisional Set Opponents Washington d Rochester d. N Divisional Fin   | 111 10 4 4 W 114 13 8 8 5 W 9 8 5 5 mifinals Philadi/ancouv als   | 5<br>6<br>12<br>12<br>12<br><b>L</b><br>2<br>3<br>8<br>8<br>11<br>7<br>8<br>11<br>11                   | .688<br>.625<br>.250<br>.250<br>PCT<br>.875<br>.813<br>.500<br>.500<br>.313<br>.500<br>.313<br>.313                             | 1 7 7 7 GBB 1 6 6 6 9 9 GB 1 4 4 4 Air Blu        | 223 236 224 202  GF 250 258 208 236 198  GF 253 222 178 200  Arena st Union Ce pe Cross Are  Arena                  | 176<br>191<br>264<br>245<br><b>GA</b><br>194<br>200<br>212<br>225<br>230<br><b>GA</b><br>233<br>237<br>232<br>249 | 8-0<br>6-2<br>2-6<br>1-7<br><b>Home</b> 7-1 8-0 4-4 4-4 2-6 <b>Home</b> 6-2 6-2 2-6 3-5   | 3-5<br>4-4<br>2-6<br>3-5<br><b>Away</b> 7-1 5-3 4-4 4-4 3-5 <b>Away</b> 3-5 2-6 3-5 |
| North Team Toronto Vancouver Calgary Ottawa Central Team Albany Rochester Buffalo Montreal Columbus East Team Washington Philadelphia New Jersey New York PLAYOFFS Divisional Set Opponents Washington d Rochester d. V Divisional Fin Opponents Toronto d. Wa Albany d. Roc             | 111 100 4 4 4 W 114 113 8 8 5 5 W 9 8 5 5 Philade/ancouv  | 5<br>6<br>12<br>12<br>12<br><b>L</b><br>2<br>3<br>8<br>8<br>11<br>11<br><b>L</b><br>7<br>8<br>11<br>11 | .688 .625 .250 .250  PCT .875 .813 .500 .500 .313 .313  PCT .563 .500 .313 .313  Score 12-11 11-10 (OT)  Score 12-11 (OT) 14-10 | 1 7 7 7 GBB 1 6 6 6 9 9 GB 1 4 4 4 Air Blu        | 223 236 224 202  GF 250 258 208 236 198  GF 253 222 178 200  Arena st Union Ce ue Cross Ari  Arena Canada Ce        | 176<br>191<br>264<br>245<br><b>GA</b><br>194<br>200<br>212<br>225<br>230<br><b>GA</b><br>233<br>237<br>232<br>249 | 8-0<br>6-2<br>2-6<br>1-7<br><b>Home</b> 7-1<br>8-0 4-4 4-4 2-6 <b>Home</b> 6-2 6-2 2-6 3-5  | 3-5<br>4-4<br>2-6<br>3-5<br><b>Away</b> 7-1 5-3 4-4 4-4 3-5 <b>Away</b> 3-5 2-6 3-5 |
| North Team Toronto Vancouver Calgary Ottawa Central Team Albany Rochester Buffalo Montreal Columbus East Team Washington Philadelphia New Jersey New York PLAYOFFS Divisional Set Opponents Washington d Rochester d. V. Divisional Fin Opponents Toronto d. Wa Albany d. Roc 2002 CHAMP | 111 100 4 4 4 W 114 113 8 8 5 5 W 9 8 5 5 Philade/ancouv  | 5<br>6<br>12<br>12<br>12<br><b>L</b><br>2<br>3<br>8<br>8<br>11<br>11<br><b>L</b><br>7<br>8<br>11<br>11 | .688 .625 .250 .250  PCT .875 .813 .500 .500 .313 .500 .313 .513  Score 12-11 11-10 (OT)  Score 12-11 (OT) 14-10                | 1 7 7 7 GBB 1 6 6 6 9 9 GB 1 4 4 4 Air Blu        | 223 236 224 202  GF 250 258 208 236 198  GF 253 222 178 200  Arena st Union Ce pe Cross Arena Canada Ce Pepsi Arena | 176<br>191<br>264<br>245<br><b>GA</b><br>194<br>200<br>212<br>225<br>230<br><b>GA</b><br>233<br>237<br>232<br>249 | 8-0<br>6-2<br>2-6<br>1-7<br><b>Home</b> 7-1 8-0 4-4 4-4 2-6 <b>Home</b> 6-2 6-2 2-6 3-5 <b>Attendance</b> 10,041 8,266 <b>Attendance</b> 14,442 5,074 | 3-5<br>4-4<br>2-6<br>3-5<br><b>Away</b> 7-1 5-3 4-4 4-4 3-5 <b>Away</b> 3-5 2-6 3-5 |
| North Team Toronto Vancouver Calgary Ottawa Central Team Albany Rochester Buffalo Montreal Columbus East Team Washington Philadelphia New Jersey New York PLAYOFFS Divisional Set Opponents Washington d Rochester d. V Divisional Fin Opponents Toronto d. Wa Albany d. Roc             | 111 10 4 4 W 114 13 8 8 5 W 9 8 5 5  whingtonester  IONSHI  | 5<br>6<br>12<br>12<br>12<br><b>L</b><br>2<br>3<br>8<br>8<br>11<br>11<br><b>L</b><br>7<br>8<br>11<br>11 | .688 .625 .250 .250  PCT .875 .813 .500 .500 .313 .313  PCT .563 .500 .313 .313  Score 12-11 11-10 (OT)  Score 12-11 (OT) 14-10 | GB 1 6 6 9 9 GB 1 4 4 4                           | 223 236 224 202  GF 250 258 208 236 198  GF 253 222 178 200  Arena st Union Ce ue Cross Ari  Arena Canada Ce        | 176<br>191<br>264<br>245<br><b>GA</b><br>194<br>200<br>212<br>225<br>230<br><b>GA</b><br>233<br>237<br>232<br>249 | 8-0<br>6-2<br>2-6<br>1-7<br><b>Home</b> 7-1<br>8-0 4-4 4-4 2-6 <b>Home</b> 6-2 6-2 2-6 3-5  | 3-5<br>4-4<br>2-6<br>3-5<br><b>Away</b> 7-1 5-3 4-4 4-4 3-5 <b>Away</b> 3-5 2-6 3-5 |

| AR SEA<br>W<br>11 | <b>L</b> 3   | PCT   | GB   | GF  | GA   | Home   | Away   |
|-------------------|--|---|--|---|--|--|--|
| 11                | 3  | 700   |  |   |  |  |  |
|                   | 0  | .786  |  | 168   | 125  | 6-1  | 5-2  |
| 10                | 4  | .714  | 1  | 205   | 177  | 6-1  | 4-3  |
| 10                | 4  | .714  | 1  | 198   | 159  | 6-1  | 4-3  |
|                   |  |   |  |   |  |  | 5-2  |
|                   |  |   |  |   |  |  | 4-3  |
|                   |  |   |  |   |  |  | 3-4  |
|                   |  |   |  |   |  |  | 2-5  |
|                   |  |   |  |   |  |  | 2-5<br>1-6   |
| 1                 | 13   | .071  | 10   | 144   | 220  | 0-1  | 1-0  |
|                   |  | Score   |  | Arena   |  | Attendance   |  |
| . Roch            | ester  | 12-11   | Firs   |   | nter   |  |  |
|                   |  | 10-9  | Air  | Canada Ce   | entre  | 14,442   |  |
| IONSH             | IP GAME  |   |  |   |  |  |  |
|                   |  | Score   |  | Arena   |  | Attendance   |  |
| . Toron           | ito  | 9-8   | Air  | Canada Ce   | entre  | 19,409   |  |
| AR SEA            | SON  |   |  |   |  |  |  |
| W                 | L  | PCT   | GB   | GF  | GA   | Home   | Away   |
| 9                 | 3  | .750  |  | 162   | 130  | 5-1  | 4-2  |
| 8                 | 4  | .667  | 1  | 202   | 194  | 5-1  | 3-3  |
| 8                 |  | .667  | 1  | 187   | 149  |  | 3-3  |
|                   |  |   |  |   |  |  | 3-3  |
|                   |  |   |  |   |  |  | 2-4  |
|                   |  |   |  |   |  |  | 2-4  |
|                   |  |   |  |   |  |  | 1-5<br>0-6   |
| 1                 | 11   | .003  | 0  | 133   | 201  | 1-0  | 0-0  |
|                   |  | Cooro   |  | Arono   |  | Attendance   |  |
| ladalnk           | nia  |   | Man  |   | rdane  |  |  |
|                   | IIa  | 15-11   |  |   |  | 7,873  |  |
| IONSH             | IP GAME  |   |  |   |  |  |  |
|                   |  | Score   |  | Arena   |  | Attendance   |  |
| chester           | •  | 14-13   | Мар  | le Leaf Gai   | rdens  | 14,211   |  |
| AR SEA            | SON  |   |  |   |  |  |  |
| W                 | L  | PCT   | GB   | GF  | GA   | Home   | Away   |
| 9                 | 3  | .750  |  | 157   | 139  | 6-0  | 3-3  |
| 8                 |  | .667  |  |   | 175  |  | 3-3  |
|                   |  |   |  |   |  |  | 4-2  |
|                   |  |   |  |   |  |  | 1-5  |
|                   |  |   |  |   |  |  | 3-3  |
|                   |  |   |  |   |  |  | 3-3<br>0-6   |
| J                 | Э  | .200  | U  | 101   | 190  | J*J  | 0-0  |
|                   |  | Score   |  | Arena   |  | Attendance   |  |
| ladelph           | nia  | 13-2  | Map  |   | rdens  | 12,026   |  |
|                   |  | 14-12   |  |   |  | 6,325  |  |
| IONSH             | IP GAME  |   |  |   |  |  |  |
|                   |  |   |  |   |  |  |  |
| chester           |  | <b>Score</b> 13-10  |  | Arena<br>le Leaf Gai  |  | Attendance<br>15,691   |  |
| i .               | 9 8 6 5 3 1 1 I. Rocchi shingto lonsh I. Toror lonsh II. II. III. lonsh II | 9 5 8 6 6 6 8 5 9 3 11 1 13 13 13 14 13 13 14 13 15 14 15 15 16 6 6 6 6 6 6 6 6 6 6 6 6 6 6 6 | 9 5 .643 8 6 .571 6 8 .429 5 9 .357 3 11 .214 1 13 .071  Score  I. Rochester 12-11 shington 10-9  IONSHIP GAME  I. Toronto 9-8  AR SEASON W L PCT 9 3 .750 8 4 .667 7 5 .583 6 6 .500 6 6 6 .500 6 6 6 .500 3 9 .250 1 11 .083  Score chester 14-13  AR SEASON W L PCT 9 3 .750 8 4 .667 7 5 .583 6 6 .500 6 6 .500 6 6 .500 6 7 5 .583 6 6 .500 6 6 6 .500 8 4 .667 7 5 .583 6 6 .500 8 4 .667 7 5 .583 6 6 .500 8 4 .667 7 5 .583 6 6 .500 6 6 6 .500 8 4 .667 7 5 .583 6 6 .500 8 4 .667 7 5 .583 6 6 .500 8 4 .667 7 5 .583 8 4 .667 8 4 .667 9 3 .750 8 4 .667 5 7 .417 4 8 .333 3 9 .250  Score  iladelphia 13-2 | 9 5 .643 2 8 6 .571 3 6 8 .429 5 5 9 .357 6 3 11 .214 8 1 13 .071 10    Score | 9 5 643 2 226 8 6 .571 3 248 6 8 .429 5 179 5 9 .357 6 152 3 11 .214 8 134 1 13 .071 10 144    Score | 9 5 6.43 2 226 204 8 6 .571 3 248 218 6 8 .429 5 179 181 5 9 .357 6 152 169 3 11 .214 8 134 201 1 13 .071 10 144 220  Score Arena H. Rochester 12-11 First Union Center Air Canada Centre  H. Toronto 9-8 Air Canada Centre  AR SEASON W L PCT GB GF GA 9 3 .750 162 130 8 4 .667 1 202 194 8 4 .667 1 187 149 7 5 .583 2 172 165 6 6 .500 3 169 160 6 6 6 .500 3 169 160 6 6 6 .500 3 184 164 3 9 .250 6 152 194 1 11 .083 8 135 207  Score Arena H. SEASON W L PCT GB GF GA 9 3 .750 157 139 8 4 .667 1 187 149 1 11 .083 8 135 207  Score Arena HONSHIP GAME Chester 14-13 Maple Leaf Gardens HSBC Arena HSBC Arena  HONSHIP GAME Chester 14-13 Maple Leaf Gardens HSBC Arena  HONSHIP GAME Chester 14-13 Maple Leaf Gardens HSBC Arena  HONSHIP GAME Chester 14-13 Maple Leaf Gardens HSBC Arena  HONSHIP GAME Chester 14-13 Maple Leaf Gardens HSBC Arena  HONSHIP GAME Chester 14-13 Maple Leaf Gardens HSBC Arena  HONSHIP GAME Chester 14-13 Maple Leaf Gardens HSBC Arena  HONSHIP GAME Chester 14-13 Maple Leaf Gardens HSBC Arena  HONSHIP GAME Chester 14-13 Maple Leaf Gardens HSBC Arena  HAR SEASON  W L PCT GB GF GA 9 3 .750 157 139 8 4 .667 1 211 175 8 4 .667 1 169 160 5 7 .417 4 153 153 5 7 .417 4 149 156 4 8 .333 5 158 177 3 9 .250 6 161 198  Score Arena  Halladelphia 13-2 Maple Leaf Gardens Baltimore Arena | 9 5 643 2 226 204 4-3 8 6 .571 3 248 218 4-3 6 8 .429 5 179 181 3-4 5 9 .357 6 152 169 3-4 3 11 .214 8 134 201 1-6 1 13 .071 10 144 220 0-7    Score |

|                                  |           |           |                |        | —                       |          |                 |      |
|----------------------------------|-----------|-----------|----------------|--------|-------------------------|----------|-----------------|------|
| 1998 REGUL                       | AR SEA    | SON       |                |        |                         |          |                 |      |
| Team                             | W         | L         | PCT            | GB     | GF                      | GA       | Home            | Away |
| Philadelphia                     | 9         | 3         | .750           |        | 166                     | 148      | 3-3             | 6-0  |
| Baltimore                        | 8         | 4         | .667           | 1      | 184                     | 160      | 4-2             | 4-2  |
| Rochester                        | 6         | 6         | .500           | 3      | 168                     | 159      | 3-3             | 3-3  |
| Buffalo                          | 6         | 6         | .500           | 3      | 166                     | 171      | 4-2             | 2-4  |
| Ontario                          | 6         | 6         | .500           | 3      | 165                     | 157      | 4-2             | 2-4  |
| New York                         | 5         | 7         | .417           | 4      | 167                     | 165      | 3-3             | 2-4  |
| Syracuse                         | 2         | 10        | .167           | 7      | 163                     | 219      | 2-4             | 0-6  |
| PLAYOFFS                         |           |           |                |        |                         |          |                 |      |
| Opponents                        |           |           | Score          |        | Arena                   |          | Attendance      |      |
| Philadelphia d                   | d. Buffa  | ılo       | 17-12          | Cor    | eStates Ce              | enter    | 9.795           |      |
| Baltimore d. F                   |           |           | 15-14          | Ва     | Itimore Ar              | ena      | 3,427           |      |
| 1998 CHAMP                       | IONGL     | IID CEDIE | e (DEST O      | E 2)   |                         |          |                 |      |
| Opponents                        | IUNSH     | IIP SERIE | Score          | r 3)   | Arena                   |          | Attendance      |      |
| Philadelphia d                   | l Raltir  | more      | 16-12          | Con    | eStates Ce              | ntor     | 9.860           |      |
| Philadelphia c                   |           |           | 17-12          |        | ltimore Ar              |          | 3,137           |      |
| i illiaacipilla c                | i. Daitii | nore      | 11 12          | Ба     | itili ilore 7 ti        | cria     | 0,101           |      |
| 1997 REGUL/                      | AR SEA    | SON       |                |        |                         |          |                 |      |
| Team                             | W         | L         | PCT            | GB     | GF                      | GA       | Home            | Away |
| Philadelphia                     | 7         | 3         | .700           |        | 137                     | 115      | 3-2             | 4-1  |
| New York                         | 6         | 4         | .600           | 1      | 134                     | 127      | 4-1             | 2-3  |
| Buffalo                          | 6         | 4         | .600           | 1      | 158                     | 153      | 3-2             | 3-2  |
| Rochester                        | 5         | 5         | .500           | 2      | 156                     | 136      | 2-3             | 3-2  |
| Boston                           | 4         | 6         | .400           | 3      | 120                     | 135      | 3-2             | 1-4  |
| Baltimore                        | 2         | 8         | .200           | 5      | 125                     | 165      | 1-4             | 1-4  |
|                                  |           |           |                |        |                         |          |                 |      |
| PLAYOFFS                         |           |           | 0              |        | A                       |          | A44             |      |
| Opponents                        | ماه ما م  | منطما     | Score          | 0.00   | Arena                   | +        | Attendance      |      |
| Rochester d. I<br>Buffalo d. Nev |           | eipnia    | 15-13<br>19-10 |        | eStates Ce<br>ne Midlan |          | 9,372<br>12.115 |      |
| bullalo u. Nev                   | V YOLK    |           | 19-10          | IVIdii | ne muan                 | J Alelia | 12,113          |      |
| 1997 CHAMP                       | IONSH     | IIP GAME  |                |        |                         |          |                 |      |
| Opponents                        |           | 07        | Score          |        | Arena                   |          | Attendance      |      |
| Rochester d. I                   | Buffalo   |           | 15-12          | Mari   | ne Midlan               | d Arena  | 18,055          |      |
|                                  |           |           |                |        |                         |          |                 |      |
| 1996 REGUL/                      |           |           |                |        |                         |          |                 |      |
| Team                             | W         | L         | PCT            | GB     | GF                      | GA       | Home            | Away |
| Buffalo                          | 8         | 2         | .800           |        | 172                     | 127      | 3-2             | 5-0  |
| Philadelphia                     | 8         | 2         | .800           |        | 165                     | 114      | 4-1             | 4-1  |
| Boston                           | 6         | 4         | .600           | 2      | 146                     | 113      | 4-1             | 2-3  |
| Rochester                        | 6         | 4         | .600           | 2      | 148                     | 137      | 4-1             | 2-3  |
| Baltimore                        | 4         | 6         | .400           | 4      | 144                     | 163      | 3-2             | 1-4  |
| New York                         | 3         | 7         | .300           | 5      | 125                     | 144      | 2-3             | 1-4  |
| Charlotte                        | 0         | 10        | .000           | 8      | 85                      | 186      | 0-5             | 0-5  |
| <b>PLAYOFFS</b>                  |           |           |                |        |                         |          |                 |      |
| Opponents                        |           |           | Score          |        | Arena                   |          | Attendance      |      |
| Buffalo d. Roo                   | chester   |           | 18-10          | Mem    | norial Audi             | torium   | 14,435          |      |
| Philadelphia o                   | I. Bosto  | on        | 10-8           |        | Spectrum                | ı        | 12,092          |      |
| 1996 CHAMP                       | IONSH     | IIP GAME  |                |        |                         |          |                 |      |
| Opponents                        |           |           | Score          |        | Arena                   |          | Attendance      |      |
| Buffalo d. Phi                   | ladelph   | iia       | 15-10          | Mem    | norial Audi             | torium   | 16,230          |      |
|                                  |           |           |                |        |                         |          | •               |      |

| 1995 REGUL                       | AR SEA      | SON    |                    |     |                              |           |            |            |
|----------------------------------|-------------|--------|--------------------|-----|------------------------------|-----------|------------|------------|
| Team                             | W           | L      | PCT                | GB  | GF                           | GA        | Home       | Away       |
| Philadelphia                     | 7           | 1      | .875               |     | 115                          | 94        | 4-0        | 3-1        |
| Boston                           | 5           | 3      | .625               | 2   | 93                           | 91        | 2-2        | 3-1        |
| Rochester                        | 4           | 4      | .500               | 3   | 97                           | 94        | 3-1        | 1-3        |
| Buffalo                          | 3           | 5      | .375               | 4   | 109                          | 108       | 2-2        | 1-3        |
| Baltimore                        | 3           | 5      | .375               | 4   | 98                           | 117       | 2-2        | 1-3        |
| New York                         | 2           | 6      | .250               | 5   | 83                           | 93        | 1-3        | 1-3        |
| PLAY0FFS                         |             |        |                    |     |                              |           |            |            |
| Opponents                        |             |        | Score              |     | Arena                        |           | Attendance |            |
| Philadelphia o                   |             | lo     | 19-16              |     | norial Audit                 |           | 10,557     |            |
| Rochester d.                     | Boston      |        | 10-8               | V   | Var Memori                   | al        | 7,024      |            |
| 1995 CHAMP                       | PIONSH      | IP GAM | ΙE                 |     |                              |           |            |            |
| Opponents                        |             |        | Score              |     | Arena                        |           | Attendance |            |
| Philadelphia o                   | d. Roch     | ester  | 15-14 (OT)         |     | Spectrum                     |           | 14,824     |            |
| 1994 REGUL                       |             | SON    |                    |     |                              |           |            |            |
| National Divi<br>Team            | SION<br>W   | L      | PCT                | GB  | GF                           | GA        | Home       | Away       |
| Buffalo                          | 6           | 2      | .714               |     | 121                          | 99        | 3-1        | 3-1        |
| Detroit                          | 5           | 3      | .625               | 1   | 94                           | 95        | 3-1        | 2-2        |
| Boston                           | 4           | 4      | .500               | 2   | 93                           | 91        | 1-3        | 3-1        |
| American Div                     |             |        | .000               | -   | 30                           | 51        | . 0        | ٠.         |
| Team                             | W           | L      | PCT                | GB  | GF                           | GA        | Home       | Away       |
| Philadelphia                     | 6           | 2      | .714               |     | 127                          | 89        | 4-0        | 2-2        |
| New York                         | 2           | 6      | .250               | 4   | 81                           | 102       | 2-2        | 0-4        |
| Baltimore                        | 1           | 7      | .125               | 5   | 93                           | 133       | 1-3        | 0-4        |
| PLAY0FFS                         |             |        |                    |     |                              |           |            |            |
| Opponents                        |             |        | Score              |     | Arena                        |           | Attendance |            |
| Buffalo d. Det                   |             |        | 16-10              | Men | norial Audit                 |           | 15,836     |            |
| Philadelphia o                   | d. New '    | York   | 17-7               |     | Spectrum                     |           | 10,794     |            |
| 1994 CHAMP                       | PIONSH      | IP GAM |                    |     | A                            |           | Attendance |            |
| <b>Opponents</b><br>Philadelphia | d. Buffa    | lo     | <b>Score</b> 26-15 | Men | <b>Arena</b><br>norial Audit | orium     | 16,284     |            |
| 1993 REGUL                       | AR SEA      | SON    |                    |     |                              |           |            |            |
| National Divi                    |             |        |                    |     |                              |           |            |            |
| Team                             | W           | L      | PCT                | GB  | GF                           | GA        | Home       | Away       |
| Buffalo                          | 8           | 0      | 1.000              |     | 143                          | 108       | 4-0        | 4-0        |
| Detroit                          | 3           | 5      | .375               | 5   | 109                          | 122       | 2-2        | 1-3        |
| Boston                           | 2           | 6      | .250               | 6   | 93                           | 108       | 2-2        | 0-4        |
| Pittsburgh                       | 1           | 7      | .125               | 7   | 97                           | 108       | 1-3        | 0-4        |
| American Div                     | vision<br>W |        | DOT                | CD  | 05                           | CA        | Hama       | A          |
| Team                             |             | L      | PCT                | GB  | <b>GF</b>                    | GA        | Home       | Away       |
| Philadelphia                     | 7           | 1      | .875               |     | 121                          | 86        | 4-0        | 3-1        |
| New York                         | 5           | 3      | .625               | 2   | 88<br>122                    | 89<br>147 |            | 2-2<br>1-3 |
| Baltimore                        | 2           | 6      | .250               | 5   | IZZ                          | 147       | 1-3        | 1-3        |
| PLAYOFFS<br>Divisional Se        | mifinal     | s      |                    |     |                              |           |            |            |
| Opponents                        |             |        | Score              |     | Arena                        |           | Attendance |            |
| Boston d. Det                    | roit        |        | 18-5               | В   | oston Gard                   | en        | 3,182      |            |
| New York d. E                    |             | re     | 10-9               |     | ssau Colise                  |           | 5,877      |            |
| Divisional Fir                   | nals        |        |                    |     |                              |           |            |            |
| Opponents                        |             |        | Score              |     | Arena                        |           | Attendance |            |
| Buffalo d. Bos                   |             |        | 12-10              | Men | norial Audit                 | orium     | 16,325     |            |
| Philadelphia o                   | d. New '    | York   | 17-9               |     | Spectrum                     |           | 13,380     |            |
| 1993 CHAMP                       | PIONSH      | IP GAM | ΙE                 |     |                              |           |            |            |
| Opponents                        |             |        | Score              |     | Arena                        |           | Attendance |            |
| Buffalo d. Phi                   | Iadelph     | ıa     | 13-12              | Men | norial Audit                 | orium     | 16,325     |            |

| 1992 REGULA<br>National Divis   |          | SON     |                       |        |                        |   |                      |            |
|---------------------------------|----------|---------|-----------------------|--------|------------------------|---|----------------------|------------|
| Team                            | W        | L       | PCT                   | GB     | GF                     | GA                                      | Home                 | Away       |
| Detroit                         | 6        | 2       | .750                  |        | 140                    | 107                                     | 2-2                  | 4-0        |
| Buffalo<br>Boston               | 5<br>3   | 3<br>5  | .625<br>.375          | 1<br>3 | 161<br>101             | 125<br>116                              | 2-2<br>2-2           | 3-1<br>1-3 |
| Pittsburgh                      | 3        | 5       | .375                  | 3      | 97                     | 121                                     | 2-2                  | 1-3        |
| American Div                    | icion    |         |                       |        |                        |   |                      |            |
| Team                            | W        | L       | PCT                   | GB     | GF                     | GA                                      | Home                 | Away       |
| New York                        | 5        | 3       | .625                  |        | 104                    | 101                                     | 3-1                  | 2-2        |
| Philadelphia                    | 3        | 5       | .375                  | 2      | 106                    | 109                                     | 1-3                  | 2-2        |
| Baltimore                       | 3        | 5       | .375                  | 2      | 117                    | 147                                     | 2-2                  | 1-3        |
| PLAYOFFS                        |          |         |                       |        |                        |   |                      |            |
| Divisional Se                   | mifinals | S       | Score                 |        | Arena                  |   | Attendance           |            |
| <b>Opponents</b> Buffalo d. Bos | ton      |         | 22-16                 | Mei    | morial Audito          | rium                                    | 15,603               |            |
| Philadelphia d                  |          | nore    | 14-12                 | 14101  | Spectrum               | ,,,,,,,,,,,,,,,,,,,,,,,,,,,,,,,,,,,,,,, | 10,185               |            |
| Divisional Fin                  | als      |         |                       |        |                        |   |                      |            |
| Opponents                       |          |         | Score                 |        | Arena                  |   | Attendance           |            |
| Buffalo d. Det                  |          |         | 19-16                 |        | oe Louis Arer          |   | 4,136                |            |
| Philadelphia d                  | l. New Y | 'ork    | 8-6                   | Na     | assau Coliseu          | ım                                      | 9,678                |            |
| 1992 CHAMP                      | IONSH    | IP GAME |                       |        |                        |   |                      |            |
| Opponents                       |          | _       | Score                 |        | Arena                  |   | Attendance           |            |
| Buffalo d. Phil                 | iadeipni | а       | 11-10 (OT)            |        | Spectrum               |   | 13,572               |            |
| 1991 REGULA<br>National Divis   |          | SON     |                       |        |                        |   |                      |            |
| Team                            | W        | L       | PCT                   | GB     | GF                     | GA                                      | Home                 | Away       |
| Detroit                         | 8        | 2       | .800                  |        | 184                    | 136                                     | 4-1                  | 4-1        |
| Pittsburgh<br>New England       | 3<br>3   | 7<br>7  | .300<br>.300          | 5<br>5 | 125<br>109             | 158<br>136                              | 1-4<br>2-3           | 2-3<br>1-4 |
| American Div                    |          | ,       | .000                  | Ü      | 103                    | 100                                     | 20                   | 1 7        |
| Team                            | W        | L       | PCT                   | GB     | GF                     | GA                                      | Home                 | Away       |
| Baltimore                       | 6        | 4       | .600                  |        | 156                    | 157                                     | 3-2                  | 3-2        |
| New York                        | 5        | 5       | .500                  | 1      | 146                    | 131                                     | 3-2                  | 2-3        |
| Philadelphia                    | 5        | 5       | .500                  | 1      | 129                    | 131                                     | 3-2                  | 2-3        |
| 1991 CHAMP                      | IONSH    | IP GAME |                       |        |                        |   |                      |            |
| Opponents                       |          |         | <b>Score</b><br>14-12 | D      | Arena                  |   | Attendance           |            |
| Detroit d. Balt                 | imore    |         | 14-12                 | D      | altimore Arer          | Id                                      | 10,814               |            |
| 1990 REGUL                      | AR SEA   | SON     |                       |        |                        |   |                      |            |
| Team                            | W        | L       | PCT                   | GB     | GF                     | GA                                      | Home                 | Away       |
| New England                     |          | 2       | .750                  |        | 98                     | 80                                      | 3-1                  | 3-1        |
| Philadelphia<br>New York        | 6<br>4   | 2<br>4  | .750<br>.500          | 2      | 89<br>77               | 82<br>78                                | 3-1<br>1-3           | 3-1<br>3-1 |
| Baltimore                       | 4        | 4       | .500                  | 2      | 96                     | 95                                      | 2-2                  | 2-2        |
| Pittsburgh                      | 3        | 5       | .375                  | 3      | 86                     | 86                                      | 2-2                  | 1-3        |
| Detroit                         | 1        | 7       | .125                  | 5      | 89                     | 111                                     | 1-3                  | 0-4        |
| PLAYOFFS                        |          |         |                       |        |                        |   |                      |            |
| Opponents                       |          |         | Score                 |        | Arena                  |   | Attendance           |            |
| Philadelphia d                  | I. New Y | 'ork    | 9-8                   |        | Spectrum               |   | 13,552               |            |
| 1990 NLL CH                     | AMPI0    | NSHIP ( |                       |        |                        |   |                      |            |
| Opponents Phil. d. New E        | naland   |         | <b>Score</b><br>17-7  | Wa     | Arena<br>rcester Centr | rum                                     | Attendance<br>11,479 |            |
| FIIII. U. NEW E                 | nyidilü  |         | 17-7                  | VVO    | וטבאנכו טפוונו         | uIII                                    | 11,419               |            |

| 1989 REGULA   | AR SEA<br>W | SON<br>L | PCT                       | GB  | GF                           | GA   | Home                 | Away |
|---|-------------|----------|---------------------------|-----|------------------------------|------|----------------------|------|
| Philadelphia  | 6           | 2        | .750                      |     | 122                          | 96   | 4-0                  | 2-2  |
| Detroit   | 6           | 2        | .750                      |     | 104                          | 87   | 3-1                  | 3-1  |
| New York  | 6           | 2        | .750                      |     | 103                          | 87   | 2-2                  | 4-0  |
| Baltimore   | 4           | 4        | .500                      | 2   | 99                           | 96   | 1-3                  | 3-1  |
| New England   | 1           | 7        | .125                      | 5   | 70                           | 110  | 0-4                  | 1-3  |
| Washington  | 1           | 7        | .125                      | 5   | 80                           | 102  | 0-4                  | 1-3  |
| PLAYOFFS<br>Opponents<br>New York d. D<br>*Philadelphia |             | es Bye*  | <b>Score</b><br>9-8 (20T) | Jı  | <b>Arena</b><br>oe Louis Are | na   | Attendance<br>8,319  |      |
| 1990 NLL CH   | AMP10       | NSHIP (  | GAME                      |     |                              |      |                      |      |
| <b>Opponents</b><br>Philadelphia o                      | l. New '    | York     | <b>Score</b> 11-10        |     | <b>Arena</b><br>Spectrum     |      | Attendance<br>16,042 |      |
| 1988 REGUL  | AR SEA      | SON      |                           |     |                              |      |                      |      |
| Team  | W           | L        | PCT                       | GB  | GF                           | GA   | Home                 | Away |
| Washington  | 6           | 2        | .750                      |     | 121                          | 119  | 4-0                  | 2-2  |
| New Jersey  | 5           | 3        | .625                      | 1   | 127                          | 112  | 3-1                  | 2-2  |
| Philadelphia  | 3           | 5        | .375                      | 3   | 97                           | 90   | 2-2                  | 1-3  |
| Baltimore   | 2           | 6        | .250                      | 4   | 98                           | 122  | 2-2                  | 0-4  |
| <b>PLAYOFFS</b>   |             |          |                           |     |                              |      |                      |      |
| Opponents   |             |          | Score                     |     | Arena                        |      | Attendance           |      |
| New Jersey d<br>*Washington                             |             |          | 12-10                     | Mea | adowlands A                  | rena | 4,118                |      |
| 1988 NLL CH   | AMPIO       | NSHIP (  | GAME                      |     |                              |      |                      |      |
| Opponents   |             |          | Score                     |     | Arena                        |      | Attendance           |      |
| New Jersey d  | . Washi     | ngton    | 17-16                     | (   | Capital Centi                | e    | 8,215                |      |
| 1987 REGUL/   |             |          |                           |     |                              |      |                      |      |
| Team  | W           | L        | PCT                       | GB  | GF                           | GA   | Home                 | Away |
| New Jersey  | 5           | 1        | .833                      |     | 88                           | 75   | 3-0                  | 2-1  |
| Philadelphia  | 3           | 3        | .500                      | 2   | 86                           | 82   | 2-1                  | 1-2  |
| Washington  | 2           | 4        | .333                      | 3   | 83                           | 97   | 1-2                  | 1-2  |
| Baltimore   | 2           | 4        | .333                      | 3   | 79                           | 82   | 1-2                  | 1-2  |
| PLAYOFFS  |             |          |                           |     |                              |      |                      |      |
| Opponents   |             |          | Score                     |     | Arena                        |      | Attendance           |      |
| Baltimore d. N  |             | ,        | 14-9                      | Mea | adowlands A                  | rena | 9,015                |      |
| Washington d  | . Philac    | lelphia  | 20-15                     |     | Spectrum                     |      | 8,027                |      |
| 1987 NLL CH   | AMP10       | NSHIP (  |                           |     |                              |      |                      |      |
| Opponents   |             |          | Score                     |     | Arena                        |      | Attendance           |      |
| Baltimore d. V  | Vashing     | gton     | 11-10                     | (   | Capital Cente                | er   | 7,019                |      |
|   |             |          |                           |     |                              |      |                      |      |
|   |             |          |                           |     |                              |      |                      |      |

### **KNIGHTHAWKS YEAR-BY-YEAR RECORDS**

|         |     | HOME |    |     | AWAY |    | 0   | VERAL | .L  |       |       |                    |                     |
|---------|-----|------|----|-----|------|----|-----|-------|-----|-------|-------|--------------------|---------------------|
| Season  | GP  | W    | L  | GP  | W    | L  | GP  | W     | L   | GF    | GA    | Finished           | Playoffs            |
| 1995    | 4   | 3    | 1  | 4   | 1    | 3  | 8   | 4     | 4   | 97    | 94    | Third Place        | Lost Final          |
| 1996    | 5   | 4    | 1  | 5   | 2    | 3  | 10  | 6     | 4   | 148   | 137   | Tied for Third     | Lost Semifinal      |
| 1997    | 5   | 2    | 3  | 5   | 3    | 2  | 10  | 5     | 5   | 156   | 135   | Fourth Place       | Champions           |
| 1998    | 6   | 3    | 3  | 6   | 3    | 3  | 12  | 6     | 6   | 168   | 159   | Tied for Third     | Lost Semifinal      |
| 1999    | 6   | 4    | 2  | 6   | 4    | 2  | 12  | 8     | 4   | 169   | 160   | Tied for Second    | Lost Final          |
| 2000    | 6   | 5    | 1  | 6   | 3    | 3  | 12  | 8     | 4   | 187   | 149   | Third Place        | Lost Final          |
| 2000-01 | 7   | 6    | 1  | 7   | 4    | 3  | 14  | 10    | 4   | 198   | 159   | Tied for Second    | Lost Semifinal      |
| 2001-02 | 8   | 8    | 0  | 8   | 5    | 3  | 16  | 13    | 3   | 258   | 200   | Second in Division | Lost Semifinal      |
| 2002-03 | 8   | 6    | 2  | 8   | 6    | 2  | 16  | 12    | 4   | 214   | 173   | First overall      | Lost Final          |
| 2003-04 | 8   | 6    | 2  | 8   | 2    | 6  | 16  | 8     | 8   | 173   | 186   | Third Place        | Lost First Round    |
| 2005    | 8   | 5    | 3  | 8   | 5    | 3  | 16  | 10    | 6   | 193   | 179   | Third Place        | Lost Semifinal      |
| 2006    | 8   | 6    | 2  | 8   | 3    | 5  | 16  | 9     | 7   | 196   | 170   | Third Place        | Lost Division Final |
| 2007    | 8   | 8    | 0  | 8   | 6    | 2  | 16  | 14    | 2   | 249   | 194   | First Place        | Champions           |
| 2008    | 8   | 4    | 4  | 8   | 4    | 4  | 16  | 8     | 8   | 197   | 171   | Fifth Place        | Did not Qualify     |
| 2009    | 8   | 6    | 2  | 8   | 1    | 7  | 16  | 7     | 9   | 169   | 197   | Fourth Place       | Lost Semifinal      |
| 2010    | 8   | 4    | 4  | 8   | 3    | 5  | 16  | 7     | 9   | 155   | 181   | Fifth Place        | Did not Qualify     |
| 2011    | 8   | 4    | 4  | 8   | 6    | 2  | 16  | 10    | 6   | 176   | 159   | Third Place        | Lost Semifinal      |
| 2012    | 8   | 5    | 3  | 8   | 2    | 6  | 16  | 7     | 9   | 191   | 197   | Second Place       | Champions           |
| 2013    | 8   | 3    | 5  | 8   | 5    | 3  | 16  | 8     | 8   | 179   | 165   | Second Place       | Champions           |
| 2014    | 9   | 8    | 1  | 9   | 6    | 3  | 18  | 14    | 4   | 210   | 167   | First Place        | Champions           |
| 2015    | 9   | 7    | 2  | 9   | 5    | 4  | 18  | 12    | 6   | 205   | 173   | Second Place       | Lost Division Final |
| TOTALS: | 153 | 107  | 46 | 153 | 79   | 74 | 306 | 186   | 120 | 3.888 | 3.505 | ·                  |                     |



### **ALL-TIME REGULAR SEASON RECORDS VS. OPPONENTS**

|                        |     | HOME |    |     | AWAY |    | 0   | VERAL | L   |
|------------------------|-----|------|----|-----|------|----|-----|-------|-----|
| Team                   | GP  | W    | L  | GP  | W    | L  | GP  | W     | L   |
| ALBANY                 | 4   | 3    | 1  | 3   | 3    | 0  | 7   | 6     | 1   |
| ANAHEIM                | 0   | 0    | 0  | 2   | 1    | 1  | 2   | 1     | 1   |
| ARIZONA                | 3   | 2    | 1  | 1   | 0    | 1  | 4   | 2     | 2   |
| BALTIMORE              | 5   | 3    | 2  | 4   | 2    | 2  | 9   | 5     | 4   |
| BOSTON                 | 2   | 1    | 1  | 3   | 0    | 3  | 5   | 1     | 4   |
| BOSTON                 | 3   | 2    | 1  | 4   | 2    | 2  | 7   | 4     | 3   |
| Buffalo                | 30  | 20   | 10 | 26  | 14   | 12 | 56  | 34    | 22  |
| Calgary                | 5   | 4    | 1  | 5   | 2    | 3  | 10  | 6     | 4   |
| CHARLOTTE              | 1   | 1    | 0  | 1   | 1    | 0  | 2   | 2     | 0   |
| CHICAGO                | 2   | 1    | 1  | 2   | 2    | 0  | 4   | 3     | 1   |
| Colorado               | 4   | 2    | 2  | 9   | 4    | 5  | 13  | 6     | 7   |
| COLUMBUS               | 3   | 3    | 0  | 2   | 2    | 0  | 5   | 5     | 0   |
| EDMONTON               | 5   | 1    | 4  | 3   | 0    | 3  | 8   | 1     | 7   |
| MINNESOTA              | 10  | 8    | 2  | 11  | 6    | 5  | 21  | 14    | 7   |
| MONTREAL               | 1   | 1    | 0  | 1   | 1    | 0  | 2   | 2     | 0   |
| New England            | 1   | 1    | 0  | 2   | 1    | 1  | 3   | 2     | 1   |
| NEW YORK               | 7   | 4    | 3  | 7   | 5    | 2  | 14  | 9     | 5   |
| NY TITANS              | 4   | 2    | 2  | 3   | 1    | 2  | 7   | 3     | 4   |
| NEW JERSEY             | 1   | 0    | 1  | 0   | 0    | 0  | 1   | 0     | 1   |
| ONTARIO                | 1   | 1    | 0  | 1   | 1    | 0  | 2   | 2     | 0   |
| ORLANDO                | 1   | 0    | 1  | 1   | 0    | 1  | 2   | 0     | 2   |
| OTTAWA                 | 1   | 1    | 0  | 2   | 2    | 0  | 3   | 3     | 0   |
| PHILADELPHIA           | 24  | 18   | 6  | 23  | 13   | 10 | 47  | 31    | 16  |
| PITTSBURGH             | 1   | 1    | 0  | 1   | 1    | 0  | 2   | 2     | 0   |
| PORTLAND               | 1   | 1    | 0  | 1   | 1    | 0  | 2   | 2     | 0   |
| SAN JOSE               | 2   | 1    | 1  | 3   | 2    | 1  | 5   | 3     | 2   |
| SYRACUSE               | 3   | 3    | 0  | 3   | 2    | 1  | 6   | 5     | 1   |
| Toronto                | 23  | 18   | 5  | 22  | 7    | 15 | 45  | 25    | 20  |
| VANCOUVER              | 2   | 1    | 1  | 1   | 1    | 0  | 3   | 2     | 1   |
| Washington/Van Stealth | 2   | 2    | 0  | 4   | 1    | 2  | 5   | 3     | 2   |
| WASHINGTON             | 1   | 1    | 0  | 2   | 1    | 2  | 4   | 2     | 2   |
| TOTALS:                | 153 | 107  | 46 | 153 | 79   | 74 | 306 | 186   | 120 |

### **ALL-TIME PLAYOFF RECORDS VS. OPPONENTS**

|                        |    | HOME |   |    | <b>AWAY</b> |    | 0  | VERAL | .L |
|------------------------|----|------|---|----|-------------|----|----|-------|----|
| Team                   | GP | W    | L | GP | W           | L  | GP | W     | L  |
| ARIZONA                | 0  | 0    | 0 | 1  | 1           | 0  | 1  | 1     | 0  |
| ALBANY                 | 0  | 0    | 0 | 1  | 0           | 1  | 1  | 0     | 1  |
| BALTIMORE              | 0  | 0    | 0 | 2  | 1           | 1  | 2  | 1     | 1  |
| BOSTON                 | 1  | 1    | 0 | 0  | 0           | 0  | 1  | 1     | 0  |
| Buffalo                | 6  | 5    | 1 | 6  | 3           | 3  | 12 | 8     | 4  |
| Calgary                | 2  | 2    | 0 | 1  | 0           | 1  | 3  | 2     | 1  |
| EDMONTON               | 1  | 1    | 0 | 0  | 0           | 0  | 1  | 1     | 0  |
| MINNESOTA              | 1  | 1    | 0 | 0  | 0           | 0  | 1  | 1     | 0  |
| NY TITANS              | 0  | 0    | 0 | 1  | 0           | 1  | 1  | 0     | 1  |
| PHILADELPHIA           | 2  | 2    | 0 | 3  | 1           | 2  | 5  | 3     | 2  |
| Toronto                | 4  | 3    | 1 | 7  | 1           | 6  | 11 | 4     | 7  |
| VANCOUVER              | 1  | 1    | 0 | 0  | 0           | 0  | 1  | 1     | 0  |
| Washington/Van Stealth | 0  | 0    | 0 | 1  | 1           | 0  | 1  | 1     | 0  |
| TOTALS:                | 18 | 16   | 2 | 23 | 8           | 15 | 41 | 24    | 17 |

Defunct teams in CAPS

### **ALL-TIME REGULAR SEASON HIGHS AND LOWS**

| ALL-TIME REGULAR                                    | SEAS  | SUN   | HIGH          | S AND LOWS  |
|---|-------|-------|---------------|---|
| SCORING   |       |       |               |   |
| MOST GOALS SCORED - GAME                            | 24    |       | vs. Columbi   | 1/10/02   |
| MOST GOALS SCORED - HALF                            | 14    |       |               | 2/28/09 (First Half); vs. Albany, 11/24/01 (Second Half)  |
| MOST GOALS SCORED - MALI                            | 10    |       |               | re, 1/14/95 (Fourth Quarter)  |
| MOST GOALS SCOTED GOATTETT                          | 23    |       | at Buffalo, 1 |   |
|   |       |       |               | /16/09 (Second Half)  |
| MOST GOALS ALLOWED - HALF                           | 15    |       |               |   |
| MOST GOALS ALLOWED - QUARTER                        | 10    |       |               | 2/24/07 (Second Quarter)  |
| FEWEST GOALS SCORED – GAME                          | 3     |       |               | 1/23/10; vs. Edmonton, 3/28/15  |
| FEWEST GOALS SCORED - HALF                          | 0     |       |               | 4/05/01 (Second Half); vs. Orlando, 3/13/10 (First Half)  |
| FEWEST GOALS SCORED - QUARTER                       | 0     |       |               | 4/05/01 (Third & Fourth Quarter); vs. Columbus, 2/24/01 (First Quarter); at Arizona, 3/06/04            |
|   |       |       |               | d Quarter); vs. Buffalo, 3/19/05 (First Quarter); vs. Buffalo, 1/28/06 (Fourth Quarter); vs.            |
|   |       |       |               | 30/10 (Third Quarter); at. Buffalo, 1/25/14 (First Quarter); at. Edmonton, 2/1/14 (Second Quarter); at. |
|   |       |       |               | 2/14 (Second Quarter); vs. Vancouver, 4/12/14 (Second Quarter); vs. Buffalo, 4/19/14 (First Quarter);   |
|   |       |       | vs. Minnesc   | sta, 4/4/15 (Third Quarter); at Colorado, 4/17/15 (Third Quarter)                                       |
| FEWEST GOALS ALLOWED - GAME                         | 2     |       |               | ta, 4/4/15 (NLL Record)   |
| LARGEST MARGIN OF VICTORY                           | 15    |       | vs. Columbi   | us, 1/19/02 (24-9)  |
| LARGEST MARGIN OF DEFEAT                            | 17    |       | at Buffalo, 1 | /16/09  |
| SHOOTING (ON GOAL)                                  |       |       |               |   |
| MOST SHOTS TAKEN - GAME                             | 68    |       | vs. Columbi   | ic 1/10/09  |
| MOST SHOTS TAKEN - QUARTER                          | 29    |       |               | 3/1/08 (Third Quarter)  |
| MOST SHOTS TAKEN - QUANTER  MOST SHOTS TAKEN - HALF |       |       |               |   |
|   | 41    |       |               | 3/1/08 (Second Half)  |
| FEWEST SHOTS TAKEN – GAME                           | 31    |       |               | hia, 3/12/05  |
| FEWEST SHOTS TAKEN – QUARTER                        | 3     |       | ,             | 1/23/10; at Buffalo, 2/06/04 (First Quarter); at San Jose, 4/08/05 (Fourth Quarter)                     |
| FEWEST SHOTS TAKEN – HALF                           | 10    |       |               | , 4/08/05 (First Half)  |
| MOST SHOTS ALLOWED - GAME                           | 72    |       | vs. Boston,   |   |
| MOST SHOTS ALLOWED - QUARTER                        | 24    |       |               | 3/01/97 (Second Quarter): vs. Toronto, 1/13/07 (Second Quarter); at Philadelphia, 1/18/08               |
|   |       |       | (Third Quar   |   |
| MOST SHOTS ALLOWED - HALF                           | 42    |       |               | 3/01/97 (First Half)  |
| FEWEST SHOTS ALLOWED - GAME                         | 32    |       | vs. Columbi   |   |
| FEWEST SHOTS ALLOWED - QUARTER                      | 2     |       |               | ta, 4/07/07 (Third Quarter)   |
| FEWEST SHOTS ALLOWED - HALF                         | 14    |       | vs. New Yor   | k, 1/27/01 (First Half); vs. Columbus, 2/24/01 (Second Half); at Colorado, 3/1/14 (First Half)          |
| PENALTY MINUTES                                     |       |       |               |   |
| MOST PENALTY MINUTES - GAME                         | 102   |       | at Philadeln  | hia, 1/14/12  |
| MOST PENALTY MINUTES - QUARTER                      | 89    |       |               | hia, 1/14/12 (Fourth Quarter)   |
| MOST PENALTY MINUTES - HALF                         | 93    |       |               | hia, 1/14/12 (Second Half)  |
| FEWEST PENALTY MINUTES - GAME                       | 2     |       | vs. Toronto,  |   |
| MOST PENALTY MINUTES - OPPONENTS - GAME             | 102   |       | ,             | hia, 2/01/02  |
|   |       |       |               |   |
| FEWEST PENALTY MINUTES - OPPONENTS - GAME           | 0     |       | vs. Toronto,  | 1/10/11   |
| TEAM STREAKS  |       |       |               |   |
| LONGEST WINNING STREAK                              | 13    |       | 1/20/07 - 1   | /11/08  |
| LONGEST HOME WINNING STREAK                         | 14    |       | 1/27/01 - 3/  | /16/02  |
| LONGEST ROAD WINNING STREAK                         | 6     |       | 1/20/07 - 1   | 1/11/08   |
| LONGEST LOSING STREAK                               | 4     |       | 1/20/95 - 2/  | /18/95; 3/14/98 - 4/11/98; 3/05/04 – 3/13/04; 1/10/09 - 1/24/09; 2/27/10 – 4/3/10                       |
| LONGEST HOME LOSING STREAK                          | 4     |       | 2/27/10 - 4   | 1/3/10  |
| LONGEST ROAD LOSING STREAK                          | 5     |       | 2/06/04 - 3/  |   |
|   |       |       |               |   |
| INDIVIDUAL RECORDS                                  | 0     |       | I-L O         | DLil  |
| MOST GOALS - GAME                                   | 9     |       |               | at Philadelphia, 2/18/05; John Grant vs. New York, 1/27/07  |
| MOST ASSISTS - GAME                                 | 11    |       |               | wsky at Buffalo, 1/05/02  |
| MOST POINTS GAME                                    | 15    |       |               | vs. New York, 1/27/07 (NLL Record)  |
| PENALTY MINUTES - GAME                              | 34    |       |               | s. Ottawa, 2/28/03  |
| MOST SHOTS ON GOAL - GAME                           | 20    |       |               | at Albany, 1/12/02; John Grant vs. Minnesota, 4/08/06   |
| MOST SAVES IN A GAME                                | 60    |       | Steve Dietri  | ch at Boston, 3/01/97   |
| INDIVIDUAL STREAKS                                  |       |       |               |   |
| CONSECUTIVE GAME GOAL-SCORING STREAK                | 53    |       | John Grant    | (12/15/01 to 1/14/06) 176 goals   |
| CONSECUTIVE GAME ASSIST STREAK                      | 56    |       |               | (2/01/02 to 3/25/06) 187 assists  |
| CONSECUTIVE GAME POINT STREAK                       | 140   |       |               | (1/08/00 to 4/24/10) 433+461=894  |
|   |       |       |               |   |
| KNIGHTHAWKS WHEN:                                   | TIMES | HOME  | ROAD          | OVERALL   |
| SCORING FIRST GOAL OF GAME                          | 168   | 70-23 | 51-24         | 121-47  |
| ALLOWING FIRST GOAL OF GAME                         | 138   | 35-24 | 27-51         | 62-74   |
| OUTSHOOTING THE OPPONENT                            | 131   | 54-18 | 34-25         | 88-43   |
| WHEN SHOTS ARE TIED                                 | 12    | 6-2   | 3-1           | 9-3   |
| WHEN OUTSHOT  | 163   | 45-28 | 43-44         | 88-75   |
| LEADING ENTERING SECOND HALF                        | 154   | 74-12 | 54-14         | 128-26  |
| TIED ENTERING SECOND HALF                           | 35    | 9-6   | 8-12          | 17-18   |
| BEHIND ENTERING SECOND HALF                         | 117   | 23-28 | 18-48         | 41-76   |
| INVOLVED IN ONE GOAL GAMES                          | 84    | 20-16 | 21-27         | 41-43   |
|   |       |       |               |   |

### **ALL-TIME PLAYOFF HIGHS AND LOWS**

| A== :::::= : =A::::: ::                             |       | <b>-</b> /\.\ | 15 10110   |
|---|-------|---------------|--|
| SCORING MOST GOALS SCORED - GAME                    | 19    |               | at Buffalo, 4/23/05  |
| MOST GOALS SCORED - QUARTER                         | 10    |               | vs. Toronto, 4/22/06 (Fourth Quarter)  |
| MOST GOALS ALLOWED - GAME                           | 18    |               | at Buffalo, 4/06/96  |
| MOST GOALS ALLOWED - QUARTER                        | 8     |               | at Philadelphia, 4/08/95 (Third Quarter)                                       |
| LARGEST MARGIN OF VICTORY                           | 8     |               | vs. Toronto, 4/22/06 (16-8)  |
| LARGEST MARGIN OF DEFEAT                            | 8     |               | at Buffalo, 4/06/96 (10-18)  |
| SHOOTING (ON GOAL)                                  |       |               |  |
| MOST SHOTS TAKEN - GAME                             | 66    |               | vs. Buffalo, 4/27/07   |
| MOST SHOTS TAKEN - QUARTER                          | 26    |               | at Arizona, 5/12/07 (Second Quarter) (Team Record)                             |
| MOST SHOTS TAKEN - QUANTER  MOST SHOTS TAKEN - HALF | 37    |               | at Arizona, 5/12/07 (Second Quarter) (Team Record)                             |
|   |       |               | vs. Buffalo, 5/17/14   |
| FEWEST SHOTS ALLOWED - GAME                         | 35    |               |  |
| FEWEST SHOTS TAKEN - QUARTER                        | 5     |               | at Baltimore, 4/17/99 (Fourth Quarter); vs. Edmonton, 5/19/12 (Second Quarter) |
| FEWEST SHOTS TAKEN - HALF                           | 11    |               | vs. Edmonton, 5/19/12 (Second Half)  |
| MOST SHOTS ALLOWED - GAME                           | 66    |               | at Buffalo, 4/12/97  |
| MOST SHOTS ALLOWED - QUARTER                        | 21    |               | vs. Toronto, 4/20/07 (Fourth Quarter)  |
| MOST SHOTS ALLOWED - HALF                           | 38    |               | vs. Buffalo, 4/26/03 (First Half)  |
| FEWEST SHOTS ALLOWED - GAME                         | 36    |               | vs. Toronto, 5/03/03   |
| FEWEST SHOTS ALLOWED - QUARTER                      | 5     |               | vs. Toronto, 5/03/03 (Fourth Quarter)  |
| FEWEST SHOTS ALLOWED - HALF                         | 14    |               | vs. Toronto, 5/03/03 (Second Half)   |
| PENALTY MINUTES                                     |       |               |  |
| MOST PENALTY MINUTES - GAME                         | 37    |               | at New York, 4/1/09  |
| MOST PENALTY MINUTES - QUARTER                      | 19    |               | at New York, 4/1/09 (Third Quarter)  |
| FEWEST PENALTY MINUTES - GAME                       | 10    |               | at Philadelphia, 4/08/95; vs. Toronto, 5/03/03; at Calgary, 5/25/14            |
| MOST PENALTY MINUTES (OPPONENTS) GAME               |       |               | at Buffalo, 4/12/97  |
| FEWEST PENALTY MINUTES (OPPONENTS) GAME             |       |               | vs. Edmonton, 5/19/12 (Team Record)  |
|   |       |               | vs. Editionton, 5/ 15/ 12 (Team record)  |
| TEAM STREAKS  | _     |               |  |
| LONGEST WINNING STREAK                              | 6     |               | 4/04/12 - 5/11/13  |
| LONGEST HOME WINNING STREAK                         | 13    |               | 4/22/06 -  |
| LONGEST ROAD WINNING STREAK                         | 2     |               | 4/05/97 - 4/12/97, 4/12/12 - 5/11/13   |
| LONGEST LOSING STREAK                               | 2     |               | 4/08/95 - 4/06/96; 5/06/00 - 4/20/01; 5/1/09 — 5/1/11                          |
| LONGEST HOME LOSING STREAK                          | 2     |               | 5/03/03 - 4/17/04  |
| LONGEST ROAD LOSING STREAK                          | 4     |               | 5/10/14 -  |
| INDIVIDUAL STREAKS                                  |       |               |  |
| MOST GOALS - GAME                                   | 7     |               | Mike Accursi at Buffalo, 4/23/05   |
| MOST ASSISTS - GAME                                 | 6     |               | John Grant vs. Buffalo, 4/26/03  |
| MOST POINTS GAME                                    | 9     |               | John Grant (4+5) at Toronto, 5/06/00; John Grant (3+6) vs. Buffalo, 4/26/03    |
| PENALTY MINUTES - GAME                              | 17    |               | Regy Thorpe at New York, 4/1/09  |
| MOST SHOTS ON GOAL - GAME                           | 20    |               | John Grant vs. Buffalo, 4/27/07  |
|   | 20    |               | Som Stant vo. Barraio, 1/21/01   |
| INDIVIDUAL STREAKS                                  | 1.4   |               | 11.0 (47 1.)   |
| CONSECUTIVE GAME GOAL-SCORING STREAK                | 14    |               | John Grant (47 goals)  |
| CONSECUTIVE GAME ASSIST STREAK                      | 14    |               | John Grant (35 assists)  |
| CONSECUTIVE GAME POINT STREAK                       | 15    |               | Joe Walters (5/04/12 to present) (12+37=49)                                    |
| LONGEST CURRENT POINT STREAK                        | 15    |               | Joe Walters (5/04/12 to present) (12+37=49)                                    |
| KNIGHTHAWKS WHEN:                                   | TIMES | HOME          | ROAD OVERALL   |
| SCORING FIRST GOAL OF GAME                          | 21    | 7-0           | 8-6 15-6   |
| ALLOWING FIRST GOAL OF GAME                         | 20    | 9-2           | 1-8 10-10  |
| OUTSHOOTING THE OPPONENT                            | 16    | 9-1           | 2-4 11-5   |
| WHEN SHOTS ARE TIED                                 | 3     | 2-0           | 1-0 3-0  |
| WHEN OUTSHOT  | 22    | 5-1           | 5-11 10-12   |
| LEADING ENTERING SECOND HALF                        | 19    | 8-1           | 8-2 16-3   |
| TIED ENTERING SECOND HALF                           | 4     | 3-0           | 1-0 4-0  |
| BEHIND ENTERING SECOND HALF                         | 18    | 5-1           | 1-11 6-12*   |
| INVOLVED IN ONE GOAL GAMES                          | 12    | 7-0           | 2-3 9-3  |
|   | _     | . •           |  |

<sup>\*</sup> Rochester trailed opponents at the halfway point of three mini-games (2014, 2015)

### **SINGLE-SEASON RECORDS**

| CU | ALS            |               | CV/ | LE DEDCENTAGE ( | min 50 minutes played) | ını | OSE BALLS      |               |
|----|----------------|---------------|-----|-----------------|------------------------|-----|----------------|---------------|
| 1  | John Grant     | 54 (2006)     | 1   | Angus Goodleaf  | .840 (2014)            | 1   | Steve Toll     | 178 (2009)    |
| 2  | John Grant     | 51 (2007)     | 2   | Angus Goodleaf  | .813 (2015)            | 2   | Steve Toll     | 177 (2007)    |
| 3  | John Grant     | 52 (2001-02)  | 3   | Matt Vinc       | .803 (2015)            | 3   | Steve Toll     | 166 (2008)    |
| 4  | John Grant     | 49 (2005)     | O   | Matt Vinc       | .803 (2013)            | 4   | Steve Toll     | 153 (2010)    |
| 5  | John Grant     | 47 (2008)     | 5   | Matt Vinc       | .798 (2014)            | 5   | Pat O'Toole    | 151 (2002-03) |
| 6  | John Grant     | 46 (2002-03)  | Ü   | Pat O'Toole     | .798 (2000-01)         | 6   | Brad Self      | 133 (2015)    |
| 7  | Shawn Williams | 45 (2003-04)  | 7   | Matt Vinc       | .794 (2011)            | 7   | Brad Self      | 131 (2014)    |
|    | Scott Evans    | 45 (2007)     | 8   | Phil Wetherup   | .791 (2007)            | 8   | Dylan Evans    | 129 (2014)    |
| 9  | Scott Evans    | 44 (2008)     | 9   | Pat O'Toole     | .783 (2002-03)         | 9   | Dylan Evans    | 126 (2015)    |
| 10 | John Grant     | 42 (2000-01)  | 10  | Steve Dietrich  | .782 (1995)            | 10  | Derek Malawsky | 125 (2003-04) |
| AS | SISTS          |               | SH  | OTS ON GOAL     |                        | SAV | /ES            |               |
| 1  | Cody Jamieson  | 72 (2014)     | 1   | John Grant      | 206 (2008)             | 1   | Matt Vinc      | 662 (2013)    |
|    | Dan Dawson     | 72 (2014)     | 2   | John Grant      | 203 (2006)             | 2   | Matt Vinc      | 655 (2015)    |
| 3  | Shawn Williams | 67 (2009)     | 3   | John Grant      | 199 (2007)             | 3   | Pat O'Toole    | 598 (2006)    |
| 4  | Dan Dawson     | 62 (2015)     |     | John Grant      | 199 (2001-02)          | 4   | Matt Vinc      | 595 (2014)    |
| 5  | Cody Jamieson  | 61 (2013)     | 5   | John Grant      | 197 (2010)             | 5   | Matt Vinc      | 585 (2011)    |
| 6  | John Grant     | 60 (2007)     | 6   | Scott Evans     | 194 (2008)             | 6   | Matt Vinc      | 583 (2012)    |
| 7  | Cody Jamieson  | 56 (2015)     | 7   | John Grant      | 193 (2005)             | 7   | Pat O'Toole    | 579 (2005)    |
|    | John Grant     | 56 (2005)     | 8   | John Grant      | 181 (2002-03)          | 8   | Pat O'Toole    | 572 (2002)    |
| 9  | Shawn Williams | 55 (2007)     | 9   | John Grant      | 170 (2000-01)          | 9   | Pat O'Toole    | 570 (2001-02) |
|    | Shawn Williams | 55 (2008)     | 10  | Scott Evans     | 168 (2007)             | 10  | Pat O'Toole    | 566 (2007)    |
| P0 | INTS           |               | PEI | NALTY MINUTES   |                        |     |                |               |
| 1  | John Grant     | 111 (2007)    | 1   | Kyle Laverty    | 83 (2009)              |     |                |               |
| 2  | Cody Jamieson  | 108 (1014)    | 2   | Scott Evans     | 79 (2010)              |     |                |               |
| 3  | John Grant     | 105 (2005)    | 3   | Paul Dawson     | 73 (2015)              |     |                |               |
|    | John Grant     | 105 (2001-02) | 4   | Scott Ditzell   | 68 (2007)              |     |                |               |
| 5  | John Grant     | 99 (2002-03)  | 5   | Shawn Evans     | 63 (2008)              |     |                |               |
| 6  | John Grant     | 97 (2006)     | 6   | Shawn Evans     | 61 (2010)              |     |                |               |
| 7  | Shawn Williams | 93 (2009)     | 7   | Shawn Evans     | 59 (2006)              |     |                |               |
| 8  | Cody Jamieson  | 92 (2015)     |     | Casey Zaph      | 59 (2002-03)           |     |                |               |
|    | John Grant     | 92 (2008)     | 9   | Scott Ditzell   | 58 (2008)              |     |                |               |
| 10 | Shawn Williams | 91 (2007)     |     | Casey Zaph      | 58 (2005)              |     |                |               |

### **REGULAR SEASON CAREER RECORDS**

| GA  | MES PLAYED        |     | POI | INTS              |       | FAC | EOFFS WON      |       |
|-----|-------------------|-----|-----|-------------------|-------|-----|----------------|-------|
| 1   | Regy Thorpe       | 193 | 1   | John Grant        | 894   | 1   | Stephen Hoar   | 891   |
| 2   | Pat O'Toole       | 173 | 2   | Shawn Williams    | 801   | 2   | Cory Bomberry  | 544   |
| 3   | Shawn Williams    | 160 | 3   | Cody Jamieson     | 427   | 3   | Dylan Evans    | 530   |
| 4   | John Grant        | 140 | 4   | Mike Accursi      | 364   | 4   | Regy Thorpe    | 340   |
| 5   | Chris Schiller    | 138 | 5   | Shawn Evans       | 363   | 5   | Tim Soudan     | 316   |
| 6   | Tim Soudan        | 125 | 6   | Duane Jacobs      | 354   | 6   | Craig Point    | 198   |
| 7   | Mike Hasen        | 114 | 7   | Scott Evans       | 342   | 7   | Tyler Burton   | 169   |
| 8   | Jeremy Hollenbeck | 111 | 8   | Cory Bomberry     | 337   | 8   | Brian Silcott  | 149   |
| 9   | Pat Cougevan      | 102 | 9   | Tim Soudan        | 317   | 9   | Brad MacArthur | 154   |
| 10  | Mike Accursi      | 97  | 10  | Curt Malawsky     | 283   | 10  | Mac Allen      | 124   |
| GO  | ALS               |     | SH  | OTS ON GOAL       |       | PEN | NALTY MINUTES  |       |
| 1   | John Grant        | 433 | 1   | John Grant        | 1,728 | 1   | Regy Thorpe    | 385   |
| 2   | Shawn Williams    | 309 | 2   | Shawn Williams    | 1,214 | 2   | Casey Zaph     | 291   |
| 3   | Duane Jacobs      | 169 | 3   | Scott Evans       | 761   | 3   | Scott Evans    | 279   |
| 4   | Cody Jamieson     | 164 | 4   | Cody Jamieson     | 706   |     | Shawn Evans    | 279   |
| 5   | Scott Evans       | 163 | 5   | Mike Accursi      | 648   | 5   | John Grant     | 245   |
| 6   | Tim Soudan        | 156 | 6   | Shawn Evans       | 641   | 6   | Kyle Laverty   | 217   |
| 7   | Shawn Evans       | 143 | 7   | Tim Soudan        | 635   | 7   | Mike Hasen     | 188   |
| 8   | Mike Accursi      | 142 | 8   | Duane Jacobs      | 457   | 8   | Andrew Turner  | 185   |
| 9   | Curt Malawsky     | 134 | 9   | Curt Malawsky     | 437   | 9   | Chris Schiller | 180   |
| 10  | Craig Point       | 127 | 10  | Cory Bomberry     | 405   | 10  | Scott Ditzell  | 166   |
| ASS | SISTS             |     | LOC | OSE BALLS         |       | SAV | /ES            |       |
| 1   | Shawn Williams    | 492 | 1   | Regy Thorpe       | 966   | 1   | Pat O'Toole    | 5,754 |
| 2   | John Grant        | 461 | 2   | John Grant        | 902   | 2   | Matt Vinc      | 3,080 |
| 3   | Cody Jamieson     | 263 | 3   | Steve Toll        | 826   | 3   | Steve Dietrich | 1,748 |
| 4   | Mike Accursi      | 222 | 4   | Shawn Williams    | 742   | 4   | Derek General  | 339   |
| 5   | Shawn Evans       | 220 | 5   | Chris Schiller    | 713   | 5   | Aaron Bold     | 219   |
| 6   | Cory Bomberry     | 218 | 6   | Tim Soudan        | 665   | 6   | Pat Campbell   | 206   |
| 7   | Dan Dawson        | 186 | 7   | Pat O'Toole       | 663   | 7   | Angus Goodleaf | 143   |
| 8   | Duane Jacobs      | 185 | 8   | Shawn Evans       | 594   | 8   | Derek Collins  | 116   |
| 9   | Scott Evans       | 179 | 9   | Mike Hasen        | 575   | 9   | Mike Miron     | 80    |
| 10  | Tim Soudan        | 161 | 10  | Jeremy Hollenbeck | 486   | 10  | Phil Wetherup  | 70    |

|  | V I = | M | $\mathbf{L} \mathbf{L} \mathbf{\Delta}$ | INS |
|--|-------|---|---|-----|

| Year    | Player       | Year | Player                  |
|---------|--------------|------|-------------------------|
| 1995    | Paul Gait    | 2006 | Mike Hasen              |
| 1996    | Randy Mearns | 2007 | Mike Hasen, Regy Thorpe |
| 1997    | Randy Mearns | 2008 | Regy Thorpe             |
| 1998    | Randy Mearns | 2009 | Shawn Williams          |
| 1999    | Randy Mearns | 2010 | Shawn Williams          |
| 2000    | Randy Mearns | 2011 | Shawn Williams          |
| 2000-01 | Randy Mearns | 2012 | Pat McCready            |
| 2001-02 | Duane Jacobs | 2013 | Sid Smith               |
| 2002-03 | Mike Hasen   | 2014 | Sid Smith               |
| 2003-04 | Mike Hasen   | 2015 | Sid Smith               |
| 2005    | Mike Hasen   |      |                         |



### **PLAYOFF CAREER RECORDS**

| GA  | MES PLAYED        |    | P0  | INTS           |     | PEI | NALTY MINUTES  |     |
|-----|-------------------|----|-----|----------------|-----|-----|----------------|-----|
| 1.  | Regy Thorpe       | 24 | 1.  | John Grant Jr. | 82  | 1.  | Regy Thorpe    | 55  |
| 2.  | Pat O'Toole       | 18 | 2.  | Cody Jamieson  | 65  | 2.  | Mike Hasen     | 20  |
| 3.  | Scott Campbell    | 17 | 3.  | Shawn Williams | 58  | 3.  | Cory Vitarelli | 18  |
|     | Sid Smith         | 17 | 4.  | Joe Walters    | 49  | 4.  | Sid Smith      | 16  |
|     | Matt Vinc         | 17 | 5.  | Mike Accursi   | 43  |     | Scott Ditzell  | 16  |
| 6.  | Dylan Evans       | 16 | 6.  | Dan Dawson     | 42  | 6.  | John Grant Jr. | 14  |
|     | Mike Kirk         | 16 |     | Duane Jacobs   | 42  | 7.  | Pat McCready   | 13  |
|     | Brad Self         | 16 | 8.  | Craig Point    | 38  | 8.  | Duane Jacobs   | 12  |
|     | Cory Vitarelli    | 16 | 9.  | Tim Soudan     | 36  |     | Curt Malawsky  | 12  |
|     | Joe Walters       | 16 | 10  | Paul Gait      | 35  | 10. | Paul Dawson    | 10  |
|     | Jeremy Hollenbeck | 16 |     |                |     |     | Scott Self     | 10  |
|     | Tim Soudan        | 16 | SH  | OTS ON GOAL    |     |     | Cory Bomberry  | 10  |
|     |                   |    | 1.  | John Grant Jr. | 197 |     | Ted Dowling    | 10  |
| GO. | ALS               |    | 2.  | Cody Jamieson  | 104 |     | Tim Soudan     | 10  |
| 1.  | John Grant Jr.    | 47 | 3.  | Shawn Williams | 97  |     | Casey Zaph     | 10  |
| 2.  | Mike Accursi      | 28 | 4.  | Mike Accursi   | 87  |     |                |     |
| 3.  | Cody Jamieson     | 24 | 5.  | Stephen Keogh  | 83  | L00 | OSE BALLS      |     |
| 4.  | Paul Gait         | 22 | 6.  | Craig Point    | 80  | 1.  | Regy Thorpe    | 114 |
| 5.  | Craig Point       | 21 | 7.  | Cory Vitarelli | 73  | 2.  | Brad Self      | 91  |
|     | Shawn Williams    | 21 | 8.  | Tim Soudan     | 78  | 3.  | Pat O'Toole    | 83  |
| 7.  | Duane Jacobs      | 20 | 9.  | Scott Evans    | 63  | 4.  | John Grant Jr. | 80  |
| 8.  | Curt Malawsky     | 19 | 10. | Joe Walters    | 58  | 5   | Steve Toll     | 76  |
| 9.  | Stephen Keogh     | 18 |     |                |     |     | Randy Mearns   | 76  |
| 10. | Cory Vitarelli    | 17 | FAC | CEOFFS WON     |     | 7.  | Tim Soudan     | 72  |
|     |                   |    | 1.  | Dylan Evans    | 111 | 8.  | Sid Smith      | 67  |
| AS  | SISTS             |    | 2.  | Stephen Hoar   | 101 | 9.  | Dylan Evans    | 66  |
| 1.  | Cody Jamieson     | 41 | 3.  | Cory Bomberry  | 71  |     | Chris Schiller | 66  |
| 2.  | Joe Walters       | 37 | 4.  | Tim Soudan     | 42  |     |                |     |
|     | Shawn Williams    | 37 | 5.  | Brian Silcott  | 33  | SA  | /ES            |     |
| 4.  | John Grant Jr.    | 35 | 6.  | Regy Thorpe    | 31  | 1.  | Pat O'Toole    | 687 |
| 5.  | Dan Dawson        | 27 | 7.  | Tyler Burton   | 18  | 2.  | Matt Vinc      | 522 |
| 6.  | Randy Mearns      | 26 | 8.  | Brad MacArthur | 15  | 3.  | Steve Dietrich | 261 |
| 7.  | Tim Soudan        | 25 | 9.  | Matt Riter     | 11  | 4.  | Pat Campbell   | 11  |
| 8.  | Pat O'Toole       | 22 | 10. | Yul Baker      | 9   | 5.  | Derek General  | 6   |
|     | Duane Jacobs      | 22 |     |                |     | 6.  | Angus Goodleaf | 2   |
| 10. | Scott Evans       | 19 |     |                |     |     |                |     |

| <b>ALL-TI</b> | <b>ME GAM</b>              | E F     | RESULT               | S             |                              |       |               |                      |                             |       |                      |
|---------------|----------------------------|---------|----------------------|---------------|------------------------------|-------|---------------|----------------------|-----------------------------|-------|----------------------|
| 1995          |                            |         |                      | 1999          |                              |       |               | 2001-02              |                             |       |                      |
| Regular Seas  | on: 4-4 Play               | offs:   | 1-1                  | Regular Seaso | on: 8-4 Play                 | offs: | 1-1           | Regular Seaso        | on: 13-3 Play               | offs: | 1-1                  |
| January 7     | vs. New York               | W       | 12-8                 | December 26   | vs. New York                 | L     | 11-12         | November 24          | vs. Albany                  | W     | 22-16                |
| January 14    | vs. Baltimore              | W       | 16-13                | January 2     | @ Baltimore                  | L     | 13-20         | December 1           | @ Washington                | L     | 12-13 OT             |
| January 20    | @ Philadelphia             | L       | 17-18                | January 22    | @ Philadelphia               | W     | 15-12         | December 15          | vs. Philadelphia            | W     | 15-10                |
| January 28    | @ Boston                   | L       | 9-11                 | January 23    | vs. Syracuse                 | W     | 20-13         | December 21          | @ Ottawa                    | W     | 14-10                |
| February 11   | @ Baltimore                | L       | 10-14                | January 29    | @ Toronto                    | L     | 9-16          | December 29          | vs. Calgary                 | W     | 14-13                |
| February 18   | vs. Boston                 | L       | 8-11                 | February 6    | vs. Toronto                  | W     | 11-10 OT      | January 5            | @ Buffalo                   | W     | 22-11                |
| February 25   | @ Buffalo                  | W       | 13-8                 | February 26   | @ Syracuse                   | W     | 17-15         | January 12           | @ Albany                    | W     | 17-14                |
| March 5       | vs. Buffalo                | W       | 12-11                | March 13      | @ New York                   | W     | 20-15         | January 19           | vs. Columbus                | W     | 24-9                 |
| *March 26     | vs. Boston                 | W       | 10-8                 | March 20      | @ Buffalo                    | W     | 17-11         | January 26           | @ Toronto                   | L     | 9-14                 |
| **April 8     | @ Philadelphia             | L       | 14-15 OT             | March 27      | vs. Baltimore                | L     | 11-14         | February 1           | @ Philadelphia              | Ĺ     | 13-21                |
| 7 (511) 0     | (w i illiadelpilla         | _       | 111001               | April 3       | vs. Buffalo                  | W     | 15-13         | February 9           | vs. Montreal                | W     | 13-10                |
| 1996          |                            |         |                      | April 10      | vs. Philadelphia             |       | 10-9          | February 17          | @ Montreal                  | W     | 21-16                |
| Regular Seas  | on: 6-4 Play               | offs:   | 0-1                  | *April 17     | @ Baltimore                  | W     | 14-12         | February 23          | vs. New York                | W     | 20-9                 |
| January 6     | vs. New York               | W       | 17-11                | **April 23    | @ Toronto                    | L     | 10-13         | March 9              | vs. Buffalo                 | W     | 12-7                 |
|               |                            |         | 14-15                | April 25      | (w Toronto                   | L     | 10-13         |                      |                             | W     | 16-14                |
| January 13    | @ New York                 | L<br>W  |                      | 2000          |                              |       |               | March 16<br>March 22 | vs. Toronto                 | W     |                      |
| January 20    | vs. Charlotte              | VV<br>L | 15-10<br>9-12        | Regular Seaso | on 0_4 Dlaw                  | offs: | 1_1           | March 30             | @ Columbus<br>vs. Vancouver | W     | 14-13 OT<br>11-10 OT |
| January 27    | @ Boston                   |         |                      | -             |                              |       |               |                      |                             |       |                      |
| February 2    | @ Philadelphia vs. Buffalo | L       | 14-17<br>9-14        | January 8     | @ Syracuse<br>vs. Pittsburgh | W     | 16-6<br>18-14 | *April 6             | @ Albany                    | L     | 10-14                |
| February 10   |                            | L       |                      | January 15    | 2                            |       |               | 2002.02              |                             |       |                      |
| February 17   | vs. Philadelphia           |         | 18-15                | January 29    | @ Philadelphia               | L     | 12-15         | 2002-03              | 10.4 DI                     |       |                      |
| March 9       | vs. Baltimore              | W       | 18-17 OT             | February 5    | vs. Toronto                  | W     | 14-9          | Regular Seaso        |                             | offs: |                      |
| March 16      | @ Buffalo                  | W       | 17-14                | February 11   | @ Toronto                    | L     | 10-11         | December 28          | •                           | L     | 11-13                |
| March 23      | @ Charlotte                | W       | 17-12                | February 18   | @ Buffalo                    | L     | 14-18         | January 12           | @ Vancouver                 | W     | 18-11                |
| *April 6      | @ Buffalo                  | L       | 10-18                | February 26   | vs. Albany                   | L     | 15-17         | January 18           | vs. Vancouver               | L     | 14-15                |
|               |                            |         |                      | March 10      | @ Pittsburgh                 | W     | 17-12         | January 25           | @ New York                  | W     | 18-17                |
| 1997 • MILL ( |                            |         |                      | March 18      | vs. Buffalo                  | W     | 16-13         | February 1           | vs. Albany                  | W     | 12-9                 |
| Regular Seas  | •                          | offs:   |                      | March 31      | @ New York                   | W     | 12-10         | February 2           | @ Albany                    | W     | 14-13 20T            |
| January 4     | @ Buffalo                  | W       | 19-17                | April 1       | vs. Syracuse                 | W     | 23-10         | February 8           | @ Philadelphia              | W     | 12-9                 |
| January 11    | vs. New York               | L       | 12-14                | April 15      | vs. Philadelphia             |       | 20-14         | February 15          | vs. Columbus                | W     | 12-5                 |
| January 18    | @ New York                 | L       | 12-13                | *April 21     | @ Buffalo                    | W     | 15-11         | February 22          | @ Toronto                   | L     | 10-11                |
| January 24    | vs. Boston                 | W       | 21-11                | **May 6       | @ Toronto                    | L     | 13-14         | February 28          | vs. Ottawa                  | W     | 13-7                 |
| January 25    | @ Baltimore                | W       | 18-16                |               |                              |       |               | March 7              | @ Buffalo                   | L     | 10-12                |
| February 8    | @ Philadelphia             | W       | 17-12                | 2000-01       |                              |       |               | March 14             | vs. Toronto                 | W     | 13-10                |
| February 15   | vs. Buffalo                | L       | 15-16                | Regular Seaso |                              | offs: | 0-1           | March 21             | @ Colorado                  | W     | 16-12                |
| March 1       | @ Boston                   | L       | 11-12                | December 30   | vs. Philadelphia             | L     | 16-17         | March 23             | @ Columbus                  | W     | 11-10                |
| March 22      | vs. Baltimore              | W       | 22-11                | January 7     | @ Washington                 | L     | 16-18         | March 29             | vs. Buffalo                 | W     | 18-9                 |
| March 29      | vs. Philadelphia           | L       | 9-13                 | January 12    | @ New York                   | W     | 14-13 OT      | April 12             | vs. Philadelphia            | W     | 12-10                |
| *April 5      | @ Philadelphia             | W       | 15-13                | January 20    | @ Albany                     | W     | 12-11         | *April 26            | vs. Buffalo                 | W     | 16-13                |
| **April 12    | @ Buffalo                  | W       | 15-12                | January 27    | vs. New York                 | W     | 21-12         | **May 3              | vs. Toronto                 | L     | 6-8                  |
|               |                            |         |                      | February 3    | @ Philadelphia               | L     | 12-14         |                      |                             |       |                      |
| 1998          |                            |         |                      | February 17   | vs. Toronto                  | W     | 12-7          |                      |                             |       |                      |
| Regular Seas  | on: 6-6 Play               | offs:   | 0-1                  | February 24   | vs. Columbus                 | W     | 18-6          |                      |                             |       |                      |
| January 3     | @ Ontario                  | W       | 15-14 OT             | March 2       | @ Ottawa                     | W     | 17-11         |                      |                             |       |                      |
| January 10    | vs. Syracuse               | W       | 17-12                | March 17      | vs. Washington               | W     | 13-11         |                      |                             |       |                      |
| January 16    | @ New York                 | W       | 11-9                 | March 25      | @ Buffalo                    | W     | 10-9          |                      |                             |       |                      |
| January 17    | @ Syracuse                 | L       | 12-14                | March 31      | vs. Buffalo                  | W     | 19-12         |                      |                             |       |                      |
| January 31    | vs. Buffalo                | W       | 15-6                 | April 5       | @ Toronto                    | Ĺ     | 4-11          |                      |                             |       |                      |
| February 7    | vs. Ontario                | W       | 14-9                 | April 7       | vs. Albany                   | W     | 14-7          |                      |                             |       |                      |
| February 20   | @ Buffalo                  | L       | 15-16 OT             | *April 20     | @ Philadelphia               | L     | 11-12         |                      |                             |       |                      |
| February 28   | @ Baltimore                | W       | 15-14                | 7 PI II 20    | w i illiadelpilla            | _     | 11 12         |                      |                             |       |                      |
| March 14      | vs. New York               | L       | 10-16                |               |                              |       |               |                      |                             |       |                      |
| March 28      | @ Philadelphia             | Ĺ       | 12-13 OT             |               |                              |       |               |                      |                             |       |                      |
| Anril 1       | ve Dhiladelphia            |         | 12 13 01<br>10-20 OT |               |                              |       |               |                      |                             |       |                      |

April 4

April 11 \*April 19

19-20 OT

13-16 14-15

vs. Philadelphia L

vs. Baltimore L @ Baltimore L

### **ALL-TIME GAME RESULTS**

| 2003-04                           |                  |   |           |  |  |  |  |  |  |  |  |
|-----------------------------------|------------------|---|-----------|--|--|--|--|--|--|--|--|
| Regular Season: 8-8 Playoffs: 0-1 |                  |   |           |  |  |  |  |  |  |  |  |
| December 27                       | vs. Philadelphia | L | 7-13      |  |  |  |  |  |  |  |  |
| January 3                         | @ Buffalo        | L | 11-12     |  |  |  |  |  |  |  |  |
| January 10                        | vs. Toronto      | W | 13-8      |  |  |  |  |  |  |  |  |
| January 17                        | @ Philadelphia   | W | 17-11     |  |  |  |  |  |  |  |  |
| January 31                        | vs. Toronto      | W | 11-10     |  |  |  |  |  |  |  |  |
| February 6                        | @ Buffalo        | L | 9-10      |  |  |  |  |  |  |  |  |
| February 14                       | vs. San Jose     | W | 10-9      |  |  |  |  |  |  |  |  |
| February 28                       | vs. Buffalo      | W | 13-12 OT  |  |  |  |  |  |  |  |  |
| March 5                           | @ Anaheim        | L | 10-13     |  |  |  |  |  |  |  |  |
| March 6                           | @ Arizona        | L | 4-14      |  |  |  |  |  |  |  |  |
| March 12                          | @ Toronto        | L | 9-13      |  |  |  |  |  |  |  |  |
| March 13                          | vs. Colorado     | L | 12-18     |  |  |  |  |  |  |  |  |
| March 20                          | vs. Buffalo      | W | 13-12 20T |  |  |  |  |  |  |  |  |
| March 27                          | @ Philadelphia   | L | 8-12      |  |  |  |  |  |  |  |  |
| April 3                           | vs. Philadelphia | W | 13-8      |  |  |  |  |  |  |  |  |
| April 9                           | @ Toronto        | W | 13-11     |  |  |  |  |  |  |  |  |
| ^April 17                         | vs. Buffalo      | L | 9-13      |  |  |  |  |  |  |  |  |
|                                   |                  |   |           |  |  |  |  |  |  |  |  |

### 2005

| Regular Seaso | offs:            | 1-1 |          |
|---------------|------------------|-----|----------|
| January 1     | vs. Minnesota    | L   | 11-12    |
| January 15    | vs. Arizona      | L   | 8-9 OT   |
| January 22    | @ Anaheim        | W   | 15-11    |
| January 28    | @ Toronto        | W   | 15-6     |
| January 29    | vs. Toronto      | W   | 12-11 OT |
| February 12   | vs. Philadelphia | W   | 16-15    |
| February 18   | @ Philadelphia   | W   | 14-13 OT |
| February 19   | vs. Buffalo      | L   | 7-11     |
| February 25   | @ Toronto        | L   | 9-15     |
| March 12      | @ Philadelphia   | W   | 13-12    |
| March 19      | vs. Buffalo      | W   | 12-11 OT |
| March 25      | @ Minnesota      | L   | 11-12    |
| March 26      | vs. Minnesota    | W   | 20-11    |
| April 1       | @ Buffalo        | L   | 9-11     |
| April 8       | @ San Jose       | W   | 8-7      |
| April 15      | vs. Colorado     | W   | 13-12    |
| ^April 23     | @ Buffalo        | W   | 19-14    |
| *April 29     | @ Toronto        | L   | 10-12    |

| 2006                              |                  |   |          |  |  |  |  |  |  |
|-----------------------------------|------------------|---|----------|--|--|--|--|--|--|
| Regular Season: 9-7 Playoffs: 1-1 |                  |   |          |  |  |  |  |  |  |
| January 7                         | @ Colorado       | L | 11-12    |  |  |  |  |  |  |
| January 14                        | vs. Toronto      | W | 14-9     |  |  |  |  |  |  |
| January 21                        | @ Minnesota      | W | 12-6     |  |  |  |  |  |  |
| January 28                        | vs. Buffalo      | W | 11-10 OT |  |  |  |  |  |  |
| January 29                        | @ Minnesota      | W | 10-9     |  |  |  |  |  |  |
| February 10                       | @ Toronto        | L | 10-11 OT |  |  |  |  |  |  |
| February 11                       | vs. Arizona      | W | 16-14    |  |  |  |  |  |  |
| February 18                       | vs. San Jose     | L | 12-13    |  |  |  |  |  |  |
| March 4                           | @ Portland       | W | 18-16    |  |  |  |  |  |  |
| March 10                          | vs. Philadelphia | W | 17-8     |  |  |  |  |  |  |
| March 11                          | @ Philadelphia   | L | 12-16    |  |  |  |  |  |  |
| March 18                          | vs. Buffalo      | L | 13-14 OT |  |  |  |  |  |  |
| March 25                          | @ Buffalo        | L | 13-18    |  |  |  |  |  |  |
| April 1                           | @ Philadelphia   | L | 7-8      |  |  |  |  |  |  |
| April 8                           | vs. Minnesota    | W | 10-9     |  |  |  |  |  |  |
| April 15                          | vs. Toronto      | W | 10-7     |  |  |  |  |  |  |
| ^April 22                         | vs. Toronto      | W | 16-8     |  |  |  |  |  |  |

@ Buffalo

### 2007 • NLL CHAMPIONS

\*April 29

| Regular Season: 14-2 Playoffs: 3-0 |                  |   |          |  |  |  |  |
|------------------------------------|------------------|---|----------|--|--|--|--|
| December 30                        | @ Colorado       | L | 15-20    |  |  |  |  |
| January 5                          | @ San Jose       | W | 14-11    |  |  |  |  |
| January 13                         | vs. Toronto      | W | 10-6     |  |  |  |  |
| January 19                         | @ Minnesota      | L | 10-11    |  |  |  |  |
| January 20                         | @ Toronto        | W | 19-15    |  |  |  |  |
| January 27                         | vs. New York     | W | 22-18    |  |  |  |  |
| February 3                         | vs. Chicago      | W | 13-8     |  |  |  |  |
| February 17                        | vs. Portland     | W | 18-12    |  |  |  |  |
| February 24                        | vs. Arizona      | W | 19-16    |  |  |  |  |
| March 3                            | @ Philadelphia   | W | 14-13    |  |  |  |  |
| March 17                           | @ Chicago        | W | 15-12    |  |  |  |  |
| March 24                           | @ New York       | W | 21-15    |  |  |  |  |
| March 31                           | vs. Philadelphia | W | 12-10    |  |  |  |  |
| April 7                            | vs. Minnesota    | W | 19-9     |  |  |  |  |
| April 13                           | @ Buffalo        | W | 14-10    |  |  |  |  |
| April 14                           | vs. Buffalo      | W | 14-8     |  |  |  |  |
| ^April 20                          | vs. Toronto      | W | 10-6     |  |  |  |  |
| *April 27                          | vs. Buffalo      | W | 14-13 OT |  |  |  |  |
| **May 12                           | @ Arizona        | W | 13-11    |  |  |  |  |

| 2000          |                          |   |          |  |  |  |  |
|---------------|--------------------------|---|----------|--|--|--|--|
| Regular Seaso | Regular Season: 8-8 Play |   |          |  |  |  |  |
| January 11    | @ Buffalo                | W | 12-9     |  |  |  |  |
| January 12    | vs. Buffalo              | L | 9-14     |  |  |  |  |
| January 18    | @ Philadelphia           | L | 14-15    |  |  |  |  |
| January 26    | vs. Minnesota            | L | 17-18 OT |  |  |  |  |
| February 9    | vs. Toronto              | W | 11-4     |  |  |  |  |
| February 16   | vs. Calgary              | W | 15-12    |  |  |  |  |
| February 23   | vs. New York             | L | 11-14    |  |  |  |  |
| March 1       | @ Chicago                | W | 18-8     |  |  |  |  |
| March 15      | @ Edmonton               | L | 9-10 OT  |  |  |  |  |
| March 22      | vs. Chicago              | L | 11-12    |  |  |  |  |
| March 29      | vs. Philadelphia         | W | 20-12    |  |  |  |  |
| April 3       | @ Colorado               | L | 8-11     |  |  |  |  |
| April 5       | @ Toronto                | W | 9-6      |  |  |  |  |
| April 12      | vs. Buffalo              | W | 11-6     |  |  |  |  |
| April 19      | @ Minnesota              | W | 11-8     |  |  |  |  |
| April 26      | @ New York               | L | 11-12    |  |  |  |  |

10-15

2008

| 2009          |                  |         |          |
|---------------|------------------|---------|----------|
| Regular Seaso | n: 7-9 Play      | offs: 0 | -1       |
| January 10    | vs. Philadelphia | L       | 13-16    |
| January 16    | @ Buffalo        | L       | 6-23     |
| January 18    | @ San Jose       | L       | 6-16     |
| January 24    | vs. New York     | L       | 7-8      |
| January 31    | vs. Toronto      | W       | 13-11    |
| February 15   | @ New York       | L       | 9-15     |
| February 21   | vs. New York     | W       | 15-7     |
| February 28   | vs. Toronto      | W       | 18-10    |
| March 14      | vs. Buffalo      | W       | 15-14 OT |
| March 21      | @ Toronto        | L       | 10-16    |
| March 28      | vs. Boston       | W       | 11-10    |
| April 3       | @ Colorado       | W       | 12-8     |
| April 4       | @ Calgary        | L       | 9-12     |
| April 10      | @ Buffalo        | L       | 9-13     |
| April 11      | @ Boston         | L       | 5-10     |
| April 18      | vs. Philadelphia | W       | 11-8     |
| ^May 1        | @ New York       | L       | 10-11 OT |
|               |                  |         |          |

### **ALL-TIME GAME RESULTS**

| 2010          |                  |   |          |  |
|---------------|------------------|---|----------|--|
| Regular Seaso | offs: 0-0        |   |          |  |
| January 9     | vs. Buffalo      | W | 10-5     |  |
| January 16    | @ Buffalo        | W | 13-11    |  |
| January 23    | @ Toronto        | L | 3-17     |  |
| January 29    | @ Orlando        | L | 8-13     |  |
| January 30    | vs. Toronto      | W | 16-8     |  |
| February 6    | @ Boston         | L | 8-14     |  |
| February 13   | vs. Boston       | W | 11-9     |  |
| February 20   | @ Philadelphia   | W | 12-6     |  |
| February 28   | vs. Edmonton     | L | 11-12 OT |  |
| March 13      | vs. Orlando      | L | 4-9      |  |
| March 27      | vs. Buffalo      | L | 7-14     |  |
| April 3       | vs. Calgary      | L | 9-11     |  |
| April 9       | @ Minnesota      | W | 12-11    |  |
| April 10      | vs. Philadelphia | W | 15-12    |  |
| April 16      | @ Toronto        | L | 7-15     |  |
| April 24      | @ Washington     | L | 9-15     |  |

### 2011

| <b>Regular Seaso</b> | n: 10-6 Play     | offs: 0 | )-1      |
|----------------------|------------------|---------|----------|
| January 8            | @ Minnesota      | W       | 11-10 OT |
| January 15           | vs. Toronto      | L       | 9-12     |
| January 22           | @ Boston         | W       | 11-10 OT |
| January 29           | vs. Boston       | L       | 7-16     |
| February 5           | vs. Philadelphia | W       | 11-6     |
| February 12          | vs. Minnesota    | W       | 12-10    |
| February 18          | @ Toronto        | L       | 5-10     |
| February 19          | vs. Toronto      | L       | 6-13     |
| February 26          | vs. Edmonton     | W       | 13-9     |
| March 5              | @ Buffalo        | L       | 8-11     |
| March 26             | vs. Philadelphia | W       | 13-10    |
| April 2              | @ Boston         | W       | 19-9     |
| April 9              | vs. Buffalo      | L       | 8-9      |
| April 10             | @ Philadelphia   | W       | 10-6     |
| April 16             | @ Washington     | W       | 18-10    |
| April 23             | @ Buffalo        | W       | 15-9     |
| ^May 1               | @ Toronto        | L       | 8-10     |
|                      |                  |         |          |

#### 2012 • NLL CHAMPIONS

| Regular Seaso | Regular Season: 7-9 Playoffs: 3-0 |   |       |  |  |  |  |  |  |  |
|---------------|-----------------------------------|---|-------|--|--|--|--|--|--|--|
| January 14    | @ Philadelphia                    | W | 22-12 |  |  |  |  |  |  |  |
| January 21    | vs. Buffalo                       | L | 9-12  |  |  |  |  |  |  |  |
| January 27    | @ Toronto                         | L | 11-13 |  |  |  |  |  |  |  |
| January 28    | @ Colorado                        | L | 11-14 |  |  |  |  |  |  |  |
| February 4    | vs. Minnesota                     | W | 16-14 |  |  |  |  |  |  |  |
| February 12   | @ Minnesota                       | L | 6-9   |  |  |  |  |  |  |  |
| February 18   | vs. Washington                    | W | 15-12 |  |  |  |  |  |  |  |
| February 24   | @ Toronto                         | L | 12-16 |  |  |  |  |  |  |  |
| March 3       | @ Philadelphia                    | W | 11-8  |  |  |  |  |  |  |  |
| March 10      | Buffalo                           | W | 13-10 |  |  |  |  |  |  |  |
| March 24      | Toronto                           | L | 7-13  |  |  |  |  |  |  |  |
| March 31      | Colorado                          | L | 12-16 |  |  |  |  |  |  |  |
| April 6       | @ Calgary                         | L | 14-15 |  |  |  |  |  |  |  |
| April 14      | Calgary                           | W | 14-12 |  |  |  |  |  |  |  |
| April 21      | @ Buffalo                         | L | 9-14  |  |  |  |  |  |  |  |
| April 28      | vs. Philadelphia                  | W | 9-7   |  |  |  |  |  |  |  |
| ^May 4        | vs. Philadelphia                  | W | 14-13 |  |  |  |  |  |  |  |
| *May 12       | @ Toronto                         | W | 17-13 |  |  |  |  |  |  |  |
| **May 19      | vs. Edmonton                      | W | 9-6   |  |  |  |  |  |  |  |

#### 2013 • NLL CHAMPIONS

| Regular Season | n: 8-8 Play      | offs: 3 | -0    |
|----------------|------------------|---------|-------|
| January 5      | @ Washington     | L       | 12-13 |
| January 19     | vs. Buffalo      | L       | 13-14 |
| January 26     | vs. Toronto      | L       | 7-11  |
| February 2     | vs. Washington   | W       | 7-6   |
| February 8     | @ Philadelphia   | W       | 20-10 |
| February 9     | @ Buffalo        | W       | 15-7  |
| February 16    | vs. Buffalo      | L       | 6-10  |
| February 23    | vs. Philadelphia | L       | 8-10  |
| March 2        | @ Colorado       | W       | 12-11 |
| March 16       | vs. Edmonton     | L       | 9-11  |
| March 30       | vs. Toronto      | W       | 12-8  |
| April 6        | vs. Philadelphia | W       | 14-7  |
| April 7        | @ Toronto        | L       | 9-10  |
| April 13       | @ Calgary        | W       | 15-14 |
| April 14       | @ Edmonton       | L       | 10-14 |
| April 20       | @ Buffalo        | W       | 10-9  |
| ^April 27      | vs. Philadelphia | W       | 10-8  |
| *May 4         | vs. Minnesota    | W       | 12-10 |
| **May 11       | @ Washington     | W       | 11-10 |

### 2014 • NLL CHAMPIONS

| 2014 • NLL CH                      | IAMPIUNS         |   |          |  |  |  |  |  |
|------------------------------------|------------------|---|----------|--|--|--|--|--|
| Regular Season: 14-4 Playoffs: 4-2 |                  |   |          |  |  |  |  |  |
| December 28                        | vs. Minnesota    | W | 8-6      |  |  |  |  |  |
| January 11                         | vs. Philadelphia | W | 13-9     |  |  |  |  |  |
| January 18                         | vs. Toronto      | W | 12-8     |  |  |  |  |  |
| January 25                         | @ Buffalo        | L | 10-11    |  |  |  |  |  |
| February 1                         | @ Edmonton       | L | 7-8 OT   |  |  |  |  |  |
| February 8                         | vs. Buffalo      | W | 9-6      |  |  |  |  |  |
| February 15                        | @ Toronto        | W | 17-9     |  |  |  |  |  |
| February 22                        | @ Calgary        | L | 10-11    |  |  |  |  |  |
| March 1                            | @ Colorado       | W | 11-9     |  |  |  |  |  |
| March 8                            | vs. Philadelphia | W | 13-8     |  |  |  |  |  |
| March 15                           | @ Toronto        | W | 17-12    |  |  |  |  |  |
| March 16                           | @ Philadelphia   | W | 11-7     |  |  |  |  |  |
| March 29                           | vs. Edmonton     | L | 15-11    |  |  |  |  |  |
| April 4                            | @ Minnesota      | W | 15-14 OT |  |  |  |  |  |
| April 5                            | vs. Minnesota    | W | 12-9     |  |  |  |  |  |
| April 12                           | vs. Vancouver    | W | 10-7     |  |  |  |  |  |
| April 19                           | vs. Buffalo      | W | 8-4      |  |  |  |  |  |
| April 26                           | @ Buffalo        | W | 16-14    |  |  |  |  |  |
| *May 10                            | @ Buffalo        | L | 8-12     |  |  |  |  |  |
| *May17                             | Buffalo          | W | 13-8     |  |  |  |  |  |
| *May 17                            | Buffalo          | W | 2-1 OT   |  |  |  |  |  |
| **May 24                           | @Calgary         | L | 7-10     |  |  |  |  |  |
| **May 31                           | vs. Calgary      | W | 16-10    |  |  |  |  |  |
| **May 31                           | vs. Calgary      | W | 3-2      |  |  |  |  |  |

#### 2015

| Regular Seaso | Regular Season: 12-6 Playe |   |          |  |  |  |
|---------------|----------------------------|---|----------|--|--|--|
| January 3     | vs. Toronto                | L | 12-13    |  |  |  |
| January 10    | @ New England              | L | 7-17     |  |  |  |
| January 24    | vs. Toronto                | W | 8-6      |  |  |  |
| January 31    | vs. Buffalo                | W | 17-11    |  |  |  |
| February 6    | @ Minnesota                | L | 6-7 OT   |  |  |  |
| February 14   | @ Buffalo                  | W | 15-10    |  |  |  |
| February 15   | @ New England              | W | 15-10    |  |  |  |
| February 21   | vs. Buffalo                | W | 13-12 OT |  |  |  |
| February 28   | vs. Calgary                | W | 12-11    |  |  |  |
| March 14      | @ Calgary                  | W | 13-7     |  |  |  |
| March 28      | vs. Edmonton               | L | 3-16     |  |  |  |
| April 3       | @ Toronto                  | W | 11-7     |  |  |  |
| April 4       | vs. Minnesota              | W | 10-2     |  |  |  |
| April 11      | vs. Colorado               | W | 14-5     |  |  |  |
| April 17      | @ Colorado                 | L | 10-11    |  |  |  |
| April 18      | @ Vancouver                | W | 13-9     |  |  |  |
| April 25      | vs. New England            | W | 14-6     |  |  |  |
| May 2         | @ Minnesota                | L | 12-13 OT |  |  |  |
| ^May 8        | vs. Buffalo                | W | 14-11    |  |  |  |
| *May 16       | vs. Toronto                | W | 10-9     |  |  |  |
| *May 23       | at Toronto                 | L | 8-11     |  |  |  |
| *May 23       | at Toronto                 | L | 2-8      |  |  |  |

### <u>Legend</u>

- ^ Denotes Division Semifinals
- \* Denotes Division Finals
- \*\* Denotes NLL Finals

### **KNIGHTHAWKS 1995 REGULAR SEASON STATISTICS**

| #    | PLAYER              | GP | G  | Α      | PTS | SHOTS | ON  | 0FF | PEN   | PIM  | FOW   | FOL | LB  |
|------|---------------------|----|----|--------|-----|-------|-----|-----|-------|------|-------|-----|-----|
| 22   | GAIT, Paul          | 8  | 23 | 13     | 36  | 103   | 73  | 30  | 0     | 0    | 0     | 0   | 39  |
| 93   | DRISCOLL, Chris     | 8  | 15 | 20     | 35  | 63    | 48  | 15  | 4     | 8    | 0     | 0   | 37  |
| 34   | JACOBS, Duane       | 8  | 10 | 15     | 25  | 50    | 34  | 16  | 6     | 12   | 0     | 0   | 39  |
| 15   | PARKE, Peter        | 8  | 10 | 12     | 22  | 46    | 36  | 10  | 3     | 6    | 0     | 0   | 19  |
| 33   | SOUDAN, Tim         | 8  | 7  | 14     | 21  | 44    | 30  | 14  | 5     | 10   | 18    | 16  | 45  |
| 14   | LYONS, Rex*         | 8  | 9  | 9      | 18  | 38    | 23  | 15  | 0     | 0    | 0     | 0   | 20  |
| 66   | BENEDICT, Mike*     | 7  | 6  | 7      | 13  | 37    | 26  | 11  | 2     | 4    | 0     | 0   | 16  |
| 7    | LEMON, Brian        | 8  | 4  | 8      | 12  | 24    | 20  | 4   | 1     | 2    | 0     | 0   | 42  |
| 36   | MEARNS, Randy       | 8  | 2  | 9      | 11  | 16    | 12  | 4   | 4     | 8    | 0     | 0   | 29  |
| 4    | SILCOTT, Brian      | 6  | 1  | 7      | 8   | 7     | 6   | 1   | 2     | 4    | 55    | 41  | 24  |
| 37   | EMMICK, Tom         | 6  | 3  | 3      | 6   | 18    | 12  | 6   | 6     | 15   | 0     | 0   | 17  |
| 88   | HAWKE, Tom*         | 4  | 1  | 5      | 6   | 6     | 3   | 3   | 0     | 0    | 0     | 0   | 18  |
| 23   | BURNAM, Mark        | 5  | 1  | 4      | 5   | 10    | 6   | 4   | 3     | 6    | 10    | 20  | 16  |
| 16   | HOLLENBECK, Jeremy  | 4  | 2  | 2      | 4   | 10    | 7   | 3   | 0     | 0    | 0     | 0   | 11  |
| 24   | MEAGHER, Bill       | 5  | 0  | 4      | 4   | 7     | 5   | 2   | 2     | 4    | 17    | 26  | 3   |
| 5    | RITER, Matt*        | 4  | 1  | 2      | 3   | 16    | 10  | 6   | 0     | 0    | 3     | 4   | 7   |
| 11   | THORPE, Regy*       | 8  | 0  | 3      | 3   | 6     | 2   | 4   | 6     | 12   | 0     | 0   | 31  |
| 2    | CLEMENTS, Greg      | 3  | 1  | 1      | 2   | 7     | 6   | 1   | 1     | 2    | 0     | 0   | 10  |
| 30   | DIETRICH, Steve (G) | 8  | 0  | 2      | 2   | 0     | 0   | 0   | 0     | 0    | 0     | 0   | 65  |
| 29   | HENRY, Clayton (G)  | 2  | 0  | 1      | 1   | 0     | 0   | 0   | 0     | 0    | 0     | 0   | 4   |
| 18   | TAMBRONI, Jeff*     | 1  | 0  | 0      | 0   | 2     | 0   | 2   | 0     | 0    | 0     | 0   | 7   |
| 21   | SQUIRE, Dallas*     | 3  | 0  | 0      | 0   | 4     | 2   | 2   | 0     | 0    | 4     | 7   | 5   |
| 17   | GRAY, Anthony*      | 0  | 0  | 0      | 0   | 0     | 0   | 0   | 0     | 0    | 0     | 0   | 0   |
|      | BENCH               | 8  |    |        |     |       |     |     | 6     | 12   |       |     |     |
|      | TOTALS              | 8  | 97 | 140    | 237 | 514   | 361 | 153 | 51    | 105  | 107   | 114 | 504 |
| GOAL | TENDER              |    |    |        |     |       |     |     |       |      |       |     |     |
| #    | GOALIES             | GP | GS | MIN    | GA  | EN    | S0  | SVS | SHOTS | SV%  | AVG.  | W-L |     |
| 29   | HENRY, Clayton      | 2  | 0  | 24:51  | 4   | 0     | 0   | 8   | 12    | .666 | 9.658 | 1-0 |     |
| 30   | DIETRICH, Steve     | 8  | 8  | 455:02 | 90  | 0     | 0   | 322 | 412   | .782 | 11.87 | 3-4 |     |
|      | TEAM TOTALS         | 8  | 8  | 479:53 | 94  | 0     | 0   | 330 | 424   | .778 | 11.75 | 4-4 |     |

<sup>\*</sup> Indicates rookie season

### **KNIGHTHAWKS 1995 PLAYOFF STATISTICS**

| PLAYER               | GP    | G  | Α      | PTS | SHOTS | ON | OFF | PEN   | PIM  | FOW  | FOL | LB  |
|----------------------|-------|----|--------|-----|-------|----|-----|-------|------|------|-----|-----|
| 22 GAIT, Paul        | 2     | 9  | 6      | 15  | 28    | 21 | 7   | 0     | 0    | 0    | 0   | 9   |
| 4 LYONS, Rex*        | 2     | 5  | 4      | 9   | 14    | 10 | 4   | 0     | 0    | 0    | 0   | 5   |
| DRISCOLL, Chris      | 2     | 1  | 7      | 8   | 13    | 8  | 5   | 1     | 2    | 0    | 0   | 8   |
| 5 PARKE, Peter       | 2     | 4  | 2      | 6   | 12    | 12 | 0   | 0     | 0    | 0    | 0   | 5   |
| 1 THORPE, Regy*      | 2     | 0  | 5      | 5   | 1     | 0  | 0   | 1     | 2    | 0    | 0   | 10  |
| MEARNS, Randy        | 2     | 0  | 5      | 5   | 1     | 0  | 1   | 1     | 2    | 0    | 0   | 10  |
| ' LEMON, Brian       | 2     | 1  | 3      | 4   | 6     | 6  | 0   | 1     | 2    | 0    | 0   | 6   |
| 34 JACOBS, Duane     | 2     | 1  | 3      | 4   | 4     | 3  | 1   | 1     | 2    | 0    | 0   | 4   |
| RITER, Matt*         | 2     | 1  | 2      | 3   | 6     | 3  | 3   | 0     | 0    | 0    | 0   | 6   |
| 33 SOUDAN, Tim       | 2     | 1  | 2      | 3   | 10    | 7  | 3   | 0     | 0    | 1    | 0   | 15  |
| DIETRICH, Steve (G   | 6) 2  | 0  | 2      | 2   | 0     | 0  | 0   | 0     | 0    | 0    | 0   | 14  |
| 66 BENEDICT, Mike*   | 2     | 1  | 0      | 1   | 2     | 2  | 0   | 1     | 2    | 0    | 0   | 0   |
| SILCOTT, Brian       | 2     | 0  | 1      | 1   | 1     | 1  | 0   | 0     | 0    | 26   | 28  | 5   |
| 23 BURNAM, Mark      | 2     | 0  | 1      | 1   | 2     | 2  | 0   | 2     | 4    | 0    | 0   | 5   |
| 6 HOLLENBECK, Jere   | emy*2 | 0  | 1      | 1   | 3     | 2  | 1   | 0     | 0    | 0    | 0   | 3   |
| 37 EMMICK, Tom       | 2     | 0  | 0      | 0   | 2     | 2  | 0   | 1     | 2    | 0    | 0   | 5   |
| CLEMENTS, Greg       | 0     | 0  | 0      | 0   | 0     | 0  | 0   | 0     | 0    | 0    | 0   | 0   |
| 7 GRAY, Anthony*     | 0     | 0  | 0      | 0   | 0     | 0  | 0   | 0     | 0    | 0    | 0   | 0   |
| 8 TAMBRONI, Jeff*    | 0     | 0  | 0      | 0   | 0     | 0  | 0   | 0     | 0    | 0    | 0   | 0   |
| 21 SQUIRE, Dallas*   | 0     | 0  | 0      | 0   | 0     | 0  | 0   | 0     | 0    | 0    | 0   | 0   |
| 24 MEAGHER, Bill     | 0     | 0  | 0      | 0   | 0     | 0  | 0   | 0     | 0    | 0    | 0   | 0   |
| 9 HENRY, Clayton (G) | 0     | 0  | 0      | 0   | 0     | 0  | 0   | 0     | 0    | 0    | 0   | 0   |
| 88 HAWKE, Tom*       | 0     | 0  | 0      | 0   | 0     | 0  | 0   | 0     | 0    | 0    | 0   | 0   |
| BENCH                | 2     |    |        |     |       |    |     | 3     | 6    |      |     |     |
| TOTALS               | 2     | 24 | 44     | 68  | 104   | 79 | 25  | 12    | 24   | 27   | 28  | 110 |
| GOALTENDER           |       |    |        |     |       |    |     |       |      |      |     |     |
| GOALIES              | GP    | GS | MIN    | GA  | EN    | SO | SVS | SHOTS | SV%  | AVG. | W-L |     |
| 9 HENRY, Clayton     | 0     | 0  | 0:00   | 0   | 0     | 0  | 0   | 0     | 0    | 0    | 0-0 |     |
| DIETRICH, Steve      | 2     | 2  | 120:00 | 23  | 0     | 0  | 81  | 104   | .779 | 11.5 | 1-1 |     |
| <b>TEAM TOTALS</b>   | 2     | 2  | 120:00 | 23  | 0     | 0  | 81  | 104   | .779 | 11.5 | 1-1 |     |

<sup>\*</sup> Indicates rookie season

### **KNIGHTHAWKS 1996 REGULAR SEASON STATISTICS**

| #    | PLAYER              | GP | G   | Α      | PTS | PPG | SHG | SH  | ON/OFF  | PIM    | F0      | LB  |
|------|---------------------|----|-----|--------|-----|-----|-----|-----|---------|--------|---------|-----|
| 34   | JACOBS, Duane       | 10 | 25  | 27     | 52  | 8   | 1   | 69  | 57/12   | 11/25  | 0-1     | 51  |
| 19   | GAIT, Paul          | 9  | 24  | 21     | 45  | 3   | 2   | 107 | 78/29   | 2/4    | 0-1     | 64  |
| 93   | DRISCOLL, Chris     | 10 | 18  | 24     | 42  | 1   | 3   | 96  | 71/25   | 6/18   | 2-1     | 48  |
| 36   | MEARNS, Randy       | 10 | 10  | 24     | 34  | 1   | 2   | 29  | 24/5    | 4/8    | 0-0     | 63  |
| 33   | SOUDAN, Tim         | 10 | 15  | 17     | 32  | 0   | 3   | 91  | 60/31   | 5/13   | 47-59   | 87  |
| 18   | BOMBERRY, Cam*      | 10 | 12  | 19     | 31  | 1   | 0   | 59  | 39/20   | 4/8    | 0-2     | 54  |
| 15   | PARKE, Peter        | 9  | 11  | 8      | 19  | 4   | 2   | 62  | 40/22   | 0/0    | 0-0     | 31  |
| 5    | RITER, Matt         | 10 | 9   | 10     | 19  | 0   | 0   | 41  | 22/19   | 3/6    | 3-6     | 22  |
| 14   | LYONS, Rex          | 9  | 7   | 8      | 15  | 0   | 0   | 48  | 36/12   | 2/4    | 3-10    | 34  |
| 9    | FIETTA, Mark*       | 7  | 6   | 7      | 13  | 0   | 0   | 26  | 18/8    | 1/2    | 0-0     | 38  |
| 7    | LEMON, Brian        | 10 | 3   | 10     | 13  | 0   | 0   | 18  | 11/7    | 4/8    | 0-0     | 60  |
| 16   | HOLLENBECK, Jeremy  | 8  | 3   | 7      | 10  | 0   | 0   | 25  | 18/7    | 4/8    | 0-0     | 36  |
| 2    | KERWICK, Matt       | 5  | 1   | 5      | 6   | 0   | 0   | 15  | 12/3    | 0      | 0-0     | 13  |
| 4    | SILCOTT, Brian      | 10 | 0   | 6      | 6   | 0   | 0   | 5   | 4/1     | 3/6    | 94-95   | 49  |
| 31   | DIETRICH, Steve (G) | 10 | 0   | 6      | 6   | 0   | 0   | 1   | 1/0     | 0/0    | 0-0     | 116 |
| 14   | COLLINS, Derek (G)* | 3  | 0   | 5      | 5   | 0   | 0   | 0   | 0/0     | 0/0    | 0-0     | 19  |
| 11   | THORPE, Regy        | 10 | 0   | 5      | 5   | 0   | 0   | 3   | 1/2     | 15/30  | 1-4     | 72  |
| 37   | EMMICK, Tom         | 5  | 2   | 1      | 3   | 0   | 0   | 11  | 8/3     | 7/14   | 0-0     | 9   |
| 7    | BLANDING, Jim       | 2  | 1   | 0      | 1   | 0   | 0   | 2   | 1/1     | 0/0    | 0-0     | 2   |
| }    | COLSEY, Roy*        | 2  | 1   | 0      | 1   | 0   | 0   | 2   | 1/14    | 0/0    | 0-0     | 2   |
| 66   | BENEDICT, Mike      | 3  | 0   | 1      | 1   | 0   | 0   | 14  | 11/3    | 0/0    | 0-0     | 5   |
| 28   | COUGEVAN, Pat*      | 1  | 0   | 0      | 0   | 0   | 0   | 0   | 0/0     | 0/0    | 0-0     | 1   |
| 1    | GENERAL, Derek (G)* | 0  | 0   | 0      | 0   | 0   | 0   | 0   | 0/0     | 0/0    | 0-0     | 0   |
|      | BENCH               | 10 |     |        |     |     |     |     |         | 3/6    |         |     |
|      | TOTALS              | 10 | 148 | 211    | 359 | 18  | 13  | 727 | 513/214 | 75/162 | 150/179 | 880 |
| GOAL | TENDER              |    |     |        |     |     |     |     |         |        |         |     |
| #    | GOALIES             | GP | GS  | MIN    | GA  | EN  | SH  | SVS | SHOTS   | SV%    | AVG.    | W-L |
| 44   | COLLINS, Derek      | 3  | 0   | 95:24  | 20  | 0   | 0   | 69  | 89      | .775   | 12.59   | 1-1 |
| 31   | DIETRICH, Steve     | 10 | 10  | 504:47 | 116 | 1   | 0   | 376 | 493     | .763   | 13.79   | 5-3 |
|      | TEAM TOTALS         | 10 | 10  | 600:11 | 136 | 1   | 0   | 445 | 582     | .764   | 13.6    | 6-4 |

<sup>\*</sup> Indicates rookie season

### **KNIGHTHAWKS 1996 PLAYOFF STATISTICS**

| # PLAYER    |               | GP  | G  | Α     | PTS | PPG | SHG | SH  | ON/OFF | PIM  | F0    | LB  |
|-------------|---------------|-----|----|-------|-----|-----|-----|-----|--------|------|-------|-----|
| 36 MEARNS   | S, Randy      | 1   | 2  | 3     | 5   | 1   | 0   | 5   | 5/0    | 0/0  | 0-0   | 8   |
| 19 GAIT, Pa | ul            | 1   | 3  | 1     | 4   | 2   | 0   | 10  | 7/3    | 0/0  | 0-0   | 7   |
| 15 PARKE, F | Peter         | 1   | 3  | 0     | 3   | 1   | 1   | 12  | 11/1   | 0/0  | 0-0   | 6   |
| 93 DRISCOL  | L, Chris      | 1   | 0  | 3     | 3   | 0   | 0   | 5   | 4/1    | 0/0  | 0-0   | 3   |
| 33 SOUDAN   | I, Tim        | 1   | 1  | 1     | 2   | 0   | 0   | 8   | 4/4    | 1/2  | 3-6   | 9   |
| 9 FIETTA,   | Mark*         | 1   | 1  | 1     | 2   | 0   | 0   | 4   | 3/1    | 1/5  | 0-0   | 6   |
| 14 LYONS, F | Rex           | 1   | 0  | 2     | 2   | 0   | 0   | 3   | 1/2    | 0/0  | 0-0   | 5   |
| 4 SILCOTT   | , Brian       | 1   | 0  | 1     | 1   | 0   | 0   | 1   | 1/0    | 1/2  | 7-15  | 5   |
| 31 DIETRIC  | H, Steve (G)  | 1   | 0  | 1     | 1   | 0   | 0   | 0   | 0/0    | 0/0  | 0-0   | 13  |
| 5 RITER, M  | /latt         | 1   | 0  | 0     | 0   | 0   | 0   | 2   | 2/0    | 0/0  | 0-0   | 2   |
| 7 LEMON,    | Brian         | 1   | 0  | 0     | 0   | 0   | 0   | 2   | 2/0    | 0/0  | 0-0   | 2   |
| 11 THORPE   | , Regy        | 1   | 0  | 0     | 0   | 0   | 0   | 0   | 0/0    | 0/0  | 0-1   | 9   |
| 16 HOLLEN   | BECK, Jerem   | y 1 | 0  | 0     | 0   | 0   | 0   | 0   | 0/0    | 0/0  | 0-0   | 5   |
| 18 BOMBER   | RRY, Cam*     | 1   | 0  | 0     | 0   | 0   | 0   | 5   | 3/2    | 0/0  | 0-0   | 4   |
| 34 JACOBS   | , Duane       | 1   | 0  | 0     | 0   | 0   | 0   | 2   | 1/1    | 0/0  | 0-0   | 2   |
| 37 EMMICK   | , Tom         | 1   | 0  | 0     | 0   | 0   | 0   | 1   | 1/0    | 0/0  | 0-0   | 0   |
| 44 COLLINS  | G, Derek (G)* | 1   | 0  | 0     | 0   | 0   | 0   | 0   | 0/0    | 0/0  | 0-0   | 0   |
| 66 BENEDIO  | CT, Mike      | 0   | 0  | 0     | 0   | 0   | 0   | 0   | 0/0    | 0/0  | 0-0   | 0   |
| 2 KERWIC    | K, Matt       | 0   | 0  | 0     | 0   | 0   | 0   | 0   | 0/0    | 0/0  | 0-0   | 0   |
| 3 COLSEY,   | Roy*          | 0   | 0  | 0     | 0   | 0   | 0   | 0   | 0/0    | 0/0  | 0-0   | 0   |
| 28 COUGEV   | 'AN, Pat*     | 0   | 0  | 0     | 0   | 0   | 0   | 0   | 0/0    | 0/0  | 0-0   | 0   |
| 77 BLANDIN  | NG, Jim       | 0   | 0  | 0     | 0   | 0   | 0   | 0   | 0/0    | 0/0  | 0-0   | 0   |
| 1 GENERA    | L, Derek (G)* | 0   | 0  | 0     | 0   | 0   | 0   | 0   | 0/0    | 0/0  | 0-0   | 0   |
| BENCH       |               | 1   | 0  | 0     | 0   | 0   | 0   | 0   | 0      | 1/2  | 0     | 0   |
| TOTALS      |               | 1   | 10 | 13    | 23  | 4   | 1   | 60  | 45/15  | 4/11 | 10-22 | 86  |
| GOALTENDER  |               |     |    |       |     |     |     |     |        |      |       |     |
| # GOALIES   | S             | GP  | GS | MIN   | GA  | EN  | S0  | svs | SHOTS  | SV%  | AVG.  | W-L |
| 44 COLLINS  | S, Derek      | 1   | 0  | 1:22  | 2   | 0   | 0   | 0   | 2      | 0    | 2     | 0-0 |
| 30 DIETRIC  | H, Steve      | 1   | 1  | 58:34 | 16  | 0   | 0   | 42  | 58     | .724 | 16.45 | 0-1 |
| TEAM TO     | DTALS         | 1   | 1  | 60:00 | 18  | 0   | 0   | 42  | 60     | .724 | 18.45 | 0-1 |

<sup>\*</sup> Indicates rookie season

#### **KNIGHTHAWKS 1997 REGULAR SEASON STATISTICS**

| #    | PLAYER             | GP | G   | Α      | PTS | PPG | SHG | SH    | ON/OFF  | PIM    | F0      | LB  |
|------|--------------------|----|-----|--------|-----|-----|-----|-------|---------|--------|---------|-----|
| 19   | GAIT, Paul         | 10 | 40  | 25     | 65  | 10  | 5   | 161   | 131/30  | 3/6    | 0-0     | 58  |
| 93   | DRISCOLL, Chris    | 10 | 24  | 25     | 49  | 8   | 1   | 95    | 64/31   | 8/19   | 2-0     | 52  |
| 34   | JACOBS, Duane      | 10 | 19  | 26     | 45  | 8   | 1   | 58    | 47/11   | 5/10   | 0-1     | 55  |
| 36   | MEARNS, Randy      | 10 | 9   | 17     | 26  | 1   | 4   | 40    | 28/12   | 9/18   | 0-4     | 55  |
| 16   | HOLLENBECK, Jeremy | 10 | 7   | 17     | 24  | 5   | 0   | 28    | 23/5    | 1/2    | 9-16    | 45  |
| 33   | SOUDAN, Tim        | 10 | 17  | 7      | 24  | 0   | 5   | 78    | 59/19   | 7/14   | 39-67   | 55  |
| 5    | RITER, Matt        | 10 | 10  | 10     | 20  | 0   | 0   | 32    | 24/8    | 3/14   | 18-28   | 36  |
| 10   | McCREADY, Pat      | 10 | 4   | 15     | 19  | 0   | 0   | 38    | 29/9    | 4/8    | 0-0     | 48  |
| 18   | BOMBERRY, Cam      | 10 | 5   | 11     | 16  | 3   | 0   | 48    | 32/16   | 5/10   | 0-0     | 34  |
| 30   | DIETRICH, Steve    | 10 | 0   | 14     | 14  | 0   | 0   | 0     | 0/0     | 0/0    | 0-0     | 82  |
| 15   | TEAT, Dan*         | 9  | 8   | 4      | 12  | 0   | 0   | 32    | 25/7    | 8/16   | 0-0     | 30  |
| 11   | THORPE, Regy       | 10 | 0   | 10     | 10  | 0   | 0   | 2     | 1/1     | 15/36  | 4-5     | 56  |
| 66   | BENEDICT, Mike     | 5  | 5   | 2      | 7   | 0   | 0   | 26    | 21/5    | 3/6    | 0-0     | 7   |
| 20   | SANTOS, Shaydon*   | 7  | 2   | 4      | 6   | 0   | 0   | 8     | 6/2     | 9/18   | 1-5     | 21  |
| 4    | BAKER, Yul*        | 10 | 1   | 4      | 5   | 0   | 0   | 17    | 13/3    | 3/6    | 73-58   | 39  |
| 9    | FIETTA, Mark       | 6  | 3   | 1      | 4   | 0   | 0   | 14    | 8/6     | 5/10   | 0-1     | 28  |
| 23   | LOCKWOOD, Charlie  | 3  | 0   | 3      | 3   | 0   | 0   | 9     | 3/6     | 1/2    | 0-0     | 8   |
| 37   | EMMICK, Tom        | 4  | 1   | 1      | 2   | 0   | 0   | 5     | 4/1     | 4/11   | 0-0     | 2   |
| 72   | BOMBERRY, Cory*    | 1  | 0   | 2      | 2   | 0   | 0   | 1     | 1/0     | 1/2    | 1-4     | 2   |
| 88   | BYRNE, Gery        | 3  | 0   | 2      | 2   | 0   | 0   | 0     | 0/0     | 0/0    | 0-0     | 19  |
| 8    | POWLESS, Neal*     | 2  | 1   | 0      | 1   | 0   | 0   | 6     | 5/1     | 0/0    | 0-0     | 2   |
| 1    | GENERAL, Derek     | 2  | 0   | 0      | 0   | 0   | 0   | 0     | 0/0     | 0/0    | 0-0     | 0   |
| 0    | PAUL, Peter*       | 0  | 0   | 0      | 0   | 0   | 0   | 0     | 0/0     | 0/0    | 0-0     | 0   |
|      | BENCH              | 10 |     |        |     |     |     |       |         | 4/8    |         |     |
|      | TOTALS             | 10 | 156 | 200    | 356 | 35  | 16  | 698   | 524/174 | 98/216 | 149/189 | 744 |
| GOAI | TENDER             |    |     |        |     |     |     |       |         |        |         |     |
| #    | GOALIES            | GP | GS  | MIN    | GA  | EN  | SVS | SHOTS | SV%     | AVG.   | W-L     |     |
| 30   | DIETRICH, Steve    | 10 | 10  | 592:47 | 132 | 0   | 396 | 528   | .750    | 13.36  | 5-5-0   |     |
| 1    | GENERAL, Derek     | 2  | 0   | 9:29   | 3   | 0   | 5   | 8     | .625    | 19.37  | 0-0-0   |     |
|      | <b>TEAM TOTALS</b> | 10 | 10  | 602:16 | 135 | 0   | 401 | 536   | .750    | 13.45  | 5-5-0   |     |

<sup>\*</sup> Indicates rookie season

#### **KNIGHTHAWKS 1997 PLAYOFF STATISTICS**

| #    | PLAYER             | GP  | G  | Α      | PTS | PPG | SHG | SH    | ON/OFF | PIM   | F0    | LB  |
|------|--------------------|-----|----|--------|-----|-----|-----|-------|--------|-------|-------|-----|
| 19   | GAIT, Paul         | 2   | 10 | 6      | 16  | 2   | 1   | 36    | 28/8   | 2/4   | 0-0   | 10  |
| 93   | DRISCOLL, Chris    | 2   | 4  | 6      | 10  | 1   | 0   | 20    | 17/3   | 2/4   | 0-2   | 7   |
| 34   | JACOBS, Duane      | 2   | 6  | 2      | 8   | 4   | 1   | 11    | 10/1   | 3/6   | 0-0   | 13  |
| 15   | TEAT, Dan*         | 2   | 2  | 5      | 7   | 1   | 0   | 9     | 5/4    | 0/0   | 0-0   | 6   |
| 36   | MEARNS, Randy      | 2   | 0  | 6      | 6   | 0   | 0   | 6     | 5/1    | 0/0   | 0-0   | 16  |
| 33   | SOUDAN, Tim        | 2   | 0  | 5      | 5   | 0   | 0   | 9     | 6/3    | 2/4   | 8-10  | 16  |
| 5    | RITER, Matt        | 2   | 3  | 2      | 5   | 0   | 1   | 7     | 6/1    | 2/4   | 6-13  | 4   |
| 16   | HOLLENBECK, Jeremy | / 2 | 2  | 2      | 4   | 0   | 0   | 8     | 8/0    | 1/2   | 0-0   | 5   |
| 4    | BAKER, Yul*        | 2   | 1  | 2      | 3   | 0   | 0   | 3     | 3/0    | 2/4   | 9-10  | 6   |
| 30   | DIETRICH, Steve    | `2  | 0  | 3      | 3   | 0   | 0   | 0     | 0/0    | 0/0   | 0-0   | 23  |
| 66   | BENEDICT, Mike     | 2   | 2  | 0      | 2   | 0   | 0   | 7     | 5/2    | 2/4   | 0-0   | 1   |
| 9    | FIETTA, Mark       | 2   | 0  | 2      | 2   | 0   | 0   | 3     | 2/1    | 0/0   | 0-0   | 7   |
| 20   | SANTOS, Shaydon*   | 2   | 0  | 2      | 2   | 0   | 0   | 2     | 2/0    | 2/4   | 3-2   | 5   |
| 18   | BOMBBERY, Cam      | 2   | 0  | 1      | 1   | 0   | 0   | 10    | 7/3    | 2/4   | 0-0   | 8   |
| 10   | McCREADY, Pat      | 2   | 0  | 1      | 1   | 0   | 0   | 4     | 3/1    | 2/7   | 0-0   | 5   |
| 11   | THORPE, Regy       | 2   | 0  | 1      | 1   | 0   | 0   | 0     | 0/0    | 2/4   | 0-0   | 14  |
| 23   | LOCKWOOD, Charlie  | 0   | 0  | 0      | 0   | 0   | 0   | 0     | 0/0    | 0/0   | 0-0   | 0   |
| 37   | EMMICK, Tom        | 0   | 0  | 0      | 0   | 0   | 0   | 0     | 0/0    | 0/0   | 0-0   | 0   |
| 72   | BOMBERRY, Cory*    | 0   | 0  | 0      | 0   | 0   | 0   | 0     | 0/0    | 0/0   | 0-0   | 0   |
| 8    | POWLESS, Neal*     | 0   | 0  | 0      | 0   | 0   | 0   | 0     | 0/0    | 0/0   | 0-0   | 0   |
| 88   | BYRNE, Gerry       | 0   | 0  | 0      | 0   | 0   | 0   | 0     | 0/0    | 0/0   | 0-0   | 0   |
| 1    | GENERAL, Derek     | 0   | 0  | 0      | 0   | 0   | 0   | 0     | 0/0    | 0/0   | 0-0   | 0   |
| 0    | PAUL, Peter*       | 0   | 0  | 0      | 0   | 0   | 0   | 0     | 0/0    | 0/0   | 0-0   | 0   |
|      | BENCH              | 0   | 0  | 0      | 0   | 0   | 0   | 0     | 0      | 0     | 0     | 0   |
|      | TOTALS             | 2   | 30 | 46     | 76  | 8   | 3   | 135   | 106/28 | 24/51 | 26-37 | 146 |
| GOAL | TENDER             |     |    |        |     |     |     |       |        |       |       |     |
| #    | GOALIES            | GP  | GS | MIN    | GA  | EN  | SVS | SHOTS | SV%    | AVG.  | W-L   |     |
| 30   | DIETRICH, Steve    | 2   | 2  | 120:00 | 25  | 0   | 92  | 117   | 78.6%  | 12.5  | 2-0   |     |
| 1    | GENERAL, Derek     | 0   | 0  | 0:00   | 0   | 0   | 0   | 0     | 0.0%   | 0.0   | 0-0   |     |
|      | TEAM TOTALS        | 2   | 2  | 120:00 | 25  | 0   | 92  | 117   | 78.6%  | 12.5  | 2-0   |     |

<sup>\*</sup> Indicates rookie season

#### **KNIGHTHAWKS 1998 REGULAR SEASON STATISTICS**

| #     | PLAYER              | GP | G   | Α      | PTS | PPG | SHG | SH    | ON/OFF  | PIM     | F0      | LB  |
|-------|---------------------|----|-----|--------|-----|-----|-----|-------|---------|---------|---------|-----|
| 72    | BOMBERRY, Cory*     | 12 | 19  | 31     | 50  | 4   | 0   | 86    | 59/27   | 13/26   | 94-84   | 56  |
| 34    | JACOBS, Duane       | 12 | 21  | 23     | 44  | 10  | 1   | 67    | 48/19   | 7/14    | 0-0     | 43  |
| 22    | MALAWSKY, Curt*     | 11 | 17  | 24     | 41  | 7   | 2   | 81    | 66/15   | 8/16    | 0-1     | 55  |
| 4     | DOWLING, Ted        | 10 | 21  | 12     | 33  | 8   | 0   | 85    | 63/22   | 8/22    | 0-2     | 60  |
| 33    | SOUDAN, Tim         | 12 | 12  | 19     | 31  | 0   | 0   | 65    | 41/24   | 4/8     | 63-58   | 55  |
| 15    | TEAT, Dan           | 11 | 13  | 16     | 29  | 1   | 1   | 57    | 53/4    | 2/7     | 0-2     | 41  |
| 36    | MEARNS, Randy       | 11 | 7   | 20     | 27  | 0   | 0   | 41    | 33/8    | 3/6     | 0-0     | 44  |
| 88    | WILFONG, Jeff       | 9  | 16  | 10     | 26  | 3   | 2   | 55    | 42/13   | 7/17    | 0-0     | 22  |
| 16    | HOLLENBECK, Jeremy  | 12 | 5   | 19     | 24  | 0   | 0   | 35    | 27/8    | 5/10    | 2-1     | 46  |
| 10    | McCREADY, Pat       | 9  | 8   | 14     | 22  | 1   | 3   | 30    | 24/6    | 10/37   | 1-1     | 46  |
| 93    | DRISCOLL, Chris     | 5  | 9   | 12     | 21  | 2   | 1   | 40    | 33/7    | 4/8     | 0-0     | 13  |
| 5     | RITER, Matt         | 11 | 7   | 10     | 17  | 3   | 0   | 26    | 19/7    | 2/4     | 27-41   | 31  |
| 18    | BOMBERRY, Cam       | 9  | 5   | 12     | 17  | 2   | 0   | 33    | 25/8    | 0/0     | 0-0     | 14  |
| 13    | DANCE, Kevin        | 10 | 3   | 8      | 11  | 0   | 0   | 18    | 13/5    | 8/25    | 0-1     | 46  |
| 30    | DIETRICH, Steve     | 8  | 0   | 11     | 11  | 0   | 0   | 0     | 0/0     | 0/0     | 0-0     | 36  |
| 1     | GENERAL, Derek      | 5  | 0   | 6      | 6   | 0   | 0   | 0     | 0/0     | 1/5     | 0-0     | 15  |
| 11    | THORPE, Regy        | 12 | 0   | 6      | 6   | 0   | 0   | 9     | 9/0     | 15/36   | 1-1     | 68  |
| 2     | ROTHFUSS, Brent*    | 3  | 3   | 1      | 4   | 0   | 0   | 11    | 9/2     | 1/2     | 0-0     | 6   |
| 19    | SANDERSON, Josh*    | 4  | 1   | 3      | 4   | 0   | 0   | 19    | 14/5    | 3/6     | 0-0     | 10  |
| 92    | COX, Kevin          | 1  | 1   | 0      | 1   | 0   | 0   | 2     | 2/0     | 0/0     | 0-0     | 5   |
| 39    | GERRIE, Bill        | 1  | 0   | 1      | 1   | 0   | 0   | 0     | 0/0     | 0/0     | 0-0     | 2   |
| 17    | FISHER, Bobby*      | 3  | 0   | 1      | 1   | 0   | 0   | 13    | 9/4     | 2/7     | 0-1     | 12  |
| 20    | KRUGER, Rusty*      | 3  | 0   | 1      | 1   | 0   | 0   | 10    | 7/3     | 3/15    | 0-0     | 8   |
| 42    | COUGEVAN, Pat       | 3  | 0   | 1      | 1   | 0   | 0   | 2     | 2/0     | 2/4     | 0-0     | 3   |
| 96    | SHOULBERG, Charlie* | 1  | 0   | 0      | 0   | 0   | 0   | 0     | 0/0     | 0/0     | 0-0     | 2   |
| 37    | EMMICK, Tom         | 3  | 0   | 0      | 0   | 0   | 0   | 5     | 5/0     | 2/4     | 0-0     | 13  |
|       | BENCH               | 12 |     |        |     |     |     |       |         | 5/10    |         |     |
|       | TOTALS              | 12 | 168 | 261    | 429 | 41  | 10  | 790   | 603/187 | 115/289 | 188/193 | 752 |
| GOAI. | TENDER              |    |     |        |     |     |     |       |         |         |         |     |
| #     | GOALIES             | GP | GS  | MIN    | GA  | EN  | SVS | SHOTS | SV%     | AVG.    | W-L     |     |
| 30    | DIETRICH, Steve     | 8  | 8   | 462:43 | 91  | 0   | 320 | 411   | .779    | 11.8    | 5-3     |     |
| 1     | GENERAL, Derek      | 5  | 4   | 239:55 | 59  | 0   | 173 | 232   | .746    | 14.76   | 1-2     |     |
| 39    | GERRIE, Bill        | 1  | 0   | 25:31  | 9   | 0   | 9   | 18    | .500    | 21.18   | 0-1     |     |
|       | TEAM TOTALS         | 12 | 12  | 729:06 | 159 | 0   | 502 | 661   | .759    | 13.08   | 6-6     |     |

<sup>\*</sup> Indicates rookie season

#### **KNIGHTHAWKS 1998 PLAYOFF STATISTICS**

| #  | PLAYER             | GP | G  | Α     | PTS | PPG | SHG | SH    | ON/OFF | PIM   | F0    | LB |
|----|--------------------|----|----|-------|-----|-----|-----|-------|--------|-------|-------|----|
| 22 | MALAWSKY, Curt*    | 1  | 5  | 1     | 6   | 2   | 0   | 11    | 11/0   | 1/2   | 0-0   | 5  |
| 72 | BOMBERRY, Cory*    | 1  | 3  | 2     | 5   | 0   | 0   | 4     | 4/0    | 1/2   | 0-0   | 1  |
| 34 | JACOBS, Duane      | 1  | 1  | 4     | 5   | 1   | 0   | 6     | 4/2    | 0/0   | 0-0   | 5  |
| 4  | DOWLING, Ted       | 1  | 2  | 1     | 3   | 0   | 0   | 9     | 7/2    | 1/2   | 0-0   | 4  |
| 10 | McCREADY, Pat      | 1  | 0  | 3     | 3   | 0   | 0   | 1     | 0/1    | 1/2   | 0-0   | 7  |
| 33 | SOUDAN, Tim        | 1  | 2  | 0     | 2   | 0   | 0   | 4     | 4/0    | 0/0   | 6-6   | 2  |
| 15 | TEAT, Dan          | 1  | 1  | 1     | 2   | 0   | 0   | 1     | 1/0    | 1/2   | 0-0   | 3  |
| 16 | HOLLENBECK, Jeremy | 1  | 0  | 2     | 2   | 0   | 0   | 1     | 1/0    | 1/2   | 0-0   | 1  |
| 36 | MEARNS, Randy      | 1  | 0  | 2     | 2   | 0   | 0   | 2     | 1/1    | 1/2   | 0-0   | 2  |
| 1  | GENERAL, Derek     | 1  | 0  | 1     | 1   | 0   | 0   | 0     | 0/0    | 0/0   | 0-0   | 1  |
| 17 | FISHER, Bobby*     | 1  | 0  | 1     | 1   | 0   | 0   | 3     | 1/2    | 0/0   | 0-0   | 3  |
| 5  | RITER, Matt        | 1  | 0  | 1     | 0   | 0   | 0   | 0     | 0/0    | 0/0   | 56    | 1  |
| 13 | DANCE, Kevin       | 1  | 0  | 0     | 0   | 0   | 0   | 0     | 0/0    | 0/0   | 0-0   | 6  |
| 30 | DIETRICH, Steve    | 1  | 0  | 0     | 0   | 0   | 0   | 0     | 0/0    | 0/0   | 0/0   | 2  |
| 93 | DRISCOLL, Chris    | 1  | 0  | 0     | 0   | 0   | 0   | 5     | 2/3    | 0/0   | 2-6   | 2  |
| 2  | ROTHFUSS, Brent*   | 1  | 0  | 0     | 0   | 0   | 0   | 0     | 0/0    | 1/2   | 0-0   | 2  |
| 11 | THORPE, Regy       | 1  | 0  | 0     | 0   | 0   | 0   | 0     | 0/0    | 0/0   | 1-1   | 2  |
|    | BENCH              |    |    |       |     |     |     |       |        |       |       |    |
|    | TOTALS             | 1  | 14 | 18    | 32  | 3   | 0   | 47    | 36/11  | 9/18  | 14/19 | 49 |
|    |                    |    |    |       |     |     |     |       |        |       |       |    |
|    | TENDER             |    |    |       |     |     |     |       |        |       |       |    |
| #  | GOALIES            | GP | GS | MIN   | GA  | EN  | SVS | SHOTS | SV%    | AVG.  | W-L   |    |
| 30 | DIETRICH, Steve    | 1  | 1  | 54:31 | 13  | 0   | 46  | 59    | 77.9%  | 14.36 | 0-1   |    |
| 1  | GENERAL, Derek     | 1  | 0  | 5:29  | 2   | 0   | 6   | 8     | 74.6%  | 22.68 | 0-0   |    |
|    | TEAM TOTALS        | 1  | 1  | 60:00 | 15  | 0   | 52  | 67    | 75.9%  | 15.00 | 0-1   |    |

<sup>\*</sup> Indicates rookie season

#### **KNIGHTHAWKS 1999 REGULAR SEASON STATISTICS**

| #      | PLAYER                 | GP    | G   | Α      | PTS | PPG | SHG | SH    | ON/OFF | PIM     | F0     | LB  |
|--------|------------------------|-------|-----|--------|-----|-----|-----|-------|--------|---------|--------|-----|
| 34     | JACOBS, Duane          | 12    | 27  | 21     | 48  | 5   | 1   | 71    | 62/9   | 3/9     | 0-0    | 39  |
| 33     | SOUDAN, Tim            | 12    | 17  | 19     | 36  | 2   | 1   | 75    | 53/22  | 2/4     | 61-74  | 74  |
| 43     | KILGOUR, Darris        | 2     | 3   | 3      | 6   | 1   | 1   | 6     | 5/1    | 0/0     | 0-0    | 3   |
|        | Season Totals          | 10    | 16  | 19     | 35  | 4   | 1   | 82    | 60/22  | 12/24   | 1-1    | 43  |
| 22     | MALAWSKY, Curt         | 12    | 16  | 18     | 34  | 1   | 1   | 78    | 64/14  | 2/4     | 0-0    | 57  |
| 4      | DOWLING, Ted           | 11    | 16  | 16     | 32  | 4   | 1   | 96    | 68/28  | 7/14    | 0-0    | 46  |
| 72     | BOMBERRY, Cory         | 12    | 11  | 21     | 32  | 2   | 0   | 64    | 42/22  | 10/23   | 103-95 | 62  |
| 99     | POWELL, Casey*         | 9     | 9   | 21     | 30  | 0   | 1   | 66    | 46/20  | 3/6     | 0-0    | 41  |
| 36     | MEARNS, Randy          | 10    | 9   | 18     | 27  | 2   | 0   | 32    | 22/10  | 2/4     | 1-0    | 50  |
| 20     | KRUGER, Rusty          | 11    | 17  | 8      | 25  | 5   | 1   | 67    | 53/14  | 8/16    | 0-0    | 49  |
| 0      | McCREADY, Pat          | 10    | 7   | 16     | 23  | 0   | 1   | 32    | 27/5   | 4/8     | 0-0    | 46  |
| 6      | HOLLENBECK, Jerem      | y 12  | 8   | 14     | 22  | 2   | 0   | 22    | 17/5   | 2/4     | 11-18  | 42  |
| 5      | TEAT, Dan              | 10    | 11  | 7      | 18  | 0   | 0   | 46    | 35/11  | 3/6     | 0-0    | 29  |
| 9      | SANDERSON, Josh        | 5     | 6   | 6      | 12  | 2   | 1   | 42    | 26/16  | 1/2     | 0-0    | 17  |
| 13     | DANCE, Kevin           | 9     | 2   | 9      | 11  | 0   | 0   | 13    | 10/3   | 13/32   | 0-0    | 51  |
| 32     | MacARTHUR, Brad*       | 11    | 1   | 9      | 10  | 0   | 0   | 14    | 10/4   | 11/30   | 4-3    | 48  |
| 14     | CECCONI, Dean          | 1     | 0   | 1      | 1   | 0   | 0   | 2     | 2/0    | 0/0     | 0-0    | 4   |
|        | Season Totals          | 6     | 4   | 3      | 7   | 0   | 0   | 17    | 13/4   | 3/6     | 0-2    | 22  |
| 1      | THORPE, Regy           | 12    | 1   | 5      | 6   | 0   | 0   | 5     | 3/2    | 14/28   | 2-2    | 71  |
| 39     | O'TOOLE, Pat           | 8     | 0   | 6      | 6   | 0   | 0   | 0     | 0/0    | 0/0     | 0-0    | 62  |
| 38     | HASEN, Mike            | 6     | 1   | 2      | 3   | 0   | 0   | 6     | 3/3    | 3/6     | 0-0    | 19  |
|        | Season Totals          | 10    | 1   | 4      | 5   | 0   | 0   | 9     | 4/5    | 4/8     | 0-0    | 29  |
|        | GENERAL, Derek         | 8     | 0   | 4      | 4   | 0   | 0   | 0     | 0/0    | 2/4     | 0-0    | 14  |
|        | BENCH                  | 12    | 0   | 0      | 0   | 0   | 0   | 0     | 0/0    | 11/22   | 0-0    | 0   |
| )epart | ted Players/Out for Se | ason: |     |        |     |     |     |       |        |         |        |     |
| 93     | DRISCOLL, Chris        | 9     | 6   | 27     | 33  | 1   | 0   | 62    | 40/22  | 5/10    | 0-0    | 29  |
| 8      | BOMBERRY, Cam          | 2     | 1   | 2      | 3   | 0   | 0   | 3     | 3/0    | 1/2     | 0-0    | 4   |
| 0      | DIETRICH, Steve        | 3     | 0   | 2      | 2   | 0   | 0   | 0     | 0/0    | 0/0     | 0-0    | 5   |
| 15     | CARMEAN, Tom           | 1     | 0   | 0      | 0   | 0   | 0   | 5     | 4/1    | 0/0     | 0-0    | 7   |
| )      | ROTHFUSS, Brent        | 1     | 0   | 0      | 0   | 0   | 0   | 5     | 3/2    | 0/0     | 0-0    | 3   |
|        | TOTALS                 | 12    | 169 | 255    | 424 | 27  | 9   | 812   |        | 107/234 |        | 872 |
| GOALT  | ENDER                  |       |     |        |     |     |     |       |        |         |        |     |
| #      | GOALIES                | GP    | GS  | MIN    | GA  | EN  | SVS | SHOTS | SV%    | AVG.    | W-L    |     |
| 39     | O'TOOLE, Pat           | 8     | 5   | 357:03 | 65  | 1   | 221 | 286   | .772   | 10.92   | 5-2    |     |
|        | GENERAL, Derek         | 8     | 4   | 240:19 | 61  | 0   | 161 | 222   | .725   | 15.25   | 3-0    |     |
| 30     | DIETRICH, Steve        | 3     | 3   | 123:50 | 32  | 1   | 87  | 119   | .731   | 15.48   | 0-2    |     |
|        | TEAM TOTALS            | 12    | 12  | 722:12 | 158 | 2   | 469 | 627   | .748   | 13.30   | 8-4    |     |

<sup>\*</sup> Indicates rookie season

#### **KNIGHTHAWKS 1999 PLAYOFF STATISTICS**

| #    | PLAYER             | GP | G  | Α      | PTS | PPG | SHG | SH    | ON/OFF | PIM   | F0    | LB  |  |
|------|--------------------|----|----|--------|-----|-----|-----|-------|--------|-------|-------|-----|--|
| 34   | JACOBS, Duane      | 2  | 3  | 6      | 9   | 1   | 1   | 12    | 10/2   | 2/4   | 0-0   | 13  |  |
| 33   | SOUDAN, Tim        | 2  | 3  | 6      | 9   | 0   | 0   | 16    | 13/3   | 1/2   | 7-5   | 7   |  |
| 22   | MALAWSKY, Curt     | 2  | 4  | 4      | 8   | 2   | 0   | 13    | 10/3   | 0/0   | 0-0   | 12  |  |
| 43   | KILGOUR, Darris    | 2  | 3  | 3      | 6   | 1   | 0   | 18    | 9/9    | 2/4   | 1-0   | 5   |  |
| 36   | MEARNS, Randy      | 2  | 0  | 6      | 6   | 0   | 0   | 3     | 2/1    | 0/0   | 0-0   | 18  |  |
| 4    | DOWLING, Ted       | 2  | 5  | 0      | 5   | 1   | 0   | 15    | 12/3   | 4/8   | 0-0   | 8   |  |
| 20   | KRUGER, Rusty      | 2  | 3  | 2      | 5   | 1   | 0   | 13    | 10/3   | 2/4   | 0-0   | 7   |  |
| 72   | BOMBERRY, Cory     | 2  | 2  | 2      | 4   | 1   | 0   | 9     | 6/3    | 1/2   | 22-21 | 14  |  |
| 15   | TEAT, Dan          | 2  | 0  | 3      | 3   | 0   | 0   | 7     | 4/3    | 2/4   | 0-0   | 8   |  |
| 99   | POWELL, Casey*     | 2  | 1  | 1      | 2   | 1   | 0   | 9     | 7/2    | 0/0   | 0-0   | 7   |  |
| 13   | DANCE, Kevin       | 2  | 0  | 1      | 1   | 0   | 0   | 1     | 0/1    | 2/7   | 0-0   | 4   |  |
| 16   | HOLLENBECK, Jeremy | 2  | 0  | 1      | 1   | 0   | 0   | 0     | 0/0    | 0/0   | 0-0   | 11  |  |
| 88   | HASEN, Mike        | 2  | 0  | 0      | 0   | 0   | 0   | 1     | 1/0    | 1/2   | 0-0   | 4   |  |
| 10   | McCREADY, Pat      | 2  | 0  | 0      | 0   | 0   | 0   | 0     | 0/0    | 1/2   | 0-0   | 4   |  |
| 39   | O'TOOLE, Pat       | 2  | 0  | 0      | 0   | 0   | 0   | 0     | 0/0    | 0/0   | 0-0   | 11  |  |
| 11   | THORPE, Regy       | 2  | 0  | 0      | 0   | 0   | 0   | 0     | 0/0    | 0/0   | 1-0   | 8   |  |
|      | BENCH              | 2  | 0  | 0      | 0   | 0   | 0   | 0     | 0/0    | 1/2   | 0-0   | 0   |  |
|      | TOTALS             | 2  | 24 | 35     | 59  | 8   | 1   | 117   | 84/33  | 19/41 | 31-26 | 141 |  |
| GOAL | TENDER             |    |    |        |     |     |     |       |        |       |       |     |  |
| #    | GOALIES            | GP | GS | MIN    | GA  | EN  | SVS | SHOTS | SV%    | AVG.  | W-L   |     |  |
| 39   | O'TOOLE, Pat       | 2  | 2  | 119:19 | 25  | 0   | 71  | 96    | 74.0%  | 12.61 | 1-1   |     |  |
|      | TEAM TOTALS        | 2  | 2  | 120:00 | 25  | 0   | 71  | 96    | 74.0%  | 12.50 | 1-1   |     |  |

<sup>\*</sup> Indicates rookie season

### **KNIGHTHAWKS 2000 REGULAR SEASON STATISTICS**

| #    | PLAYER             | GP | G   | Α      | PTS | PPG | SHG | SH    | ON/OFF  | PIM     | F0      | LB  |
|------|--------------------|----|-----|--------|-----|-----|-----|-------|---------|---------|---------|-----|
| 24   | GRANT, John*       | 12 | 37  | 40     | 77  | 7   | 3   | 168   | 119/49  | 16/32   | 0-0     | 76  |
| 22   | MALAWSKY, Curt     | 12 | 22  | 29     | 51  | 8   | 1   | 77    | 61/16   | 4/8     | 0-0     | 58  |
| 33   | SOUDAN, Tim        | 12 | 29  | 19     | 48  | 9   | 1   | 105   | 77/28   | 5/10    | 27/32   | 65  |
| 72   | BOMBERRY, Cory     | 12 | 17  | 24     | 41  | 11  | 1   | 79    | 52/27   | 7/14    | 66-77   | 71  |
| 34   | JACOBS, Duane      | 12 | 13  | 24     | 37  | 3   | 2   | 77    | 53/24   | 7/14    | 0-0     | 42  |
| 99   | POWELL, Casey      | 10 | 12  | 16     | 28  | 0   | 3   | 62    | 44/18   | 4/8     | 0-0     | 47  |
| 15   | TEAT, Dan          | 12 | 9   | 17     | 26  | 1   | 0   | 36    | 26/10   | 7/17    | 0-0     | 58  |
| 36   | MEARNS, Randy      | 11 | 6   | 20     | 26  | 0   | 0   | 41    | 32/9    | 3/6     | 1-1     | 89  |
| 20   | KRUGER, Rusty      | 9  | 12  | 13     | 25  | 3   | 1   | 55    | 48/7    | 9/27    | 0-0     | 30  |
| 23   | McCREADY, Pat      | 9  | 12  | 11     | 23  | 0   | 1   | 35    | 32/3    | 5/10    | 0-0     | 43  |
| 16   | HOLLENBECK, Jeremy | 11 | 4   | 11     | 15  | 0   | 0   | 35    | 21/14   | 4/8     | 8-26    | 75  |
| 27   | ZAPH, Casey        | 12 | 4   | 6      | 10  | 0   | 0   | 19    | 14/5    | 18/42   | 0-1     | 51  |
| 10   | HASEN, Mike        | 12 | 4   | 5      | 9   | 0   | 1   | 9     | 7/2     | 12/27   | 0-0     | 47  |
| 39   | O'TOOLE, Pat       | 12 | 0   | 7      | 7   | 0   | 0   | 0     | 0/0     | 1/2     | 0-0     | 72  |
| 32   | MacARTHUR, Brad    | 11 | 3   | 2      | 5   | 1   | 1   | 12    | 11/1    | 11/22   | 2-2     | 34  |
| 11   | THORPE, Regy       | 12 | 1   | 4      | 5   | 0   | 0   | 3     | 2/1     | 11/27   | 73-69   | 65  |
| 94   | HUNT, Ben*         | 2  | 2   | 2      | 4   | 0   | 0   | 6     | 4/2     | 0/0     | 0-0     | 3   |
| 26   | TUNRER, Andrew*    | 4  | 0   | 2      | 2   | 0   | 0   | 5     | 4/1     | 3/6     | 0-0     | 12  |
| 30   | DIETRICH, Steve    | 3  | 0   | 2      | 2   | 0   | 0   | 0     | 0/0     | 0/0     | 0-0     | 13  |
| 42   | COUGEVAN, Pat      | 3  | 0   | 0      | 0   | 0   | 0   | 1     | 1/0     | 3/6     | 0-0     | 3   |
| 77   | O'BRIEN, Tim*      | 1  | 0   | 0      | 0   | 0   | 0   | 1     | 0/1     | 1/2     | 0-0     | 0   |
| 54   | CROSBIE, Jason*    | 1  | 0   | 0      | 0   | 0   | 0   | 1     | 1/0     | 1/5     | 0-0     | 1   |
|      | BENCH              | 12 |     |        |     |     |     |       |         | 8/16    |         |     |
|      | TOTALS             | 12 | 187 | 254    | 441 | 43  | 15  | 827   | 609/218 | 140/309 | 177-208 | 955 |
| GOAL | TENDER             |    |     |        |     |     |     |       |         |         |         |     |
| #    | GOALIES            | GP | GS  | MIN    | GA  | EN  | SVS | SHOTS | SV%     | AVG.    | W-L     |     |
| 37   | O'TOOLE, Pat       | 12 | 11  | 619:29 | 124 | 0   | 418 | 542   | .771    | 12.01   | 8-2     |     |
| 39   | DIETRICH, Steve    | 3  | 1   | 99:05  | 25  | 0   | 52  | 77    | .714    | 15.14   | 0-2     |     |
|      | <b>TEAM TOTALS</b> | 12 | 12  | 720:00 | 149 | 0   | 470 | 619   | .760    | 12.42   | 8-4     |     |

<sup>\*</sup> Indicates rookie season

#### **KNIGHTHAWKS 2000 PLAYOFF STATISTICS**

| #    | PLAYER            | GP  | G  | Α      | PTS | PPG | SHG | SH    | ON/OFF | PIM   | F0    | LB  |
|------|-------------------|-----|----|--------|-----|-----|-----|-------|--------|-------|-------|-----|
| 24   | GRANT, John*      | 2   | 9  | 7      | 16  | 3   | 0   | 26    | 20/6   | 3/6   | 0-0   | 9   |
| 34   | JACOBS, Duane     | 2   | 4  | 5      | 9   | 0   | 1   | 12    | 7/5    | 0/0   | 0-0   | 10  |
| 33   | SOUDAN, Tim       | 2   | 3  | 4      | 7   | 1   | 0   | 29    | 18/11  | 1/2   | 0-0   | 13  |
| 99   | POWELL, Casey     | 2   | 3  | 4      | 7   | 0   | 2   | 13    | 6/7    | 0/0   | 0-0   | 9   |
| 72   | BOMBERRY, Cory    | 2   | 2  | 4      | 6   | 1   | 0   | 17    | 11/6   | 3/6   | 10-13 | 9   |
| 16   | HOLLENBECK, Jerem | y 2 | 2  | 4      | 6   | 0   | 0   | 7     | 3/4    | 0/0   | 0-0   | 12  |
| 10   | HASEN, Mike       | 2   | 0  | 5      | 5   | 0   | 0   | 1     | 0/1    | 3/6   | 0-0   | 7   |
| 32   | MacARTHUR, Brad   | 2   | 1  | 3      | 4   | 0   | 0   | 6     | 5/1    | 1/2   | 0-0   | 8   |
| 36   | MEARNS, Radny     | 2   | 2  | 2      | 4   | 0   | 0   | 8     | 7/1    | 1/2   | 0-0   | 19  |
| 20   | KRUGER, Rusty     | 2   | 1  | 2      | 3   | 0   | 0   | 9     | 8/1    | 2/4   | 0-0   | 8   |
| 22   | MALAWSKY, Curt    | 2   | 1  | 1      | 2   | 1   | 0   | 5     | 3/2    | 2/4   | 0-0   | 11  |
| 39   | O'TOOLE, Pat      | 2   | 0  | 2      | 2   | 0   | 0   | 0     | 0/0    | 0/0   | 0-0   | 18  |
| 15   | TEAT, Dan         | 2   | 0  | 1      | 1   | 0   | 0   | 6     | 3/3    | 0/0   | 0-0   | 11  |
| 23   | McCREADY, Pat     | 2   | 0  | 0      | 0   | 0   | 0   | 3     | 2/1    | 1/2   | 0-0   | 11  |
| 27   | ZAPH, Casey       | 2   | 0  | 0      | 0   | 0   | 0   | 1     | 1/0    | 0/0   | 0-0   | 9   |
| 11   | THORPE, Regy      | 2   | 0  | 0      | 0   | 0   | 0   | 1     | 1/0    | 5/10  | 15-22 | 8   |
| 94   | HUNT, Ben*        | 0   | 0  | 0      | 0   | 0   | 0   | 0     | 0/0    | 0/0   | 0-0   | 0   |
| 26   | TURNER, Andrew*   | 0   | 0  | 0      | 0   | 0   | 0   | 0     | 0/0    | 0/0   | 0-0   | 0   |
| 30   | DIETRICH, Steve   | 0   | 0  | 0      | 0   | 0   | 0   | 0     | 0/0    | 0/0   | 0-0   | 0   |
| 42   | COUGEVAN, Pat     | 0   | 0  | 0      | 0   | 0   | 0   | 0     | 0/0    | 0/0   | 0-0   | 0   |
| 77   | O'BRIEN, Tim*     | 0   | 0  | 0      | 0   | 0   | 0   | 0     | 0/0    | 0/0   | 0-0   | 0   |
| 54   | CROSBIE, Jason*   | 0   | 0  | 0      | 0   | 0   | 0   | 0     | 0/0    | 0/0   | 0-0   | 0   |
|      | BENCH             | 2   |    |        |     |     |     |       |        | 0/0   |       |     |
|      | TEAM TOTALS       | 2   | 28 | 44     | 72  | 6   | 3   | 144   | 95/49  | 22/44 | 25-35 | 172 |
| GOAI | TENDER            |     |    |        |     |     |     |       |        |       |       |     |
| #    | GOALIES           | GP  | GS | MIN    | GA  | EN  | SVS | SHOTS | SV%    | AVG.  | W-L   |     |
| 37   | O'TOOLE, Pat      | 2   | 2  | 120:00 | 25  | 0   | 83  | 108   | .769   | 12.50 | 1-1   |     |
| 39   | DIETRICH, Steve   | 0   | 0  | 0:00   | 0   | 0   | 0   | 0     | .000   | 0.00  | 0-0   |     |
|      | TEAM TOTALS       | 2   | 2  | 120:00 | 25  | 0   | 83  | 108   | .769   | 12.50 | 1-1   |     |

<sup>\*</sup> Indicates rookie season

#### **KNIGHTHAWKS 2000-01 REGULAR SEASON STATISTICS**

| #    | PLAYER             | GP   | G   | Α      | PTS | PPG | SHG | SH    | ON/OFF  | PIM       | F0      | LB    |
|------|--------------------|------|-----|--------|-----|-----|-----|-------|---------|-----------|---------|-------|
| 24   | GRANT, John        | 14   | 42  | 48     | 90  | 8   | 1   | 238   | 170/68  | 9/18      | 0-0     | 124   |
| 72   | BOMBERRY, Cory     | 14   | 24  | 42     | 66  | 13  | 0   | 102   | 68/34   | 9/18      | 40-39   | 69    |
| 22   | MALAWSKY, Curt     | 14   | 25  | 34     | 59  | 13  | 2   | 102   | 83/19   | 1/2       | 0-0     | 55    |
| 34   | JACOBS, Duane      | 14   | 33  | 24     | 57  | 16  | 4   | 131   | 99/32   | 5/10      | 0-0     | 61    |
| 40   | CORDINGLEY, Troy   | 4    | 4   | 6      | 10  | 1   | 0   | 20    | 16/4    | 1/2       | 0-0     | 7     |
|      | Albany Totals      | 9    | 9   | 21     | 30  | 3   | 0   | 44    | 28/16   | 7/14      | 0-0     | 27    |
|      | Season Totals      | 13   | 13  | 27     | 40  | 4   | 0   | 64    | 40/20   | 8/16      | 0-0     | 34    |
| 20   | KRUGER, Rusty      | 14   | 10  | 20     | 30  | 4   | 0   | 74    | 52/22   | 9/38      | 0-0     | 64    |
| 33   | SOUDAN, Tim        | 14   | 16  | 9      | 25  | 1   | 1   | 113   | 84/29   | 4/11      | 8-15    | 66    |
| 23   | McCREADY, Pat      | 13   | 10  | 11     | 21  | 0   | 4   | 44    | 35/9    | 11/52     | 0-0     | 70    |
| 36   | MEARNS, Randy      | 12   | 2   | 17     | 19  | 0   | 0   | 34    | 26/8    | 6/12      | 0-0     | 75    |
| 32   | MacARTHUR, Brad    | 14   | 12  | 6      | 18  | 0   | 2   | 30    | 25/5    | 19/38     | 148-133 | 61    |
| 27   | ZAPH, Casey        | 14   | 5   | 11     | 16  | 0   | 0   | 11    | 9/2     | 21/51     | 0-0     | 69    |
| 54   | CROSBIE, Jason     | 7    | 7   | 8      | 15  | 1   | 0   | 33    | 25/8    | 2/4       | 0-0     | 13    |
| 16   | HOLLENBECK, Jeremy | / 14 | 4   | 8      | 12  | 1   | 0   | 44    | 31/13   | 9/21      | 0-1     | 59    |
| 39   | O'TOOLE, Pat       | 13   | 1   | 9      | 10  | 0   | 1   | 1     | 1/0     | 0/0       | 0-0     | 82    |
| 10   | HASEN, Mike        | 14   | 0   | 8      | 8   | 0   | 0   | 10    | 7/3     | 20/40     | 0-0     | 50    |
| 26   | TURNER, Andrew*    | 12   | 2   | 4      | 6   | 0   | 0   | 10    | 7/3     | 16/48     | 0-0     | 50    |
| 94   | HUNT, Ben          | 2    | 1   | 4      | 5   | 0   | 0   | 2     | 2/0     | 0/0       | 0-0     | 0     |
| 11   | THORPE, Regy       | 14   | 0   | 5      | 5   | 0   | 0   | 2     | 1/1     | 8/19      | 11-19   | 80    |
| 30   | DIETRICH, Steve    | 7    | 0   | 2      | 2   | 0   | 0   | 1     | 1/0     | 1/10      | 0-0     | 39    |
| 15   | MUTCH, Darren      | 5    | 0   | 1      | 1   | 0   | 0   | 2     | 2/0     | 6/12      | 0-0     | 7     |
| 25   | CARLSEN, Eric*     | 1    | 0   | 0      | 0   | 0   | 0   | 2     | 1/1     | 2/7       | 0-0     | 2     |
|      | BENCH              | 14   |     |        |     |     |     |       |         | 9/18      |         |       |
|      | TOTALS             | 14   | 198 | 276    | 474 | 58  | 15  | 1,006 | 745/261 | 168/431 2 | 207-207 | 1,103 |
| GOAL | TENDER             |      |     |        |     |     |     |       |         |           |         |       |
| #    | GOALIES            | GP   | GS  | MIN    | GA  | EN  | svs | SHOTS | SV%     | AVG.      | W-L     |       |
| 37   | O'TOOLE, Pat       | 13   | 9   | 555:35 | 98  | 0   | 384 | 482   | .798    | 10.57     | 8-2     |       |
| 39   | DIETRICH, Steve    | 7    | 5   | 287:29 | 61  | 0   | 195 | 256   | .759    | 12.95     | 2-2     |       |
|      | TEAM TOTALS        | 14   | 14  | 843:12 | 159 | 0   | 579 | 738   | .785    | 11.32     | 10-4    |       |

<sup>\*</sup> Indicates rookie season

#### **KNIGHTHAWKS 2001 PLAYOFF STATISTICS**

| #    | PLAYER             | GP   | G  | Α     | PTS | PPG | SHG | SH    | ON/OFF | PIM   | F0    | LB |  |
|------|--------------------|------|----|-------|-----|-----|-----|-------|--------|-------|-------|----|--|
| 22   | MALAWSKY, Curt     | 1    | 3  | 1     | 4   | 2   | 0   | 8     | 6/2    | 0/0   | 0-0   | 6  |  |
| 24   | GRANT, John        | 1    | 3  | 1     | 4   | 2   | 0   | 16    | 9/7    | 0/0   | 0-0   | 5  |  |
| 34   | JACOBS, Duane      | 1    | 2  | 2     | 4   | 0   | 0   | 6     | 6/0    | 0/0   | 0-0   | 5  |  |
| 33   | SOUDAN, Tim        | 1    | 0  | 3     | 3   | 0   | 0   | 4     | 4/0    | 0/0   | 0-0   | 3  |  |
| 20   | KRUGER, Rusty      | 1    | 1  | 1     | 2   | 0   | 0   | 8     | 6/2    | 0/0   | 0-0   | 8  |  |
| 40   | CORDINGLEY, Troy   | 1    | 1  | 1     | 2   | 0   | 0   | 2     | 2/0    | 0/0   | 0-0   | 3  |  |
| 10   | HASEN, Mike        | 1    | 1  | 1     | 2   | 0   | 0   | 2     | 2/0    | 2/4   | 0-0   | 2  |  |
| 72   | BOMBERRY, Cory     | 1    | 0  | 2     | 2   | 0   | 0   | 6     | 4/2    | 0/0   | 1-4   | 6  |  |
| 39   | O'TOOLE, Pat       | 1    | 0  | 2     | 2   | 0   | 0   | 0     | 0/0    | 0/0   | 0-0   | 5  |  |
| 36   | MEARNS, Randy      | 1    | 0  | 2     | 2   | 0   | 0   | 2     | 1/1    | 0/0   | 0-0   | 3  |  |
| 26   | TURNER, Andrew*    | 1    | 0  | 1     | 1   | 0   | 0   | 0     | 0/0    | 0/0   | 0-0   | 7  |  |
| 16   | HOLLENBECK, Jeren  | ny 1 | 0  | 1     | 1   | 0   | 0   | 3     | 3/0    | 0/0   | 0-0   | 6  |  |
| 27   | ZAPH, Casey        | 1    | 0  | 0     | 0   | 0   | 0   | 0     | 0/0    | 2/4   | 0-0   | 9  |  |
| 11   | THORPE, Regy       | 1    | 0  | 0     | 0   | 0   | 0   | 0     | 0/0    | 4/8   | 0-0   | 5  |  |
| 32   | MacARTHUR, Brad    | 1    | 0  | 0     | 0   | 0   | 0   | 1     | 1/0    | 0/0   | 15-8  | 2  |  |
| 23   | McCREADY, Pat      | 1    | 0  | 0     | 0   | 0   | 0   | 4     | 2/2    | 0/0   | 0-0   | 2  |  |
|      | BENCH              | 2    |    |       |     |     |     |       |        | 2/4   |       |    |  |
|      | TOTALS             | 1    | 11 | 18    | 29  | 4   | 0   | 62    | 46/16  | 10/20 | 16-12 | 77 |  |
| GOAL | TENDER             |      |    |       |     |     |     |       |        |       |       |    |  |
| #    | GOALIES            | GP   | GS | MIN   | GA  | EN  | SVS | SHOTS | SV%    | AVG.  | W-L   |    |  |
| 37   | O'TOOLE, Pat       | 1    | 1  | 60:00 | 12  | 0   | 42  | 54    | .778   | 12.00 | 0-1   |    |  |
| 39   | DIETRICH, Steve    | 0    | 0  | 0:00  | 0   | 0   | 0   | 0     | .000   | 0.00  | 0-0   |    |  |
|      | <b>TEAM TOTALS</b> | 1    | 1  | 60:00 | 12  | 0   | 42  | 54    | .778   | 12.00 | 0-1   |    |  |

<sup>\*</sup> Indicates rookie season

### **KNIGHTHAWKS 2001-02 REGULAR SEASON STATISTICS**

| #    | PLAYER            | GP | G   | Α      | PTS | PPG | SHG | SH    | ON/OFF  | PIM     | F0      | LB    |
|------|-------------------|----|-----|--------|-----|-----|-----|-------|---------|---------|---------|-------|
| 24   | John Grant        | 16 | 52  | 53     | 105 | 11  | 3   | 281   | 199/82  | 19/38   | 0-0     | 102   |
| 51   | Shawn Williams    | 16 | 40  | 35     | 75  | 13  | 4   | 197   | 150/47  | 2/4     | 0-0     | 68    |
| 18   | Derek Malawsky    | 15 | 24  | 47     | 71  | 7   | 0   | 94    | 69/25   | 12/24   | 0-0     | 90    |
| 72   | Cory Bomberry     | 16 | 22  | 44     | 66  | 11  | 0   | 118   | 81/37   | 6/12    | 102-111 | 105   |
| 22   | Curt Malawsky     | 16 | 31  | 29     | 60  | 11  | 2   | 123   | 99/24   | 8/19    | 0-0     | 58    |
| 34   | Duane Jacobs      | 15 | 21  | 25     | 46  | 3   | 0   | 85    | 67/18   | 7/22    | 0-0     | 52    |
| 33   | Tim Soudan        | 16 | 20  | 25     | 45  | 0   | 0   | 122   | 92/30   | 8/16    | 22-23   | 98    |
| 17   | D'Arcy Sweet      | 16 | 18  | 19     | 37  | 1   | 1   | 88    | 62/26   | 5/10    | 1-0     | 122   |
| 16   | Jeremy Hollenbeck | 14 | 8   | 11     | 19  | 0   | 0   | 48    | 35/13   | 3/6     | 4-6     | 69    |
| 43   | Marshall Abrams   | 14 | 5   | 14     | 19  | 0   | 0   | 32    | 24/8    | 8/19    | 0-0     | 64    |
| 39   | Pat O'Toole       | 16 | 1   | 15     | 16  | 1   | 0   | 1     | 1/0     | 0/0     | 0-0     | 116   |
| 27   | Casey Zaph        | 16 | 5   | 10     | 15  | 0   | 0   | 26    | 21/5    | 18/53   | 2-4     | 102   |
| 10   | Mike Hasen        | 16 | 1   | 11     | 12  | 0   | 0   | 10    | 6/4     | 8/30    | 0-0     | 110   |
| 7    | Ted Jenner*       | 3  | 6   | 4      | 10  | 0   | 0   | 19    | 14/5    | 0/0     | 0-0     | 13    |
| 26   | Andrew Turner     | 16 | 2   | 8      | 10  | 0   | 0   | 9     | 6/3     | 20/51   | 0-0     | 87    |
| 11   | Regy Thorpe       | 13 | 0   | 6      | 6   | 0   | 0   | 1     | 0/1     | 14/39   | 73-83   | 79    |
| 37   | Pat Campbell      | 5  | 0   | 4      | 4   | 0   | 0   | 0     | 0/0     | 2/15    | 0-0     | 34    |
| 12   | Rodney Tapp       | 3  | 1   | 1      | 2   | 0   | 0   | 1     | 1/0     | 1/2     | 42-41   | 14    |
| 42   | Pat Cougevan      | 16 | 1   | 1      | 2   | 0   | 0   | 8     | 4/4     | 6/12    | 0-1     | 45    |
| 77   | Tim Burke*        | 2  | 0   | 0      | 0   | 0   | 0   | 0     | 0/0     | 1/2     | 0-0     | 3     |
| 2    | Chris Schiller*   | 1  | 0   | 0      | 0   | 0   | 0   | 1     | 0/1     | 0/0     | 0-0     | 1     |
|      | BENCH             | 16 |     |        |     |     |     |       |         | 12/24   |         |       |
|      | TOTALS            | 16 | 258 | 362    | 620 | 58  | 10  | 1,264 | 931/333 | 160/398 | 246-269 | 1,432 |
| GOAL | TENDER            |    |     |        |     |     |     |       |         |         |         |       |
| #    | GOALIES           | GP | GS  | MIN    | GA  | EN  | SVS | SHOTS | SV%     | AVG.    | W-L     |       |
| 37   | Pat Campbell      | 5  | 0   | 113:04 | 20  | 0   | 69  | 89    | .775    | 10.62   | 1-0     |       |
| 39   | Pat O'Toole       | 16 | 16  | 848:52 | 180 | 0   | 570 | 750   | .759    | 12.72   | 12-3    |       |
|      | TEAM TOTALS       | 16 | 16  | 963:53 | 200 | 0   | 639 | 839   | .761    | 12.45   | 13-3    |       |

<sup>\*</sup> Indicates rookie season

### **KNIGHTHAWKS 2002 PLAYOFF STATISTICS**

| #    | PLAYER            | GP | G  | Α      | PTS | PPG | SHG | SH    | ON/OFF | PIM   | F0    | LB  |
|------|-------------------|----|----|--------|-----|-----|-----|-------|--------|-------|-------|-----|
| 24   | John Grant        | 2  | 6  | 5      | 11  | 1   | 1   | 45    | 32/13  | 0-0   | 0-0   | 10  |
| 18   | Derek Malawsky    | 2  | 3  | 6      | 9   | 0   | 0   | 14    | 10/4   | 0-0   | 0-0   | 18  |
| 51   | Shawn Williams    | 2  | 1  | 5      | 6   | 1   | 0   | 18    | 11/7   | 0-0   | 0-0   | 8   |
| 72   | Cory Bomberry     | 2  | 3  | 2      | 5   | 1   | 0   | 10    | 6/4    | 0-0   | 13-16 | 6   |
| 0    | Mike Hasen        | 2  | 1  | 4      | 5   | 0   | 0   | 1     | 1/0    | 1-2   | 0-0   | 10  |
| 7    | D'Arcy Sweet      | 2  | 1  | 3      | 4   | 0   | 0   | 11    | 10/1   | 0-0   | 0-0   | 18  |
| 4    | Duane Jacobs      | 2  | 3  | 0      | 3   | 2   | 0   | 12    | 7/5    | 0-0   | 0-0   | 5   |
| 2    | Curt Malawsky     | 2  | 2  | 1      | 3   | 2   | 0   | 13    | 10/3   | 1-2   | 0-0   | 7   |
| 39   | Pat O'Toole       | 2  | 0  | 3      | 3   | 0   | 0   | 0     | 0/0    | 0-0   | 0-0   | 11  |
| 6    | Jeremy Hollenbeck | 2  | 1  | 1      | 2   | 0   | 0   | 6     | 5/1    | 2-4   | 0-1   | 7   |
| 3    | Tim Soudan        | 2  | 0  | 2      | 2   | 0   | 0   | 20    | 13/7   | 0-0   | 5-5   | 3   |
| 3    | Marshall Abrams   | 2  | 0  | 1      | 1   | 0   | 0   | 4     | 2/2    | 1-2   | 0-0   | 16  |
| 1    | Regy Thorpe       | 2  | 0  | 1      | 1   | 0   | 0   | 1     | 0/1    | 0-0   | 4-9   | 15  |
| 16   | Andrew Turner     | 2  | 0  | 0      | 0   | 0   | 0   | 0     | 0/0    | 1-2   | 0-0   | 10  |
| 7    | Casey Zaph        | 2  | 0  | 0      | 0   | 0   | 0   | 0     | 0/0    | 2-4   | 0-0   | 8   |
| 2    | Pat Cougevan      | 2  | 0  | 0      | 0   | 0   | 0   | 0     | 0/0    | 2-4   | 0-0   | 6   |
| 7    | Pat Campbell      | 1  | 0  | 0      | 0   | 0   | 0   | 0     | 0/0    | 0-0   | 0-0   | 0   |
|      | BENCH             | 2  |    |        |     |     |     |       |        | 1-2   |       |     |
|      | TOTALS            | 2  | 21 | 34     | 55  | 7   | 1   | 155   | 107/48 | 11-22 | 22-31 | 158 |
| OALT | ENDER             |    |    |        |     |     |     |       |        |       |       |     |
| ŧ    | GOALIES           | GP | GS | MIN    | GA  | EN  | SVS | SHOTS | SV%    | AVG.  | W-L   |     |
| 39   | Pat O'Toole       | 2  | 2  | 109:52 | 20  | 0   | 66  | 86    | .767   | 10.96 | 1-1   |     |
| 7    | Pat Campbell      | 1  | 0  | 12:16  | 4   | 0   | 11  | 15    | .733   | 19.74 | 0-0   |     |
|      | TEAM TOTALS       | 2  | 2  | 122:23 | 24  | 0   | 77  | 101   | .762   | 11.78 | 1-1   |     |

<sup>\*</sup> Indicates rookie season

#### **KNIGHTHAWKS 2002-03 REGULAR SEASON STATISTICS**

| #  | PLAYERS              | GP | G   | Α   | PTS | SH   | SH%  | SOG | SOG%  | GW | UP | DN | LB   | F0      | PCT. | PEN     |
|----|----------------------|----|-----|-----|-----|------|------|-----|-------|----|----|----|------|---------|------|---------|
| 24 | JOHN GRANT           | 16 | 46  | 53  | 99  | 256  | .180 | 181 | .707  | 1  | 9  | 0  | 115  | 0-0     | .000 | 10-20.0 |
| 18 | DEREK MALAWSKY       | 16 | 27  | 47  | 74  | 157  | .172 | 110 | .701  | 2  | 7  | 0  | 96   | 0-0     | .000 | 6-15.0  |
| 51 | SHAWN WILLIAMS       | 16 | 27  | 45  | 72  | 170  | .159 | 136 | .800  | 2  | 9  | 0  | 83   | 0-0     | .000 | 2-4.0   |
| 72 | CORY BOMBERRY        | 16 | 22  | 43  | 65  | 104  | .212 | 71  | .683  | 2  | 6  | 0  | 72   | 119-221 | .538 | 2-4.0   |
| 22 | <b>CURT MALAWSKY</b> | 9  | 23  | 15  | 38  | 81   | .284 | 64  | .790  | 3  | 3  | 1  | 37   | 0-0     | .000 | 3-9.0   |
| 16 | JEREMY HOLLENBECK    | 16 | 19  | 13  | 32  | 67   | .284 | 49  | .731  | 1  | 6  | 0  | 66   | 2-4     | .500 | 4-8.0   |
| 33 | TIM SOUDAN           | 16 | 15  | 13  | 28  | 108  | .139 | 82  | .759  | 1  | 1  | 3  | 59   | 13-29   | .448 | 5-13.0  |
| 2  | CHRIS SCHILLER       | 16 | 16  | 8   | 24  | 42   | .381 | 37  | .881  | 0  | 1  | 2  | 93   | 0-1     | .000 | 8-19.0  |
| 39 | PAT O'TOOLE          | 16 | 0   | 18  | 18  | 2    | .000 | 2   | 1.000 | 0  | 0  | 0  | 151  | 0-0     | .000 | 0-0.0   |
| 10 | MIKE HASEN           | 16 | 2   | 9   | 11  | 5    | .400 | 3   | .600  | 0  | 0  | 0  | 78   | 0-0     | .000 | 13-37.0 |
| 26 | ANDREW TURNER        | 16 | 4   | 6   | 10  | 10   | .400 | 9   | .900  | 0  | 0  | 1  | 78   | 0-0     | .000 | 16-38.0 |
| 27 | CASEY ZAPH           | 12 | 6   | 3   | 9   | 12   | .500 | 11  | .917  | 0  | 0  | 0  | 53   | 0-0     | .000 | 17-59.0 |
| 20 | STEVE PENNY          | 14 | 2   | 5   | 7   | 24   | .083 | 12  | .500  | 0  | 0  | 1  | 46   | 0-0     | .000 | 11-25.0 |
| 19 | TED JENNER           | 9  | 2   | 5   | 7   | 21   | .095 | 15  | .714  | 0  | 0  | 1  | 26   | 0-0     | .000 | 2-4.0   |
| 11 | REGY THORPE          | 15 | 1   | 5   | 6   | 4    | .250 | 3   | .750  | 0  | 0  | 0  | 100  | 65-162  | .401 | 7-14.0  |
| 43 | MARSHALL ABRAMS      | 16 | 1   | 4   | 5   | 5    | .200 | 5   | 1.000 | 0  | 0  | 0  | 76   | 0-1     | .000 | 11-22.0 |
| 37 | PAT CAMPBELL         | 16 | 0   | 5   | 5   | 0    | .000 | 0   | .000  | 0  | 0  | 0  | 17   | 0-0     | .000 | 0-0.0   |
| 23 | SHAWN WILKINS        | 6  | 1   | 3   | 4   | 20   | .050 | 13  | .650  | 0  | 0  | 0  | 13   | 0-0     | .000 | 1-2.0   |
| 42 | PAT COUGEVAN         | 12 | 0   | 1   | 1   | 6    | .000 | 4   | .667  | 0  | 0  | 0  | 32   | 0-0     | .000 | 3-9.0   |
| 93 | BILL WARDER          | 1  | 0   | 0   | 0   | 1    | .000 | 1   | 1.000 | 0  | 0  | 0  | 4    | 16-36   | .444 | 0-0.0   |
| 77 | TIM BURKE            | 2  | 0   | 0   | 0   | 0    | .000 | 0   | .000  | 0  | 0  | 0  | 0    | 0-0     | .000 | 6-34.0  |
|    | TOTALS               | 16 | 214 | 301 | 515 | 1095 | .195 | 808 | .738  | 12 | 42 | 9  | 1297 | 215-454 | .474 | 137-356 |
|    | OPPONENTS            | 16 | 173 | 235 | 408 | 1063 | .163 | 760 | .715  | 3  | 40 | 3  | 1272 | 239-453 | .428 | 122-334 |

| #  | GOALIES      | GP | MIN    | W  | L  | GA  | GAA   | SV  | SV%  |
|----|--------------|----|--------|----|----|-----|-------|-----|------|
| 39 | PAT O'TOOLE  | 15 | 840:51 | 10 | 4  | 143 | 10.20 | 515 | .783 |
| 37 | PAT CAMPBELL | 3  | 120:33 | 2  | 0  | 30  | 14.93 | 72  | .706 |
|    | TOTALS:      | 16 | 963:13 | 12 | 4  | 173 | 10.78 | 587 | .772 |
|    | UDDUNENTS:   | 16 | 063-08 | 1  | 12 | 21/ | 12 22 | 50/ | 725  |

<sup>\*</sup> Indicates rookie season

#### **KNIGHTHAWKS 2003 PLAYOFF STATISTICS**

| PLAYERS              | GP   | G  | Α  | PTS  | SH   | SH%   | SOG  | SOG%   | GW  | UP  | DN   | LB  | F0   | PCT.   | PEN   |
|----------------------|--|--|--|--|--|---|--|--|---|---|--|---|--|--|---|
| JOHN GRANT           | 2  | 6  | 7  | 13   | 42   | .143  | 30   | .714   | 1   | 2   | 0  | 17  | 0-0  | .000   | 2-4.0   |
| DEREK MALAWSKY       | 2  | 2  | 6  | 8  | 15   | .133  | 11   | .733   | 0   | 0   | 0  | 11  | 0-0  | .000   | 0-0.0   |
| SHAWN WILLIAMS       | 2  | 3  | 4  | 7  | 12   | .250  | 9  | .750   | 0   | 1   | 0  | 9   | 0-0  | .000   | 0-0.0   |
| CORY BOMBERRY        | 2  | 1  | 6  | 7  | 17   | .059  | 10   | .588   | 0   | 1   | 0  | 6   | 23-34  | .676   | 0-0.0   |
| <b>CURT MALAWSKY</b> | 2  | 4  | 2  | 6  | 21   | .190  | 12   | .571   | 0   | 2   | 0  | 12  | 0-0  | .000   | 2-4.0   |
| CHRIS SCHILLER       | 2  | 2  | 2  | 4  | 4  | .500  | 4  | 1.000  | 0   | 0   | 0  | 8   | 0-0  | .000   | 2-4.0   |
| TIM SOUDAN           | 2  | 1  | 2  | 3  | 10   | .100  | 9  | .900   | 0   | 0   | 0  | 3   | 0-0  | .000   | 0-0.0   |
| JEREMY HOLLENBEC     | K 2  | 2  | 0  | 2  | 7  | .286  | 6  | .857   | 0   | 0   | 0  | 8   | 0-0  | .000   | 0-0.0   |
| PAT O'TOOLE          | 2  | 1  | 1  | 2  | 1  | 1.000   | 1  | 1.000  | 0   | 0   | 0  | 17  | 0-0  | .000   | 0-0.0   |
| REGY THORPE          | 2  | 0  | 2  | 2  | 0  | .000  | 0  | .000   | 0   | 0   | 0  | 14  | 8-17   | .471   | 1-2.0   |
| CASEY ZAPH           | 2  | 0  | 1  | 1  | 6  | .000  | 4  | .667   | 0   | 0   | 0  | 10  | 0-0  | .000   | 0-0.0   |
| MIKE HASEN           | 2  | 0  | 1  | 1  | 3  | .000  | 2  | .667   | 0   | 0   | 0  | 12  | 0-0  | .000   | 0-0.0   |
| ANDREW TURNER        | 2  | 0  | 1  | 1  | 1  | .000  | 1  | 1.000  | 0   | 0   | 0  | 12  | 0-0  | .000   | 1-2.0   |
| STEVE PENNY          | 2  | 0  | 0  | 0  | 3  | .000  | 3  | 1.000  | 0   | 0   | 0  | 5   | 0-0  | .000   | 2-4.0   |
| MARSHALL ABRAM       | S 2  | 0  | 0  | 0  | 0  | .000  | 0  | .000   | 0   | 0   | 0  | 6   | 0-0  | .000   | 0-0.0   |
| PAT COUGEVAN         | 2  | 0  | 0  | 0  | 0  | .000  | 0  | .000   | 0   | 0   | 0  | 10  | 0-0  | .000   | 0-0.0   |
| PAT CAMPBELL         | 2  | 0  | 0  | 0  | 0  | .000  | 0  | .000   | 0   | 0   | 0  | 0   | 0-0  | .000   | 0-0.0   |
| TOTAL                | 2  | 22   | 35   | 57   | 142  | .155  | 102  | .718   | 1   | 6   | 2  | 160   | 31-51  | .608   | 11-22.0   |
| OPPONENTS            | 2  | 21   | 28   | 49   | 137  | .153  | 96   | .701   | 1   | 5   | 2  | 144   | 20-51  | .392   | 17-34.0   |
| LTENDER              |  |  |  |  |  |   |  |  |   |   |  |   |  |  |   |
| GOALIES              | GP   | MIN  | W  | L  | GA   | GAA   | SV   | SV%  |   |   |  |   |  |  |   |
|                      | JOHN GRANT DEREK MALAWSKY SHAWN WILLIAMS CORY BOMBERRY CURT MALAWSKY CHRIS SCHILLER TIM SOUDAN JEREMY HOLLENBED PAT O'TOOLE REGY THORPE CASEY ZAPH MIKE HASEN ANDREW TURNER STEVE PENNY MARSHALL ABRAM PAT COUGEVAN PAT CAMPBELL TOTAL OPPONENTS | JOHN GRANT 2 DEREK MALAWSKY 2 SHAWN WILLIAMS 2 CORY BOMBERRY 2 CURT MALAWSKY 2 CHRIS SCHILLER 2 TIM SOUDAN 2 JEREMY HOLLENBECK 2 PAT O'TOOLE 2 REGY THORPE 2 CASEY ZAPH 2 MIKE HASEN 2 ANDREW TURNER 2 STEVE PENNY 2 MARSHALL ABRAMS 2 PAT COUGEVAN 2 PAT CAMPBELL 2 TOTAL 2 OPPONENTS 2 | JOHN GRANT 2 6 DEREK MALAWSKY 2 2 SHAWN WILLIAMS 2 3 CORY BOMBERRY 2 1 CURT MALAWSKY 2 4 CHRIS SCHILLER 2 2 TIM SOUDAN 2 1 JEREMY HOLLENBECK 2 2 PAT O'TOOLE 2 1 REGY THORPE 2 0 CASEY ZAPH 2 0 MIKE HASEN 2 0 ANDREW TURNER 2 0 STEVE PENNY 2 0 MARSHALL ABRAMS 2 0 PAT COUGEVAN 2 0 PAT CAMPBELL 2 0 TOTAL 2 22 OPPONENTS 2 11  LITENDER | JOHN GRANT         2         6         7           DEREK MALAWSKY         2         2         6           SHAWN WILLIAMS         2         3         4           CORY BOMBERRY         2         1         6           CURT MALAWSKY         2         4         2           CHRIS SCHILLER         2         2         2           TIM SOUDAN         2         1         2           JEREMY HOLLENBECK         2         2         0           PAT O'TOOLE         2         1         1           REGY THORPE         2         0         2           CASEY ZAPH         2         0         1           MIKE HASEN         2         0         1           ANDREW TURNER         2         0         1           STEVE PENNY         2         0         0           PAT COUGEVAN         2         0         0           PAT CAMPBELL         2         0         0           TOTAL         2         22         35           OPPONENTS         2         21         28 | JOHN GRANT       2       6       7       13         DEREK MALAWSKY       2       2       6       8         SHAWN WILLIAMS       2       3       4       7         CORY BOMBERRY       2       1       6       7         CURT MALAWSKY       2       4       2       6         CHRIS SCHILLER       2       2       2       4         TIM SOUDAN       2       1       2       3         JEREMY HOLLENBECK       2       2       0       2         PAT O'TOOLE       2       1       1       2         REGY THORPE       2       0       2       2         CASEY ZAPH       2       0       1       1         MIKE HASEN       2       0       1       1         ANDREW TURNER       2       0       1       1         STEVE PENNY       2       0       0       0         MARSHALL ABRAMS       2       0       0       0         PAT COUGEVAN       2       0       0       0         PAT CAMPBELL       2       0       0       0         TOTAL       2       22       < | JOHN GRANT       2       6       7       13       42         DEREK MALAWSKY       2       2       6       8       15         SHAWN WILLIAMS       2       3       4       7       12         CORY BOMBERRY       2       1       6       7       17         CURT MALAWSKY       2       4       2       6       21         CHRIS SCHILLER       2       2       2       4       4         TIM SOUDAN       2       1       2       3       10         JEREMY HOLLENBECK       2       2       0       2       7         PAT O'TOOLE       2       1       1       2       1         REGY THORPE       2       0       2       2       0         CASEY ZAPH       2       0       1       1       6         MIKE HASEN       2       0       1       1       3         ANDREW TURNER       2       0       1       1       1         STEVE PENNY       2       0       0       0       0         PAT COUGEVAN       2       0       0       0       0         PAT CAMPBELL       < | JOHN GRANT       2       6       7       13       42       .143         DEREK MALAWSKY       2       2       6       8       15       .133         SHAWN WILLIAMS       2       3       4       7       12       .250         CORY BOMBERRY       2       1       6       7       17       .059         CURT MALAWSKY       2       4       2       6       21       .190         CHRIS SCHILLER       2       2       2       4       4       .500         TIM SOUDAN       2       1       2       3       10       .100         JEREMY HOLLENBECK       2       2       0       2       7       .286         PAT O'TOOLE       2       1       1       2       1       1.000         REGY THORPE       2       0       2       2       0       .000         REGY THORPE       2       0       1       1       6       .000         MIKE HASEN       2       0       1       1       3       .000         ANDREW TURNER       2       0       1       1       1       .000         STEVE PENNY <td< td=""><td>JOHN GRANT         2         6         7         13         42         .143         30           DEREK MALAWSKY         2         2         6         8         15         .133         11           SHAWN WILLIAMS         2         3         4         7         12         .250         9           CORY BOMBERRY         2         1         6         7         17         .059         10           CURT MALAWSKY         2         4         2         6         21         .190         12           CHRIS SCHILLER         2         2         2         4         4         .500         4           TIM SOUDAN         2         1         2         3         10         .100         9           JEREMY HOLLENBECK         2         2         0         2         7         .286         6           PAT O'TOOLE         2         1         1         2         1         1.000         1           REGY THORPE         2         0         2         2         0         .000         4           MIKE HASEN         2         0         1         1         3         .000         2</td><td>JOHN GRANT         2         6         7         13         42         .143         30         .714           DEREK MALAWSKY         2         2         6         8         15         .133         11         .733           SHAWN WILLIAMS         2         3         4         7         12         .250         9         .750           CORY BOMBERRY         2         1         6         7         17         .059         10         .588           CURT MALAWSKY         2         4         2         6         21         .190         12         .571           CHRIS SCHILLER         2         2         2         4         4         .500         4         1.000           TIM SOUDAN         2         1         2         3         10         .100         9         .900           JEREMY HOLLENBECK         2         2         2         7         .286         6         .857           PAT O'TOOLE         2         1         1         2         1         1.000         1         1.000           REGY THORPE         2         0         2         0         0.000         4         .667</td><td>  DOHN GRANT   2   6   7   13   42   .143   30   .714   1     DEREK MALAWSKY   2   2   6   8   15   .133   11   .733   0     SHAWN WILLIAMS   2   3   4   7   12   .250   9   .750   0     CORY BOMBERRY   2   1   6   7   17   .059   10   .588   0     CURT MALAWSKY   2   4   2   6   21   .190   12   .571   0     CHRIS SCHILLER   2   2   2   4   4   .500   4   1.000   0     TIM SOUDAN   2   1   2   3   10   .100   9   .900   0     JEREMY HOLLENBECK   2   2   0   2   7   .286   6   .857   0     PAT O'TOOLE   2   1   1   2   1   1.000   1   1.000   0     REGY THORPE   2   0   2   2   0   .000   0   .000   0     CASEY ZAPH   2   0   1   1   6   .000   4   .667   0     MIKE HASEN   2   0   1   1   3   .000   2   .667   0     ANDREW TURNER   2   0   1   1   1   .000   1   1.000   0     STEVE PENNY   2   0   0   0   3   .000   3   1.000   0     PAT COUGEVAN   2   0   0   0   .000   0   .000   0     PAT CAMPBELL   2   22   35   57   142   .155   102   .718   1     OPPONENTS   2   21   28   49   137   .153   96   .701   1  </td><td>  DOUBLE NOT NOT NOT NOT NOT NOT NOT NOT NOT NOT</td><td>  DOHN GRANT   2   6   7   13   42   .143   30   .714   1   2   0    </td><td>  JOHN GRANT   2   6   7   13   42   .143   30   .714   1   2   0   17    </td><td>  JOHN GRANT   2   6   7   13   42   .143   30   .714   1   2   0   17   0-0    </td><td>  JOHN GRANT   2   6   7   13   42   .143   30   .714   1   2   0   17   0-0   .000    </td></td<> | JOHN GRANT         2         6         7         13         42         .143         30           DEREK MALAWSKY         2         2         6         8         15         .133         11           SHAWN WILLIAMS         2         3         4         7         12         .250         9           CORY BOMBERRY         2         1         6         7         17         .059         10           CURT MALAWSKY         2         4         2         6         21         .190         12           CHRIS SCHILLER         2         2         2         4         4         .500         4           TIM SOUDAN         2         1         2         3         10         .100         9           JEREMY HOLLENBECK         2         2         0         2         7         .286         6           PAT O'TOOLE         2         1         1         2         1         1.000         1           REGY THORPE         2         0         2         2         0         .000         4           MIKE HASEN         2         0         1         1         3         .000         2 | JOHN GRANT         2         6         7         13         42         .143         30         .714           DEREK MALAWSKY         2         2         6         8         15         .133         11         .733           SHAWN WILLIAMS         2         3         4         7         12         .250         9         .750           CORY BOMBERRY         2         1         6         7         17         .059         10         .588           CURT MALAWSKY         2         4         2         6         21         .190         12         .571           CHRIS SCHILLER         2         2         2         4         4         .500         4         1.000           TIM SOUDAN         2         1         2         3         10         .100         9         .900           JEREMY HOLLENBECK         2         2         2         7         .286         6         .857           PAT O'TOOLE         2         1         1         2         1         1.000         1         1.000           REGY THORPE         2         0         2         0         0.000         4         .667 | DOHN GRANT   2   6   7   13   42   .143   30   .714   1     DEREK MALAWSKY   2   2   6   8   15   .133   11   .733   0     SHAWN WILLIAMS   2   3   4   7   12   .250   9   .750   0     CORY BOMBERRY   2   1   6   7   17   .059   10   .588   0     CURT MALAWSKY   2   4   2   6   21   .190   12   .571   0     CHRIS SCHILLER   2   2   2   4   4   .500   4   1.000   0     TIM SOUDAN   2   1   2   3   10   .100   9   .900   0     JEREMY HOLLENBECK   2   2   0   2   7   .286   6   .857   0     PAT O'TOOLE   2   1   1   2   1   1.000   1   1.000   0     REGY THORPE   2   0   2   2   0   .000   0   .000   0     CASEY ZAPH   2   0   1   1   6   .000   4   .667   0     MIKE HASEN   2   0   1   1   3   .000   2   .667   0     ANDREW TURNER   2   0   1   1   1   .000   1   1.000   0     STEVE PENNY   2   0   0   0   3   .000   3   1.000   0     PAT COUGEVAN   2   0   0   0   .000   0   .000   0     PAT CAMPBELL   2   22   35   57   142   .155   102   .718   1     OPPONENTS   2   21   28   49   137   .153   96   .701   1 | DOUBLE NOT | DOHN GRANT   2   6   7   13   42   .143   30   .714   1   2   0 | JOHN GRANT   2   6   7   13   42   .143   30   .714   1   2   0   17 | JOHN GRANT   2   6   7   13   42   .143   30   .714   1   2   0   17   0-0 | JOHN GRANT   2   6   7   13   42   .143   30   .714   1   2   0   17   0-0   .000 |

| #  | GOALIES     | GP | MIN    | W | L | GA | GAA   | SV | SV%  |
|----|-------------|----|--------|---|---|----|-------|----|------|
| 39 | PAT O'TOOLE | 2  | 120:00 | 1 | 1 | 21 | 10.50 | 75 | .781 |
|    | TOTALS:     | 2  | 120:00 | 1 | 1 | 21 | 10.50 | 75 | .781 |
|    | OPPONENTS:  | 2  | 120:00 | 1 | 1 | 22 | 11 00 | 80 | 784  |

<sup>\*</sup> Indicates rookie season

### **KNIGHTHAWKS 2003-04 REGULAR SEASON STATISTICS**

| # | PLAYERS               | GP  | G   | Α   | PTS | SH   | SH%  | SOG | SOG%  | GW | UP | DN | LB   | F0      | PCT.  | PEN     |
|---|-----------------------|-----|-----|-----|-----|------|------|-----|-------|----|----|----|------|---------|-------|---------|
| 5 | 1 SHAWN WILLIAMS      | 16  | 45  | 36  | 81  | 233  | .193 | 162 | .695  | 3  | 13 | 0  | 91   | 0-0     | .000  | 5-24.0  |
| 1 | 8 DEREK MALAWSKY      | 16  | 24  | 54  | 78  | 164  | .146 | 113 | .689  | 1  | 6  | 2  | 125  | 1-1     | 1.000 | 4-8.0   |
| 1 | 9 SCOTT EVANS*        | 16  | 16  | 19  | 35  | 125  | .128 | 95  | .760  | 1  | 3  | 1  | 71   | 0-0     | .000  | 16-44.0 |
| 2 | 4 JOHN GRANT          | 5   | 16  | 19  | 35  | 85   | .188 | 61  | .718  | 0  | 4  | 0  | 34   | 0-0     | .000  | 3-6.0   |
| 1 | 5 MAT GILES           | 16  | 21  | 11  | 32  | 96   | .219 | 63  | .656  | 1  | 10 | 1  | 58   | 0-0     | .000  | 8-19.0  |
| 1 | 4 RYAN O'CONNOR       | 14  | 14  | 13  | 27  | 83   | .169 | 61  | .735  | 1  | 4  | 3  | 28   | 0-0     | .000  | 3-6.0   |
| 2 | CHRIS SCHILLER        | 14  | 11  | 12  | 23  | 32   | .355 | 29  | .906  | 0  | 0  | 1  | 70   | 0-0     | .000  | 7-17.0  |
| 3 | 3 TIM SOUDAN          | 10  | 5   | 17  | 22  | 55   | .091 | 44  | .800  | 0  | 0  | 0  | 41   | 17-32   | .531  | 2-4.0   |
| 9 | 3 KIM SQUIRE          | 10  | 5   | 13  | 18  | 58   | .088 | 40  | .702  | 1  | 1  | 0  | 43   | 0-0     | .000  | 5-10.0  |
| 2 | 3 STEPHEN HOAR*       | 14  | 2   | 11  | 13  | 29   | .069 | 14  | .483  | 0  | 0  | 1  | 76   | 110-235 | .468  | 6-12.0  |
| 2 | 6 ANDREW TURNER       | 12  | 1   | 10  | 11  | 4    | .250 | 3   | .750  | 0  | 0  | 1  | 63   | 0-0     | .000  | 7-14.0  |
| 1 | 6 JEREMY HOLLENBECK   | (10 | 4   | 6   | 10  | 18   | .222 | 13  | .722  | 0  | 0  | 0  | 37   | 9-24    | .375  | 1-2.0   |
| 3 | 9 PAT O'TOOLE         | 16  | 0   | 10  | 10  | 0    | .000 | 0   | .000  | 0  | 0  | 0  | 66   | 0-0     | .000  | 0-0.0   |
| 9 | JON HARASYM           | 13  | 4   | 5   | 9   | 57   | .070 | 36  | .632  | 0  | 0  | 0  | 54   | 0-0     | .000  | 7-17.0  |
| 2 | 7 CASEY ZAPH          | 10  | 3   | 5   | 8   | 10   | .300 | 7   | .700  | 0  | 1  | 2  | 52   | 0-0     | .000  | 13-37.0 |
| 2 | 0 STEVE PENNY         | 15  | 1   | 5   | 6   | 8    | .125 | 5   | .625  | 0  | 0  | 0  | 60   | 0-0     | .000  | 8-16.0  |
| 1 | 1 REGY THORPE         | 16  | 0   | 5   | 5   | 5    | .000 | 5   | 1.000 | 0  | 0  | 0  | 78   | 60-134  | .448  | 11-22.0 |
| 1 | 0 MIKE HASEN          | 16  | 0   | 3   | 3   | 11   | .000 | 9   | .818  | 0  | 0  | 0  | 94   | 0-0     | .000  | 6-23.0  |
| 2 | 8 JAIME TAYLOR        | 1   | 1   | 0   | 1   | 3    | .333 | 1   | .333  | 0  | 0  | 0  | 0    | 0-0     | .000  | 1-2.0   |
| 4 | 3 MARSHALL ABRAMS     | 5   | 0   | 1   | 1   | 2    | .000 | 2   | 1.000 | 0  | 0  | 0  | 25   | 0-0     | .000  | 1-2.0   |
| 3 | <b>DENNIS JULEFF*</b> | 1   | 0   | 0   | 0   | 8    | .000 | 4   | .500  | 0  | 0  | 0  | 3    | 0-0     | .000  | 0-0.0   |
| 5 | BROCK ROBERTSON       | 5   | 0   | 0   | 0   | 5    | .000 | 3   | .600  | 0  | 0  | 0  | 3    | 0-0     | .000  | 8-19.0  |
| 4 | 2 PAT COUGEVAN        | 14  | 0   | 0   | 0   | 2    | .000 | 2   | 1.000 | 0  | 0  | 0  | 27   | 0-0     | .000  | 2-4.0   |
| 3 | 7 PAT CAMPBELL        | 16  | 0   | 0   | 0   | 1    | .000 | 1   | 1.000 | 0  | 0  | 0  | 6    | 0-0     | .000  | 0-0.0   |
| 2 | 9 BUCK STOBART*       | 2   | 0   | 0   | 0   | 0    | .000 | 0   | .000  | 0  | 0  | 0  | 2    | 1-1     | 1.000 | 4-19.0  |
| 1 | 7 STEVE JENNINGS*     | 2   | 0   | 0   | 0   | 0    | .000 | 0   | .000  | 0  | 0  | 0  | 3    | 0-0     | .000  | 0-0.0   |
|   | TOTALS:               | 16  | 173 | 255 | 428 | 1093 | .158 | 773 | .707  | 8  | 42 | 12 | 1210 | 198-427 | .464  | 141-353 |
|   | OPPONENTS:            | 16  | 186 | 239 | 425 | 968  | .192 | 731 | .755  | 8  | 37 | 6  | 1103 | 229-427 | .536  | 134-321 |

| #  | GOALIES      | GP | MIN    | W | L | GA  | GAA   | SV  | SV%  |
|----|--------------|----|--------|---|---|-----|-------|-----|------|
| 37 | PAT CAMPBELL | 6  | 57:41  | 0 | 1 | 10  | 10.40 | 30  | .750 |
| 39 | PAT O'TOOLE  | 16 | 910:16 | 8 | 7 | 175 | 11.54 | 515 | .846 |
|    | TOTALS:      | 16 | 970:36 | 8 | 8 | 186 | 11.50 | 545 | .746 |
|    | OPPONENTS:   | 16 | 970:10 | 8 | 8 | 173 | 10.70 | 600 | .776 |

<sup>\*</sup> Indicates rookie season

#### **KNIGHTHAWKS 2004 PLAYOFF STATISTICS**

TOTALS: 1 60:00 0 1 13 13.00 36 .735 OPPONENTS: 1 60:00 1 0 9 9.00 33 .786

| #   | PLAYERS              | GP  | G     | Α  | PTS | SH | SH%   | SOG | SOG%  | GW | UP | DN | LB | F0    | PCT. | PEN     |
|-----|----------------------|-----|-------|----|-----|----|-------|-----|-------|----|----|----|----|-------|------|---------|
| 18  | DEREK MALAWSKY       | 1   | 5     | 3  | 8   | 16 | .312  | 11  | .688  | 0  | 2  | 1  | 8  | 0-0   | .000 | 0-0.0   |
| 51  | SHAWN WILLIAMS       | 1   | 1     | 2  | 3   | 11 | .091  | 10  | .909  | 0  | 1  | 0  | 4  | 0-0   | .000 | 1-2.0   |
| 14  | RYAN O'CONNOR        | 1   | 1     | 2  | 3   | 3  | .333  | 2   | .667  | 0  | 1  | 0  | 2  | 0-0   | .000 | 0-0.0   |
| 15  | MAT GILES            | 1   | 1     | 1  | 2   | 8  | .125  | 7   | .875  | 0  | 1  | 0  | 2  | 0-0   | .000 | 0-0.0   |
| 39  | PAT O'TOOLE          | 1   | 0     | 2  | 2   | 1  | .000  | 1   | 1.000 | 0  | 0  | 0  | 4  | 0-0   | .000 | 0-0.0   |
| 23  | STEPHEN HOAR*        | 1   | 1     | 0  | 1   | 1  | 1.000 | 1   | 1.000 | 0  | 0  | 0  | 5  | 4-8   | .500 | 0-0.0   |
| 20  | STEVE PENNY          | 1   | 0     | 1  | 1   | 1  | .000  | 1   | 1.000 | 0  | 0  | 0  | 3  | 0-0   | .000 | 0-0.0   |
| 19  | SCOTT EVANS*         | 1   | 0     | 0  | 0   | 7  | .000  | 5   | .714  | 0  | 0  | 0  | 5  | 0-0   | .000 | 0-0.0   |
| 33  | TIM SOUDAN           | 1   | 0     | 0  | 0   | 4  | .000  | 0   | .000  | 0  | 0  | 0  | 1  | 2-4   | .500 | 0-0.0   |
| 2   | CHRIS SCHILLER       | 1   | 0     | 0  | 0   | 3  | .000  | 1   | .333  | 0  | 0  | 0  | 8  | 0-0   | .000 | 1-2.0   |
| 16  | JEREMY HOLLENBECK    | . 1 | 0     | 0  | 0   | 2  | .000  | 2   | 1.000 | 0  | 0  | 0  | 5  | 0-0   | .000 | 0-0.0   |
| 93  | KIM SQUIRE           | 1   | 0     | 0  | 0   | 1  | .000  | 1   | 1.000 | 0  | 0  | 0  | 3  | 0-0   | .000 | 0-0.0   |
| 42  | PAT COUGEVAN         | 1   | 0     | 0  | 0   | 0  | .000  | 0   | .000  | 0  | 0  | 0  | 0  | 0-0   | .000 | 2-4.0   |
| 37  | PAT CAMPBELL         | 1   | 0     | 0  | 0   | 0  | .000  | 0   | .000  | 0  | 0  | 0  | 0  | 0-0   | .000 | 0-0.0   |
| 29  | <b>BUCK STOBART*</b> | 1   | 0     | 0  | 0   | 0  | .000  | 0   | .000  | 0  | 0  | 0  | 0  | 0-0   | .000 | 0-0.0   |
| 26  | ANDREW TURNER        | 1   | 0     | 0  | 0   | 0  | .000  | 0   | .000  | 0  | 0  | 0  | 5  | 0-0   | .000 | 0-0.0   |
| 11  | REGY THORPE          | 1   | 0     | 0  | 0   | 0  | .000  | 0   | .000  | 0  | 0  | 0  | 7  | 7-14  | .500 | 2-4.0   |
| 10  | MIKE HASEN           | 1   | 0     | 0  | 0   | 0  | .000  | 0   | .000  | 0  | 0  | 0  | 0  | 0-0   | .000 | 1-2.0   |
|     | TOTALS:              | 1   | 9     | 11 | 20  | 58 | .155  | 42  | .724  | 0  | 5  | 1  | 68 | 13-26 | .500 | 8-16.0  |
|     | OPPONENTS:           | 1   | 13    | 19 | 32  | 61 | .213  | 49  | .803  | 1  | 2  | 2  | 77 | 13-26 | .500 | 11-25.0 |
| GOA | LTENDER              |     |       |    |     |    |       |     |       |    |    |    |    |       |      |         |
| #   | GOALIES              | GP  | MIN   | W  | L   | GA | GAA   | SV  | SV%   |    |    |    |    |       |      |         |
| 39  | PAT O'TOOLE          | 1   | 60:00 | 0  | 1   | 13 | 13.00 | 36  | .735  |    |    |    |    |       |      |         |

<sup>\*</sup> Indicates rookie season

#### **KNIGHTHAWKS 2005 REGULAR SEASON STATISTICS**

| #   | PLAYERS             | POS | GP | G   | Α   | PTS | PIM | PPG | PPA | SHG | SHA | GWG | LB | S   | SPCT | SOG |
|-----|---------------------|-----|----|-----|-----|-----|-----|-----|-----|-----|-----|-----|----|-----|------|-----|
| 24  | Grant, John         | F   | 15 | 49  | 56  | 105 | 31  | 9   | 22  | 2   | 6   | 4   | 0  | 0   | .000 | 0   |
| 51  | Williams, Shawn     | F   | 16 | 33  | 50  | 83  | 12  | 11  | 17  | 2   | 0   | 1   | 0  | 0   | .000 | 0   |
| 44  | Accursi, Mike       | F   | 16 | 23  | 48  | 71  | 12  | 9   | 24  | 3   | 1   | 0   | 0  | 0   | .000 | 0   |
| 19  | Evans (sc), Scott   | F   | 16 | 29  | 23  | 52  | 25  | 10  | 8   | 3   | 0   | 0   | 0  | 0   | .000 | 0   |
| 14  | O'Connor, Ryan      | F   | 14 | 14  | 17  | 31  | 6   | 6   | 6   | 0   | 0   | 0   | 0  | 0   | .000 | 0   |
| 32  | Millin, Ken         | F   | 16 | 8   | 18  | 26  | 6   | 2   | 6   | 0   | 1   | 0   | 0  | 0   | .000 | 0   |
| 15  | Giles, Mat          | F   | 15 | 10  | 13  | 23  | 18  | 1   | 2   | 0   | 1   | 1   | 0  | 0   | .000 | 0   |
| 17  | Toll, Steve         | D   | 5  | 5   | 5   | 10  | 0   | 1   | 0   | 1   | 1   | 0   | 0  | 0   | .000 | 0   |
|     | (TOTALS)            |     | 17 | 9   | 13  | 22  | 0   | 1   | 0   | 2   | 1   | 0   | 0  | 0   | .000 | 0   |
| 39  | O'Toole, Pat        | G   | 16 | 0   | 15  | 15  | 2   | 0   | 1   | 0   | 1   | 0   | 0  | 0   | .000 | 0   |
| 26  | Turner, Andrew      | D   | 16 | 0   | 13  | 13  | 28  | 0   | 0   | 0   | 4   | 0   | 0  | 0   | .000 | 0   |
| 23  | Hoar, Stephen       | D   | 14 | 5   | 5   | 10  | 24  | 0   | 0   | 0   | 0   | 0   | 0  | 0   | .000 | 0   |
| 10  | Hasen, Mike         | D   | 15 | 2   | 6   | 8   | 19  | 0   | 0   | 0   | 1   | 1   | 0  | 0   | .000 | 0   |
| 27  | Zaph, Casey         | F   | 16 | 0   | 8   | 8   | 58  | 0   | 0   | 0   | 3   | 0   | 0  | 0   | .000 | 0   |
| 20  | Penny, Steve        | D   | 6  | 3   | 2   | 5   | 8   | 0   | 0   | 0   | 0   | 0   | 0  | 0   | .000 | 0   |
| 33  | Soudan, Tim         | F   | 5  | 3   | 2   | 5   | 4   | 0   | 0   | 1   | 0   | 1   | 0  | 0   | .000 | 0   |
| 7   | Dutton, Pat         | F   | 6  | 2   | 3   | 5   | 2   | 0   | 0   | 0   | 0   | 1   | 0  | 0   | .000 | 0   |
| 2   | Schiller, Chris     | D   | 10 | 2   | 2   | 4   | 10  | 0   | 0   | 1   | 0   | 0   | 0  | 0   | .000 | 0   |
| 12  | Croswell, Brian     | F   | 4  | 2   | 1   | 3   | 11  | 1   | 0   | 0   | 0   | 1   | 0  | 0   | .000 | 0   |
| 11  | Thorpe, Regy        | D   | 16 | 1   | 2   | 3   | 27  | 0   | 1   | 0   | 0   | 0   | 0  | 0   | .000 | 0   |
| 42  | Cougevan, Pat       | D   | 15 | 1   | 2   | 3   | 16  | 0   | 0   | 0   | 0   | 0   | 0  | 0   | .000 | 0   |
| 43  | Abrams, Marshall    | D   | 7  | 1   | 2   | 3   | 6   | 0   | 0   | 0   | 0   | 0   | 0  | 0   | .000 | 0   |
| 37  | Campbell, Pat       | G   | 3  | 0   | 1   | 1   | 0   | 0   | 0   | 0   | 0   | 0   | 0  | 0   | .000 | 0   |
| 4   | Livingstone, Carter | D   | 11 | 0   | 0   | 0   | 20  | 0   | 0   | 0   | 0   | 0   | 0  | 0   | .000 | 0   |
| 9   | Juleff, Dennis      | F   | 1  | 0   | 0   | 0   | 2   | 0   | 0   | 0   | 0   | 0   | 0  | 0   | .000 | 0   |
|     | TOTALS:             | -   | 16 | 193 | 294 | 487 | 377 | 50  | 87  | 13  | 20  | 10  | 0  | 748 | .258 | 748 |
| CUV | ITENDER             |     |    |     |     |     |     |     |     |     |     |     |    |     |      |     |

| GOALTE | NDER |
|--------|------|
|--------|------|

| #  | GOALIES       | GP | MIN    | W  | L | GA  | GAA   | SV  | SV%  |
|----|---------------|----|--------|----|---|-----|-------|-----|------|
| 37 | Campbell, Pat | 3  | 53:02  | 1  | 0 | 8   | 9.05  | 37  | .822 |
| 39 | O'Toole, Pat  | 16 | 907:59 | 9  | 6 | 168 | 11.10 | 579 | .775 |
|    | TOTALS:       | 16 | -      | 10 | 6 | 179 | 11.19 | 616 | 775  |

<sup>\*</sup> Indicates rookie season

### **KNIGHTHAWKS 2005 PLAYOFF STATISTICS**

| #  | PLAYERS             | POS | GP | G  | Α  | PTS | PIM | PPG | PPA | SHG | SHA | GWG | LB  | S   | SPCT  | SOG | F0    |
|----|---------------------|-----|----|----|----|-----|-----|-----|-----|-----|-----|-----|-----|-----|-------|-----|-------|
| 24 | Grant, John         | F   | 2  | 7  | 6  | 13  | 2   | 0   | 1   | 1   | 0   | 1   | 7   | 35  | .200  | 22  | 0-0   |
| 44 | Accursi, Mike       | F   | 2  | 7  | 1  | 8   | 0   | 1   | 0   | 0   | 0   | 0   | 6   | 17  | .412  | 12  | 5-8   |
| 51 | Williams, Shawn     | F   | 2  | 5  | 2  | 7   | 0   | 3   | 0   | 0   | 0   | 0   | 7   | 19  | .263  | 17  | 0-0   |
| 19 | Evans (sc), Scott   | F   | 2  | 4  | 3  | 7   | 2   | 0   | 0   | 0   | 0   | 0   | 8   | 19  | .211  | 14  | 0-0   |
| 17 | Toll, Steve         | D   | 2  | 2  | 5  | 7   | 0   | 0   | 0   | 1   | 1   | 0   | 21  | 7   | .286  | 6   | 1-1   |
| 39 | O'Toole, Pat        | G   | 2  | 0  | 7  | 7   | 0   | 0   | 0   | 0   | 0   | 0   | 10  | 0   | .000  | 0   | 0-0   |
| 14 | O'Connor, Ryan      | F   | 2  | 0  | 5  | 5   | 0   | 0   | 4   | 0   | 0   | 0   | 1   | 11  | .000  | 8   | 0-0   |
| 10 | Hasen, Mike         | D   | 2  | 0  | 4  | 4   | 4   | 0   | 0   | 0   | 0   | 0   | 10  | 0   | .000  | 0   | 0-0   |
| 26 | Turner, Andrew      | D   | 2  | 2  | 1  | 3   | 8   | 0   | 0   | 0   | 0   | 0   | 8   | 2   | 1.000 | 2   | 0-0   |
| 2  | Schiller, Chris     | D   | 2  | 1  | 1  | 2   | 2   | 1   | 0   | 0   | 0   | 0   | 13  | 3   | .333  | 2   | 0-0   |
| 11 | Thorpe, Regy        | D   | 2  | 0  | 2  | 2   | 2   | 0   | 0   | 0   | 0   | 0   | 12  | 0   | .000  | 0   | 4-8   |
| 15 | Giles, Mat          | F   | 2  | 0  | 2  | 2   | 2   | 0   | 1   | 0   | 0   | 0   | 4   | 3   | .000  | 2   | 0-1   |
| 32 | Millin, Ken         | F   | 2  | 1  | 0  | 1   | 0   | 0   | 0   | 0   | 0   | 0   | 3   | 6   | .167  | 6   | 6-13  |
| 23 | Hoar, Stephen       | D   | 2  | 0  | 1  | 1   | 0   | 0   | 1   | 0   | 0   | 0   | 4   | 1   | .000  | 1   | 21-32 |
| 27 | Zaph, Casey         | F   | 2  | 0  | 1  | 1   | 2   | 0   | 0   | 0   | 0   | 0   | 3   | 0   | .000  | 0   | 0-0   |
| 42 | Cougevan, Pat       | D   | 2  | 0  | 1  | 1   | 0   | 0   | 0   | 0   | 0   | 0   | 4   | 0   | .000  | 0   | 0-0   |
| 4  | Livingstone, Carter | D   | 1  | 0  | 0  | 0   | 2   | 0   | 0   | 0   | 0   | 0   | 3   | 1   | .000  | 1   | 0-0   |
| 43 | Abrams, Marshall    | D   | 1  | 0  | 0  | 0   | 0   | 0   | 0   | 0   | 0   | 0   | 6   | 0   | .000  | 0   | 0-0   |
| 7  | Dutton, Pat         | F   | 0  | 0  | 0  | 0   | 0   | 0   | 0   | 0   | 0   | 0   | 0   | 0   | .000  | 0   | 0-0   |
| 12 | Croswell, Brian     | F   | 0  | 0  | 0  | 0   | 0   | 0   | 0   | 0   | 0   | 0   | 0   | 0   | .000  | 0   | 0-0   |
| 20 | Penny, Steve        | D   | 0  | 0  | 0  | 0   | 0   | 0   | 0   | 0   | 0   | 0   | 0   | 0   | .000  | 0   | 0-0   |
| 33 | Soudan, Tim         | F   | 0  | 0  | 0  | 0   | 0   | 0   | 0   | 0   | 0   | 0   | 0   | 0   | .000  | 0   | 0-0   |
| 37 | Campbell, Pat       | G   | 0  | 0  | 0  | 0   | 0   | 0   | 0   | 0   | 0   | 0   | 0   | 0   | .000  | 0   | 0-0   |
| 9  | Juleff, Dennis      | F   | 0  | 0  | 0  | 0   | 0   | 0   | 0   | 0   | 0   | 0   | 0   | 0   | .000  | 0   | 0-0   |
|    | TOTALS:             | -   | 2  | 29 | 42 | 71  | 32  | 5   | 7   | 2   | 1   | 1   | 130 | 124 | .234  | 93  | 37-63 |

| #  | GOALIES       | GP | MIN    | W | L | GA | GAA   | SV | SV%  |
|----|---------------|----|--------|---|---|----|-------|----|------|
| 37 | Campbell, Pat | 0  | 0:00   | 0 | 0 | 0  | .00   | 0  | .000 |
| 39 | O'Toole, Pat  | 2  | 117:54 | 1 | 1 | 26 | 13.23 | 72 | .735 |
|    | TOTAL S:      | 2  | _      | 1 | 1 | 26 | 13 00 | 72 | 735  |

<sup>\*</sup> Indicates rookie season

### **KNIGHTHAWKS 2006 REGULAR SEASON STATISTICS**

| #  | PLAYERS             | POS | GP | G   | Α   | PTS | PIM | PPG | PPA | SHG | SHA | GWG | LB   | S    | SPCT | SOG | F0      |
|----|---------------------|-----|----|-----|-----|-----|-----|-----|-----|-----|-----|-----|------|------|------|-----|---------|
| 24 | Grant, John         | F   | 16 | 54  | 43  | 97  | 22  | 10  | 22  | 2   | 1   | 5   | 86   | 277  | .195 | 203 | 0-0     |
| 51 | Williams, Shawn     | F   | 16 | 31  | 49  | 80  | 14  | 15  | 16  | 1   | 2   | 1   | 68   | 180  | .172 | 127 | 0-0     |
| 19 | Evans (sc), Scott   | F   | 16 | 22  | 48  | 70  | 55  | 5   | 17  | 0   | 2   | 0   | 81   | 141  | .156 | 106 | 0-0     |
| 44 | Accursi, Mike       | F   | 16 | 27  | 36  | 63  | 10  | 10  | 16  | 2   | 0   | 2   | 61   | 167  | .162 | 121 | 2-7     |
| 15 | Evans (sh), Shawn   | F   | 15 | 21  | 16  | 37  | 59  | 3   | 2   | 0   | 1   | 0   | 110  | 120  | .175 | 87  | 0-1     |
| 17 | Toll, Steve         | D   | 16 | 14  | 18  | 32  | 6   | 0   | 1   | 2   | 3   | 0   | 119  | 40   | .350 | 36  | 4-15    |
| 32 | Millin, Ken         | F   | 11 | 4   | 12  | 16  | 0   | 1   | 5   | 0   | 0   | 0   | 20   | 23   | .174 | 19  | 0-0     |
| 39 | O'Toole, Pat        | G   | 16 | 0   | 12  | 12  | 0   | 0   | 0   | 0   | 3   | 0   | 20   | 3    | .000 | 1   | 0-0     |
| 14 | O'Connor, Ryan      | F   | 7  | 5   | 6   | 11  | 11  | 2   | 4   | 0   | 0   | 0   | 7    | 27   | .185 | 18  | 0-0     |
| 7  | Dutton, Pat         | F   | 10 | 4   | 7   | 11  | 4   | 1   | 0   | 0   | 0   | 1   | 39   | 11   | .364 | 9   | 0-0     |
| 23 | Hoar, Stephen       | D   | 16 | 3   | 5   | 8   | 35  | 0   | 0   | 0   | 0   | 0   | 94   | 25   | .120 | 23  | 221-408 |
| 10 | Hasen, Mike         | D   | 16 | 3   | 3   | 6   | 6   | 0   | 0   | 0   | 0   | 0   | 73   | 8    | .375 | 4   | 0-0     |
| 2  | Schiller, Chris     | D   | 16 | 2   | 4   | 6   | 15  | 0   | 0   | 0   | 1   | 0   | 90   | 19   | .105 | 13  | 0-0     |
| 5  | Chapman, Sandy      | F   | 11 | 1   | 5   | 6   | 4   | 0   | 0   | 0   | 0   | 0   | 32   | 12   | .083 | 9   | 0-0     |
| 11 | Thorpe, Regy        | D   | 16 | 1   | 4   | 5   | 29  | 0   | 1   | 1   | 1   | 0   | 61   | 5    | .200 | 5   | 5-11    |
| 25 | Ditzell, Scott      | D   | 15 | 2   | 2   | 4   | 34  | 1   | 0   | 0   | 0   | 0   | 49   | 3    | .667 | 2   | 0-0     |
| 12 | Croswell, Brian     | F   | 4  | 1   | 2   | 3   | 0   | 1   | 0   | 0   | 0   | 0   | 8    | 9    | .111 | 6   | 0-0     |
| 4  | Livingstone, Carter | D   | 9  | 0   | 3   | 3   | 6   | 0   | 0   | 0   | 0   | 0   | 24   | 1    | .000 | 1   | 0-0     |
| 21 | Greer, Bill         | F   | 6  | 1   | 1   | 2   | 8   | 0   | 0   | 0   | 0   | 0   | 23   | 5    | .200 | 5   | 0-0     |
| 43 | Abrams, Marshall    | D   | 11 | 0   | 2   | 2   | 25  | 0   | 0   | 0   | 0   | 0   | 53   | 1    | .000 | 0   | 0-0     |
| 20 | Penny, Steve        | D   | 8  | 0   | 1   | 1   | 8   | 0   | 0   | 0   | 0   | 0   | 24   | 6    | .000 | 3   | 0-0     |
| 52 | Crawley, Grant      | G   | 4  | 0   | 1   | 1   | 0   | 0   | 0   | 0   | 0   | 0   | 2    | 0    | .000 | 0   | 0-0     |
| 42 | Cougevan, Pat       | D   | 4  | 0   | 1   | 1   | 4   | 0   | 0   | 0   | 0   | 0   | 3    | 0    | .000 | 0   | 0-0     |
| 37 | Burkholder, Andrew  | F   | 1  | 0   | 0   | 0   | 0   | 0   | 0   | 0   | 0   | 0   | 0    | 1    | .000 | 1   | 0-0     |
|    | TOTALS:             | -   | 16 | 196 | 281 | 477 | 387 | 49  | 84  | 8   | 14  | 9   | 1147 | 1094 | .179 | 809 | 232-442 |

| #  | GOALIES        | GP | MIN    | W | L | GA  | GAA   | SV  | SV%  |
|----|----------------|----|--------|---|---|-----|-------|-----|------|
| 39 | O'Toole, Pat   | 16 | 927:35 | 9 | 6 | 169 | 10.93 | 598 | .780 |
| 52 | Crawley, Grant | 16 | 29:03  | 0 | 1 | 9   | 18.59 | 6   | .400 |
|    | TOTAL S:       | 16 | _      | q | 7 | 180 | 11 25 | 604 | 770  |

<sup>\*</sup> Indicates rookie season

#### **KNIGHTHAWKS 2006 PLAYOFF STATISTICS**

| #  | PLAYERS             | POS | GP | G  | Α  | PTS | PIM | PPG | PPA | SHG | SHA | GWG | LB  | S   | SPCT  | SOG | FO    |
|----|---------------------|-----|----|----|----|-----|-----|-----|-----|-----|-----|-----|-----|-----|-------|-----|-------|
| 24 | Grant, John         | F   | 2  | 8  | 2  | 10  | 2   | 3   | 0   | 0   | 0   | 1   | 8   | 42  | .190  | 33  | 0-0   |
| 19 | Evans (sc), Scott   | F   | 2  | 3  | 7  | 10  | 7   | 1   | 2   | 0   | 0   | 0   | 12  | 23  | .130  | 16  | 0-0   |
| 51 | Williams, Shawn     | F   | 2  | 3  | 3  | 6   | 0   | 0   | 1   | 0   | 1   | 0   | 5   | 19  | .158  | 13  | 0-0   |
| 17 | Toll, Steve         | D   | 2  | 3  | 2  | 5   | 0   | 0   | 0   | 2   | 0   | 0   | 15  | 7   | .429  | 6   | 1-2   |
| 7  | Dutton, Pat         | F   | 2  | 2  | 2  | 4   | 0   | 0   | 0   | 0   | 0   | 0   | 12  | 6   | .333  | 4   | 0-0   |
| 15 | Evans (sh), Shawn   | F   | 2  | 2  | 2  | 4   | 0   | 0   | 0   | 1   | 0   | 0   | 15  | 16  | .125  | 14  | 0-0   |
| 39 | O'Toole, Pat        | G   | 2  | 0  | 4  | 4   | 0   | 0   | 0   | 0   | 2   | 0   | 2   | 0   | .000  | 0   | 0-0   |
| 32 | Millin, Ken         | F   | 2  | 3  | 0  | 3   | 2   | 0   | 0   | 0   | 0   | 0   | 8   | 7   | .429  | 7   | 0-0   |
| 2  | Schiller, Chris     | D   | 2  | 1  | 2  | 3   | 2   | 0   | 0   | 1   | 0   | 0   | 13  | 4   | .250  | 4   | 0-0   |
| 44 | Accursi, Mike       | F   | 2  | 0  | 3  | 3   | 2   | 0   | 1   | 0   | 0   | 0   | 10  | 14  | .000  | 7   | 0-0   |
| 21 | Greer, Bill         | F   | 1  | 1  | 1  | 2   | 2   | 0   | 0   | 0   | 0   | 0   | 4   | 1   | 1.000 | 1   | 0-0   |
| 25 | Ditzell, Scott      | D   | 2  | 0  | 2  | 2   | 10  | 0   | 0   | 0   | 0   | 0   | 7   | 2   | .000  | 2   | 0-0   |
| 11 | Thorpe, Regy        | D   | 2  | 0  | 1  | 1   | 2   | 0   | 0   | 0   | 0   | 0   | 6   | 0   | .000  | 0   | 1-2   |
| 23 | Hoar, Stephen       | D   | 2  | 0  | 1  | 1   | 0   | 0   | 0   | 0   | 0   | 0   | 15  | 4   | .000  | 2   | 31-51 |
| 4  | Livingstone, Carter | D   | 2  | 0  | 0  | 0   | 0   | 0   | 0   | 0   | 0   | 0   | 2   | 0   | .000  | 0   | 0-0   |
| 5  | Chapman, Sandy      | F   | 2  | 0  | 0  | 0   | 0   | 0   | 0   | 0   | 0   | 0   | 3   | 1   | .000  | 1   | 0-0   |
| 10 | Hasen, Mike         | D   | 2  | 0  | 0  | 0   | 0   | 0   | 0   | 0   | 0   | 0   | 7   | 0   | .000  | 0   | 0-2   |
| 43 | Abrams, Marshall    | D   | 1  | 0  | 0  | 0   | 2   | 0   | 0   | 0   | 0   | 0   | 0   | 0   | .000  | 0   | 0-0   |
|    | TOTALS:             | -   | 2  | 26 | 32 | 58  | 35  | 4   | 4   | 4   | 3   | 1   | 144 | 146 | .178  | 110 | 33-57 |

| #  | GOALIES        | GP | MIN    | W | L | GA | GAA   | SV | SV%  |
|----|----------------|----|--------|---|---|----|-------|----|------|
| 52 | Crawley, Grant | 2  | 0:00   | 0 | 0 | 0  | .00   | 0  | .000 |
| 39 | O'Toole, Pat   | 2  | 118:06 | 1 | 1 | 23 | 11.69 | 68 | .747 |
|    | TOTALS:        | 2  | _      | 1 | 1 | 23 | 11 50 | 68 | 747  |

<sup>\*</sup> Indicates rookie season

#### **KNIGHTHAWKS 2007 REGULAR SEASON STATISTICS**

| #  | PLAYERS           | POS | GP | G   | Α   | PTS | PIM | PPG | PPA | SHG | SHA | GWG | LB   | S    | SPCT | SOG | F0      |
|----|-------------------|-----|----|-----|-----|-----|-----|-----|-----|-----|-----|-----|------|------|------|-----|---------|
| 24 | Grant, John       | F   | 15 | 51  | 60  | 111 | 40  | 14  | 22  | 5   | 6   | 4   | 81   | 272  | .188 | 199 | 0-0     |
| 51 | Williams, Shawn   | F   | 16 | 36  | 55  | 91  | 8   | 15  | 15  | 1   | 3   | 2   | 69   | 135  | .267 | 103 | 0-0     |
| 19 | Evans (sc), Scott | F   | 16 | 45  | 42  | 87  | 48  | 16  | 17  | 2   | 2   | 2   | 78   | 217  | .207 | 168 | 0-0     |
| 44 | Accursi, Mike     | F   | 16 | 26  | 51  | 77  | 0   | 12  | 22  | 3   | 3   | 0   | 69   | 140  | .186 | 104 | 0-0     |
| 15 | Evans (sh), Shawn | F   | 16 | 32  | 34  | 66  | 36  | 6   | 12  | 3   | 1   | 1   | 121  | 181  | .177 | 116 | 1-7     |
| 32 | Millin, Ken       | F   | 16 | 19  | 33  | 52  | 4   | 2   | 11  | 2   | 4   | 0   | 58   | 66   | .288 | 51  | 0-0     |
| 17 | Toll, Steve       | Τ   | 16 | 14  | 24  | 38  | 2   | 1   | 0   | 4   | 5   | 3   | 177  | 35   | .400 | 29  | 2-4     |
| 23 | Hoar, Stephen     | D   | 16 | 10  | 13  | 23  | 25  | 0   | 0   | 1   | 0   | 1   | 67   | 38   | .263 | 33  | 240-464 |
| 39 | O'Toole, Pat      | G   | 15 | 0   | 23  | 23  | 0   | 0   | 2   | 0   | 2   | 0   | 28   | 2    | .000 | 0   | 0-0     |
| 20 | Greer, Bill       | D   | 13 | 7   | 11  | 18  | 17  | 0   | 2   | 1   | 5   | 1   | 106  | 16   | .438 | 12  | 0-0     |
| 43 | Abrams, Marshall  | D   | 15 | 0   | 10  | 10  | 30  | 0   | 1   | 0   | 0   | 0   | 51   | 3    | .000 | 1   | 0-0     |
| 5  | Chapman, Sandy    | D   | 15 | 1   | 8   | 9   | 15  | 0   | 0   | 0   | 0   | 0   | 56   | 6    | .167 | 6   | 10-23   |
| 2  | Schiller, Chris   | Τ   | 12 | 3   | 5   | 8   | 15  | 0   | 2   | 1   | 1   | 0   | 63   | 11   | .273 | 10  | 0-0     |
| 11 | Thorpe, Regy      | D   | 15 | 0   | 5   | 5   | 27  | 0   | 0   | 0   | 1   | 0   | 47   | 3    | .000 | 3   | 4-13    |
| 25 | Ditzell, Scott    | D   | 13 | 0   | 5   | 5   | 68  | 0   | 1   | 0   | 0   | 0   | 72   | 7    | .000 | 6   | 0-0     |
| 36 | Forget, Luke      | D   | 10 | 1   | 3   | 4   | 23  | 0   | 1   | 0   | 0   | 0   | 50   | 12   | .083 | 9   | 0-0     |
| 12 | Croswell, Brian   | F   | 3  | 2   | 1   | 3   | 0   | 0   | 1   | 0   | 0   | 0   | 5    | 8    | .250 | 7   | 0-0     |
| 7  | Dutton, Pat       | D   | 6  | 1   | 2   | 3   | 6   | 1   | 0   | 0   | 0   | 0   | 19   | 7    | .143 | 5   | 0-0     |
| 26 | Brown, David      | D   | 4  | 1   | 0   | 1   | 6   | 0   | 0   | 0   | 0   | 0   | 15   | 4    | .250 | 3   | 0-0     |
| 42 | Cougevan, Pat     | D   | 14 | 0   | 1   | 1   | 15  | 0   | 1   | 0   | 0   | 0   | 25   | 1    | .000 | 0   | 0-0     |
| 10 | Hasen, Mike       | D   | 3  | 0   | 1   | 1   | 0   | 0   | 0   | 0   | 1   | 0   | 13   | 0    | .000 | 0   | 0-1     |
| 18 | Reid, Jack        | D   | 6  | 0   | 0   | 0   | 44  | 0   | 0   | 0   | 0   | 0   | 18   | 1    | .000 | 1   | 0-0     |
| 90 | Wetherup, Phil    | G   | 5  | 0   | 0   | 0   | 0   | 0   | 0   | 0   | 0   | 0   | 0    | 0    | .000 | 0   | 0-0     |
| 41 | Miron, Mike       | G   | 1  | 0   | 0   | 0   | 0   | 0   | 0   | 0   | 0   | 0   | 2    | 0    | .000 | 0   | 0-0     |
|    | TOTALS:           | -   | 16 | 249 | 387 | 636 | 459 | 67  | 110 | 23  | 34  | 14  | 1290 | 1165 | .214 | 866 | 257-512 |

| #  | GOALIES        | GP | MIN    | W  | L | GA  | GAA   | SV  | SV%  |
|----|----------------|----|--------|----|---|-----|-------|-----|------|
| 41 | Crawley, Grant | 1  | 0:00   | 0  | 0 | 0   | .00   | 0   | .000 |
| 39 | O'Toole, Pat   | 15 | 838:38 | 13 | 1 | 165 | 11.80 | 566 | .774 |
| 90 | Wetherup, Phil | 10 | 66:30  | 1  | 0 | 14  | 12.63 | 53  | .791 |
| 41 | Miron, Mike    | 6  | 50:14  | 0  | 1 | 15  | 17.92 | 31  | .674 |
|    | TOTALS:        | 16 | -      | 14 | 2 | 194 | 12.13 | 650 | .770 |

<sup>\*</sup> Indicates rookie season

### **KNIGHTHAWKS 2007 PLAYOFF STATISTICS**

| #  | PLAYERS           | POS | GP | G  | Α  | PTS | PIM | PPG | PPA | SHG | SHA | GWG | LB  | S   | SPCT | SOG | F0    |
|----|-------------------|-----|----|----|----|-----|-----|-----|-----|-----|-----|-----|-----|-----|------|-----|-------|
| 51 | Williams, Shawn   | F   | 3  | 6  | 13 | 19  | 2   | 3   | 2   | 0   | 0   | 0   | 18  | 27  | .222 | 23  | 0-0   |
| 44 | Accursi, Mike     | F   | 3  | 11 | 4  | 15  | 2   | 2   | 2   | 0   | 0   | 1   | 15  | 45  | .244 | 36  | 0-0   |
| 24 | Grant, John       | F   | 3  | 8  | 7  | 15  | 0   | 1   | 3   | 1   | 0   | 1   | 24  | 63  | .127 | 51  | 0-0   |
| 19 | Evans (sc), Scott | F   | 3  | 3  | 9  | 12  | 6   | 0   | 4   | 1   | 0   | 0   | 20  | 40  | .075 | 28  | 0-0   |
| 15 | Evans (sh), Shawn | F   | 3  | 3  | 5  | 8   | 2   | 1   | 2   | 0   | 0   | 0   | 32  | 32  | .094 | 22  | 0-0   |
| 23 | Hoar, Stephen     | D   | 3  | 1  | 6  | 7   | 0   | 0   | 0   | 0   | 0   | 0   | 15  | 12  | .083 | 8   | 45-78 |
| 32 | Millin, Ken       | F   | 3  | 0  | 6  | 6   | 0   | 0   | 0   | 0   | 1   | 0   | 9   | 8   | .000 | 6   | 0-0   |
| 17 | Toll, Steve       | T   | 3  | 2  | 3  | 5   | 2   | 0   | 0   | 1   | 0   | 0   | 28  | 4   | .500 | 4   | 0-1   |
| 20 | Greer, Bill       | D   | 3  | 1  | 2  | 3   | 8   | 0   | 0   | 0   | 0   | 1   | 20  | 2   | .500 | 2   | 0-0   |
| 36 | Forget, Luke      | D   | 3  | 0  | 3  | 3   | 4   | 0   | 0   | 0   | 0   | 0   | 16  | 2   | .000 | 1   | 0-0   |
| 2  | Schiller, Chris   | T   | 3  | 1  | 1  | 2   | 0   | 0   | 0   | 0   | 1   | 0   | 11  | 3   | .333 | 3   | 0-0   |
| 11 | Thorpe, Regy      | D   | 3  | 0  | 2  | 2   | 4   | 0   | 0   | 0   | 0   | 0   | 4   | 0   | .000 | 0   | 0-0   |
| 25 | Ditzell, Scott    | D   | 3  | 0  | 2  | 2   | 6   | 0   | 0   | 0   | 0   | 0   | 16  | 1   | .000 | 1   | 0-0   |
| 5  | Chapman, Sandy    | D   | 3  | 1  | 0  | 1   | 0   | 0   | 0   | 0   | 0   | 0   | 10  | 3   | .333 | 3   | 0-0   |
| 39 | O'Toole, Pat      | G   | 3  | 0  | 1  | 1   | 0   | 0   | 0   | 0   | 1   | 0   | 5   | 0   | .000 | 0   | 0-0   |
| 42 | Cougevan, Pat     | D   | 3  | 0  | 0  | 0   | 0   | 0   | 0   | 0   | 0   | 0   | 3   | 2   | .000 | 1   | 0-0   |
| 43 | Abrams, Marshall  | D   | 3  | 0  | 0  | 0   | 2   | 0   | 0   | 0   | 0   | 0   | 14  | 0   | .000 | 0   | 0-0   |
| 7  | Dutton, Pat       | D   | 0  | 0  | 0  | 0   | 0   | 0   | 0   | 0   | 0   | 0   | 0   | 0   | .000 | 0   | 0-0   |
| 12 | Croswell, Brian   | F   | 0  | 0  | 0  | 0   | 0   | 0   | 0   | 0   | 0   | 0   | 0   | 0   | .000 | 0   | 0-0   |
| 18 | Reid, Jack        | D   | 0  | 0  | 0  | 0   | 0   | 0   | 0   | 0   | 0   | 0   | 0   | 0   | .000 | 0   | 0-0   |
| 26 | Brown, David      | D   | 0  | 0  | 0  | 0   | 0   | 0   | 0   | 0   | 0   | 0   | 0   | 0   | .000 | 0   | 0-0   |
| 41 | Crawley, Grant    | G   | 0  | 0  | 0  | 0   | 0   | 0   | 0   | 0   | 0   | 0   | 0   | 0   | .000 | 0   | 0-0   |
| 90 | Wetherup, Phil    | G   | 0  | 0  | 0  | 0   | 0   | 0   | 0   | 0   | 0   | 0   | 0   | 0   | .000 | 0   | 0-0   |
|    | TOTALS:           | -   | 3  | 37 | 64 | 101 | 38  | 7   | 13  | 3   | 3   | 3   | 260 | 244 | .152 | 189 | 45-79 |

| #  | GOALIES        | GP | MIN    | W | L | GA | GAA   | SV  | SV%  |
|----|----------------|----|--------|---|---|----|-------|-----|------|
| 90 | Wetherup, Phil | 3  | 0:00   | 0 | 0 | 0  | .00   | 0   | .000 |
| 41 | Crawley, Grant | 0  | 0:00   | 0 | 0 | 0  | .00   | 0   | .000 |
| 39 | O'Toole, Pat   | 3  | 178:53 | 3 | 0 | 30 | 10.06 | 131 | .814 |
|    | TOTAL S:       | 3  | _      | 3 | n | 30 | 10 00 | 131 | 214  |

<sup>\*</sup> Indicates rookie season

### **KNIGHTHAWKS 2008 REGULAR SEASON STATISTICS**

| #  | PLAYERS           | POS | GP | G   | Α   | PTS | PIM | PPG | PPA | SHG | SHA | GWG | LB   | S    | SPCT  | SOG | F0      |
|----|-------------------|-----|----|-----|-----|-----|-----|-----|-----|-----|-----|-----|------|------|-------|-----|---------|
| 24 | Grant, John       | F   | 16 | 47  | 45  | 92  | 16  | 9   | 19  | 5   | 1   | 0   | 116  | 301  | .156  | 206 | 0-0     |
| 51 | Williams, Shawn   | F   | 16 | 25  | 55  | 80  | 2   | 11  | 15  | 1   | 4   | 0   | 64   | 151  | .166  | 102 | 0-0     |
| 19 | Evans (sc), Scott | F   | 16 | 44  | 34  | 78  | 28  | 15  | 10  | 3   | 2   | 3   | 88   | 266  | .165  | 194 | 0-0     |
| 15 | Evans (sh), Shawn | F   | 15 | 25  | 38  | 63  | 63  | 2   | 14  | 0   | 2   | 3   | 61   | 158  | .158  | 105 | 0-0     |
| 32 | Millin, Ken       | F   | 15 | 8   | 25  | 33  | 8   | 2   | 10  | 0   | 0   | 1   | 49   | 64   | .125  | 49  | 0-0     |
| 17 | Toll, Steve       | T   | 16 | 7   | 25  | 32  | 8   | 0   | 4   | 3   | 5   | 0   | 166  | 38   | .184  | 30  | 0-0     |
| 23 | Hoar, Stephen     | T   | 16 | 5   | 17  | 22  | 36  | 1   | 0   | 1   | 1   | 0   | 76   | 47   | .106  | 32  | 204-394 |
| 5  | Chapman, Sandy    | D   | 16 | 1   | 15  | 16  | 12  | 0   | 0   | 0   | 4   | 0   | 77   | 5    | .200  | 5   | 12-33   |
| 21 | Lyons, Matt       | F   | 12 | 9   | 6   | 15  | 9   | 2   | 1   | 3   | 0   | 1   | 26   | 47   | .191  | 34  | 0-0     |
| 2  | Schiller, Chris   | Τ   | 16 | 4   | 11  | 15  | 19  | 0   | 0   | 2   | 0   | 0   | 87   | 15   | .267  | 13  | 0-0     |
| 20 | Greer, Bill       | D   | 14 | 9   | 5   | 14  | 4   | 2   | 0   | 1   | 2   | 0   | 69   | 22   | .409  | 18  | 0-0     |
| 14 | MacLeod, Mat      | F   | 11 | 7   | 7   | 14  | 11  | 0   | 0   | 0   | 0   | 0   | 32   | 33   | .212  | 26  | 0-0     |
| 39 | O'Toole, Pat      | G   | 16 | 0   | 10  | 10  | 0   | 0   | 0   | 0   | 3   | 0   | 11   | 3    | .000  | 2   | 0-0     |
| 25 | Ditzell, Scott    | D   | 14 | 2   | 6   | 8   | 58  | 0   | 0   | 0   | 0   | 0   | 92   | 6    | .333  | 5   | 0-0     |
| 43 | Abrams, Marshall  | D   | 16 | 0   | 5   | 5   | 21  | 0   | 0   | 0   | 0   | 0   | 66   | 0    | .000  | 0   | 0-0     |
| 36 | Forget, Luke      | D   | 6  | 1   | 3   | 4   | 4   | 0   | 0   | 0   | 0   | 0   | 33   | 2    | .500  | 2   | 0-0     |
| 11 | Thorpe, Regy      | D   | 12 | 0   | 4   | 4   | 27  | 0   | 0   | 0   | 0   | 0   | 39   | 0    | .000  | 0   | 0-6     |
| 18 | Reid, Jack        | D   | 10 | 0   | 4   | 4   | 19  | 0   | 1   | 0   | 0   | 0   | 35   | 4    | .000  | 3   | 0-0     |
| 42 | Cougevan, Pat     | D   | 14 | 1   | 1   | 2   | 4   | 0   | 0   | 0   | 0   | 0   | 11   | 2    | .500  | 2   | 0-0     |
| 26 | Brown, David      | D   | 3  | 1   | 0   | 1   | 2   | 0   | 0   | 0   | 0   | 0   | 5    | 1    | 1.000 | 1   | 0-0     |
| 16 | Potter, Andrew    | F   | 2  | 1   | 0   | 1   | 0   | 0   | 0   | 0   | 0   | 0   | 9    | 2    | .500  | 2   | 0-0     |
| 90 | Wetherup, Phil    | G   | 3  | 0   | 1   | 1   | 0   | 0   | 0   | 0   | 1   | 0   | 2    | 0    | .000  | 0   | 0-0     |
| 52 | Crawley, Grant    | G   | 1  | 0   | 0   | 0   | 0   | 0   | 0   | 0   | 0   | 0   | 0    | 0    | .000  | 0   | 0-0     |
|    | TOTALS:           | -   | 16 | 197 | 317 | 514 | 375 | 44  | 74  | 19  | 25  | 8   | 1214 | 1167 | .169  | 831 | 216-433 |

| #  | GOALIES        | GP | MIN    | W | L | GA  | GAA   | SV  | SV%   |
|----|----------------|----|--------|---|---|-----|-------|-----|-------|
| 52 | Crawley, Grant | 1  | 4:30   | 0 | 0 | 0   | .00   | 2   | 1.000 |
| 39 | O'Toole, Pat   | 16 | 889:25 | 8 | 6 | 156 | 10.52 | 540 | .776  |
| 90 | Wetherup, Phil | 15 | 71:39  | 0 | 2 | 13  | 10.89 | 41  | .759  |
|    | TOTAL S:       | 16 | _      | Ω | Q | 171 | 10 69 | 583 | 773   |

<sup>\*</sup> Indicates rookie season

#### **KNIGHTHAWKS 2009 REGULAR SEASON STATISTICS**

| #  | PLAYERS           | POS | GP | G           | Α          | PTS        | PIM      | PPG       | PPA       | SHG | SHA        | GWG      | LB          | S    | SPCT | SOG | F0      |
|----|-------------------|-----|----|-------------|------------|------------|----------|-----------|-----------|-----|------------|----------|-------------|------|------|-----|---------|
| 51 | Williams, Shawn   | F   | 16 | 26          | 67         | 93         | 4        | 10        | 21        | 0   | 4          | 0        | 85          | 180  | .144 | 136 | 0-0     |
| 15 | Evans (sh), Shawn | F   | 16 | 30          | 49         | 79         | 42       | 5         | 17        | 1   | 1          | 3        | 106         | 204  | .147 | 141 | 0-0     |
| 88 | Henhawk, Jason    | F   | 14 | 18          | 20         | 38         | 6        | 2         | 10        | 2   | 0          | 0        | 55          | 126  | .143 | 86  | 1-3     |
| 22 | Gait, Gary        | F   | 11 | 22          | 15         | 37         | 4        | 12        | 7         | 0   | 0          | 2        | 42          | 109  | .202 | 77  | 1-1     |
| 9  | Point, Craig      | F   | 10 | 17          | 11         | 28         | 12       | 4         | 6         | 1   | 0          | 1        | 47          | 94   | .181 | 67  | 0-0     |
|    | (TOTALS)          |     | 14 | 19          | 17         | 36         | 14       | 6         | 6         | 1   | 0          | 1        | 60          | 128  | .148 | 88  | 0-1     |
| 90 | Rooney, Jamie     | F   | 7  | 5           | 3          | 8          | 6        | 0         | 0         | 0   | 1          | 0        | 16          | 27   | .185 | 16  | 0-0     |
|    | (TOTALS)          |     | 17 | 12          | 10         | 22         | 10       | 0         | 0         | 0   | 1          | 1        | 46          | 57   | .211 | 38  | 0-0     |
| 1  | Walters, Joe      | F   | 15 | 8           | 12         | 20         | 7        | 0         | 1         | 0   | 0          | 0        | 50          | 94   | .085 | 56  | 0-0     |
| 2  | Schiller, Chris   | T   | 16 | 8           | 11         | 19         | 20       | 0         | 1         | 2   | 1          | 1        | 100         | 29   | .276 | 21  | 0-0     |
| 17 | Toll, Steve       | Т   | 16 | 4           | 13         | 17         | 6        | 1         | 1         | 0   | 1          | 0        | 178         | 26   | .154 | 22  | 0-0     |
| 32 | Millin, Ken       | F   | 14 | 5           | 11         | 16         | 21       | 1         | 2         | 0   | 0          | 0        | 41          | 29   | .172 | 22  | 0-0     |
| 73 | Hill, Dean        | F   | 3  | 2           | 3          | 5          | 0        | 1         | 0         | 0   | 0          | 0        | 11          | 14   | .143 | 9   | 0-0     |
|    | (TOTALS)          |     | 7  | 4           | 12         | 16         | 2        | 1         | 2         | 0   | 1          | 0        | 27          | 44   | .091 | 33  | 0-0     |
|    | Wilson, Aaron     | F   | 6  | 9           | 6          | 15         | 0        | 3         | 3         | 0   | 0          | 0        | 20          | 75   | .120 | 53  | 0-0     |
| 25 | McBride, Bobby    | T   | 10 | 6           | 9          | 15         | 4        | 0         | 0         | 1   | 0          | 0        | 63          | 26   | .231 | 22  | 0-0     |
| 39 | O'Toole, Pat      | G   | 13 | 0           | 8          | 8          | 0        | 0         | 0         | 0   | 1          | 0        | 0           | 0    | .000 | 0   | 0-0     |
| 7  | Allen, Mac        | D   | 11 | 2           | 5          | 7          | 50       | 1         | 0         | 1   | 0          | 0        | 68          | 10   | .200 | 7   | 97-177  |
| 5  | Chapman, Sandy    | D   | 16 | 1           | 6          | 7          | 17       | 0         | 0         | 0   | 1          | 0        | 79          | 12   | .083 | 10  | 8-30    |
| Ü  | (TOTALS)          | D   | 16 | 1           | 6          | 7          | 17       | 0         | 0         | 0   | 1          | 0        | 79          | 12   | .083 | 10  | 8-30    |
| 71 | Laverty, Kyle     | D   | 15 | 1           | 4          | 5          | 83       | 1         | 0         | 0   | 1          | 0        | 54          | 2    | .500 | 2   | 0-0     |
|    | X Hill, Stuart    | F   | 2  | 2           | 1          | 3          | 0        | 1         | 0         | 0   | 0          | 0        | 2           | 8    | .250 | 6   | 0-0     |
| 36 | Spack, Andrew     | D   | 3  | 2           | 0          | 2          | 0        | 0         | 0         | 0   | 0          | 0        | 22          | 4    | .500 | 4   | 26-54   |
| 00 | X Greer, Bill     | D   | 8  | 0           | 2          | 2          | 8        | 0         | 0         | 0   | 0          | 0        | 55          | 9    | .000 | 6   | 0-0     |
|    | X Cogan, Ronald   | F   | 3  | 1           | 0          | 1          | 4        | 0         | 0         | 0   | 0          | 0        | 2           | 9    | .111 | 4   | 0-0     |
| 11 | Thorpe, Regy      | D.  | 12 | 0           | 1          | 1          | 22       | 0         | 0         | 0   | 0          | 0        | 52          | 3    | .000 | 3   | 25-83   |
| 12 | Bonterre, Troy    | D   | 12 | 0           | 1          | 1          | 26       | 0         | 0         | 0   | 0          | 0        | 26          | 5    | .000 | 3   | 0-1     |
| 14 | MacLeod, Mat      | F   | 5  | 0           | 1          | 1          | 2        | 0         | 1         | 0   | 0          | 0        | 18          | 16   | .000 | 11  | 0-0     |
|    | X Collins, Derek  | G   | 3  | 0           | 1          | 1          | 0        | 0         | 0         | 0   | 0          | 0        | 0           | 0    | .000 | 0   | 0-0     |
|    | X Kelly, Anthony  | D   | 2  | 0           | 1          | 1          | 0        | 0         | 0         | 0   | 0          | 0        | 9           | 1    | .000 | 1   | 25-56   |
|    | X Lazore, Andrew  | F   | 1  | 0           | 1          | 1          | 0        | 0         | 0         | 0   | 0          | 0        | 0           | 0    | .000 | 0   | 0-0     |
| 42 | Cougevan, Pat     | D   | 6  | 0           | 0          | 0          | 0        | 0         | 0         | 0   | 0          | 0        | 10          | 1    | .000 | 0   | 0-0     |
| 13 | Vanevery, Ben     | G   | 3  | 0           | 0          | 0          | 0        | 0         | 0         | 0   | 0          | 0        | 0           | 0    | .000 | 0   | 0-0     |
| 10 | X Wetherup, Phil  | G   | 2  | 0           | 0          | 0          | 2        | 0         | 0         | 0   | 0          | 0        | 0           | 0    | .000 | 0   | 0-0     |
|    | X Saunders, Pat   | F   | 1  | 0           | 0          | 0          | 0        | 0         | 0         | 0   | 0          | 0        | 2           | 0    | .000 | 0   | 0-0     |
|    | X Boyle, Brock    | D   | 1  | 0           | 0          | 0          | 0        | 0         | 0         | 0   | 0          | 0        | 4           | 0    | .000 | 0   | 0-0     |
|    | X Elliott, Dan    | D   | 1  | 0           | 0          | 0          | 5        | 0         | 0         | 0   | 0          | 0        | 0           | 0    | .000 | 0   | 0-0     |
|    | X Hill, Chandon   | D   | 1  | 0           | 0          | 0          | 0        | 0         | 0         | 0   | 0          | 0        | 0           | 0    | .000 | 0   | 0-0     |
|    | X McCready, Joel  | T   | 1  | 0           | 0          | 0          | 0        | 0         | 0         | 0   | 0          | 0        | 0           | 4    | .000 | 4   | 0-0     |
|    | X Hanford, Jamie  | D   | 1  | 0           | 0          | 0          | 2        | 0         | 0         | 0   | 0          | 0        | 6           | 0    | .000 | 0   | 15-26   |
|    | TOTALS:           | -   | 16 | 1 <b>69</b> | <b>262</b> | <b>431</b> | 2<br>373 | <b>42</b> | <b>78</b> | 8   | 1 <b>4</b> | <b>7</b> | <b>1223</b> | 1117 | .151 |     | 198-431 |
|    | IUIALS.           | -   | 10 | 109         | 202        | 431        | 313      | 42        | 10        | 0   | 14         | ,        | 1223        | 1117 | .131 | 103 | 130-431 |

| #  | GOALIES          | GP | MIN    | W | L | GA  | GAA   | SV  | SV%  |
|----|------------------|----|--------|---|---|-----|-------|-----|------|
| 30 | Henhawk, Jake    | 1  | 0:00   | 0 | 0 | 0   | .00   | 0   | .000 |
| 13 | Vanevery, Ben    | 13 | 43:52  | 0 | 0 | 7   | 9.57  | 26  | .788 |
| 39 | O'Toole, Pat     | 13 | 776:46 | 7 | 6 | 139 | 10.74 | 475 | .774 |
|    | X Collins, Derek | 3  | 93:20  | 0 | 3 | 28  | 18.00 | 47  | .627 |
|    | X Wetherup, Phil | 2  | 49:48  | 0 | 0 | 21  | 25.30 | 25  | .543 |
|    | TOTALS:          | 16 | -      | 7 | 9 | 197 | 12.31 | 573 | .744 |

### **KNIGHTHAWKS 2009 PLAYOFF STATISTICS**

| #  | PLAYERS           | POS | GP | G  | Α  | PTS | PIM | PPG | PPA | SHG | SHA | GWG | LB | S  | SPCT  | SOG | F0   |
|----|-------------------|-----|----|----|----|-----|-----|-----|-----|-----|-----|-----|----|----|-------|-----|------|
| 51 | Williams, Shawn   | F   | 1  | 1  | 5  | 6   | 0   | 0   | 3   | 0   | 0   | 0   | 2  | 12 | .083  | 7   | 0-0  |
| 15 | Evans (sh), Shawn | F   | 1  | 3  | 2  | 5   | 0   | 1   | 2   | 0   | 0   | 0   | 8  | 14 | .214  | 12  | 0-0  |
| 9  | Point, Craig      | F   | 1  | 2  | 3  | 5   | 0   | 2   | 2   | 0   | 0   | 0   | 5  | 6  | .333  | 5   | 0-0  |
| 88 | Henhawk, Jason    | F   | 1  | 1  | 2  | 3   | 2   | 1   | 0   | 0   | 0   | 0   | 7  | 10 | .100  | 3   | 0-1  |
| 22 | Gait, Gary        | F   | 1  | 1  | 1  | 2   | 2   | 1   | 1   | 0   | 0   | 0   | 4  | 10 | .100  | 6   | 0-0  |
| 90 | Rooney, Jamie     | F   | 1  | 1  | 1  | 2   | 0   | 0   | 0   | 0   | 0   | 0   | 0  | 3  | .333  | 2   | 0-0  |
| 17 | Toll, Steve       | Τ   | 1  | 1  | 0  | 1   | 2   | 0   | 0   | 1   | 0   | 0   | 12 | 1  | 1.000 | 1   | 0-0  |
| 2  | Schiller, Chris   | Τ   | 1  | 0  | 1  | 1   | 2   | 0   | 1   | 0   | 0   | 0   | 7  | 2  | .000  | 1   | 0-0  |
| 25 | McBride, Bobby    | Τ   | 1  | 0  | 1  | 1   | 0   | 0   | 1   | 0   | 0   | 0   | 5  | 0  | .000  | 0   | 0-0  |
| 1  | Walters, Joe      | F   | 1  | 0  | 0  | 0   | 0   | 0   | 0   | 0   | 0   | 0   | 1  | 2  | .000  | 2   | 0-0  |
| 5  | Chapman, Sandy    | D   | 1  | 0  | 0  | 0   | 6   | 0   | 0   | 0   | 0   | 0   | 3  | 0  | .000  | 0   | 1-1  |
| 7  | Allen, Mac        | D   | 1  | 0  | 0  | 0   | 0   | 0   | 0   | 0   | 0   | 0   | 5  | 2  | .000  | 1   | 5-21 |
| 11 | Thorpe, Regy      | D   | 1  | 0  | 0  | 0   | 17  | 0   | 0   | 0   | 0   | 0   | 0  | 0  | .000  | 0   | 0-2  |
| 12 | Bonterre, Troy    | D   | 1  | 0  | 0  | 0   | 0   | 0   | 0   | 0   | 0   | 0   | 6  | 0  | .000  | 0   | 0-0  |
| 32 | Millin, Ken       | F   | 1  | 0  | 0  | 0   | 0   | 0   | 0   | 0   | 0   | 0   | 2  | 0  | .000  | 0   | 0-0  |
| 39 | O'Toole, Pat      | G   | 1  | 0  | 0  | 0   | 0   | 0   | 0   | 0   | 0   | 0   | 0  | 0  | .000  | 0   | 0-0  |
| 71 | Laverty, Kyle     | D   | 1  | 0  | 0  | 0   | 2   | 0   | 0   | 0   | 0   | 0   | 4  | 1  | .000  | 1   | 0-0  |
| 13 | Vanevery, Ben     | G   | 0  | 0  | 0  | 0   | 0   | 0   | 0   | 0   | 0   | 0   | 0  | 0  | .000  | 0   | 0-0  |
| 14 | MacLeod, Mat      | F   | 0  | 0  | 0  | 0   | 0   | 0   | 0   | 0   | 0   | 0   | 0  | 0  | .000  | 0   | 0-0  |
| 30 | Henhawk, Jake     | G   | 0  | 0  | 0  | 0   | 0   | 0   | 0   | 0   | 0   | 0   | 0  | 0  | .000  | 0   | 0-0  |
| 36 | Spack, Andrew     | D   | 0  | 0  | 0  | 0   | 0   | 0   | 0   | 0   | 0   | 0   | 0  | 0  | .000  | 0   | 0-0  |
| 42 | Cougevan, Pat     | D   | 0  | 0  | 0  | 0   | 0   | 0   | 0   | 0   | 0   | 0   | 0  | 0  | .000  | 0   | 0-0  |
| 73 | Hill, Dean        | F   | 0  | 0  | 0  | 0   | 0   | 0   | 0   | 0   | 0   | 0   | 0  | 0  | .000  | 0   | 0-0  |
|    | TOTALS:           | -   | 1  | 10 | 16 | 26  | 37  | 5   | 10  | 1   | 0   | 0   | 71 | 63 | .159  | 41  | 6-25 |

| #  | GOALIES       | GP | MIN   | W | L | GA | GAA   | SV | SV%  |
|----|---------------|----|-------|---|---|----|-------|----|------|
| 13 | Vanevery, Ben | 1  | 0:00  | 0 | 0 | 0  | .00   | 0  | .000 |
| 30 | Henhawk, Jake | 0  | 0:00  | 0 | 0 | 0  | .00   | 0  | .000 |
| 39 | O'Toole, Pat  | 1  | 62:16 | 0 | 1 | 11 | 10.60 | 43 | .796 |
|    | TOTALS:       | 1  | -     | 0 | 1 | 11 | 11.00 | 43 | .796 |

<sup>\*</sup> Indicates rookie season

#### **KNIGHTHAWKS 2010 REGULAR SEASON STATISTICS**

| No. | PLAYER          | POS | GP   | G   | Α   | PTS | PIM | LB    | FOA | FOW | F0%   | PP | SHG | GW | SOG | SH   | SH%   |
|-----|-----------------|-----|------|-----|-----|-----|-----|-------|-----|-----|-------|----|-----|----|-----|------|-------|
| 24  | John Grant      | F   | 15   | 39  | 44  | 83  | 17  | 85    | 0   | 0   | 0.000 | 11 | 2   | 0  | 197 | 263  | 0.148 |
| 51  | Shawn Williams  | F   | 16   | 23  | 46  | 69  | 4   | 76    | 0   | 0   | 0.000 | 6  | 2   | 0  | 92  | 124  | 0.185 |
| 9   | Craig Point     | F   | 16   | 31  | 15  | 46  | 38  | 95    | 241 | 107 | 0.444 | 4  | 0   | 1  | 112 | 158  | 0.196 |
| 15  | Shawn Evans     | F   | 15   | 11  | 34  | 45  | 59  | 100   | 0   | 0   | 0.000 | 3  | 0   | 1  | 79  | 121  | 0.091 |
| 22  | Gary Gait       | F   | 11   | 16  | 16  | 32  | 4   | 47    | 0   | 0   | 0.000 | 5  | 0   | 4  | 52  | 64   | 0.250 |
| 19  | Scott Evans     | F   | 10   | 7   | 13  | 20  | 74  | 43    | 1   | 0   | 0.000 | 3  | 0   | 0  | 67  | 86   | 0.081 |
| 72  | Cory Bomberry   | F   | 8    | 4   | 11  | 15  | 2   | 32    | 39  | 19  | 0.487 | 2  | 0   | 0  | 31  | 42   | 0.095 |
| 17  | Steve Toll      | D   | 16   | 5   | 8   | 13  | 10  | 153   | 0   | 0   | 0.000 | 0  | 2   | 0  | 18  | 25   | 0.200 |
| 93  | Chris Driscoll  | Τ   | 15   | 3   | 9   | 12  | 8   | 42    | 1   | 0   | 0.000 | 0  | 0   | 0  | 19  | 29   | 0.103 |
|     | BUF             | Τ   | 4    | 2   | 3   | 5   | 2   | 10    | 0   | 0   | 0.000 | 0  | 0   | 0  | 6   | 10   | 0.200 |
|     | ROC             | Τ   | 11   | 1   | 6   | 7   | 6   | 32    | 0   | 0   | 0.000 | 0  | 0   | 0  | 13  | 19   | 0.053 |
| 2   | Chris Schiller  | Τ   | 13   | 2   | 10  | 12  | 26  | 70    | 0   | 0   | 0.000 | 1  | 1   | 0  | 5   | 9    | 0.222 |
| 1   | Joe Walters     | Τ   | 14   | 1   | 10  | 11  | 4   | 39    | 0   | 0   | 0.000 | 0  | 0   | 0  | 25  | 34   | 0.029 |
| 67  | Bobby McBride   | Τ   | 9    | 4   | 5   | 9   | 2   | 80    | 0   | 0   | 0.000 | 0  | 1   | 1  | 17  | 20   | 0.200 |
| 21  | Kevin Fines     | D   | 13   | 6   | 2   | 8   | 16  | 59    | 55  | 16  | 0.291 | 0  | 0   | 0  | 20  | 25   | 0.240 |
| 18  | Peter Jacobs    | F   | 5    | 2   | 5   | 7   | 0   | 8     | 0   | 0   | 0.000 | 0  | 0   | 0  | 12  | 18   | 0.111 |
| 10  | Joel McCready   | Τ   | 10   | 2   | 2   | 4   | 11  | 33    | 0   | 0   | 0.000 | 0  | 0   | 0  | 9   | 9    | 0.222 |
| 77  | Aaron Bold      | G   | 8    | 0   | 3   | 3   | 0   | 5     | 0   | 0   | 0.000 | 0  | 0   | 0  | 0   | 0    | 0.000 |
| 39  | Pat O'Toole     | G   | 16   | 0   | 3   | 3   | 0   | 11    | 0   | 0   | 0.000 | 0  | 0   | 0  | 0   | 0    | 0.000 |
| 43  | Marshall Abrams | D   | 12   | 0   | 2   | 2   | 23  | 60    | 0   | 0   | 0.000 | 0  | 0   | 0  | 0   | 1    | 0.000 |
| 7   | Mac Allen       | D   | 14   | 1   | 0   | 1   | 38  | 56    | 16  | 10  | 0.625 | 0  | 0   | 0  | 2   | 3    | 0.333 |
| 36  | Jason Henhawk   | F   | 2    | 0   | 1   | 1   | 15  | 3     | 0   | 0   | 0.000 | 0  | 0   | 0  | 6   | 10   | 0.000 |
| 71  | Kyle Laverty    | D   | 12   | 0   | 1   | 1   | 43  | 38    | 0   | 0   | 0.000 | 0  | 0   | 0  | 2   | 3    | 0.000 |
| 79  | * Sid Smith     | D   | 16   | 0   | 1   | 1   | 15  | 62    | 52  | 10  | 0.192 | 0  | 0   | 0  | 1   | 1    | 0.000 |
| 40  | Matt Danowski   | F   | 1    | 0   | 0   | 0   | 0   | 4     | 0   | 0   | 0.000 | 0  | 0   | 0  | 4   | 4    | 0.000 |
| 12  | *Cody Johnson   | Τ   | 1    | 0   | 0   | 0   | 0   | 5     | 0   | 0   | 0.000 | 0  | 0   | 0  | 0   | 0    | 0.000 |
| 90  | Jamie Rooney    | F   | 1    | 0   | 0   | 0   | 0   | 2     | 0   | 0   | 0.000 | 0  | 0   | 0  | 4   | 4    | 0.000 |
| 26  | Andrew Potter   | F   | 2    | 0   | 0   | 0   | 0   | 7     | 0   | 0   | 0.000 | 0  | 0   | 0  | 3   | 6    | 0.000 |
| 25  | Scott Ditzell   | D   | 13   | 0   | 0   | 0   | 2   | 42    | 0   | 0   | 0.000 | 0  | 0   | 0  | 1   | 3    | 0.000 |
|     | BENCH           |     | 16   | 0   |     |     | 24  |       |     |     |       |    |     |    |     | 0    |       |
|     | TOTALS          |     | 16   | 155 | 238 | 393 | 422 | 1247  | 405 | 162 |       | 35 | 8   | 7  | 772 | 1052 | 0.147 |
| GOA | LTENDER         |     |      |     |     |     |     |       |     |     |       |    |     |    |     |      |       |
| No. | GOALIE          | GP  | MINS | W   | L   | EN  | GA  | GAA   | SA  | SVS | SV%   |    |     |    |     |      |       |
| 77  | Aaron Bold      | 16  | 310  | 2   | 4   | 0   | 58  | 11.23 | 257 | 199 | 0.774 | _  |     |    |     |      |       |
| 39  | Pat O'Toole     | 16  | 650  | 5   | 5   | 1   | 122 | 11.26 | 495 | 373 | 0.754 |    |     |    |     |      |       |
|     | TOTALS          | 16  | 960  | 7   | 9   | 1   | 180 | 11.25 | 752 | 572 | 0.761 |    |     |    |     |      |       |

<sup>\*</sup> Indicates rookie season

#### **KNIGHTHAWKS 2011 REGULAR SEASON STATISTICS**

| No. | PLAYER           | POS | GP     | G   | Α   | PTS | PIM | LB    | FOA | FOW | F0%   | PP | SHG | GW | EN | SOG | SH  | SH%   |
|-----|------------------|-----|--------|-----|-----|-----|-----|-------|-----|-----|-------|----|-----|----|----|-----|-----|-------|
| 51  | Shawn Williams   | F   | 16     | 23  | 54  | 77  | 2   | 64    | 0   | 0   | 0.000 | 2  | 1   | 0  | 0  | 106 | 137 | 16.8  |
| 15  | Shawn Evans      | F   | 16     | 24  | 49  | 73  | 18  | 96    | 0   | 0   | 0.000 | 9  | 4   | 2  | 0  | 112 | 150 | 16.0  |
| 88  | * Cody Jamieson  | F   | 16     | 28  | 25  | 53  | 30  | 45    | 0   | 0   | 0.000 | 8  | 0   | 0  | 0  | 125 | 154 | 18.2  |
| 9   | Craig Point      | F   | 15     | 20  | 27  | 47  | 0   | 67    | 101 | 49  | 0.485 | 2  | 0   | 2  | 0  | 89  | 137 | 14.6  |
| 44  | Mike Accursi     | F   | 16     | 21  | 24  | 45  | 4   | 43    | 1   | 0   | 0.000 | 2  | 1   | 3  | 0  | 88  | 114 | 18.4  |
| 20  | Jordan Hall      | Τ   | 12     | 18  | 22  | 40  | 2   | 58    | 6   | 4   | 0.667 | 4  | 0   | 2  | 0  | 51  | 70  | 25.7  |
| 42  | * Jarrett Davis  | F   | 14     | 12  | 12  | 24  | 11  | 39    | 0   | 0   | 0.000 | 0  | 0   | 1  | 0  | 44  | 52  | 23.1  |
| 10  | Pat McCready     | D   | 15     | 6   | 12  | 18  | 16  | 101   | 3   | 0   | 0.000 | 0  | 1   | 0  | 0  | 14  | 14  | 42.9  |
| 23  | * Cory Vitarelli | F   | 6      | 7   | 6   | 13  | 2   | 19    | 0   | 0   | 0.000 | 1  | 1   | 0  | 0  | 34  | 46  | 15.2  |
| 37  | Scott Campbell   | D   | 17     | 7   | 5   | 12  | 17  | 80    | 1   | 0   | 0.000 | 0  | 0   | 0  | 0  | 17  | 22  | 31.8  |
|     | BOS              | D   | 4      | 0   | 1   | 1   | 4   | 11    | 0   | 0   | 0.000 | 0  | 0   | 0  | 0  | 2   | 3   | 0.0   |
|     | ROC              | D   | 13     | 7   | 4   | 11  | 13  | 69    | 0   | 0   | 0.000 | 0  | 0   | 0  | 0  | 15  | 19  | 36.8  |
| 93  | Chris Driscoll   | Τ   | 16     | 4   | 7   | 11  | 6   | 44    | 2   | 0   | 0.000 | 0  | 2   | 0  | 2  | 10  | 11  | 36.4  |
| 1   | Joe Walters      | Τ   | 5      | 1   | 10  | 11  | 0   | 12    | 0   | 0   | 0.000 | 0  | 0   | 0  | 0  | 19  | 26  | 3.8   |
| 2   | Chris Schiller   | Τ   | 16     | 1   | 9   | 10  | 29  | 75    | 2   | 0   | 0.000 | 0  | 0   | 0  | 1  | 4   | 5   | 20.0  |
| 22  | Gary Gait        | F   | 2      | 1   | 4   | 5   | 0   | 6     | 0   | 0   | 0.000 | 0  | 0   | 0  | 0  | 2   | 3   | 33.3  |
| 7   | * Tyler Burton   | D   | 14     | 1   | 2   | 3   | 18  | 61    | 154 | 49  | 0.318 | 0  | 0   | 0  | 0  | 4   | 5   | 20.0  |
| 79  | Sid Smith        | D   | 11     | 0   | 3   | 3   | 17  | 39    | 74  | 29  | 0.392 | 0  | 0   | 0  | 0  | 1   | 2   | 0.0   |
| 4   | Joel McCready    | Τ   | 12     | 0   | 2   | 2   | 43  | 65    | 0   | 0   | 0.000 | 0  | 0   | 0  | 0  | 5   | 8   | 0.0   |
| 86  | Rory Glaves      | D   | 15     | 0   | 2   | 2   | 6   | 29    | 0   | 0   | 0.000 | 0  | 0   | 0  | 0  | 1   | 1   | 0.0   |
|     | EDM              | D   | 3      | 0   | 0   | 0   | 4   | 4     | 0   | 0   | 0.000 | 0  | 0   | 0  | 0  | 0   | 0   | 0.0   |
|     | ROC              | D   | 12     | 0   | 2   | 2   | 2   | 25    | 0   | 0   | 0.000 | 0  | 0   | 0  | 0  | 1   | 1   | 0.0   |
| 48  | Matt Vinc        | G   | 16     | 0   | 2   | 2   | 0   | 23    | 0   | 0   | 0.000 | 0  | 0   | 0  | 0  | 0   | 0   | 0.0   |
| 21  | Kevin Fines      | D   | 1      | 1   | 0   | 1   | 0   | 2     | 2   | 1   | 0.500 | 0  | 0   | 0  | 0  | 1   | 1   | 100.0 |
| 12  | Troy Bonterre    | D   | 11     | 1   | 0   | 1   | 29  | 22    | 0   | 0   | 0.000 | 0  | 0   | 0  | 0  | 1   | 1   | 100.0 |
| 16  | * Dylan Evans    | D   | 2      | 0   | 1   | 1   | 7   | 2     | 0   | 0   | 0.000 | 0  | 0   | 0  | 0  | 1   | 1   | 0.0   |
| 5   | Matt Zash        | D   | 4      | 0   | 1   | 1   | 2   | 18    | 56  | 21  | 0.375 | 0  | 0   | 0  | 0  | 0   | 0   | 0.0   |
| 40  | Ian Rubel        | D   | 14     | 0   | 1   | 1   | 12  | 12    | 0   | 0   | 0.000 | 0  | 0   | 0  | 0  | 0   | 0   | 0.0   |
| 83  | Chandon Hill     | D   | 1      | 0   | 0   | 0   | 5   | 0     | 0   | 0   | 0.000 | 0  | 0   | 0  | 0  | 0   | 0   | 0.0   |
| 28  | Cody Johnson     | Τ   | 1      | 0   | 0   | 0   | 2   | 2     | 0   | 0   | 0.000 | 0  | 0   | 0  | 0  | 0   | 0   | 0.0   |
| 41  | * Holdon Vyse    | D   | 1      | 0   | 0   | 0   | 0   | 1     | 0   | 0   | 0.000 | 0  | 0   | 0  | 0  | 2   | 3   | 0.0   |
| 3   | * Josh Ruys      | Τ   | 2      | 0   | 0   | 0   | 0   | 6     | 1   | 1   | 1.000 | 0  | 0   | 0  | 0  | 0   | 0   | 0.0   |
| 77  | Aaron Bold       | G   | 5      | 0   | 0   | 0   | 0   | 2     | 0   | 0   | 0.000 | 0  | 0   | 0  | 0  | 0   | 0   | 0.0   |
| 25  | Scott Ditzell    | D   | 9      | 0   | 0   | 0   | 4   | 18    | 0   | 0   | 0.000 | 0  | 0   | 0  | 0  | 0   | 0   | 0.0   |
| 17  | Kyle Laverty     | D   | 15     | 0   | 0   | 0   | 45  | 41    | 0   | 0   | 0.000 | 0  | 0   | 0  | 0  | 0   | 0   | 0.0   |
|     | BENCH            |     | 16     | 0   |     |     | 16  |       |     |     |       |    |     |    |    |     | 0   |       |
|     | TOTALS           |     | 16     | 176 | 279 | 455 | 335 | 1077  | 403 | 154 |       | 28 | 10  | 10 | 3  | 729 | 960 | 0.183 |
| GOA | LTENDER          |     |        |     |     |     |     |       |     |     |       |    |     |    |    |     |     |       |
| No. | GOALIE           | GP  | MINS   | W   | L   | EN  | GA  | GAA   | SA  | SVS | SV%   |    |     |    |    |     |     |       |
| 48  | Matt Vinc        | 16  | 933:16 | 10  | 6   | 1   | 152 | 9.77  | 737 | 585 | 0.794 |    |     |    |    |     |     |       |
| 77  | Aaron Bold       | 16  | 31:31  | 0   | 0   | 0   | 6   | 11.80 | 24  | 18  | 0.750 |    |     |    |    |     |     |       |

| No. | GOALIE     | GP | MINS   | W  | L | EN | GA  | GAA   | SA  | SVS | SV%   |  |
|-----|------------|----|--------|----|---|----|-----|-------|-----|-----|-------|--|
| 48  | Matt Vinc  | 16 | 933:16 | 10 | 6 | 1  | 152 | 9.77  | 737 | 585 | 0.794 |  |
| 77  | Aaron Bold | 16 | 31:31  | 0  | 0 | 0  | 6   | 11.80 | 24  | 18  | 0.750 |  |
|     | TOTALS     | 16 | 964:47 | 10 | 6 | 1  | 158 | 9.84  | 761 | 603 | 0.792 |  |

<sup>\*</sup> Indicates rookie season

### **KNIGHTHAWKS 2011 PLAYOFF STATISTICS**

| No. | PLAYER           | POS | GP    | G | Α  | PTS | PIM | LB    | FOA | FOW | F0%   | PP | SHG | GW | EN | SOG | SH | SH%   |
|-----|------------------|-----|-------|---|----|-----|-----|-------|-----|-----|-------|----|-----|----|----|-----|----|-------|
| 20  | Jordan Hall      | Τ   | 1     | 2 | 3  | 5   | 0   | 5     | 0   | 0   | 0.000 | 0  | 0   | 0  | 0  | 3   | 10 | 20.0  |
| 15  | Shawn Evans      | F   | 1     | 2 | 2  | 4   | 0   | 6     | 0   | 0   | 0.000 | 2  | 0   | 0  | 0  | 6   | 10 | 20.0  |
| 51  | Shawn Williams   | F   | 1     | 1 | 3  | 4   | 0   | 5     | 0   | 0   | 0.000 | 0  | 0   | 0  | 0  | 7   | 9  | 11.1  |
| 88  | * Cody Jamieson  | F   | 1     | 0 | 3  | 3   | 0   | 1     | 0   | 0   | 0.000 | 0  | 0   | 0  | 0  | 4   | 4  | 0.0   |
| 44  | Mike Accursi     | F   | 1     | 2 | 0  | 2   | 0   | 4     | 0   | 0   | 0.000 | 0  | 0   | 0  | 0  | 6   | 9  | 22.2  |
| 42  | * Jarrett Davis  | F   | 1     | 1 | 1  | 2   | 0   | 4     | 0   | 0   | 0.000 | 0  | 0   | 0  | 0  | 5   | 5  | 20.0  |
| 37  | Scott Campbell   | D   | 1     | 0 | 1  | 1   | 2   | 3     | 0   | 0   | 0.000 | 0  | 0   | 0  | 0  | 3   | 3  | 0.0   |
| 2   | Chris Schiller   | Τ   | 1     | 0 | 1  | 1   | 2   | 6     | 0   | 0   | 0.000 | 0  | 0   | 0  | 0  | 0   | 0  | 0.0   |
| 12  | Troy Bonterre    | D   | 1     | 0 | 0  | 0   | 0   | 2     | 0   | 0   | 0.000 | 0  | 0   | 0  | 0  | 0   | 0  | 0.0   |
| 7   | * Tyler Burton   | D   | 1     | 0 | 0  | 0   | 0   | 7     | 21  | 7   | 0.333 | 0  | 0   | 0  | 0  | 0   | 0  | 0.0   |
| 93  | Chris Driscoll   | Τ   | 1     | 0 | 0  | 0   | 2   | 3     | 0   | 0   | 0.000 | 0  | 0   | 0  | 0  | 0   | 0  | 0.0   |
| 86  | Rory Glaves      | D   | 1     | 0 | 0  | 0   | 0   | 1     | 0   | 0   | 0.000 | 0  | 0   | 0  | 0  | 0   | 0  | 0.0   |
| 17  | Kyle Laverty     | D   | 1     | 0 | 0  | 0   | 2   | 0     | 0   | 0   | 0.000 | 0  | 0   | 0  | 0  | 0   | 0  | 0.0   |
| 10  | Pat McCready     | D   | 1     | 0 | 0  | 0   | 0   | 9     | 0   | 0   | 0.000 | 0  | 0   | 0  | 0  | 0   | 0  | 0.0   |
| 9   | Craig Point      | F   | 1     | 0 | 0  | 0   | 0   | 0     | 1   | 0   | 0.000 | 0  | 0   | 0  | 0  | 3   | 4  | 0.0   |
| 40  | Ian Rubel        | D   | 1     | 0 | 0  | 0   | 0   | 1     | 0   | 0   | 0.000 | 0  | 0   | 0  | 0  | 0   | 0  | 0.0   |
| 79  | Sid Smith        | D   | 1     | 0 | 0  | 0   | 2   | 2     | 0   | 0   | 0.000 | 0  | 0   | 0  | 0  | 0   | 0  | 0.0   |
| 48  | Matt Vinc        | G   | 1     | 0 | 0  | 0   | 0   | 0     | 0   | 0   | 0.000 | 0  | 0   | 0  | 0  | 0   | 0  | 0.0   |
| 23  | * Cory Vitarelli | F   | 1     | 0 | 0  | 0   | 2   | 2     | 0   | 0   | 0.000 | 0  | 0   | 0  | 0  | 4   | 4  | 0.0   |
|     | BENCH            |     | 1     | 0 |    |     | 0   |       |     |     |       |    |     |    |    |     | 0  |       |
|     | TOTALS           |     | 1     | 8 | 14 | 22  | 12  | 61    | 22  | 7   |       | 2  | 0   | 0  | 0  | 41  | 58 | 0.138 |
| GOA | LTENDER          |     |       |   |    |     |     |       |     |     |       |    |     |    |    |     |    |       |
| No. | GOALIE           | GP  | MINS  | W | L  | EN  | GA  | GAA   | SA  | SVS | SV%   |    |     |    |    |     |    |       |
| 77  | Aaron Bold       | 1   | 0:00  | 0 | 0  | 0   | 0   | 0.00  | 0   | 0   | 0.000 | _  |     |    |    |     |    |       |
| 48  | Matt Vinc        | 1   | 60:00 | 0 | 0  | 0   | 10  | 10.00 | 54  | 44  | 0.815 |    |     |    |    |     |    |       |
|     |                  |     |       |   |    |     |     |       |     |     |       |    |     |    |    |     |    |       |

1 60:00 0 0 10 10.00 54 44 0.815

TOTALS

<sup>\*</sup> Indicates rookie season

#### **KNIGHTHAWKS 2012 REGULAR SEASON STATISTICS**

| #   | Name              | GP | G  | Α  | PTS | PIM | PPG | SHG | S   | SOG | SOFF | LB | TO | FT | F0  | FOW | FOL | F0%  |
|-----|-------------------|----|----|----|-----|-----|-----|-----|-----|-----|------|----|----|----|-----|-----|-----|------|
| 88  | Cody Jamieson     | 15 | 36 | 49 | 85  | 15  | 7   | 4   | 226 | 158 | 68   | 56 | 46 | 2  | 0   | 0   | 0   | 0.0  |
| 44  | Mike Accursi      | 16 | 22 | 44 | 66  | 4   | 3   | 1   | 134 | 104 | 30   | 66 | 34 | 0  | 0   | 0   | 0   | 0.0  |
| 28  | Stephen Keogh *   | 16 | 26 | 32 | 58  | 14  | 10  | 0   | 136 | 97  | 39   | 43 | 26 | 0  | 0   | 0   | 0   | 0.0  |
| 93  | Johnny Powless *  | 16 | 26 | 24 | 50  | 10  | 1   | 1   | 101 | 70  | 31   | 43 | 12 | 2  | 0   | 0   | 0   | 0.0  |
| 23  | Cory Vitarelli    | 16 | 29 | 17 | 46  | 10  | 7   | 2   | 122 | 92  | 30   | 64 | 18 | 4  | 0   | 0   | 0   | 0.0  |
| 20  | Jordan Hall       | 10 | 7  | 24 | 31  | 11  | 2   | 0   | 55  | 38  | 17   | 61 | 20 | 3  | 0   | 0   | 0   | 0.0  |
| 42  | Jarrett Davis     | 13 | 7  | 21 | 28  | 14  | 0   | 0   | 69  | 47  | 22   | 34 | 17 | 3  | 0   | 0   | 0   | 0.0  |
| 9   | Craig Point       | 7  | 10 | 14 | 24  | 2   | 2   | 0   | 49  | 30  | 19   | 22 | 14 | 1  | 49  | 16  | 33  | 32.7 |
| 25  | Brad Self         | 16 | 7  | 16 | 23  | 6   | 0   | 1   | 45  | 33  | 12   | 87 | 9  | 20 | 0   | 0   | 0   | 0.0  |
| 10  | Pat McCready      | 16 | 5  | 13 | 18  | 38  | 0   | 0   | 24  | 19  | 5    | 94 | 7  | 10 | 2   | 1   | 1   | 50.0 |
| 1   | Joe Walters       | 6  | 3  | 13 | 16  | 0   | 0   | 0   | 32  | 27  | 5    | 9  | 8  | 1  | 0   | 0   | 0   | 0.0  |
| 66  | Alex "Kedoh" Hill | 5  | 5  | 6  | 11  | 0   | 0   | 0   | 28  | 20  | 8    | 13 | 4  | 0  | 0   | 0   | 0   | 0.0  |
| 48  | Matt Vinc         | 16 | 0  | 8  | 8   | 4   | 0   | 0   | 2   | 0   | 2    | 15 | 8  | 0  | 0   | 0   | 0   | 0.0  |
| 47  | Travis Hill       | 9  | 4  | 3  | 7   | 29  | 0   | 1   | 14  | 10  | 4    | 25 | 5  | 3  | 94  | 31  | 63  | 33.0 |
| 37  | Scott Campbell    | 15 | 1  | 5  | 6   | 11  | 0   | 0   | 8   | 5   | 3    | 62 | 9  | 7  | 1   | 0   | 1   | 0.0  |
| 16  | Dylan Evans       | 13 | 1  | 4  | 5   | 4   | 0   | 0   | 8   | 6   | 2    | 61 | 7  | 1  | 101 | 31  | 70  | 30.7 |
| 11  | Joel White *      | 6  | 0  | 3  | 3   | 2   | 0   | 0   | 6   | 4   | 2    | 34 | 6  | 5  | 0   | 0   | 0   | 0.0  |
| 86  | Rory Glaves       | 15 | 0  | 3  | 3   | 9   | 0   | 0   | 0   | 0   | 0    | 24 | 4  | 4  | 0   | 0   | 0   | 0.0  |
| 26  | Mike Kirk         | 16 | 0  | 3  | 3   | 42  | 0   | 0   | 9   | 8   | 1    | 51 | 8  | 9  | 0   | 0   | 0   | 0.0  |
| 50  | Ryan Cousins      | 10 | 1  | 1  | 2   | 6   | 0   | 0   | 2   | 1   | 1    | 31 | 4  | 1  | 1   | 0   | 1   | 0.0  |
| 7   | Tyler Burton      | 14 | 1  | 1  | 2   | 21  | 0   | 0   | 5   | 5   | 0    | 68 | 6  | 9  | 190 | 89  | 101 | 46.8 |
| 2   | Chris Schiller    | 8  | 0  | 1  | 1   | 10  | 0   | 0   | 2   | 2   | 0    | 20 | 3  | 3  | 0   | 0   | 0   | 0.0  |
| 79  | Sid Smith         | 15 | 0  | 1  | 1   | 8   | 0   | 0   | 3   | 3   | 0    | 45 | 2  | 12 | 7   | 1   | 6   | 14.3 |
| 17  | Kyle Laverty      | 10 | 0  | 1  | 1   | 46  | 0   | 0   | 0   | 0   | 0    | 17 | 4  | 1  | 0   | 0   | 0   | 0.0  |
| 4   | Jamie Batson *    | 1  | 0  | 0  | 0   | 0   | 0   | 0   | 0   | 0   | 0    | 1  | 0  | 0  | 8   | 1   | 7   | 12.5 |
| 33  | Jake Henhawk      | 3  | 0  | 0  | 0   | 27  | 0   | 0   | 0   | 0   | 0    | 0  | 0  | 0  | 0   | 0   | 0   | 0.0  |
| 77  | Tim O'Brien       | 2  | 0  | 0  | 0   | 4   | 0   | 0   | 0   | 0   | 0    | 0  | 0  | 0  | 0   | 0   | 0   | 0.0  |
| 6   | Joe Smith         | 2  | 0  | 0  | 0   | 2   | 0   | 0   | 1   | 1   | 0    | 4  | 1  | 1  | 2   | 1   | 1   | 50.0 |
| GOA | LTENDER           |    |    |    |     |     |     |     |     |     |      |    |    |    |     |     |     |      |

| #  | Name         | GP | MIN    | W | L | SOG | GA  | GAA   | SV  | SV%  |  |
|----|--------------|----|--------|---|---|-----|-----|-------|-----|------|--|
| 33 | Jake Henhawk | 16 | 21:28  | 0 | 0 | 18  | 4   | 11.18 | 14  | .778 |  |
| 10 | Matt Vino    | 16 | 038.30 | 7 | Ω | 77/ | 101 | 12 21 | 583 | 753  |  |

<sup>\*</sup> Indicates rookie season

#### **KNIGHTHAWKS 2012 PLAYOFF STATISTICS**

| #   | Name             | GP | G     | Α   | PTS | PIM | PPG | SHG | S  | SOG | SOFF | LB | TO | FT | F0 | FOW | FOL | F0%  |
|-----|------------------|----|-------|-----|-----|-----|-----|-----|----|-----|------|----|----|----|----|-----|-----|------|
| 88  | Cody Jamieson    | 3  | 8     | 9   | 17  | 0   | 0   | 0   | 29 | 25  | 4    | 7  | 6  | 0  | 0  | 0   | 0   | 0.0  |
| 1   | Joe Walters      | 3  | 4     | 9   | 13  | 0   | 0   | 0   | 20 | 11  | 9    | 3  | 3  | 0  | 0  | 0   | 0   | 0.0  |
| 93  | Johnny Powless * | 3  | 5     | 6   | 11  | 0   | 0   | 0   | 19 | 14  | 5    | 4  | 4  | 0  | 0  | 0   | 0   | 0.0  |
| 9   | Craig Point      | 3  | 4     | 6   | 10  | 0   | 0   | 0   | 16 | 13  | 3    | 7  | 5  | 1  | 20 | 6   | 14  | 30.0 |
| 42  | Jarrett Davis    | 3  | 1     | 9   | 10  | 0   | 0   | 0   | 12 | 5   | 7    | 4  | 3  | 1  | 0  | 0   | 0   | 0.0  |
| 44  | Mike Accursi     | 3  | 5     | 4   | 9   | 0   | 1   | 0   | 22 | 18  | 4    | 8  | 2  | 0  | 0  | 0   | 0   | 0.0  |
| 28  | Stephen Keogh *  | 3  | 4     | 4   | 8   | 0   | 0   | 0   | 25 | 16  | 9    | 11 | 8  | 3  | 0  | 0   | 0   | 0.0  |
| 23  | Cory Vitarelli   | 3  | 4     | 3   | 7   | 2   | 2   | 0   | 14 | 8   | 6    | 12 | 3  | 1  | 0  | 0   | 0   | 0.0  |
| 26  | Mike Kirk        | 3  | 1     | 2   | 3   | 2   | 0   | 0   | 2  | 1   | 1    | 16 | 0  | 0  | 0  | 0   | 0   | 0.0  |
| 16  | Dylan Evans      | 3  | 1     | 1   | 2   | 0   | 0   | 0   | 1  | 1   | 0    | 11 | 2  | 1  | 26 | 6   | 20  | 23.1 |
| 10  | Pat McCready     | 3  | 1     | 1   | 2   | 7   | 0   | 0   | 2  | 2   | 0    | 20 | 0  | 4  | 0  | 0   | 0   | 0.0  |
| 17  | Kyle Laverty     | 3  | 0     | 1   | 1   | 4   | 0   | 0   | 1  | 1   | 0    | 6  | 0  | 0  | 0  | 0   | 0   | 0.0  |
| 50  | Ryan Cousins     | 3  | 1     | 0   | 1   | 0   | 0   | 0   | 1  | 1   | 0    | 8  | 0  | 0  | 0  | 0   | 0   | 0.0  |
| 7   | Tyler Burton     | 3  | 1     | 0   | 1   | 0   | 0   | 0   | 1  | 1   | 0    | 8  | 0  | 0  | 37 | 6   | 31  | 16.2 |
| 25  | Brad Self        | 3  | 0     | 1   | 1   | 2   | 0   | 0   | 5  | 4   | 1    | 12 | 1  | 0  | 0  | 0   | 0   | 0.0  |
| 37  | Scott Campbell   | 3  | 0     | 1   | 1   | 0   | 0   | 0   | 1  | 1   | 0    | 12 | 3  | 0  | 0  | 0   | 0   | 0.0  |
| 48  | Matt Vinc        | 3  | 0     | 0   | 0   | 0   | 0   | 0   | 0  | 0   | 0    | 1  | 3  | 0  | 0  | 0   | 0   | 0.0  |
| 79  | Sid Smith        | 3  | 0     | 0   | 0   | 4   | 0   | 0   | 0  | 0   | 0    | 9  | 0  | 0  | 0  | 0   | 0   | 0.0  |
| 86  | Rory Glaves      | 3  | 0     | 0   | 0   | 0   | 0   | 0   | 0  | 0   | 0    | 9  | 1  | 1  | 0  | 0   | 0   | 0.0  |
| GOA | LTENDER          |    |       |     |     |     |     |     |    |     |      |    |    |    |    |     |     |      |
| ш   | Mama             | CD | RAINI | 14/ |     | 000 | C A | CAA | CV | CMO |      |    |    |    |    |     |     |      |

| #  | Name         | GP | MIN    | W | L | SOG | GA | GAA   | SV  | SV%  |  |
|----|--------------|----|--------|---|---|-----|----|-------|-----|------|--|
| 33 | Jake Henhawk | 3  | 0:00   | 0 | 0 | 0   | 0  | 0.00  | 0   | .000 |  |
| 48 | Matt Vinc    | 3  | 180.00 | 3 | 0 | 166 | 32 | 10.67 | 134 | 807  |  |

<sup>\*</sup> Indicates rookie season

#### **KNIGHTHAWKS 2013 REGULAR SEASON STATISTICS**

| #  | Name           | GP | G  | Α  | PTS | PIM | PPG | SHG | S   | SOG | SOFF | LB | TO | FT | F0  | FOW | FOL | F0%   |
|----|----------------|----|----|----|-----|-----|-----|-----|-----|-----|------|----|----|----|-----|-----|-----|-------|
| 88 | Cody Jamieson  | 16 | 28 | 61 | 89  | 25  | 13  | 1   | 187 | 137 | 50   | 56 | 35 | 2  | 0   | 0   | 0   | 0.0   |
| 6  | Dan Dawson     | 16 | 23 | 52 | 75  | 4   | 0   | 1   | 133 | 108 | 25   | 67 | 28 | 1  | 1   | 1   | 0   | 100.0 |
| 23 | Cory Vitarelli | 15 | 25 | 19 | 44  | 17  | 3   | 2   | 103 | 78  | 25   | 75 | 18 | 4  | 0   | 0   | 0   | 0.0   |
| 93 | Johnny Powless | 16 | 22 | 19 | 41  | 5   | 4   | 0   | 114 | 76  | 38   | 37 | 10 | 2  | 0   | 0   | 0   | 0.0   |
| 44 | Mike Accursi   | 13 | 18 | 18 | 36  | 4   | 2   | 1   | 83  | 63  | 20   | 37 | 26 | 1  | 0   | 0   | 0   | 0.0   |
| 1  | Joe Walters    | 15 | 9  | 25 | 34  | 7   | 0   | 0   | 57  | 43  | 14   | 22 | 15 | 0  | 0   | 0   | 0   | 0.0   |
| 28 | Stephen Keogh  | 12 | 13 | 11 | 24  | 14  | 2   | 1   | 81  | 63  | 18   | 25 | 14 | 1  | 0   | 0   | 0   | 0.0   |
| 22 | Casey Powell   | 7  | 8  | 14 | 22  | 6   | 1   | 0   | 65  | 43  | 22   | 27 | 11 | 1  | 0   | 0   | 0   | 0.0   |
| 25 | Brad Self      | 16 | 9  | 13 | 22  | 8   | 0   | 3   | 32  | 23  | 9    | 96 | 12 | 13 | 0   | 0   | 0   | 0.0   |
| 9  | Craig Point    | 10 | 9  | 11 | 20  | 7   | 4   | 0   | 65  | 45  | 20   | 18 | 11 | 1  | 51  | 23  | 28  | 45.1  |
| 10 | Joel McCready  | 15 | 7  | 8  | 15  | 19  | 0   | 0   | 37  | 32  | 5    | 46 | 6  | 5  | 1   | 1   | 0   | 100.0 |
| 48 | Matt Vinc      | 13 | 0  | 6  | 6   | 0   | 0   | 0   | 1   | 0   | 1    | 14 | 6  | 1  | 0   | 0   | 0   | 0.0   |
| 26 | Mike Kirk      | 15 | 0  | 6  | 6   | 12  | 0   | 0   | 6   | 2   | 4    | 72 | 8  | 4  | 0   | 0   | 0   | 0.0   |
| 37 | Scott Campbell | 16 | 3  | 1  | 4   | 12  | 0   | 1   | 11  | 8   | 3    | 62 | 9  | 6  | 0   | 0   | 0   | 0.0   |
| 29 | Ian Llord      | 14 | 1  | 2  | 3   | 34  | 0   | 0   | 1   | 1   | 0    | 42 | 4  | 8  | 0   | 0   | 0   | 0.0   |
| 16 | Dylan Evans    | 16 | 0  | 3  | 3   | 23  | 0   | 0   | 5   | 2   | 3    | 50 | 8  | 5  | 222 | 81  | 141 | 36.5  |
| 79 | Sid Smith      | 16 | 0  | 3  | 3   | 14  | 0   | 0   | 0   | 0   | 0    | 68 | 6  | 16 | 8   | 0   | 8   | 0.0   |
| 7  | Tyler Burton   | 12 | 2  | 0  | 2   | 14  | 0   | 0   | 3   | 3   | 0    | 28 | 2  | 8  | 99  | 31  | 68  | 31.3  |
| 2  | Paul Dawson    | 16 | 1  | 0  | 1   | 34  | 0   | 0   | 10  | 5   | 5    | 38 | 6  | 5  | 0   | 0   | 0   | 0.0   |
| 98 | Jimmy Purves   | 5  | 1  | 0  | 1   | 4   | 0   | 0   | 4   | 4   | 0    | 15 | 0  | 1  | 0   | 0   | 0   | 0.0   |
| 5  | Scott Self     | 7  | 0  | 1  | 1   | 2   | 0   | 0   | 1   | 1   | 0    | 22 | 6  | 4  | 20  | 6   | 14  | 30.0  |
| 14 | Matt Hummel    | 1  | 0  | 0  | 0   | 0   | 0   | 0   | 0   | 0   | 0    | 3  | 1  | 0  | 0   | 0   | 0   | 0.0   |
| 4  | Jamie Batson   | 5  | 0  | 0  | 0   | 12  | 0   | 0   | 2   | 2   | 0    | 18 | 1  | 4  | 3   | 1   | 2   | 33.3  |
| 55 | Angus Goodleaf | 3  | 0  | 0  | 0   | 0   | 0   | 0   | 0   | 0   | 0    | 0  | 0  | 0  | 0   | 0   | 0   | 0.0   |
| 57 | Jon Sullivan   | 1  | 0  | 0  | 0   | 0   | 0   | 0   | 0   | 0   | 0    | 1  | 0  | 0  | 0   | 0   | 0   | 0.0   |
| 86 | Rory Glaves    | 13 | 0  | 0  | 0   | 6   | 0   | 0   | 0   | 0   | 0    | 18 | 5  | 1  | 0   | 0   | 0   | 0.0   |

| #  | Name           | GP | MIN    | W | L | SOG | GA  | GAA   | SV  | SV%   |  |
|----|----------------|----|--------|---|---|-----|-----|-------|-----|-------|--|
| 48 | Matt Vinc      | 16 | 955:29 | 8 | 8 | 824 | 162 | 10.17 | 662 | .803  |  |
| 33 | Jake Henhawk   | 1  | 0:00   | 0 | 0 | 0   | 0   | 0.00  | 0   | .000  |  |
| 55 | Angus Goodleaf | 15 | 4.28   | 0 | 0 | 7   | 0   | 0.00  | 7   | 1 000 |  |

<sup>\*</sup> Indicates rookie season

#### **KNIGHTHAWKS 2013 PLAYOFF STATISTICS**

| #   | Name           | GP | G     | Α   | PTS | PIM | PPG | SHG | S   | SOG  | SOFF | LB | TO | FT | F0 | FOW | FOL | F0%  |
|-----|----------------|----|-------|-----|-----|-----|-----|-----|-----|------|------|----|----|----|----|-----|-----|------|
| 6   | Dan Dawson     | 3  | 6     | 8   | 14  | 0   | 1   | 0   | 27  | 22   | 5    | 7  | 2  | 0  | 0  | 0   | 0   | 0.0  |
| 88  | Cody Jamieson  | 3  | 5     | 9   | 14  | 0   | 0   | 1   | 27  | 20   | 7    | 13 | 6  | 0  | 0  | 0   | 0   | 0.0  |
| 1   | Joe Walters    | 3  | 3     | 9   | 12  | 2   | 0   | 0   | 17  | 14   | 3    | 6  | 5  | 0  | 0  | 0   | 0   | 0.0  |
| 93  | Johnny Powless | 3  | 4     | 6   | 10  | 0   | 0   | 0   | 24  | 18   | 6    | 10 | 2  | 0  | 0  | 0   | 0   | 0.0  |
| 9   | Craig Point    | 3  | 6     | 2   | 8   | 0   | 1   | 0   | 27  | 16   | 11   | 5  | 2  | 0  | 0  | 0   | 0   | 0.0  |
| 44  | Mike Accursi   | 3  | 3     | 3   | 6   | 0   | 0   | 0   | 11  | 8    | 3    | 2  | 5  | 0  | 0  | 0   | 0   | 0.0  |
| 28  | Stephen Keogh  | 2  | 1     | 4   | 5   | 0   | 0   | 0   | 8   | 5    | 3    | 5  | 0  | 0  | 0  | 0   | 0   | 0.0  |
| 23  | Cory Vitarelli | 2  | 2     | 2   | 4   | 6   | 0   | 0   | 17  | 12   | 5    | 5  | 4  | 0  | 0  | 0   | 0   | 0.0  |
| 79  | Sid Smith      | 3  | 0     | 3   | 3   | 0   | 0   | 0   | 0   | 0    | 0    | 15 | 2  | 3  | 0  | 0   | 0   | 0.0  |
| 25  | Brad Self      | 3  | 1     | 2   | 3   | 2   | 0   | 0   | 4   | 2    | 2    | 25 | 0  | 2  | 0  | 0   | 0   | 0.0  |
| 7   | Tyler Burton   | 3  | 0     | 2   | 2   | 4   | 0   | 0   | 0   | 0    | 0    | 7  | 0  | 1  | 20 | 5   | 15  | 25.0 |
| 2   | Paul Dawson    | 3  | 1     | 0   | 1   | 2   | 0   | 0   | 2   | 1    | 1    | 9  | 0  | 0  | 0  | 0   | 0   | 0.0  |
| 37  | Scott Campbell | 3  | 0     | 1   | 1   | 0   | 0   | 0   | 2   | 1    | 1    | 9  | 2  | 0  | 0  | 0   | 0   | 0.0  |
| 98  | Jimmy Purves   | 3  | 1     | 0   | 1   | 0   | 0   | 0   | 5   | 5    | 0    | 9  | 1  | 1  | 0  | 0   | 0   | 0.0  |
| 48  | Matt Vinc      | 3  | 0     | 0   | 0   | 0   | 0   | 0   | 0   | 0    | 0    | 4  | 0  | 0  | 0  | 0   | 0   | 0.0  |
| 29  | Ian Llord      | 3  | 0     | 0   | 0   | 0   | 0   | 0   | 0   | 0    | 0    | 4  | 1  | 1  | 0  | 0   | 0   | 0.0  |
| 10  | Joel McCready  | 2  | 0     | 0   | 0   | 0   | 0   | 0   | 7   | 3    | 4    | 4  | 1  | 1  | 0  | 0   | 0   | 0.0  |
| 26  | Mike Kirk      | 3  | 0     | 0   | 0   | 2   | 0   | 0   | 1   | 1    | 0    | 15 | 1  | 0  | 0  | 0   | 0   | 0.0  |
| 16  | Dylan Evans    | 3  | 0     | 0   | 0   | 5   | 0   | 0   | 1   | 0    | 1    | 10 | 0  | 1  | 44 | 13  | 31  | 29.5 |
| 5   | Scott Self     | 3  | 0     | 0   | 0   | 4   | 0   | 0   | 2   | 1    | 1    | 12 | 2  | 1  | 8  | 1   | 7   | 12.5 |
| GOA | LTENDER        |    |       |     |     |     |     |     |     |      |      |    |    |    |    |     |     |      |
| ш.  | Nome.          | CD | BAINI | 14/ |     | coc | C.A | 044 | 01/ | 01/0 |      |    |    |    |    |     |     |      |

| ш | Mana |  |
|---|------|--|

| #  | Name           | GP | MIN    | W | L | SOG | GA | GAA  | SV | SV%  |  |
|----|----------------|----|--------|---|---|-----|----|------|----|------|--|
| 48 | Matt Vinc      | 3  | 180:00 | 3 | 0 | 121 | 28 | 9.33 | 93 | .769 |  |
| 55 | Angus Goodleaf | 3  | 0.00   | 0 | 0 | 0   | 0  | 0.00 | 0  | 000  |  |

<sup>\*</sup> Indicates rookie season

#### **KNIGHTHAWKS 2014 REGULAR SEASON STATISTICS**

| #  | Name           | GP | G  | Α  | PTS | PIM | PPG | SHG | S   | SOG | SOFF | LB  | TO | FT | F0  | FOW | FOL | F0%  |
|----|----------------|----|----|----|-----|-----|-----|-----|-----|-----|------|-----|----|----|-----|-----|-----|------|
| 88 | Cody Jamieson  | 18 | 36 | 72 | 108 | 26  | 8   | 1   | 200 | 140 | 60   | 70  | 58 | 3  | 0   | 0   | 0   | 0.0  |
| 6  | Dan Dawson     | 18 | 19 | 72 | 91  | 8   | 2   | 3   | 146 | 117 | 29   | 60  | 40 | 1  | 0   | 0   | 0   | 0.0  |
| 28 | Stephen Keogh  | 16 | 33 | 38 | 71  | 28  | 5   | 0   | 156 | 109 | 47   | 63  | 21 | 6  | 0   | 0   | 0   | 0.0  |
| 93 | Johnny Powless | 18 | 30 | 23 | 53  | 17  | 4   | 1   | 143 | 100 | 43   | 50  | 16 | 4  | 0   | 0   | 0   | 0.0  |
| 1  | Joe Walters    | 16 | 15 | 26 | 41  | 15  | 0   | 2   | 108 | 80  | 28   | 29  | 19 | 1  | 0   | 0   | 0   | 0.0  |
| 23 | Cory Vitarelli | 14 | 23 | 17 | 40  | 10  | 5   | 0   | 107 | 78  | 29   | 68  | 25 | 3  | 0   | 0   | 0   | 0.0  |
| 9  | Craig Point    | 7  | 18 | 13 | 31  | 19  | 2   | 0   | 74  | 53  | 21   | 18  | 18 | 0  | 1   | 0   | 1   | 0.0  |
| 10 | Joel McCready  | 10 | 14 | 15 | 29  | 35  | 0   | 0   | 58  | 46  | 12   | 36  | 13 | 0  | 0   | 0   | 0   | 0.0  |
| 25 | Brad Self      | 18 | 7  | 18 | 25  | 4   | 0   | 0   | 31  | 21  | 10   | 131 | 15 | 18 | 0   | 0   | 0   | 0.0  |
| 16 | Dylan Evans    | 18 | 0  | 9  | 9   | 10  | 0   | 0   | 16  | 7   | 9    | 129 | 30 | 12 | 417 | 205 | 212 | 49.2 |
| 5  | Scott Self     | 18 | 1  | 8  | 9   | 13  | 0   | 0   | 4   | 4   | 0    | 106 | 7  | 21 | 11  | 2   | 9   | 18.2 |
| 37 | Scott Campbell | 17 | 2  | 5  | 7   | 8   | 0   | 0   | 17  | 12  | 5    | 54  | 10 | 24 | 0   | 0   | 0   | 0.0  |
| 26 | Mike Kirk      | 18 | 2  | 4  | 6   | 18  | 0   | 1   | 3   | 2   | 1    | 75  | 5  | 10 | 0   | 0   | 0   | 0.0  |
| 44 | Mike Accursi   | 4  | 5  | 1  | 6   | 0   | 0   | 0   | 25  | 19  | 6    | 11  | 11 | 0  | 0   | 0   | 0   | 0.0  |
| 2  | Paul Dawson    | 18 | 2  | 3  | 5   | 29  | 0   | 0   | 7   | 5   | 2    | 61  | 13 | 16 | 0   | 0   | 0   | 0.0  |
| 79 | Sid Smith      | 17 | 1  | 3  | 4   | 10  | 0   | 0   | 1   | 1   | 0    | 87  | 8  | 14 | 0   | 0   | 0   | 0.0  |
| 75 | Mac Allen      | 13 | 1  | 2  | 3   | 39  | 0   | 0   | 5   | 4   | 1    | 28  | 2  | 10 | 17  | 6   | 11  | 35.3 |
| 32 | Jon Sullivan   | 12 | 0  | 2  | 2   | 16  | 0   | 0   | 1   | 1   | 0    | 34  | 4  | 13 | 0   | 0   | 0   | 0.0  |
| 20 | Derek Hopcroft | 1  | 1  | 1  | 2   | 2   | 0   | 0   | 7   | 5   | 2    | 1   | 1  | 0  | 0   | 0   | 0   | 0.0  |
| 29 | Ian Llord      | 16 | 0  | 1  | 1   | 19  | 0   | 0   | 3   | 2   | 1    | 33  | 4  | 13 | 0   | 0   | 0   | 0.0  |
| 55 | Angus Goodleaf | 4  | 0  | 1  | 1   | 0   | 0   | 0   | 0   | 0   | 0    | 2   | 0  | 1  | 0   | 0   | 0   | 0.0  |
| 48 | Matt Vinc      | 12 | 0  | 1  | 1   | 0   | 0   | 0   | 0   | 0   | 0    | 14  | 5  | 0  | 0   | 0   | 0   | 0.0  |
| 7  | Tyler Burton   | 1  | 0  | 0  | 0   | 0   | 0   | 0   | 0   | 0   | 0    | 5   | 0  | 2  | 0   | 0   | 0   | 0.0  |

| #  | Name           | GP | MIN    | W  | L | SOG | GA  | GAA  | SV  | SV%  |  |
|----|----------------|----|--------|----|---|-----|-----|------|-----|------|--|
| 48 | Matt Vinc      | 18 | 947:44 | 12 | 3 | 746 | 151 | 9.56 | 595 | .798 |  |
| 55 | Angus Goodleaf | 16 | 135:30 | 2  | 1 | 100 | 16  | 7.08 | 84  | .840 |  |
| 66 | Mike Thompson  | 2  | 0:00   | 0  | 0 | 0   | 0   | 0.00 | 0   | .000 |  |

<sup>\*</sup> Indicates rookie season

261:56

0:00

2

0

182

0

# **KNIGHTHAWKS 2014 PLAYOFF STATISTICS**

| #   | Name           | GP | G   | Α  | PTS | PIM | PPG | SHG | S  | SOG | SOFF | LB | TO | FT | F0  | FOW | FOL | F0%  |
|-----|----------------|----|-----|----|-----|-----|-----|-----|----|-----|------|----|----|----|-----|-----|-----|------|
| 88  | Cody Jamieson  | 6  | 9   | 13 | 22  | 4   | 2   | 0   | 63 | 40  | 23   | 13 | 16 | 2  | 0   | 0   | 0   | 0.0  |
| 1   | Joe Walters    | 6  | 4   | 14 | 18  | 0   | 0   | 0   | 29 | 21  | 8    | 8  | 3  | 0  | 0   | 0   | 0   | 0.0  |
| 6   | Dan Dawson     | 5  | 7   | 8  | 15  | 0   | 1   | 0   | 18 | 16  | 2    | 2  | 1  | 0  | 0   | 0   | 0   | 0.0  |
| 28  | Stephen Keogh  | 6  | 6   | 4  | 10  | 5   | 1   | 0   | 40 | 29  | 11   | 17 | 4  | 1  | 0   | 0   | 0   | 0.0  |
| 23  | Cory Vitarelli | 6  | 7   | 3  | 10  | 6   | 1   | 0   | 34 | 24  | 10   | 18 | 1  | 0  | 0   | 0   | 0   | 0.0  |
| 9   | Craig Point    | 4  | 5   | 4  | 9   | 0   | 1   | 0   | 37 | 23  | 14   | 6  | 0  | 0  | 1   | 0   | 1   | 0.0  |
| 10  | Joel McCready  | 3  | 3   | 6  | 9   | 0   | 0   | 0   | 8  | 6   | 2    | 0  | 2  | 0  | 0   | 0   | 0   | 0.0  |
| 93  | Johnny Powless | 6  | 4   | 4  | 8   | 0   | 2   | 0   | 28 | 21  | 7    | 6  | 3  | 0  | 0   | 0   | 0   | 0.0  |
| 25  | Brad Self      | 6  | 0   | 4  | 4   | 0   | 0   | 0   | 8  | 5   | 3    | 21 | 2  | 5  | 0   | 0   | 0   | 0.0  |
| 37  | Scott Campbell | 6  | 1   | 3  | 4   | 4   | 0   | 0   | 3  | 2   | 1    | 17 | 5  | 4  | 0   | 0   | 0   | 0.0  |
| 32  | Jon Sullivan   | 6  | 1   | 2  | 3   | 0   | 0   | 0   | 2  | 2   | 0    | 16 | 0  | 1  | 0   | 0   | 0   | 0.0  |
| 5   | Scott Self     | 6  | 1   | 1  | 2   | 2   | 0   | 1   | 3  | 2   | 1    | 21 | 5  | 6  | 6   | 4   | 2   | 66.7 |
| 29  | Ian Llord      | 6  | 0   | 2  | 2   | 4   | 0   | 0   | 0  | 0   | 0    | 7  | 1  | 3  | 0   | 0   | 0   | 0.0  |
| 2   | Paul Dawson    | 6  | 1   | 1  | 2   | 8   | 0   | 0   | 2  | 2   | 0    | 14 | 2  | 3  | 0   | 0   | 0   | 0.0  |
| 16  | Dylan Evans    | 6  | 0   | 1  | 1   | 2   | 0   | 0   | 3  | 1   | 2    | 29 | 7  | 3  | 103 | 53  | 50  | 51.5 |
| 48  | Matt Vinc      | 4  | 0   | 1  | 1   | 2   | 0   | 0   | 0  | 0   | 0    | 7  | 0  | 0  | 0   | 0   | 0   | 0.0  |
| 79  | Sid Smith      | 6  | 0   | 0  | 0   | 4   | 0   | 0   | 4  | 2   | 2    | 20 | 2  | 1  | 0   | 0   | 0   | 0.0  |
| 26  | Mike Kirk      | 6  | 0   | 0  | 0   | 2   | 0   | 0   | 0  | 0   | 0    | 16 | 0  | 1  | 0   | 0   | 0   | 0.0  |
| GOA | LTENDER        |    |     |    |     |     |     |     |    |     |      |    |    |    |     |     |     |      |
| #   | Name           | GP | MIN | W  | L   | SOG | GA  | GAA | SV | SV% |      |    |    |    |     |     |     |      |

9.85

0.00

139

0

.764

.000

\* Indicates rookie season

Angus Goodleaf

Matt Vinc

# **KNIGHTHAWKS 2015 REGULAR SEASON STATISTICS**

| #   | PLAYER          | POS | GP | G   | Α   | PTS | PIM | PPG | PPA | SHG | SHA | GWG | LB   | TO  | FT  | S    | SPCT | SOG | F0      |
|-----|-----------------|-----|----|-----|-----|-----|-----|-----|-----|-----|-----|-----|------|-----|-----|------|------|-----|---------|
| 88  | Jamieson, Cody  | F   | 18 | 36  | 56  | 92  | 40  | 11  | 11  | 0   | 3   | 4   | 67   | 49  | 7   | 218  | .165 | 149 | 0-0     |
| 6   | Dawson, Dan     | F   | 18 | 23  | 62  | 85  | 19  | 5   | 19  | 0   | 2   | 1   | 59   | 46  | 1   | 142  | .162 | 104 | 0-0     |
| 44  | Hall, Jordan    | Τ   | 18 | 25  | 39  | 64  | 2   | 5   | 12  | 1   | 1   | 1   | 72   | 47  | 10  | 129  | .194 | 80  | 0-0     |
| 1   | Walters, Joe    | F   | 17 | 20  | 33  | 53  | 4   | 0   | 0   | 1   | 0   | 3   | 35   | 25  | 2   | 139  | .144 | 98  | 0-0     |
| 15  | Resetarits, Joe | F   | 7  | 13  | 14  | 27  | 0   | 1   | 1   | 1   | 0   | 0   | 21   | 12  | 1   | 63   | .206 | 48  | 0-0     |
| 9   | Point, Craig    | F   | 15 | 22  | 24  | 46  | 2   | 6   | 8   | 0   | 1   | 1   | 35   | 31  | 2   | 139  | .158 | 96  | 3-17    |
| 23  | Vitarelli, Cory | F   | 12 | 25  | 14  | 39  | 11  | 5   | 3   | 1   | 0   | 1   | 43   | 21  | 1   | 105  | .238 | 73  | 0-0     |
| 28  | Keogh, Stephen  | F   | 11 | 13  | 9   | 22  | 7   | 3   | 1   | 0   | 0   | 1   | 32   | 17  | 0   | 98   | .133 | 63  | 0-0     |
| 25  | Self, Brad      | D   | 18 | 6   | 14  | 20  | 2   | 0   | 0   | 0   | 0   | 0   | 133  | 19  | 24  | 27   | .222 | 23  | 0-0     |
| 91  | Matthews, Joel  | Τ   | 6  | 4   | 9   | 13  | 6   | 0   | 0   | 0   | 0   | 0   | 17   | 2   | 1   | 31   | .129 | 22  | 0-0     |
| 10  | Wilson, Aaron   | F   | 4  | 3   | 7   | 10  | 8   | 0   | 0   | 0   | 0   | 0   | 9    | 5   | 0   | 38   | .079 | 32  | 0-0     |
| 37  | Campbell, Scott | D   | 18 | 3   | 4   | 7   | 20  | 0   | 0   | 0   | 0   | 0   | 69   | 12  | 14  | 12   | .250 | 8   | 1-2     |
| 16  | Evans, Dylan    | D   | 18 | 2   | 5   | 7   | 19  | 1   | 0   | 0   | 0   | 0   | 126  | 13  | 7   | 11   | .182 | 6   | 213-423 |
| 79  | Smith, Sid      | D   | 16 | 2   | 5   | 7   | 29  | 0   | 0   | 0   | 0   | 0   | 81   | 2   | 30  | 9    | .222 | 6   | 0-0     |
| 2   | Dawson, Paul    | D   | 17 | 3   | 3   | 6   | 73  | 0   | 0   | 0   | 0   | 0   | 59   | 9   | 13  | 8    | .375 | 7   | 0-0     |
| 32  | Sullivan, Jon   | D   | 18 | 2   | 4   | 6   | 10  | 0   | 0   | 0   | 0   | 0   | 66   | 2   | 10  | 4    | .500 | 3   | 0-0     |
| 29  | Llord, lan      | D   | 17 | 1   | 5   | 6   | 38  | 0   | 1   | 0   | 0   | 0   | 59   | 6   | 15  | 4    | .250 | 3   | 0-0     |
| 5   | Self, Scott     | D   | 18 | 2   | 3   | 5   | 15  | 0   | 0   | 0   | 0   | 0   | 53   | 15  | 12  | 6    | .333 | 4   | 1-7     |
| 74  | Boucher, Colin  | D   | 1  | 0   | 0   | 0   | 4   | 0   | 0   | 0   | 0   | 0   | 1    | 0   | 3   | 0    | .000 | 0   | 0-0     |
| 48  | Vinc, Matt      | G   | 17 | 0   | 1   | 1   | 0   | 0   | 0   | 0   | 0   | 0   | 14   | 0   | 0   | 1    | .000 | 1   | 0-0     |
| 26  | Kirk, Mike      | D   | 17 | 0   | 0   | 0   | 19  | 0   | 0   | 0   | 0   | 0   | 56   | 5   | 8   | 5    | .000 | 5   | 0-0     |
| 55  | Goodleaf, Angus | G   | 3  | 0   | 0   | 0   | 0   | 0   | 0   | 0   | 0   | 0   | 2    | 0   | 0   | 0    | .000 | 0   | 0-0     |
| 19  | Reid, Zac       | D   | 2  | 0   | 0   | 0   | 0   | 0   | 0   | 0   | 0   | 0   | 5    | 1   | 1   | 1    | .000 | 1   | 0-0     |
| 4   | Batson, Jamie   | D   | 2  | 0   | 0   | 0   | 0   | 0   | 0   | 0   | 0   | 0   | 2    | 0   | 0   | 0    | .000 | 0   | 1-2     |
| 17  | Jonathan, Brier | Τ   | 0  | 0   | 0   | 0   | 0   | 0   | 0   | 0   | 0   | 0   | 0    | 0   | 0   | 0    | .000 | 0   | 0-0     |
| 77  | Attwood, Chris  | F   | 0  | 0   | 0   | 0   | 0   | 0   | 0   | 0   | 0   | 0   | 0    | 0   | 0   | 0    | .000 | 0   | 0-0     |
| 81  | Hill, Marty     | Τ   | 0  | 0   | 0   | 0   | 0   | 0   | 0   | 0   | 0   | 0   | 0    | 0   | 0   | 0    | .000 | 0   | 0-0     |
|     | TOTALS:         | -   | 18 | 205 | 311 | 516 | 346 | 37  | 57  | 4   | 8   | 12  | 1116 | 370 | 169 | 1190 | .172 | 832 | 219-451 |
| GOA | LTENDER         |     |    |     |     |     |     |     |     |     |     |     |      |     |     |      |      |     |         |

| #  | GOALTENDER      | GP | MIN     | W  | L | GA  | GAA  | SV  | SV%  |  |
|----|-----------------|----|---------|----|---|-----|------|-----|------|--|
| 55 | Goodleaf, Angus | 18 | 91:44   | 2  | 0 | 12  | 7.85 | 52  | .813 |  |
| 48 | Vinc, Matt      | 18 | 1003:58 | 10 | 6 | 161 | 9.62 | 655 | .803 |  |
|    | TOTALS:         | 18 | -       | 12 | 6 | 173 | 9 61 | 707 | 803  |  |

# **KNIGHTHAWKS 2015 PLAYOFF STATISTICS**

| #  | PLAYER          | POS | GP | G  | Α  | PTS | PIM | PPG | PPA | SHG | SHA | GWG | LB  | TO | FT | S   | SPCT | SOG | F0    |
|----|-----------------|-----|----|----|----|-----|-----|-----|-----|-----|-----|-----|-----|----|----|-----|------|-----|-------|
| 6  | Dawson, Dan     | F   | 4  | 2  | 11 | 13  | 0   | 1   | 1   | 0   | 0   | 2   | 8   | 3  | 0  | 18  | .111 | 13  | 0-0   |
| 44 | Hall, Jordan    | Τ   | 4  | 4  | 7  | 11  | 2   | 1   | 0   | 0   | 0   | 0   | 17  | 10 | 0  | 20  | .200 | 16  | 0-0   |
| 23 | Vitarelli, Cory | F   | 4  | 4  | 6  | 10  | 2   | 0   | 1   | 0   | 0   | 0   | 8   | 3  | 1  | 32  | .125 | 25  | 0-0   |
| 25 | Self, Brad      | D   | 4  | 4  | 6  | 10  | 0   | 0   | 0   | 0   | 0   | 0   | 33  | 4  | 6  | 11  | .364 | 10  | 0-0   |
| 88 | Jamieson, Cody  | F   | 2  | 2  | 7  | 9   | 0   | 0   | 1   | 0   | 0   | 0   | 9   | 4  | 0  | 21  | .095 | 15  | 0-0   |
| 28 | Keogh, Stephen  | F   | 4  | 7  | 1  | 8   | 2   | 1   | 0   | 0   | 0   | 0   | 11  | 0  | 0  | 32  | .219 | 21  | 0-0   |
| 15 | Resetarits, Joe | F   | 4  | 6  | 0  | 6   | 0   | 0   | 0   | 0   | 0   | 0   | 13  | 3  | 0  | 41  | .146 | 28  | 0-0   |
| 9  | Point, Craig    | F   | 3  | 4  | 2  | 6   | 4   | 0   | 0   | 0   | 0   | 0   | 4   | 4  | 0  | 24  | .167 | 20  | 0-0   |
| 1  | Walters, Joe    | F   | 3  | 1  | 5  | 6   | 2   | 0   | 0   | 0   | 0   | 0   | 4   | 1  | 0  | 14  | .071 | 10  | 0-0   |
| 16 | Evans, Dylan    | D   | 4  | 0  | 3  | 3   | 2   | 0   | 0   | 0   | 0   | 0   | 16  | 0  | 4  | 1   | .000 | 1   | 39-84 |
| 79 | Smith, Sid      | D   | 4  | 0  | 2  | 2   | 6   | 0   | 0   | 0   | 0   | 0   | 21  | 0  | 6  | 2   | .000 | 1   | 0-0   |
| 26 | Kirk, Mike      | D   | 4  | 0  | 1  | 1   | 2   | 0   | 0   | 0   | 0   | 0   | 13  | 0  | 2  | 0   | .000 | 0   | 0-0   |
| 37 | Campbell, Scott | D   | 4  | 0  | 1  | 1   | 2   | 0   | 0   | 0   | 0   | 0   | 15  | 1  | 1  | 2   | .000 | 2   | 0-0   |
| 2  | Dawson, Paul    | D   | 4  | 0  | 0  | 0   | 0   | 0   | 0   | 0   | 0   | 0   | 10  | 3  | 4  | 1   | .000 | 1   | 0-0   |
| 5  | Self, Scott     | D   | 4  | 0  | 0  | 0   | 4   | 0   | 0   | 0   | 0   | 0   | 14  | 3  | 6  | 4   | .000 | 4   | 0-1   |
| 29 | Llord, Ian      | D   | 4  | 0  | 0  | 0   | 4   | 0   | 0   | 0   | 0   | 0   | 9   | 1  | 5  | 2   | .000 | 2   | 0-0   |
| 32 | Sullivan, Jon   | D   | 4  | 0  | 0  | 0   | 0   | 0   | 0   | 0   | 0   | 0   | 11  | 1  | 0  | 1   | .000 | 1   | 0-0   |
| 48 | Vinc, Matt      | G   | 4  | 0  | 0  | 0   | 0   | 0   | 0   | 0   | 0   | 0   | 4   | 0  | 0  | 0   | .000 | 0   | 0-0   |
| 55 | Goodleaf, Angus | G   | 1  | 0  | 0  | 0   | 0   | 0   | 0   | 0   | 0   | 0   | 0   | 0  | 0  | 0   | .000 | 0   | 0-0   |
| 74 | Boucher, Colin  | D   | 0  | 0  | 0  | 0   | 0   | 0   | 0   | 0   | 0   | 0   | 0   | 0  | 0  | 0   | .000 | 0   | 0-0   |
| 19 | Reid, Zac       | D   | 0  | 0  | 0  | 0   | 0   | 0   | 0   | 0   | 0   | 0   | 0   | 0  | 0  | 0   | .000 | 0   | 0-0   |
|    | TOTALS:         | -   | 4  | 34 | 52 | 86  | 36  | 3   | 3   | 0   | 0   | 2   | 220 | 41 | 35 | 226 | .150 | 170 | 39-85 |
|    |                 |     |    |    |    |     |     |     |     |     |     |     |     |    |    |     |      |     |       |

# **GOALTENDER**

| #  | GOALTENDER      | GP | MIN    | W | L | GA | GAA   | SV  | SV%  |  |
|----|-----------------|----|--------|---|---|----|-------|-----|------|--|
| 48 | Vinc, Matt      | 4  | 184:13 | 2 | 2 | 36 | 11.73 | 112 | .757 |  |
| 55 | Goodleaf, Angus | 4  | 5:47   | 0 | 0 | 3  | 31.12 | 2   | .400 |  |
|    | TOTAL C.        | Λ  | _      | 2 | 2 | 30 | 0.75  | 114 | 745  |  |

# **MILL/NLL ALL-PRO SELECTIONS**

| Year    | Player(s)      | Team        | Year    | Player(s)      | Team        | Year | Player(s)     | Team        |
|---------|----------------|-------------|---------|----------------|-------------|------|---------------|-------------|
| 1995    | Paul Gait      | First Team  | 2001-02 | John Grant     | Second Team | 2011 | Matt Vinc     | First Team  |
|         | Steve Dietrich | Second Team | 2002-03 | Pat O'Toole    | First Team  |      | Pat McCready  | First Team  |
| 1996    | Paul Gait      | First Team  |         | John Grant     | Second Team | 2012 | Cody Jamieson | Second Team |
|         | Steve Dietrich | Second Team | 2003-04 | Shawn Williams | First Team  | 2013 | Matt Vinc     | First Team  |
|         | Chris Driscoll | Second Team |         | Pat O'Toole    | Second Team | 2014 | Matt Vinc     | First Team  |
|         | Duane Jacobs   | Second Team | 2005    | John Grant     | First Team  |      | Cody Jamieson | First Team  |
| 1997    | Paul Gait      | First Team  |         | Andrew Turner  | First Team  | 2015 | Matt Vinc     | First Team  |
|         | Duane Jacobs   | Second Team | 2006    | John Grant     | First Team  |      | Cody Jamieson | Second Team |
| 1998    | Duane Jacobs   | Second Team | 2007    | John Grant     | First Team  |      | ,             |             |
| 1999    | Duane Jacobs   | Second Team | 2001    | Steve Toll     | First Team  |      |               |             |
| 2000    | John Grant     | First Team  |         | Shawn Williams | Second Team |      |               |             |
| 2000-01 | John Grant     | First Team  | 2009    | Mac Allen      | Second Team |      |               |             |

# **TEAM AWARDS**

| IEAW               | AWAKDS                    |                    |                               |              |                             |               |                   |
|--------------------|---------------------------|--------------------|-------------------------------|--------------|-----------------------------|---------------|-------------------|
| Team MVP           |                           | Unsung He          | ro/Wolfpack Award             | Most Impr    | oved Player                 | 10th Annive   | rsary Team        |
| 1995               | Steve Dietrich            | 1995               | Regy Thorpe                   | 2010         | Joel McCready               | Goalies       | Pat O'Toole       |
| 1996               | Duane Jacobs              | 1996               | Regy Thorpe                   | 2011         | Tyler Burton                |               | Steve Dietrich    |
| 1997               | Paul Gait                 | 1997               | Regy Thorpe                   | 2012         | Dylan Evans                 | Defense       | Regy Thorpe       |
| 1998               | Cory Bomberry             | 1998               | Dan Teat                      | 2013         | Jamie Batson                | Berende       | Andrew Turner     |
| 1999               | Duane Jacobs              | 1999               | Jeremy Hollenbeck             | Rookie of    | the Year                    |               | Casey Zaph        |
| 2000               | Not awarded               | 2000               | Not Awarded                   | 2011         | Cody Jamieson               | Forwards      | Paul Gait         |
| 2000-01            | John Grant                | 2000-01            | Mike Hasen                    | 2012         | Johnny Powless              | rorwarus      | John Grant        |
| 2001-02            | John Grant                | 2001-02            | Mike Hasen/Casey Zaph         | 2015         | Joel Matthews               |               | Duane Jacobs      |
| 2002-03<br>2003-04 | Pat O'Toole<br>Mike Hasen | 2002-03<br>2003-04 | Chris Schiller<br>Scott Evans | Seventh M    | lan                         |               | Curt Malawsky     |
| 2003-04            | Andrew Turner             | 2003-04            | Regy Thorpe                   | 1995         | Bill Meagher                |               | Tim Soudan        |
| 2005               | John Grant                | 2005               | Chris Schiller                | 1996         | Tim Soudan                  |               | Tim ooddan        |
| 2007               | Pat O'Toole               | 2007               | Sandy Chapman                 | 1997         | Steve Dietrich/Tim Soudan   | Knighthawk    | s Hall of Fame    |
| 2008               | John Grant                | 2008               | Chris Schiller                | 1998         | Randy Mearns                | Class of 200  |                   |
| 2009               | Pat O'Toole               | 2009               | Mac Allen                     | 1999         | Not Awarded                 |               | Duane Jacobs      |
| 2010               | Craig Point               | 2010               | Kevin Fines                   | 2000         | Not Awarded                 |               | Tim Soudan        |
| 2011               | Matt Vinc                 | 2011               | Matt Vinc                     | 2000-01      | Andrew Turner               |               |                   |
| 2012               | Cody Jamieson             | 2012               | Cory Vitarelli                | 2001-02      | Pat Cougevan                | Class of 201  | 0 Jody Gage       |
| 2013               | Matt Vinc                 | 2013               | Cory Vitarelli                | 2014         | Curt Styres                 |               | Randy Mearns      |
| 2014               | Cody Jamieson             | 2014               | Dylan Evans                   | 2015         | Dave Sowden                 |               | Paul Gait         |
| 2015               | Matt Vinc                 | 2015               | Mike Hasen                    | Most Popu    | ılar Player                 | 01 600        |                   |
| Best Defen         | seman                     | Community          | / Service Award               | 2002-03      | Pat O'Toole                 | Class of 201  |                   |
| 2002-03            | Mike Hasen                | 2002-03            | Ted Jenner                    | Fan of the   | Voor                        |               | Jeremy Hollenbeck |
| 2003-04            | Mike Hasen                | 2003-04            | Buck Stobart                  | 2002-03      | Shawn French                | Class of 201  | 2 Pat Cougevan    |
| 2005               | Andrew Turner             | 2005               | John Grant                    |              |                             | Class 01 20 1 | Regy Thorpe       |
| 2006               | Mike Hasen                | 2007               | John Grant                    |              | Player of the Year          |               | педу тпогре       |
| 2007               | Steve Toll                | 2008               | Pat Cougevan                  | 2006         | Regy Thorpe                 | Class of 201  | 3 Pat O'Toole     |
| 2008               | Sandy Chapman             | 2009               | John Grant                    | 2007<br>2008 | Pat Cougevan<br>Regy Thorpe | 01000 01 20 1 | 0 1 00 10010      |
| 2009               | Sandy Chapman             | 2010               | Joe Walters                   | 2008         | Pat O'Toole                 | Class of 201  | 4 Steve Donner    |
| 2010               | Mac Allen, Sid Smith      | 2011               | Joe Walters/Jarrett Davis     | 2009         | rat o Toole                 |               |                   |
| 2011               | Sid Smith, Pat McCready   | 2012               | Joe Walters, Joel White       |              |                             | Class of 201  | 5 Casey Zaph      |
| 2012               | Pat McCready              | 0010               | and Stephen Keogh             |              |                             |               | , 1               |
| 2013               | Sid Smith                 | 2013               | Joe Walters                   |              |                             |               |                   |
| 2014               | Sid Smith                 | 2014               | Joe Walters                   |              |                             |               |                   |
| 2015               | Sid Smith                 | 2015               | Joe Walters                   |              |                             |               |                   |

# **ALL-TIME AWARD WINNERS**

# NLL YEARLY AND MONTHLY AWARDS

## League MVP

2007 John Grant2014 Cody Jamieson

# **Championship Game MVP**

1997 Steve Dietrich
2007 John Grant
2012 Cody Jamieson
2013 Cody Jamieson
2014 Dan Dawson

## Rookie of the Year

2000 John Grant

## **All-Rookie Team**

2003 Chris Schiller
2004 Scott Evans
2005 Shawn Evans
2011 Cody Jamieson
2012 Johnny Powless
2012 Stephen Keogh

# **Goaltender of the Year**

2003 Pat O'Toole
2011 Matt Vinc
2013 Matt Vinc
2014 Matt Vinc
2015 Matt Vinc

# **Defenseman of the Year**

2005 Andrew Turner 2011 Pat McCready

# **Transition Player of the Year**

2007 Steve Toll

## Coach of the Year

2004 Paul Day 2007 Ed Comeau 2011 Mike Hasen

# **General Manager of the Year**

2011 Curt Styres

# **Executive of the Year**

2011 Curt Styres

## **Public Relations**

2006 Craig Rybczynski

# **Equipment Manager of the Year**

2007 Ryan Gage

# **Sportsmanship Award**

2010 Shawn Williams2011 Jordan Hall2012 Johnny Powless

# **Teammate of the Year**

2015 Sid Smith

# Player of the Month

1995 March Paul Gait
1997 January Paul Gait
2005 February John Grant
2006 January John Grant

## **Rookie of the Month**

1998JanuaryCurt Malawsky1999MarchCasey Powell2000JanuaryJohn Grant2000MarchJohn Grant2011AprilCody Jamieson

# **NLL WEEKLY AWARDS**

# 1995 Season Player of the Week

Jan. 7 Steve Dietrich Feb. 25 Steve Dietrich Mar. 5 Paul Gait

# 1996 Season

Player of the Week

Dec. 30 Steve Dietrich Mar. 16 Steve Dietrich

# 1997 Season

# Player of the Week

Jan. 4 Paul Gait Jan. 24/25 Paul Gait Feb. 7/8 Paul Gait

# 1998 Season Player of the Week

Week 9 Derek General

# 1999 Season

# Player of the Week

Week 5 Derek General Week 13 Pat O'Toole

# 2000 Season Player of the Week

Week 13

Week 5 Pat O'Toole Week 11 John Grant

John Grant

# 2000-01 Season Player of the Week

Week 1 John Grant Week 2 John Grant Week 9 Pat O'Toole Week 14 Pat O'Toole

# 2001-02 Season

# Player of the Week - Overall

Week 7 Shawn Williams Week 8 Derek Malawsky Week 18 John Grant

# Player of the Week - Offense

Week 8 Derek Malawsky Week 14 Shawn Williams Week 18 John Grant

# 2002-03 Season

# Player of the Week - Offense

Week 10 Shawn Williams Week 12 Derek Malawsky Week 13 Curt Malawsky Week 14 John Grant

# Player of the Week - Defense

Week 3 Pat Campbell
Week 8 Pat O'Toole
Week 14 Pat O'Toole

# **Rookie of the Week**

Week 3 Chris Schiller



# ALL-TIME AWARD WINNERS

2003-04 Season

Player of the Week - Overall

Week 13 Shawn Williams Week 15 Shawn Williams Shawn Williams Week 16

Player of the Week - Offense

John Grant Week 3 Week 6 Shawn Williams Week 7 Derek Malawsky Shawn Williams Week 10 Week 13 Shawn Williams Week 15 Shawn Williams Week 16 Shawn Williams

Player of the Week - Defense

Week 8 Pat O'Toole Week 15 Pat O'Toole Pat O'Toole Week 16

Rookie of the Week

Stephen Hoar Week 6 Week 10 Scott Evans Week 12 Scott Evans

2005 Season Player of the Week - Overall

Week 4 John Grant Week 8 John Grant Week 12 Pat Campbell

Player of the Week - Offense

Week 4 John Grant Week 7 John Grant Week 8 John Grant

Player of the Week - Defense

Week 5 Pat O'Toole Week 12 Pat Campbell

**Rookie of the Week** 

Week 1 Pat Dutton 2006 Season

Player of the Week - Overall

Week 5 John Grant

Player of the Week - Offense

Week 5 John Grant Week 10 John Grant Week 11 John Grant

Player of the Week - Defense

Week 5 Pat O'Toole

Rookie of the Week

Week 3 Shawn Evans Week 10 Shawn Evans

2007 Season

Player of the Week - Overall

Week 3 Pat O'Toole Week 5 John Grant Week 9 John Grant

Player of the Week - Offense

Week 5 John Grant Week 9 John Grant

Player of the Week - Defense

Week 3 Pat O'Toole

**Transition Player of the Week** 

Week 10 Steve Toll

2008 Season

Player of the Week - Overall

Week 7 - Pat O'Toole Week 8 - John Grant Week 10 - Shawn Evans

Player of the Week - Offense

Week 7 - Shawn Evans Week 8 - John Grant Week 10 - Shawn Evans

Player of the Week - Defense

Week 7 - Pat O'Toole

Player of the Week - Rookie

Week 15 - Mat MacLeod

2009 Season

Player of the Week - Overall

Week 2 - Gary Gait Week 10 - Shawn Evans Week 11 - Shawn Evans Week 16 - Pat O'Toole

Player of the Week - Offense

Week 10 – Shawn Evans Week 11 - Shawn Evans

Player of the Week - Defense

Week 11 - Sandy Chapman

**Transition Player of the Week** 

Week 9 - Bobby McBride Week 16 - Steve Toll

2010 Season

Player of the Week - Overall

Week 4 Aaron Bold Week 14 Shawn Williams

Player of the Week - Defense

Pat O'Toole Week 1 Week 7 Pat O'Toole

Transition Player of the Week

Bobby McBride Week 2 Week 7 Steve Toll

2011 Season

Player of the Week - Overall

Week 5 Shawn Fyans

Player of the Week - Offense

Week 13 Shawn Williams

**Transition Player of the Week** 

Week 5 Jordan Hall Week 8 Jordan Hall Week 9 Jordan Hall Week 13 Jordan Hall

Week 16 Jordan Hall

Rookie of the Week

Week 2 Cody Jamieson Week 3 Cody Jamieson Week 5 Cody Jamieson Cody Jamieson Week 8 Week 14 Cody Jamieson

Cody Jamieson Week 16

2012 Season

Player of the Week - Defense

Week 7 Pat McCready Week 17 Matt Vinc

**Transition Player of the Week** 

Week 2 Jordan Hall

**Rookie of the Week** 

Week 5 Johnny Powless Johnny Powless Week 14 Week 15 Johnny Powless

Stephen Keogh Week 17

2013 Season

Player of the Week - Offense Week 6 Cody Jamieson

Week 15 Dan Dawson

Player of the Week - Defense

Week 1 Matt Vinc Matt Vinc Week 5 Week 13 Matt Vinc.

2015 Season

Pinty's Wingman of the Week

Week 5 Dan Dawson Week 7 Cody Jamieson

# **ALL-TIME REGULAR SEASON SCORING**


| DI AVED           | 05400110     | 00  |         |      | DTO      |     | DIM      |     |   | DI AVED            | 05400110  | 0.0 | •       |          | DTO | 000   | DIM |     |
|-------------------|--------------|-----|---------|------|----------|-----|----------|-----|---|--------------------|-----------|-----|---------|----------|-----|-------|-----|-----|
| PLAYER            | SEASONS      | GP  | G       | A 10 | PTS      | SOG | PIM      | LB  | _ | PLAYER             | SEASONS   | GP  | G       | <u>A</u> | PTS | SOG   | PIM | LB  |
| Marshall Abrams   | 02-08, 10    | 96  | 7       | 40   | 47       | 33  | 148      | 413 |   | Luke Forget        | 07-08     | 16  | 2       | 6        | 8   | 11    | 27  | 83  |
| Mike Accursi      | 05-07, 11-14 | 97  | 142     | 222  | 364      | 628 | 34       | 361 |   | Gary Gait          | 09-11     | 24  | 39      | 35       | 74  | 131   | 8   | 95  |
| Mac Allen         | 09-10, 14    | 38  | 4       | 7    | 11       | 13  | 111      | 152 |   | Paul Gait          | 95-97     | 27  | 87      | 59       | 146 | 282   | 10  | 161 |
| Yul Baker         | 97           | 10  | 1       | 4    | 5        | 13  | 6        | 39  |   | Derek General      | 97-99     | 15  | 0       | 10       | 10  | 0     | 9   | 29  |
| Jamie Batson      | 12-15        | 8   | 0       | 0    | 0        | 2   | 12       | 21  |   | Bill Gerrie        | 98        | 1   | 0       | 1        | 1   | 0     | 0   | 2   |
| Mike Benedict     | 95-97        | 15  | 11      | 10   | 21       | 58  | 10       | 38  |   | Mat Giles          | 04-05     | 31  | 31      | 24       | 55  | 102   | 37  | 102 |
| Jim Blanding      | 96           | 2   | 1       | 0    | 1        | 1   | 2        | 6   |   | Rory Glaves        | 11-13     | 40  | 0       | 5        | 5   | 1     | 17  | 67  |
| Aaron Bold        | 11           | 32  | 0       | 3    | 3        | 0   | 0        | 7   |   | Angus Goodleaf     | 13-15     | 49  | 0       | 1        | 1   | 0     | 0   | 4   |
| Cam Bomberry      | 96-99        | 31  | 23      | 44   | 67       | 99  | 20       | 106 |   | John Grant Jr.     | 00-08, 10 | 140 | 433     | 461      | 894 | 1,728 | 245 | 902 |
| Cory Bomberry     | 97-03, 10    | 91  | 119     | 218  | 337      | 405 | 95       | 468 |   | Bill Greer         | 06-09     | 41  | 17      | 19       | 36  | 41    | 37  | 253 |
| Troy Bonterre     | 09, 11       | 23  | 1       | 1    | 2        | 4   | 55       | 48  |   | Jordan Hall        | 11-12, 15 | 40  | 50      | 85       | 135 | 169   | 15  | 191 |
| Colin Boucher     | 15           | 5   | 0       | 2    | 2        | 0   | 6        | 4   |   | Jamie Hanford      | 09        | 1   | 0       | 0        | 0   | 0     | 2   | 6   |
| Brock Boyle       | 09           | 1   | 0       | 0    | 0        | 0   | 0        | 4   |   | Jon Harasym        | 04        | 13  | 4       | 5        | 9   | 36    | 17  | 54  |
| Tim Burke         | 02-03        | 4   | 0       | 0    | 0        | 0   | 36       | 3   |   | Mike Hasen         | 99-07     | 114 | 13      | 47       | 60  | 45    | 188 | 575 |
| Andrew Burkholder | 06           | 1   | 0       | 0    | 0        | 1   | 0        | 0   |   | Tom Hawke          | 95        | 4   | 1       | 5        | 6   | 3     | 0   | 18  |
| Mark Burnam       | 95           | 5   | 1       | 4    | 5        | 6   | 6        | 16  |   | Jake Henhawk       | 12        | 3   | 0       | 0        | 0   | 0     | 27  | 0   |
| Tyler Burton      | 11-14        | 41  | 4       | 3    | 7        | 12  | 53       | 162 |   | Jason Henhawk      | 09-10     | 16  | 18      | 21       | 39  | 92    | 21  | 58  |
| Gerry Byrne       | 97           | 3   | 0       | 2    | 2        | 0   | 0        | 19  |   | Clayton Henry      | 95        | 2   | 0       | 1        | 1   | 0     | 0   | 4   |
| Pat Campbell      | 02-05        | 17  | 0       | 10   | 10       | 1   | 15       | 60  |   | Alex "Kedoh" Hill  | 12        | 5   | 5       | 6        | 11  | 20    | 0   | 13  |
| Scott Campbell    | 11-15        | 79  | 16      | 19   | 35       | 48  | 64       | 316 |   | Chandon Hill       | 09, 11    | 2   | 0       | 0        | 0   | 0     | 5   | 0   |
| Eric Carlsen      | 01           | 1   | 0       | 0    | 0        | 1   | 7        | 2   |   | Dean Hill          | 09        | 3   | 2       | 3        | 5   | 9     | 0   | 11  |
| Tom Carmean       | 99           | 1   | 0       | 0    | 0        | 4   | 0        | 7   |   | Stu Hill           | 09        | 2   | 2       | 1        | 3   | 6     | 0   | 2   |
| Dean Cecconi      | 99           | 1   | 0       | 1    | 1        | 2   | 0        | 4   |   | Travis Hill        | 12        | 9   | 4       | 3        | 7   | 10    | 29  | 25  |
| Sandy Chapman     | 06-09        | 58  | 4       | 34   | 38       | 33  | 48       | 244 |   | Stephen Hoar       | 04-08     | 76  | 25      | 51       | 76  | 121   | 132 | 368 |
| Greg Clements     | 95           | 3   | 1       | 1    | 2        | 6   | 2        | 10  |   | Jeremy Hollenbeck  | 95-04     | 111 | 64      | 108      | 172 | 241   | 69  | 486 |
| Ron Cogan         | 09           | 3   | 1       | 0    | 1        | 4   | 4        | 2   |   | Derek Hopcroft     | 14        | 1   | 1       | 1        | 2   | 5     | 2   | 1   |
| Derek Collins     | 96, 09       | 6   | 0       | 6    | 6        | 0   | 0        | 19  |   | Matt Hummel        | 13        | 1   | 0       | 0        | 0   | 0     | 0   | 3   |
| Roy Colsey        | 96           | 2   | 1       | 0    | 1        | 1   | 0        | 2   |   | Ben Hunt           | 00-01     | 4   | 3       | 6        | 9   | 6     | 0   | 3   |
| Troy Cordingley   | 01           | 4   | 4       | 6    | 10       | 16  | 2        | 7   |   | Duane Jacobs       | 95-02     | 93  | 169     | 185      | 354 | 467   | 116 | 382 |
| Pat Cougevan      |              | 102 | 3       | 8    | 11       | 17  | 74       | 200 |   | Peter Jacobs       | 10        | 5   | 2       | 5        | 7   | 12    | 0   | 8   |
| Ryan Cousins      | 12           | 10  | 1       | 1    | 2        | 1   | 6        | 31  |   | Cody Jamieson      | 11-15     | 83  | 164     | 263      | 427 | 709   | 136 | 294 |
| Kevin Cox         | 98           | 1   | 1       | 0    | 1        | 2   | 0        | 5   |   | Ted Jenner         | 02-03     | 12  | 8       | 9        | 17  | 29    | 4   | 39  |
| Grant Crawley     | 06, 08       | 5   | 0       | 1    | 1        | 0   | 0        | 2   |   | Steve Jennings     | 04        | 2   | 0       | 0        | 0   | 0     | 0   | 3   |
| Jason Crosbie     | 00-01        | 8   | 7       | 8    | 15       | 26  | 9        | 14  |   | Cody Johnson       | 10-11     | 2   | 0       | 0        | 0   | 0     | 2   | 7   |
| Brian Croswell    | 06-07        | 11  | 5       | 4    | 9        | 16  | 11       | 16  |   | Dennis Juleff      | 04-05     | 2   | 0       | 0        | 0   | 7     | 2   | 4   |
| Kevin Dance       | 98-99        | 19  | 5       | 17   | 22       | 23  | 57       | 97  |   | Anthony Kelly      | 09        | 2   | 0       | 1        | 1   | 1     | 0   | 9   |
| Matt Danowski     | 10           | 1   | 0       | 0    | 0        | 4   | 0        | 4   |   | Stephen Keogh      | 12-15     | 55  | 85      | 90       | 175 | 332   | 63  | 163 |
| Jarrett Davis     | 11-12        | 27  | 19      | 33   | 52       | 91  | 25       | 73  |   | Matt Kerwick       | 96        | 5   | 1       | 5        | 6   | 12    | 0   | 13  |
| Dan Dawson        | 13-15        | 52  | 65      | 186  | 251      | 329 | 31       | 186 |   | Darris Kilgour     | 99        | 2   | 3       | 3        | 6   | 5     | 0   | 3   |
| Paul Dawson       | 13-15        | 51  | 6       | 6    | 12       | 17  | 136      | 158 |   | Mike Kirk          | 12-15     | 66  | 2       | 13       | 15  | 17    | 91  | 254 |
| Steve Dietrich    | 95-01        | 49  | 0       | 39   | 39       | 2   | 10       | 356 |   | Rusty Kruger       | 98-01     | 37  | 39      | 42       | 81  | 160   | 96  | 151 |
| Scott Ditzell     | 06-08, 10-11 | 64  | 4       | 13   | 39<br>17 | 14  | 166      | 273 |   | Kyle Laverty       | 09-13     | 52  | 39<br>1 | 6        | 7   | 4     | 217 | 150 |
| Ted Dowling       | 98-99        | 21  | 37      | 28   | 65       | 131 | 36       | 106 |   | Andrew Lazore      | 09-13     | 1   | 0       | 1        | 1   |       | 0   | 0   |
|                   |              |     |         |      |          |     |          |     |   |                    |           |     |         |          | ) E | 0     |     |     |
| Chris Driscoll    | 95-99, 10-11 | 69  | 77<br>7 | 121  | 198      | 279 | 75<br>10 | 255 |   | Brian Lemon        | 95-96     | 18  | 7       | 18       | 25  | 31    | 10  | 102 |
| Pat Dutton        | 06-07        | 22  | 7       | 12   | 19       | 26  | 12       | 92  |   | Carter Livingstone | 05-06     | 20  | 0       | 3        | 3   | 4     | 26  | 50  |
| Tom Emmick        | 95-98        | 18  | 6       | 5    | 11       | 29  | 44       | 41  |   | lan Llord          | 13-15     | 47  | 2       | 8        | 10  | 6     | 91  | 134 |
| Dan Elliott       | 09           | 1   | 0       | 0    | 0        | 0   | 5        | 0   |   | Charlie Lockwood   | 97        | 3   | 0       | 3        | 3   | 3     | 2   | 8   |
| Dylan Evans       | 11-15        | 67  | 3       | 22   | 25       | 22  | 63       | 368 |   | Matt Lyons         | 08        | 12  | 9       | 6        | 15  | 34    | 9   | 26  |
| Scott Evans       | 04-08, 10    | 74  | 163     | 179  | 342      | 761 | 274      | 420 |   | Rex Lyons          | 95-96     | 17  | 16      | 17       | 33  | 59    | 4   | 54  |
| Shawn Evans       | 06-08, 10-11 | 93  | 143     | 220  | 263      | 640 | 277      | 594 |   | Brad MacArthur     | 99-01     | 36  | 16      | 17       | 33  | 46    | 90  | 143 |
| Mark Fietta       | 96-97        | 13  | 9       | 8    | 17       | 26  | 12       | 66  |   | Mat MacLeod        | 08-09     | 16  | 7       | 8        | 15  | 37    | 13  | 50  |
| Kevin Fines       | 10-11        | 14  | 7       | 2    | 9        | 21  | 16       | 61  |   | Curt Malawsky      | 98-03     | 74  | 134     | 149      | 283 | 437   | 58  | 320 |
| Bobby Fisher      | 98           | 3   | 0       | 1    | 0        | 9   | 7        | 12  |   | Derek Malawsky     | 02-04     | 47  | 75      | 148      | 223 | 292   | 47  | 313 |
|                   |              |     |         |      |          |     |          |     |   |                    |           |     |         |          |     |       |     |     |

# **ALL-TIME REGULAR SEASON SCORING**

| PLAYER            | SEASONS      | GP  | G   | Α   | PTS | SOG | PIM | LB  |
|-------------------|--------------|-----|-----|-----|-----|-----|-----|-----|
| Joel Matthews     | 15           | 6   | 4   | 9   | 13  | 22  | 6   | 17  |
| Bobby McBride     | 09-10        | 19  | 10  | 14  | 24  | 39  | 6   | 143 |
| Joel McCready     | 09-11, 13-14 | 48  | 23  | 27  | 50  | 96  | 103 | 180 |
| Pat McCready      | 97-01, 11-12 | 82  | 53  | 91  | 144 | 180 | 169 | 448 |
| Bill Meagher      | 95           | 5   | 0   | 4   | 4   | 5   | 4   | 3   |
| Randy Mearns      | 95-01        | 72  | 45  | 125 | 170 | 177 | 62  | 405 |
| Ken Millin        | 05-09        | 72  | 44  | 99  | 143 | 173 | 39  | 213 |
| Mike Miron        | 07           | 1   | 0   | 0   | 0   | 0   | 0   | 2   |
| Darren Mutch      | 01           | 5   | 0   | 1   | 1   | 2   | 12  | 7   |
| Tim O'Brien       | 00, 12       | 3   | 0   | 0   | 0   | 0   | 6   | 0   |
| Ryan O'Connor     | 04-06        | 35  | 33  | 36  | 69  | 122 | 23  | 54  |
| Pat O'Toole       | 99-10        | 173 | 2   | 136 | 138 | 8   | 4   | 663 |
| Peter Parke       | 95-96        | 17  | 21  | 20  | 41  | 76  | 6   | 50  |
| Steve Penny       | 03-06        | 43  | 6   | 13  | 19  | 25  | 57  | 149 |
| Craig Point       | 09-15        | 80  | 127 | 115 | 242 | 492 | 78  | 302 |
| Andrew Potter     | 08, 10       | 4   | 1   | 0   | 1   | 5   | 0   | 16  |
| Casey Powell      | 99-00, 13    | 26  | 29  | 59  | 88  | 133 | 20  | 115 |
| Johnny Powless    | 12-14        | 50  | 78  | 66  | 144 | 246 | 32  | 130 |
| Neal Powless      | 97           | 2   | 1   | 0   | 1   | 5   | 0   | 2   |
| Jimmy Purves      | 13           | 5   | 1   | 0   | 1   | 4   | 4   | 15  |
| Jack Reid         | 07-08        | 16  | 0   | 4   | 4   | 4   | 63  | 53  |
| Zac Reid          | 15           | 2   | 0   | 0   | 0   | 1   | 0   | 5   |
| Joe Resetarits    | 15           | 7   | 13  | 24  | 27  | 48  | 0   | 21  |
| Matt Riter        | 95-98        | 35  | 28  | 31  | 59  | 75  | 24  | 96  |
| Brock Robertson   | 04           | 5   | 0   | 0   | 0   | 3   | 19  | 3   |
| Jamie Rooney      | 09-10        | 9   | 5   | 3   | 8   | 24  | 6   | 20  |
| Brent Rothfuss    | 98-99        | 4   | 3   | 1   | 4   | 12  | 2   | 9   |
| Ian Rubel         | 11           | 14  | 0   | 1   | 1   | 0   | 12  | 12  |
| Josh Ruys         | 11           | 2   | 0   | 0   | 0   | 0   | 6   | 1   |
| Josh Sanderson    | 98-99        | 9   | 7   | 9   | 16  | 40  | 8   | 27  |
| Shaydon Santos    | 97           | 7   | 2   | 4   | 6   | 6   | 18  | 21  |
| Chris Schiller    | 02-12        | 138 | 49  | 73  | 136 | 153 | 172 | 715 |
| Brad Self         | 12-15        | 68  | 29  | 61  | 90  | 100 | 20  | 447 |
| Scott Self        | 13-15        | 43  | 3   | 12  | 15  | 9   | 30  | 181 |
| Charlie Shoulberg | 98           | 1   | 0   | 0   | 0   | 0   | 0   | 2   |
| Brian Silcott     | 95-96        | 16  | 11  | 3   | 14  | 10  | 10  | 73  |
| Sid Smith         | 10-15        | 91  | 3   | 16  | 19  | 13  | 93  | 382 |
| Tim Soudan        | 95-05        | 125 | 156 | 161 | 317 | 635 | 107 | 665 |
| Andrew Spack      | 09           | 3   | 2   | 0   | 2   | 4   | 2   | 22  |
| Buck Stobart      | 04           | 2   | 0   | 0   | 0   | 0   | 19  | 2   |
| Dallas Squire     | 95           | 3   | 0   | 0   | 0   | 2   | 0   | 5   |
| Kim Squire        | 04           | 10  | 5   | 13  | 18  | 40  | 10  | 43  |
| Jon Sullivan      | 13-15        | 31  | 2   | 6   | 8   | 4   | 26  | 101 |
| D'Arcy Sweet      | 02           | 16  | 18  | 19  | 37  | 62  | 10  | 122 |
| Jeff Tambroni     | 95           | 1   | 0   | 0   | 0   | 0   | 0   | 7   |
| Rodney Tapp       | 02           | 3   | 1   | 1   | 2   | 1   | 2   | 14  |
| Jamie Taylor      | 04           | 1   | 1   | 0   | 1   | 1   | 2   | 0   |
| Daniel Teat       | 97-00        | 42  | 41  | 44  | 85  | 139 | 46  | 158 |
| Mike Thompson     | 14           | 2   | 0   | 0   | 0   | 0   | 0   | 0   |
| Regy Thorpe       | 95-09        | 193 | 5   | 70  | 75  | 41  | 385 | 966 |
| Steve Toll        | 06-10        | 85  | 49  | 93  | 142 | 145 | 32  | 826 |
| Andrew Turner     | 00-05        | 76  | 9   | 43  | 52  | 31  | 185 | 370 |
| Ben VanEvery      | 09           | 3   | 0   | 0   | 0   | 0   | 0   | 0   |

| PLAYER         | SEASONS | GP  | G   | Α   | PTS | SOG   | PIM | LB  |
|----------------|---------|-----|-----|-----|-----|-------|-----|-----|
| Matt Vinc      | 11-15   | 84  | 0   | 18  | 18  | 5     | 0   | 80  |
| Cory Vitarelli | 11-15   | 63  | 109 | 73  | 182 | 355   | 50  | 269 |
| Holdon Vyse    | 11      | 1   | 0   | 0   | 0   | 1     | 0   | 1   |
| Joe Walters    | 09-15   | 88  | 57  | 129 | 186 | 348   | 39  | 196 |
| Bill Warder    | 03      | 1   | 0   | 0   | 0   | 1     | 0   | 4   |
| Phil Wetherup  | 07-09   | 10  | 0   | 1   | 1   | 0     | 2   | 2   |
| Joel White     | 12      | 6   | 0   | 3   | 3   | 4     | 2   | 34  |
| Jeff Wilfong   | 98      | 9   | 16  | 10  | 26  | 42    | 17  | 22  |
| Shawn Wilkins  | 03      | 6   | 1   | 3   | 4   | 13    | 2   | 13  |
| Shawn Williams | 02-11   | 160 | 309 | 492 | 801 | 1,218 | 78  | 742 |
| Aaron Wilson   | 09      | 6   | 9   | 6   | 15  | 53    | 0   | 20  |
| Casey Zaph     | 00-05   | 79  | 23  | 43  | 66  | 66    | 300 | 377 |
| Matt Zash      | 11      | 4   | 0   | 1   | 1   | 0     | 2   | 18  |

<sup>\* -</sup> Only players that appeared in at least one game are listed as playing that season.



# **ALL-TIME PLAYOFF SCORING**

| PLAYER            | SEASONS       | GP | G  | Α  | PTS | SOG | PIM | LB | PLAYER             | SEASONS      | GP | G  | Α  | PTS | SOG | PIM | LB  |
|-------------------|---------------|----|----|----|-----|-----|-----|----|--------------------|--------------|----|----|----|-----|-----|-----|-----|
| Marshall Abrams   | 02-07         | 9  | 0  | 1  | 1   | 2   | 6   | 42 | Rusty Kruger       | 99-01        | 5  | 5  | 5  | 10  | 24  | 8   | 23  |
| Mike Accursi      | 05-07, 11-13  | 14 | 28 | 15 | 43  | 87  | 4   | 45 | Kyle Laverty       | 09, 11-13    | 5  | 0  | 1  | 1   | 2   | 8   | 10  |
| Mac Allen         | 09, 14        | 1  | 0  | 0  | 0   | 1   | 0   | 5  | Brian Lemon        | 95-96        | 3  | 1  | 3  | 4   | 8   | 2   | 8   |
| Yul Baker         | 97            | 2  | 1  | 2  | 3   | 3   | 4   | 6  | Carter Livingstone | 05-06        | 3  | 0  | 0  | 0   | 1   | 2   | 5   |
| Mike Benedict     | 95-97         | 4  | 3  | 0  | 3   | 7   | 6   | 1  | lan Llord          | 13-15        | 13 | 0  | 2  | 2   | 2   | 8   | 20  |
| Aaron Bold        | 11            | 1  | 0  | 0  | 0   | 0   | 0   | 0  | Rex Lyons          | 95-96        | 3  | 5  | 6  | 11  | 11  | 0   | 10  |
| Cam Bomberry      | 96-97         | 3  | 0  | 1  | 1   | 10  | 4   | 12 | Brad MacArthur     | 00-01        | 3  | 1  | 3  | 4   | 6   | 2   | 10  |
| Cory Bomberry     | 98-03         | 10 | 11 | 18 | 29  | 41  | 10  | 42 | Curt Malawsky      | 98-03        | 10 | 19 | 10 | 29  | 52  | 12  | 53  |
| Troy Bonterre     | 09, 11        | 2  | 0  | 0  | 0   | 0   | 0   | 8  | Derek Malawsky     | 02-04        | 5  | 10 | 15 | 25  | 32  | 0   | 37  |
| Mark Burnam       | 95            | 2  | 0  | 1  | 1   | 2   | 4   | 5  | Bobby McBride      | 09           | 1  | 0  | 1  | 1   | 0   | 0   | 5   |
| Tyler Burton      | 11-13         | 7  | 1  | 2  | 3   | 1   | 4   | 22 | Joel McCready      | 13-14        | 5  | 3  | 6  | 9   | 9   | 0   | 4   |
| Pat Campbell      | 02-05         | 1  | 0  | 0  | 0   | 0   | 0   | 0  | Pat McCready       | 97-01, 11-12 | 12 | 1  | 5  | 6   | 10  | 22  | 58  |
| Scott Campbell    | 11-15         | 17 | 1  | 7  | 8   | 9   | 8   | 56 | Randy Mearns       | 95-01        | 11 | 4  | 26 | 30  | 21  | 6   | 76  |
| Sandy Chapman     | 06-07, 09     | 6  | 1  | 0  | 1   | 4   | 6   | 16 | Ken Millin         | 05-07, 09    | 8  | 4  | 6  | 10  | 19  | 2   | 22  |
| Derek Collins     | 96            | 1  | 0  | 0  | 0   | 0   | 0   | 0  | Ryan O'Connor      | 04-05        | 3  | 1  | 7  | 8   | 10  | 0   | 3   |
| Troy Cordingley   | 01            | 1  | 1  | 1  | 2   | 2   | 0   | 3  | Pat O'Toole        | 99-07, 09    | 18 | 1  | 22 | 23  | 2   | 0   | 83  |
| Pat Cougevan      | 02-05, 07     | 10 | 0  | 1  | 1   | 1   | 8   | 23 | Peter Parke        | 95-96        | 3  | 7  | 2  | 9   | 23  | 0   | 11  |
| Ryan Cousins      | 12            | 3  | 1  | 0  | 1   | 1   | 0   | 8  | Steve Penny        | 03-05        | 3  | 0  | 1  | 1   | 4   | 4   | 8   |
| Kevin Dance       | 98-99         | 3  | 0  | 1  | 1   | 0   | 7   | 10 | Craig Point        | 09, 11-15    | 15 | 21 | 17 | 38  | 80  | 4   | 27  |
| Jarrett Davis     | 11-12         | 4  | 2  | 10 | 12  | 10  | 0   | 8  | Casey Powell       | 99-00        | 4  | 4  | 5  | 9   | 13  | 0   | 16  |
| Dan Dawson        | 13-15         | 12 | 15 | 27 | 42  | 51  | 0   | 17 | Johnny Powless     | 12-14        | 12 | 13 | 16 | 29  | 53  | 0   | 20  |
| Paul Dawson       | 13-15         | 13 | 2  | 1  | 3   | 4   | 10  | 33 | Jimmy Purves       | 13           | 3  | 1  | 0  | 1   | 5   | 0   | 9   |
| Steve Dietrich    | 95-01         | 6  | 0  | 6  | 6   | 0   | 0   | 52 | Joe Resetarits     | 15           | 4  | 6  | 0  | 6   | 28  | 0   | 13  |
| Scott Ditzell     | 06-07         | 5  | 0  | 4  | 4   | 3   | 16  | 23 | Matt Riter         | 96-98        | 4  | 3  | 3  | 5   | 8   | 4   | 7   |
| Ted Dowling       | 98-99         | 3  | 7  | 1  | 8   | 19  | 10  | 12 | Jamie Rooney       | 09           | 1  | 1  | 1  | 2   | 2   | 0   | 0   |
| Chris Driscoll    | 95-98, 11     | 7  | 5  | 16 | 21  | 31  | 8   | 23 | Brent Rothfuss     | 98           | 1  | 0  | 0  | 0   | 0   | 2   | 2   |
| Pat Dutton        | 06            | 2  | 2  | 2  | 4   | 4   | 0   | 12 | Ian Rubel          | 11           | 1  | 0  | 0  | 0   | 0   | 0   | 1   |
| Tom Emmick        | 95-96         | 3  | 0  | 0  | 0   | 3   | 2   | 5  | Shaydon Santos     | 97           | 2  | 0  | 2  | 2   | 2   | 4   | 5   |
| Dylan Evans       | 12-15         | 16 | 1  | 5  | 6   | 3   | 9   | 66 | Chris Schiller     | 03-07, 09    | 11 | 5  | 7  | 12  | 15  | 12  | 60  |
| Scott Evans       | 04-07         | 8  | 10 | 19 | 29  | 63  | 11  | 45 | Brad Self          | 12-15        | 16 | 5  | 13 | 18  | 21  | 4   | 91  |
| Shawn Evans       | 06-07, 09, 11 | 7  | 10 | 11 | 21  | 54  | 2   | 61 | Scott Self         | 13-15        | 13 | 1  | 1  | 2   | 7   | 10  | 47  |
| Mark Fietta       | 96-97         | 3  | 1  | 3  | 4   | 5   | 5   | 13 | Brian Silcott      | 95-96        | 3  | 0  | 2  | 2   | 2   | 2   | 10  |
| Bobby Fisher      | 98            | 1  | 0  | 1  | 1   | 1   | 0   | 3  | Sid Smith          | 11-15        | 17 | 0  | 5  | 5   | 3   | 16  | 67  |
| Luke Forget       | 07            | 3  | 0  | 3  | 3   | 1   | 4   | 16 | Tim Soudan         | 95-05        | 16 | 11 | 25 | 36  | 78  | 10  | 72  |
| Gary Gait         | 09            | 1  | 1  | 1  | 2   | 6   | 2   | 4  | Kim Squire         | 04           | 1  | 0  | 0  | 0   | 1   | 0   | 3   |
| Paul Gait         | 95-97         | 5  | 22 | 13 | 35  | 56  | 4   | 26 | Buck Stobart       | 04           | 1  | 0  | 0  | 0   | 0   | 0   | 0   |
| Derek General     | 97-98         | 1  | 0  | 1  | 1   | 0   | 0   | 1  | Jon Sullivan       | 14-15        | 10 | 1  | 2  | 3   | 3   | 0   | 27  |
| Mat Giles         | 04-05         | 3  | 1  | 3  | 4   | 9   | 2   | 6  | D'Arcy Sweet       | 02           | 2  | 1  | 3  | 4   | 10  | 0   | 18  |
| Rory Glaves       | 11-13         | 4  | 0  | 0  | 0   | 0   | 0   | 10 | Daniel Teat        | 97-00        | 7  | 3  | 10 | 13  | 13  | 6   | 28  |
| Angus Goodleaf    | 13-15         | 13 | 0  | 0  | 0   | 0   | 0   | 0  | Regy Thorpe        | 95-07, 09    | 24 | 0  | 12 | 12  | 1   | 55  | 114 |
| John Grant Jr.    | 00-07         | 14 | 47 | 35 | 82  | 197 | 14  | 80 | Steve Toll         | 05-07, 09    | 8  | 8  | 10 | 18  | 16  | 4   | 76  |
| Bill Greer        | 06-07         | 4  | 2  | 3  | 5   | 3   | 10  | 24 | Andrew Turner      | 01-05        | 8  | 2  | 3  | 5   | 3   | 12  | 42  |
| Jordan Hall       | 11, 15        | 5  | 6  | 10 | 16  | 19  | 2   | 22 | Matt Vinc          | 11-15        | 17 | 0  | 1  | 1   | 0   | 2   | 16  |
| Mike Hasen        | 99-06         | 14 | 2  | 15 | 17  | 6   | 20  | 58 | Cory Vitarelli     | 11-15        | 16 | 17 | 14 | 31  | 73  | 18  | 45  |
| Jake Henhawk      | 12            | 3  | 0  | 0  | 0   | 0   | 0   | 0  | Joe Walters        | 09, 12-15    | 16 | 12 | 37 | 49  | 58  | 4   | 22  |
| Jason Henhawk     | 09            | 1  | 1  | 2  | 3   | 3   | 2   | 7  | Shawn Williams     | 02-07, 09    | 13 | 21 | 37 | 58  | 97  | 4   | 58  |
| Stephen Hoar      | 04-07         | 7  | 2  | 8  | 10  | 10  | 4   | 39 | Casey Zaph         | 00-05        | 9  | 0  | 3  | 3   | 5   | 10  | 39  |
| Jeremy Hollenbeck |               | 16 | 7  | 12 | 19  | 30  | 8   | 63 | , ,                |              |    |    |    |     |     |     |     |
| Duane Jacobs      | 95-02         | 13 |    | 22 | 42  | 48  | 12  | 57 |                    |              |    |    |    |     |     |     |     |
| Cody Jamieson     | 11-15         | 15 |    | 41 | 65  | 104 | 4   | 43 |                    |              |    |    |    |     |     |     |     |
| Stephen Keogh     | 12-15         | 15 | 18 | 13 | 31  | 83  | 7   | 44 |                    |              |    |    |    |     |     |     |     |
| Darris Kilgour    | 99            | 2  | 3  | 3  | 6   | 9   | 4   | 5  |                    |              |    |    |    |     |     |     |     |
| Mike Kirk         | 12-15         | 16 | 1  | 3  | 4   | 1   | 8   | 60 |                    |              |    |    |    |     |     |     |     |

# **ROCHESTER KNIGHTHAWKS ALUMNI**

| ADDAMO Marahall    | 2001 02 2002 02 2002 04          | E FILLOTT Dan                                       | 2000                                   | K                   | 2014                           |
|--------------------|----------------------------------|---|--|---------------------|--------------------------------|
| ABRAMS, Marshall   | 2001-02, 2002-03, 2003-04,       | ELLIOTT, Dan  | 2009                                   | KANE, Logan         | 2014                           |
|                    | 2005, 2006, 2007, 2008, 2010     | EVANS, Scott  | 2003-04, 2005, 2006, 2007, 2008,       | KELLY, Anthony      | 2009                           |
| ACCURSI, Mike      | 2005, 2006, 2007, 2011, 2012,    |   | 2010                                   | KEOGH, Stephen      | 2012, 2013, 2014, 2015         |
|                    | 2013, 2014                       | EVANS, Dylan  | 2011, 2012, 2013, 2014, 2015           | KERWICK, Matt       | 1996                           |
| ALLEN, Mac         | 2009, 2010, 2014                 | EVANS, Shawn  | 2006, 2007, 2008, 2009, 2010,          | KILGOUR, Darris     | 1999                           |
| В                  |                                  |   | 2011                                   | KIRK, Mike          | 2012, 2013, 2014, 2015         |
| BAKER, Yul         | 1997                             | EMMICK, Tom   | 1995, 1996, 1997, 1998                 | KRUGER, Rusty       | 1998, 1999, 2000, 2000-01      |
| BATSON, Jamie      | 2012, 2013, 2014, 2015           | F   |  | L                   |                                |
| BENEDICT, Mike     |                                  | FIETTA, Mark  | 1996, 1997                             | LAVERTY, Kyle       | 2009, 2010, 2011, 2012, 2013   |
| ,                  | 1995, 1996, 1997                 |   |  |                     |                                |
| BLANDING, Jim      | 1996                             | FINES, Kevin  | 2010, 2011                             | LAZORE, Andrew      | 2009                           |
| BOLD, Aaron        | 2010, 2011                       | FISHER, Bobby                                       | 1998                                   | LEMON, Brian        | 1995, 1996                     |
| BOMBERRY, Cam      | 1996, 1997, 1998, 1999           | FORGET, Luke  | 2007, 2008                             | LIVINGSTONE, Carter | 2005, 2006                     |
| BONTERRE, Troy     | 2009, 2011                       | G   |  | LOCKWOOD, Charlie   | 1997                           |
| BOMBERRY, Cory     | 1997, 1998, 1999, 2000, 2000-01, | GAIT, Gary  | 2009, 2010, 2011                       | LLORD, lan          | 2013, 2014, 2015               |
| DOLLOUED O I'      | 2001-02, 2002-03, 2010           | GAIT, Paul  | 1995, 1996, 1997                       | LYONS, Matt         | 2008                           |
| BOUCHER, Colin     | 2015                             | GENERAL, Derek                                      | 1996, 1997, 1998, 1999                 | LYONS, Rex          | 1995, 1996                     |
| BOYLE, Brock       | 2009                             | GERRIE, Bill  | 1998                                   | M                   |                                |
| BROWN, David       | 2007, 2008                       | GILES, MAT  | 2003-04, 2005                          | MacARTHUR, Brad     | 1999, 2000, 2000-01            |
| BURKE, Tim         | 2001-02, 2002-03                 | GLAVES, Rory  | 2011, 2012, 2013                       | MacLEOD, Mat        | 2008, 2009                     |
| BURKHOLDER, Andrew | 2006                             | GOODLEAF. Angus                                     | 2013, 2014, 2015                       | MALAWSKY, Curt      | 1998, 1999, 2000, 2000-01,     |
| BURNAM, Mark       | 1995                             | GRANT, John   | 2000, 2000-01, 2001-02,                | IVIALAVVON T, CUIT  | 2001-02, 2000-03               |
| BURTON, Tyler      | 2011, 2012, 2013, 2014           | GNAINT, JUITT                                       | 2002-03, 2003-04, 2005, 2006,          | MALAWSKY, Derek     | 2001-02, 2000-03               |
| BYRNE, Gerry       | 1997                             |   | 2007, 2008, 2010                       | MATTHEWS, Joel      | 2015                           |
| С                  |                                  | GRAY. Anthony                                       |  | ,                   |                                |
|                    | 2001 02 2002 02 2002 04 2005     | - , ,   | 1995                                   | McBRIDE, Bobby      | 2009, 2010                     |
| CAMPBELL, Pat      | 2001-02, 2002-03, 2003-04, 2005  | GREEN, Wenster                                      | 2014                                   | McCREADY, Joel      | 2009, 2010, 2011, 2013, 2014   |
| CAMPBELL, Scott    | 2011, 2012, 2013, 2014, 2015     | GREER, Bill   | 2006, 2007, 2008, 2009                 | McCREADY, Pat       | 1997,1998, 1999, 2000, 2000-01 |
| CARLSEN, Eric      | 2000-01                          | Н   |  | M-LEOD O. d.        | 2011, 2012                     |
| CARMEAN, Tom       | 1999                             | HALL, Jordan  | 2011, 2012, 2015                       | McLEOD, Cody        | 2013                           |
| CECCONI, Dean      | 1999                             | HANFORD, Jamie                                      | 2009                                   | MEAGHER, Bill       | 1995                           |
| CHAPMAN, Sandy     | 2006, 2007, 2008, 2009           | HARASYM, Jon  | 2003-04                                | MEARNS, Randy       | 1995, 1996, 1997, 1998, 1999,  |
| CLEMENTS, Greg     | 1995                             | HASEN, Mike   | 1999, 2000, 2000-01, 2001-02,          | MILLINI I/am        | 2000, 2000-01                  |
| COGAN, Ron         | 2009                             | TITIOLIT, WINCE                                     | 2002-03, 2003-04, 2005, 2006,          | MILLIN, Ken         | 2005, 2006, 2007, 2008, 2009   |
| COLLINS, Derek     | 1996, 2009                       |   | 2007                                   | MIRON, Mike         | 2007                           |
| COLSEY, Roy        | 1996                             | HAWKE, Tom  | 1995                                   | MUTCH, Darren       | 2000-01                        |
| CORDINGLEY, Troy   | 2000-01                          | HENHAWK, Jake                                       | 2010, 2011, 2012, 2013                 | 0                   |                                |
| COUGEVAN, Pat      | 1996, 1998, 2000, 2001-02,       | HENHAWK, Jason                                      | 2009, 2010                             | O'BRIEN, Tim        | 2000, 2012                     |
|                    | 2002-03, 2003-04, 2005, 2006,    | HENRY, Clayton                                      | 1995                                   | O'CONNOR, Ryan      | 2003-04, 2005, 2006            |
| OOLIOINO D         | 2007, 2008, 2009                 | HILL. Alex "Kedoh"                                  | 2012, 2013                             | O'TOOLE, Pat        | 1999, 2000, 2000-01, 2001-02,  |
| COUSINS, Ryan      | 2012                             | HILL, Chandon                                       | 2009, 2011                             | O TOOLL, T dt       | 2002-03, 2003-04, 2005, 2006,  |
| COX, Kevin         | 1998                             | HILL, Dean  | 2009                                   |                     | 2007, 2008, 2009, 2010         |
| CRAWLEY, Grant     | 2006, 2007, 2008                 | HILL, Stu   | 2009                                   |                     | 2001, 2000, 2003, 2010         |
| CROSBIE, Jason     | 2000, 2000-01                    | HILL, Travis  | 2012                                   | P                   |                                |
| CROSWELL, Brian    | 2005, 2006, 2007                 | HOAR, Stephen                                       | 2003-04, 2005, 2006, 2007, 2008        | PARKE, Peter        | 1995,1996                      |
| D                  |                                  | HOLLENBECK, Jeremy                                  | 1995, 1996, 1997, 1998, 1999,          | PAUL, Peter         | 1997                           |
| DANCE, Kevin       | 1998, 1999                       |   | 2000, 2000-01, 2001-02,                | PENNY, Steve        | 2002-03, 2003-04, 2005, 2006   |
| DANOWSKI. Matt     | 2010                             |   | 2002-03, 2003-04                       | POINT, Craig        | 2009, 2010, 2011, 2012, 2013,  |
| DAVIS, Jarrett     | 2011, 2012                       | HOPCROFT, Derek                                     | 2014                                   | •                   | 2014, 2015                     |
| DAWSON, Dan        | 2013, 2014, 2015                 | HUMMEL, Matt  | 2013                                   | POTTER, Andrew      | 2008, 2010                     |
| DAWSON, Paul       | 2013, 2014, 2015                 | HUNT, Ben   | 2000, 2000-01                          | POWELL, Casey       | 1999, 2000                     |
| DIETRICH, Steve    | 1995, 1996, 1997, 1998, 1999,    | HOINI, DOIL   | 2000, 2000 01                          | POWLESS, Johnny     | 2012, 2013, 2014               |
| DIETTHOTI, OLEVE   | 2000, 2000-01                    | J   |  | POWLESS, Neal       | 1997                           |
| DITZELL, Scott     | 2006, 2007, 2008, 2010, 2011     | JACOBS, Duane                                       | 1995, 1996, 1997, 1998, 1999,          | PYCHEL, Justin      | 2015                           |
| DOWLING, Ted       | 1998, 1999                       | -,  | 2000, 2000-01, 2001-02                 |                     |                                |
| DRISCOLL, Chris    | 1995, 1996, 1997, 1998, 1999,    | JACOBS, Peter                                       | 2010                                   | Q                   |                                |
| DI 1130ULL, UIIIIS |                                  | JAMIESON, Cody                                      | 2011, 2012, 2013, 2014, 2015           | QUINN, Corey        | 2000                           |
|                    | 2010, 2011                       | JENNER, Ted   | 2001-02, 2002-03                       |                     |                                |
|                    | 2005, 2006, 2007                 | ,   |  |                     |                                |
| DUTTON, Pat        | , ,                              | JENNINGS Steve                                      | 2002-03 2003-04                        |                     |                                |
| DUTTON, Pat        | ,                                | JENNINGS, Steve                                     | 2002-03, 2003-04<br>2010, 2011         |                     |                                |
| DUTTON, Pat        |                                  | JENNINGS, Steve<br>JOHNSON, Cody<br>JONATHAN, Brier | 2002-03, 2003-04<br>2010, 2011<br>2015 |                     |                                |

# **ROCHESTER KNIGHTHAWKS ALUMNI**



| R                |                        |
|------------------|------------------------|
| REID, Jack       | 2007, 2008             |
| REID, Zac        | 2015                   |
| RESETARITS, Joe  | 2015                   |
| RITER, Matt      | 1995, 1996, 1997, 1998 |
| ROBERTSON, Brock | 2003-04                |
| ROONEY, Jamie    | 2009, 2010             |
| ROTHFUSS, Brent  | 1998, 1999             |
| RUBEL, lan       | 2011                   |
| RUYS. Josh       | 2011                   |

| 1998, 1999                   |
|------------------------------|
| 1997                         |
| 2009                         |
| 2001-02, 2002-03, 2003-04,   |
| 2005, 2006, 2007, 2008, 2009 |
| 2010, 2011, 2012             |
| 2012, 2013, 2014, 2015       |
| 2013, 2014, 2015             |
| 1998                         |
| 1995, 1996                   |
| 2012                         |
|                              |

SMITH, Sid 2010, 2011, 2012, 2013, 2014, SOUDAN, Tim 1995, 1996, 1997, 1998, 1999,

2000, 2000-01, 2001-02, 2002-03, 2003-04, 2005

SPACK, Andrew 2009 SQUIRE, Dallas 1995 SQUIRE, Kim 2003-04 STOBART, Buck 2003-04 SULLIVAN, Jon 2013, 2014, 2015 SWEET, D'Arcy 2001-02

| T               |                               |
|-----------------|-------------------------------|
| TAMBRONI, Jeff  | 1995                          |
| TAPP, Rodney    | 2001-02                       |
| TAYLOR, Jamie   | 2003-04                       |
| TEAT, Daniel    | 1997, 1998, 1999, 2000        |
| THOMPSON, Mikey | 2014                          |
| THORPE, Regy    | 1995, 1996, 1997, 1998, 1999, |
|                 | 2000, 2000-01, 2001-02,       |
|                 | 2002-03, 2003-04, 2005, 2006, |
|                 | 2007, 2008, 2009              |
| TOLL, Steve     | 2005, 2006, 2007, 2008, 2009, |
|                 | 2010                          |
| TURNER, Andrew  | 2000, 2000-01, 2001-02,       |
|                 | 2002-03, 2003-04, 2005        |
| ٧               |                               |

2009

2011, 2012, 2013, 2014, 2015

VanEVERY, Ben

VINC, Matt

| VITARELLI, Cory<br>VYSE, Holdon | 2011, 2012, 2013, 2014, 2015<br>2011 |
|---------------------------------|--------------------------------------|
| W                               |                                      |
| WALTERS, Joe                    | 2009, 2010, 2011, 2012, 2013,        |
|                                 | 2014, 2015                           |
| WARDER, Bill                    | 2002-03                              |
| WETHERUP, Phil                  | 2007, 2008, 2009                     |
| WHITE, Mark                     | 2014                                 |
| WHITE, Joel                     | 2012                                 |
| WILFONG, Jeff                   | 1998                                 |
| WILKINS, Shawn                  | 2002-03                              |
| WILLIAMS, Shawn                 | 2001-02, 2002-03, 2003-04,           |
|                                 | 2005, 2006, 2007, 2008, 2009,        |
|                                 | 2010, 2011                           |
| WILSON, Aaron                   | 2009, 2015                           |
|                                 |                                      |

| L           |                         |
|-------------|-------------------------|
| ZAPH, Casey | 2000, 2000-01, 2001-02, |
|             | 2002-03, 2003-04, 2005  |
| ZASH, Matt  | 2011                    |
|             |                         |

# ALL-TIME DRAFT HISTORY

|   | 2015 NLL DRAFT |         |                |  |          |  |
|---|----------------|---------|----------------|--|----------|--|
|   | Round          | Overall | Player         | School/Team                            | Position |  |
| Ī | 1              | 2       | Graeme Hossack | Lindenwood Univ./Brooklin (MSL)        | Defense  |  |
|   | 1              | 9       | Brad Gillies   | RIT/Oakville Rock (MSL)                | Defense  |  |
|   | 2              | 14      | Derek Searle   | RIT/Kitchener-Waterloo (MSL)           | Defense  |  |
|   | 2              | 16      | Adam Bomberry  | Six Nations (Jr. A)/ Akwesasne (Jr. B) | Defense  |  |
|   | 3              | 26      | John St. John  | Toronto (OLA Jr. A)/Durham (CLax)      | Forward  |  |
|   | 4              | 38      | Greg Longboat  | Six Nations (Jr. A)/Six Nations (MSL)  | Defense  |  |
|   |                |         |                |  |          |  |

## 2014 NLL DRAFT

| Round | Overall | Player            | School/Team                    | Position           |
|-------|---------|-------------------|--------------------------------|--------------------|
| 1     | 2       | Jeremy Noble      | Denver/Orangeville (OLA Jr. A) | Forward            |
| 3     | 27      | Brier Jonathan    | Six Nations (OLA Jr. A)        | Defense            |
| 4     | 37      | lan Martin        | Six Nations (OLA Jr. A)        | Forward            |
| 5     | 46      | Anthony Patterson | Six Nations (OLA Jr. A)        | Defense/Transition |
| 6     | 55      | Zach Williams     | Six Nations (OLA Jr. B)        | Transition         |

#### 2013 NLL DRAFT

| Round | Overall | Player          | School/Team                    | Position           |
|-------|---------|-----------------|--------------------------------|--------------------|
| 3     | 27      | Mark White      | Southern Maine/Brampton (MSL)  | Transition         |
| 4     | 37      | Taylor Northway | Delta (BCJALL)/Coquitlam (WLA) | Defense/Transition |
| 5     | 46      | Zac Reid        | Mercyhurst University          | Transition         |
| 6     | 55      | Brandon Styres  | Six Nations                    | Goalie             |

## 2012 NLL DRAFT

| Round | Overall | Player          | School/Team              | Position   |
|-------|---------|-----------------|--------------------------|------------|
| 3     | 26      | Robbie Campbell | Stony Brook              | Transition |
| 3     | 29      | Cody Hawkins    | Delta Islanders (BCJALL) | Defense    |
| 4     | 38      | Matt Hummel     | Mercyhurst University    | Transition |
| 5     | 26      | Chris Attwood   | Ohsweken Demons (CLax)   | Forward    |
| 6     | 56      | Cody McLeod     | Orangeville (OLA Jr. A)  | Defense    |

# 2011 NLL DRAFT

| Round | Overali | Player           | School/Team                | Position           |
|-------|---------|------------------|----------------------------|--------------------|
| 1     | 2       | Stephen Keogh    | Syracuse/Six Nations (MSL) | Forward            |
| 1     | 5       | Johnny Powless   | Six Nations (OLA Jr. A)    | Forward            |
| 2     | 10      | Joel White       | Syracuse                   | Defense/Transition |
| 3     | 23      | Kyle Andrews     | Brampton (OLA Jr. A)       | Defense            |
| 4     | 32      | Shane Cater      | Six Nations (OLA Jr. A)    | Forward            |
| 5     | 36      | Aaron Tackaberry | Okotoks (Calgary Jr. A)    | Defense/Transition |
| 5     | 40      | Call Kitson      | Brampton (OLA Jr. A)       | Defense            |
| 6     | 45      | Kraig Maracle    | Six Nations (OLA Jr. A)    | Forward            |
| 6     | 49      | Grant Catalino   | Maryland                   | Forward            |
|       |         |                  |                            |                    |

TRADE: Rochester acquired the fifth pick overall from Calgary in a draft day trade that sent Shawn Evans and a first rounder in the 2012 draft to the Roughnecks.

# 2010 NLL DRAFT

| Round | Overall | Player          | School/Team                  | Position           |
|-------|---------|-----------------|------------------------------|--------------------|
| 1     | 1       | Cody Jamieson   | Syracuse/Six Nations (MSL)   | Forward            |
| 1     | 5       | Jarrett Davis   | Bellarmine/Maple Ridge (WLA) | Forward            |
| 1     | 10      | Ryan McClelland | Colgate/Brampton (MSL)       | Defense/Transition |
| 2     | 12      | Josh Ruys       | Burlington (OLA Jr. A)       | Transition         |
| 3     | 24      | Scott Johnston  | Burlington (OLA Jr. A)       | Defense            |
| 5     | 44      | Marty Hill      | Six Nations (OLA Jr. A)      | Transition         |
|       |         |                 |                              |                    |

## 2009 NLL DRAFT

| F | Round | Overall | Player       | School/Team            | Position           |
|---|-------|---------|--------------|------------------------|--------------------|
|   | 1     | 1       | Sid Smith    | Six Nations/Syracuse   | Defense            |
|   | 1     | 2       | Ilija Gajic  | New Westminster/Denver | Forward/Transition |
|   | 3     | 34      | Ryan Hoff    | Notre Dame             | Forward            |
|   | 4     | 47      | Dan Groot    | Maryland               | Forward            |
|   | 6     | 57      | Brandon Corp | Colgate                | Forward            |

#### 2008 NLL DRAFT

| Round | Overall | Player          | School/Team                        | Position   |
|-------|---------|-----------------|------------------------------------|------------|
| 2     | 18      | Joel McCready   | Cornell/St. Catharines (OLA Jr. A) | Transition |
| 3     | 29      | Kyle Guadagnolo | Syracuse                           | Defense    |
| 3     | 30      | Brendan Loftus  | Syracuse                           | Transition |
| 4     | 41      | Jesse Guerin    | Peterborough (OLA Jr. A)           | Forward    |
| 5     | 54      | Logan Kane      | OCC/Six Nations (OLA Jr. A)        | Defense    |
| 6     | 67      | Mitch Nanticoke | Six Nations (OLA Jr. A)            | Forward    |

TRADE: Rochester traded their fifth overall pick in the 2008 NLL Entry Draft, along with defender Stephen Hoar, to the Toronto Rock in exchange for Toronto's first-round selection in the 2009 NLL Entry Draft and forward Aaron Wilson.

# 2007 NLL DRAFT

| Round | Overall          | Player                      | School/Team   | Position   |
|-------|------------------|-----------------------------|---|--|
| 1     | 8                | Mat MacLeod                 | Orangeville (OLA Jr. A)                                     | Forward  |
| 1     | 14               | Andrew Potter               | St. Catharines (OLA Jr. A)                                  | Forward  |
| 5     | 70               | Lucas Miller                | Six Nations (OLA Jr. A)                                     | Defense  |
| 6     | 83               | Chad Amidon                 | Nazareth  | Forward  |
| 6     | 84               | Cody Richardson             | Orangeville (OLA Jr. A)                                     | Forward  |
|       | 1<br>1<br>5<br>6 | 1 8<br>1 14<br>5 70<br>6 83 | 1 14 Andrew Potter<br>5 70 Lucas Miller<br>6 83 Chad Amidon | 1 8 Mat MacLeod Orangeville (OLA Jr. A)<br>1 14 Andrew Potter St. Catharines (OLA Jr. A)<br>5 70 Lucas Miller Six Nations (OLA Jr. A)<br>6 83 Chad Amidon Nazareth |

TRADE: Boston traded the eighth overall selection to Rochester in exchange for Jack Reid and the 28th overall selection.

#### 2006 NLL DRAFT

| Round | Overall | Player         | School/Team                   | Position |
|-------|---------|----------------|-------------------------------|----------|
| 1     | 10      | Jack Reid      | University of Massachusetts   | Defense  |
| 2     | 22      | Ashton McLean  | Elmira College/Brooklin (MSL) | Defense  |
| 3     | 38      | Matt Currie    | Peterborough (OLA Jr. A)      | Defense  |
| 4     | 48      | Greg Gurenlian | Penn State/Rochester (MLL)    | Midfield |
| 5     | 61      | Cory Vitarelli | Peterborough (OLA Jr. A)      | Forward  |
| 6     | 67      | David Lomas    | Six Nations (OLA Jr. A)       | Defense  |
| 6     | 74      | Kyle Hagel     | Oakville (OLA Jr. B)          | Forward  |
| 6     | 75      | Dave Thering   | RIT                           | Forward  |

TRADE: Rochester traded its second-round pick (20th overall) to Portland in exchange for defenseman Luke Forget.

# 2005 NLL DRAFT

| Round | Position |                |                                |         |  |  |  |  |
|-------|----------|----------------|--------------------------------|---------|--|--|--|--|
| 1     | 2        | Shawn Evans    | Bellarmine/Peterborough (MSL)  | Forward |  |  |  |  |
| 2     | 12       | Scott Ditzell  | Syracuse                       | Defense |  |  |  |  |
| 3     | 26       | Jonathan Durno | Brooklin (MSL)                 | Defense |  |  |  |  |
| 4     | 41       | Ryan Dryburgh  | Kitchener-Waterloo (OLA Jr. A) | Goalie  |  |  |  |  |
| 5     | 52       | Greg McIntyre  | Peterborough (OLA Jr. A)       | Forward |  |  |  |  |
|       |          |                |                                |         |  |  |  |  |

# TRADES:

- · Rochester obtained the second overall pick on August 9th in a four-player, one-draft pick deal with the Edmonton Rush. In the trade, the K-Hawks acquired the second overall selection and defenseman Sandy Chapman in exchange for defensemen Andrew Turner, Cam Bergman and Buck Stobart.
- · Rochester traded its second-round pick (22nd overall) to Philadelphia in exchange for forward Andrew Burkholder.
- · Rochester traded its sixth-round pick (60th overall) to Edmonton in exchange for Edmonton's sixth-round pick in the 2006 Entry Draft.
- · Rochester traded its sixth-round pick (64th overall) to Portland in exchange for Portland's sixth-round pick in the 2006 Entry Draft.

# 2004 NLL DRAFT

| Round | Overall | Player        | School/Team             | Position |
|-------|---------|---------------|-------------------------|----------|
| 1     | 8       | Mike Morrison | Brooklin (MSL)          | Forward  |
| 3     | 26      | Sean Lindsay  | Syracuse/Rattlers (MLL) | Forward  |
| 4     | 32      | Danny Walters | Brampton (MSL)          | Goalie   |
| 4     | 37      | Matt Moulson  | Mississauga (MSL)       | Forward  |
| 5     | 49      | T.J. Rogers   | Nazareth                | Forward  |
| 6     | 60      | Justin Wahl   | Nazareth                | Forward  |

TRADE: Rochester traded Derek Malawsky, Brock Robertson, D'Arcy Sweet and its first-overall pick (sixth overall) to the Minnesota Swarm for Mike Accursi, Ken Millin, the eighth overall pick and the fourth-round pick (32nd overall) in the 2004 NLL Draft.

# **ALL-TIME DRAFT HISTORY**

|       |         |                  | 2003 NLL DRAFT              |          |        |         |                    | 1999 NLL DRAFT             |          |
|-------|---------|------------------|-----------------------------|----------|--------|---------|--------------------|----------------------------|----------|
| Round | Overall | Player           | School/Team                 | Position | Round  | Overall | Player             | School/Team                | Position |
| 1     | 5       | Scott Evans      | Delaware                    | Forward  | 1      | 1       | Casey Powell       | Syracuse                   | Attack   |
| 2     | 16      | Buck Stobart     | Victoria (BCLA Jr. A)       | Defense  | 1      | 5       | Brad MacArthur     | Brooklin (MSL)             | Defense  |
| 3     | 26      | Tim Booth        | Hobart                      | Forward  | 2      | 8       | Andrew Turner      | St. Catharines (OLA Jr. A) | Defense  |
| 4     | 32      | Kevin Cassese    | Duke                        | Forward  | 3      | 15      | Anthony Cosmo      | Burnaby (WLA)              | Goalie   |
| 4     | 37      | Solomon Bliss    | Syracuse                    | Defense  | 3      | 19      | Brandon Piccarreto |                            | Forward  |
| 5     | 47      | Jon Sullivan     | St. Catharines (OLA Jr. A)  | Defense  | 4      | 26      | Mike Ferruci       | Harvard                    | Forward  |
| 6     | 57      | Chris Rotelli    | ,                           |          |        | 29      |                    | Port Coquitlam (WLA)       |          |
|       |         |                  | Virginia                    | Forward  | 5      |         | Peter Morgan       |                            | Forward  |
| 7     | 67      | Kevin Eansor     | Rhode Island                | Goalie   | 5      | Comp.   |                    | Maple Ridge (WLA)          | Forward  |
| 8     | 78      | Mike Mollot      | Maryland                    | Forward  | 6      | 40      | Tom Hajek          | St. Catharines (OLA Jr. A) | Forward  |
|       |         |                  |                             |          | 7      | 47      | Ira Vanterpool     | Syracuse                   | Forward  |
|       |         |                  | 2002 NLL DRAFT              |          | 8      | 50      | Jason Gebhardt     | Syracuse                   | Goalie   |
| Round | Overall | Player           | School/Team                 | Position | 8      | 54      | David Robinson     | Orangeville (OLA Jr. A)    | Forward  |
| 1     | 11      | Peter Benedict   | Onondaga (OLA Jr. B)        | Forward  | 9      | 61      | Gary Rosyski       | Brooklin (MSL)             | Forward  |
| 2     | 18      | Ryan Avery       | Burlington (OLA Jr. A)      | Goalie   |        |         |                    |                            |          |
| 2     | 22      | Steve Jennings   | Orangeville (OLA Jr. A)     | Defense  |        |         |                    | 1998 NLL DRAFT             |          |
| 2     | 23      | Stephen Hoar     | Whitby (OLA Jr. A)          | Forward  | Round  | Overall | Plaver             | School/Team                | Position |
| 3     | 32      | John Glatzel     | Syracuse                    | Defense  | 1-W    | 2       | Curt Malawsky      | New Westminster (WLA)      | Attack   |
| 4     | 47      | Cory Graziano    | Toronto (OLA Jr. A)         | Defense  | 2      | 16      | Josh Sanderson     | Orangeville (OLA Jr. A)    | Attack   |
| 5     | 59      | Chad DeBolt      | Notre Dame                  | Forward  | 3      | 24      | Kevin Dance        | 3 ( )                      | Forward  |
|       |         |                  |                             |          |        |         |                    | Brampton (MSL)             |          |
| 6     | 71      | Marvin Barr      | Oshawa (OLA Jr. B)          | Defense  | 4      | 32      | Bob Fisher         | St. Catharines (OLA Jr. A) | Forward  |
| 7     | 83      | Nick Reed        | Toronto (OLA Jr. A)         | Forward  | 5      | 40      | Pat Cougevan       | Syracuse                   | Defense  |
| 8     | 95      | Brandon Cullen   | St. Catharines (OLA Jr. A)  | Forward  | 6      | 48      | Dan Garrett        | Nazareth                   | Forward  |
| 9     | 107     | Asher Flaum      | Syracuse                    | Defense  | 7      | 56      | Phillip Sanderson  | Orangeville (OLA Jr. A)    | Attack   |
|       |         |                  |                             |          | 8      | 64      | Rory Thorpe        | Syracuse                   | Forward  |
|       |         |                  | 2001 NLL DRAFT              |          | 9      | 72      | Matt Kerwick       | Hobart                     | Forward  |
| Round | Overall | Player           | School/Team                 | Position |        |         |                    |                            |          |
| 1     | 11      | Ted Jenner       | Mercyhurst/Victoria (WLA)   | Forward  |        |         | 1                  | 997 MILL DRAFT             |          |
| 2     | 23      | Shawn Wilkins    | RIT                         | Forward  | Round  | Overall | Plaver             | School/Team                | Position |
| 3     | 37      | Eric Wedin       | Johns Hopkins               | Forward  | 1      | 3       | Cory Bomberry      | Six Nations (MSL)          | Attack   |
| 4     | 50      | Paul Sallie      | Gannon University           | Forward  | 2      | 9       | Colin Doyle        | Kitchener (OLA Jr. A)      | Attack   |
| 5     | 63      |                  | ,                           |          |        | 15      | Neal Powless       | ,                          | Attack   |
|       |         | Eric Goodberlet  | Nazareth                    | Forward  | 3      |         |                    | Nazareth                   |          |
| 7     | 89      | Joel Cocarell    | NY Tech                     | Forward  | 4      | 21      | Terry Goetz        | Nazareth                   | Forward  |
| 8     | 97      | Jamie Breslin    | Hobart                      | Forward  | 5      | 27      | Ben Wineburg       | Nazareth                   | Goalie   |
| 8     | 102     |                  | r Le Moyne College          | Forward  |        |         |                    |                            |          |
| 9     | 115     | Dan Stessen      | Syracuse                    | Forward  |        |         |                    | 996 MILL DRAFT             |          |
|       |         |                  |                             |          | Round  | Overall |                    | School/Team                | Position |
|       |         | 20               | 000-01 NLL DRAFT            |          | 1      | 5       | Derek Collins      | Brooklin (MSL)             | Goalie   |
| Round | Overall | Player           | School/Team                 | Position | 2      | 10      | Roy Colsey         | Syracuse                   | Forward  |
| 1     | 8       | Lindsay Plunkett | Burnaby (BCLA Jr. A)        | Attack   | 3      | 15      | John Brady         | RÍT                        | Forward  |
| 2     | 11      | Josh Sims        | Princeton                   | Attack   | 4      | 20      | Mark Fietta        | Syracuse                   | Attack   |
| 2     | 17      | Sean Steinwald   | Cornell                     | Attack   | 5      | 24      | Matt Hunt          | RIT                        | Attack   |
| 3     | 23      |                  | Burlington (OLA Jr. A)      |          | J      | 24      | Mattriunt          | 1111                       | Attack   |
|       |         | Marc Landriault  | J ( )                       | Forward  |        |         |                    | OOF MILL DRAFT             |          |
| 3     | 26      | Scott Urick      | Georgetown                  | Attack   |        |         |                    | 995 MILL DRAFT             | - ·      |
| 4     | 34      | Jeff Franey      | Elmira                      | Attack   | Round  | Overall |                    | School/Team                | Position |
| 4     | 35      | Kevin Howard     | Orangeville (OLA Jr. A)     | Forward  | 1      | 1       | Cam Bomberry       | Nazareth                   | Forward  |
| 5     | 44      | Craig Whipple    | RIT                         | Attack   | 2      | 7       | Dallas Squire      | McMaster                   | Forward  |
| 6     | 53      | Chris Corcoran   | Nazareth                    | Defense  | 3      | 13      | Matt Riter         | Syracuse                   | Forward  |
| 7     | 62      | Patrick Sullivan | Elmira                      | Attack   | 4      | 19      | Jeremy Hollenbeck  | Nazareth                   | Forward  |
| 8     | 71      | Ron Cogan        | Six Nations (OLA Jr. A)     | Defense  | 5      | 25      | Dom Fin            | Syracuse                   | Forward  |
| 9     | 80      | Rick Buza        | Canisius College            | Defense  | · ·    | 20      | DOMETRIC           | Syradade                   | ronvara  |
| 9     | 00      | HICK DUZa        | Carrisius College           | Deletise |        |         | 100E MII           | L SUPPLEMENTAL DRAFT       |          |
|       |         |                  | 2000 NII DDAFT              |          | Danual | Overell |                    |                            | Danisian |
|       | O "     |                  | 2000 NLL DRAFT              | D. 111   | Kound  | Overall |                    | School/Team                | Position |
| Kound | Overall |                  | School/Team                 | Position |        |         | Terry Bullen       | Detroit (MILL)             | Forward  |
| 1     | 1       | John Grant Jr.   | Delaware/Peterborough (MSL) | Forward  |        |         | Steve Dietrich     | Detroit (MILL)             | Goalie   |
| 1     | Supp.   | Ben Hunt         | RIT                         | Attack   |        |         | Chris Driscoll     | Detroit (MILL)             | Forward  |
| 4     | 30      | Billy Serino     | Nazareth                    | Forward  |        |         | Duane Jacobs       | Detroit (MILL)             | Forward  |
| 6     | 46      | Travis Johnson   | RIT                         | Defense  |        |         | Brian Lemon        | Detroit (MILL)             | Forward  |
| 7     | 54      | Joe Tuschong     | RIT                         | Defense  |        |         |                    | ,                          |          |
| 8     | 62      | Chris Nadelen    | Nazareth                    | Forward  |        |         |                    |                            |          |
| 9     | 70      | Marc Heagney     | RIT                         | Forward  |        |         |                    |                            |          |
| 9     | 10      | mare ricagney    | 1111                        | ı olwalu |        |         |                    |                            |          |

# **MEDIA INFORMATION**

# 2016 ROCHESTER KNIGHTHAWKS MEDIA GUIDELINES

# Craig Rybczynski, Director of Communications

Work: (585) 454-HAWK (4295), ext. 3008 Home: (585) 247-4793 Cell: (585) 233-5979 E-Mail: craig.ryb@knighthawks.com

#### REQUESTS

Any lacrosse information pertaining to the Rochester Knighthawks Lacrosse Club should be directed to the K-Hawks public relations department, located at 144 Exchange Blvd., Suite 102; Rochester, NY 14614. The phone number is (585) 454-HAWK (4295). Fax transmissions can be sent to (585) 454-6614.

#### MEDIA PASSES

Season passes are available only to those media members who cover the team on a regular basis. Those who need media credentials for an individual game should contact Craig Rybczynski by 5:00 p.m. the day before a game. Press box seats are filled on a spaceavailable basis. Media credentials will be available two hours before game time.

The media pass gate is located in the atrium lobby of The Blue Cross Arena. Only media members will be allowed in that entrance. All tickets must be left at the Will Call window in the atrium

#### **MEDIA PARKING**

Parking is available in the surface lot on Court Street across from The Blue Cross Arena. There will be no free parking around the building. Television live trucks will be allowed to park on Court Street next to the loading dock and will be able to feed lines into the building for live shots, before and after a game.

#### TV LIVE SHOTS

All requests for pregame television live shots should be coordinated through the Knighthawks public relations department. All requests for a live shot must be made by NOON the day of the game in order to make the necessary player arrangements for the interview.

## PRESS BOX

To reach the press box, go through the double doors located to the right of the ticket window. An elevator to the suite level -- where the press box is located -- is available. Only working media will have access to the press box. The public relations staff will strictly enforce this rule. A meal will be served before each game.

An "unofficial" score sheet will be available in the press box at the conclusion of halftime and at the end of each game; the score sheet will also be distributed in the dressing room after the game. Game notes are prepared each and every game and can be obtained in the press box.

Phone lines and electrical outlets are available in the press box. Please contact the Knighthawks public relations department prior to the game if you have special needs.

#### DRESSING ROOM

Only credentialed media members will be allowed into the dressing rooms. The room will be open 10 minutes after the game ends. Your cooperation is appreciated in maintaining a working atmosphere in the dressing rooms. No still photography will be allowed. The training room and equipment rooms are off-limits to the media.

# HASEN POST-GAME PRESS CONFERENCE

Knighthawks Head Coach Mike Hasen will be available to the media 10 minutes after each game in the press conference room, located directly across the hall from the K-Hawks' dressing room.

# NATIONAL LACROSSE LEAGUE PUBLIC RELATIONS DIRECTORY

## **NLL Office**

Doug Fritts VP of Broadcast Services & Communications 303-575-1906 (0) (212) 764-1390 (Office) (917) 710-8730 (Cell) dfritts@nll.com Jeff Baker Media Relations & Social Media Coordinator

(716) 510-6077 (C)

ibaker@nll.com

# **Buffalo Bandits**

Jordan DeBolt 716-855-4562 (0) 315-521-9824 (C) jordan.debolt@sabres.com

Scott Loffler 716-855-4184 (0) 716-566-8604 (C) Scott.loffler@sabres.com

## **Calgary Roughnecks**

Joanna French 403-571-2201 (0) 403-804-7381 (C) jfrench@calgaryflames.com

Allana Minchau

403-777-5305 (0) 587-999-7417 (C)

aminchau@calgaryflames.com

# **Colorado Mammoth**

Josh Gross 720-352-3484 (C) jgross@pepsicenter.com

Don Sunblade 303-405-6198 (0) 303-884-7318 (C)

dsunblade@pepsicenter.com

# Georgia Swarm

Alec Schimke (651)-785-5577 (C) aschimke@georgiaswarm.com

## **New England Black Wolves**

Bill Tavares 860-862-4073 (0) 860-961-0240 (C) btavares@blackwolves.com

Jen Hildebrand 860-862-4087 (0) 860-961-2245 (C) jhildebrand@blackwolves.com

### Saskatchewan Rush

Brad Kraft (306) 220-9877 (C) brad@saskrush.com Andrea Haughian 780-994-1398 (C)

andrea@saskrush.com

# Rochester Knighthawks

Craig Rybczynski (585) 454-4295 (0) (585) 233-5979 (C)

craig.rybczynski@knighthawks.com

# **Toronto Rock**

Mike Hancock 416-596-3075 (0) 905-875-6353 (C)

mhancock@torontorock.com

Garett Chisholme 416-596-3075 (0) 416-303-0504 (C) gchisholme@torontorock.com

## **Vancouver Stealth**

Brandon Astle 604-455-8865 (0) 604-315-7552 (C)

bastle@langleyeventscentre.com

Jared Harman 604-455-8851 (0) 604-561-5573 (C)

jharman@langleyeventscentre.com



# **MEDIA INFORMATION**

# ROCHESTER MEDIA DIRECTORY PRINT

# **DEMOCRAT & CHRONICLE (Gannett Newspapers)**

55 Exchange Boulevard, Rochester, NY 14614-2003 232-7100

www. democratand chronicle. com

Sports Desk: 258-2447 News Fax: 258-2237

Steve Bradley (Content Strategist): 258-2569

Jeff DiVeronica: 258-2760 Sal Maiorana: 258-2659

## **Batavia News**

2 Apollo Drive, PO BOX 870, Batavia, NY 14020 Sports Desk: (716) 343-8000 ext. 131

## **Cortland Standard**

110 Main Street, Cortland, NY, 13045 (607) 756-5665 Email: sports@cortlandstandard.net

Contact: Tanay Decument

Contact: Taney Beaumont

# **Rochester Business Journal**

45 East Avenue, Suite 500, Rochester, NY 14604

Phone: (585) 546-8303 Email: tadams@rbj.net Contact: Tom Adams

#### **Syracuse Post Standard**

PO BOX 4818, Syracuse, NY 13221

Phone: (315) 470-2151 Contact: Mike Waters

# **Sports and Leisure Magazine**

469 Virginia Street, Buffalo, NY 14202 Contacts: Matthew Young, Bob Conlon

Phone: (716) 876-2738

# **RADIO**

# 105.5 The Team • Genesee Media Corporation

20 Office Park Way, Pittsford, NY 14534

Contact: Ed Trefzger Phone: (585) 335-9369 x206 Contact: Rafael Moscoe Phone: (585) 698-2758

### **WBSU 89.1-FM**

SUNY Brockport - Seymour Union, Brockport, NY 14420

Phone: 395-5626 Contact: Warren Kozireski

# WBEE 92.5-FM, WBZA 98.9-FM, WCMF 96.5-FM, WPXY 97.9-FM, WROC 950-AM

High Falls Studio

70 Commercial Street, Rochester, NY 14614

Phone: 423-2900

Contact: Jeremy Newman, Steve Hausmann, Gene Battaglia

## **WBER 90.5 FM**

2596 Baird Road, Penfield, NY 14526

Phone: 381-4353 Contact: Joe Juisto

#### **iHeartMedia**

# WHAM 1180-AM, Fox Sports 1280-AM, 95.1-FM, The Drive 100.5-FM, Sunny 102.3-FM, 106.7-FM KISS-FM, The Bull 107.3-FM

1700 HSBC Plaza, Rochester, NY 14604

Phone: 454-4884 Contact: John Di Tullio

# **WYSL 1040-AM**

5620 South Lima Road, Avon, NY 14414

Phone: 346-3000 Contact: J.C. Delass

# WXXI 1370-AM, 91.5-FM & 90.3-FM

280 State Street, PO Box 30021, Rochester NY 14603-3021

Phone: 325-7500 & 258-0200 Email: newsroom@wxxi.org Contact: Peter Iglinski

## WZNE 94.1-FM, WFKL 93.3-FM, WRMM 101.3-FM

Stephens Media Group

28 East Main Street, Rochester, NY 14614

Phone: 399-5731

# **TELEVISION**

# WROC TV-8 (CBS)

201 Humboldt Street, Rochester, NY 14610-1093

288-8400

Sports Phone: 288-2186

Contacts: John Kucko (Sports Director), Thad Brown, Prescott Rossi

# WHEC TV-10 (NBC)

191 East Avenue, Rochester, NY 14610

546-5670

Sports Phone: 262-6236 Contacts: Justin Granit

# 13WHAM-TV (ABC) and WUHF TV-31 (FOX)

4225 W. Henrietta Road, Rochester, NY 14623

334-8700

Sports Phone: 334-8743

Contacts: Mike Catalana (Sports Director), Jon Doss, Toby Motyka

# TIME WARNER CABLE (Sports)

71 Mt. Hope Avenue, Rochester, NY 14620

756-2424

Sports Phone: 756-1561

Contacts: Tom Carroll (Sports Director), Kevin Carroll, Bob Gosney, Andy Young

# TIME WARNER CABLE SPORTSCHANNEL

71 Mt. Hope Avenue, Rochester, NY 14620

756-2424

Phone: 756-1127 Contact: Steve Arvan

# **MEDIA INFORMATION**



# WBGT-TV (My 18)

1320 Buffalo Rd, Suite 111, Rochester, NY 14624

Phone: 235-1870 Email: info@wbgttv.com Contact: D.J. Schimizzi

# **WXXI**

280 State Street, Rochester, NY 14603

Phone: 325-7500

Email: newsroom@wxxi.org Contact: Peter Inglinski

# **NATIONAL MEDIA**

## **ASSOCIATED PRESS**

Headquarters • 450 W. 33rd St., New York, NY 10001 Phone: (212) 621-1500

Email: sportstats@ap.org

# **CANADIAN PRESS**

36 King Street, East, Third Floor, Toronto, Ontario M5C 2L9

Sports Phone: (416) 507-2154 Email: sports@cp.org

# **GULF SPORTS RADIO NETWORK**

Paul Gallant 341 Strong Street, Summerside, PEI Canada, C1N1L4 Sports Phone: (902) 888-3460 Email: gulfsports@eastlink.ca

# IN LAX WE TRUST

Marisa Ingemi Website: www.inlaxwetrust.com Email: WeTrust@gmail.com

# **INSIDE LACROSSE**

621 East Pratt St., Ste. 200, Baltimore, MD 21202 Phone: 410-369-0730

Website: www.insidelacrosse.com

# **JUST LACROSSE**

Website: www.justlacrosse.com Contact: Dennis Pettit

# **LAX POWER**


Website: www.laxpower.com Email: dan@laxpower.com Contact: Dan Larsen

# **OURSPORTS CENTRAL**

Email: staff@oursportscentral.com

# THE LACROSSE JOURNAL

Website: www.thelacrossejournal.com Email: editor@thelacrossejournal.com



# **MEDIA INFORMATION NOTES**

