



PROJEY







PRUJOY



COMING OF AG

2016 MEDIA GUIDE

TEAM INFORMATION



ARENA

Pepsi Center 1000 Chopper Circle Denver, CO 80204 Phone: 303.405.1100 Fax: 720.931.2022 www.PepsiCenter.com

TEAM INFORMATION

Home Floor: HealthONE Field at Pepsi Center

Capacity: 18,007

Floor Dimensions: 200' x 85'

Colors: Burgundy, Black, Silver and White

Founded: 1987 (Relocated from Washington D.C. in 2003)

Press Box Location: West Side, Level P



2016 SCHEDULE



Date	Time	Opponent	Home/Away	TV Info
Friday, Jan. 1	7:30PM	Georgia	Home	Altitude
Saturday, Jan. 9	5:30PM	Rochester	Away	Altitude (1/11 at 8:00PM)
Saturday, Jan. 16	7:00PM	Buffalo	Home	Altitude 2
Saturday, Jan. 23	8:00PM	Vancouver	Away	Altitude (1/24 at 10:00PM)
Friday, Jan. 29	6:30PM	Saskatchewan	Away	Altitude (1/30 at 8:30PM)
Saturday, Feb. 6	8:00PM	Vancouver	Away	Altitude 2
Thursday, Feb. 11	7:30PM	Saskatchewan	Home	Altitude 2
Saturday, Feb. 13	7:00PM	Calgary	Away	Altitude
Saturday, Feb. 27	3:00PM	Vancouver	Home	Altitude
Saturday, Mar. 5	7:00PM	New England	Home	Altitude
Saturday, Mar. 19	7:00PM	Calgary	Away	Altitude 2
Saturday, Mar. 26	7:00PM	Calgary	Home	Altitude
Saturday, Apr. 2	5:00PM	New England	Away	Altitude (4/3 at 10:00PM)
Sunday, Apr. 10	12:05PM	Georgia	Away	Altitude (4/11 at 8:00PM)
Friday, Apr. 15	7:30PM	Saskatchewan	Home	Altitude
Saturday, Apr. 16	7:30PM	Saskatchewan	Away	Altitude (4/17 at 10:00PM)
Saturday, Apr. 23	7:00PM	Toronto	Home	Altitude
Friday, Apr. 29	7:30PM	Vancouver	Home	Altitude

All Times Mountain.

Dates, times and broadcast schedules subject to change without notice.

STAFF DIRECTORY



EXECUTIVE STAFF

LALGUTIVE JITTI	
Owner	E. Stanley Kroenke
President & CEO, Kroenke Sports & Entertainment (KSE)	Jim Martin
Executive Vice President & Chief Operating Officer, KSE	Matt Hutchings
Executive Vice President & Chief Financial Officer, KSE	Bruce Glazer
Executive Vice President & Chief Marketing Officer, KSE	Tom Philand
Executive Vice President & General Counsel, KSE	Stephen L. Stieneker
President, Altitude Sports & Entertainment	Ben Boylan
Senior Vice President of Partnership Marketing	Ryan Brach
Senior Vice President and Chief Ticketing Officer	David Burke
President, General Manager & Governor	Steve Govett
Assistant General Manager	Don Sunblade
Director of Player Personnel	Dan Carey
Vice President, Business Operations & Alternate Governor	Josh Gross
COACHING STAFF	
Coach	Pat Coyle
Coach	Chris Gill
Coach	Dan Stroup
Performance Coach	Dr. Ken Szarka
Head of Sports Performance	Joel Raether
MEDICAL STAFF	
	M. J. 7
Athletic Trainer	
Team Doctor	•
Team Doctor	
Team Dentist	•
Massage Therapist	
Massage Therapist	Jamey Nalezinek
COMMUNICATIONS	
Senior Director, Marketing	Adam Becker
Media & Public Relations	

Marketing & Promotions CoordinatorMeredith Lavery





E. STANLEY KROENKE OWNER

Mr. E. Stanley Kroenke became owner of the Colorado Mammoth on July 9, 2002. Under his leadership the Mammoth has become the model franchise in the National Lacrosse League. The team has qualified for the playoffs in 12 of its 13 seasons, and won the Champion's Cup in 2006.

Colorado has led the league in attendance seven times - including 2015- and was the runner-up in its other six seasons. The Mammoth has averaged

more than 16,000 fans per game in its history, and hosted the NLL All-Star Game in 2004 and 2009. Team president & general manager Steve Govett was the NLL's Executive of the Year in 2004. Four other employees have garnered executive acknowledgement from the league office.

Kroenke's tenure as owner of the Denver Nuggets has included a streak of 10 consecutive seasons in the NBA playoffs, a feat only accomplished by one other team in that span. Since purchasing the team in 2000, Kroenke has overseen two Executive of the Year winners as well as one Coach of the Year award. The Nuggets have also enjoyed the most successful five-year span (2006-2011) in franchise history, boasting an all-time team-best 15-game winning streak (March 2013) and posting a franchise-record for home wins in the regular season with 38 in 2012-2013.

The Colorado Avalanche, also under Kroenke's ownership, remain one of the most accomplished hockey clubs in the NHL. In the team's first season under his ownership (2000), the Avalanche hosted the NHL All-Star Game, won the Presidents' Trophy, and defeated the New Jersey Devils to win the Stanley Cup (2001), the second in franchise history (1996). The Avalanche have won four division championships under Kroenke's watch, and during his first five years of ownership they sold out every home game and went on to post an NHL-record 487 consecutive game sellout streak.

Off the field, one of Kroenke's primary focuses has been the Colorado community. More than \$16 million in contributions have been made to Colorado charities through Kroenke Sports Charities. The Mammoth is a strong advocate of youth lacrosse in the State of Colorado, and the team's efforts have played a significant role in introducing lacrosse to those who were previously unexposed.

Kroenke Sports & Entertainment, Kroenke's Denver-based company, also owns Major League Soccer's Colorado Rapids. In 2007 and 2015 the Rapids hosted the MLS All-Star Game, and in 2010 they won the MLS Cup Championship and were honored at the White House for their achievement.

In June 2011, Kroenke became the majority shareholder of Arsenal FC, the storied English Premier League football club. The St. Louis Rams won the Super Bowl in 2000 while Mr. Kroenke was a co-owner; he became the team's principal owner in August 2010.

Overall, the Mammoth, Nuggets, Avalanche and Rapids have made 37 playoff appearances, won three league championships and hosted six All-Star Games since 2000-01. Arsenal recently won the 2014 FA Cup and has qualified for the Champions League in 17 consecutive seasons.

In addition to his success as an owner, Kroenke has been an innovator in television programming. In September 2004, Kroenke launched Altitude Sports & Entertainment, a 24-hour regional television network that is the broadcast home for the Mammoth, Nuggets, Avalanche and Rapids. Altitude also airs professional, collegiate and high school sporting events throughout the Rocky Mountain region. KSE acquired the Outdoor Channel in May 2013. The independent cable network is received by nearly 40 million U.S. households, making it the largest outdoor TV footprint in the country.

In 2014 KSE added to its outdoor media holdings with the acquisition of Sportsman Channel, which reaches more than 36 million U.S. households, along with a number of well-known outdoor enthusiast print and digital publications. KSE also owned a 50-percent stake in the World Fishing Network since 2011, but in June 2015 purchased the remaining interest and now owns 100% of the network. It added to its media assets in October 2015 by purchasing Denver radio stations KIMN-FM 100.3, KXKL-FM 105.1 and KWOF-FM 92.5.

Pepsi Center, a KSE-owned facility and the largest indoor arena, event center and concert venue in Colorado, is the home arena for the Mammoth, Nuggets and Avalanche, seating 18,007 fans for lacrosse and hockey, and 19,155 for basketball.

On April 7, 2007, KSE opened Dick's Sporting Goods Park, one of the largest sports complexes in the world. It played host to the 2014 FIL World Lacrosse Championships. The state-of-the-art sports facility sits on more than 160 acres in Commerce City, CO, and seats 18,000 fans for field sports and up to 27,000 for concerts. KSE also owns the Paramount Theatre, a historic landmark in downtown Denver, and through Peak Entertainment, LLC, a joint venture between KSE and AEG Live Rocky Mountains, co-manages 1STBANK Center in Broomfield, CO, a multi-use arena accommodating up to 6,500 people for a variety of events. Pepsi Center, the Paramount Theatre and 1STBANK Center are home to more than 300 events annually, including world renowned acts such as Garth Brooks, U2, Madonna, Taylor Swift, Phish, Aerosmith and Bruce Springsteen.

Kroenke's enthusiasm and vision ensure that Denver will continue to be the top entertainment destination in the Rocky Mountain region for generations to come. Local media outlets have consistently named Kroenke one of the most significant people in the Denver arts and entertainment community, saying "no other person entertains more people more often."

Kroenke is chairman and owner of The Kroenke Group, a private real estate investment and development company with properties located throughout the United States and Canada. Over the past four decades, he has built a reputation as one of the nation's leading real estate developers.

A member of the Missouri Sports Hall of Fame, Kroenke holds undergraduate and graduate degrees from the University of Missouri. In addition to their son Josh, who is President and Governor of the Nuggets and Avalanche, Stan and his wife, Ann, have a daughter, Whitney, an award-winning documentary film producer.

KSE EXECUTIVE STAFF





JIM MARTIN PRESIDENT & CEO - KROENKE SPORTS & ENTERTAINMENT (KSE)

Jim Martin became President and CEO of Kroenke Sports & Entertainment in November of 2010. Martin oversees KSE business and venue operations. KSE owns and operates the Denver Nuggets, Colorado Avalanche, Colorado Rapids, and Colorado Mammoth professional sports teams, the Pepsi Center, Dick's Sporting Goods Park, and Paramount Theatre sports and entertainment venues, the Altitude Sports & Entertainment regional television network, the Outdoor Channel, as well as various additional affiliated and related businesses.

Martin first joined Kroenke Sports as President of Altitude Sports & Entertainment following successful stints at a number of major media companies. In the mid-1990s, he was the first Chief Operating Officer of FOX Sports Net, overseeing all aspects of that network's launch and operation. He was subsequently promoted to Executive Vice President, Head of Business Operations for FOX/

Liberty Networks, which built, owned and operated a number of regional and national sports and entertainment television networks.

Prior to joining FOX, Martin was President of Regional Network Operations for Liberty Sports, managing Liberty Media Corporation's owned-and-operated regional networks and other sports network investments. Martin was Vice President and Chief Operating Officer of Liberty Media Corporation from 1991 through 1994.

A 1977 graduate of the University of Wyoming with a Bachelor of Science degree in Accounting, Martin graduated from the University of Notre Dame Law School in 1980. Martin currently serves on the Gold Crown Foundation and the Visit Denver Board of Directors. He also serves on the Arsenal Broadband board. Martin and his wife have three grown children and are long-time Colorado residents.



MATT HUTCHINGS EXECUTIVE VICE PRESIDENT & CHIEF OPERATING OFFICER — KSF

Matt Hutchings returned to Denver and to Kroenke Sports & Entertainment in October 2013, as the Chief Operating Officer and Executive Vice President for the integrated sports and entertainment organization.

Prior to his return to KSE, Hutchings spent two years as President and General Manager of the new regional sports network, Comcast SportsNet Houston. CSN Houston launched in October 2012, is a joint partnership of the Houston Astros, Houston Rockets and NBC Sports. The 24/7 sports network broadcasted to a five state region, Texas, Louisiana, Arkansas, Oklahoma and parts of New Mexico. The network is the home of the Rockets, Astros and Houston Dynamo, and select collegiate, high school and other events from the region, as well as national programming from NBC Sports. Starting in December 2011, Hutchings built his team of 125 plus staff as well as the build out of their new 32,000 sq. ft. broadcast center in downtown Houston.

The CSNH position was Hutchings return to Houston following 8 years in Denver as President and CEO of Altitude Sports & Entertainment, owned by Kroenke Sports & Entertainment, of which Hutchings was also an Executive Vice President. Altitude, launched in 2004 by Stan Kroenke, is the 10-state regional sports network home of the Denver Nuggets, Colorado Avalanche, Colorado Rapids and Colorado Mammoth. Hired originally as the COO, Hutchings helped build the Altitude team and facilities from the start and helped lead Altitude to one of the preeminent regional sports networks in the United States today.

From 1997 to 2004, Hutchings was President and CEO of Texas based, HMG International, a global creative services and advertising firm, specializing in programming development and distribution to television networks world-wide.

Launching sports networks is nothing new for Hutchings. From 1991 to 1997, he helped launch two of the world's first and largest multi-continent and multi- channel distribution platforms. Starting in 1991, Hutchings moved his wife and two young children to Hong Kong to be part of the launch team for STAR TV Asia. Originally five networks, of which Prime Sports was one, STAR launched to 39 countries in three languages. Hutchings was the Director of Operations and a Producer / Director for STAR. In late 1993, he was recruited by ESPN International to help launch their Middle Eastern / North African partnership, Orbit Satellite and Television Radio Network, and be ESPN's General Manager and Executive Producer. Within three months Hutchings was promoted to VP of Programming and Production, and ultimately SVP, overseeing the launch and operation of 22 television channels and 12 radio channels. With his production and creative teams, Hutchings won numerous broadcast accolades and awards.

Starting as a contract production and operations staff member in 1983, then moving to full-time in 1987, Hutchings worked for then Home Sports Entertainment (today Fox Sports Southwest) until 1991. Beginning as a contractor on production trucks covering the Astros, Rockets and schools of the old South West Conference for HSE, Hutchings rose to Director of On-Air Operations for SportsCom (HSE's operations partner) helping in the launch and management of six sports networks originating from their Houston based facility.

Graduating from Texas A&M with degrees in both Psychology and Sociology in 1987, Hutchings then attended graduate school at the University of Houston.

An award winning Producer and Director, he has won several Emmy's, Telly's, Pro-Max Awards and other broadcast industry recognitions.

KSE EXECUTIVE STAFF



From 2007 to 2011, at the request of the Colorado National Guard and United States Army / Department of Defense, along with his producing partner, Hutchings traveled to Iraq four times and Afghanistan once to embed with and produce documentaries on deployed elements of the National Guard and United States Army. The DOD also enlisted Hutchings and his partner to train over 60 Iraqi journalists in Southern Iraq.

Hutchings is also involved in youth sports, over the years serving as a coach and president of several sports related booster clubs. He is currently on the selection committee for the Texas Sports Hall of Fame.

Hutchings is married to his high school sweetheart. They have four children.



BRUCE GLAZER EXECUTIVE VICE PRESIDENT & CHIEF FINANCIAL OFFICER - KSE

Bruce Glazer was promoted to Executive Vice President and Chief Financial Officer of Kroenke Sports & Entertainment in November of 2010. Glazer oversees KSE's finance, risk management and internal audit departments.

Since 2004, Glazer has served as Executive Vice President and CFO of Altitude Sports & Entertainment and directed the KSE internal audit department. In addition to his work with Altitude, Glazer has assisted in the management of resort, ranch and vineyard investments owned by KSE founder Stan Kroenke.

Glazer joined KSE after more than 10 years at food processing giant, ConAgra Foods, Inc., where he held numerous senior

financial positions within the company's various protein divisions including CFO of Monfort Beef Company. His responsibilities included all financial matters related to strategic planning, mergers and acquisitions, operations and information systems.

Prior to ConAgra, Glazer worked at accounting firm Ernst & Young and lowa-based Master Manufacturing Co. A 1980 graduate of the University of Colorado with a Bachelor of Science degree in Accounting, Glazer is a member of the American Institute of Certified Public Accountants and the Colorado Society of Certified Public Accountants. Glazer is a board member of Temple Emanuel. He and his family reside in Denver.



TOM PHILAND EXECUTIVE VICE PRESIDENT AND CHIEF MARKETING OFFICER - KSE

Tom Philand was promoted to Executive Vice President and Chief Marketing Officer for Kroenke Sports & Entertainment in October of 2013. Philand oversees all sales and sponsorship departments for KSE which includes the Denver Nuggets, Colorado Avalanche, Colorado Mammoth, Pepsi Center, Dick's Sporting Goods Park and the Paramount Theatre. Additionally, Philand oversees all sales and marketing for Altitude Sports & Entertainment, the regional sports network that is home for all team broadcasts.

During his tenure, Philand served as a Senior Vice President for KSE, directing sponsorship sales for KSE and media sales for

Altitude Sports. Additionally, he served as Senior Vice President of Advertising Sales and Marketing for Altitude from the launch of the network in 2004 through 2011, and before that as Senior Vice President of Sales and Marketing for KSE from 2000 through 2003.

Prior to joining KSE, Philand was Director of Marketing at The Denver Post.

Born in Glasgow, Scotland, Philand graduated from the University of Colorado Boulder. Philand, his wife, and son reside in Denver.



STEPHEN L. STIENEKER EXECUTIVE VICE PRESIDENT AND GENERAL COUNSEL - KSE

Stephen Stieneker joined Kroenke Sports & Entertainment in 2005 as Vice President and General Counsel. He was promoted to Senior Vice President in 2011 and to his current position in 2013.

During his time with the company, Stieneker has managed the legal affairs of KSE and its family of sports teams while also working closely with several other Kroenke-owned businesses. He played a crucial role in KSE bringing the 2008 Democratic National Convention to Denver and Pepsi Center; opening 1st Bank Center; acquiring The Outdoor Channel and World Fishing Network; and

brokering the deal for the Pepsi Center's new state-of-the-art center hung scoreboard. Stieneker also oversees KSE's Human Resources and Risk Management departments.

Stieneker holds a BS in Economics from Virginia Tech and a JD from the University of Virginia School of Law. Prior to joining KSE, he worked for Janus Capital Group as Assistant General Counsel, Vice President of Public Affairs and Chief Administrative Officer of Investments.

He resides in Denver with his wife and three children.

KSE EXECUTIVE STAFF





BEN BOYLAN PRESIDENT OF ALTITUDE SPORTS & ENTERTAINMENT

Ben Boylan, President of Altitude Sports & Entertainment, has been with Altitude Sports since the launch of the network in 2004. Boylan oversees the sponsorship media sales for Altitude Sports including creating sales packages and overseeing all Directors of Sales. Boylan started with Altitude as the network's local sales manager in 2004 and was promoted to general sales manager. then later VP of Sales.

Prior to joining Altitude Sports, Boylan started his career in promotions for KOA Radio, followed by talk show producer, before moving on to Ad Sales. Boylan then moved on to Prime Sports Net as an account Executive, which later turned in Fox Sports Network. He was promoted to Local Sales Manager and then National Sales Manager in his 13 years at Fox. Boylan has a degree in Mass Communications from the University of Denver. He lives in Denver with his wife and two sons.



RYAN BRACH SENIOR VICE PRESIDENT OF PARTNERSHIP MARKETING

Ryan Brach was named Senior Vice President of Partnership Marketing in December, 2012. In this role, he oversees all corporate partnerships with the Denver Nuggets, Colorado Avalanche, Colorado Mammoth and Colorado Rapids. Additionally, Brach also manages all corporate partnerships with KSE's three venues; Pepsi Center, Dick's Sporting Goods Park and the Paramount Theater.

He comes to Denver after serving as the Senior Vice President of Business Development and Broadcasting for the Portland Timbers (MLS) for the past eight seasons, and was awarded the 2011 Major League Soccer Corporate Partnership Executive of the Year. Prior to his time in Portland, Brach held the position of Corporate Sales Manager for the Sacramento Kings (NBA). Brach joined the KSE team with over 17 years of sports industry experience.

Originally from Morgan Hill, California, Brach graduated from the University of San Diego. Brach now resides in Denver with his wife and 3 children.



DAVID BURKE SENIOR VICE PRESIDENT AND CHIEF TICKETING OFFICER

David Burke joined KSE in 2013 and has been instrumental in enhancing the fan ticketing experience while also helping to bring the 2015 Major League Soccer All-Star Game to Colorado this summer and the 2016 NHL outdoor game against the rival Detroit Red Wings to Coors Field.

Burke is responsible for developing and implementing ticket sales and service strategies, and managing ticket operations, for all of KSE's professional teams, including building and developing department staff and structure.

Prior to joining KSE, Burke was President of the Houston Aeros, the American Hockey League affiliate of the NHL's Minnesota Wild, where he was in charge of day-to-day business operations. From

2007 to 2011, prior to working for the Aeros, Burke was Vice President of Ticket Sales and Service for the Phoenix Coyotes and Jobing.com Arena, where he managed all luxury suite sales, premium seat sales, and ticket sales and service for the Coyotes and their arena. He also served as Director of Season Ticket Sales for the NBA's Charlotte Bobcats, who ranked in the league's top five in new season tickets sales in 2007.

Raised in Houston, TX and a graduate of the College of Charleston, Burke began his work in professional sports in 2003 with the Dallas Stars, later joining the New Orleans Hornets and helping the club through its temporary relocation to Oklahoma City after Hurricane Katrina.

EXECUTIVE STAFF





STEVE GOVETT PRESIDENT, GENERAL MANAGER & GOVERNOR

Steve Govett, in his 14th season at the helm of the Colorado Mammoth organization, was instrumental in bringing the National Lacrosse League and the former Washington Power franchise to Colorado. Having spent time with the franchise in Washington, Govett has been able to build and maintain one of the most talented rosters and successful franchises in the NLL in his 13-plus years in Denver.

Under Govett's leadership, the Mammoth has won three division titles, made 12 playoff appearances and captured the 2006 NLL championship. The Mammoth has led the league in attendance seven times (including the 2015 season), helping to grow downtown Denver's sports and entertainment economy. The team also has made a positive impact on area youth with various charitable donations and community outreach programs, including player clinics, school appearances and hospital visits.

In the fall of 2012, Govett was named the Vice President of New Business Development for Kroenke Sports & Entertainment. He is responsible to lead the evaluation, analysis and development of potential new business ventures for KSE.

In his early days as an executive, after two successful seasons as General Manager of the Philadelphia Wings, Govett joined the newly-formed Washington franchise as president and general manager in 2001. Govett led the Power to two winning seasons, the NLL semifinals in 2001 and 2002, and the East Division title in 2002 before the franchise relocated to Denver.

After the Mammoth compiled a league-best 13-3 record in 2004, Govett was named the NLL's Executive of the Year. Govett works closely with the NLL Commissioner to ensure the long-term vitality

of the league and its teams, and serves as the NLL's Chairman of the Board of Governors. A member of the league's properties and expansion committees, Govett was general manager of Canada's gold-medal-winning team at the 2007 world indoor championship, and served on the staff of the 2006 Team Canada Outdoor team. In 2014, he helped assemble a roster that claimed gold in the 2014 FIL World Lacrosse Championships at Dick's Sporting Goods Park.

In October of 2009, Govett and his staff were instrumental in the creation of the NLL All-Star Series in Melbourne, Australia. After three years of planning and preparation, 32 NLL players made their way to Melbourne to compete in a two game series at Hisense Arena, home of the Australian Open.

Govett was a physical presence for the Philadelphia Wings from 1994-1998, collecting 26 goals, 23 assists and 115 penalty minutes in 36 regular-season games. During his five-year career, the Wings won three league championships (1994, 1995 and 1998). In 1999, Govett took the next step in his career when he combined his extensive lacrosse experience with his professional expertise. The result was a seasoned executive — the new Wings' general manager.

A native of Burnaby, British Columbia, Govett maintains dual citizenship in Canada and the United States, where he took the oath of citizenship on March 24, 2005. Govett will be inducted into the Burnaby Sports Hall of Fame in February 2016.

An avid golfer and youth lacrosse advocate, he and his wife, Eileen, reside in Highlands Ranch, CO, with their two children, Mackenzie and Jake.





DON SUNBLADE ASSISTANT GENERAL MANAGER

Don Sunblade, in his 12th year with the team, was promoted to Assistant General Manager on December 1, 2014. He has significant team responsibilities including salary-cap management and player personnel coordination and scheduling. Sunblade attended Metropolitan State University of Denver where he majored in sports industry operations and minored in marketing. Before graduating in 2005, he interned for the perennially-powerful Metro State men's basketball team, helping design and implement a

marketing plan as well as assisting in game entertainment.

While attending college, Sunblade saw the Mammoth's first open tryout and immediately became a lacrosse fan. He interned with the Mammoth during the 2005 season before being hired later that year to assist the general manager and handle many of the team's day-to-day operations. Sunblade is a Colorado native and lives in Lakewood with his wife, Rachel, and their sons, Jackson, Ryan and Casen.



DAN CAREY DIRECTOR OF PLAYER PERSONNEL

Dan Carey joined the Colorado Mammoth front office as Director of Player Personnel on October 20, 2015 after serving as the team's Head Eastern Scout. A fan-favorite during his playing days, Carey was the Mammoth's first-round selection in the 2005 NLL Entry Draft. He was a member of the 2006 NLL All-Rookie Team and won the Champion's Cup in his first pro season.

Carey was a three-time all-star (2006-2008) and won the league's Sportsmanship Award in 2008. That year, he co-founded the Mammoth's Sticks for Schools program and curriculum that taught basic fundamentals to elementary school students.

A national champion at the collegiate level (Herkimer County Community College, 2003) and in Canada, winning the Mann Cup

with the Peterborough Lakers in 2004, 2006 and 2007, Carey won a world championship with Team Canada in the 2007 World Indoor Lacrosse Championship.

More recently, Carey earned bachelor's degrees in history and education. He was a teacher and varsity lacrosse coach at the renowned school, The Hill Academy, for two years before relocating to Colorado with his wife, Lisa, and their daughter, Nina.

Carey oversees all collegiate, club and professional scouting activities and operations for the Mammoth, and works closely with the coaching staff and team management to address the team's greatest on-field needs.



JOSH GROSS VICE PRESIDENT, BUSINESS OPERATIONS & ALTERNATE GOVERNOR

Josh Gross is in his 12th season with the Colorado Mammoth and assumed the role of Vice President, Business Operations for the Mammoth and NDP Championships in 2014. The Bridgewater, N.J. native began with the organization as the team's sideline reporter on radio broadcasts in 2005. He continued as play-by-play announcer on the internet and radio, and then called games on Altitude Sports & Entertainment from 2007–2014.

Gross oversees the team's daily business operations while connecting departments within KSE to ensure consistent messaging and information-sharing, all with the goal of providing a superior fan experience. His work includes growing the Mammoth brand in the marketplace while leading the team's public and media relations efforts and fan development and community outreach initiatives. He also serves as the Mammoth's Alternate Governor on the National Lacrosse League's Board of Governors, and is a member of the league's Properties Committee.

Under Gross' leadership, NDP Championships has expanded from a lacrosse tournament company into a full-scale event management leader that produces events at the local, regional and national levels. He also co-founded NDP Custom Apparel, a division that customizes and embellishes event-branded garments.

After graduating magna cum laude with a broadcast journalism degree from the S.I. Newhouse School of Public Communications at Syracuse University, Gross began his professional career with the Boston Cannons of Major League Lacrosse. He then assumed ticket sales responsibilities for the Colorado Crush of the Arena Football League.

Gross lists his career highlight as calling the 2006 NLL Champion's Cup Final, a game the Mammoth won. He has also freelanced on television and radio, from play-by-play for Major League Soccer and college basketball to studio and talk show host on Denver's airwaves. Gross resides in Arvada with his wife, Natalia, and children, Carter and Quinn.

COACHING STAFF





PAT COYLE COACH

Pat Coyle enters his second full season (and third overall) on the Mammoth bench after being named interim coach with Chris Gill and Dan Stroup on March 5, 2014. He guided the team to six wins at Pepsi Center in 2015, its most in seven years. Under his supervision, the Mammoth was the third-least-penalized team in the National Lacrosse League a season ago as it secured the number-two seed in the West Division and a home playoff game for the first time in three years.

In 2014, Coyle became the first defenseman in league history to win induction into the NLL Hall of Fame. A Mammoth player from 2005-2008, he was named to the Mammoth's All-Decade Team in 2012. Coyle was the 2002 NLL Defensive Player of the Year in the inaugural season of the award.

A five-time champion in his 12-year playing career, Coyle hoisted the Champion's Cup four times with the Toronto Rock (1999, 2000, 2002, 2003) and once with the Mammoth (2006).



CHRIS GILL COACH

A prolific goal-scorer in his playing days, Chris Gill enters his second full season (and third overall) on the Mammoth bench after being named interim coach with Pat Coyle and Dan Stroup on March 5, 2014. He oversaw a power-play unit that converted at a 49% clip in 2015, and a short-handed offense that led the NLL in man-down tallies on the road. Gill helped steer the Mammoth to the second seed in the West Division and a home playoff game, its first since 2012.

In November, Gill was inducted into the Canadian Lacrosse Hall of Fame. He was a fourth-generation inductee, joining great-grandfather Les Dickinson, grandfather Bill Dickinson and father Sohen Gill.

Gill tallied 338 goals in his NLL career and led the league with 17 power-play goals in the Mammoth's championship season in 2006. It was the first of Gill's four years in Colorado (2006, 2008-10). He retired as a member of the organization. Gill was also a member of the Toronto Rock dynasty. He won two championships with the franchise (1999, 2000).



DAN STROUP COACH

A 2010 NLL Hall of Fame inductee, Dan Stroup begins his second full season (and third overall) as a member of the Mammoth coaching staff after being named interim coach with Pat Coyle and Chris Gill on March 5, 2014. Stroup's vast knowledge on the offensive side of the ball helped a unit that twice in 2015 tied the franchise mark for goals in a game (20). His tutelage resulted in the number-two seed in the West Division and the team's first home playoff game in three years.

In his playing career, Stroup scored 19-plus goals in 10 consecutive seasons. He also won four championships as a player (Toronto: 1999, 2000, 2002; Colorado: 2006) and one as a coach (Washington: 2010).

Stroup's heroics in the championship game in 2000 earned him MVP honors.

COACHING STAFF





DR. KEN SZARKA PERFORMANCE COACH

Dr. Ken Szarka, in his eighth season with the Colorado Mammoth, has been in private practice for 17 years at the Integrated Health Centers in Centennial, CO. His multi-disciplinary practice offers chiropractic care, physical therapy, sports therapy as well as physicals, acupuncture, traditional Chinese medicine, massage therapy, nutritional therapy and behavioral health.

Born and raised in Calgary, Alberta, Szarka holds an undergraduate degree from the University of Calgary, where he also played

football, from 1980-85. He received his Doctor of Chiropractic degree from Logan College of Chiropractic in Chesterfield, MO, where he was involved as a referee of field lacrosse at the high school and club levels.

Szarka enjoys playing hockey, golf, tennis and helping to coach his daughter's soccer team. He lives in Aurora, CO, with his wife, Chris, and their children, Morgan, Sydney and Liam.



JOEL RAETHER HEAD OF SPORTS PERFORMANCE

Joel Raether has been with the Mammoth organization since 2007, working with the players to improve conditioning, nutrition and on-field performance. Raether also serves as the Director of Sport Performance at Authentic Performance Center in Denver, Colorado. He served as the Education Programs Coordinator for the National Strength and Conditioning Association from 2009-2011. His coaching career includes stints as the assistant strength and conditioning coach for the University of Denver from 2002-2009 and the University of Nebraska Kearney from 2000-2002. Raether earned his bachelor's and master's degree in exercise science from the University of Nebraska Kearney and is a certified strength and conditioning specialist with distinction (CSCS*D) by the National Strength and Conditioning Association.

Raether has co-authored the books 101 Agility Drills, 101 Sand Bag Exercises, and was a contributing author for Fit Kids for Life,

Developing Agility and Quickness and Core Training for Sport. He has published numerous peer reviewed articles and popular literature contributions, as well as training DVDs. He is a highly sought after presenter who has presented nationally and internationally in the area of sports performance and also served as a consultant to various media outlets such as The Chicago Tribune, New Balance, Men's Health, SOBEFit Magazine, 9 News Denver and Wellness News. He has trained athletes at all levels including high school, NCAA, NHL, NFL, NLL, MLL, MLS, World Cup Skiing and the LPGA. His coaching accolades include numerous all-Americans, more than a dozen conference championships, and more than 10 individual or team collegiate national championships, as well as two Olympians which included an Olympic Gold medalist in Torino. Raether is also the co-founder of Performance Sandbag Training Systems (PST).

BUILDING THE TEAM



20-MAN ACTIVE ROSTER

4	Josh Sullivan	Signed as a free agent prior to the 2016 season
8	Greg Downing	Signed as a free agent prior to the 2016 season
15	Ilija Gajic	Signed as a free agent prior to the 2016 season
16	Adam Jones	Drafted 3rd overall (first round) by the Mammoth in the 2011 NLL Entry Draft
17	Chris Wardle	Signed as a free agent prior to the 2016 season
18	Robert Hope	Drafted 7th overall (first round) by the Mammoth in the 2014 NLL Entry Draft
19	Cameron Holding	Signed as a free agent prior to the 2012 season
23	Jordan Gilles	Drafted 52nd overall (sixth round) by the Mammoth in the 2015 NLL Entry Draft
24	John Grant Jr	Acquired from Rochester Knighthawks via trade prior to the 2011 season
27	Alex Buque	Drafted 17th overall (second round) by the Mammoth in the 2014 NLL Entry Draft
35	Jeremy Noble	Acquired from Rochester Knighthawks via trade during the 2015 season
37	Dan Coates	Drafted 8th overall (first round) by the Mammoth in the 2011 NLL Entry Draft
45	Dillon Ward	Drafted 3rd overall (first round) by the Mammoth in the 2013 NLL Entry Draft
51	Eli McLaughlin	Drafted 4th overall (first round) by the Mammoth in the 2014 NLL Entry Draft
61	Mike Burke	Signed as a free agent during the 2015 season
62	Creighton Reid	Acquired from Toronto Rock via trade prior to the 2012 season
82	Joey Cupido	Drafted 38th overall (fifth round) by the Mammoth in the 2011 NLL Entry Draft
90	Jackson Decker	Acquired from the Calgary Roughnecks via trade prior to the 2014 season
94	Bryce Sweeting	Drafted 32nd overall (fourth round) by the Mammoth in the 2015 NLL Entry Draft
98	Callum Crawford	Signed as a free agent prior to the 2016 season

Entry Draft: 9 / Trade: 4 / Free Agent: 7





CONRAD CHAPMAN

Height: 6'6" Weight: 230

Born: 06/24/1992


Shoots: Left

Hometown: Prince George, BC **College/Club:** Nanaimo Timbermen

23 | DEFENSEMAN

Signed to the Practice Player List on December 17, 2015...originally signed on December 2, 2015 to a one-year agreement...scored two goals and three assists in eight games in his rookie season in 2015...selected in the second round (12th overall) of the 2014 NLL Entry Draft by the Vancouver Stealth.

NLL :	STATIST	ICS																
REGU	LAR SEAS	SON																
YEAR	TEAM	GP	G	Α	PTS	PIM	PPG	SHG	S	SOG	S0FF	LB	TO	FT	F0	FOW	F0L	F0%
2015	VAN	8	2	3	5	6	0	0	0	0	0	22	3	6	4	.500	4	0-0
Caree	r Totals	8	2	3	5	6	0	0	0	0	0	22	3	6	4	.500	4	0-0



JOSH SULLIVAN

Height: 6'1" Weight: 185

Born: 05/05/1990

Shoots: Right

Hometown: Red Deer, AB

College/Club: Coquitlam Adanacs

4 DEFENSEMAN

Signed as an unrestricted free agent to a one-year agreement on September 22, 2015...plays summer lacrosse in Canada for the Coquitlam (British Columbia) Adanacs, where he was voted the 2015 Seventh Man award recipient...made three straight President's Cup appearances playing Senior B in Canada...member of Calgary Roughnecks training camp in the past, but didn't make Calgary's roster.

COQU	IITLAM (WL	A) S1	ATI	STI	CS							
	AR SEASON TEAM	GP	G	Α	PTS	PIM	PPG	SHG	S %	GWG	PPGA	
	Coquitlam Totals	18 8	6 6	4 4	10 10	14 14	0	U	0.261 0.261	1 1	0.56 0.56	





ERIC LAW

Height: 5'10" **Weight:** 170 **Born:** 04/19/1991

Shoots: Right **Hometown:** Centennial, CO

College/Club: University of Denver

5 | FORWARD

Enters the 2016 season on the Physically Unable to Perform List after sustaining an offseason injury...originally signed by the Mammoth on August 13, 2014, marking the first time in club history that a member of the youth program has ascended to the professional squad...drafted by the Toronto Rock in 2013, spent most of the 2014 season on the practice squad...Top-eight all-time in University of Denver Pioneers history in goals (86), assists (66) and points (152) despite playing only three seasons...began his college career at Salisbury University...earned Colorado's Player of the Year Award at Arapahoe High School in 2009 when he led the Warriors to the state title...former Mammoth season ticket holder.

NLL :	STATIST	ICS																
REGU	LAR SEAS	SON																
YEAR	TEAM	GP	G	Α	PTS	PIM	PPG	SHG	S	SOG	S0FF	LB	TO	FT	F0	FOW	F0L	F0%
2014	Toronto	2	0	3	3	0	0	0	0	0	0	4	3	0	16	.000	8	0-0
Caree	r Totals	2	0	3	3	0	0	0	0	0	0	4	3	0	16	.000	8	0-0



GREG DOWNING

Height: 6'1" Weight: 185

Born: 03/25/1985

Shoots: Left

Hometown: Auburn, NY College/Club: Fairfield

8 DEFENSEMAN

Signed with the Mammoth as an unrestricted free agent to a two-year deal on August 25, 2015 after playing the last four seasons with the Swarm...won a bronze medal in the World Indoor Lacrosse Championship while representing the United States in 2011 and 2015...originally selected in the fourth round (43rd overall) of the 2007 NLL Entry Draft by the Blazers, Downing played three seasons (2009-2011) in New England...acquired by the Swarm in the first round (ninth overall) of the 2011 dispersal draft of Boston players...was the first player in Fairfield University lacrosse history to be named an All-America selection multiple times, earning the honor three times...selected to the preseason Tewaaraton Trophy watch-list twice...native of Auburn, N.Y., a suburb of Syracuse...studied environmental policy and management at the University of Denver.

NLL S	STATIS1	ICS																
REGU	LAR SEA	SON																
YEAR	TEAM	GP	G	Α	PTS	PIM	PPG	PPA	SHG	SHA	GWG	LB	TO	CT0	S	SPCT	SOG	F0
2015	MIN	18	2	7	9	14	0	0	0	0	1	74	8	21	13	.154	10	0-0
2014	MIN	18	3	5	8	18	0	0	0	0	0	69	8	28	14	.214	9	0-0
2013	MIN	16	1	6	7	8	0	0	0	0	0	72	7	12	8	.125	5	0-0
2012	MIN	8	1	2	3	19	0	0	1	0	0	31	5	5	8	.125	6	0-0
2011	BOS	16	0	4	4	4	0	0	0	0	0	78	5	11	4	.000	3	0-0
2010	BOS	15	1	11	12	8	0	0	0	0	0	101			41	.024	23	0-0
2009	BOS	14	4	13	17	10	0	0	0	0	0	95			31	.129	23	0-0
Caree	r Totals	105	12	48	60	81	0	0	1	0	1	520	33	77	119	.000	79	0-0
POST	SEASON																	
YEAR	TEAM	GP	G	Α	PTS	PIM	PPG	PPA	SHG	SHA	GWG	LB	TO	CT0	S	SPCT	SOG	F0
2013	MIN	2	0	0	0	0	0	0	0	0	0	7	1	0	1	.000	1	0-0
2012	MIN	0	0	0	0	0	0	0	0	0	0	0	0	0	0	.000	0	0-0
2011	BOS	1	0	1	1	2	0	0	0	0	0	4	0	1	1	.000	1	0-0
2010	BOS	1	0	0	0	0	0	0	0	0	0	11			1	.000	0	0-0
2009	BOS	1	0	0	0	2	0	0	0	0	0	6			3	.000	0	0-0
Caree	r Totals	5	0	1	1	4	0	0	0	0	0	28	1	1	6	.000	2	0-0

15





CAM FLINT

Height: 5'11" Weight: 190 Born: 10/10/90 Shoots: Right

Hometown: Georgetown, ON **College/Club:** University of Denver

12 | FORWARD

Scored his first goal in a Mammoth uniform at the Rochester Knighthawks on Apr. 11, 2015 in his second game with Colorado...registered his first assist in the regular-season finale against Edmonton on May 2, 2015...acquired by the Mammoth from the Swarm on Mar. 31, 2015 in exchange for second- and third-round picks in the 2016 NLL Entry Draft...won a gold medal with Team Canada in the 2014 FIL World Lacrosse Championships at DICK'S Sporting Goods Park in Commerce City, Colo. in July...selected fourth overall by the Swarm in the 2013 NLL Entry Draft, one pick behind Mammoth goaltender Dillon Ward...was a captain and four-year starter at the University of Denver, where he played with current Mammoth teammate Jeremy Noble...was the first Pioneer in school history to earn First-Team All-America honors from the USILA.

NLL :	STATIST	ICS																
REGU	LAR SEAS	SON																
YEAR	TEAM	GP	G	Α	PTS	PIM	PPG	PPA	SHG	SHA	GWG	LB	TO	CTO	S	SPCT	SOG	F0
2015	COL	4	2	1	3	2	0	0	0	0	0	8	5	1	18	.111	10	0-0
2014	MIN	11	1	1	2	13	0	0	0	0	0	33	2	9	15	.067	10	0-0
Caree	r Totals	15	3	2	5	15	0	0	0	0	0	41	7	10	33	.000	20	0-0







ILIJA GAJIC

Height: 6'0" Weight: 190 Born: 02/21/85 Shoots: Left

Hometown: Burnaby, BC

College/Club: University of Denver

15 DEFENSEMAN

Re-signed by the Mammoth on December 17, 2015 after spending the last two season with the Vancouver Stealth...enjoyed a career-high 28 points with Vancouver in 2015...played his first four seasons in the NLL with the Mammoth after being drafted second-overall in the 2009 NLL Entry Draft by the Rochester Knighthawks... was traded to Colorado in a deal that sent captain Gavin Prout to western New York...played with older brother, Nenad, and younger brother, Alex, for two seasons with the Mammoth...a versatile addition who can play offense and defense, and take face-offs...enters the 2016 season 10th all-time in franchise history (and 8th all-time in Mammoth history) with 356 loose balls...played three years for the University of Denver.

NLL S	STATIST	ICS																
REGU	LAR SEAS	SON																
YEAR	TEAM	GP	G	Α	PTS	PIM	PPG	PPA	SHG	SHA	GWG	LB	TO	CT0	S	SPCT	SOG	F0
2015	VAN	16	11	17	28	22	1	1	0	0	1	87	16	21	53	.208	41	0-2
2014	VAN	17	6	10	16	39	1	0	0	0	0	86	23	26	43	.140	31	2-13
2013	COL	12	0	6	6	43	0	0	0	0	0	77	16	14	26	.000	211	04-275
2012	COL	16	5	11	16	25	1	0	0	0	0	124	17	11	34	.147	251	16-231
2011	COL	15	7	6	13	28	0	0	0	0	0	101	20	19	46	.152	38	0-0
2010	COL	10	16	11	27	23	2	2	1	0	0	54	0	0	100	.160	81	0-1
Caree	r Totals	86	45	61	106	180	5	3	1	0	1	529	92	91	302	.000	2372	22-522
POST	SEASON																	
YEAR	TEAM	GP	G	Α	PTS	PIM	PPG	PPA	SHG	SHA	GWG	LB	TO	CT0	S	SPCT	SOG	F0
2013	COL	0	0	0	0	0	0	0	0	0	0	0	0	0	0	.000	0	0-0
2012	COL	1	1	1	2	0	0	0	0	0	0	8	2	1	2	.500	2	12-27
2011	COL	1	1	0	1	0	0	0	0	0	0	3	3	1	3	.333	2	0-0
Caree	r Totals	2	2	1	3	0	0	0	0	0	0	11	5	2	5	.000	4	12-27







ADAM JONES

Height: 5'11" Weight: 175

Born: 07/31/1989

Shoots: Left

Hometown: Owen Sound, ON **College/Club:** Canisius College

16 | FORWARD

Sixth in NLL history in goals-per-game average, scoring 2.49 times per game in his four-year career...Jones trails Gary Gait (3.21), Paul Gait (3.20), teammate John Grant Jr. (2.88), Tom Marecheck (2.73) and John Tavares (2.66)...enters the season as one of 20 players in NLL history averaging two or more goals per game in his career...led the NLL in goals-per-game average (3.19) in 2015...became the third player in Mammoth history to score 50+ goals in a season (Gary Gait - 2003 & 2004 and John Grant Jr. - 2012)...enters the 2016 season ranked 13th in NLL history in points-per-game average (5.02), one-hundredth of a point higher than former Mammoth captain Gavin Prout, whose jersey was retired by the organization in March 2015...scored the 150th goal, 150th assist and 300th point of his career in 2015... named an NLL All-Pro Second Team selection in 2015 for the second consecutive season...named the eighth-best player in the National Lacrosse League by ILIndoor in Dec. 2015...has increased his goal production in every season in the NLL (29 in 2012, 33 in 2013, 39 in 2014, 51 in 2015)...led the Mammoth in goals and points (93) in 2015, becoming the first teammate of Grant's to lead the team in points... set a new career-high in points-per-game average (5.81)...third overall in the NLL in goals scored despite missing two games...tied for third in the NLL with 14 powerplay goals...recipient of the inaugural Gary Gait Award, presented annually to the team's most valuable player...has scored seven goals in a game twice in his career, most recently on April 18, 2015 in Edmonton...won a gold medal with Team Canada with Mammoth teammate Dan Coates in the 2015 World Indoor Lacrosse Championship in Sep. 2015, after having won gold at the 2014 FIL World Lacrosse Championships at DICK'S Sporting Goods Park in Commerce City. Colo. in July 2014...named the NLL Rookie of the Year in 2012 after receiving NLL Rookie of the Month honors twice (January & March) and NLL Rookie of the Week honors three times...selected third overall in the 2011 NLL Entry Draft...college (Canisius) and national team teammate Coates selected by the Mammoth five picks later...Jones won two Minto Cups with the Orangeville Northmen and was named that Championship's Most Outstanding Player in 2009...named the tournament MVP and Top Midfielder of the 2008 ILF U-19 Men's Lacrosse World Championships...boasts a career .207 shooting percentage in the NLL.

NLL:	STATIST	ICS																
REGU	LAR SEAS	SON																
YEAR	TEAM	GP	G	Α	PTS	PIM	PPG	PPA	SHG	SHA	GWG	LB	TO	CT0	S	SPCT	SOG	F0
2015	COL	16	51	42	93	16	14	10	1	0	0	73	36	12	247	.206	184	0-0
2014	COL	13	39	26	65	6	8	6	2	0	1	65	31	18	158	.247	124	0-0
2013	COL	16	33	39	72	19	12	11	2	0	2	87	35	12	186	.177	138	0-2
2012	COL	16	29	47	76	8	8	18	0	0	2	77	23	10	142	.204	97	0-0
Caree	r Totals	61	152	154	306	49	42	45	5	0	5	302	125	52	733	.000	543	0-2
POST	SEASON																	
YEAR	TEAM	GP	G	Α	PTS	PIM	PPG	PPA	SHG	SHA	GWG	LB	TO	CTO	S	SPCT	SOG	F0
2015	COL	1	0	0	0	2	0	0	0	0	0	6	3	1	22	.000	13	0-0
2014	COL	1	5	0	5	2	1	0	0	0	0	0	4	0	20	.250	10	0-0
2013	COL	1	4	1	5	0	0	0	0	0	0	2	3	2	9	.444	9	0-0
2012	COL	1	3	0	3	0	1	0	1	0	0	6	3	0	15	.200	11	0-0
Caree	r Totals	4	12	1	13	4	2	0	1	0	0	14	13	3	66	.000	43	0-0





CHRIS WARDLE

Height: 6'0" Weight: 175

Born: 06/18/1992

Shoots: Left

Hometown: Victoria, BC

College/Club: Victoria Shamrocks

17 | FORWARD

Signed as an unrestricted free agent to a one-year agreement on October 26, 2015...appeared in four games with the Vancouver Stealth in 2014, scoring one goal and three assists...selected 54th overall (sixth round) in the 2013 NLL Entry Draft by the Stealth.

NLL S	STATIS'	TICS																
REGU	LAR SEA	SON																
YEAR	TEAM	GP	G	Α	PTS	PIM	PPG	PPA	SHG	SHA	GWG	LB	TO	CT0	S	SPCT	SOG	F0
2014	VAN	4	1	3	4	0	0	0	0	0	0	13	7	0	9	.111	8	0-0
Caree	r Totals	4	1	3	4	0	0	0	0	0	0	13	7	0	9	.000	8	0-0



ROBERT HOPE

Height: 6'3" **Weight:** 190 **Born:** 07/20/1991

Shoots: Left

Hometown: Peterborough, ON **College/Club:** Pfeiffer University

18 | DEFENSEMAN

One of an NLL-record four Mammoth players (Jeremy Noble, Eli McLaughlin, Alex Buque) named to the league's All-Rookie Team in 2015, Hope was the first defenseman named to the All-Rookie Team since Kyle Rubisch (SAS) in 2011...established a new NLL rookie record with 28 caused turnovers, which was tied for eighth-most in the NLL among all players...named the 39th best player in the NLL by ILIndoor in Nov. 2015, and one of just two players who were rookies in 2015 to be named to the publication's list of the league's Top-50 players...recorded his first NLL point on an assist against Vancouver on January 24, 2015, a game in which he had helpers on two scores...was the first defender selected in the 2014 NLL Entry Draft when the Mammoth traded up to pick him in the first round (seventh overall)...Colorado sent the 13th selection in the 2014 draft and a second-round selection in 2015 to the Rush for the seventh-overall pick...played collegiately at Pfeiffer University (N.C.) and in Canada for the Peterborough Lakers.

NLL S	STATIST	ICS																
REGUL	AR SEAS	SON																
YEAR	TEAM	GP	G	Α	PTS	PIM	PPG	PPA	SHG	SHA	GWG	LB	TO	CTO	S	SPCT	SOG	F0
2015	COL	17	0	5	5	15	0	0	0	0	0	72	11	28	3	.000	2	0-0
Career	Totals	7	0	5	5	15	0	0	0	0	0	72	11	28	3	.000	2	0-0
POSTS	EASON																	
YEAR	TEAM	GP	G	Α	PTS	PIM	PPG	PPA	SHG	SHA	GWG	LB	TO	CT0	S	SPCT	SOG	F0
2015	COL	1	0	0	0	0	0	0	0	0	0	3	0	1	0	.000	0	0-0
Career	Totals	1	0	0	0	0	0	0	0	0	0	3	0	1	0	.000	0	0-0





CAMERON HOLDING

Height: 6'1" Weight: 210

Born: 10/10/1989

Shoots: Left

Hometown: Whitby, ON

College/Club: Grand Valley State

19 DEFENSEMAN AC

Made a name for himself in 2015, leading all NLL defensemen in assists (19) and short-handed assists (4) while finishing second to teammate Joey Cupido in points (22)...named the 49th best player in the NLL by ILIndoor in Oct. 2015, marking the first time in his career that Holding made the publication's list of the Top 50 players in the league...set a new career-high in 2015 with 27 caused turnovers, tied for 10th-most in the NLL...Holding's 110 loose balls were also a new career-high, while his four short-handed helpers matched his career-best set in 2014...named an assistant captain prior to the 2014 season...won a gold medal with Team Canada in the 2014 FIL World Lacrosse Championships at DICK'S Sporting Goods Park in Commerce City, Colo. in July...signed by the Mammoth as a free agent prior to the 2012 season after having spent time with the Rush organization in 2011, although he never appeared in a game for the West Division foe...won the 2011 Men's Collegiate Lacrosse Association Division II national championship with Grand Valley State University...led the nation in goals and points as a senior...also played one season of NCAA Division II lacrosse for Florida Southern College in 2010.

NLL S	STATIST	ICS																
	LAR SEAS																	
YEAR	TEAM	GP	G	Α	PTS	PIM	PPG	PPA	SHG	SHA	GWG	LB	TO	СТО	S	SPCT	SOG	F0
2015	COL	18	3	19	22	0	0	0	0	4	0	110	19	27	26	.115	18	0-0
2014	COL	18	7	16	23	4	0	0	0	4	0	108	16	19	34	.206	22	0-0
2013	COL	15	2	9	11	6	0	0	0	1	0	86	13	18	14	.143	11	0-0
2012	COL	16	4	4	8	12	1	1	0	0	0	51	10	11	18	.222	13	0-0
Caree	r Totals	67	16	48	64	22	1	1	0	9	0	355	58	75	92	.000	64	0-0
POSTS	CEACON																	
	SEASUN																	
YEAR	TEAM	GP	G	Α	PTS	PIM	PPG	PPA	SHG	SHA	GWG	LB	TO	СТО	s	SPCT	SOG	F0
YEAR 2015		GP 1	G 0	A 2	PTS 2	PIM 0	PPG 0	PPA 0	SHG 0	SHA 0	GWG	LB 11	TO	СТО 2	s 0	SPCT .000	SOG 0	F0 0-0
	TEAM	GP 1				PIM 0 0		PPA 0 0		SHA 0 1								_
2015	TEAM COL	GP 1 1 1		2	2	PIM 0 0 0		PPA 0 0 0	0	SHA 0 1 0		11		2	0	.000	0	0-0
2015 2014	TEAM COL COL	GP 1 1 1 1	0	2	2	PIM 0 0 0 0		PPA 0 0 0 0	0	SHA 0 1 0 0	0	11 8	0	2	0	.000	0	0-0 0-0





JORDAN GILLES


Height: 5'11" **Weight:** 190 **Born:** 10/05/1994 **Shoots:** Right

Hometown: Richmond, BC **College/Club:** Delta Islanders

23 | DEFENSEMAN

Signed to a two-year agreement on October 19, 2015...selected 52nd overall (sixth round) in the 2015 NLL Entry Draft by the Mammoth...played for the Delta Islanders Jr. A in Canada...recipient of the 2015 British Columbia Jr. A Lacrosse League's Keith McEachren Trophy as the league's Most Sportsmanlike Player...traded to Delta after two BCJALL championship seasons playing for the Coquitlam Adanacs.

WLA	STATISTICS										
REGU	LAR SEASON										
YEAR	TEAM	GP	G	Α	PTS	PIM	PPG	SHG	S%	GWG	PPGA
2015	Delta	18	9	11	20	2	1	1	0.265	1	1.11
2014	Coquitlam	21	17	19	36	4	0	4	0.340	0	1.71
2013	Coquitlam	21	11	8	19	21	1	1	0.314	0	0.90
Caree	r Totals	60	37	38	75	27	2	6	0.311	1	1.25
POST	SEASON										
YEAR	TEAM	GP	G	Α	PTS	PIM	PPG	SHG	S%	GWG	PPGA
2015	Delta	7	1	2	3	6	0	0	0.167	0	0.43
2014	Coquitlam	6	1	1	2	6	0	0	0.333	0	0.33
2014	Coquitlam	4	0	4	4	0	0	0	0.000	0	1.00
2014	Coquitlam	10	3	4	7	0	0	0	0.188	0	0.70
2013	Coguitlam	8	1	5	6	2	0	0	0.111	0	0.75
Caree	r Totals	35	6	16	22	14	0	0	0.162	0	0.63







JOHN GRANT JR.

Height: 6'2" Weight: 224

Born: 11/07/1974

Shoots: Left

Hometown: Peterborough, ON

College/Club: University of Delaware

24 | FORWARD

AC

Widely regarded as one of the best lacrosse players of all-time...moved into second all-time in NLL history in goals (636) on 'Lacrosse Out Cancer' Night on April 17, 2015 against the Rochester Knighthawks, passing former Mammoth great Gary Gait...moved into second all-time in NLL history with his 1,335th career point on March 21, 2015 in Vancouver on a second quarter power-play assist on a goal scored by Jeremy Noble...enters the 2016 season fourth all-time in NLL history in assists with 730...third all-time in NLL history in goals-per-game average (2.88), trailing only Gary and Paul Gait...all-time leader in NLL history in points-per-game average with 6.18, and the only player to average six-plus points per game...named the third-best player in NLL history in Dec. 2015 when he was named to the league's 30th Anniversary Team...since being traded to the Mammoth on October 27, 2010, Grant has posted 203 goals, 269 assists and 472 points...has 66 power-play goals and 92 power-play assists in a Mammoth uniform, to go along with 88 penalty minutes...two goals from tying, three from passing former captain Gavin Prout for second all-time in Mammoth history for goals scored with the franchise...27 goals from tying, 28 from passing Brian Langtry as the all-time leader in Mammoth history for goals scored with the franchise...led the Mammoth in points from 2011-2014... third all-time in Mammoth history in points with 472...31 points from tying, 32 from passing Brian Langtry for second all-time in Mammoth history for points with the franchise...named the National Lacrosse League's Most Valuable Player in 2007 (ROC) and 2012 (COL)...set the then-NLL record for points in a season with 116 in 2012...fourth all-time in NLL postseason history in goals scored (60), fifth in points (108)...represented his country while playing for Team Canada in multiple world championships, both field and box, having won multiple world titles...served on the coaching staff of Team Canada's gold medal-winning team at the 2014 FIL World Lacrosse Championships.





JOHN GRANT JR. (CONT.)

24 | FORWARD

NLL:	STATIST	ICS																
REGU	LAR SEA	SON																
YEAR	TEAM	GP	G	_A	PTS	PIM	PPG	PPA	SHG	SHA	GWG	LB	TO	CT0	S	SPCT	SOG	F0
2015	COL	18	34	57	91	10	8	23	2	0	3	42	56	2	246	.138	170	0-0
2014	COL	17	40	51	91	20	15	16	2	0	3	64	60	4	265	.151	188	0-0
2013	COL	16	43	48	91	22	15	15	2	0	0	42	33	5	276	.156	180	0-0
2012	COL COL	14	50	66 47	116	24	19	20	2	1	2	57	54	2	219	.228	192	0-0
2011	ROC	16 15	36 39	47 44	83 83	12 17	9 11	18 19	2 2	0	0	45 85	52	3	267 255	.135 .153	203 197	0-0 0-0
2010	ROC	16	39 47	44	ია 92	16	9	19	5	1	0	116			301	.156	206	0-0
2007	ROC	15	51	60	111	40	14	22	5	6	4	81			272	.188	199	0-0
2007	ROC	16	54	43	97	22	10	22	2	1	5	86			277	.195	203	0-0
2005	ROC	15	49	56	105	31	9	22	2	6	4	83				.133	200	0-0
2004	ROC	5	16	19	35	6					-	34						0-0
2003	ROC	16	46	53	99	20					_	115						0-0
2002	ROC	16	52	53	105	43					-	102						0-0
2001	ROC	14	42	48	90	18					-	124						0-0
2000	ROC	12	37	40	77	32					-	76						0-0
Caree	r Totals	221	636	730	1366	333	119	196	26	16	23	1152	255	16	2378	.166	1738	0-0
POST	SEASON																	
YEAR	TEAM	GP	G	Α	PTS	PIM	PPG	PPA	SHG	SHA	GWG	LB	T0	CT0	S	SPCT	SOG	F0
2015	COL	1	1	2	3	2	0	2	0	0	0	5	2	0	19	.053	11	0-0
2014	COL	1	2	5	7	0	0	1	0	0	0	2	2	0	19	.105	12	0-0
2013	COL	1	2	3	5	0	0	0	0	0	0	1	8	0	16	.125	9	0-0
2012	COL	1	5	2	7	0	0	2	0	0	0	4	3	0	22	.227	19	0-0
2011	COL	1	3	1	4	0	2	1	0	0	0	3	4	0	20	.150	14	0-0
2007	ROC	3	8	/	15	0	1	3	1	0]	24			63	.127	51	0-0
2006	ROC	2	8	2	10	2	3	0	0 1	0	1 1	8 7			42	.190	33	0-0
2005 2003	ROC ROC	2	7 6	6 7	13 13	2 4	0	I	I	0	I	7 17			35	.200	22	0-0
2003	ROC	2	6	, 5	11	0						10						0-0
2002	ROC	1	3	ე 1	4	0						5						0-0
2000	ROC	2	9	7	16	6						9						0-0
	r Totals	19	60	48	108	16	6	10	2	0	3	95	19	0	236	.153	171	0-0





MIKE WOODS

Height: 6'2" Weight: 215

Born: 03/21/1990

Shoots: Right

Hometown: Newmarket, ON **College/Club:** University at Albany

25 | DEFENSEMAN

Begins the 2016 season on the Practice Player List... caused five turnovers and registered 13 loose balls in eight games played in 2015...made his NLL debut at Buffalo on Feb. 28 after being added to the Mammoth's 20-man Active Roster on Feb. 14, 2015...began the season on the Mammoth's Practice Player List...originally inked by the Mammoth to a two-year agreement on Sep. 9, 2014...selected in the second round (16th overall) by the Toronto Rock in the 2013 NLL Entry Draft, but did not appear in a game for his hometown club...was a Second Team All-America East selection as a senior at University at Albany, helping the Great Danes win the conference championship...scored a goal against the University of Denver in the first round of the NCAA Tournament that year.

NLL S	STATIST	TICS																
REGUL	AR SEA	SON																
YEAR	TEAM	GP	G	Α	PTS	PIM	PPG	PPA	SHG	SHA	GWG	LB	TO	CTO	S	SPCT	SOG	F0
2015	COL	8	0	0	0	13	0	0	0	0	0	13	0	5	1	.000	0	0-0
Career	Totals	8	0	0	0	13	0	0	0	0	0	13	0	5	1	.000	0	0-0
POSTS	SEASON																	
YEAR	TEAM	GP	G	Α	PTS	PIM	PPG	PPA	SHG	SHA	GWG	LB	TO	СТО	S	SPCT	SOG	F0
2015	COL	1	0	0	0	0	0	0	0	0	0	3	0	1	0	.000	0	0-0
Career	Totals	1	0	0	0	0	0	0	0	0	0	3	0	1	0	.000	0	0-0



ALEX BUQUE

Height: 5'10" **Weight:** 230 **Born:** 09/27/1992

Shoots: Right

Hometown: Whitby, ON

Club: New Westminster Salmonbellies

27 | GOALTENDER

One of an NLL-record four Mammoth players named to the League's 2015 All-Rookie Team (joining Jeremy Noble, Eli McLaughlin and Robert Hope), Buque was just the sixth goaltender in League history to earn the accolade...he and teammate Dillon Ward, who was a 2014 All-Rookie Team performer, are the only active goaltender duo to receive the award...his save percentage (.808) for the season was tops among all netminders to play 100+ minutes...played 8:08 in his NLL debut on Jan. 24 vs. Vancouver in Colorado's 20-9 blowout victory at home...made his first start and earned his first career NLL win against Vancouver on Mar. 29 in a 12-6 victory on the night of Gavin Prout's jersey retirement...started the next two games as well, beating Calgary at home on Apr. 3 and losing to the Roughnecks on the road the following night...made his postseason debut in the West Division Semifinal loss to Calgary at Pepsi Center, coming on in relief...allowed just four goals while registering 19 saves in 32:15 of action on May 9...was the second goaltender selected in the 2014 NLL Entry Draft when Colorado picked Buque in the second round (17th overall).

NLL S	STATIST	TICS								
	LAR SEA									
YEAR	TEAM	GP	MIN	W	L	S0	GA	GAA	SV	SV%
2015	COL	18	256:31	2	3	0	40	9.36	168	0.808
Career	r Totals	18	256:31	2	3	0	40	9.36	168	0.808
POSTS	SEASON									
YEAR	TEAM	GP	MIN	W	L	S0	GA	GAA	SV	SV%
2015	COL	1	32:15	0	0	0	4	7.44	19	0.826
Career	r Totals	1	32:15	0	0	0	4	7.44	19	0.826





JEREMY NOBLE

Height: 5'9" **Weight:** 170 **Born:** 09/05/1991

Shoots: Right

Hometown: Orangeville, ON

College/Club: University of Denver

35 | FORWARD

One of an NLL-record four Mammoth players named to the League's 2015 All-Rookie Team (joining Eli McLaughlin, Robert Hope and Alex Buque) despite playing in just nine regular-season games...a Rookie of the Year finalist...acquired by the Mammoth from the Rochester Knighthawks along with a third-round selection in the 2017 NLL Entry Draft on Mar. 13, 2015 in exchange for Colorado's first-round picks in the 2016 and 2017 drafts, and the Mammoth's third-round selection in 2015... made his NLL debut two days later in the Mammoth's 12-8 home win over the Swarm...named the First Star of the Game after a two-goal, five-assist, 10-loose ball performance...named the First Star of the Game in second career game, which was played six days later at Vancouver...in that game, Noble had four goals and two assists in Colorado's 14-11 win...named the NLL's Rookie of the Month for March... finished the season with 39 points (13g, 26a), with 17 points (5g, 12a) coming on the power-play...scored two goals in his postseason debut in Colorado's 11-6 home loss to Calgary in the West Division Semifinal on May 9...selected by Rochester second-overall (behind Edmonton's Ben McIntosh) in the 2014 NLL Entry Draft...was a three-time All-America selection at the University of Denver, and was named the BIG EAST Midfielder of the Year in 2014...set a Pioneer record as a senior, averaging 1.89 assists per game...anchored Team Canada's offense in its gold medal-winning performance in the 2014 FIL World Lacrosse Championships at DICK'S Sporting Goods Park in Commerce City, Colo. in July...twin brother, Jason, plays transition for the Georgia Swarm.

NLL :	STATIST	ICS																
	LAR SEAS	SON																
YEAR	TEAM	GP	G	Α	PTS	PIM	PPG	PPA	SHG	SHA	GWG	LB	T0	CTO	S	SPCT	SOG	F0
2015	COL	9	13	26	39	4	5	12	0	1	1	30	24	3	86	.151	65	1-3
Caree	r Totals	9	13	26	39	4	5	12	0	1	1	30	24	3	86	.151	65	1-3
POST	SEASON																	
YEAR	TEAM	GP	G	Α	PTS	PIM	PPG	PPA	SHG	SHA	GWG	LB	TO	CTO	S	SPCT	SOG	F0
2015	COL	1	2	0	2	0	1	0	0	0	0	2	2	0	17	.118	12	0-0
Caree	r Totals	1	2	0	2	0	1	0	0	0	0	2	2	0	17	.118	12	0-0







DAN COATES

Height: 6'0" Weight: 195

Born: 04/06/1987

Shoots: Right

Hometown: St. Catharines, ON **College/Club:** Canisius College

37 | DEFENSEMAN

Named captain of the Mammoth on Dec. 29, 2015...has established himself as one of the NLL's top defensemen...named the 32nd best player in the NLL by ILIndoor in Nov. 2015, marking his first career appearance on the publication's list of the top-50 players in the NLL...led Team Canada to the gold medal at the 2015 FIL World Indoor Lacrosse Championship one year after winning gold with Team Canada in the 2014 FIL World Lacrosse Championships at DICK'S Sporting Goods Park in Commerce City, Colo. in July...tied for 10th in the NLL in 2015 with 27 caused turnovers, a new career-high...scored one goal and six assists in the first three games of the 2015 season...served a career-low 10 penalty minutes in 2015...penalty minutes have declined in each of his first four seasons in the NLL...named an assistant captain prior to the 2014 season, a title he held in 2015 as well...tied a franchise record by signing a five-year contract in Nov. 2013...in his rookie season in 2012, was fifth in the NLL for loose balls (94) of all non-face-off men...named to Team Canada's roster for the 2012 Duel in Denver in Sep. 2012...was the first defenseman and eighth player selected in the 2011 NLL Entry Draft (1st round) when Colorado drafted Coates five picks after selecting his college teammate, Adam Jones, third overall...a firstteam all-conference selection at Canisius College, Coates was the first defenseman in school history to earn All-MAAC honors.

NLL S	STATIST	ICS																
REGU	LAR SEAS	SON																
YEAR	TEAM	GP	G	Α	PTS	PIM	PPG	PPA	SHG	SHA	GWG	LB	TO	CTO	S	SPCT	SOG	F0
2015	COL	18	1	11	12	10	0	0	0	0	0	63	12	27	15	.067	11	33-83
2014	COL	18	2	14	16	14	0	0	0	1	0	71	8	20	12	.167	9	2-4
2013	COL	13	0	7	7	15	0	2	0	1	0	50	3	8	5	.000	1	1-8
2012	COL	16	3	7	10	18	0	1	0	1	0	94	19	8	14	.214	9	3-18
Caree	r Totals	65	6	39	45	57	0	3	0	3	0	278	42	63	46	.000	30	39-113
POST	SEASON																	
YEAR	TEAM	GP	G	Α	PTS	PIM	PPG	PPA	SHG	SHA	GWG	LB	TO	CT0	S	SPCT	SOG	F0
2015	COL	1	0	0	0	0	0	0	0	0	0	2	1	1	0	.000	0	4-20
2014	COL	1	1	1	2	0	0	0	0	0	0	3	0	0	5	.200	5	0-0
2013	COL	1	0	2	2	0	0	0	0	0	0	4	0	1	1	.000	0	0-1
2012	COL	1	0	1	1	0	0	0	0	0	0	2	0	1	1	.000	1	0-0
Caree	r Totals	4	1	4	5	0	0	0	0	0	0	11	1	3	7	.000	6	4-21







JAMIE LINCOLN

Height: 6'1" Weight: 185

Born: 07/07/1986

Shoots: Left

Hometown: St. Catharines, ON **College/Club:** Hofstra University

44 | FORWARD

Begins the 2016 season on the team's Practice Player List...re-signed by the Mammoth on November 11, 2015 to a one-year agreement...played 16 games in 2015 for the New England Black Wolves, scoring 16 goals...spent 2012, 2013 and part of 2014 with the Mammoth...career-highs in goals (27), assists (19) and points (46) were set as a rookie with Colorado in 2012...selected 14th overall (second round) in the 2011 NLL Entry Draft by the Mammoth...began his collegiate career at the University of Denver, then enrolled at Hofstra University.

NLL:	STATIST	ICS																
REGU	LAR SEAS	SON																
YEAR	TEAM	GP	G	Α	PTS	PIM	PPG	PPA	SHG	SHA	GWG	LB	TO	CTO	S	SPCT	SOG	F0
2015	NWG	16	16	10	26	17	6	5	0	0	0	53	23	6	101	.158	72	0-0
2014	COL	2	1	2	3	0	0	0	0	0	0	2	1	0	10	.100	6	0-0
2014	VAN	7	8	3	11	2	2	0	0	0	0	13	12	2	46	.174	36	0-0
2013	COL	14	15	10	25	10	4	3	1	1	0	31	18	5	63	.238	49	0-0
2012	COL	16	27	19	46	4	4	9	0	1	1	30	25	0	106	.255	74	0-0
Caree	r Totals	55	67	44	111	33	16	17	1	2	1	129	79	13	326	.000	237	0-0
POST	SEASON																	
YEAR	TEAM	GP	G	Α	PTS	PIM	PPG	PPA	SHG	SHA	GWG	LB	TO	CT0	S	SPCT	SOG	F0
2013	COL	1	0	0	0	0	0	0	0	0	0	0	1	0	0	.000	0	0-0
2012	COL	1	0	1	1	0	0	0	0	0	0	1	1	0	5	.000	3	0-0
Caree	r Totals	2	0	1	1	0	0	0	0	0	0	1	2	0	5	.000	3	0-0







DILLON WARD

Height: 6'5" Weight: 195

Born: 03/28/1991

Shoots: Right

Hometown: Orangeville, ON

College/Club: Bellarmine University

45 | GOALTENDER

Posted a 7-6 record in his second NLL season...recorded a career-best 98 saves in a two-game stretch in Feb. 2015 (49 saves at Edmonton on Feb. 15, 49 saves at New England on Feb. 22)...won three of his last four decisions of the 2015 regular season...led Team Canada to the gold medal at the 2014 FIL World Lacrosse Championships at DICK'S Sporting Goods Park in Commerce City, Colo. in July... named the tournament's Most Valuable Player and Top Goaltender...named to the NLL's 2014 All-Rookie Team, becoming just the fifth goaltender in league history to receive the honor...he and teammate Alex Buque, who was a 2015 All-Rookie Team performer, are the only active goaltender duo to receive the award...a Rookie of the Year finalist...signed to a five-year contract in Sep. 2014, matching those of Adam Jones and Dan Coates for the longest in franchise history...led Colorado to three straight wins to end the 2014 season and secure a postseason berth...selected third overall by the Mammoth in the 2013 NLL Entry Draft, becoming the first goaltender to be drafted in the top three since Gee Nash (2nd overall) in 1999...the first All-American in Bellarmine University lacrosse history...named the Most Valuable Player of the 2012 Minto Cup...also named the 2010 Canadian Player and Goalie of the Year by ILIndoor (then NLL Insider), and received the Robert Melville Memorial Award as the top Junior 'A' goalie in 2008, 2009 and 2011.

NLL S	STATIS	TICS								
REGUI	AR SE	SON								
YEAR	TEAM	GP	MIN	W	L	S0	GA	GAA	SV	SV%
2015	COL	16	827:03	7	6	0	173	12.55	547	0.760
2014	COL	18	901:13	7	7	0	174	11.58	592	0.773
Career	Totals	34	1728:16	14	13	0	347	12.05	1139	0.766
POSTS	SEASON									
YEAR	TEAM	GP	MIN	W	L	S0	GA	GAA	SV	SV%
2015	COL	1	27:45	0	1	0	7	15.14	21	0.750
2014	COL	1	60:29	0	1	0	16	15.87	42	0.724
Career	Totals	2	88:14	0	2	0	23	15.86	63	0.733







ELI McLAUGHLIN

Height: 6'1" Weight: 185

Born: 08/25/1993

Shoots: Left

Hometown: Surrey, BC

College/Club: Coquitlam Adanacs

51 | FORWARD

One of an NLL-record four Mammoth players named to the League's 2015 All-Rookie Team (joining Jeremy Noble, Robert Hope and Alex Buque)...scored two goals in a game five times, and posted a season-high six points on Mar. 29 in Colorado's 12-6 home win over Vancouver...was the first player selected by the Mammoth (fourth overall) in the 2014 NLL Entry Draft...played summer lacrosse for the Coquitlam Adanacs, as he led British Columbia Lacrosse League Jr. 'A' with 47 regular-season goals scored.

NLL S	STATIST	ICS																
REGU	LAR SEAS	SON GP	G	Α	PTS	PIM	PPG	PPA	SHG	SHA	GWG	LB	то	СТО	s	SPCT	SOG	F0
2015	COL r Totals	17 17	15 15	23 23	38 38	0 0	4 4	3 3	0	0 0	2 2	32 32	24 24	4 4	89 89	.169	66 66	0-0 0-0
YEAR	SEASON TEAM	GP	G	A	PTS	PIM	PPG	PPA	SHG	SHA	GWG	LB	T0	СТО	S	SPCT	SOG	F0
2015 Caree i	COL r Totals	1 1	1 1	2 2	3 3	2 2	0	2 2	0	0	0	5 5	0	0	3 3	.333 .333	2 2	0-0 0-0



MIKE BURKE

Height: 6'1" Weight: 175

Born: 03/20/1990

Shoots: Right

Hometown: Wasaga Beach, ON **College/Club:** Brampton Excelsiors

61 | FORWARD

Signed by the Mammoth to a one-year agreement on Sep. 9, 2015 after initially signing with the team in Feb. 2015 as an unrestricted free agent...recorded one goal and two assists in his Mammoth debut at New England on Feb. 22, 2015... scored a career-best two goals in the regular-season finale against Edmonton on May 2, 2015...registered one or more points in all nine regular-season appearances... played two games for the Rush in 2013, scoring one goal on four shots.

NLL S	STATIST	ICS																
REGU	LAR SEA	SON																
YEAR	TEAM	GP	G	Α	PTS	PIM	PPG	PPA	SHG	SHA	GWG	LB	T0	CTO	S	SPCT	SOG	F0
2015	COL	9	6	9	15	6	0	0	0	1	0	15	8	1	38	.158	32	0-0
2014	EDM	2	1	0	1	0	0	0	0	0	0	2	1	0	4	.250	2	0-0
Caree	r Totals	11	7	9	16	6	0	0	0	1	0	17	9	1	42	.000	34	0-0
POST	SEASON																	
YEAR	TEAM	GP	G	Α	PTS	PIM	PPG	PPA	SHG	SHA	GWG	LB	TO	CTO	S	SPCT	SOG	F0
2015	COL	1	0	0	0	0	0	0	0	0	0	2	2	0	2	.000	2	0-0
Caree	r Totals	1	0	0	0	0	0	0	0	0	0	2	2	0	2	.000	2	0-0





CREIGHTON REID

Height: 6'2" Weight: 195

Born: 01/20/1987

Shoots: Left

Hometown: Milton, ON

College/Club: Ryerson University

62 | DEFENSEMAN

Signed to a new two-year agreement on October 26, 2015...scored eight goals in 2015, matching his total from his first five seasons in the NLL...15 points in 2015 was a new career-high, eclipsing his previous career-best of nine (three times)...also set new career-highs in loose balls (83) and caused turnovers (20) in 2015...runner-up to Joey Cupido in 2015 for the inaugural Mammoth Fan Choice Award, an honor voted on by the fans...tied for second-most goals scored by a defenseman in 2015, trailing only Cupido...finished sixth in the league in 2015 in points by a defenseman... acquired by the Mammoth from the Toronto Rock with Mat MacLeod and draft picks on July 13, 2011 in exchange for (current Mammoth Director of Player Personnel) Dan Carey...won the Champion's Cup with the Rock in 2011.

NLL :	STATIST	ICS																
REGU	LAR SEAS	SON																
YEAR	TEAM	GP	G	Α	PTS	PIM	PPG	PPA	SHG	SHA	GWG	LB	TO	CT0	S	SPCT	SOG	F0
2015	COL	18	8	7	15	15	0	0	0	1	0	83	18	20	21	.381	15	0-0
2014	COL	15	1	8	9	8	0	0	0	0	0	37	4	11	9	.111	7	0-0
2013	COL	15	3	6	9	8	0	0	0	0	0	44	10	11	8	.375	6	0-0
2012	COL	16	1	8	9	14	0	1	0	0	0	53	8	5	12	.083	9	0-0
2011	TOR	16	1	3	4	8	0	0	0	0	0	62	6	10	8	.125	7	0-0
2010	TOR	10	2	2	4	29	0	0	0	0	0	50			5	.400	5	0-0
Caree	r Totals	90	16	34	50	82	0	1	0	1	0	329	46	57	63	.000	49	0-0
POST	SEASON																	
YEAR	TEAM	GP	G	Α	PTS	PIM	PPG	PPA	SHG	SHA	GWG	LB	TO	CT0	S	SPCT	SOG	F0
2015	COL	1	0	0	0	0	0	0	0	0	0	0	0	3	0	.000	0	0-0
2014	COL	1	0	4	4	2	0	0	0	0	0	2	0	2	2	.000	2	0-0
2013	COL	1	0	1	1	0	0	0	0	0	0	0	0	0	0	.000	0	0-0
2012	COL	1	0	2	2	2	0	0	0	0	0	4	0	0	1	.000	1	0-0
2011	TOR	3	0	0	0	2	0	0	0	0	0	16	4	4	2	.000	1	0-0
2010	TOR	3	Λ	1	1	4	0	0	0	0	0	01			4	000	4	\cap
_0.0	1011	3	0	4	4	4	U	U	0	U	U	21				.000	ı	0-0







TYLER CODRON

Height: 6'0" Weight: 200

Born: 10/20/1986

Shoots: Right

Hometown: Port Coquitlam, BC

College/Club: Port Coquitlam Saints

77 | DEFENSEMAN

Begins the 2016 season on the Injured Reserve List after sustaining an injury in training camp...one of seven players on the Mammoth roster to appear in all 18 regular-season games in 2015...inaugural recipient (2015) of the Jay Jalbert Award, an annual honor presented to the "ideal teammate who exemplifies selfless play and commitment and dedication to his team" while serving as a superior leader within the NLL, as voted on by his teammates...signed by the Mammoth in Dec. 2014...goal Codron scored on Mar. 6, 2015 against Toronto on Blackout Night was his first since he scored five times in 2009...began his career with the Portland LumberJax.

NLL :	STATIS	ГICS																
REGU	LAR SEA	SON																
YEAR	TEAM	GP	G	Α	PTS	PIM	PPG	PPA	SHG	SHA	GWG	LB	TO	CTO	S	SPCT	SOG	F0
2015	COL	18	1	3	4	13	0	0	0	0	0	42	5	11	3	.333	3	0-0
2012	EDM	15	0	4	4	6	0	0	0	0	0	33	3	7	2	.000	2	12-46
2011	WAS	8	0	0	0	10	0	0	0	0	0	9	1	2	0	.000	0	0-0
2011	EDM	9	0	0	0	4	0	0	0	0	0	17	2	4	1	.000	1	0-0
2010	WAS	1	0	0	0	0	0	0	0	0	0	1			0	.000	0	0-0
2009	EDM	0	0	0	0	0	0	0	0	0	0	0			0	.000	0	0-0
2009	POR	16	5	9	14	23	0	0	0	0	0	89			16	.313	12	0-0
2008	POR	16	3	8	11	33	0	0	0	0	0	68			14	.214	11	0-0
Caree	r Totals	83	9	24	33	89	0	0	0	0	0	259	11	24	36	.000	29	12-46
POST	SEASON																	
YEAR	TEAM	GP	G	Α	PTS	PIM	PPG	PPA	SHG	SHA	GWG	LB	TO	CT0	S	SPCT	SOG	F0
2015	COL	1	0	0	0	4	0	0	0	0	0	0	0	2	1	.000	1	0-0
2012	EDM	3	0	1	1	4	0	0	0	0	0	7	4	1	0	.000	0	0-3
2010	WAS	2	0	0	0	2	0	0	0	0	0	7			0	.000	0	0-0
2009	POR	1	0	1	1	0	0	0	0	0	0	6			0	.000	0	0-0
2008	POR	3	0	1	1	2	0	0	0	0	0	15			1	.000	1	0-0
Caree	r Totals	10	0	3	3	12	0	0	0	0	0	35	4	3	2	.000	2	0-3







JOEY CUPIDO

Height: 5'10" Weight: 175

Born: 08/14/1990

Shoots: Right

Hometown: Hamilton, ON

College/Club: Six Nations Arrows

82 | DEFENSEMAN

Named the 2015 National Lacrosse League Transition Player of the Year in September...also named the 2015 ILIndoor Transition Player of the Year as the publication's unanimous selection...recipient of the inaugural Mammoth Fan Choice Award, as voted on by the fans, following the 2015 season...named an NLL First-Team All-Pro in September...named the 34th best player in the NLL by ILIndoor in Nov. 2015, marking his first career appearance on the publication's list of the top-50 players in the NLL...led the NLL in 2015 with 40 caused turnovers...led all NLL defensemen with 16 goals scored in 2015, twice that of any other defender...led all NLL defensemen with 31 points in 2015, nine more than teammate Cam Holding who finished second...tied for second in the NLL with four short-handed goals in 2015, one behind league MVP Shawn Evans...Cupido's four short-handed scores were twice that of any other defensive player...tied for second among NLL defensemen in 2015 with 15 assists, finishing behind teammate Holding...his .372 shooting percentage in 2015 led all players who scored nine or more goals...established new career-highs in 2015 in games played (18), goals (16), assists (15), points (31), short-handed goals (4), game-winning goals (1), loose balls (117) and caused turnovers (40)... registered one or more points in 15 of 18 games in 2015, and scored hat tricks at Vancouver on January 31 and March 21...became a regular in the Mammoth line-up in 2013 after spending much of the 2012 season on the Mammoth's Practice Player List...named to the NLL All-Rookie Team following the 2013 season, becoming the first player in a decade to receive the league recognition after being selected in the fifth round or later...drafted by the Mammoth in the fifth round (38th overall) of the 2011 NLL Entry Draft.

NLL S	STATIST	ICS																
	LAR SEAS	-																
YEAR	TEAM	GP	G	Α	PTS	PIM	PPG	PPA	SHG	SHA	GWG	LB	TO	CTO	S	SPCT	SOG	F0
2015	COL	18	16	15	31	16	0	0	4	0	1	117	20	40	43	.372	37	2-4
2014	COL	17	6	7	13	2	0	0	1	0	0	74	16	16	24	.250	18	0-0
2013	COL	15	6	9	15	0	0	0	1	1	0	101	8	20	25	.240	21	0-0
2012	COL	1	0	0	0	2	0	0	0	0	0	3	2	1	0	.000	0	0-0
Caree	r Totals	51	28	31	59	20	0	0	6	1	1	295	46	77	92	.000	76	2-4
POST	SEASON																	
YEAR	TEAM	GP	G	Α	PTS	PIM	PPG	PPA	SHG	SHA	GWG	LB	TO	CTO	S	SPCT	SOG	F0
2015	COL	1	1	0	1	0	0	0	0	0	0	10	1	3	6	.167	5	0-0
2014	COL	1	1	1	2	0	0	0	1	0	0	4	0	0	4	.250	4	0-0
2013	COL	1	0	0	0	0	0	0	0	0	0	5	2	2	1	.000	1	0-0
Caree	r Totals	3	2	1	3	0	0	0	1	0	0	19	3	5	11	.000	10	0-0





JACKSON DECKER

Height: 6'1" Weight: 194

Born: 04/18/1990

Shoots: Right

Hometown: Port Moody, BC **College/Club:** Limestone College

90 | FORWARD

Split time between the Active Roster and Practice Player List in 2014 and 2015... scored four goals and seven assists in 2015 in five games played...enjoyed a careerbest two goals and four points on January 31, 2015 at Vancouver...appeared in six games in 2014, scoring one goal and adding two assists...acquired via trade from the Calgary Roughnecks on September 16, 2013 (NLL Entry Draft day) in exchange for a second-round pick in 2014...was a second-round selection (17th overall) himself in 2012...appeared in four games as a rookie, collecting one assist and three loose balls...a First-Team All-America selection at Limestone College, Decker was a national player of the year award recipient as a senior.

NLL :	STATIST	ICS																
REGU YEAR	LAR SEAS	SON GP	G	A	PTS	PIM	PPG	PPA	SHG	SHA	GWG	LB	TO	СТО	s	SPCT	SOG	F0
2015	COL	5	4	7	11	8	0	1	0	0	0	7	18	3	20	.200	18	0-0
2014	COL	6	1	2	3	2	1	0	0	0	0	8	10	2	22	.045	14	0-0
2013	CGY	4	0	1	1	0	0	0	0	0	0	3	3	0	7	.000	6	0-0
Caree	r Totals	15	5	10	15	10	1	1	0	0	0	18	31	5	49	.000	38	0-0
POST	SEASON																	
YEAR	TEAM	GP	G	Α	PTS	PIM	PPG	PPA	SHG	SHA	GWG	LB	TO	CT0	S	SPCT	SOG	F0
2014	COL	1	0	1	1	0	0	0	0	0	0	0	1	0	1	.000	1	0-0
Caree	r Totals	1	0	1	1	0	0	0	0	0	0	0	1	0	1	.000	1	0-0



BRYCE SWEETING

Height: 6'2" **Weight:** 190 **Born:** 07/07/1994

Shoots: Left

Hometown: Peterborough, ON

College/Club: Peterborough Lakers Jr. A

94 DEFENSEMAN

Signed to a two-year agreement on October 19, 2015... selected 32nd overall (fourth round) in the 2015 NLL Entry Draft by the Mammoth, Colorado's first selection in the Draft...played for Peterborough Jr. A in Canada, doubling the number of games played from 2014 to 2015 from 10 to 20...scored one goal and nine assists for the Lakers last summer.

WLA	STATISTICS												
REGU YEAR	LAR SEASON TEAM	GP	G	A	PTS	PIM	PPG	PPA	SHG	SHA	GWG	LB	F0
2015	Peterborough	20	1	9	10	46	0	1	0	2	0	4	0-0
2014	Peterborough	10	1	2	3	46	0	0	0	0	0	0	0-0
Caree	r Totals	30	2	11	13	92	0	1	0	2	0	4	0-0
POST	SEASON												
YEAR	TEAM	GP	G	Α	PTS	PIM	PPG	PPA	SHG	SHA	GWG	LB	F0
2015	Peterborough	14	1	6	7	81	0	0	1	0	0	4	0-0
2014	Peterborough	11	0	2	2	67	0	1	0	0	0	4	0-0
_	r Totals	25	- 4	8	9	148	0	- 4	-	0	0	8	0-0





CALLUM CRAWFORD

Height: 6'3" Weight: 205

Born: 11/07/1984

Shoots: Right

Hometown: Ottawa, ON **College/Club:** Dowling

98 | FORWARD

Signed to a three-year agreement by the Mammoth as an unrestricted free agent on August 19, 2015...was the most coveted player available on the market in the offseason...10-year veteran posted 70-plus points in five straight seasons (2010-2014) before injuries limited him to just 12 games a season ago...leaves the Swarm as the franchise's all-time leader in goals (142), assists (282) and points (424)... named the 36th best player in the NLL by ILIndoor in Nov. 2015...his 95 points in 2013 were fourth-most in the NLL...his career-best 96 points in 2010 were third-most in the league...selected by the Calgary Roughnecks in the 2005 NLL Entry Draft in the second round (18th overall)...the Mammoth is Crawford's sixth NLL team, having also played for the Swarm (2010-2015), Rush (2009), Chicago Shamrox (2008), Stealth (2007) and Roughnecks (2006).

NLL S	STATISTI	CS																
REGU	LAR SEAS	ON																
YEAR	TEAM	GP	G	Α	PTS	PIM	PPG	PPA	SHG	SHA	GWG	LB	TO	CT0	S	SPCT	SOG	F0
2015	Minnesota	12	19	34	53	4	1	2	0	0	1	54	48	3	129	.147	87	0-0
2014	Minnesota	18	26	54	80	8	6	16	5	2	1	92	54	11	224	.116	159	0-0
2013	Minnesota	14	32	63	95	2	6	16	1	2	1	55	52	7	134	.239	104	0-0
2012	Minnesota	16	25	58	83	8	8	24	0	4	2	56	48	8	162	.154	118	0-0
2011	Minnesota	16	27	43	70	6	6	16	0	0	1	57	48	10	156	.173	116	0-0
2010	Minnesota	16	32	64	96	2	3	21	1	0	1	68			170	.188	128	0-0
2009	Edmonton	13	19	22	41	0	3	8	2	1	1	48			123	.154	96	0-1
2008	Chicago	12	14	13	27	4	2	3	2	1	0	37			98	.143	77	0-0
2007	San Jose	13	10	13	23	21	3	3	0	1	0	44			57	.175	37	0-0
2006	Calgary	5	4	4	8	2	1	0	0	0	0	13			25	.160	15	0-0
Caree	r Totals	135	208	368	576	57	39	109	11	11	8	524	250	39	1278	.000	937	0-1
POSTS	SEASON																	
YEAR	TEAM	GP	G	Α	PTS	PIM	PPG	PPA	SHG	SHA	GWG	LB	TO	CT0	S	SPCT	SOG	F0
2013	Minnesota	2	2	13	15	0	0	2	0	0	0	11	3	0	20	.100	12	0-0
2012	Minnesota	2	1	5	6	2	0	3	0	0	0	13	10	1	22	.045	17	0-0
2011	Minnesota	1	2	1	3	2	0	1	0	0	0	3	2	0	14	.143	9	0-0
2010	Minnesota	1	2	0	2	0	0	0	0	0	0	6			9	.222	9	0-0
2007	San Jose	2	3	0	3	2	2	0	0	0	0	10			12	.250	10	0-0
2006	Calgary	0	0	0	0	0	0	0	0	0	0	0			0	.000	0	0-0
Caree	r Totals	8	10	19	29	6	2	6	0	0	0	43	15	1	77	.000	57	0-0

2016 ROSTER



#	Name	Pos.	Shoots	DOB	Hometown	College/Club	Ht/Wt
4	Josh Sullivan	D	Right	5/5/1990	Red Deer, AB	Coquitlam Adanacs	6'1"/185
8	Greg Downing	D	Left	3/25/1985	Auburn, NY	Fairfield	6'1"/185
15	Ilija Gajic	D	Left	2/21/1985	Burnaby, BC	University of Denver	6'0"/190
16	Adam Jones	F	Left	7/31/1989	Owen Sound, ON	Canisius College	5'11"/175
17	Chris Wardle	F	Left	6/18/1992	Victoria, BC	Victoria Shamrocks	6'0"/175
18	Robert Hope	D	Left	7/20/1991	Peterborough, ON	Pfeiffer University	6'3"/190
19	Cameron Holding	D	Left	10/10/1989	Whitby, ON	Grand Valley State University	6'1"/210
23	Jordan Gilles	D	Right	10/5/1994	Richmond, BC	Delta Islanders	5'11"/190
24	John Grant Jr.	F	Left	11/7/1974	Peterborough, ON	SUNY Morrisville/Univ. of Delaware	6'2"/224
27	Alex Buque	G	Right	9/27/1992	Whitby, ON	New Westminster Salmonbellie	s 5'10"/230
35	Jeremy Noble	F	Right	9/5/1991	Orangeville, ON	University of Denver	5'9"/170
37	Dan Coates	D	Right	4/6/1987	St. Catharines, ON	Canisius College	6'0"/195
45	Dillon Ward	G	Right	3/28/1991	Orangeville, ON	Bellarmine University	6'5"/195
51	Eli McLaughlin	F	Left	8/25/1993	Surrey, BC	Coquitlam Adanacs	6'1"/185
61	Mike Burke	F	Right	3/20/1990	Wasaga Beach, ON	Brampton Excelsiors	6'1"/175
62	Creighton Reid	D	Left	1/20/1987	Milton, ON	Ryerson University	6'2"/195
82	Joey Cupido	D	Right	8/14/1990	Hamilton, ON	Six Nations Arrows	5'10"/175
90	Jackson Decker	F	Right	4/18/1990	Port Moody, BC	Limestone College	6'1"/194
94	Bryce Sweeting	D	Left	7/7/1994	Peterborough, ON	Peterborough Lakers Jr. A	6'2"/190
98	Callum Crawford	F	Right	11/7/1984	Ottawa, ON	Dowling	6'3"/205
Pra	ctice Squad						
2	Conrad Chapman	D	Left	6/24/1992	Prince George, BC	Nanaimo Timbermen	6'6"/230
25	Mike Woods	D	Right	3/21/1990	Newmarket, ON	University at Albany	6'2"/215
44	Jamie Lincoln	F	Left	7/7/1986	St. Catharines, ON	Hofstra University	6'1"/185
Ina	ctive Roster						
5	Eric Law	F	Right	4/19/1991	Centennial, CO	University of Denver	5'10"/170
12	Cam Flint	F	Right	10/10/1990	Georgetown, ON	University of Denver	5'11"/190
77	Tyler Codron	D	Right	10/20/1986	Port Coquitlam, BC	Port Coquitlam Saints	6'0"/210

Captain: Dan Coates

Alternate Captain: John Grant, Jr. **Alternate Captain:** Cam Holding

PRONUNCIATION GUIDE



#	Name	Pos.	Pronunciation	Status
4	Josh Sullivan	D		Active Roster
8	Greg Downing	D		Active Roster
15	Ilija Gajic	D	ILL-ee-uh GUYTCH	Active Roster
16	Adam Jones	F		Active Roster
17	Chris Wardle	F	WAR-dull	Active Roster
18	Robert Hope	D		Active Roster
19	Cam Holding	D		Active Roster
23	Jordan Gilles	D	GILL-iss	Active Roster
24	John Grant Jr.	F		Active Roster
27	Alex Buque	G	B00-kay	Active Roster
35	Jeremy Noble	F		Active Roster
37	Dan Coates	D	Coats	Active Roster
45	Dillon Ward	G		Active Roster
51	Eli McLaughlin	F	EE-lie mick-LAUCK-lin	Active Roster
61	Mike Burke	F		Active Roster
62	Creighton Reid	D	CRAY-tin REED	Active Roster
82	Joey Cupido	D	kuh-PEE-doe	Active Roster
90	Jackson Decker	F		Active Roster
94	Bryce Sweeting	D		Active Roster
98	Callum Crawford	F	CAL-umm	Active Roster
2	Conrad Chapman	D		Practice Player
25	Mike Woods	D		Practice Player
44	Jamie Lincoln	F		Practice Player
77	Tyler Codron	D	KAAAH-drin	Injured Reserve
5	Eric Law	F		Physically Unable to Perform List
12	Cam Flint	F		Physically Unable to Perform List
-	Steve Govett	-	GUH-vitt	President, GM & Governor
-	Don Sunblade	-	SUN-blade	Assistant General Manager
-	Dan Carey	-		Director of Player Personnel
-	Pat Coyle	-	KOY-uhl	Coach
-	Chris Gill	-		Coach
-	Dan Stroup	-	Strewp	Coach
-	Joel Raether	-	RAETH-uhr	Head of Sports Performance
-	Ken Szarka	-	CZAR-kuh	Performance Coach
-	Mark Zaccone	-	zuh-CONE	Trainer



SEASON-BY-SEASON RECORD


Season	GP	W	L	Pct.	Finished	Playoffs
2003	16	9	7	.563	First, East	Lost league semifinal
2004	16	13	3	.813	First, West	Lost division final
2005	16	8	8	.500	Third, West	Lost division semifinal
2006	16	10	6	.625	Second, West	Won league championship
2007	16	12	4	.750	First, West	Lost division semifinal
2008	16	9	7	.563	Second, West	Lost division semifinal
2009	16	7	9	.437	Fourth, West	Lost division semifinal
2010	16	4	12	.250	Fifth, West	Did not qualify
2011	16	5	11	.313	Fourth, West	Lost division semifinal
2012	16	11	5	.688	Second, West	Lost division semifinal
2013	16	7	9	.437	Fourth, West	Lost division semifinal
2014	18	8	10	.444	Third, West	Lost division semifinal
2015	18	9	9	.500	Second, West	Lost division semifinal
Totals	212	112	100	528		

		Home	Record	i		Road	Record	
Season	GP	W	L	Pct.	GP	W	L	Pct.
2003	8	6	2	.750	8	3	5	.375
2004	8	7	1	.875	8	6	2	.750
2005	8	5	3	.625	8	3	5	.375
2006	8	6	2	.750	8	4	4	.500
2007	8	7	1	.875	8	5	3	.625
2008	8	6	2	.750	8	3	5	.375
2009	8	4	4	.500	8	3	5	.375
2010	8	0	8	.000	8	4	4	.500
2011	8	3	5	.375	8	2	6	.250
2012	8	5	3	.625	8	6	2	.750
2013	8	3	5	.375	8	4	4	.500
2014	9	4	5	.444	9	4	5	.444
2015	9	6	3	.667	9	3	6	.333
Totals	106	62	44	.585	106	50	56	.472



RECORD BY MONTH

Season	December	January	February	March	April	May
2003		3-2	1-3	3-2	2-0	
2004		4-2	4-0	4-1	1-0	
2005		2-2	3-1	2-2	1-3	
2006	0-1	2-2	2-0	3-2	3-1	
2007	1-0	4-1	4-0	2-2	1-1	
2008	1-0	3-0	1-2	1-2	3-3	
2009		2-2	2-2	2-2	1-3	
2010		2-3	0-3	0-3	2-3	
2011		1-3	0-4	1-1	3-3	
2012		4-0	2-1	4-2	1-2	
2013		1-2	1-3	3-3	2-1	
2014	0-1	2-4	2-1	1-3	3-1	
2015		3-1	1-3	3-1	2-3	0-1
Totals	2-2	33-24	23-23	29-26	25-24	0-1





HEAD COACHES

Dad Janean	Season	W	L	Pct.
Rod Jensen	2003	4	5	.444
Jamie Batley	2003	5	2	.714
	2004	13	3	.813
	2005	8	8	.500
Totals	3 seasons	26	13	.667
Gary Gait	2006	10	6	.625
	2007	12	4	.750
Totals	2 seasons	22	10	.688
Bob McMahon	2008	9	7	.563
	2009	7	9	.438
	2010	0	2	.000
Totals	3 seasons	16	16	.500
Steve Govett	2010	2	5	.286
Totals	1 seasons	2	5	.286
Bob Hamley	2010	2	5	.400
•	2011	5	11	.313
	2012	11	5	.688
	2013	7	9	.437
	2014	4	7	.364
Totals	5 seasons	29	37	.439
Pat Coyle, Chris G	II,			
Dan Stroup	2014	4	3	.571
	2015	9	9	.500
Totals	2 seasons	13	12	.520

ASSISTANT COACHES

	Season
Jamie Batley, Tony Resch, Ward Sanderson	2003
Walt Christianson, George McGeeney	2004
Walt Christianson, Daren Fridge	2005
Russ Heard, Dan Pratt	2006
Russ Heard, George McGeeney, Dan Pratt	2007
Bob Hamley, Russ Heard, Dan Pratt	2008
Dan Pratt, Russ Heard, Dan Perreault	2009
Dan Pratt, Dan Perreault, Ward Sanderson, Bob Hamley	2010
Ed Comeau, Sean Farris, Ward Sanderson	2011
Ed Comeau, Sean Farris, Ward Sanderson	2012
Ed Comeau, Sean Ferris	2013
Ed Comeau, Sean Ferris, Dallas Eliuk, Joel Raether	2014
Dallas Eliuk, Joel Raether	2015
Joel Raether	2016

CAPTAINS

	Season
Gary Gait	2003-2005
Gavin Prout	2006–2009, 2012, 2013
John Gallant	2010–2011
John Grant Jr.	2014–2015
Dan Coates	2016

GENERAL MANAGER

Season

Steve Govett 2003-present

ATTENDANCE

Season	Total	Average	NLL Rank	Single-Game High	Sellouts
2003	131,907	16,488	Second	18,207 (twice)	2
2004	140,942	17,618	First	18,290	5
2005	136,286	17,036	Second	18,326	2
2006	132,347	16,543	First	18,027	1
2007	134,359	16,795	First	18,027	2
2008	139,719	17,464	First	18,301	3
2009	131,791	16,474	Second	17,712	0
2010	120,288	15,036	Second	15,727	0
2011	126,927	15,866	Second	17,841	0
2012	121,913	15,239	Second	17,116	0
2013	126,084	15,761	First	17,622	0
2014	141,356	15,706	First	17,109	0
2015	133,091	14,788	First	16,239	0
Totals	1,717,010	16,198		18,326	15



SEASON OPENERS

Season	Date	Opponent	Result	Attendance	Site
2003	Jan. 3	Toronto	W, 13-12 OT	16,125	Denver
2004	Jan. 2	San Jose	W, 17-8	17,778	Denver
2005	Jan. 1	Calgary	W, 12-7	16,397	Denver
2006	Dec. 30, 2005	Philadelphia	L, 13-11	15,726	Denver
2007	Dec. 30, 2006	Rochester	W, 20-15	15,670	Denver
2008	Dec. 29, 2007	Calgary	W, 10-9	17,811	Denver
2009	Jan. 10	Portland	L, 14-5	6,859	Portland, Ore.
2010	Jan. 9	Washington	L, 17-8	4,737	Everett, Wash.
2011	Jan. 8	Washington	L, 11-10	17,029	Denver
2012	Jan. 14	Minnesota	W, 20-14	14,106	Denver
2013	Jan. 12	Washington	L, 17-13	13,148	Denver
2014	Dec. 28, 2013	Edmonton	L, 13-10	15,596	Denver
2015	Jan. 3	Minnesota	W, 20-13	8,974	St. Paul, Minn.

SINGLE-SEASON, WIN-LOSS RECORDS

Wins

Most wins	13	2004
Most home wins	7	2004, 2007
Most road wins	6	2004, 2012
Fewest wins	4	2010
Fewest home wins	0	2010
Fewest road wins	2	2011
Largest margin of victory	12	March 26, 2004 (18-6 vs. San I

Largest margin of victory 12 March 26, 2004 (18-6 vs. San Jose)

Losses

Most losses	12	2010
Most home losses	8	2010
Most road losses	6	2011, 2015
Fewest losses	3	2004
Fewest home losses	1	2004, 2007
Fewest road losses	2	2004, 2012
Largest margin of defeat	10	Feb. 10, 2011 (20, 7 vs. Weekingt

Largest margin of defeat 13 Feb. 18, 2011 (20-7 vs. Washington)

OVERTIME

Most overtime games	3	2004, 2010, 2011, 2014
Most overtime wins	3	2004, 2010
Most overtime losses	2	2009, 2011
Fewest overtime games	1	2005, 2008
Fewest overtime wins	0	2009
Fewest overtime losses	0	2004 2005 2007 2008 2012 2015



SINGLE-SEASON STREAKS

Winning

Longest winning streak

Longest home winning streak

Longest road winning streak

6 Feb. 7 – March 13, 2004; Jan. 25 – March 17, 2007; Jan. 14 – Feb. 18, 2012

Bec. 30, 2006 – Feb. 24, 2007

Jan. 18 – March 13, 2004; Jan. 20 – March 3, 2012

Losing

Longest losing streak 7 Jan. 30 – March 27, 2010; Jan. 22-March 4, 2011 Longest home losing streak 8 Jan. 16 –April 23, 2010

Longest road losing streak 5 Jan. 12 – March 16, 2003; Jan. 29-April 8, 2011

GOALS

Most Goals

Season	226	2003
Game	20	vs. Rochester on Dec. 30, 2006; vs. Minnesota on Jan. 14, 2012; at Minnesota on Jan. 3, 2015;
		vs. Vancouver on Jan. 24, 2015
Half	15	at Minnesota on Jan. 3, 2015 (second)
Quarter	11	at Minnesota on Jan. 3, 2015 (fourth)

Most Home Goals

Season	123	2003
Game	20	vs. Rochester on Dec. 30, 2006; vs. Minnesota on Jan. 14, 2012; vs. Vancouver on Jan. 24, 2015
Half	13	vs. New Jersey on Feb. 8, 2003 (second); vs. Minnesota on Jan. 14, 2012 (second)
Quarter	8	vs. Minnesota on Jan. 14, 2012 (fourth)

Most Road Goals

Season	107	2006
Game	20	at Minnesota on Jan. 3, 2015
Half	15	at Minnesota on Jan. 3, 2015 (second)
Quarter	11	at Minnesota on Jan. 3, 2015 (fourth)

HIGHEST SCORING GAMES

Goals	Date	Opponent	Result	Site
35	Mar. 23, 2003	New Jersey	W, 18-17	E. Rutherford, NJ
35	Mar. 28, 2003	Albany	W, 19-16	Denver
35	Feb. 3, 2006	Arizona	W, 18-17 OT	Glendale, AZ
35	Dec. 30, 2006	Rochester	W, 20-15	Denver
34	January 14, 2012	Minnesota	W, 20-14	Denver
34	Feb. 21, 2003	Albany	L, 19-15	Albany, NY
34	Feb. 4, 2005	Calgary	L, 18-16	Calgary, Alberta
34	Mar. 24, 2007	Buffalo	L, 19-15	Buffalo, NY
34	Jan. 14, 2012	Minnesota	W, 20-14	Denver
33	Jan. 3, 2015	Minnesota	W, 20-13	St. Paul, Minn.
33	Jan. 10, 2015	Calgary	W, 17-16 OT	Denver



SEASON-BY-SEASON LEADERS

Season 2003 2004 2005 2006	Goals G. Gait – 61 G. Gait – 55 G. Gait – 33 C. Gill – 29	Assists T. Dowling – 42 G. Prout – 57 G. Prout – 50 G. Prout – 64	Points G. Gait – 96 G. Gait – 93 G. Gait – 81 G. Prout – 93	Loose Balls E. Miller – 186 G. Prout – 107 J. Jalbert – 141 J. Jalbert – 152	Goaltender (GAA) E. Miller – 13.09 G. Nash – 10.68 G. Nash – 11.16 G. Nash – 10.29
2000	G. Prout – 29	d. Frout 04	d. Frodt 50	o. oalbort 102	G. Naon 10.20
2007	D. Carey – 32	G. Prout – 59	G. Prout – 89	J. Sims – 136	C. Levis – 10.50
2008	B. Langtry – 30	G. Prout – 67	G. Prout – 92	N. Gajic – 121	C. Levis – 10.04
2009	B. Langtry – 38	G. Prout – 48	B. Langtry – 79	B. Safarik – 98	A. Leyshon – 10.93
2010	J. Shewchuk – 31	B. Langtry – 41	J. Shewchuk – 66	J. Shewchuk – 83	C. Levis – 11.43
2011	J. Grant – 36	J. Grant – 47	J. Grant – 83	I. Gajic – 101	C. Levis – 9.99
2012	J. Grant – 50	J. Grant – 66	J. Grant – 116	I. Gajic – 124	C. Levis – 12.26
2013	J. Grant – 43	J. Grant – 48	J. Grant – 91	J. Cupido — 101	T. Belanger – 10.77
2014	J. Grant – 40	J. Grant – 51	J. Grant – 91	B. Snider – 161	D. Ward – 11.40
2015	A. Jones – 51	J. Grant – 57	A. Jones – 93	B. Snider – 119	A. Buque – 9.36

ALL-TIME LEADERS

Franchise History (dating back to 1987 including Baltimore, Pittsburgh and Washington)

Rank	Games Played	Goals	Assists	Points	Loose Balls
1.	J. Gallant – 196	G. Gait – 387	G. Prout – 459	G. Gait – 722	J. Gallant – 891
2.	B. Langtry – 132	B. Langtry – 230	G. Gait – 335	G. Prout – 664	J. Sims – 770
3.	G. Prout – 127	G. Prout – 205	B. Langtry – 273	B. Langtry – 503	P. Cantabene – 683
4.	N. Carlson – 118	J. Grant – 203	J. Grant - 269	J. Grant – 472	G. Gait – 655
5.	G. Gait – 113	A. Jones – 152	P. Cantabene – 157	A. Jones – 306	G. Prout – 647
6.	J. Sims – 112	M. Shearer – 115	A. Jones – 154	J. Shewchuk – 257	B. Langtry – 604
7.	T. Ethington – 104	J. Shewchuk – 112	D. Carey – 147	P. Cantabene – 245	N. Carlson – 453
8.	P. Cantabene – 96	P. Gait – 111	J. Shewchuk – 145	D. Carey – 236	J. Jalbert – 380
9.	C. Levis – 88	D. Halladay – 96	S. Pollock – 117	P. Gait – 216	J. Hanford – 375
10.	J. Grant - 81 (t10)	D. Carey – 89	J. Sims – 108	M. Shearer – 208	I. Gajic – 356
	G. Nash – 81 (t10)	T. Hormes - 89			
	B. Reese – 81 (t10)				

Colorado Mammoth History

Rank	Games Played	Goals	Assists	Points	Loose Balls
1.	J. Gallant – 181	B. Langtry – 230	G. Prout – 459	G. Prout – 664	J. Gallant – 783
2.	B. Langtry – 132	G. Prout – 205	B. Langtry – 273	B. Langtry – 503	G. Prout – 647
3.	G. Prout – 127	J. Grant - 203	J. Grant – 269	J. Grant – 472	J. Sims – 629
4.	N. Carlson – 118	A. Jones - 152	A. Jones – 154	A. Jones – 306	B. Langtry – 604
5.	T. Ethington — 104	G. Gait – 149	D. Carey – 147	G. Gait – 270	N. Carlson – 453
6.	C. Levis – 88	J. Shewchuk – 112	J. Shewchuk – 145	J. Shewchuk – 257	J. Jalbert – 380
7.	J. Sims – 87	D. Carey – 89	G. Gait – 121	D. Carey – 236	J. Hanford – 375
8.	J. Grant – 81 (t8)	S. Pollock – 73	S. Pollock – 117	S. Pollock – 190	I. Gajic – 356
9.	G. Nash – 81 (t8)	B. Prepchuk – 67	J. Sims – 83	J. Sims — 147	C. Holding – 355
10.	R. Catton – 77	D. Halladay – 65	N. Carlson – 81	B. Prepchuk – 139	T. Ethington – 328



MAMMOTH ALL-PROS

Season	Player	All-Pro team
2003	Gary Gait	First
2004	Gary Gait	First
	Gee Nash	First
	Gavin Prout	Second
2005	Gary Gait	Second
2006	Gavin Prout	First
	Jay Jalbert	Second
2007	Gavin Prout	Second
2008	Gavin Prout	Second
2012	John Grant Jr.	First
2013	John Grant Jr.	Second
2014	Adam Jones	Second
2015	Joey Cupido	First
	Adam Jones	Second

MAMMOTH ALL-STARS

Season	Date		Site		Result	Attendance
2004	Feb. 22		Pep	si Center – Denver	East 19, West 15	16,742
Player		G	Α	Pts		
Cavin Dra	.+	1	2	C		

Gavin Prout 4 2 6
Jay Jalbert 1 1 2
Gary Gait 0 2 2
Jamie Hanford 1 0 1

 Goaltender
 W
 L
 Mins
 GAA
 Pct

 Gee Nash
 0
 0
 30:53
 15.54
 .667

Season	Date	Site	Result	Attendance
2005	Feb. 26	Pengrowth Saddledome – Calgary, Alberta	East 11, West 10	11,511

Player G Α Pts **Gavin Prout** 1 1 2 Gary Gait 0 1 Jay Jalbert 1 0 1 Pat Coyle 0 1 1

 Goaltender
 W
 L
 Mins
 GAA
 Pct

 Gee Nash
 0
 1
 25:45
 11.65
 .792



MAMMOTH ALL-STARS (CONT.)

Season	Date	Site	Result	Attendance
2006	Feb. 25	Air Canada Centre - Toronto	West 14, East 13	15,924

Player	G	A	Pts
Jay Jalbert	1	5	6
Dan Carey	2	1	3
Gavin Prout	0	2	2

Season	Date	Site	Result	Attendance
2007	March 10	Rose Garden – Portland, OR	Fast 20 West 16	12 856

Player	G	Α	Pts
Gavin Prout	3	5	8
Josh Sims	1	1	2
Dan Carey	0	2	2
John Gallant	0	1	1

Goaltender	W	L	Mins	GAA	Pct
Gee Nash	0	1	30:00	20.00	.600

Season	Date	Site	Result	Attendance
2008	March 16	Rexall Place – Edmonton, Alberta	Fast 17, West 16, OT	9.574

Player	G	Α	Pts
Dan Carey	3	3	6
Gavin Prout	2	0	2
Nick Carlson*	0	2	2
*Substitute for injure	d Josh S	Sims	

Goaltender	W	L	Mins	GAA	Pct
Gee Nash	0	0	30.00	10.00	86

•				
Season	Date	Site	Result	Attendance
2009	March 7	Pepsi Center – Denver, CO	East 27, West 21	13,380

Player	G	Α	Pts
Brian Langtry	2	3	5
Nick Carlson	1	2	3
Gavin Prout	2	4	6
Bruce Murray	0	1	1

Goaltender	W	L	Mins	GAA	Pct
Andrew Levshon	0	1	30:00	26.00	.649



MAMMOTH ALL-STARS (CONT.)

Season	Date	SITE	Result
2011	Feb. 27	Turning Stone & Casino Events Center – Verona, NY	East 30, West 26

Player	G	Α	Pts
Mac Allen	0	0	0
John Grant, Jr.	5	0	5

Goaltender	W	L	Mins	GAA	Pct
Chris Levis	0	1	30:00	36.00	.581

Season	Date	Site	Result	Attendance
2012	Feb. 25	First Niagra Center – Buffalo, NY	West 20, East 18	13,466

Player	G	Α	Pts
John Grant Jr.	1	3	4
Adam Jones	1	4	5
Gavin Prout	4	0	4
Rory Smith	0	0	0

Goaltender	W	L	Mins	GAA	Pct
Chris Levis	0	0	30:00	22.00	.718

MAMMOTH ALL-ROOKIE TEAM MEMBERS

Season	Player
2003	Brian Langtry
2006	Dan Carey
2007	Nenad Gajic, Jamie Shewchuk
2012	Adam Jones
2013	Joey Cupido
2014	Dillon Ward
2015	Alex Buque, Robert Hope, Eli McLaughlin, Jeremy Noble

^{*}NLL-record four teammates named to the All-Rookie Team



NLL AWARDS



2003 Most Valuable Player

Gary Gait's historic first season in Denver showed Colorado fans exactly why he is considered to be the best player in National Lacrosse League history. Gait carried the Mammoth in its inaugural season, smashing the single-season scoring record with 61 goals. He added 35 assists to finish third in overall league scoring with 96 points and was the centerpiece of the Mammoth offense that finished second in league scoring.



2003 Rookie of the Year

Brian Langtry quickly endeared himself to fans in Denver by scoring the overtime game-winner against the Toronto Rock in the Colorado Mammoth's first ever game on Jan. 3, 2003. He continued to delight fans of the fledging Mammoth during the 2003 season with his deadly shooting and fiery on-field persona. Langtry racked up 28 goals and 34 assists to place third on the team in scoring and led all NLL rookies with 62 points.



2004 Sportsmanship Award

Mammoth captain Gary Gait, who led the NLL with 55 goals and five game-winning goals, served just four penalties for eight penalty minutes in 16 games. The Mammoth was the third-least penalized team this season, averaging just 18.75 penalty minutes per game.



2004 Goaltender of the Year

Gee Nash was named the National Lacrosse League's top goaltender after posting a career-high 11 wins and back-stopping his team to the league's best record. In his fifth NLL season Nash recorded a league-best .790 save percentage and posted the third-best goals against average (10.68) among regular starting goaltenders.



2005 Sportsmanship Award

Gary Gait won the Sportsmanship Award for the second consecutive season in 2005 after retiring as the National Lacrosse League's all-time leading scorer. Gait served just two penalties for four penalty minutes in 16 games, while finishing ninth in league scoring with 81 points. The Mammoth was the fourth-least penalized team in 2005, averaging 23.25 penalty minutes per game.



2008 Sportsmanship Award

The Mammoth's Dan Carey deservingly won the NLL 2008 Sportsmanship Award. The left-handed forward has played three seasons for the Mammoth and in his 43 career games; Carey has accumulated only 11 penalty minutes, none in 2008. Before suffering a season-ending injury in 2008, Carey scored 22 goals and 27 assists in 11 games. Admired by teammates and opponents alike, Carey was named to the 2008 All-Star team. The Mammoth was the 4th least penalized team in the National Lacrosse League in 2008, averaging 20.56 penalty minutes per game.



2012 Most Valuable Player

John Grant Jr. rewrote the NLL record books, setting a new single-season points record (116) despite missing two games. His 50 goals were tops in the NLL, and his 19 power-play assists were second-most. Grant scored his 500th career goal and recorded his 1000th career point and 1000th career loose ball. He was a three-time NLL Player of the Month and four-time NLL Offensive Player of the Week.



NLL AWARDS (CONT.)



2012 Rookie of the Year

Adam Jones, the third overall pick in the 2011 NLL Entry Draft, led all rookies in points (76) and assists (47). Both were franchise rookie records, as was his goal total (29). Jones was a three-time NLL Rookie of the Week and two-time NLL Rookie of the Month. He was the team's third-leading scorer.



2015 Transition Player of the Year

Joey Cupido enjoyed a breakout season in 2015, leading all defensemen in goals (16) and points (31). He topped the National Lacrosse League with 40 caused turnovers while his .372 shooting percentage was best among all players league-wide who scored nine or more goals. Cupido's four short-handed tallies were the most among defensemen, and one shy of the league-leader.

EXECUTIVE AWARDS

Steve Govett 2004 Executive of the Year

John Ellis

Jason Linscott

Brian Kitts

Dave Reeder

2005 Sponsorship Executive of the Year
2005 Ticket Sales Executive of the Year
2008 Marketing Executive of the Year
2008 Sponsorship Executive of the Year

COLORADO MAMMOTH TEAM AWARDS (CREATED IN 2015)



Jay Jalbert Award (Teammate of the Year) Tyler Codron



Fan Choice Award (Selected by the Fans) Joey Cupido



Dave Stilley Award (Top Defenseman)
Dan Coates



Jamie Hanford Award (Most Inspirational) Jeremy Noble



Gary Gait Award (Most Valuable Player) Adam Jones



President's Award (Standard of Excellence, Team's Highest Honor) Cody Moll



ENTRY DRAFT SELECTIONS

LIIII	DIVIII I OLL	LUTIONO	
2002			
Round	Selection	Player	U.S. College/Canadian Club
2	21	Ryan Soliday	Syracuse
5	57	Billy St. George	Syracuse
6	69	Kevin Smithies	Bucknell
7	81	Tom Ethington	Denver
8	93	Chase Jaeger	Delta
9	104	Brad Reppert	Towson
9	105	Mike Nappolilli	Colorado State
Ü	100	тико таррони	colorado ciato
2003			
Round	Selection	Player	U.S. College/Canadian Club
3	24	Curtis Smith	Ohio State
3	31	Brian Potter	Victoria
4	35	Dan Cocchi	Towson
5	45	Graham Palmer	Victoria
6	55	Devon Spilker	Limestone
7	65	Pat Meyers	Ohio State
8	76	Mike Frissora	Middlebury
			•
2004			
Round	Selection	Player	U.S. College/Canadian Club
3	29	Lee Zink	Maryland
4	40	Cory Vann	Denver
5	52	Andrew Huelskoetter	Denver
6	63	Mark Plonkey	Colorado State
2005			
Round	Selection	Player	U.S. College/Canadian Club
1	7	Dan Carey	Canisius
2	16	Ryan Marshall	Duke
3	28	Shawn Williams	Surrey (British Columbia)
4	39	Scott Davidson	Denver
5	50	Andy Glen	Peterborough (Ontario)
6	62	Adam Hughes	Cortland State
U	02	Additi Hughes	Cortiana State
2006			
Round	Selection	Player	U.S. College/Canadian Club
1	13	Gary Bining	Ohio State
2	25	Jamie Shewchuk	Burnaby (British Columbia)
3	34	Matt Poskay	Virginia
4	51	Curtis Morwick	Victoria (British Columbia)
5	64	Casey Cittadino	Towson
6	77	Sean Morris	Massachusetts



ENTRY DRAFT SELECTIONS (CONT.)

2007 Round 2 3 3 4 6	Selection 26 30 40 54 82	Player Nathan Sanderson Dylan Llord Matt Wilson Andrew Spack Ryan Clark	U.S. College/Canadian Club Rutgers St. Catherines (Ontario) Coquitlam (British Columbia) Loyola (Md.) Nanaimo (British Columbia)
2008 Round 1 3 4 6	Selection 7 31 43 69	Player Matt Danowski Mike Ward Terry Kiminer Ryan McFadyen	U.S. College/Canadian Club Duke University Duke University University of Maryland, Baltimore Duke University
2009 Round 1 1 2 3 4 6	Selection 4 5 17 32 35 55	Player Cliff Smith Alex Gajic Brad Richardson Shaun Dhaliwal Ryan McFadyen Neil Tyacke	U.S. College/Canadian Club University of Denver University of Denver University of Denver Burnaby, BC Duke University New Westminster, BC
2010 Round 2 3 5 6	Selection 11 22 42 52	Player Ned Crotty Ken Clausen John Rae Mark Farthing	U.S. College/Canadian Club Duke University University of Virginal Barrie, ON Peterborough, ON
2011 Round 1 1 2 2 2 4 5 6	Selection 3 8 13 14 16 30 38 47	Player Adam Jones Dan Coates Jordan McBride Jamie Lincoln Tye Belanger Craig England Joey Cupido Jovan Miller	U.S. College/Canadian Club Canisius College Canisius College Stony Brook University Hofstra University Peterborough Lakers Orangeville, ON Six Nations, ON Syracuse University



ENTRY DRAFT SELECTIONS (CONT.)

2012 Round 1 5	Selection 9 44 53	Player Colton Clark Jaeden Gastaldo Alex Demopoulos	U.S. College/Canadian Club Bellarmine University Langley Thunder University of Denver
2013 Round 1 4 4 5 6	Selection 3 31 32 40 49	Player Dillon Ward Cody McMahon Cameron Mann Dom Sebastiani Jake Weidner	U.S. College/Canadian Club Bellarmine University Orangeville Northmen Jacksonville University University of Delaware Brampton Excelsiors Junior 'A'
2014 Round 1 1 2 4 5 5 6	Selection 4 7 17 32 41 42 50	Player Eli McLaughlin Robert Hope Alex Buque Zach Rogers DJ Giacobbo Terry Ellis Mike Crampton	U.S. College/Canadian Club Coquitlam Adanacs Pfeiffer University New Westminster Salmonbellies Providence College Canisius College University of Denver Air Force Academy
2015 Round 4 5	Selection 32 45 52	Player Bryce Sweeting Dane Sorensen Jordan Gilles	U.S. College/Canadian Club Peterborough Lakers Junior 'A' Florida Southern College Delta Islanders Junior 'A'



2003 SEASON-BY-SEASON RESULTS AND STATISTICS

First place, East Division / Record: 9-7 (Home: 6-2; Away: 3-5; Overtime: 1-1)

Jan. 3 Jan. 1 Jan. 2 Jan. 3 Feb. 6 Feb. 8 Feb. 1 Feb. 2 March March March April 5 April 1	1 Ottawa 8 Philadelphia 15 Philadelphia 16 N.Y. Saints 16 N.Y. Saints 17 New Jersey 18 Calgary 19 Albany 19 Vancouver 19 Vancouver 19 Albany 10 Vancouver 19 New Jersey 19 Albany 19 Calgary 10 Calgary	V L V L V L L V V V V	Result W, 13-12 OT ., 13-11 W, 13-9 ., 13-11 W, 19-13 ., 20-12 W, 16-14 ., 14-13 OT ., 19-15 W, 18-12 ., 14-9 ., 16-12 W, 18-17 W, 19-16 W, 11-11 W, 11-10	1 1 2 2 3 3 3 4 4 4 4 5 6 6 6 7 8 8 8 8 8 8 8 8 8 8 8 8 8 8 8 8	Record 1-0 1-1 2-1 2-2 3-2 3-3 4-3 4-5 5-5 5-7 6-7 7-7	Attendan 16,125 3,586 16,606 13,848 18,207 3,472 14,735 15,175 3,210 16,032 7,250 16,820 6,287 18,207 13,139 17,888	ce	Denver Uniondale Denver Denver Albany, N Denver Vancouve Denver E. Ruther Denver	Denver Ottawa Denver Philadelphia Denver Uniondale, N.Y. Denver Denver Albany, N.Y. Denver Vancouver, B.C. Denver E. Rutherford, N.J. Denver Calgary, Alberta Toronto PPG SHG 0 0		
No. 00 3 4 5 6 11 12 13 14 16 17 17 19 21 22 23 28 34 41 43 66 77 88 91 Totals		GP 14 16 16 16 15 16 13 15 4 14 12 1 14 16 2 1 4 15 10 9 6 7 12 8	G 0 30 11 1 28 3 14 3 2 28 21 1 8 0 61 0 0 1 1 3 0 2 5 2 2 8 6 1 9 1 9 1 9 1 9 1 9 1 9 1 9 1 9 1 9 1	A 3 29 10 5 34 5 14 18 1 42 19 0 20 23 35 4 0 1 8 6 2 4 2 6 5 296 GA	Pts 3 59 21 6 62 8 28 21 3 70 40 1 28 23 96 4 0 2 9 9 2 7 2 8 10 522	Shots 0 203 42 18 140 7 70 12 4 182 106 9 34 3 253 3 1 1 4 10 2 11 0 23 33 1171 Saves	GWG 0 2 0 0 3 0 0 0 0 1 0 0 0 0 0 0 0 0 0 0 0 0	0 10 1 0 6 0 2 0 0 6 3 0 1 0 0 0 0 0 0 0 0 0 0 0 0 0 0 0 0 0	0 2 1 0 1 1 0 2 0 1 6 0 0 0 0 0 0 0 0 0 0 0 0 0 0 0 0 0	LB 31 74 37 80 107 75 36 86 10 73 42 0 112 186 105 7 0 8 61 36 29 20 16 72 8 1312	
No. 00 21 Totals	Goaltender Tom Still Erik Miller	GP 5 16	Mins 142:24 811:20 968:31	GA 44 177 223	Avg 18.54 13.09 13.81	Saves 81 529 610	Pct. .648 .749 . 732	W 1 8 9	L 1 6 7		



2004 SEASON-BY-SEASON RESULTS AND STATISTICS

First place, West Division / Record: 13-3 (Home: 7-1; Away: 6-2; Overtime: 3-0)

Jan. 2 Jan. 9 Jan. 10 Jan. 18 Jan. 25 Jan. 30 Feb. 7 Feb. 14 Feb. 27 Feb. 28 March 6 March 1 March 1 March 2 April 3	Rochester Arizona Calgary	V V V V V V V V V V V V V V V V V V V	Nesult V, 17-8 V, 12-11 ,, 13-12 V, 13-12 OT V, 14-13 OT V, 14-13 V, 11-10 V, 13-12 OT V, 13-8 V, 15-10 V, 13-12 V, 18-12 V, 18-12 V, 18-18 V, 11-8 V, 11-8 V, 17-10		Record 1-0 2-0 2-1 3-1 4-1 4-2 5-2 6-2 7-2 8-2 9-2 10-2 10-3 11-3 12-3 13-3	Attendan 17,778 5,277 8,137 6,554 14,857 18,305 18,290 10,129 4,249 18,029 17,385 8,527 5,521 11,536 18,274 18,024	ce	Site Denver Glendale San Jose Vancouve Denver Denver Calgary, Anaheim Denver Rocheste Glendale Calgary, Denver Denver	, Calif. er, B.C. Alberta , Calif. er, N.Y. , Ariz.	
00 T 2 T 3 E 4 J 5 G 8 N 9 G 10 J 11 J 13 J 14 F 15 J 17 E 19 E 20 S 21 E 22 23 E 24 C 34 E 38 G 71 S	Player Tom Still Tom Phair Del Halladay Josh Sims Jamie Hanford Brian Langtry Jick Carlson Gavin Prout John Gallant John Wilson Rory Graham Jeff Sonke B.J. Potter Ben Prepchuk Gott Stapleford Erik Miller Gary Gait Brad Self Curtis Smith Brian Reese Gee Nash Shawn Cable Dave Stilley	GP 1 2 16 13 16 12 16 13 8 3 8 16 16 16 16 16 16 17 18 18 18 18 18 18 18 18 18 18 18 18 18	G 0 1 24 5 3 24 2 34 18 2 14 0 2 4 19 3 0 55 5 6 0 0 1 1 1 2 2 3	A 0 0 21 12 3 26 9 57 17 7 19 2 1 3 18 9 1 38 24 13 11 13 5 8 317	Pts 0 1 45 17 6 50 11 91 35 9 33 2 3 7 12 1 93 29 19 11 13 6 9 540	Shots 0 1 150 23 12 155 13 122 88 8 86 2 8 105 12 2 244 41 36 4 0 18 6 1144	GWG 0 0 0 1 0 0 0 3 2 0 1 0 0 0 0 0 0 0 0 0 1 1 0 0 1 1 1 0 1	PPG 0 0 1 0 7 0 7 0 1 9 0 0 1 1 7 0 0 1 1 7 1 0 0 1 1 7 1 0 0 1 50	SHG 0 0 1 0 0 3 0 0 1 0 0 0 0 0 0 0 0 0 0 8	LB 0 8 51 85 87 59 50 107 87 56 38 19 3 8 31 26 20 80 60 28 58 52 7 62 1082
21 E	Goaltender Erik Miller Gee Nash	GP 3 14	Mins 154:58 803:21 961:52	GA 30 143 173	Avg 11.62 10.68 10.79	Saves 75 539 614	Pct. .714 .790 . 780	W 2 11 13	L 0 3 3	



2005 SEASON-BY-SEASON RESULTS AND STATISTICS

Third place, West Division / Record: 8-8 (Home: 5-3; Away: 3-5; Overtime: 1-0)

Date Opponent Jan. 1 Calgary Jan. 8 Arizona Jan. 22 Buffalo Jan. 29 San Jose Feb. 4 Calgary Feb. 13 Arizona Feb. 18 San Jose Feb. 24 San Jose March 4 Anaheim March 13 Calgary March 18 Philadelphia March 19 Anaheim April 1 Minnesota April 2 Anaheim April 9 Arizona April 15 Rochester		W, 1 W, 1	2-7 3-15 1-8 2-10 3-16 3-12 OT 4-6 4-8 3-12 3-10 5-12 6-8 5-9 0-6 5-12	4-3 5,512 5-3 16,249 6-3 3,500 6-4 17,380 6-5 11,742 7-5 16,270 8-5 10,054 8-6 18,326 8-7 6,735 8-8 9,342				Denver Denver Denver San Jose, Calgary, A Denver San Jose, Denver Anaheim, Denver Philadelph Denver St. Paul. N Denver Glendale, Rochester	Iberta Calif. Calif. nia Minn. Ariz.					
No. Player 00 Tom Still 2 Pat Coyle 3 Del Halladay 5 Jamie Hanford 6 Brian Langtry 7 Chris Prat 8 Nick Carlson 9 Gavin Prout 10 Jay Jalbert 11 John Gallant 15 Jeff Sonke 19 Paul Gait 20 Scott Stapleford 21 Erik Miller 22 Gary Gait 23 Brad Self 24 Josh Sims 28 Tom Ethington 29 John McLellan (TOTALS) 34 Brian Reese 38 Gee Nash 39 Mark Miyashita 55 Chris Panos 72 Randy Daly 77 Dave Stilley 88 Dan Stroup Totals No. Goaltender 00 Tom Still 21 Erik Miller	Pos G D F D F F F D D F F F D G D F F D F F D G D F F D F 5 16	GP 0 16 11 16 10 9 16 16 16 16 16 17 16 17 17 18 18 18 18 18 18 18 18 18 18 18 18 18	G 0 2 11 0 16 7 6 28 18 2 0 6 4 0 33 7 14 0 0 0 1 0 2 8 3 2 3 1 2 0 1 0 1 0 1 0 1 0 1 0 1 0 1 0 1 0 1	A 0 15 12 7 11 12 50 22 9 1 3 12 0 48 6 14 1 1 2 5 10 7 15 1 1 2 5 1 6 1 1 7 7 7 7 7 7 7 7 7 7 7 7 7	Pts 0 17 23 7 27 19 18 78 40 11 1 9 16 0 81 13 28 1 1 2 6 10 9 23 4 5 41 488 Avg 18.54 13.09 13.8*	4 81 9 52	9	SHG 0 0 0 0 1 2 1 1 1 0 0 0 0 0 0 1 1 1 0 0 0 1 1 0 0 0 0 1 1 10 Pct648 .749 .732	GWG 0 0 0 1 0 1 1 1 0 0 1 1 0 0 0 1 0 0 0 8 W 1 8 9	LB 0 88 39 63 37 31 61 80 141 67 8 13 23 0 81 35 111 23 0 0 23 27 33 30 3 49 67 1133 L 1 6 7	Shots 0 9 85 10 76 38 28 139 116 8 9 25 23 0 185 33 51 6 4 4 1 0 3 59 8 11 121 1065	SPct .000 .222 .129 .000 .211 .184 .214 .201 .155 .250 .000 .240 .174 .000 .178 .212 .275 .000 .000 .000 .000 .667 .136 .375 .182 .256 .189	50G 0 7 72 9 55 29 22 106 88 8 7 19 17 0 148 23 43 5 3 1 0 3 49 7 8 8 8 8 8 8 8 8 8 8 8 8 8	F0 0-0 0-0 0-0 0-0 280-420 0-0 0-0 0-0 0-0 0-0 0-0 0-0 0-0 0-0 0



2006 SEASON-BY-SEASON RESULTS AND STATISTICS

Second place, West Division / Record: 10-6 (Home: 6-2; Away: 4-4; Overtime: 1-1)

Jan. 7 Jan. 14 Jan. 2 Feb. 3 Feb. 1 March March March March April 2 April 8	Dec. 30 Philadelphia Jan. 7 Rochester Jan. 13 San Jose Jan. 14 San Jose Jan. 21 Portland Feb. 3 Arizona Feb. 11 San Jose March 3 Edmonton March 11 Calgary March 12 Portland March 18 Arizona March 25 Edmonton April 2 Arizona April 8 Buffalo April 14 Calgary April 15 Calgary			3-11 2-11 1-7 2-7 2-11 8-17 OT 1-7 5-10 5-14 OT 2-11 5-11 3-7 6-11 4-12		Record 0-1 1-1 2-1 2-2 2-3 3-3 4-3 5-3 5-4 5-5 6-5 7-5 8-6 9-6 10-6	Atter 15,7 16,8 15,6 6,27 9,91 6,37 12,0 15,2 6,42 9,52 16,4 11,8 11,8	350 332 77 16 73 27 732 28 247 20 27 435 395 598		Site Denver Denver San Jose Portland, Glendale, Denver Calgary, A Denver Glendale, Edmontor Denver Buffalo, N Denver Calgary, A	Ore. Ariz. Alberta Ariz. n, Alberta I.Y.				
No. 2 3 4 5 6 8 9 10 11 14 19 20 21 25 28 29 30	Player Pat Coyle Mike Law Josh Sims Jamie Hanford Brian Langtry Nick Carlson Gavin Prout Jay Jalbert John Gallant Andy Glen Ben Prepchuk Scott Stapleford Steve Voituk Chris K. Gill Tom Ethington John McLellan Chris Levis	Pos D F F D D F F D G G G	3 16 15 16 15 2 15 3 3 16 15 0 10 10 10 10 10 10 10 10 10 10 10 10 1	G 1 2 12 0 24 14 29 19 1 1 1 29 3 0 0	A 11 1 7 7 26 15 64 29 6 0 19 0 0 16 2 0	Pts 12 3 19 7 50 29 93 48 7 1 31 1 45 5 0 1	PIM 6 0 26 24 9 51 42 55 23 6 10 0 5 6 18 0	PPG 0 1 2 0 9 3 12 0 0 0 0 3 0 17 1	SHG 0 0 2 0 1 3 2 0 1 0 0 0 0 0 0 0 0 0 0 0 0 0	GWG 0 0 1 0 4 2 0 0 0 1 0 0 1 0 0 0 0 0 0 0 0 0 0 0 0	11 104 73 72 56 89 152 77 6 38 5 4 55 41 0	Shots 7 9 62 10 153 43 133 141 13 1 86 5 13 93 8 0 2	.143 .222 .194 .000 .157 .326 .218 .135 .077 1.000 .140 .200 .077 .312 .375 .000	50G 7 7 45 8 120 33 101 112 10 1 63 5 10 74 8 0 1	FO 0-0 0-0 267-430 0-0 1-1 1-3 0-0 0-0 0-0 0-0 0-0 0-0 0-0 0
37 38 42 44 48 66 77 88 Totals No. 30 38 Totals	Goaltender Chris Levis Gee Nash	G F F D D D F	6 7 14 4 16 16 4 12 15	6 6 1 2 17 1 2 0 22 200 Mins 292:55 670:51 963:46	7 7 9 3 45 6 0 2 12 288 GA 4 6 10	13 13 10 5 62 7 2 2 34 488 Avg 3 3	0 0 0 6 2 24 6 64 2 409 Sa 56 11:	5	1 1 0 0 0 0 0 0 0 10 Pct. 11.47 10.29	0 0 0 0 0 0 0 1 10 W 208 425 633	15 15 23 3 80 68 13 23 52 1160 L .788 .787	34 35 4 17 139 10 6 1 117 1099	.176 .171 .250 .118 .122 .100 .333 .000 .188	24 25 4 14 105 7 5 1 93 850	0-0 0-0 0-0 0-0 0-0 0-0 0-0 2-4 0-0 271-438



2007 SEASON-BY-SEASON RESULTS AND STATISTICS

First place, West Division / Record: 12-4 (Home: 7-1; Away: 5-3; Overtime: 2-0)

Date Dec. 3 Jan. 5 Jan. 1 Jan. 1 Jan. 2 Jan. 2 Feb. 3 Feb. 1 Feb. 1 Feb. 2	Arizona Buffalo Sedmonton Calgary Sedmonton Calgary Sedmonton Calgary Sedmonton Sedmonton Calgary Calgary Sedmonton		W, 1 W, 1 W, 1 L, 1 W, 1 W, 1 W, 1 W, 1	0-15 0-6 1-10 OT 6-9 7-13 5-11 6-7 0-8 5-12 3-7		Record 1-0 2-0 3-0 4-0 4-1 5-1 6-1 7-1 8-1 9-1	15,6 7,17 16,5 11,0 11,5 14,3 17,8 7,19	79 523 065 582 388 304 92 911		Site Denver Glendale, Denver Edmontor Calgary, A Denver Denver Portland, Denver Denver	n, Alberta Alberta				
March March March	n 24 Buffalo			3-12 9-15 4-8		10-1 10-2 10-3	15,6 15,1 18,0	156		Toronto Buffalo, N Denver	1 .Y.				
March	n 31 Minnesota		W, 1	1-9		11-3	10,1	114		St. Paul,	Minn.				
April 1 April 1				3-12 1-10		12-3 12-4	16,0 3,28			Denver San Jose	, Calif.				
No.	Player	Pos	GP	G	A	Pts	PIM	PPG		GWG	LB	Shots	SPct	SOG	FO .
2 3	Pat Coyle Mike Law	D F	13 14	1 13	3 12	4 25	4 0	0 4	1 2	0 0	61 58	3 85	.333 .153	2 72	0-0 0-0
4	Josh Sims	T	15	19	20	39	12	0	4	0	136	92	.207	67	1-1
5	Jamie Hanford	D	15	2	4	6	14	0	0	0	72	12	.167	7	275-416
6	Brian Langtry	F	16	31	36	67	24	13	2	1	77	232	.134	181	1-1
8 9	Nick Carlson Gavin Prout	T F	8 16	3 30	4 59	7 89	12 32	0 11	0 2	0 1	23 85	12 141	.250 .213	10 108	0-0 0-1
9 11	John Gallant	D D	11	30 1	8	9	32 11	1	0	1	79	5	.213	3	0-1
13	Scott Davidson	T	1	Ö	0	0	0	Ó	0	0	2	3	.000	2	19-29
18	Nenad Gajic	Τ	16	13	24	37	14	1	2	1	102	39	.333	32	0-0
19	Ben Prepchuk	F	13	15	16	31	4	7	0	0	36	82	.183	65	0-0
28	Tom Ethington	D	13 10	0	2	2	12	0	0	0	36	10	.000	8	0-0 0-0
30 37	Chris Levis Andrew Burkholder	G F	3	0 1	2	2 3	4 0	0 0	0 0	0 0	8 6	0 17	.000 .059	0 12	0-0
38	Gee Nash	G	14	Ó	6	6	0	0	0	0	28	1	.000	1	0-0
44	Dan Carey	F	16	32	44	76	9	7	2	1	75	155	.206	112	0-0
47	Jason Bloom	T	10	2	9	11	10	0	0	0	33	15	.133	11	0-0
48	Rich Catton	D	16	0	8	8	33	0	0	0	63	3	.000	2	0-0
55 66	Jim Moss Matt Levegue	T D	8 12	3 1	8 2	11 3	36 19	0	0	1 0	40 35	10 6	.300 .167	9 5	0-0 0-0
72	Jordan Cornfield	F	9	9	3	12	6	1	0	1	21	43	.209	36	0-0
77	Dave Stilley	D	12	2	4	6	20	0	0	0	25	5	.400	5	1-4
85	Jamie Shewchuk	F	15	27	26	53	19	13	0	1	69	100	.270	80	0-0
94	Matt Taylor	F	4	4	4	8	8	0	0	1	7	23	.174	16	0-0
Totals				209	306	515	339	58	15	12	1187	1094	.191	846	297-452
No.	Goaltender	GP 10		Mins	GA	Avg		ves	Pct.	W	L				
30 38	Chris Levis Gee Nash	10 14		285:50 681:29	3 9	4 0	50 12		10.50 11.27	177 452	.780 .779				
Totals		17		967:19	12	4	17		11.19	629	.778				



2008 SEASON-BY-SEASON RESULTS AND STATISTICS

Second place, West Division / Record: 9-7 (Home: 6-2; Away: 3-5; Overtime: 1-0)

Date Dec. 29 Calgary Jan. 12 Edmonton Jan. 24 Portland Jan. 26 San Jose Feb. 7 Portland Feb. 15 Philadelphi Feb. 24 Calgary March 8 March 14 Calgary March 20 April 3 April 12 April 15 April 18 April 18 April 18 Edmonton April 26 San Jose	W, 1 W, 1	0-9 4-11 2-11 0T 1-6 5-12 5-13 2-9 2-8 1-6 3-15 1-8 2-11 4-10 5-4 3-8		Record 1-0 2-0 3-0 4-0 5-0 5-1 5-2 5-3 6-3 6-4 7-4 7-5 7-6 8-6 9-6	Atte 17,8 17,5 6,32 18,0 15,9 17,1 10,2 11,1 6,18 16,8 6,33 18,3 8,14 2,91	520 22 2007 910 109 203 201 134 32 360 905 37 801								
No. Player 1 Jed Prossner 2 Pat Coyle 4 Josh Sims 6 Brian Langtry 8 Nick Carlson 9 Gavin Prout 10 Nenad Gajic 11 John Gallant 16 Matt Brown 20 Bruce Murray 23 Chris S. Gill 25 Chris K. Gill (TOTALS) 28 Tom Ethington 30 Chris Levis 38 Gee Nash 43 Dylan Llord 44 Dan Carey 47 Jason Bloom 48 Rich Catton 55 Jim Moss 66 Matt Leveque 72 Jordan Cornfield 85 Jamie Shewchuk 95 Jason Wulder Totals No. Goaltender 30 Chris Levis 38 Nash, Gee Totals	Pos FDTFTDFFTDFFTDTFFFFF GP 8 13	6P 11 15 10 14 16 16 15 3 16 6 5 13 16 8 13 3 11 9 16 12 8 7 15 16	G 14 1 5 30 8 25 6 0 0 0 6 18 1 0 0 3 22 5 1 0 0 7 26 21 184 Mins 322:49 640:24 963:13	A 10 8 5 33 7 67 18 6 3 4 4 7 12 3 1 4 2 27 6 2 5 1 11 38 26 298 GA 27 9 9 9 9 9 9 9 9 9 9 9 9 9	Pts 24 9 10 63 15 92 24 6 6 4 4 13 30 4 1 4 5 49 11 3 5 1 18 64 47 482 Avg 3 4 7	PIM 2 14 10 21 23 14 8 10 2 24 6 4 14 30 4 2 2 0 4 55 17 13 2 24 4 329 Sa 54 11 16	2	SHG 1 0 1 0 0 3 0 0 0 0 0 1 1 0 0 0 0 0 1 1 0 0 0 7 Pct. 10.04 10.49 10.44	GWG 0 0 0 0 0 0 0 0 0 0 0 0 0 0 0 1 0 0 0 1 1 0 0 0 0 3 2 9 W 202 366 568	LB 32 74 59 58 58 85 121 79 5 73 33 11 38 60 7 14 8 68 19 54 45 22 27 69 48 1129 L .789 .766 .773	Shots 101 5 25 189 37 171 18 8 13 5 6 26 77 7 0 0 14 138 28 4 5 4 40 145 89 1078	SPct .139 .200 .200 .159 .216 .146 .333 .000 .231 .000 .000 .231 .234 .143 .000 .000 .214 .159 .179 .250 .000 .000 .175 .179 .236 .171	50G 73 3 18 144 25 128 16 4 10 4 4 21 58 5 0 0 10 95 24 4 3 3 29 111 72 806	F0 0-0 0-0 0-1 0-0 0-1 0-0 5-13 0-2 0-0 0-0 0-0 0-0 0-0 0-0 0-0 0-0 0-0



2009 SEASON-BY-SEASON RESULTS AND STATISTICS

Fourth place, West Division / Record: 7-9 (Home: 4-4; Away: 3-5; Overtime: 0-2)

Jan. 9 Jan. 1 Jan. 2 Jan. 3 Feb. 7 Feb. 1 Feb. 2 Feb. 2 March March March April 3 April 1 April 1	Portland Head Edmonton New York Minnesota Calgary Head San Jose Calgary Head San Jose Calgary Head San Jose	a	L, 14 L, 11 W, 1 W, 1 L, 14 L, 10 W, 1 L, 13 W, 1 L, 13 L, 13 L, 13	2-10 1-5 1-9 2-8 3-8 3-12 1-9)-9 4-11 3-10 3-11 7-13 2-8 3-12 OT		Record 1-0 1-1 1-2 2-2 3-2 4-2 4-3 4-4 5-5-5 6-5 6-6-6 6-7 6-8 6-9 7-9	Atte 6,85 16,5 15,6 11,7 5,57 7,24 3,53 10,5 11,6 7,85 16,5 7,85 1	987 734 923 174 712 78 49 35 958 958 594 376 334 59	3	Portland, Denver Denver St. Paul, I Denver San Jose Edmontor San Jose Calgary, A Denver Philadelp Denver Portland, Denver Denver	Minn. , CA n, Alberta , CA Alberta hia, PA				
No. 00 1 3 4 5 6 7 8 9 10 11 14 15 20 21	Player Curtis Palidwor (Totals) Jed Prossner Tim Booth Josh Sims Mike Ward Brian Langtry Bryan Safarik Nick Carlson Gavin Prout Nenad Gajic John Gallant Steve Forsythe Tyler Crompton Bruce Murray	Pos G F T T F T F T D D	GP 5 14 14 3 3 6 16 16 16 5 16 11 13 9 5	G 0 0 15 0 1 0 38 1 4 26 3 1 0 9	A 2 3 20 5 3 41 10 14 48 2 11 0 5 4	Pts 2 3 35 0 6 3 79 11 18 74 5 12 0 14 4	PIM 0 0 4 2 0 2 24 30 20 14 2 14 2 18	PPG 0 0 4 0 0 0 10 0 0 7 0 0 0	SHG 0 0 0 0 0 0 0 1 0 0 0 0 0 0	GWG 0 0 2 0 0 1 0 0 1 0 0 0 0 1	0 0 34 7 22 24 80 98 83 96 32 91 13 35 41	Shots 0 1 100 0 7 4 236 10 33 147 9 4 0 45 2	SPct .000 .000 .150 .000 .143 .000 .161 .100 .121 .177 .333 .250 .000 .200 .000 .000	50G 0 1 71 0 5 2 183 5 26 107 9 4 0 37 1	F0 0-0 0-0 21-54 4-6 0-0 0-0 0-0 0-0 8-23 0-0 0-0 0-0 39-75 0-0
21 23 25 26 28 30 38 40 41 44 48 55 66 85 Totals	Gary Rosyski Chris Gill (va) Chris Gill Andrew Potter Tom Ethington Jeremy Ogden Gee Nash Matt Danowski (Totals) Andrew Leyshon Dan Carey Rich Catton Jim Moss Matt Leveque Jamie Shewchuk	FTFFDGGF GFDTDF	15 4 11 1 16 1 3 9 15 5 15 0 12 16	15 2 17 1 2 0 0 7 7 0 5 0 0 4 20 172	36 1 4 0 5 0 0 7 7 4 9 5 0 2 33 271	51 3 21 1 7 0 0 14 14 4 14 5 0 6 53 443	25 4 4 0 17 0 0 2 2 2 0 48 0 11 16 331	7 0 7 0 0 0 0 2 2 0 0 0 0 0 0 0 0 0 0 0	1 0 0 0 0 0 0 0 0 0 0 0 0 0 0 0 0 0 0 0	1 0 0 0 0 0 0 1 1 0 0 0 0	54 21 22 2 61 0 4 18 18 1 27 57 0 46 70 1059	137 4 43 3 13 0 0 59 59 0 50 3 0 11 160 1083	.109 .500 .395 .333 .154 .000 .000 .119 .119 .000 .000 .000 .364 .125	88 4 33 2 11 0 0 43 43 0 35 2 0 9 121 801	0-0 33-80 0-0 0-0 0-0 0-0 0-0 0-0 0-0 0-0 0-0
No. 00 30 38 41 Totals	Goaltender Curtis Palidwor (Totals) Jeremy Ogden Gee Nash Andrew Leyshon	GP 12 14 1 3 16		Mins 111:51 157:17 1:09 106:44 752:06	GA 1 1 0 1 5 7	Avg 1 2 0 1 7 9	\$a 22 32 0 24 13	! :7	Pct. 11.80 12.21 .00 13.49 10.93 11.50	W 55 84 0 55 468 591	L .696 .724 .000 .696 .774				



2010 SEASON-BY-SEASON RESULTS AND STATISTICS

Fifth place, West Division / Record: 4-12 (Home: 0-8; Away: 4-4; Overtime: 3-0)

Date January 9 January 16 January 22 January 23 January 30 February 5 February 20 Minnesota January 30 February 5 February 27 March 13 March 26 March 27 March 27 April 3 April 9 April 10 April 10 April 10 April 16 April 23 Calgary April 23 Calgary	1 L, W, A W, 1 L, L, L, L, U, L,	Psult 17-8 14-13 15-14 OT 12-11 12-5 15-5 13-12 13-9 15-14 12-9 12-11 OT 12-11 12-11 12-11 12-11 12-11 12-11 13-9 11-10	Record 0-1 0-2 1-2 2-2 2-3 2-4 2-5 2-6 2-7 2-8 2-9 3-9 4-9 4-10 4-11 4-12	Attendance 4,737 15,178 8,648 8,201 15,242 13,953 9,983 15,427 14,566 15,102 5,808 16,951 7,493 12,321 15,104 15,727	•	Site Everett Denver St. Paul, Min Philadelphia Denver Denver St. Paul, Min Denver Denver Denver Everett Buffalo Edmonton Calgary Denver Denver Denver	a				
No. Player OO Curtis Palidwor 1 Jed Prossner 5 David Morgan 6 Brian Langtry 7 Chad Culp 8 Nick Carlson 9 Ilija Gajic 10 Alex Gajic 11 John Gallant 14 Steve Forsythe 17 Brad Richardson 18 Derek Malawsky 19 Nenad Gajic 20 Bruce Murray 24 Ryan McFadyen 25 Chris Gill 26 Matt Wilson 27 Cliff Smith 28 Tom Ethington 30 Chris Levis 33 Peter Veltman 36 Chris McKay 41 Andrew Leyshon 48 Rich Catton 65 Jamie Floris 77 Shaun Dhaliwal 85 Jamie Shewchuk 88 Neil Tyacke 91 Cory Conway Totals No. Goaltender OO Curtis Palidwor 30 Chris Levis 41 Andrew Leyshon OCHIS Palidwor OCHIS Palidwor OCHIS Palidwor OCHIS Palidwor OCHIS Levis Andrew Leyshon	Pos GF G 1 F 13 D 3 F 16 F 13 T 15 F 10 F 10 D 9 D 14 F 9 D 15 D 15 G 6 D 14 F 16 G 6 D 14 F 16 G 7 F 16 F 16 F 16 F 16 F 16 F 16 F 16 F 16	0 0 0 0 0 0 0 0 0 0 0 0 0 0 0 0 0 0 0	A Pts 0 0 10 35 0 0 41 65 23 30 13 16 11 27 22 48 3 3 3 4 4 22 30 13 13 4 5 0 0 0 10 20 4 6 1 1 4 4 3 4 4 4 5 6 4 6 2 2 35 66 0 0 25 34 266 433 GA GAA 4 11.33 106 11.43 83 13.38	3 0 3 2	SHG 0 0 0 0 0 0 0 0 0 0 0 0 0	0.00 2.69 0.00 4.06 2.31 1.07 2.70 3.00 0.23 0.33 0.29 3.33 1.44 0.31 0.00 0.50 0.00 1.54 0.40 0.20 0.80 0.40 0.67 0.43 1.50 2.00 4.12 0.00 3.40	LB 0.00 0.00 4.00 0.38 0.46 0.80 2.30 1.81 0.46 0.22 1.29 0.44 1.11 1.88 6.50 0.00 0.00 1.23 0.40 0.00 1.00 0.80 0.00 0.79 0.00 0.00 0.81 0.00 0.90 27.58 SVS 15 345 203	Shots 0 58 5 68 42 71 54 57 57 20 77 30 40 78 15 6 4 39 57 2 8 73 4 42 4 1 83 0 40 1035 SV% 0.789 0.765 0.716	SPct 0 115 0 196 64 16 107 113 1 5 53 13 5 1 8 0 56 5 0 11 5 0 5 7 4 171 0 76 1038	SOG 0 87 0 153 42 13 81 85 1 1 2 38 10 5 1 4 0 39 5 0 7 4 0 4 4 4 4 123 0 5 7 4 7 7 8 7 8 7 8 8 8 8 8 8 8 8 8 8 8 8 8	F0 0/0 0/0 0/0 0/0 0/0 0/1 0/0 0/1 0/0 0/0



2011 SEASON-BY-SEASON RESULTS AND STATISTICS

Fourth place, West Division / Record: 5-11 (Home: 3-5; Away: 2-6; Overtime: 1-2)

Janua Febru Febru Febru	rry 15 Calgary rry 22 Philadelphi rry 29 Philadelphi arry 5 Washingto arry 12 Boston arry 18 Washingto arry 20 Minnesota n 4 Minnesota n 26 Boston 1 Edmonton 2 Edmonton 3 Calgary 9 Edmonton 15 Calgary	ia ia n	W, 8- L, 11 L, 12 L, 10 L, 11 L, 20 L, 12	-10 OT -7 -10 2-11 3-8 -6 3-7 2-10 -10 OT -8 1-10 -6 -13 3-6 1-7		Record 0-1 1-1 1-2 1-3 1-4 1-5 1-6 1-7 1-8 2-8 2-9 3-9 3-10 4-10 5-11	Atte 17,(9,34 16,(8,6 14,(8,4(3,1(15,8 13,9, 7,0(15,(12,2 7,1(9,62	46 034 16 091 62 60 325 7957 123 92 027 213 64		Denver Calgary Denver Philadelph Denver Boston Everett Denver Denver Denver Edmonton Denver Calgary Edmonton Denver Minnesota				
No. 00 1 4 5 6 7 8 9 10 11 12 14 15 17 17 19 19 24 26 27 28 36 44 65 66 85 88 96 Totals	Player Connor Martin Jed Prossner Ned Crotty Ben Davies Brian Langtry Mac Allen Nick Carlson Gavin Prout Alex Gajic John Gallant Jarett Park Steve Forsythe Tim Campeau Brad Richardson Steve Toll Nenad Gajic Ilija Gajic Mike McLellan John Grant, Jr. Jason Jones Cliff Smith Tom Ethington Chris McKay Dan Carey Jamie Floris Matt Leveque Jamie Shewchuk lan Hawksbee Joel Dalgarno	Pos F F D T F D T F F D T F F F F F F F D F F F F	GP 6 9 8 14 13 15 6 14 16 12 15 3 1 16 4 15 9 16 1 8 16 1 8 16 1 7 7 7	G 2 5 1 1 15 2 3 3 24 1 0 0 0 0 2 0 7 7 7 36 0 8 0 0 13 0 0 15 0 0 15 0 0 15 0 0 15 0 0 15 0 0 15 0 0 15 0 0 15 0 0 15 0 0 15 0 0 15 0 15 0 15 0 15 0 15 0 15 0 15 0 0 15 0 0 15 0 0 15 0 0 15 0 0 15 0 0 0 15 0 0 15 0 0 0 0	A 0 12 3 1 25 5 6 20 24 3 2 0 11 1 6 8 47 0 3 3 0 22 4 2 10 1 10 231	Pts 2 17 4 2 40 7 9 23 48 4 2 0 13 1 13 15 83 0 11 3 0 35 7 2 15 1 22 381	PIM 0 2 4 20 18 55 27 7 0 35 15 2 0 0 19 16 28 0 12 22 17 2 0 0 2 4 2 10 2 321	PPG 0 0 0 0 0 0 0 0 0 0 0 0 0 0 0 0 0 0	SHG 0 0 0 1 0 0 0 0 0 0 0 0 0 0 0 0 0 0 0	Pt/G .33 1.88 0.50 0.14 2.86 0.54 0.60 3.83 3.43 0.25 0.17 0 0.67 0 0.81 0.25 0.87 1.67 5.19 0 1.38 0.19 0 2.92 0.875 0.125 3.00 0.14 3.14 35.76	PIMPG 0 0.22 0.50 1.43 1.29 4.23 1.80 1.17 0 2.19 1.25 0.13 0 1.19 1.00 1.87 0 0.75 22.00 2.13 0.13 0 0 0.25 0.25 0.40 1.43 0.29	8 23 16 28 46 83 40 23 52 81 82 27 7 4 75 6 101 19 45 1 15 42 0 26 12 36 18 39 29 984	SOG 24 33 15 3 79 7 8 37 88 2 10 1 11 0 11 1 38 33 203 1 36 5 0 52 15 2 27 1 45 788	FO 0/0 0/0 0/0 0/0 0/0 0/0 0/0 0/0 0/0 0/
No. 30 35	Goaltender Chris Levis Matt King	GP 16 15		Mins 841 119	GA 140 25	GAA 9.99 12.54	w 5 4 0		L 9 2	SA 649 94	SVS 509 69	SV% .784 .734		



2012 SEASON-BY-SEASON RESULTS AND STATISTICS

Second place, West Division / Record: 11-5 (Home: 5-3; Away: 6-2; Overtime: 2-0)

	ry 20 Edmonton ry 21 Calgary ry 28 Rochester ary 4 Edmonton ary 18 Minnesota ary 24 Calgary r 3 Buffalo r 10 Washingto r 11 Washingto r 23 Philadelph r 25 Philadelph r 31 Rochester r 31 Gronto r 20 Edmonton	n n ia ia	W, 1 W, 1 W, 1 W, 1 L, 2 W, 1 L, 1 W, 1 W, 1 L, 1 L, 1	20-14 3-12 3-12 OT 4-11 1-7 2-7 1-10 6-13 3-11		Record 1-0 2-0 3-0 4-0 5-0 6-0 6-1 7-1 8-1 8-2 8-3 9-3 10-3 11-3 11-4 11-5	Atter 14,1 8,19 9,34 15.2 14,0 9,03 15,1 15,8 17,1 3,91 14,8 8,43 5,61 15,2 16,2 11,2	12 11 110 155 10 34 145 16 9 176 15 115		Denver Edmonton Calgary Denver Denver Minnesota Denver Buffalo Denver Everett Denver Philadelph Rochester Denver Denver Minnesota Denver Minnesota	a nia			
No. 1 8 9 10 11 12 13 14 15 16 17 19 20 23 24 37 42 44 55 56 62 82 85 88 Totals		Pos T T F D D T F T D D F D D F D D F D D F D D F D D F D D F D D F D D F D D F D D F D D F D D F D D F D D F D D F D D F D D D F D D D F D D D F D D D D F D	9 10 14 2 16 12 16 16 16 16 16 16 3 9 16 1 2 15	G 2 5 22 0 0 2 10 10 5 29 26 4 15 1 50 3 0 27 0 0 27 0 28 8 8 8 8 8 8 9 9 9 9 1 9 9 1 9 9 1 9 8 9 8	A 4 1 61 2 1 3 13 10 11 47 35 4 11 4 66 7 2 19 2 1 8 0 1 5 318 GA	Pts 6 6 83 2 1 5 23 20 16 76 61 8 26 5 116 10 2 46 2 1 9 0 3 8 535	PIM 11 0 26 0 8 18 10 0 25 8 12 12 4 15 24 18 35 4 13 8 14 2 0 13 280 W	PPG 0 1 11 0 0 0 0 1 8 9 1 2 0 19 0 0 4 0 0 0 0 566	SHG 0 0 0 0 0 0 0 0 1 0 1 0 2 0 0 0 0 0 4 L	Pt/G 0.67 0.60 5.93 1.00 0.06 0.42 1.44 1.82 1.00 4.75 3.81 0.50 2.36 0.33 8.29 0.63 0.00 2.87 0.67 0.11 0.56 0.00 1.50 0.53 39.85 SA	PIMPG 1.22 0.00 1.86 0.00 0.50 1.50 0.63 0.00 1.56 0.50 0.75 0.75 0.36 1.00 1.71 1.13 2.19 0.25 4.33 0.89 0.88 2.00 0.00 0.87 - svs	26 44 49 2 48 42 66 21 124 77 61 51 25 49 57 94 46 30 3 37 53 3 4 72 1084 SV%	\$0G 17 12 78 3 0 8 49 27 25 97 89 13 54 3 192 9 2 74 0 2 9 0 8 6 777	F0 0/0 65/166 1/1 0/0 0/1 0/0 15/53 0/0 116/231 0/0 0/0 0/0 0/0 0/0 0/0 0/0 0/0 0/0 0/
No. 30 31 35	Goaltender Chris Levis Tye Belanger Dan Lewis	GP 16 6 10		Mins 939:18 21:23 9:40	GA 192 3 4	GAA 12.26 8.42 24.83	1		L 4 1 0	SA 795 18 14	SVS 603 15 10	.758 .833 .714		



2013 SEASON-BY-SEASON RESULTS AND STATISTICS

Fourth place, West Division / Record 7-9 (Home: 3-5; Away: 4-4; Overtime: 1-1)

January 12 January 19 January 25 February 2 February 9 February 16 February 24 March 2 March 8 March 9 March 16 March 23 March 30 April 6 April 13 April 20	Opponent Washington Calgary Calgary Minnesota Washington Edmonton Philadelphia Rochester Toronto Buffalo Buffalo Calgary Philadelphia Edmonton Minnesota Minnesota		Result L, 13-1 W, 13-1 L, 12-1 W, 15-9 L, 6-13 L, 7-14 L, 11-1 L, 10-1 W, 16-1 W, 16-1 W, 9-7 L, 12-1 W, 16-1 W, 16-1	12 OT 9 9 8 4 4 2 4 6 13 2 OT 9		Record 0-1 1-1 1-2 2-2 2-3 2-4 2-5 2-6 2-7 3-7 4-7 4-8 5-8 6-8 6-9 7-9		Atten 13,12 8,221 15,10 16,23 3,683 17,05 8,606 16,11 10,82 15,51 9,493 15,29 7,172 17,62 12,21	1 03 31 3 59 6 18 23 28 11 3 92 2		Site Denver Calgary Denver Denver Washir Denver Denver Toronto Buffalo Denver Calgary Denver Edmon Denver Minnes	y r r ngton r elphia r o o r y r ton							
No. Name 2 Casey Po 4 Jaeden O 9 Gavin Pro 10 Colton Colto	Gastaldo Tout Flark Flant Durk Deleod Tout Flant Durk Deleod Tout Flant Durk Deleod Tout Flant Durk Flant Jr. Flant Durk Gen Durk Garno Flant Jr. Flant Durk Gen Durk Ge	6 7 11 4 11 10 16 15 5 10 16 5 1 8 7 3 13 15 15 15 15 15 15 15 15 16 16 17 17 17 18 18 18 18 18 18 18 18 18 18 18 18 18	G 9 1 8 1 1 0 10 24 0 33 15 2 1 0 0 43 0 0 0 0 0 0 0 0 0 0 0 0 0 0 0 0	23 3 2 33 4 0 1 5 6 0 0 14 2 25 4 6 39 7 36 5 9 0 1 3 3 3 48 9 0 0 0 4 4 3 0 0 7 7 0 0 0 0 6 5 9 1 1 0 0 0 0 0 0 0 0 0 0 0 0 0 0 0 0 0 0	11 1 3 3 4 4 5 7 4 5 7 7 7 7 7 7 7 7 7 7	Pt/G 5.33 0.43 3.73 0.25 0.00 1.50 3.50 0.50 4.50 3.19 0.73 0.20 0.30 0.30 5.69 0.00 0.50 0.43 0.00 0.50 1.79 0.00 0.54 0.00 0.73 1.79 0.00 0.50 1.79 0.00 0.50 1.79 0.00 0.50 1.79 0.00 0.50 1.79 0.00 0.50 1.79 0.00 0.50 1.79 0.00 0.50	PPG 3 0 1 0 0 1 7 0 12 7 0 0 0 15 0 0 0 0 0 5 0 0 0 0 0 0 0 0 0	SHG 0 0 0 0 0 0 0 0 0 0 0 0 0	\$ 48 4 67 8 3 58 107 26 186 113 14 2 4 3 276 8 0 0 0 5 0 63 0 0 8 21 25 0 48 1102	SOG 34 4 40 7 3 3 46 80 21 138 84 11 2 3 0 180 6 0 0 1 0 49 0 0 6 20 21 0 34 2 794	SOFF 14 0 27 1 0 0 12 27 5 48 29 3 0 1 3 96 2 0 0 0 0 4 0 14 0 0 2 1 4 0 14 308	Shoot% 0.188 0.250 0.119 0.125 0.333 0.000 0.172 0.224 0.000 0.177 0.133 0.500 0.000 0.000 0.000 0.000 0.000 0.000 0.000 0.000 0.000 0.000 0.000 0.000 0.000 0.238 0.000 0.000 0.238 0.000 0.000 0.375 0.286 0.240 0.000 0.146 0.168	PIM 2 0 9 4 6 6 8 4 43 19 11 6 2 54 122 17 0 0 15 51 10 7 2 8 32 0 0 2 407	PIM/G 0.33 0.00 0.82 1.00 0.55 0.60 0.29 3.58 1.19 0.69 0.40 0.40 5.40 2.10 1.38 3.40 0.00 1.71 0.00 1.71 0.00 1.15 3.40 0.71 3.50 1.00 0.53 2.13 0.00 0.17 25.44	18 18 17 33 12 14 38 36 23 77 87 58 86 23 45 31 42 17 0 8 5 5 50 37 31 6 3 44 29 101 5 22 1003	T0 13 3 33 1 2 8 18 13 16 35 27 13 1 4 9 33 5 1 2 3 0 3 2 18 2 2 10 7 8 0 17 435	FT 1 2 1 1 7 8 3 1 14 12 6 18 1 10 2 5 5 0 0 0 8 17 5 2 0 11 8 20 1 4 173	F0 0/0 0/0 0/0 0/0 0/0 0/0 0/1 0/0 2/17 0/0 104/275 0/2 1/1 0/0 50/123 0/1 0/3 0/0 0/0 0/0 0/0 0/0 0/0 0/0 0/0 0/0	0 100.0 - 40.7 0 0 - - - 12.5 0 - - - -
No. Goalte 30 Chris L 31 Tye Be 35 Dan Le	₋evis elanger	GP 16 6 10	90 2	39:18 1:23	GA 192 3 4	8.	1.26 42 1.83	W 10 1		L 4 1 0	SA 795 18 14	svs 603 15 10		SV% .758 .833 .714					



2014 SEASON-BY-SEASON RESULTS AND STATISTICS

Third place, West Division / Record: 8-10 (Home: 4-5; Away: 4-5; Overtime: 2-1)

Janua Janua Janua Janua Janua Febru Febru	ry 10 Calgary ry 11 Edmonton ry 17 Vancouver ry 18 Buffalo ry 25 Calgary ary 1 Minnesota ary 8 Vancouver ary 14 Vancouver 1 Rochester 1 8 Calgary 1 Buffalo 1 9 Philadelphi 1 Edmonton 1 Edmonton 1 Minnesota		L, 13 L, 17 L, 16 W, 1 W, 1 W, 1 L, 13 L, 12 L, 14 U, 1 U, 1 U, 1 U, 1 U, 1 U, 1	3-10 3-12 3-11 7-6 4-13 OT 6-9 4-13 OT 4-12 0-9 9-9 1-9 0-9 OT 2-9 4-12 2-11		Record 0-1 1-1 1-2 1-3 1-4 1-5 2-5 3-5 4-5 4-6 4-7 5-7 5-8 5-9 5-10 6-10 7-10 8-10	Atte 15,5 11,2 7,95 2,98 14,8 9,12 15,7 15,6 15,6 15,6 15,6 7,7,6 7,7,8	101 232 50 31 3322 21 127 14 023 212 044 445 322 75		Site Denver Denver Calgary Edmonton Vancouver Denver Calgary Denver Vancouver Denver Denver Denver Denver Buffalo Denver Edmonton Denver Minnesota Philadelph	r r			
No. 4 7 8 10 11 14 15 16 17 19 21 22 23 24 26 31 37 39 41 44 45 56 62 73 82 85 88 96 Totals		Pos D D D F T F F F F F G D D D T G D D F F F T F	GP 4 9 4 14 13 13 17 18 11 5 10 17 16 8 18 17 18 2 18 6 15 2 17 3 6 16 16 17 18 18 18 18 18 18 18 18 18 18	G 0 0 0 2 0 1 6 39 23 7 0 8 14 40 30 0 2 4 3 1 0 0 1 1 6 1 1 1 1 1 1 1 1 1 1 1 1 1 1	A 0 1 1 6 5 6 6 28 16 5 17 19 51 33 0 14 4 6 2 10 1 8 2 7 2 31 309	Pts 0 1 1 8 5 7 12 65 51 23 5 25 33 91 63 0 16 8 9 3 10 1 9 3 13 3 42 510	PIM 0 11 2 8 14 0 10 6 15 4 12 6 6 20 12 0 14 49 10 0 2 4 8 2 2 23 2 8 272	PPG 0 0 0 0 0 0 0 0 0 0 0 0 0 0 0 0 0 0	SHG 0 0 0 0 0 0 0 0 0 0 0 0 0 0 0 0 0 0 0	Pt/G 0.00 0.11 0.25 0.57 0.36 2.33 0.92 5.00 3.00 1.28 0.45 5.00 3.30 5.35 3.94 0.00 0.89 0.47 0.50 1.50 0.76 1.00 0.76 1.00 0.50 2.63 28.33	PIMPG 0.00 1.22 0.50 0.57 1.00 0.07 0.46 0.88 0.22 1.09 1.20 0.60 1.18 0.75 0.00 0.78 2.88 0.56 0.00 0.11 0.67 0.53 1.00 0.12 7.67 0.33 0.50 15.11	13 19 11 59 41 10 34 65 46 108 47 14 21 64 34 7 71 29 161 2 18 12 37 2 74 8 8 35 1050	\$06 1 2 0 13 0 11 23 124 82 22 2 42 60 188 112 0 9 9 16 6 0 0 7 6 18 17 14 53 83 83 83 83 83 83 83 84 84 84 84 85 86 86 86 86 86 86 86 86 86 86 86 86 86	F0 0-0 0-0 0-0 0-0 0-0 0-0 0-0 0-0 0-0 0
No. 45 31	Goaltender Ward, Dillon Belanger, Tye	GP 18 18		Mins 901:13 176:30	GA 174 51	GAA 11.58 16.43			L 7 3	SA 766 141	SVS 592 90	SV% .773 .638		



2015 SEASON-BY-SEASON RESULTS AND STATISTICS

Second place, West Division / Record: 9-9 (Home: 6-3; Away: 3-6; Overtime: 2-0)

Februa	ry 10 Calgary ry 24 Vancouver ry 31 Vancouver ary 13 Edmonton ary 25 Edmonton ary 28 Buffalo 16 Toronto 115 Minnesota 121 Vancouver Vancouver Vancouver Calgary Calgary Rochester Rochester Edmonton	and	W, 12 L, 16 L, 13 L, 13 W, 14 L, 14 L, 17 W, 11 W, 14 W, 14	0-13 7-16 0 0-9 3-13 I-7 3-7 4-12 I-11 7-9 2-8 4-11 2-6 -8 0T I-9 I-10 3-12	ìΤ	Recci 1-0 2-0 3-0 3-1 3-2 3-3 4-4 4-5 5-5 6-5 7-5 8-6 8-7 9-7 9-8 9-9	ord	Atten 8,974 15,11 14,3- 3,510 6,90- 3,71- 14,60 14,1- 13,50 15,00 9,87- 7,986 15,60 7,644 16,20	07 45 6 82 4 1 69 16 45 8 09 27 1 8 21 5		Site Minnes Denvei Denvei Vancou Denvei Edmon New Ei Buffalc Denvei Vancou Denvei Calgar Roches Denvei Edmon Denvei	uver ton ngland o uver y y ster							
# 11 12 16 17 18 19 23 24 25 26 27 35 37 39 41 45 51 53 61 62 77 79 82 87 88 90 Totals	PLAYERS Gallant, John Flint, Cam Jones, Adam Pollock, Sean Hope, Robert Holding, Cameron Iannucci, Athan Grant, John Woods, Mike Westervelt, Drew Buque, Alex Noble, Jeremy Coates, Dan Ball, Dan Snider, Bob Ward, Dillon McLaughlin, Eli Boychuk, Zak Burke, Mike Reid, Creighton Codron, Tyler Porter, Colton Cupido, Joey Turner, Alex Hawksbee, Ian Decker, Jackson S:	POS DFFFDFFGFDDGFGFDDTFDF	GP 6 4 16 9 17 18 4 18 8 18 9 18 16 14 15 17 0 9 18 18 2 18 13 5 18	G 0 2 51 9 0 3 4 4 34 0 26 0 13 1 2 4 0 15 0 6 8 1 0 16 16 16 16 16 16 16 16 16 16 16 16 16	A 1 1 42 18 5 19 8 57 0 42 0 26 11 1 2 12 23 0 9 7 3 1 15 10 7 7 7 7 7	PTS 1 3 93 27 5 22 12 91 0 68 0 39 12 3 6 12 38 0 15 15 4 1 31 23 7 11 539	PIM 4 2 16 21 15 0 5 10 13 15 0 4 10 25 12 2 0 6 15 13 2 16 8 14 8 264	PPG 0 0 14 1 0 0 0 8 0 8 0 5 0 0 0 0 0 0 0 0 0 0 0 0	PPA 0 0 10 1 0 0 1 23 0 17 0 0 0 0 0 0 0 0 0 0 0 0 0	SHG 0 0 1 0 0 0 0 1 0 0 0 0 0 0 0 0 0 0 0 0 0	SHA 0 0 0 1 0 4 1 0 0 1 0 1 0 0 1 0 1 1 0 1 1 0 1 1 1 0 1 1 1 0 1 1 1 0 1 1 1 0 1 1 1 0 1 1 1 0 1 1 1 1 0 1	GWG 0 0 0 0 0 0 1 0 1 0 2 0 0 0 0 1 0 9	18 8 73 33 72 110 8 42 13 32 6 30 63 21 119 18 32 0 15 83 42 10 117 16 35 7 1023	TO 2 5 36 19 11 19 11 56 0 38 0 24 12 8 15 0 24 0 8 18 5 0 20 34 1 18 389	7 1 12 2 28 27 1 2 5 1 0 3 27 14 9 0 4 0 1 20 11 3 40 4 10 3 236	\$ 1 18 247 69 3 26 26 246 1 154 0 86 15 9 13 1 89 0 38 21 3 2 43 68 3 20 1202	SPCT .000 .111 .206 .130 .000 .115 .154 .138 .000 .169 .000 .151 .067 .222 .308 .000 .158 .381 .333 .000 .372 .191 .000 .200 .176	50G 0 10 184 47 2 18 170 0 108 0 65 11 5 9 1 66 0 32 15 3 2 37 48 1 18 8	FO 0-0 0-0 0-0 0-0 0-0 0-0 0-0 0-
No. 45 27	Goaltender Ward, Dillon Buque, Alex	GP 15 9	Mins 827: 256:	:03	W 7 2	L 6 3	GA 173 40	GAA 12.55 9.36	5 5	VS 47 68	SV% .760 .808								



JERSEY NUMBERS (THRU'15)

- OO Tom Still, 2003-05 Curtis Palidwor, 2009-10 Connor Martin 2011
- **1** Jed Prossner, 2009-12
- 2 Tom Phair, 2004 Pat Coyle, 2005-08 Ray Guze, 2009 Casey Powell, 2013
- **3** Del Halladay, 2003-05 Mike Law, 2006-07
- 4 Tom Phair, 2003 Josh Sims, 2004-07, 2009 Ned Crotty, 2011 Jaeden Gastaldo, 2013 Cameron Mann, 2014
- Jamie Hanford, 2003-07Mike Ward, 2009David Morgan, 2010Ben Davies, 2011

6 Retired Brian Langtry 2003-11

- 7 Chris Prat, 2005 Bryan Safarik, 2009 Chad Culp, 2010 Mac Allen, 2011 Mike McNamara, 2014
- 8 Nick Carlson, 2004-11, 2014 Scott Stewart, 2012
- 9 Retired Gavin Prout, 2004-09, 2011-12 Ilija Gajic, 2010
- **10** Jay Jalbert, 2004-06 Nenad Gajic, 2008 Alex Gajic, 2010-12 Colton Clark, 2013-14
- **11** John Gallant, 2003-15
- **12** Al Truant, 2003 Jarett Park, 2011-13

- Cam Flint, 2015
- John Rosa, 2003 John Wilson, 2004 Scott Davidson, 2007 Mat MacLeod, 2012-13
- **14** Rory Graham, 2003-04 Andy Glen, 2006 Steve Forsythe, 2009-11 Jordan McBride, 2012-14
- Tyler Crompton, 2004-05
 Tyler Crompton, 2009
 Tim Campeau, 2011
 Ilija Gajic, 2012-13
 Mat Macleod, 2014
- 16 Ted Dowling, 2003 Matt Brown, 2008 Adam Jones, 2012-15
- 17 Matt Shearer, 2003
 Ben Prepchuk, 2003
 B.J. Potter, 2004
 Steve Toll, 2011
 Brad Richardson, 2010-11
 Sean Pollock, 2012-15
- **18** Nenad Gajic, 2007 Brad Richardson, 2010 Derek Malawsky, 2010 Robert Hope, 2015
- 19 Josh Sims, 2003
 Ben Prepchuk, 2004
 Paul Gait, 2005
 Ben Prepchuk, 2006-07
 Nenad Gajic, 2010-11
 Ilija Gajic, 2011
 Mike McLellan, 2011
 Cameron Holding, 2012-15
- **20** Scott Stapleford, 2004-06 Bruce Murray, 2008, 2010 Derek Hopcroft, 2012 Ryan Hotaling, 2013

- 21 Erik Miller, 2003-05 Steve Voituk, 2006 Gary Rosyski, 2009 Chet Koneczny, 2013-14
- 22 Retired Gary Gait, 2003-05 Casey Powell, 2014
- 23 Eric Seremet, 2003 Trevor Tierney, 2003 Brad Self, 2004-05 Chris S. Gill, 2009 Jon Sullivan, 2012-13 Athan lannucci, 2014-15
- 24 Curtis Smith, 2004 Josh Sims, 2005 Ryan McFadyen, 2010 John Grant Jr., 2011-15
- **25** Chris K. Gill, 2006, 2008-2010 Eric Martin, 2013 Mike Woods, 2015
- 26 Andrew Potter, 2009 Matthew Wilson, 2010 Jason Jones, 2011 Drew Westervelt, 2014-15
- **27** Cliff Smith, 2010-11 Alex Buque, 2015
- 28 Tom Ethington, 2003-11
- 29 John McLellan, 2005-06
- **30** Chris Levis, 2006-08, 2010-13
- **31** Tye Belanger, 2012-14
- **33** Peter Veltman, 2010 Matt Roik, 2013
- **34** Brian Reese, 2003-05
- **35** Dan Lewis, 2012-13 Jeremy Noble, 2015
- **36** Chris McKay, 2010-11



JERSEY NUMBERS (THRU '15) (CONT.)

- **37** Andrew Burkholder, 2006-07 Dan Coates, 2012-15
- **38** Gee Nash, 2004-08
- **39** Mark Miyashita, 2005 Dan Ball, 2014-15
- 40 Matt Danowski, 2009
- 41 Bryan Cole, 2003 Andrew Leyshon, 2009-10 Bob Snider, 2014-15
- **42** Gewas Schindler, 2006 Rory Smith, 2012-13
- **43** Hugh Donovan, 2003 Dylan Llord, 2008
- **44** Dan Carey, 2006-09, 2011 Jamie Lincoln, 2012-14
- **45** Dillon Ward, 2014-15
- 47 Jason Bloom, 2007-08
- **48** Rich Catton, 2006-10
- **51** Eli McLaughlin, 2015

- **53** Zak Boychuk, 2015
- **55** Chris Panos, 2005 Jim Moss, 2007-08 Mac Allen, 2012-13
- **56** John Orsen, 2012-14
- 61 Mike Burke, 2015
- **62** Creighton Reid, 2012-15
- 65 Jamie Floris, 2010-11
- 66 Kevin Stewardson, 2003 Matt Leveque, 2006-09, 2011 Richard Morgan, 2013
- **71** Shawn Cable, 2004
- **72** Randy Daly, 2005 Jordan Cornfield, 2007-08
- 73 Dean Hill, 2014
- **74** Kevin Unterstein, 2010
- 77 Dave Stilley, 2003-07 Shaun Dhaliwal, 2010 Tyler Codron, 2015

- **79** Colton Porter, 2015
- **82** Joey Cupido, 2012-15
- 85 Jamie Shewchuk, 2007-12, 2014
- 87 Alex Turner, 2015
- 88 Matt Ogelsby, 2003
 Dan Stroup, 2005-06
 Neil Tyacke, 2010
 Ian Hawksbee, 2011-13, 2015
 Jackson Decker, 2014
 Colton Porter, 2015
- 90 Jackson Decker, 2015
- **91** Fred Jenner, 2003 Cory Conway, 2010
- **94** Matt Taylor, 2007
- **95** Jason Wulder, 2008
- 96 Joel Dalgarno, 2011, 2013-14



RETIRED NUMBERS



22 Gary Gait, 2003-05

Gait's No. 22 was retired on Dec. 30, 2005. As of that date, he had accomplished the following:

- Inducted into National Lacrosse League Hall of Fame in 2005
- Most goals in NLL history (596)
- First player in league history to score 500 career goals
- Most playoff goals in NLL history (66) in 22 postseason games
- NLL single-season goals record (61 in 2003), also held 2nd and 3rd place with 57 (1998) and 55 (1994) respectively
- NLL single-game goals record (10 on Jan. 9, 1999)
- Second-most assists in NLL history (495)
- Second-most points in NLL history (1,091)
- Fourth-most loose balls in NLL history (1,076)
- NLL Most Valuable Player a record six times, 5 were consecutive seasons (1995-99)
- NLL All-Pro a record 15 times
- NLL First-Team All-Pro a record 14 times
- NLL Rookie of the Year (1991)
- NLL Sportsmanship Award (2004 and 2005)
- NLL Championship Game Most Valuable Player (1991 and 1995)
- Won three NLL championships (Detroit Turbos, 1991; Philadelphia Wings, 1994 and 1995)



6 Brian Langtry, 2003-11

Langtry's No. 6 was retired on Jan. 14, 2012. As of that date, he had accomplished the following:

- 2003 National Lacrosse League Rookie of the Year
- Scored game-winning goal in double-overtime in franchise's first-ever game on January 3, 2003 at Pepsi Center
- Single-game franchise records for goals (9) and points (13) against the Portland Lumberjax on March 20, 2008
- Fifteen points in three postseason games during 2006 season en route to the Champion's Cup
- 2009 National Lacrosse League All-Star
- Reached the 500-point plateau
- Franchise-record 230 career goals
- Second-most career assists in franchise history (273)
- Second-most career points in franchise history (503)



RETIRED NUMBERS (CONT.)



9 Gavin Prout, 2004-09, 2011-13

Prout's No. 9 was retired on Mar. 29, 2015. As of that date, he had accomplished the following:

- · Captain of the Colorado Mammoth for six of his nine seasons with the franchise
- NLL Championship Game Most Valuable Player (2006)
- Set then-NLL record for points in a single postseason (25 in 2006)
- All-time franchise leader in career assists (459)
- Second all-time in franchise history (Mammoth all-time leader) in career points (664)
- Third all-time in franchise history (second in Mammoth history) in career goals (205)
- Fifth all-time in franchise history (second in Mammoth history) in career loose balls (647)
- Seventh all-time in NLL history with 621 career assists
- Ninth all-time in NLL history with 922 career points
- Named an NLL All-Pro five times (First Team: 2006; Second Team: 2002, 04, 07, 08)
- Scored 90+ points three times in his career
- Posted 70+ points in each of his first eight seasons in the NLL
- Named to the 2002 NLL All-Rookie Team
- One of 20 players in NLL history to eclipse 1,000 career loose balls
- Selected first overall in the 2001 NLL Entry Draft by the New York Saints

NLL DIRECTORY





National Lacrosse League

The Office of the Commissioner 53 West 36th St. – Suite 406 New York, NY 10018 212.764.1390 www.NLL.com

Commissioner: George Daniel (2009-present) **Vice President, Operations:** Brian Lemon

Vice President, Broadcast Services & Communications: Doug Fritts

Director, Business & Administrative Operations: Justin Rubino

Coordinator, Media Relations: Jeff Baker

ABOUT THE NATIONAL LACROSSE LEAGUE

• NLL Established: 1987

Number of Seasons: 30Number of Teams: 9

Number of Teams in the United States: 5

Number of Teams in Canada: 4

Number of Divisions: 2 (East and West)

EAST DIVISION	WEST DIVISION
Buffalo Bandits	Calgary Roughnecks
Georgia Swarm	Colorado Mammoth
New England Black Wolves	Saskatchewan Rush
Rochester Knighthawks	Vancouver Stealth
Toronto Dook	

Toronto Rock

Championship Trophy: Champion's Cup

• Season: 18 regular-season games and three postseason rounds

Television Partners: TSN

• Live Internet Broadcast: Fox Sports Go and TSN GO

NLL DIRECTORY



BUFFALO BANDITS

First Niagara Center • One Seymour H. Knox III Plaza • Buffalo, NY 14203 • Phone: 716-855-4184 • www.bandits.com



Owner:	Terrence M. Pegula
Governor & Legal Counsel:	Dave Zygaj
Director of Operations & Alternate Governor:	Scott Loffler
Head Coach:	Troy Cordingley
General Manager:	Steve Dietrich
Assistant Coaches:	Rich Kilgour, John Tavares
Scouts:	Rob Buchan, Rusty Kruger, Dave Pym, Shawn Williams
Public and Media Relations Manager:	Jordan DeBolt
Phone:	716-855-4562
E-Mail:	jordan.debolt@sabres.com
Athletic Trainer:	Greg DeLuke
Equipment Manager:	Ted Cordingley
Broadcast Partners:	Fox Sports Go, Watch ESPN



Home Arena/Seating Capacity	First Niagara Center/19,070
NLL Team Established	1992
Colors	Black, Orange, Pantone Violet and White





Steve Dietrich General Manager



Troy Cordingley Head Coach



Jordan DeBolt Public Relations



CALGARY ROUGHNECKS

Scotiabank Saddledome • 555 Saddledome Rise SE • Calgary, Alberta T2G 2W1 • Phone: 403-777-4646 • www.calgaryroughnecks.com



TEAM DIRECTORY

President:	Ken King
Governor:	John Bean
General Manager, Alternate Governor and Director, Business Operations:	Mike Board
Assistant Manager, Business Operations:	Allana Minchau
Head Coach and Assistant General Manager:	Curt Malawsky
Assistant Coaches:	Bob McMahon, Bruce Codd
Strength and Conditioning Coach:	Chris Osmond
Equipment Manager:	
Assistant Manager, Communications:	Joanna French
Phone:	
Email:	jfrench@calgaryflames.com
Physical Therapist:	Neil Hergott
Athletic Therapist:	_
Broadcast Partners:	

TEAM INFORMATION

Home Arena/Seating Capacity	Scotiabank Saddledome/19,289
NLL Team Established	
Colors	Red White and Black

2016 Schedule				2015 Results			
Date Away Home Time			Time	Regular Season Record: 7-11 • Playoffs: 2-2			
Sat, Jan 02	Saskatchewan	Calgary	9:00 pm	Date	Opponent	Score	
Sat, Jan 09	Calgary	Buffalo	7:30 pm	Jan 03	Vancouver	L 14-18	
Fri, Jan 15	Calgary	New England	7:00 pm	Jan 10	at Colorado	L 16-17*	
Sat, Jan 30	Vancouver	Calgary	9:00 pm	Jan 24	Edmonton	L 8-16	
Fri, Feb 05	Calgary	Sask at chewan	8:30 pm	Jan 31	at Toronto	L 11-12	
Sat, Feb 06	Georgia	Calgary	9:00 pm	Feb 07	Buffalo	L 14-15*	
Sat, Feb 13	Colorado	Calgary	9:00 pm	Feb 14	at Vancouver	L 9-13	
Sat, Feb 20	Calgary	Vancouver	10:00 pm	Feb 21	Vancouver	W 16-13	
Sun, Feb 28	Saskatchewan	Calgary	4:00 pm	Feb 28	at Rochester	L 11-12	
Sat, Mar 05	Rochester	Calgary	9:00 pm	Mar 08	at Edmonton	W 12-11*	
Fri, Mar 11	Calgary	Toronto	8:00 pm	Mar 14	Rochester	L 7-13	
Sat, Mar 19	Colorado	Calgary	9:00 pm	Mar 20	New England	W 20-9	
Fri, Mar 25	Calgary	Georgia	7:35 pm	Mar 28	Toronto	L 10-12	
Sat, Mar 26	Calgary	Colorado	9:00 pm	Apr 03	at Colorado	L 8-9*	
Sat, Apr 02	Calgary	Saskatchewan	9:30 pm	Apr 04	Colorado	W 14-9	
Sat, Apr 09	Vancouver	Calgary	9:00 pm	Apr 10	Edmonton	W 9-8	
Sat, Apr 16	Calgary	Vancouver	10:00 pm	Apr 11	at Edmonton	L 9-11	
Sat, Apr 30	Toronto	Calgary	9:00 pm	Apr 18	at Minnesota	W 10-6	
				May 02	at Vancouver	W 14-13	
				May 09	at Colorado	W 11-6^	
				May 15	at Edmonton	L 8-10^	
				May 23	Edmonton	W 12-9^	
				May 23	Edmonton	L 1-4^+	
				* - Overtime			
				^ - Playoffs			
				+ - Mini-Game			



Mike Board General Manager. Alternate Governor and Director, Business Operations



Curt Malawsky Head Coach and Assistant General Manager



Joanna FrenchAssistant Manager, Communications

NLL DIRECTORY



GEORGIA SWARM

6340 Sugarloaf Parkway • Suite 140 • Duluth, GA 30097 • Phone: 844-4-GASWARM • www.georgiaswarm.com



TEAM DIRECTORY

Owner and General Manager:	John Arlotta
Co-Owner and President:	Andy Arlotta
Head Coach:	Ed Comeau
Assistant Coaches:	Sean Ferris, Blane Harrison
Director of Media and Lacrosse Relations:	Alec Schimke
Phone:	651-785-5577
E-Mail:	aschimke@georgiaswarm.com
Broadcast Partners:	Fox Sports South, Fox Sports GO, Watch ESPN

TEAM INFORMATION

2016 Schedule

Home Arena/Seating Capacity	Infinite Energy Arena/11,500
NLL Team Established	
Colors	•



Andy Arlotta
Co-Owner and Team President



Ed Comeau Head Coach



* - Overtime

2015 Results



Alec Schimke
Director of Media and Lacrosse Relations

NLL DIRECTORY



NEW ENGLAND BLACK WOLVES

Mohegan Sun Arena • 1 Mohegan Sun Blvd. • Uncasville, CT 06382 • Phone: 860-862-4087 • www.blackwolves.com



TEAM DIRECTORY

Owner:	The Mohegan Tribe
Co-Owners:	Brad Brewster, Ted Goldthorpe, Michael French
CEO:	Mitchell Etess
Vice President/General Manager:	Chris Sienko
Assistant General Manager:	Rich Lisk
Head Coach:	Glenn Clark
Assistant Coaches:	Jim Veltman, Tracey Kelusky
Head Athletic Trainer:	Jeremy Norman
Game Operations Manager:	Brad Campbell
Publicist:	Jen Hildebrand
Phone:	860-862-4087
E-Mail:	jhildebrand@blackwolves.com
Broadcast Partners:	Fox Sports Go, Watch ESPN



Home Arena	Mohegan Sun Arena
NLL Team Established	•
Colors	Orange, Black and Gray

2016 Schedule			2015 Results			
Date	Date Away Home Time			Regular Season Record: 4-14 • Playoffs: DNQ		
Sat, Jan 09	New England	Vancouver	10:00 pm	Date	Opponent	Score
Fri, Jan 15	Calgary	New England	7:00 pm	Jan 02	Buffalo	W 12-8
Sun, Jan 17	New England	Georgia	2:05 pm	Jan 10	Rochester	W 17-7
Sat, Jan 30	Buffalo	New England	7:00 pm	Jan 24	Minnesota	L 13-19
Sat, Feb 06	New England	Buffalo	7:30 pm	Jan 30	at Edmonton	L 9-18
Sun, Feb 14	Toronto	New England	3:00 pm	Feb 15	Rochester	L 10-15
Sun, Feb 28	Georgia	New England	3:00 pm	Feb 20	at Toronto	L 12-13*
Sat, Mar 05	New England	Colorado	9:00 pm	Feb 22	Colorado	L 12-14
Sat, Mar 12	New England	Rochester	7:30 pm	Mar 14	at Minnesota	W 10-9
Fri, Mar 25	Rochester	New England	7:00 pm	Mar 20	at Calgary	L 9-20
Sat, Mar 26	New England	Rochester	7:30 pm	Mar 29	Minnesota	L 9-13
Sat, Apr 02	Colorado	New England	7:00 pm	Apr 03	at Minnesota	L 8-12
Fri, Apr 08	Saskatchewan	New England	7:00 pm	Apr 04	at Buffalo	W 12-11
Sat, Apr 09	New England	Toronto	7:00 pm	Apr 12	Vancouver	L 9-11
Fri, Apr 15	New England	Georgia	7:35 pm	Apr 17	at Toronto	L 12-15
Sat, Apr 23	Georgia	New England	7:00 pm	Apr 25	at Rochester	L 6-14
Sat, Apr 30	New England	Buffalo	7:30 pm	Apr 26	Buffalo	L 9-20
Sun, May 01	Rochester	New England	7:00 pm	May 01	Toronto	L 7-10
				May 02	at Buffalo	L 10-20
				* - Overtime		



Chris Sienko General Manager



Glenn Clark Head Coach



ROCHESTER KNIGHTHAWKS

144 Exchange Boulevard, Suite 102 • Rochester, NY 14614 • Phone: 585-454-4295 • www.knighthawks.com



TEAM DIRECTORY

Owner and General Manager:	Curt Styres
Vice President of Player Personnel:	Jody Gage
Vice President of Lacrosse:	Paul Gait
Head Coach:	Mike Hasen
Assistant Coaches:	Jason Johnson, Paul Day, Andy Secore, Pat O'Toole
Director of Communications:	Craig Rybczynski
Phone:	585-454-4295 ext. 3008
E-Mail:	craig.ryb@knighthawks.com
Equipment Manager:	Dave Sowden
Athletic Trainer:	Steve Lobsinger
Broadcast Partners:	Time Warner Cable Sports (TV), 107.3 The Bull,
	TWC Sports, 107.3 FM The Bull, Fox Sports Go, Watch ESPN



Home Arena/Seating Capacity	Blue Cross Arena/10,424
NLL Team Established	
Colors	

2016 Schedule			2015 Results				
Date Away Home Time			Time	Regular Season Record: 12-6 • Playoffs: 2-2			
Sat, Jan 09	Colorado	Rochester	7:30 pm	Date	Opponent	Score	
Thu, Jan 14	Rochester	Toronto	7:30 pm	Jan 03	Toronto	L 12-13	
Sat, Jan 16	Toronto	Rochester	7:30 pm	Jan 10	at New England	L 7-17	
Sat, Jan 30	Georgia	Rochester	7:30 pm	Jan 24	Toronto	W 8-6	
Sat, Feb 13	Vancouver	Rochester	7:30 pm	Jan 31	Buffalo	W 17-11	
Fri, Feb 19	Rochester	Sask at chewan	8:30 pm	Feb 06	at Minnesota	L 6-7*	
Sat, Feb 27	Rochester	Toronto	7:00 pm	Feb 14	at Buffalo	W 15-10	
Sat, Mar 05	Rochester	Calgary	9:00 pm	Feb 15	at New England	W 15-10	
Fri, Mar 11	Rochester	Buffalo	7:30 pm	Feb 21	Buffalo	W 13-12*	
Sat, Mar 12	New England	Rochester	7:30 pm	Feb 28	Calgary	W 12-11	
Fri, Mar 18	Rochester	Georgia	7:35 pm	Mar 14	at Calgary	W 13-7	
Fri, Mar 25	Rochester	New England	7:00 pm	Mar 28	Edmonton	L 3-16	
Sat, Mar 26	New England	Rochester	7:30 pm	Apr 03	at Toronto	W 11-7	
Sat, Apr 09	Rochester	Buffalo	7:30 pm	Apr 04	Minnesota	W 10-2	
Sat, Apr 16	Georgia	Rochester	7:30 pm	Apr 11	Colorado	W 14-5	
Sat, Apr 23	Buffalo	Rochester	8:00 pm	Apr 17	at Colorado	L 10-11	
Sat, Apr 30	Saskatchewan	Rochester	8:00 pm	Apr 18	at Vancouver	W 13-9	
Sun, May 01	Rochester	New England	7:00 pm	Apr 25	New England	W 14-6	
				May 02	at Minnesota	L 12-13*	
				May 08	Buffalo	W 14-11^	
				May 16	Toronto	W 10-9^	
				May 23	at Toronto	L 8-11^	
				May 23	at Toronto	L 2-8^+	
				* - Overtime			
				^ - Playoffs			
				+ - Mini-Game			



Curt StyresOwner and General Manager



Mike Hasen Head Coach



Craig RybczynskiDirector of Communications

NLL DIRECTORY



SASKATCHEWAN RUSH

123 2nd Avenue South, Unit 9 • Saskatoon, SK S7K 7E6 • Phone: 306-978-RUSH (7874) • www.saskrush.com



TEAM DIRECTORY

Owner & Governor:	Bruce Urban
Alternate Governor:	Al Ryz
General Manager/Head Coach:	Derek Keenan
Assistant Coaches:	
Athletic Trainer:	Neal Demmans
Director of Communications:	Brad Kraft
Phone:	
E-Mail:	brad@saskrush.com
Broadcast Partners:	TSN, TSN GO



Home Arena/Seating Capacity	SaskTel Centre/15,195
NLL Team Established	
Colors	Black Green White

2016 Schedule				2015 Results			
Date Away Home Time			Time	Regular Season Record: 13-5 • Playoffs: 4-1			
Sat, Jan 02	Saskatchewan	Calgary	9:00 pm	Date	Opponent	Score	
Fri, Jan 15	Vancouver	Saskatchewan	8:30 pm	Jan 03	at Buffalo	L 8-9	
Fri, Jan 29	Colorado	Saskatchewan	8:30 pm	Jan 10	Minnesota	L 10-14	
Fri, Feb 05	Calgary	Saskatchewan	8:30 pm	Jan 24	at Calgary	W 16-8	
Thu, Feb 11	Saskatchewan	Colorado	9:30 pm	Jan 30	New England	W 18-9	
Fri, Feb 19	Rochester	Saskatchewan	8:30 pm	Feb 13	at Colorado	W 11-7	
Fri, Feb 26	Buffalo	Saskatchewan	8:30 pm	Feb 15	Colorado	W 13-7	
Sun, Feb 28	Saskatchewan	Calgary	4:00 pm	Feb 27	Toronto	L 15-16*	
Sat, Mar 12	Georgia	Sask at chewan	9:30 pm	Mar 08	Calgary	L 11-12*	
Sat, Mar 19	Saskatchewan	Vancouver	10:00 pm	Mar 14	Vancouver	W 19-7	
Fri, Mar 25	Saskatchewan	Toronto	8:00 pm	Mar 21	at Toronto	W 11-9	
Sat, Mar 26	Toronto	Sask at chewan	9:30 pm	Mar 28	at Rochester	W 16-3	
Sat, Apr 02	Calgary	Sask at chewan	9:30 pm	Apr 03	Vancouver	W 15-14*	
Fri, Apr 08	Saskatchewan	New England	7:00 pm	Apr 04	at Vancouver	W 17-10	
Fri, Apr 15	Saskatchewan	Colorado	9:30 pm	Apr 10	at Calgary	L 8-9	
Sat, Apr 16	Colorado	Sask at chewan	9:30 pm	Apr 11	Calgary	W 11-9	
Sat, Apr 23	Saskatchewan	Vancouver	10:00 pm	Apr 18	Colorado	W 13-12	
Sat, Apr 30	Saskatchewan	Rochester	10:30 pm	Apr 25	at Minnesota	W 16-12	
				May 02	at Colorado	W 13-10	
				May 15	Calgary	W 10-8^	
				May 23	at Calgary	L 9-12^	
				May 23	at Calgary	W 4-1^+	
				May 30	at Toronto	W 15-9^	
				Jun 05	Toronto	W 11-10^	
				* - Overtime			
				^ - Playoffs			
				+ - Mini-Game			



Bruce UrbanOwner and Governor



Derek KeenanGeneral Manager and Head Coach



Brad KraftMedia Relations Director

NLL DIRECTORY



TORONTO ROCK

1132 Invicta Drive • Oakville, Ontario • L6H 6G1 • Phone (416) 596-3075 • www.torontorock.com



TEAM DIRECTORY


President, Owner and General Manager:	Jamie Dawick
Head Coach:	John Lovell
Assistant General Manager/Assistant Coach:	Matt Sawyer
Assistant Coaches:	Pat Campbell, Dan Ladouceur, Blaine Manning
Director of Business Operations:	Terri Giberson
Director of Communications and Lacrosse Operations:	Mike Hancock
Phone:	
E-Mail:	mhancock@torontorock.com
Athletic Therapist:	Dave Murray
Broadcast Partners:	TSN, TSN GO



Jamie DawickPresident, Owner and General Manager

TEAM INFORMATION

Home Arena/Seating Capacity	Air Canada Centre/18,800
NLL Team Established	
Colors	, , , , , , , , , , , , , , , , , , , ,



John Lovell Head Coach

2016 Schedule					2015 Result	:s	
Date	Date Away Home Time			Regular Season Record: 14-4 • Playoffs: 2-3			
Sat, Jan 09	Toronto	Georgia	7:05 pm	Date	Opponent	Score	
Thu, Jan 14	Rochester	Toronto	7:30 pm	Jan 03	at Rochester	W 13-12	
Sat, Jan 16	Toronto	Rochester	7:30 pm	Jan 10	at Vancouver	W 20-11	
Sat, Jan 23	Toronto	Buffalo	7:30 pm	Jan 23	Buffalo	W 13-11	
Fri, Jan 29	Georgia	Toronto	8:00 pm	Jan 24	at Rochester	L 6-8	
Sun, Feb 14	Toronto	New England	3:00 pm	Jan 31	Calgary	W 12-11	
Fri, Feb 19	Buffalo	Toronto	8:00 pm	Feb 13	at Minnesota	W 16-4	
Sat, Feb 27	Rochester	Toronto	7:00 pm	Feb 14	Minnesota	W 14-9	
Fri, Mar 11	Calgary	Toronto	8:00 pm	Feb 20	New England	W 13-12*	
Sun, Mar 13	Vancouver	Toronto	1:00 pm	Feb 27	at Edmonton	W 16-15*	
Fri, Mar 25	Saskatchewan	Toronto	8:00 pm	Mar 06	at Colorado	W 17-9	
Sat, Mar 26	Toronto	Saskatchewan	9:30 pm	Mar 13	at Buffalo	L 12-15	
Sat, Apr 02	Toronto	Vancouver	10:00 pm	Mar 14	Buffalo	W 11-10*	
Sat, Apr 09	New England	Toronto	7:00 pm	Mar 21	Edmonton	L 9-11	
Fri, Apr 15	Buffalo	Toronto	8:00 pm	Mar 28	at Calgary	W 12-10	
Sat, Apr 16	Toronto	Buffalo	7:30 pm	Apr 03	Rochester	L 7-11	
Sat, Apr 23	Toronto	Colorado	9:00 pm	Apr 10	Vancouver	W 14-7	
Sat, Apr 30	Toronto	Calgary	9:00 pm	Apr 17	New England	W 15-12	
				May 01	at New England	W 10-7	
				May 16	at Rochester	L 9-10^	
				May 23	Rochester	W 11-8^	
				May 23	Rochester	W 8-2^+	
				May 30	Edmonton	L 9-15^	
				Jun 05	at Edmonton	L 10-11^	

* - Overtime ^ - Playoffs + - Mini-Game



Mike Hancock
Communications Manager



VANCOUVER STEALTH

Langley Events Centre • #273-7888 200 St. • Township of Langley, BC V2Y 3J4 • Phone: 604-882-8800 • www.stealthlax.com



TEAM DIRECTORY

Team Owners:	Bill & Denise Watkins
President and General Manager:	Doug Locker
Chief Financial Officer:	David Takata
Vice President, Lacrosse Operations:	Brad Hock
Assistant General Manager:	Clay Richardson
Head Coach:	
Assistant Coaches:	Dave Evans, Kyle Sorensen, Kaleb Toth
Director - Player Development:	Kevin Alexander
Head Scout:	Patrick McCready
Eastern Scout:	Mark Baldini
Advance Scout:	Clay Richardson
Media Relations Coordinator:	Brandon Astle
Phone:	604-455-8865
E-Mail:	
Broadcast Partners:	TSN, TSN GO

TEAM INFORMATION

Home Arena/Seating Capacity	 Langley Events Centre/5,276
3 . ,	, 2009 (Washington), 2014 (Vancouver)
Colors	 Black, Red, White

2016 Schedule					2015 Resul	ts
Date	Away	Home	Time	Regular Se	ason Record: 5-1	3 • Playoffs: DNQ
Sat, Jan 09	New England	Vancouver	10:00 pm	Date	Opponent	Score
Fri, Jan 15	Vancouver	Saskatchewan	8:30 pm	Jan 03	at Calgary	W 18-14
Sat, Jan 23	Colorado	Vancouver	10:00 pm	Jan 10	Toronto	L 11-20
Sat, Jan 30	Vancouver	Calgary	9:00 pm	Jan 17	Buffalo	L 13-14
Sat, Feb 06	Colorado	Vancouver	10:00 pm	Jan 24	at Colorado	L 9-20
Sat, Feb 13	Vancouver	Rochester	7:30 pm	Jan 31	Colorado	W 16-13
Sat, Feb 20	Calgary	Vancouver	10:00 pm	Feb 14	Calgary	W 13-9
Sat, Feb 27	Vancouver	Colorado	5:00 pm	Feb 21	at Calgary	L 13-16
Sat, Mar 05	Buffalo	Vancouver	10:00 pm	Feb 28	Minnesota	W 21-15
Sun, Mar 13	Vancouver	Toronto	1:00 pm	Mar 14	at Edmonton	L 7-19
Sat, Mar 19	Saskatchewan	Vancouver	10:00 pm	Mar 21	Colorado	L 11-14
Fri, Mar 25	Vancouver	Buffalo	7:30 pm	Mar 29	at Colorado	L 6-12
Sat, Apr 02	Toronto	Vancouver	10:00 pm	Apr 03	at Edmonton	L 14-15*
Sat, Apr 09	Vancouver	Calgary	9:00 pm	Apr 04	Edmonton	L 10-17
Sat, Apr 16	Calgary	Vancouver	10:00 pm	Apr 10	at Toronto	L 7-14
Sat, Apr 23	Saskatchewan	Vancouver	10:00 pm	Apr 12	at New England	W 11-9
Fri, Apr 29	Vancouver	Colorado	9:30 pm	Apr 18	Rochester	L 9-13
Sat, Apr 30	Vancouver	Georgia	7:05 pm	Apr 25	at Buffalo	L 9-17
				May 02	Calgary	L 13-14
				* - Overtime	• •	



Doug LockerVice President and General Manager



Dan Perreault Head Coach



Brandon AstleMedia Relations Coordinator

MEDIA INFORMATION



CREDENTIALS

Requests for all credentials must go through the Mammoth communications department. Full-season credentials will be granted to media that cover the Mammoth on a regular basis. Single-game credentials will be granted to media with a written request submitted at least 48 hours prior to game time. All credentials are issued at the sole discretion of the Colorado Mammoth. Please fax written requests to the Colorado Mammoth at 720.931.2022 or email to Josh.Gross@ColoradoMammoth.com.

MEDIA ENTRANCE

Members of the working media enter Pepsi Center through the media entrance located at the truck docks on the northwest side of the arena.

PRESS ROOM

The working media room is located at floor level adjacent to the press dining room. Access to the working media room is reserved for those members of the media filing reports for daily news outlets. The Mammoth will rely on members to maintain a courteous, professional atmosphere in the working media room.

PRESS SEATING

Press seating at Pepsi Center is located on the press box level.

PRESS DINING ROOM

The media dining area is located at the end of the hallway leading from the media entrance on the northwest side of Pepsi Center. Food and beverages will be available to the working media beginning two hours prior to game-time.

PHOTOGRAPHERS

Only those photographers on assignment will be allowed access to designated photography locations at floor level and in overhead positions. Photography positions will be assigned by the Colorado Mammoth.

DRESSING ROOMS

The dressing rooms will be open after the game. Requests for individual interviews must go through the Mammoth communications staff. The officials' dressing room is off-limits to the media.

INTERVIEWS

Media requesting access to players or staff for interviews must contact Josh Gross (Josh.Gross@ColoradoMammoth.com) of the Colorado Mammoth.

MAMMOTH WEBSITE

www.ColoradoMammoth.com









Altitude sports

2016 COLORADO MAMMOTH SCHEDULE

DATE	OPPONENT	TIME		D	ATE	OPPONENT	TIME	
January 1	Georgia Swarm	7:30pm	ALT	IV	larch 5	New England Black Wolves	7:00pm	ALT
January 11	Rochester Knighthawks	8:00pm	ALT	N	larch 19	Calgary Roughnecks	7:00pm	ALT 2
January 16	Buffalo Bandits	7:00pm	ALT 2	IV	larch 26	Calgary Roughnecks	7:00pm	ALT
January 24	Vancouver Stealth	10:00pm	ALT	A	pril 3	New England Black Wolves	10:00pm	ALT
January 30	Saskatchewan Rush	8:30pm	ALT	A	pril 11	Georgia Swarm	8:00pm	ALT
February 6	Vancouver Stealth	8:00pm	ALT 2	A	pril 15	Saskatchewan Rush	7:30pm	ALT
February 11	Saskatchewan Rush	7:30pm	ALT 2	A	pril 17	Saskatchewan Rush	10:00pm	ALT
February 13	Calgary Roughnecks	7:00pm	ALT	A	pril 23	Toronto Rock	7:00pm	ALT
February 27	Vancouver Stealth	3:00pm	ALT	A	pril 29	Vancouver Stealth	7:30pm	ALT

Home Games Away Games All times mountain. Dates and times subject to change without notice.

COMCAST CH 25 & HD 725 DISH CH 413 DIRECTV CH 681 & HD 681-1 CENTURYLINK CH 690 & HD 1690

TWITTER.COM/ALTITUDETV FACEBOOK.COM/ALTITUDETV