2014 NATIONAL LACROSSE LEAGUE MEDIA GUIDE AND RECORD BOOK















TABLE OF CONTENTS



NLL INTRODUCTION

Table of Contents/Staff Directory	1
Introduction to the NLL	2
Lacrosse Talk	3
2014 Division and Playoff Formats	3
Playoff Tiebreakers	
•	

TEAM INFORMATION

Buffalo Bandits	6-11
Calgary Roughnecks	12-17
Colorado Mammoth	18-24
Edmonton Rush	25-30
Minnesota Swarm	31-36

Philadelphia Wings	
Rochester Knighthawks	44-50
Toronto Rock	51-57
Vancouver Stealth	
HISTORY AND RECORDS	

Pro Indoor Lacrosse Timeline	65-72
League Award Winners and Honors	73
League All-Pros	74-76
All-Rookie Teams	77
Regular Season and Playoff Career Records	78
Single-Season Records	79
Single-Season Rookie Records	80

Single-Game Individual and Team Records	81
Miscellaneous Single-Game Records	82
All-Time Regular Season Coaching Records	83
All-Time Playoff Coaching Records	84
Yearly Leaders	85
Championship Game History	86
Championship Game Records	86
All-Star Game History	87
Year-by-Year Standings	88-93
All-Time Game Results	. 94-103
First Round Draft History	104-105

NATIONAL LACROSSE LEAGUE STAFF DIRECTORY

53 West 36th Street, Suite 406 • New York, NY 10018

Commissioner	
VP of Lacrosse Operations	Brian Lemon
VP of Broadcast Services and Communications	Doug Fritts
Director of Business and Administrative Operations	Justin Rubino
Director of Business Development	
Media Relations and Social Media Coordinator	Jeff Baker
Head Statistician	Rob Benson

2014 NLL MEDIA GUIDE AND RECORD BOOK

The 2014 National Lacrosse League Media Guide and Record Book is a production of the National Lacrosse League. The guide was designed by Eric Rhew. Data was provided by Rob Benson, NLL Head Statistician. Editorial assistance provided by Doug Fritts and Jeff Baker. Photos provided by Dave Abel, Todd Bauders, Dan Brodie, Jack Dempsey, Chris Fischbeck, Dale MacMillan, Larry Palumbo, Brad Watson and Bill Wippert.



2014 NLL MEDIA GUIDE AND RECORD BOOK || Introduction

INTRODUCTION TO THE NLL

The National Lacrosse League Guide and Record Book profiles the league's history and sets the scene for the 2014 season, the 28th season of professional indoor lacrosse. The league played its inaugural game in January 1987, in what was first-known as the Eagle Pro Box Lacrosse League. In 1988, the name was changed to the Major Indoor Lacrosse League (MILL). The MILL became the National Lacrosse League (NLL) following the 1997 season. All of the statistics and records in this book encompass all 27 seasons of the league's existence. Therefore, a League Record is one that covers all three names and the league's entire 27-year history. A complete timeline of the major events in league history can be found in this book.

The National Lacrosse League plays indoor lacrosse. The game is a hybrid, combining parts of box lacrosse (played inside the confines of an ice hockey rink on a turf surface or concrete surface, more prevalent in Canada) with field lacrosse (played on an outdoor field, either on grass or turf, more prevalent in the United States). Indoor lacrosse was designed to combine the most exciting elements of box and field lacrosse. The game is played inside the confines of an ice hockey rink, with glass and rink boards intact. The playing surface is artificial turf, which is placed directly over the arena's ice surface. Each team plays with five runners and a goaltender. The combination of the confined playing area and the physical play leads many fans to describe indoor lacrosse as "like hockey, on foot, with more scoring."

LACROSSE TALK

Assist - Awarded to the player or players (maximum of two) who touched the ball prior to the goal, provided no defender plays or possesses the ball in between.

Body Check - Slowing or stopping an opponent in possession of the ball. The check must be above the waist and below the shoulders.

Breakaway - One-on-one scoring opportunity with the offensive player and the goaltender.

Cradling (the ball) - The back and forward motion of the stick with the ball in the pocket. The cradling keeps the ball inside the pocket, making it difficult for the defender to dislodge or take it away.

Crease - Nine-foot radius area which surrounds the goals at each end of the playing surface. A goal is disallowed if a player scores while standing inside this area or steps on the line that defines the crease.

Cross Check - Using the shaft of the stick between his hands, the defensive player tries to push on the opponent's arm forcing a poor pass or shot.

Face-Off - At the start of the game, any quarter of play, and after a goal is scored, the ball is placed in the center circle and two opposing players face each other in a scrum of possession.

Goal - Awarded to the last player on the scoring club to touch the ball prior to the ball entering the net.

Hidden Ball Play - A player without the ball starts to cradle his stick drawing the attention of the defense while another teammate candidly passes the ball or shoots on net.

Loose Ball - There is no possession and the ball is bouncing, rolling or rebound off the boards or goaltender. Loose balls are also sometimes referred to as ground balls.

Major Penalty - Five minutes in length. Penalty time expires on the scoring of three goals, but penalized player must remain in penalty box for full five minutes.

Man Down - A team is considered this, or short-handed, when they must send out a four- or three-man unit as a result of having one or two of their players in the penalty box.

Minor Penalty - Two minutes in length. Penalty expires upon the scoring of a goal; penalized player returns to floor.

25 goals are scored in the average NLL game. Indoor lacrosse is similar to basketball in terms of its frequent scoring, use of a shot clock (30 seconds), and use of the overand-back rule. When teams are on offense, they often spread the floor and pass the ball around in a manner similar to that of basketball.

The NLL game is also played in four quarters, each 15 minutes in length. Games that are tied at the end of regulation are decided in overtime, where the first team to score wins the game. There are no tie games and there are no points or credit awarded for an "overtime loss" in the NLL. The standings and team records are strictly Wins-Losses.

Each team plays an 18-game regular season schedule. The NLL schedule is structured in a similar fashion to that of the National Football League. All games are played on the weekends. The weekends of the schedule are numbered. Opening weekend of the season is Week #1.

As the League has grown, so has the schedule. Here is a look at schedule growth in recent League history:

1996: 10-game schedule2002: 16-game schedule1997: 12-game schedule2014: 18-game schedule2001: 14-game schedule

Offensive Screen - Legal action by an attacking player to impede the defensive coverage of a defender on an attacking player "without" possession of the ball.

Outlet Pass - The first pass from the goaltender that begins the transition from defense to offense.

Penalty Box - Off-field area, near midfield, where players serve penalty time.

Pick - Legal interference by an offensive player from a set position on a defensive player who is playing defense on the ball carrier. If two players execute the pick, it is referred to as a double pick.

Power Play - When a team has a(n extra) man advantage because of a penalty situation against the opposing team. Power plays can take the form of five-on-four, five-on-three, or four-on-three. Following are some examples of what is and is not considered a power-play goal:

• If a club has an advantage on a minor penalty starting at 2:02 of the quarter and it scores at 4:02, the goal is not a power-play goal.

• If a club scores on a delayed penalty, the goal is not a power-play goal.

If a club has an advantage due to a five-minute major penalty, that club is always credited with having
one more advantage than the number of power-play goals it scores during that advantage; because the
penalty does not expire, a new advantage begins after such a power-play goal. For example, if Team A
scores one goal during a major penalty, it is credited with two advantages.

• If a club is on a power play for any length of time, it is considered to have had an advantage.

A double minor constitutes two opportunities.

Screen Shot - A shot on goal that is difficult for the goaltender to see because of the high amount of player traffic in front of the crease area.

Short-Handed Goal - scored by a club while it is at a manpower disadvantage due to a penalty.

Shot On Goal - if a player shoots the ball with the intention of scoring and if that shot would have gone in the net had the goaltender not stopped it, the shot is recorded as a shot "on goal". Shots which hit either of the goalposts or the crossbar are also credited as a shot on goal.

Technical Penalty - Result in loss of possession of the ball. Minor violation; no time penalty.

Tenths Of A Second - if a penalty or goal occurs in the last minute of a quarter, the time is rounded off to the previous second (i.e. - if a penalty is called with 14.6 seconds left in the quarter, the time is indicated as 14:45, and not 14:46.

2014 DIVISIONS AND PLAYOFF SCENARIOS

For the 2014 season, the league has reduced the number of teams who qualify for the playoffs from eight to six teams, featuring the top three clubs in each division's standings. The crossover rule will no longer apply. The two regular season division champions will earn a first-round bye as top seeds. The second seed will host the third seed in their respective division for the single-game elimination Division Semifinal in the first round.

New to the postseason format, the Division Finals and Championship both expand to a two-game series from the previous single-game elimination setup. The top seed from each division will play the winner of the Division Semifinal game between the second and third seeds, with the lower-seeded team hosting the first game and the higher seed hosting the second game of the series.

Teams who win both games shall win the two-game series. In the event of a series split with both teams winning one game, a 10-minute tiebreaker game will be played immediately following the conclusion of the second contest to determine the winner of the playoff series.

Coinciding with the new postseason format, the league's divisions will realign this season as the Minnesota Swarm join the Buffalo Bandits, Philadelphia Wings, Rochester Knighthawks and Toronto Rock in the new five-team East Division. The four-team West Division will be comprised of the Calgary Roughnecks, Colorado Mammoth, Edmonton Rush and Vancouver Stealth.

PLAYOFF TIEBREAKERS

Tiebreakers are to be applied in the below order to determine the final order of finish in cases where two or more teams are tied. Divisional tiebreakers are applied to determine the final order of finish between teams within the same division. Overall tiebreakers are applied to determine the final seeding order for the Playoffs.

In cases where all teams remain tied after applying a tiebreaker, the next tiebreaker is applied to determine the final order of finish between the teams.

In cases where one or more teams are no longer tied after a tiebreaker, those teams are locked into their final order of finish between the originally tied teams. Revert to Tiebreaker A in order to determine the final order of finish between the remaining tied teams.

Divisional Tiebreakers

a) Head-to-head winning percentage between tied teams b) Divisional winning percentage c) Head to head goal differential d) Divisional goal differential

e) Winning percentage against common opponents played an equal number of times f) League-wide goal differential

c) League-wide goal differentia
 q) Coin toss.

Overall Tiebreakers

a) Head-to-head winning percentage between tied teams

b) Winning percentage against common opponents played an equal number of times
c) Head to head goal differential (NOTE: in case of three or more teams being tied, all teams must have played each other in order to apply this tiebreaker)
d) League-wide goal differential
e) Coin toss.





3





PLAYOFF TIEBREAKERS

The National Lacrosse League has announced updated tiebreaker scenarios to be used to determine order of finish in the standings and seedings coinciding with the new playoff format for the 2014 NLL season.

Example A-1 (Divisional Seeding – 2 Team Tie):

'Team A' and 'Team B', both within the same division, each finish with identical 9-9 records. To determine the order of finish, Tiebreaker A, head-to-head winning percentage, is first applied. Their head to head results are as follows:

'Team A' 1-2 vs 'Team B' (.333) 'Team B' 2-1 vs 'Team A' (.667)

Tiebreaker A resolves the tie. 'Team B' has the superior winning percentage, they finish ahead of 'Team A'.

The order of finish in this scenario is as follows:

1. Team B

2. Team A

Example A-2 (Divisional Seeding – 2 Team Tie, Identical Head to Head Win %):

'Team A' and 'Team B', both within the same division, each finish with identical 9-9 records. To determine the order of finish, Tiebreaker A, head-to-head winning percentage, is first applied. Their head to head results are as follows:

'Team A' 2-2 vs 'Team B' (.500) 'Team B' 2-2 vs 'Team A' (.500)

As Tiebreaker A cannot resolve the tie, Tiebreaker B, Division winning percentage, is applied to determine the order of finish. The following is the divisional results of each team:

'Team A'7-5 against divisional opponents (.583)'Team B'6-6 against divisional opponents (.500)

Tiebreaker B resolves the tie. As a result, 'Team A' would win the divisional tiebreaker, and would finish first between the two teams.

The order of finish in this scenario is as follows:

1. Team A

2. Team B

Example A-3 (Divisional Seeding – 2 Team Tie, Identical Head to Head Winning Percentage, Identical Division Winning Percentage):

'Team A' and 'Team B', both within the same division, each finish with identical 9-9 records. To determine the order of finish, Tiebreaker A, head-to-head winning percentage, is first applied. Their head to head results are as follows:

'Team A' 2-2 vs 'Team B' (.500) 'Team B' 2-2 vs 'Team A' (.500)

As Tiebreaker A cannot resolve the tie, Tiebreaker B, Division winning percentage, is applied to determine the order of finish. The following is the divisional results of each team:

'Team A'6-6 against divisional opponents (.500)'Team B'6-6 against divisional opponents (.500)

As Tiebreaker B cannot resolve the tie, Tiebreaker C, Head to Head goal differential, is applied to determine the order of finish. The following is the Head to Head goal differential between the teams:

'Team A' +4 goal differential vs. 'Team B' (combined scores = 63-59) 'Team B' -4 goal differential vs. 'Team A' (combined scores = 59-63)

Tiebreaker C resolves the tie. As a result, 'Team A' would win the head to head goal differential tiebreaker, and would finish first between the two teams.

The order of finish in this scenario is as follows:

1. Team A

2. Team B

Example B-1 (Divisional Seeding – 3+ Team Tie):

'Team A', 'Team B', and 'Team C', who are all in the same division, each finish with identical 9-9 records. To determine the order of finish, Tiebreaker A, head-to-head winning percentage, is first applied.

'Team A'	1-2 vs 'Team B'	3-0 vs 'Team C' (.667)
'Team B'	2-1 vs 'Team A'	1-2 vs 'Team C' (.500)
'Team C'	0-3 vs 'Team A'	2-1 vs 'Team B' (.333)

Tiebreaker A resolves the three-team tie.

In this scenario, the order of finish between the three teams is as follows:

1. Team A

2. Team B

3. Team C

Example B-2 (Divisional Seeding – 3+ Team Tie, One Team with Superior Head to Head Win %):

'Team A', 'Team B', and 'Team C', who are all in the same division, each finish with identical 9-9 records. To determine the order of finish, Tiebreaker A, head-to-head winning percentage, is first applied.

'Team A'	3-0 vs 'Team B'	3-0 vs 'Team C' (1.000)
'Team B'	0-3 vs 'Team A'	2-2 vs 'Team C' (.286)
'Team C'	0-3 vs 'Team A'	2-2 vs 'Team B' (.286)

As a result of Tiebreaker A, Team A finishes first in the order of finish between the three teams. 'Team B' and 'Team C' now revert back to Tiebreaker A to determine their order of finish. Since both teams finished with a head to head winning percentage of .500, Tiebreaker B, Division winning percentage, is applied to determine their order of finish.

'Team B' 6-6 against divisional opponents (.500)

'Team C' 4-10 against divisional opponents (.286)

Team B wins tiebreaker B, and thus finishes ahead of Team C in the order of finish.

In this scenario, the order of finish between the three teams is as follows:

- 1. Team A
- 2. Team B
- 3. Team C

Example B-3 (Divisional Seeding – 3+ Team Tie, Two Teams with Identical Superior Head to Head Win %):

'Team A', 'Team B', and 'Team C', who are all in the same division, each finish with identical 9-9 records. To determine the order of finish, Tiebreaker A, head-to-head winning percentage, is first applied.

'Team A'	1-2 vs 'Team B'	3-0 vs 'Team C' (.667)
'Team B'	2-1 vs 'Team A'	2-1 vs 'Team C' (.667)
Team C'	0-3 vs 'Team A'	1-2 vs 'Team B' (.167)

As a result of Tiebreaker A, Team C finishes last in the order of finish between the three teams. 'Team A' and 'Team B' now revert back to Tiebreaker A to determine their order of finish.

 'Team A'
 1-2 vs 'Team B' (.333)

 'Team B'
 2-1 vs 'Team A' (.667)

Since 'Team B' has the superior winning percentage in head-to-head games with 'Team A', 'Team B' finishes above 'Team A' in the order of finish.

In this scenario, the order of finish between the three teams is as follows:

1. Team B

Team A
 Team C

%):

Example B-4 (Divisional Seeding – 3+ Team Tie, All Teams with Identical Head to Head Win

'Team A', 'Team B', and 'Team C', who are all in the same division, each finish with identical 9-9 records. To determine the order of finish, Tiebreaker A, head-to-head winning percentage, is first applied. Each team has a head-to-head record of 3-3 (.500 winning percentage) against each other as follows:

Team A'	1-2 vs 'Team B'	2-1 vs 'Team C' (.500)
Team B'	2-1 vs 'Team A'	1-2 vs 'Team C' (.500)
Team C'	1-2 vs 'Team A'	2-1 vs 'Team B' (.500)

As Tiebreaker A cannot resolve the tie, Tiebreaker B, Division winning percentage, is applied to determine the order of finish. The following is the divisional winning percentage of each team:

'Team A'	7-5 against divisional opponents (.583)
'Team B'	7-5 against divisional opponents (.583)
'Team C'	5-7 against divisional opponents (.417)

As a result, 'Team C' places third in the final order of finish between the teams.



PLAYOFF TIEBREAKERS

'Team A' and 'Team B' would then revert back to the first step of the divisional tiebreakers, Tiebreaker A, which is head-to-head winning percentage.

'Team A' 1-2 vs 'Team B' (.333) 'Team B' 2-1 vs 'Team A' (.667)

As a result, 'Team B' wins the tiebreaker and finishes first in the order of finish.

In this scenario, the order of finish between the three teams is as follows:

1. Team B

- 2. Team A
- 3. Team C

Example C-1 (Overall Seeding – 2 Team Tie):

'Team A' and 'Team B', in different divisions, each finish with identical 9-9 records. To determine the order of finish, Tiebreaker A, head-to-head winning percentage, is first applied. Their head to head results are as follows:

'Team A' 1-2 vs 'Team B' (.333)

'Team B' 2-1 vs 'Team A' (.667)

Tiebreaker A resolves the tie. Since 'Team B' has the superior winning percentage, they finish ahead of 'Team A'.

The order of finish in this scenario is as follows:

1. Team B

2. Team A

Example C-2 (Divisional Seeding – 2 Team Tie, Identical Head to Head Win %):

'Team A' and 'Team B', in different divisions, each finish with identical 9-9 records. To determine the order of finish, Tiebreaker A, head-to-head winning percentage, is first applied. Their head to head results are as follows:

'Team A' 2-2 vs 'Team B' (.500) 'Team B' 2-2 vs 'Team A' (.500)

As Tiebreaker A cannot resolve the tie, Tiebreaker B, winning percentage against common opponents played an equal number of times, is applied to determine the order of finish. The following is the teams' records against opponents played an equal number of times:

'Team A' 1-1 vs 'Team C' 0-1 vs 'Team D' (.333) 'Team B' 1-1 vs 'Team C' 1-0 vs 'Team D' (.667)

Tiebreaker B resolves the tie. As a result, 'Team B' would win the overall tiebreaker, and would finish first between the two teams.

The order of finish in this scenario is as follows:

1. Team B

2. Team A

Example C-3a (Overall Seeding, Three Teams):

'Team A', 'Team B', and 'Team C' all finish the regular season with identical 10-8 records. 'Team A' and 'Team B' are in the East Division, while 'Team C' is in the West Division. Divisional tiebreakers are first applied wherever possible. Tiebreaker A, head-to-head winning percentage, is first applied:

'Team A' 2-0 vs 'Team B' (1.000) 'Team B' 0-2 vs 'Team A' (.000)

As 'Team C' does not have the same record as any other team in their division, they are not included in this step. As a result, 'Team A' and 'Team C' are each the top seeded tied clubs in their respective divisions. Overall tiebreakers are then applied between 'Team A' and 'Team C'. Tiebreaker A, head-to-head winning percentage, is first applied:

'Team A' 0-1 vs 'Team C' (.000) 'Team C' 1-0 vs 'Team A' (1.000)

'Team C' would win the three-way tiebreaker and would finish first in the order of finish.

In this scenario, the order of finish between the three teams is as follows:

1. Team C

2. Team A

3. Team B

Example C-3b (Overall Seeding, Three Teams):

'Team A', 'Team B', and 'Team C' all finish the regular season with identical 10-8 records. 'Team A' and 'Team B' are in the East Division, while 'Team C' is in the West Division. Divisional tiebreakers are first applied wherever possible. Tiebreaker A, head-to-head winning percentage, is first applied:

'Team A' 2-0 vs 'Team B' (1.000) 'Team B' 0-2 vs 'Team A' (.000)

As 'Team C' does not have the same record as any other team in their division, they are not included in this step. As a result, 'Team A' and 'Team C' are each the top seeded tied clubs in their respective divisions. Overall tiebreakers are then applied between 'Team A' and 'Team C'. Tiebreaker A, head-to-head winning percentage, is first applied:

'Team A' 1-0 vs 'Team C' (1.000) 'Team C' 0-1 vs 'Team A' (.000)

'Team A' would win the three-way tiebreaker and would be seeded first in the order of finish. Overall tiebreakers are then re-applied between 'Team C' and 'Team B' to determine which team will be seeded second of the three tied clubs.

'Team B' 0-1 vs 'Team C' (.000) 'Team C' 1-0 vs 'Team B' (1.000)

'Team C' would be seeded above 'Team B'.

In this scenario, the order of finish between the three teams is as follows:

- 1. Team A
- 2. Team C
- 3. Team B

Example C-4 (Overall seeding, 4+ Teams):

'Team A,' Team B,' Team C' and 'Team D' all finish the regular season with identical 10-8 records. 'Team A' and 'Team B' are in the East Division, while 'Team C' and 'Team D' are in the West Division. Divisional tiebreakers are first applied wherever possible. Tiebreaker A, head-to-head winning percentage, is first applied:

'Team A'	2-0 vs 'Team B' (1.000)
'Team B'	0-2 vs 'Team A' (.000)
'Team C'	2-0 vs 'Team D' (1.000)
'Team D'	0-2 vs 'Team C' (.000)

As a result, 'Team A' and 'Team C' are each the top seeded tied clubs in their respective divisions. Overall tiebreakers are then applied between 'Team A' and 'Team C'. Tiebreaker A, head-to-head winning percentage, is first applied:

'Team A' 0-1 vs 'Team C' (.000) 'Team C' 1-0 vs 'Team A' (1.000)

'Team C' would be seeded first in the order of finish between the four teams.

Overall tiebreakers are then re-applied between 'Team A' and 'Team D' to determine which team will be seeded second in the order of finish between the four tied clubs. Tiebreaker A, head-to-head winning percentage, is first applied:

 'Team A'
 0-1 vs 'Team D' (.000)

 'Team D'
 1-0 vs 'Team A' (1.000)

As a result, 'Team D' would be seeded second in the order of finish between the four teams.

Divisional Tiebreaker A would be the applied to 'Team A' and 'Team B' to determine their place in the order of finish. Tiebreaker A, head-to-head winning percentage, is as follows:

'Team A' 2-0 vs 'Team B' (1.000)
'Team B' 0-2 vs 'Team A' (.000)

'Team A' would finish above 'Team B' in the order of finish.

In this scenario, the order of finish between the three teams is as follows:

- 1. Team C
- 2. Team D
- 3. Team A
- 4. Team B



BUFFALO BANDITS

First Niagara Center • One Seymour H. Knox III Plaza • Buffalo, NY 14203 • Phone: 716-855-4184 • www.bandits.com

	Terrence M. Pegula Dave Zygaj
	Troy Cordingley
General Manager:	Steve Dietrich
Assistant Coaches:	Rich Kilgour, Dan Teat
Scouts:	Rob Buchan, Rusty Kruger, Dave Pym, Steve Toll
	Dan Peters
	716-855-4417
	dan.peters@sabres.com
Athletic Trainer:	Dr. Sherri Lashomb
Equipment Manager:	Ted Cordingley
Broadcast Partners:	WWKB-AM 1520 (Radio), NLL on YouTube (Online)

TEAM INFORMATION

Home Arena/Seating Capacity	First Niagara Center/19,070
NLL Team Established	
Colors	

2014 Schedule

12/28/2013 - Philadelphia @ Buffalo 1/10/2014 - Toronto @ Buffalo 1/12/2014 - Buffalo @ Philadelphia 1/18/2014 - Buffalo @ Colorado 1/25/2014 - Rochester @ Buffalo 2/1/2014 - Toronto @ Buffalo 2/8/2014 - Buffalo @ Rochester 2/15/2014 - Philadelphia @ Buffalo 3/8/2014 - Minnesota @ Buffalo 3/15/2014 - Colorado @ Buffalo 3/21/2014 - Buffalo @ Edmonton 3/23/2014 - Buffalo @ Minnesota 3/29/2014 - Buffalo @ Vancouver 4/5/2014 - Calgary @ Buffalo 4/12/2014 - Buffalo @ Minnesota 4/18/2014 - Buffalo @ Toronto 4/19/2014 - Buffalo @ Rochester 4/26/2014 - Rochester @ Buffalo

2013 Results Regular Season Record: 6-10

1/11/2013 - Buffalo 8 @ Philadelphia 13 1/12/2013 - Minnesota 12 @ Buffalo 13 1/19/2013 - Buffalo 14 @ Rochester 13 1/26/2013 - Philadelphia 13 @ Buffalo 14 2/2/2013 - Toronto 14 @ Buffalo 12 2/9/2013 - Rochester 15 @ Buffalo 7 2/16/2013 - Buffalo 10 @ Rochester 6 2/28/2013 - Buffalo 15 @ Toronto 13 3/1/2013 - Philadelphia 11 @ Buffalo 10 3/9/2013 - Colorado 12 @ Buffalo 6 3/16/2013 - Buffalo 13 @ Colorado 16 3/23/2013 - Edmonton 14 @ Buffalo 7 3/29/2013 - Buffalo 11 @ Toronto 18 4/6/2013 - Buffalo 7 @ Minnesota 21 4/13/2013 - Buffalo 15 @ Washington 10 4/20/2013 - Rochester 10 @ Buffalo 9





Steve Dietrich General Manager



Troy Cordingley Head Coach



Dan Peters Public Relations



BANDITS 2013 REGULAR SEASON STATISTICS

#		GP	G	A	PTS	PIM	PPG	SHG	S	SOG	SOFF	LB	TO	FT	FO	FOW	FOL	F0%
51	Shawn Williams	16	19	46	65	6	5	0	109	79	30	42	29	0	0	0	0	0.0
10	Aaron Wilson	16	23	23	46	4	7	1	137	103	34	53	16	1	0	0	0	0.0
92	Dhane Smith	15	24	20	44	4	3	0	153	113	40	42	21	7	0	0	0	0.0
11	John Tavares	12	14	25	39	6	7	0	95	69	26	38	20	1	0	0	0	0.0
9	Mark Steenhuis	16	13	26	39	29	0	1	93	62	31	71	25	5	0	0	0	0.0
28	Mike Hominuck	12	14	7	21	6	1	1	69	47	22	48	5	1	0	0	0	0.0
15	Luke Wiles	12	10	11	21	10	6	0	100	76	24	30	18	1	0	0	0	0.0
19	Chad Culp	11	7	14	21	11	1	0	61	43	18	54	12	2	0	0	0	0.0
13	David Brock	15	6	7	13	46	0	0	23	15	8	55	7	3	0	0	0	0.0
75	Jay Thorimbert	16	2	10	12	4	0	0	19	13	6	180	17	5	428	261	167	61.0
20	Derek Hopcroft	4	4	7	11	17	2	0	29	17	12	7	4	0	0	0	0	0.0
37	Nick Cotter	6	4	6	10	19	0	0	31	17	14	17	10	0	0	0	0	0.0
17	Tracey Kelusky	7	4	6	10	9	1	0	40	33	7	22	3	1	0	0	0	0.0
8	Kevin Brownell	7	2	6	8	0	0	1	13	7	6	19	1	5	0	0	0	0.0
90	Jamie Rooney	3	3	4	7	2	1	0	8	7	1	6	0	1	0	0	0	0.0
23	Steve Priolo	16	2	5	7	46	0	0	14	11	3	76	5	9	0	0	0	0.0
4	Scott Self	10	4	2	6	4	0	1	6	5	1	32	2	2	12	4	8	33.3
66	Alexander Kedoh Hill	5	3	3	6	4	0	0	25	18	7	32	4	10	0	0	0	0.0
91	Jordan Critch	5	3	2	5	0	0	0	16	12	4	8	7	0	0	0	0	0.0
44	Anthony Cosmo	11	0	5	5	2	0	0	0	0	0	11	5	2	0	0	0	0.0
18	Glen Bryan	16	3	1	4	11	0	2	7	7	0	67	4	8	0	0	0	0.0
89	Carter Bender	3	1	2	3	0	0	0	11	7	4	2	1	0	0	0	0	0.0
38	Kurtis Wagar	6	0	3	3	0	0	0	0	0	0	3	3	2	0	0	0	0.0
98	Jimmy Purves	8	2	1	3	26	0	0	10	8	2	25	6	4	1	0	1	0.0
14	Mike McNamara	9	0	3	3	4	0	0	1	1	0	24	0	5	0	0	0	0.0
3	Billy Dee Smith	12	2	1	3	37	0	0	5	4	1	22	2	4	0	0	0	0.0
6	Derek Suddons	15	1	1	2	4	0	0	5	3	2	33	4	7	1	0	1	0.0
56	Drew Petkoff	3	0	2	2	0	0	0	0	0	0	9	0	1	0	0	0	0.0
7	Jon Harasym	12	1	1	2	11	0	0	4	2	2	28	2	3	1	0	1	0.0
97	Hayden Smith	4	0	1	1	4	0	0	1	1	0	7	0	1	0	0	0	0.0
27	Mat Giles	2	0	0	0	2	0	0	9	5	4	6	4	1	0	0	0	0.0

#	Name	GP	MIN	W	L	SOG	GA	GAA	SV	SV%	
44	Anthony Cosmo	16	628:21	4	4	563	140	13.37	423	.751	
38	Kurtis Wagar	15	333:51	2	6	237	68	12.22	169	.713	
38	Scott Komer	1	0:00	0	0	0	0	0.00	0	.000	



BANDITS REGULAR SEASON CAREER RECORDS

GAMES PLAYED		ASSISTS		LOOSE BALLS		FORCED TURNOVERS		GOALTENDER SAVES	5
Name	No.	Name	No.	Name	No.	Name	No.	Name	No.
John Tavares	280	John Tavares	887	John Tavares	2091	Tom Montour	33	Steve Dietrich	2748
Rich Kilgour	200	Mark Steenhuis	354	Mark Steenhuis	1214	Scott Self	25	Mike Thompson	1852
Mark Steenhuis	172	Rich Kilgour	223	Pat McCready	990	Chris White	24	Ross Cowie	1133
Billy Dee Smith	133	Mike Accursi	163	Rich Kilgour	824	Steve Priolo	20	Ken Montour	1103
Chris White	116	Troy Cordingley	137	Mike Accursi	573	Mark Steenhuis	17	Pat O'Toole	682
Kyle Couling	113	Pat McCready	135	Kyle Couling	515	Jay Thorimbert	17	Anthony Cosmo	672
Pat McCready	112	Cory Bomberry	134	Jim Veltman	459	Jon Harasym	17	Matt Disher	638
Mike Accursi	108	Darris Kilgour	127	Chris White	439	Chris Corbeil	16	Bill Gerrie	528
Clay Hill	99	Delby Powless	127	Clay Hill	423	Darryl Gibson	15	Derek General	433
Mike Thompson	89	Dan Teat	121	Billy Dee Smith	416	Jimmy Purves	15	Marty O'Neill	348
GOALS		POINTS		FACEOFF WINS		PENALTY MINUTES		GOALTENDER MINU	TES
GOALS Name	No.	POINTS Name	No.	FACEOFF WINS Name	No.	PENALTY MINUTES Name	No.	GOALTENDER MINU Name	TES No.
	No. 779		No. 1666		No. 425		No. 466		
Name		Name		Name		Name		Name	No.
Name John Tavares	779	Name John Tavares	1666	Name Jay Thorimbert	425	Name Billy Dee Smith	466	Name Steve Dietrich	No. 4159
Name John Tavares Mark Steenhuis	779 319	Name John Tavares Mark Steenhuis	1666 673	Name Jay Thorimbert Cory Bomberry	425 365	Name Billy Dee Smith John Tavares	466 342	Name Steve Dietrich Mike Thompson	No. 4159 2922
Name John Tavares Mark Steenhuis Mike Accursi	779 319 207	Name John Tavares Mark Steenhuis Mike Accursi	1666 673 370	Name Jay Thorimbert Cory Bomberry Rich Kilgour	425 365 359	Name Billy Dee Smith John Tavares Kyle Laverty	466 342 296	Name Steve Dietrich Mike Thompson Ross Cowie	No. 4159 2922 1810
Name John Tavares Mark Steenhuis Mike Accursi Darris Kilgour	779 319 207 128	Name John Tavares Mark Steenhuis Mike Accursi Rich Kilgour	1666 673 370 317	Name Jay Thorimbert Cory Bomberry Rich Kilgour Brandon Francis	425 365 359 344	Name Billy Dee Smith John Tavares Kyle Laverty Chris White	466 342 296 279	Name Steve Dietrich Mike Thompson Ross Cowie Ken Montour	No. 4159 2922 1810 1578
Name John Tavares Mark Steenhuis Mike Accursi Darris Kilgour Roger Vyse	779 319 207 128 102	Name John Tavares Mark Steenhuis Mike Accursi Rich Kilgour Darris Kilgour	1666 673 370 317 255	Name Jay Thorimbert Cory Bomberry Rich Kilgour Brandon Francis Mike Accursi	425 365 359 344 333	Name Billy Dee Smith John Tavares Kyle Laverty Chris White Rich Kilgour	466 342 296 279 273	Name Steve Dietrich Mike Thompson Ross Cowie Ken Montour Pat O'Toole	No. 4159 2922 1810 1578 1124
Name John Tavares Mark Steenhuis Mike Accursi Darris Kilgour Roger Vyse Troy Cordingley	779 319 207 128 102 96	Name John Tavares Mark Steenhuis Mike Accursi Rich Kilgour Darris Kilgour Troy Cordingley	1666 673 370 317 255 233	Name Jay Thorimbert Cory Bomberry Rich Kilgour Brandon Francis Mike Accursi Darris Kilgour	425 365 359 344 333 255	Name Billy Dee Smith John Tavares Kyle Laverty Chris White Rich Kilgour Mark Steenhuis	466 342 296 279 273 267	Name Steve Dietrich Mike Thompson Ross Cowie Ken Montour Pat O'Toole Anthony Cosmo	No. 4159 2922 1810 1578 1124 1010
Name John Tavares Mark Steenhuis Mike Accursi Darris Kilgour Roger Vyse Troy Cordingley Rich Kilgour	779 319 207 128 102 96 94	Name John Tavares Mark Steenhuis Mike Accursi Rich Kilgour Darris Kilgour Troy Cordingley Roger Vyse	1666 673 370 317 255 233 219	Name Jay Thorimbert Cory Bomberry Rich Kilgour Brandon Francis Mike Accursi Darris Kilgour Rob Kirkby	425 365 359 344 333 255 225	Name Billy Dee Smith John Tavares Kyle Laverty Chris White Rich Kilgour Mark Steenhuis Darris Kilgour	466 342 296 279 273 267 257	Name Steve Dietrich Mike Thompson Ross Cowie Ken Montour Pat O'Toole Anthony Cosmo Matt Disher	No. 4159 2922 1810 1578 1124 1010 889

No.

BANDITS PLAYOFF CAREER RECORDS

GAMES PLAYED		ASSISTS		LOOSE BALLS
Name	No.	Name	No.	Name
John Tavares	33	John Tavares	106	John Tavares
Rich Kilgour	25	Darris Kilgour	32	Mark Steenhuis
Mark Steenhuis	20	Mark Steenhuis	26	Jim Veltman
Billy Dee Smith	16	Rich Kilgour	26	Pat McCready
Pat McCready	16	Mike Accursi	26	Rich Kilgour
Chris White	15	Delby Powless	25	Darris Kilgour
Darris Kilgour	13	Jim Veltman	25	Brian Hall
Kyle Laverty	12	Jason Crosbie	25	Mike Accursi
Roger Vyse	12	Roger Vyse	24	Chris White
Mike Accursi	12	Pat McCready	21	Billy Dee Smith
Kyle Couling	12			
		POINTS		FACEOFF WINS
		IUNIJ		
GOALS		Name	No.	Name
GOALS Name	No.		No. 183	
	No. 77	Name		Name
Name		Name John Tavares	183	Name Darris Kilgour
Name John Tavares	77	Name John Tavares Mark Steenhuis	183 67	Name Darris Kilgour Tom Phair
Name John Tavares Mark Steenhuis	77 41	Name John Tavares Mark Steenhuis Mike Accursi	183 67 56	Name Darris Kilgour Tom Phair Cory Bomberry
Name John Tavares Mark Steenhuis Mike Accursi	77 41 30	Name John Tavares Mark Steenhuis Mike Accursi Darris Kilgour	183 67 56 55	Name Darris Kilgour Tom Phair Cory Bomberry Rich Kilgour
Name John Tavares Mark Steenhuis Mike Accursi Darris Kilgour	77 41 30 23	Name John Tavares Mark Steenhuis Mike Accursi Darris Kilgour Rich Kilgour	183 67 56 55 39	Name Darris Kilgour Tom Phair Cory Bomberry Rich Kilgour Kevin Alexander
Name John Tavares Mark Steenhuis Mike Accursi Darris Kilgour Kevin Dostie	77 41 30 23 15	Name John Tavares Mark Steenhuis Mike Accursi Darris Kilgour Rich Kilgour Roger Vyse	183 67 56 55 39 37	Name Darris Kilgour Tom Phair Cory Bomberry Rich Kilgour Kevin Alexander Jason Crosbie
Name John Tavares Mark Steenhuis Mike Accursi Darris Kilgour Kevin Dostie Troy Cordingley	77 41 30 23 15 14	Name John Tavares Mark Steenhuis Mike Accursi Darris Kilgour Rich Kilgour Roger Vyse Jason Crosbie	183 67 56 55 39 37 36	Name Darris Kilgour Tom Phair Cory Bomberry Rich Kilgour Kevin Alexander Jason Crosbie Randy Fraser
Name John Tavares Mark Steenhuis Mike Accursi Darris Kilgour Kevin Dostie Troy Cordingley Jonas Derks	77 41 30 23 15 14 13	Name John Tavares Mark Steenhuis Mike Accursi Darris Kilgour Rich Kilgour Roger Vyse Jason Crosbie Jim Veltman	183 67 56 55 39 37 36 34	Name Darris Kilgour Tom Phair Cory Bomberry Rich Kilgour Kevin Alexander Jason Crosbie Randy Fraser Jay Thorimbert
Name John Tavares Mark Steenhuis Mike Accursi Darris Kilgour Kevin Dostie Troy Cordingley Jonas Derks Roger Vyse	77 41 30 23 15 14 13 13	Name John Tavares Mark Steenhuis Mike Accursi Darris Kilgour Rich Kilgour Roger Vyse Jason Crosbie Jim Veltman Delby Powless	183 67 56 55 39 37 36 34 33	Name Darris Kilgour Tom Phair Cory Bomberry Rich Kilgour Kevin Alexander Jason Crosbie Randy Fraser Jay Thorimbert Brian Silcott

FORCED TURNOVERS	5	GOALTENDER MINUTE
Name	No.	Name
Darryl Gibson	4	Mike Thompson
Tom Montour	3	Steve Dietrich
Chris White	2	Ross Cowie
lan Llord	2	Ken Montour
Mark Steenhuis	2	Pat O'Toole
		Bill Gerrie
PENALTY MINUTES		Corey Quinn
Name	No.	
Darris Kilgour	63	GOALTENDER SAVES
Billy Dee Smith	63	Name
lan Llord	42	Steve Dietrich
Pat McCready	31	Mike Thompson
Chris White	30	Ross Cowie
John Tavares	27	Ken Montour
Rich Kilgour	26	Pat O'Toole
Brian Hall	24	
lim Veltman	19	

11033 COMIC	101
Ken Montour	157
Pat O'Toole	112
Anthony Cosmo	101
Matt Disher	889
Bill Gerrie	874
Derek General	697
Marty O'Neill	545

Name	No.
Mike Thompson	386
Steve Dietrich	381
Ross Cowie	357
Ken Montour	181
Pat O'Toole	177
Bill Gerrie	124
Corey Quinn	118
GOALTENDER SAVES	
Name	No.
Steve Dietrich	277
Mike Thompson	269
Ross Cowie	235
Ken Montour	127



BANDITS SINGLE-SEASON RECORDS

GOALS			POINTS			PENALTY MINUTES			FORCED TURNOVERS	(OFFICIAL	SINCE 2011)
John Tavares	51	2001	John Tavares	115	2001	Kyle Laverty	70	2008	Tom Montour	22	2011
Mark Steenhuis	51	2009	John Tavares	107	2003	Brandon Francis	70	2011	Chris White	18	2011
John Tavares	51	2009	John Tavares	103	2007	Brandon Francis	69	2012	Chris Corbeil	16	2011
John Tavares	49	2003	John Tavares	102	2005	Kyle Laverty	66	2007	Scott Self	15	2011
John Tavares	49	2004	Mark Steenhuis	101	2009	Kyle Laverty	63	2004	Tom Montour	11	2012
Shawn Williams	46	2001	John Tavares	94	2009	Billy Dee Smith	60	2005	Jimmy Purves	10	2012
John Tavares	43	2005	John Tavares	93	2004	Andy Ogilvie	59	2000	Alexander Kedoh Hill	10	2013
John Tavares	42	2007	Mark Steenhuis	90	2010	Chris White	59	2008			
John Tavares	42	2002	John Tavares	88	2002	Billy Dee Smith	58	2008	SAVES		
John Tavares	41	1996	John Tavares	87	2008	Tom Phair	58	1997	Steve Dietrich	586	2002
John Tavares	41	2012							Steve Dietrich	568	2006
			LOOSE BALLS			FACE-OFFS WON			Steve Dietrich	511	2005
ASSISTS			Jay Thorimbert	180	2013	Jay Thorimbert	261	2013	Steve Dietrich	480	2003
John Tavares	64	2001	Pat McCready	173	2002	Cory Bomberry	142	2006	Ken Montour	451	2009
John Tavares	61	2007	Pat McCready	166	2004	Craig Stevenson	121	2000	Mike Thompson	450	2011
John Tavares	59	2005	Steve Dietrich	165	2003	Rob Kirkby	116	2001	Anthony Cosmo	423	2013
John Tavares	58	2003	John Tavares	159	2001	Brandon Francis	114	2011	Matt Disher	381	2000
John Tavares	58	2008	Steve Dietrich	156	2002	Rob Kirkby	109	2002	Pat O'Toole	375	1996
Mark Steenhuis	54	2010	John Tavares	155	2003	Mike Accursi	102	2003	Ken Montour	346	2008
John Tavares	53	2006	Pat McCready	154	2006	Brian Silcott	98	1999			
Mark Steenhuis	50	2009	John Tavares	145	2002	Cory Bomberry	94	2008			
John Tavares	49	2000	Mark Steenhuis	144	2006	Cory Bomberry	94	2007			
Derek Malawsky	47	2001									

BANDITS ALL-TIME RECORDS VS. OPPONENTS

			RE	GULAR SE	ASON								PLAYOF	FS				
		ROAD			HOME		(OVERAL	L		ROAD			HOME		(OVERAL	L
	GP	W	L	GP	W	L	GP	W	L	GP	W	L	GP	W	L	GP	W	L
Calgary	6	3	3	1	1	0	7	4	3	1	0	1	1	1	0	2	1	1
Colorado	10	6	4	16	10	6	26	16	10	-	-	-	1	0	1	1	0	1
(as Colorado)	3	0	3	6	3	3	9	3	6	-	-	-	1	0	1	1	0	1
(as Was. Power)	2	2	0	2	1	1	4	3	1									
(as Pit. C.Fire)	1	0	1	-	-	-	1	0	1									
(as Baltimore)	5	4	1	8	6	2	13	10	3									
Edmonton	3	1	2	1	0	1	4	1	3									
Minnesota	8	6	2	11	9	2	19	15	4	-	-	-	2	2	0	2	2	0
Philadelphia	23	10	13	25	14	11	48	24	24	2	1	1	5	3	2	7	4	3
Rochester	26	10	16	23	11	12	49	21	28	3	1	2	5	2	3	8	3	5
Toronto	18	10	8	21	7	14	39	17	22	3	1	2	1	0	1	4	1	3
(as Toronto)	17	10	7	20	6	14	37	16	21	3	1	2	1	0	1	4	1	3
(as Ontario)	1	0	1	1	1	0	2	1	1									
Washington	8	6	2	7	4	3	15	10	5									
(as Was.Stealth)	3	2	1	2	0	2	5	2	3									
(as San Jose)	1	1	0	1	1	0	2	2	0									
(as Albany)	4	3	1	4	3	1	8	6	2									
Anaheim	2	2	0	3	3	0	5	5	0									
(as Anaheim)	1	1	0	2	2	0	3	3	0									
(as NJ Storm)	1	1	0	1	1	0	2	2	0									
Arizona	4	4	0	4	4	0	8	8	0									
(as Arizona)	1	1	0	2	2	0	3	3	0									
(as Columbus)	3	3	0	2	2	0	5	5	0									
Boston	3	3	0	4	2	2	7	5	2	-	-	-	2	2	0	2	2	0
Chicago	2	2	0	2	2	0	4	4	0									
Detroit	3	3	0	3	2	1	6	5	1	1	1	0	1	1	0	2	2	0
Montreal	1	0	1	1	0	1	2	0	2									
New England	6	4	2	5	3	2	11	7	4	-	-	-	2	2	0	2	2	0
New York Saints	10	7	3	6	4	2	16	11	5	-	-	-	1	1	0	1	1	0
Orlando	4	1	3	4	3	1	8	4	4	1	0	1	1	1	0	2	1	1
(as Orlando)	1	0	1	1	1	0	2	1	1									
(as NY Titans)	3	1	2	3	2	1	6	3	3	1	0	1	1	1	0	2	1	1
Ottawa	4	3	1	5	5	0	9	8	1									
(as Ottawa)	2	2	0	2	2	0	4	4	0									
(as Syracuse)	2	1	1	3	3	0	5	4	1									
Pittsburgh Bulls	2	2	0	-	-	-	2	2	0									
Portland	1	0	1	3	3	0	4	3	1	-	-	-	1	1	0	1	1	0
Vancouver	1	0	1	1	1	0	2	1	1									



BANDITS ALL-TIME DRAFT HISTORY

2013 ENTRY	DRAFT	
Rd (overall)	Player Chosen	From
2 (14)	Nick Diachenko	Delaware
2 (15)	Mitch Wilde	Robert Morris
5 (38)	Eric Penney	St. Catharines, ON
6 (47)	Kevin Pym Dulan Coddard	Okotoks, AB
6 (53)	Dylan Goddard	Clarington, ON
2012 ENTRY	DRAFT	
Rd (overall)	Player Chosen	From
1 (5)	Dhane Smith	Kitchener, ON
2 (13)	Hayden Smith	Orangeville, ON
2 (16)	Jordan Critch	Orangeville, ON
2 (18)	Carter Bender	University of Hartford
3 (22)	Kevin Brownell	Robert Morris University
4 (31)	Joel Matthews	University of Detroit Mercy
5 (40)	Wenster Green	Six Nations, ON
2011 ENTRY	DRAFT	
Rd (overall)	Player Chosen	From
2 (9)	Jeremy Thompson	Syracuse University
2 (15)	Jeff Cornwall	Coquitlam, BC
3 (24)	Connor Daly	Burlington, ON
3 (25)	Jerome Thompson	Onondaga CC
4 (33)	Billy Bitter	Univ. of North Carolina
5 (41)	Dwight Bero	Dartmouth University
6 (51)	Lloyd Chrysler	St. Catharines, ON
2011 DISPE	RSAL DRAFT (BOS)	
Rd (overall)	Player Chosen	
1 (6)	Kevin Buchanan	
2 (15)	Damon Edwards	
3	Pass	
	DDAFT	
2010 ENTRY Rd ^(overall)	Player Chosen	From
1 (9)	Travis Irving	New Westminster, BC
2 (13)	Ben McCullough	SUNY Potsdam
2 (21)	Wayne Van Every	Six Nations, ON
4 (37)	Holdon Vyse	Six Nations, ON
4 (47)	Jimmy Purves	Six Nations, ON
6 (57)	Elijha Printup	Six Nations, ON
6 (60)	Jordan Costa	Mississauga, ON
2010 DISPE		
Rd (overall)	Player Chosen	
2 (16)	Jesse Guerin	
3 (26)	Matt Brown	
4 (36)	Pass	
2009 ENTRY		_
Rd (overall)	Player Chosen	From
1 (10)	Kyle Clancy	Peterborough, ON
2(15) 2 (21)	Chris Corbeil Steve Priolo	Brampton, ON St. Catharines, ON
2 (21) 4 (39)	Zac McIlmoyle	Peterborough, ON
6 (60)	Matt Freedman	Canisius College
- ()		j-
2009 DISPE		
Rd (overall)	Player Chosen	
1 (9)	Jamison Koesterer	
2 (20)	Passed	
2008 ENTRY	DRAFT	
Rd (overall)	Player Chosen	From
3 (35)	Eryn Jones	Six Nations, ON
4 (49)	Tory Gardner	Six Nations, ON
5 (62)	Shane Pollock	Wallaceburg, ON
6 (65)	Dustin Dunn	Potsdam State University
2000 DICCT		
2008 DISPE Rd (overall)	RSAL DRAFT (CHI) Player Chosen	
1 (12)	Cody Jacobs	

1 (12)	Cody Jacobs
2 (21)	Cory Stringer

2008 DISPERSAL DRAFT (AZ)	
Rd (overall)	Player Chosen
1 (13)	Greg Hinman

2007 ENTRY DRAFT

Rd (overall)	Player Chosen
2 (18)	Brandon Swamp
3 (39)	Chris Lalonde
5 (65)	Jon Mason
5 (67)	Brent Wiotowicz

2007 DISPERSAL DRAFT R

Rd (overall)	Player Chosen
1 (10)	Craig Conn
2 (15)	Brian Croswell
3 (34)	Joe Smith

2006 ENTRY DRAFT

Rd (overall)	Player Chosen
	•
1 (3)	Brett Bucktooth
2 (18)	Joe Walters
2 (24)	Jay Thorimbert
3 (37)	Brendan Thenhaus
4 (47)	Brent Miller
4 (50)	Nolan Godfrey
6 (76)	Daniel Sams

2005 ENTRY DRAFT

Rd (overall)	Player Chosen
1 (10)	Jeff Shattler
2 (12)	Roger Vyse
2 (21)	Mike Poulin
4 (42)	lan Llord
5 (53)	Kyle Schmelze
6 (65)	Gene Tundo Jr.

2004 ENTRY DRAFT

Rd (overall)	Player Chosen
1 (1)	Delby Powless
3 (21)	Jamie Rooney
4 (41)	Regy Van Velzen
4 (43)	Chris Passavia
5 (53)	Mike Weadick
6 (64)	Brian Myers

2004 DISPERSAL DRAFT

Rd (overall) **Player Chosen** 1 (9) Curt Malawsky

2003 ENTRY DRAFT

Rd ^(overall)	Player Chosen
1 (6)	A.J. Shannon
4 (36)	Adam Doneger
5 (46)	Scott Gillingham
6 (56)	David Brown
7 (66)	Nathan Russell
8 (77)	Jon lanucci

2003 DISPERSAL DRAFT

Rd (overall)	Player Chosen
1 (9)	Jason Clark
2 (20)	Marc Landriault

3 (31) Mike Hamilton	2 (20)	Marc Lanunaui
	3 (31)	Mike Hamilton

2002 ENTRY DRAFT Rd

Rd (overall)	Player Chosen
1 (3)	Billy Dee Smith
4 (43)	Mike Longboat
4 (45)	Tyler Harris
5 (55)	Louis Alfred
7 (79)	Vincent Crawford
8 (91)	Francis Dostie
9 (103)	Craig Sleeman

From
Syracuse University
, , ,
University of Maryland
Niagara, ON
Oakville, ON
Niagara, ON
Merrimack College
Peterborough, ON
r etersorough, ort
From
Brampton, ON
Limestone College
Orangeville, ON
St. Catharines, ON
Niagara, ON
Univ. of Massachusetts
From
Rutgers University
Elora, ON
Spartan, ON
University of Maryland
Elora, ON
Towson University

From

Potsdam State University

Wallaceburg, ON

Roanoke College

Hamilton, ON

From
University of Virginia
Johns Hopkins University
Mississauga, ON
Toronto, ON
New Westminster, BC
Coquitlam BC

From Mercyhurst College St. Catharines, ON Clarington, ON Kahanwake, ON Whitby, ON Brampton, ON Nazareth College

Kilgour, Darris

Grand Total

Total

Regular Season			
Coach	W	L	Season
McCready, Bob	0	3	1992
Bartley, Les	5	0	1992
Bartley, Les	8	0	1993
Bartley, Les	6	2	1994
Bartley, Les	3	5	1995
Bartley, Les	8	2	1996
Bartley, Les	6	4	1997
Total	36	13	
Wakeling, Les	6	6	1998
Wakeling, Les	4	8	1999
Total	10	14	
Sawicki, Ted	8	4	2000
Sawicki, Ted	8	6	2001
Sawicki, Ted	5	4	2002
Total	21	14	
Nielsen, Frank	3	4	2002
Kilgour, Darris	12	4	2003
Kilgour, Darris	8	8	2004
Kilgour, Darris	11	5	2005
Kilgour, Darris	11	5	2006
Kilgour, Darris	10	6	2007
Kilgour, Darris	10	6	2008
Kilgour, Darris	10	6	2009
Kilgour, Darris	8	8	2010
Kilgour, Darris	10	6	2011
Kilgour, Darris	7	9	2012
Kilgour, Darris	6	10	2013
Total	103	73	
Grand Total	173	121	
Playoffs			
Coach	<u>W</u>	L	Season
Bartley, Les	3	0	1992
Bartley, Les	2	0	1993
Bartley, Les	1	1	1994
Bartley, Les	0	1	1995
Bartley, Les	2 1	0 1	1996
Bartley, Les Total	9	3	1997
	-	-	
Wakeling, Les	0	1	1998
Sawicki, Ted	0	1	2000
Kilgour, Darris	1	1	2003

BANDITS' COACHING HISTORY

2

0

2

1

3

1

0

1

1

1

1

1

0

1

1

1

2004

2005

2006

2007

2008

2009

2010

2011

Buffalo Bandits || 2014 NLL MEDIA GUIDE AND RECORD BOOK



BANDITS ALL-TIME DRAFT HISTORY

2001 ENTR	Y DRAFT	
Rd (overall)	Player Chosen	From
2 (18)	Brad Self	Peterborough, ON
3 (27)	Bryan Sanchez	Middlebury College
5 (61)	Milan Gajic	Burnaby, BC
6 (74)	Dan Bowman	St. Catharines, ON
7 (87)	Randy McNeil	St. Joseph's
8 (100)	Al Terilli	Nazareth College
9 (113)	Jeff Hochalter	Burlington, ON
)(11))	Sen nocharter	burnington, on
2000 ENTR		
Rd ^(overall)	Player Chosen	From
1 (2)	Ryan Powell	Syracuse University
2 (13)	Ryan Curtis	University of Virginia
2 (15)	Patrick Merril	Orangeville, ON
3 (20)	Joe Ceglia	Syracuse University
5 (43)	Tim Byrnes	Syracuse University
6 (52)	Drew McKnight	University of Virginia
7 (61)	T.J. Durnan	Duke University
8 (65)	Jake Coon	Nazareth College
8 (70)	Jared Frood	Duke University
9 (79)	Kevin Kelley	Syracuse University
1999 ENTR	Y DRAFT	
Rd	Player Chosen	From
2	Todd Richard	University of Hartford
2	Pat Maddalena	Burlington, ON
	Trent Hill	
3	Trent Hill	Six Nations, ON
3 3	Trent Hill Adam Pascal	Six Nations, ON Middlebury College
3 3 3	Trent Hill Adam Pascal Steve Evans	Six Nations, ON Middlebury College Peterborough, ON
3 3 3 4	Trent Hill Adam Pascal Steve Evans Scott Self	Six Nations, ON Middlebury College Peterborough, ON Peterborough, ON
3 3 3 4 5	Trent Hill Adam Pascal Steve Evans Scott Self Sean Holmes	Six Nations, ON Middlebury College Peterborough, ON Peterborough, ON Mississauga, ON
3 3 4 5 6	Trent Hill Adam Pascal Steve Evans Scott Self Sean Holmes Scott Hochstadt	Six Nations, ON Middlebury College Peterborough, ON Peterborough, ON Mississauga, ON University of Maryland
3 3 4 5 6 7	Trent Hill Adam Pascal Steve Evans Scott Self Sean Holmes Scott Hochstadt Mario Lopez	Six Nations, ON Middlebury College Peterborough, ON Peterborough, ON Mississauga, ON University of Maryland University of Massachusetts
3 3 4 5 6 7 7	Trent Hill Adam Pascal Steve Evans Scott Self Sean Holmes Scott Hochstadt Mario Lopez Josh Black	Six Nations, ON Middlebury College Peterborough, ON Peterborough, ON Mississauga, ON University of Maryland University of Massachusetts St. Catharines, ON
3 3 4 5 6 7	Trent Hill Adam Pascal Steve Evans Scott Self Sean Holmes Scott Hochstadt Mario Lopez	Six Nations, ON Middlebury College Peterborough, ON Peterborough, ON Mississauga, ON University of Maryland University of Massachusetts
3 3 4 5 6 7 7 8 9	Trent Hill Adam Pascal Steve Evans Scott Self Sean Holmes Scott Hochstadt Mario Lopez Josh Black Marcus Mayus Tyler Francey	Six Nations, ON Middlebury College Peterborough, ON Peterborough, ON Mississauga, ON University of Maryland University of Massachusetts St. Catharines, ON Pace University
3 3 4 5 6 7 7 8 9 1998 ENTR	Trent Hill Adam Pascal Steve Evans Scott Self Sean Holmes Scott Hochstadt Mario Lopez Josh Black Marcus Mayus Tyler Francey Y DRAFT	Six Nations, ON Middlebury College Peterborough, ON Peterborough, ON Mississauga, ON University of Maryland University of Massachusetts St. Catharines, ON Pace University Whitby, ON
3 3 4 5 6 7 7 8 9 1998 ENTR Rd	Trent Hill Adam Pascal Steve Evans Scott Self Sean Holmes Scott Hochstadt Mario Lopez Josh Black Marcus Mayus Tyler Francey Y DRAFT Player Chosen	Six Nations, ON Middlebury College Peterborough, ON Peterborough, ON Mississauga, ON University of Maryland University of Massachusetts St. Catharines, ON Pace University Whitby, ON
3 3 4 5 6 7 7 7 8 9 9 1998 ENTR Rd 1	Trent Hill Adam Pascal Steve Evans Scott Self Sean Holmes Scott Hochstadt Mario Lopez Josh Black Marcus Mayus Tyler Francey Y DRAFT Player Chosen Matt Disher	Six Nations, ON Middlebury College Peterborough, ON Peterborough, ON Mississauga, ON University of Maryland University of Massachusetts St. Catharines, ON Pace University Whitby, ON From New Westminster, BC
3 3 4 5 6 7 7 8 9 1998 ENTR Rd 1 2	Trent Hill Adam Pascal Steve Evans Scott Self Sean Holmes Scott Hochstadt Mario Lopez Josh Black Marcus Mayus Tyler Francey Y DRAFT Player Chosen Matt Disher John Fay	Six Nations, ON Middlebury College Peterborough, ON Peterborough, ON Mississauga, ON University of Maryland University of Massachusetts St. Catharines, ON Pace University Whitby, ON From New Westminster, BC Duke University
3 3 4 5 6 7 7 8 9 1998 ENTR Rd 1 2 3	Trent Hill Adam Pascal Steve Evans Scott Self Sean Holmes Scott Hochstadt Mario Lopez Josh Black Marcus Mayus Tyler Francey Y DRAFT Player Chosen Matt Disher John Fay Ryan McDermott	Six Nations, ON Middlebury College Peterborough, ON Peterborough, ON University of Maryland University of Massachusetts St. Catharines, ON Pace University Whitby, ON From New Westminster, BC Duke University Nazareth College
3 3 4 5 6 7 7 8 9 9 1998 ENTR Rd 1 2 3 3	Trent Hill Adam Pascal Steve Evans Scott Self Sean Holmes Scott Hochstadt Mario Lopez Josh Black Marcus Mayus Tyler Francey Y DRAFT Player Chosen Matt Disher John Fay Ryan McDermott D'Arcy Sweet	Six Nations, ON Middlebury College Peterborough, ON Peterborough, ON Mississauga, ON University of Maryland University of Massachusetts St. Catharines, ON Pace University Whitby, ON From New Westminster, BC Duke University Nazareth College Butler University
3 3 4 5 6 7 7 8 9 9 1998 ENTR Rd 1 2 3 4 5	Trent Hill Adam Pascal Steve Evans Scott Self Sean Holmes Scott Hochstadt Mario Lopez Josh Black Marcus Mayus Tyler Francey Y DRAFT Player Chosen Matt Disher John Fay Ryan McDermott D'Arcy Sweet Rich Schwanke	Six Nations, ON Middlebury College Peterborough, ON Peterborough, ON Mississauga, ON University of Maryland University of Massachusetts St. Catharines, ON Pace University Whitby, ON From New Westminster, BC Duke University Nazareth College Butler University Hobart College
3 3 4 5 6 7 7 8 9 9 1998 ENTR Rd 1 2 3 3	Trent Hill Adam Pascal Steve Evans Scott Self Sean Holmes Scott Hochstadt Mario Lopez Josh Black Marcus Mayus Tyler Francey Y DRAFT Player Chosen Matt Disher John Fay Ryan McDermott D'Arcy Sweet	Six Nations, ON Middlebury College Peterborough, ON Peterborough, ON Mississauga, ON University of Maryland University of Massachusetts St. Catharines, ON Pace University Whitby, ON From New Westminster, BC Duke University Nazareth College Butler University

5 6

7

8

Andy Ogilvie

Jamie Bowen

Tim Bomberry

Coquitlam, BC

North Shore, BC

Six Nations, ON

1997 ENTRY DRAFT Rd **Player Chosen** 1 Casey Zaph 1 Marty O'Brien 2 Bob Henry 3 Gary Scott Clay Squire 4 5 Sean Howe 6 Cort Knodel 7 Chris Clark Chris Levis 8 9 Jeff Hanson **1996 ENTRY DRAFT** Rd **Player Chosen** Mike Murray 1 Rusty Kruger 2 Gary Scott 3 Jim Rankin 4 5 Ryan Sanderson **1995 ENTRY DRAFT Player Chosen** Rd Jason Luke 1 2 Shaydon Santos 3 John Grant, Jr. 4 Tracey Kelusky 5 Brian Beisel **1994 ENTRY DRAFT** Rd **Player Chosen** Rodd Squire 1 . Grant Johnston 2 Travis Kilgour 3 3 Jamie Batlev 4 Mike Hasen 5 Kevin Haynes **1993 ENTRY DRAFT Player Chosen** Rd 1 Gil Nieuwendyk 2 Andy Shaughnessy 3 Tyson Leies 4 Jeff Hardill Jamie Grimoldby 5

From Peterborough, ON Whitby, ON Six Nations, ON Orangeville, ON Six Nations, ON St. Catharines, ON Canisius College Michigan State University Six Nations, ON Burnaby, BC
From Brampton, ON Orangeville, ON Orangeville, ON Orangeville, ON RIT
From St. Catharines, ON Brock University Peterborough, ON Brampton, ON
From Six Nations, ON Brock University St. Catharines, ON UMBC Brock University Loyola

From Barrie, ON Sir Sanford Fleming Victoria, BC Peterborough, ON Georgian College

	1992 EN	ITRY DRAFT	
From	Rd	Player Chosen	
eterborough, ON	1	Tom Marechek	
Whitby, ON	2	Troy Cordingley	
Six Nations, ON	3	Miles General	
Orangeville, ON	4	Randy Mearns	
Six Nations, ON	5	Marty Calder	
. Catharines, ON		,	
Canisius College	1991 EN	ITRY DRAFT	
State University	Rd	Player Chosen	
Six Nations, ON	1	Darris Kilgour	
Burnaby, BC	2	John Zulberti	
	3	Jacob Lazore	
	4	Darren Mutch	
From	5	Ross Cowie	
Brampton, ON			
Orangeville, ON			
Orangeville, ON			
Orangeville, ON			
RIT			
From			
. Catharines, ON			
Brock University			
eterborough, ON			
eterborough, ON			
Brampton, ON			
From			

From
Syracuse University
Lakehead University
Six Nations, ON
Canisius College
Brock University

From Nazareth College Syracuse University Nazareth College Niagara, ON

Brock University





CALGARY ROUGHNECKS

Scotiabank Saddledome • 555 Saddledome Rise SE • Calgary, Alberta T2G 2W1 • Phone: 403-777-2177 • www.calgaryroughnecks.com

TEAM DIRECTORY

President:Ken Kin
Governor:John Bea
General Manager, Alternate Governor and Director, Business Operations:
Assistant Manager, Business Operations:
Head Coach and Assistant General Manager:Curt Malawsk
Assistant Coaches:Bob McMahon, Bruce Cod
Strength and Conditioning Coach: Chris Osmon
Equipment Manager: Chris Norto
Assistant Manager, Communications:
Phone:
Email: jfrench@calgaryflames.cor
Physical Therapists:Lisa Hoffart, Neil Hergo
Athletic Therapist:Kylie Gadsb
Broadcast Partners:NLL on YouTube (Online

TEAM INFORMATION

Home Arena/Seating Capacity	Scotiabank Saddledome/19,289
NLL Team Established	
Colors	Red, White and Black

2014 Schedule

1/3/2014 - Calgary @ Toronto 1/10/2014 - Colorado @ Calgary 1/17/2014 - Calgary @ Edmonton 1/18/2014 - Vancouver @ Calgary 1/25/2014 - Colorado @ Calgary 2/8/2014 - Calgary @ Minnesota 2/15/2014 - Vancouver @ Calgary 2/22/2014 - Rochester @ Calgary 3/1/2014 - Toronto @ Calgary 3/8/2014 - Calgary @ Colorado 3/14/2014 - Edmonton @ Calgary 3/21/2014 - Calgary @ Vancouver 3/29/2014 - Minnesota @ Calgary 4/4/2014 - Calgary @ Philadelphia 4/5/2014 - Calgary @ Buffalo 4/12/2014 - Edmonton @ Calgary 4/19/2014 - Calgary @ Edmonton 4/26/2014 - Calgary @ Vancouver

Regular Season Record: 9-7 • Playoffs: 1-1 1/12/2013 - Toronto 13 @ Calgary 11 1/19/2013 - Colorado 13 @ Calgary 12 1/25/2013 - Calgary 19 @ Colorado 12 1/27/2013 - Calgary 16 @ Philadelphia 8 2/2/2013 - Calgary 18 @ Edmonton 15 2/9/2013 - Edmonton 8 @ Calgary 9 2/15/2013 - Calgary 12 @ Toronto 17 2/16/2013 - Calgary 12 @ Toronto 17 2/16/2013 - Calgary 17 @ Minnesota 16 2/23/2013 - Calgary 14 @ Washington 16 3/2/2013 - Edmonton 18 @ Calgary 13 3/8/2013 - Minnesota 15 @ Calgary 19 3/23/2013 - Colorado 11 @ Calgary 12 3/30/2013 - Calgary 13 @ Washington 11

2013 Results

4/6/2013 - Washington 12 @ Calgary 11 4/13/2013 - Rochester 15 @ Calgary 14 4/20/2013 - Calgary 12 @ Edmonton 11 4/27/2013 - Colorado 10 @ Calgary 15* 5/4/2013 - Washington 14 @ Calgary 13*

*--Playoff Game





Mike Board General Manager



Curt Malawsky Head Coach and Assistant General Manager



Joanna French Communications Coordinator



ROUGHNECKS 2013 REGULAR SEASON STATISTICS

#	Name	GP	G	A	PTS	PIM	PPG	SHG	S	SOG	SOFF	LB	TO	FT	FO	FOW	FOL	F0%
15	Shawn Evans	16	32	80	112	25	12	0	186	139	47	69	61	15	0	0	0	0.0
77	Jeff Shattler	16	33	41	74	20	7	1	186	139	47	86	51	9	0	0	0	0.0
44	Dane Dobbie	13	40	32	72	19	15	1	167	118	49	23	28	3	0	0	0	0.0
17	Curtis Dickson	16	42	20	62	21	5	6	207	152	55	50	35	11	0	0	0	0.0
71	Scott Ranger	16	20	33	53	4	10	0	105	79	26	30	26	3	0	0	0	0.0
36	Daryl Veltman	12	13	30	43	0	6	1	51	34	17	12	15	0	0	0	0	0.0
4	Geoff Snider	15	17	11	28	69	0	1	49	42	7	235	39	27	409	310	99	75.8
5	Joe Resetarits	14	8	16	24	2	0	1	68	51	17	24	13	1	0	0	0	0.0
80	Peter McFetridge	16	1	12	13	8	0	0	11	9	2	45	8	6	0	0	0	0.0
30	Mike Poulin	14	0	11	11	0	0	0	0	0	0	14	8	0	0	0	0	0.0
33	Jon Harnett	15	1	8	9	30	0	0	4	4	0	48	8	8	0	0	0	0.0
3	Dan MacRae	16	3	5	8	12	0	1	9	5	4	54	11	13	0	0	0	0.0
93	Aaron Pascas	6	1	6	7	2	0	0	14	12	2	2	4	1	0	0	0	0.0
61	Matthew Dinsdale	13	1	6	7	2	0	0	7	5	2	22	5	1	4	1	3	25.0
11	Greg Harnett	14	3	4	7	22	0	0	8	7	1	48	4	7	0	0	0	0.0
16	Mike Carnegie	15	1	5	6	8	1	0	5	4	1	45	7	22	0	0	0	0.0
20	Travis Cornwall	12	3	3	6	2	0	0	22	14	8	16	13	2	0	0	0	0.0
40	Nolan Heavenor	16	2	2	4	15	0	0	11	7	4	55	4	9	82	46	36	56.1
37	Andrew McBride	16	1	3	4	23	0	0	4	2	2	47	5	18	0	0	0	0.0
10	Curtis Manning	11	0	3	3	16	0	0	5	4	1	52	5	10	0	0	0	0.0
88	Jackson Decker	4	0	1	1	0	0	0	7	6	1	3	3	0	0	0	0	0.0
22	Scott Carnegie	16	0	1	1	14	0	0	3	2	1	57	11	26	0	0	0	0.0
92	Frankie Scigliano	2	0	0	0	0	0	0	0	0	0	1	0	0	0	0	0	0.0

#	Name	GP	MIN	W	L	SOG	GA	GAA	SV	SV%	
30	Mike Poulin	16	954:39	9	7	784	202	12.70	582	.742	
92	Frankie Scigliano	16	21:48	0	0	16	8	22.02	8	.500	



ROUGHNECKS 2013 PLAYOFF STATISTICS

#	Name	GP	G	A	PTS	PIM	PPG	SHG	S	SOG	SOFF	LB	T0	FT	FO	FOW	FOL	F0%
77	Jeff Shattler	2	3	8	11	0	0	1	26	17	9	6	2	1	0	0	0	0.0
17	Curtis Dickson	2	8	2	10	5	1	1	29	23	6	3	1	1	0	0	0	0.0
44	Dane Dobbie	2	3	6	9	2	0	1	18	11	7	0	1	0	0	0	0	0.0
15	Shawn Evans	2	4	5	9	0	1	0	26	13	13	7	5	0	0	0	0	0.0
36	Daryl Veltman	2	1	6	7	0	0	0	11	9	2	0	0	0	0	0	0	0.0
37	Andrew McBride	2	0	5	5	2	0	0	0	0	0	7	0	2	0	0	0	0.0
71	Scott Ranger	2	4	1	5	0	1	1	20	15	5	3	0	0	0	0	0	0.0
20	Travis Cornwall	2	1	2	3	0	0	0	9	8	1	4	1	0	0	0	0	0.0
4	Geoff Snider	2	0	3	3	2	0	0	7	2	5	41	6	9	59	48	11	81.4
80	Peter McFetridge	2	1	2	3	0	0	0	1	1	0	6	1	3	0	0	0	0.0
5	Joe Resetarits	2	2	1	3	0	0	1	7	6	1	0	1	1	0	0	0	0.0
40	Nolan Heavenor	2	1	1	2	0	0	0	1	1	0	2	0	0	1	0	1	0.0
3	Dan MacRae	2	0	1	1	0	0	0	0	0	0	6	0	1	0	0	0	0.0
11	Greg Harnett	2	0	1	1	4	0	0	0	0	0	9	0	1	0	0	0	0.0
22	Scott Carnegie	2	0	1	1	0	0	0	1	0	1	10	1	1	0	0	0	0.0
30	Mike Poulin	1	0	0	0	0	0	0	0	0	0	5	0	0	0	0	0	0.0
16	Mike Carnegie	2	0	0	0	2	0	0	2	0	2	5	2	2	0	0	0	0.0
10	Curtis Manning	1	0	0	0	0	0	0	2	2	0	4	2	1	0	0	0	0.0
61	Matthew Dinsdale	1	0	0	0	0	0	0	0	0	0	1	0	0	0	0	0	0.0
33	Jon Harnett	2	0	0	0	4	0	0	0	0	0	11	0	6	0	0	0	0.0

#	Name	GP	MIN	W	L	SOG	GA	GAA	SV	SV%	
30	Mike Poulin	2	117:31	1	1	83	22	11.23	61	.735	
92	Frankie Scigliano	2	2:29	0	0	4	2	48.32	2	.500	



ROUGHNECKS REGULAR SEASON CAREER RECORDS

GAMES PLAYED		ASSISTS		LOOSE BALLS		FORCED TURNOVERS	5	GOALTENDER MINU	TES
Name	No.	Name	No.	Name	No.	Name	No.	Name	No.
Andrew McBride	167	Kaleb Toth	354	Jeff Shattler	774	Mike Carnegie	63	Curtis Palidwor	3246
Kaleb Toth	160	Tracey Kelusky	283	Kaleb Toth	661	Scott Carnegie	54	Mike Poulin	3004
Tracey Kelusky	113	Lewis Ratcliff	251	Geoff Snider	638	Andrew McBride	43	Matt King	2271
Jeff Shattler	111	Jeff Shattler	225	Andrew McBride	622	Geoff Snider	39	Pat Campbell	1019
Scott Ranger	109	Scott Ranger	219	Tracey Kelusky	537	Dan MacRae	38	Andrew Leyshon	993
Nolan Heavenor	99	Kyle Goundrey	187	Nolan Heavenor	488	Curtis Dickson	30	Ryan Avery	382
Mike Carnegie	94	Dane Dobbie	177	Jeff Moleski	486	Jeff Shattler	29	Steve Dietrich	332
Kyle Goundrey	92	Jason Wulder	154	Jesse Phillips	464	Shawn Evans	28	Frankie Scigliano	189
Lewis Ratcliff	90	Josh Sanderson	152	Devan Wray	434	Jon Harnett	28	-	
Devan Wray	89	Shawn Evans	127	Lewis Ratcliff	432	Peter McFetridge	27	GOALTENDER SAVES	
								Name	No.
GOALS		POINTS		FACEOFF WINS		PENALTY MINUTES		Curtis Palidwor	2117
Name	No.	Name	No.	Name	No.	Name	No.	Mike Poulin	1833
Kaleb Toth	274	Kaleb Toth	628	Geoff Snider	821	Andrew McBride	344	Matt King	1351
Tracey Kelusky	256	Tracey Kelusky	539	Devan Wray	770	Jesse Phillips	210	Andrew Leyshon	601
Lewis Ratcliff	210	Lewis Ratcliff	461	Nolan Heavenor	627	Geoff Snider	198	Pat Campbell	583
Dane Dobbie	183	Scott Ranger	386	Brad MacArthur	275	Kaleb Toth	156	Ryan Avery	244
Scott Ranger	167	Jeff Shattler	380	Jordan Sundher	233	Taylor Wray	148	Steve Dietrich	189
Jeff Shattler	155	Dane Dobbie	360	Rob Kirkby	216	Ryan McNish	146	Frankie Scigliano	126
Jason Wulder	108	Kyle Goundrey	265	Todd Katanchik	74	Jeff Moleski	145		
Curtis Dickson	106	Jason Wulder	262	Rob Williams	61	Dane Dobbie	131		
Kyle Goundrey	78	Josh Sanderson	221	Andrew Biers	38	Scott Carnegie	125		
Josh Sanderson	69	Shawn Evans	191	Craig Stevenson	23	Rob Kirkby	120		

ROUGHNECKS PLAYOFF CAREER RECORDS

GAMES PLAYED		ASSISTS	
Name	No.	Name	No.
Andrew McBride	18	Kaleb Toth	34
Kaleb Toth	16	Jeff Shattler	30
Tracey Kelusky	13	Tracey Kelusky	26
Nolan Heavenor	12	Josh Sanderson	25
Jeff Shattler	12	Dane Dobbie	24
Scott Ranger	12	Lewis Ratcliff	24
Mike Carnegie	11	Scott Ranger	22
Devan Wray	10	Kyle Goundrey	18
Dane Dobbie	9	Jason Wulder	12
Scott Carnegie	9	Andrew McBride	10
		Daryl Veltman	10
GOALS			
Name	No.	POINTS	
Tracey Kelusky	34	Name	No.
Kaleb Toth	22	Tracey Kelusky	60
Scott Ranger	22	Kaleb Toth	56
Dane Dobbie	21	Jeff Shattler	45
Jeff Shattler	15	Dane Dobbie	45
Lewis Ratcliff	15	Scott Ranger	44
Curtis Dickson	11	Lewis Ratcliff	39
Ted Dowling	8	Josh Sanderson	32
Josh Sanderson	7	Kyle Goundrey	20
		Jason Wulder	18
		Ted Dowling	16

LOOSE BALLS
Name
Geoff Snider
Jeff Shattler
Andrew McBride
Kaleb Toth
Mike Carnegie
Tracey Kelusky
Devan Wray
Taylor Wray
Nolan Heavenor
Bruce Codd
FACEOFF WINS
Name
Geoff Snider
Devan Wray
Nolan Heavenor
Brad MacArthur
Rob Kirkby
Rob Williams
Andrew Biers

FORCED TURNOVERS	
Name	No
Geoff Snider	13
Jon Harnett	10
Mike Carnegie	6
Scott Carnegie	5
Dan MacRae	5
Andrew McBride	4
Jeff Shattler	4
Peter McFetridge	4
PENALTY MINUTES	
Name	No
Dane Dobbie	24
Scott Carnegie	23
Andrew McBride	17
Mike Carnegie	14
Shawn Evans	14
Jeff Shattler	12
Jesse Phillips	10
Ted Dowling	10
Grant Hamilton	10

GOALTENDER MINUTES

OVALI LINDLIN MINU	
Name	No.
Mike Poulin	331
Curtis Palidwor	285
Matt King	216
Steve Dietrich	114

GOALTENDER SAVES

No.
203
197
134



ROUGHNECKS SINGLE-SEASON RECORDS

GOALS			POINTS			PENALTY MINUTES			FORCED TURNOVER:	5 (OFFICIAL	SINCE 2011)
Lewis Ratcliff	50	2007	Shawn Evans	112	2013	Geoff Snider	74	2011	Geoff Snider	27	2013
Tracey Kelusky	45	2005	Josh Sanderson	104	2010	Jesse Phillips	69	2005	Mike Carnegie	26	2011
Curtis Dickson	42	2013	Lewis Ratcliff	104	2007	Geoff Snider	69	2013	Scott Carnegie	26	2013
Dane Dobbie	41	2009	Josh Sanderson	103	2009	Shawn Evans	65	2012	Mike Carnegie	22	2013
Ben Prepchuk	40	2002	Lewis Ratcliff	91	2006	Geoff Snider	55	2012	Andrew McBride	18	2013
Dane Dobbie	40	2013	Tracey Kelusky	88	2007	Jesse Phillips	53	2002	Andrew McBride	17	2011
Kaleb Toth	38	2005	Lewis Ratcliff	86	2005	Andrew McBride	49	2012	Dan MacRae	16	2011
Kaleb Toth	38	2002	Tracey Kelusky	84	2009	Kerry Susheski	48	2007	Peter McFetridge	16	2011
Dane Dobbie	38	2010	Kaleb Toth	80	2009	Peter McFetridge	48	2012	Mike Carnegie	16	2012
Ted Dowling	38	2004	Dane Dobbie	80	2010	Rob Desormeaux	47	2002	Shawn Evans	15	2013
ASSISTS			LOOSE BALLS			FACE-OFFS WON			SAVES		
Shawn Evans	80	2013	Geoff Snider	235	2013	Geoff Snider	310	2013	Matt King	603	2002
Josh Sanderson	74	2009	Geoff Snider	232	2012	Geoff Snider	276	2012	Mike Poulin	582	2013
Josh Sanderson	70	2010	Geoff Snider	171	2011	Devan Wray	239	2006	Mike Poulin	573	2011
Lewis Ratcliff	54	2007	Jeff Shattler	141	2010	Geoff Snider	235	2011	Curtis Palidwor	561	2005
Lewis Ratcliff	54	2006	Kyle Goundrey	127	2003	Devan Wray	215	2007	Curtis Palidwor	554	2006
Tracey Kelusky	53	2007	Jeff Shattler	119	2009	Jordan Sundher	172	2002	Curtis Palidwor	502	2003
Tracey Kelusky	53	2009	Taylor Wray	119	2007	Nolan Heavenor	164	2010	Curtis Palidwor	496	2004
Lewis Ratcliff	50	2005	Jesse Phillips	118	2002	Nolan Heavenor	156	2008	Mike Poulin	486	2012
Kaleb Toth	47	2009	Jeff Shattler	114	2007	Brad MacArthur	151	2004	Andrew Leyshon	451	2007
Kaleb Toth	47	2007	Bruce Codd	114	2008	Nolan Heavenor	129	2009	Matt King	316	2010
Shawn Evans	47	2012									

ROUGHNECKS ALL-TIME RECORDS VS. OPPONENTS

			RE	GULAR SE	ASON								PLAYOF	FS				
		ROAD			HOME		(OVERA	LL		ROAD			HOME		0	OVERAL	L
	GP	W	L	GP	W	L	GP	W	L	GP	W	L	GP	W	L	GP	W	L
Buffalo	1	0	1	6	3	3	7	3	4	1	0	1	1	1	0	2	1	1
Colorado	13	6	7	16	8	8	29	14	15	3	2	1	3	3	0	6	5	1
(as Colorado)	12	6	6	16	8	8	28	14	14	3	2	1	3	3	0	6	5	1
(as Was. Power)	1	0	1	-	-	-	1	0	1									
Edmonton	15	13	2	12	9	3	27	22	5	-	-	-	2	0	2	2	0	2
Minnesota	5	3	2	8	5	3	13	8	5									
Philadelphia	3	2	1	2	1	1	5	3	2									
Rochester	4	1	3	3	2	1	7	3	4									
Toronto	13	4	9	12	5	7	25	9	16									
Washington	16	12	4	13	4	9	29	16	13	1	1	0	3	1	2	4	2	2
(as Was.Stealth)	7	6	1	5	1	4	12	7	5	-	-	-	2	0	2	2	0	2
(as San Jose)	9	6	3	7	3	4	16	9	7	1	1	0	1	1	0	2	2	0
(as Albany)	-	-	-	1	0	1	1	0	1									
Anaheim	3	3	0	4	4	0	7	7	0									
(as Anaheim)	2	2	0	2	2	0	4	4	0									
(as NJ Storm)	1	1	0	2	2	0	3	3	0									
Arizona	7	3	4	7	7	0	14	10	4	-	-	-	2	0	2	2	0	2
(as Arizona)	6	3	3	5	5	0	11	8	3	-	-	-	2	0	2	2	0	2
(as Columbus)	1	0	1	2	2	0	3	2	1									
Boston	-	-	-	1	0	1	1	0	1									
Montreal	1	0	1	1	0	1	2	0	2									
New York Saints	2	0	2	1	1	0	3	1	2									
Orlando	2	2	0	-	-	-	2	2	0	-	-	-	1	1	0	1	1	0
(as Orlando)	1	1	0	-	-	-	1	1	0									
(as NY Titans)	1	1	0	-	-	-	1	1	0	-	-	-	1	1	0	1	1	0
Ottawa	2	2	0	2	1	1	4	3	1									
Portland	4	2	2	4	3	1	8	5	3	-	-	-	1	0	1	1	0	1
Vancouver	4	3	1	4	2	2	8	5	3									



ROUGHNECKS ALL-TIME DRAFT HISTORY

9 (98)

Trent Smalley

NUU	UIIIILC	
2013 ENTRY	DRAFT	
Rd (overall)	Player Chosen	From
1 (6)	Tor Reinholdt	Limestone College
2 (10)	Karsen Leung Garrett McIntosh	Bellarmine Drexel
3 (24) 4 (34)	Peter Dubenski	Coquitlam, BC
4 (54) 5 (43)	Jake Hayes	Robert Morris
6 (48)	Brendan Ranford	New Westminster, BC
2012 ENTRY		
Rd ^(overall)	Player Chosen	From
1 (6)	Joe Resetarits	University of Albany
1 (7)	Matthew Dinsdale	Coquitlam, BC
2 (17) 4 (36)	Jackson Decker Chad Cummings	Burnaby, BC Kitchener, ON
4 (30) 5 (45)	Kyle Dexter	Calgary, AB
6 (50)	Curtis Pridham	Calgary, AB
6 (54)	Myles Dennett	Calgary, AB
2011 ENTRY		
Rd (overall)	Player Chosen	From
1 (7)	Travis Cornwall	Coquitlam, BC
2 (11)	Greg Harnett	Orangeville, ON
2 (18) 5 (42)	Frankie Scigliano Barclay Hickey	New Westminster, BC Okatoks, AB
6 (46)	Darren Kinnear	Edmonton, AB
0 (10)	Durich Kinical	Lumonton, AD
2011 DISPE	RSAL DRAFT (BOS)	
Rd (overall)	Player Chosen	
1 (7)	Nick Rose	
2 (16)	Geoff McNulty	
3 (25)	Brock Armour	
4 (32) 5	Kevin Leveille Pass	
2	rass	
2010 ENTRY	DRAFT	
Rd (overall)	Player Chosen	From
1 (3)	Curtis Dickson	Univ. of Delaware
1 (6)	Dan MacRae	R.I.T.
1 (8)	Brandon Ivey	Orangeville, ON
2 (17)	Derek Hopcroft	Bellarmine Univ.
2010 DISPE	RSAL DRAFT	
Rd (overall)	Player Chosen	
2 (18)	Kurtis Wagar	
3 (28)	Keith Cromwell	
4 (37)	Rob Smith	
5 (42)	Brian Spallina	
2009 ENTRY	DRAFT	
Rd ^(overall)	Player Chosen	From
3 (27)	Carlton Schuss	Delta, B.C.
5 (51)	Garrett Werschke	Calgary, AB
6 (62)	Casey MacIntyre	Calgary, AB
2009 DISPE Rd ^(overall)	Player Chosen	
1 (11)	Luke Forget	
2 (22)	Dayne Michaud	
2008 ENTRY		_
Rd (overall)	Player Chosen	From
1 (6)	Curtis Manning Cayle Ratcliff	Simon Fraser University UMBC
2 (15) 2 (20)	Joe Vetere	Burnaby, BC
2 (20) 4 (42)	Joel Henry	Victoria, BC
5 (50)	Bryan Johnson	Bellarmine University
5 (55)	Eric Lamothe	Canisius College
6 (68)	Tyler Pridham	Calgary, AB
2008 DISPE Rd ^(overall)	RSAL DRAFT (CHI) Player Chosen	
1 (5)	Tom Montour	
	RSAL DRAFT (AZ)	
Rd ^(overall) 1 (6)	Player Chosen Bruce Codd	

1 (6)

2007 ENTRY		
Rd (overall)	Player Chosen	
1 (4)	Dane Dobbie Datas McCatsidge	
1 (10) 2 (22)	Peter McFetridge Jamie Lincoln	
3 (38)	Scott DeFransesco	М
4 (52)	John McClure	141
5 (66)	Geoff Rainsford	
6 (80)	Kyle Morwick	
2007 DISPE	RSAL DRAFT	
Rd (overall)	Player Chosen	
1 (9)	Pat Campbell	
2 (16)	Bruce Codd	
3 (33)	Greg Hinman	
2006 ENTRY	DRAFT	
Rd (overall)	Player Chosen	
1 (9)	Kyle Wailes	Bro
2 (14)	Luke Hinton	
5 (60)	Jordan Sealock	
2005 ENTRY	DRAFT	
Rd (overall)	Player Chosen	
2 (18)	Callum Crawford	Do
2 (20)	Andy Secore	S
4 (34)	Ryan Tasker	
4 (40)	Brett Christensen	
5 (51) 6 (63)	Andrew Kirkadly Paddy Corrigan	
0 (05)	Pauly Comgan	
	RSAL DRAFT	
Rd ^(overall)	Player Chosen	
1 (7)	Matt King	
2004 ENTRY	DRAFT	
Rd (overall)	Player Chosen	
1 (9)	Matt Morehouse	
2 (15)	Ryan Sharp	
2 (19)	Jeff Callard	
5 (54) 6 (64)	Josh Broderick Gary Roberts	
0 (01)		
	RSAL DRAFT	
Rd (overall)	Player Chosen	
1 (10)	Pick Forfeited	nont Andu Ogil
2 (20)	(Signed Unrestricted Free Ag Rob Williams	gent Andy Ogi
2003 ENTRY Rd ^(overall)	DRAFT Player Chosen	
1 (2)	Taylor Wray	D
3 (23)	Brad McDonald	0
4 (34)	Jeff Moleski	Prir
5 (44)	Sterling Mitchel	
6 (54)	Peter Gut St.	An
7 (64)	Chris Milhus	
9 (75)	Robert McGowen	Port
2003 DISPE	RSAL DRAFT	
Rd (overall)	Player Chosen	
1 (7)	Kyle Laverty	
2 (18)	Kevin Dostie	
3 (29)	John Tarbell	
2002 ENTRY	DRAFT	
Rd (overall)	Player Chosen	
2 (14)	Andrew McBride	New W
3 (26)	John David Smithson	
3 (27)	Jeremy Richardson	
3 (33)	Jeff Frazer Jordan Hernandez	Do-+
4 (38) 5 (50)	Jordan Hernandez Riley Kemp	Port
5 (50) 6 (62)	Jordan West-Prat	M
7 (74)	Chris Wellham	191
8 (86)	Thomas Haydon	
0 (00)	Turcul	

From Burnaby, BC Burnaby, BC Mississuaga, ON Brampton, ON Calgary, AB Victoria, BC	
From Brown University Victoria, BC Calgary, AB Dowling College Six Nations, ON Surrey, BC Calgary, AB Calgary, AB Burnaby, BC	
From Surrey, BC Whitby, ON Surrey, BC Calgary, AB	
nt Andy Ogilvie) From Duke University Orangeville, ON Prince George, BC Victoria, BC Andrews College Calgary, AB Port Coquitlam, BC	
From New Westminster, BC Toronto, ON Edmonton, AB Toronto, ON Port Coquitlam, BC Victoria, BC Maple Ridge, BC Victoria, BC Delta, BC	

Delta, BC

	HNECKS' COA			n I
Regula Coach	r Season (* - inter	im coach) W		Concorn
Hall, Chr	ic	4	L 12	Season 2002
Hall, Chr		9	7	2002
		-		
Hall, Chr		10	6	2004
Hall, Chr		10	6	2005
Hall, Chr		9	7	2006
Hall, Chr	is	4	4	2007
Total		46	42	
Silcott, K		1	0	2007
Dowling	, Jeff	4	3	2007
Cordingl		7	9	2008
Cordingl	ey, Troy	12	4	2009
Total		19	13	
Pym, Da		10	6	2010
Pym, Da		11	5	2011
Pym, Da	ve	12	4	2012
Total		33	15	
Malaws	ky, Curt	9	7	2013
Grand T		112	80	
Playoff	s			
Coach		W	L	Season
Hall, Chr		0	1	2003
Hall, Chr	is	3	0	2004
Hall, Chr	is	0	1	2005
Hall, Chr	is	0	1	2006
Total		3	3	
Dowling	, Jeff	0	1	2007
Cordingl	ey, Troy	1	1	2008
Cordingl	ey, Troy	3	0	2009
Total		4	1	
Pym, Da	ve	0	1	2010
Pym, Da	ve	1	1	2011
Pym, Da	ve	0	1	2012
Total		1	3	
Malaws	ky, Curt	1	1	2013
Grand T		9	9	
2001 EXPA	NSION DRAFT			
Rd (overall)	Player Chosen			From
2 (8)	Randy Mearns			Rochester
3 (11) 4 (14)	D'Arcy Berthiume Marc Landreault			Albany Rochester
+1141	Jamie Raffan			Montreal
	same nution			
5 (17)	Jeff Shirk		Ph	iladelphia
5 (17) 6 (24) 7 (27)	Jeff Shirk Dan Denihan		Phi	New York
5 (17) 6 (24)				
5 (17) 6 (24) 7 (27) 8 (30) 2001 ENTR	Dan Denihan Kevin Howard Y DRAFT			New York Rochester
5 (17) 6 (24) 7 (27) 8 (30) 2001 ENTR Rd ^(overall)	Dan Denihan Kevin Howard Y DRAFT Player Chosen			New York Rochester From
5 (17) 6 (24) 7 (27) 8 (30) 2001 ENTR Rd ^(overall) 1 (2)	Dan Denihan Kevin Howard Y DRAFT Player Chosen Blaine Manning		Radford	New York Rochester From University
5 (17) 6 (24) 7 (27) 8 (30) 2001 ENTR Rd ^(overall)	Dan Denihan Kevin Howard Y DRAFT Player Chosen		Radford V	New York Rochester From
5 (17) 6 (24) 7 (27) 8 (30) 2001 ENTR Rd ^(overall) 1 (2) 3 (29) 3 (34)	Dan Denihan Kevin Howard Y DRAFT Player Chosen Blaine Manning Matt King		Radford V	New York Rochester From University ictoria, BC ictoria, BC
5 (17) 6 (24) 7 (27) 8 (30) 2001 ENTR Rd ^(overall) 1 (2) 3 (29) 3 (34) 4 (41) 4 (49)	Dan Denihan Kevin Howard Y DRAFT Player Chosen Blaine Manning Matt King Shawn Cable Nicci Johnston Lewis Ratcliff		Radford Vi Vi New Westm Coqu	New York Rochester From University ictoria, BC ictoria, BC ininster, BC uitlam, BC
5 (17) 6 (24) 7 (27) 8 (30) 2001 ENTR Rd (overall) 1 (2) 3 (29) 3 (34) 4 (41) 4 (49) 5 (53)	Dan Denihan Kevin Howard Y DRAFT Player Chosen Blaine Manning Matt King Shawn Cable Nicci Johnston Lewis Ratcliff Jimmy Quinlan		Radford V Vi Vi New Westm Coqu New Westm	New York Rochester From University ictoria, BC ictoria, BC ininster, BC uitlam, BC ininster, BC
5 (17) 6 (24) 7 (27) 8 (30) 2001 ENTR Rd ^(overall) 1 (2) 3 (29) 3 (34) 4 (41) 4 (49) 5 (53) 6 (69)	Dan Denihan Kevin Howard Y DRAFT Player Chosen Blaine Manning Matt King Shawn Cable Nicci Johnston Lewis Ratcliff Jimmy Quinlan Nick Quinn		Radford Vi Viw Westrr Coqu New Westrr Whitti	New York Rochester University ictoria, BC ictoria, BC inster, BC uitlam, BC inster, BC er College
5 (17) 6 (24) 7 (27) 8 (30) 2001 ENTR Rd (vverall) 1 (2) 3 (29) 3 (34) 4 (41) 4 (49) 5 (53)	Dan Denihan Kevin Howard Y DRAFT Player Chosen Blaine Manning Matt King Shawn Cable Nicci Johnston Lewis Ratcliff Jimmy Quinlan		Radford Vi Vi New Westm Coqu New Westm Whitti Port Coqu	New York Rochester From University ictoria, BC ictoria, BC ininster, BC uitlam, BC ininster, BC

ROUGHNECKS' COACHING HISTORY

Bruce Codd



COLORADO MAMMOTH

Pepsi Center • 1000 Chopper Circle • Denver, CO 80204 • Phone: 303-405-1100 • www.coloradomammoth.com

TEAM DIRECTORY

Owner:	E. Stanley Kroenke
President, General Manager & Governor:	Steve Govett
Manager, Lacrosse Operations:	Don Sunblade
Head Coach:	Bob Hamley
Assistant Coaches:	Ed Comeau, Sean Ferris, Dallas Eliuk, Joel Raether
Athletic Trainer:	Mark Zaccone
Sr. Director, Lacrosse Operations/Public Relation	ons:Josh Gross
Phone:	
E-Mail:	jgross@pepsicenter.com
Broadcast Partners:	Altitude (TV), NLL on YouTube (Online)

TEAM INFORMATION

Home Arena/Seating Capacity	Pepsi Center/18,007
NLL Team Established	1986 (Relocated from Washington in 2002)
Colors	Burgundy, Black, Silver and White





Steve Govett President and General Manager



Bob Hamley Head Coach



Josh Gross Sr. Director, Lacrosse Operations

2014 Schedule

12/28/2013 - Edmonton @ Colorado 1/4/2014 - Vancouver @ Colorado 1/10/2014 - Colorado @ Calgary 1/11/2014 - Colorado @ Edmonton 1/17/2014 - Colorado @ Vancouver 1/18/2014 - Buffalo @ Colorado 1/25/2014 - Colorado @ Calgary 2/1/2014 - Minnesota @ Colorado 2/8/2014 - Colorado @ Vancouver 2/14/2014 - Vancouver @ Colorado 3/1/2014 - Rochester @ Colorado 3/8/2014 - Calgary @ Colorado 3/15/2014 - Colorado @ Buffalo 3/29/2014 - Philadelphia @ Colorado 4/5/2014 - Colorado @ Edmonton 4/11/2014 - Edmonton @ Colorado 4/19/2014 - Colorado @ Minnesota 4/26/2014 - Colorado @ Philadelphia

2013 Results Regular Season Record: 7-9 • Playoffs: 0-1

1/12/2013 - Washington 17 @ Colorado 13 1/19/2013 - Colorado 13 @ Calgary 12 1/25/2013 - Calgary 19 @ Colorado 12 2/2/2013 - Minnesota 9 @ Colorado 15 2/9/2013 - Colorado 6 @ Washington 13 2/16/2013 - Edmonton 14 @ Colorado 7 2/24/2013 - Colorado 12 @ Philadelphia 14 3/2/2013 - Rochester 12 @ Colorado 11 3/8/2013 - Colorado 10 @ Toronto 14 3/9/2013 - Colorado 12 @ Buffalo 6 3/16/2013 - Buffalo 13 @ Colorado 16 3/23/2013 - Colorado 11 @ Calgary 12 3/30/2013 - Philadelphia 9 @ Colorado 10 4/6/2013 - Colorado 9 @ Edmonton 7 4/13/2013 - Minnesota 17 @ Colorado 12 4/20/2013 - Colorado 16 @ Minnesota 14 4/27/2013 - Colorado 10 @ Calgary 15* * -- Playoff Game

MAMMOTH 2013 REGULAR SEASON STATISTICS

#	Name	GP	G	A	PTS	PIM	PPG	SHG	S	SOG	SOFF	LB	T0	FT	FO	FOW	FOL	F0%
24	John Grant Jr.	16	43	48	91	22	15	2	276	180	96	42	33	5	0	0	0	0.0
16	Adam Jones	16	33	39	72	19	12	2	186	138	48	87	35	12	2	0	2	0.0
17	Sean Pollock	16	15	36	51	11	7	1	113	84	29	58	27	6	1	1	0	100.0
14	Jordan McBride	14	24	25	49	4	7	0	107	80	27	23	13	1	0	0	0	0.0
9	Gavin Prout	11	8	33	41	9	1	0	67	40	27	33	33	1	0	0	0	0.0
2	Casey Powell	6	9	23	32	2	3	0	48	34	14	18	13	1	0	0	0	0.0
44	Jamie Lincoln	14	15	10	25	10	4	1	63	49	14	31	18	5	0	0	0	0.0
13	Mat MacLeod	16	10	14	24	8	1	0	58	46	12	36	18	3	17	2	15	11.8
96	Joel Dalgarno	12	7	11	18	2	0	0	48	34	14	22	17	4	0	0	0	0.0
82	Joey Cupido	15	6	9	15	0	0	1	25	21	4	101	8	20	0	0	0	0.0
66	Richard Morgan	15	6	5	11	32	0	0	21	20	1	29	7	8	0	0	0	0.0
19	Cameron Holding	15	2	9	11	6	0	0	14	11	3	86	13	18	0	0	0	0.0
62	Creighton Reid	15	3	6	9	8	0	0	8	6	2	44	10	11	0	0	0	0.0
37	Dan Coates	13	0	7	7	15	0	0	5	1	4	50	3	8	8	1	7	12.5
11	John Gallant	11	1	5	6	6	0	0	3	3	0	14	2	7	1	0	1	0.0
15	llija Gajic	12	0	6	6	43	0	0	26	21	5	77	16	14	275	104	171	37.8
31	Tye Belanger	8	0	4	4	0	0	0	0	0	0	8	2	0	0	0	0	0.0
33	Matt Roik	7	0	3	3	12	0	0	0	0	0	5	3	0	0	0	0	0.0
23	Jon Sullivan	10	0	3	3	21	0	0	3	0	3	31	9	2	3	0	3	0.0
4	Jaeden Gastaldo	7	1	2	3	0	0	0	4	4	0	17	3	2	0	0	0	0.0
21	Chet Koneczny	10	0	3	3	54	0	0	4	3	1	45	4	10	1	0	1	0.0
10	Colton Clark	4	1	0	1	4	0	0	8	7	1	12	1	1	0	0	0	0.0
20	Ryan Hotaling	5	1	0	1	2	0	0	2	2	0	23	1	1	123	50	73	40.7
88	lan Hawksbee	1	0	0	0	0	0	0	0	0	0	5	0	1	0	0	0	0.0
12	Jarett Park	10	0	0	0	6	0	0	3	3	0	38	8	8	0	0	0	0.0
56	John Orsen	2	0	0	0	2	0	0	0	0	0	3	2	0	0	0	0	0.0
35	Dan Lewis	3	0	0	0	0	0	0	0	0	0	5	0	0	0	0	0	0.0
42	Rory Smith	15	0	0	0	51	0	0	0	0	0	37	2	17	2	0	2	0.0
30	Chris Levis	1	0	0	0	0	0	0	0	0	0	0	1	0	0	0	0	0.0
25	Eric Martin	5	0	0	0	17	0	0	8	6	2	17	5	5	0	0	0	0.0
55	Mac Allen	2	0	0	0	7	0	0	0	0	0	6	2	2	3	0	3	0.0

#	Name	GP	MIN	W	L	SOG	GA	GAA	SV	SV%	
31	Tye Belanger	9	412:13	5	2	331	74	10.77	257	.776	
33	Matt Roik	7	298:47	2	2	243	68	13.66	175	.720	
30	Chris Levis	3	57:05	0	1	44	18	18.92	26	.591	
35	Dan Lewis	13	198:17	0	4	157	41	12.41	116	.739	





MAMMOTH 2013 PLAYOFF STATISTICS

#	Name	GP	G	A	PTS	PIM	PPG	SHG	S	SOG	SOFF	LB	TO	FT	FO	FOW	FOL	F0%
2	Casey Powell	1	3	3	6	0	1	0	10	9	1	2	2	0	0	0	0	0.0
14	Jordan McBride	1	0	5	5	0	0	0	5	5	0	2	2	0	0	0	0	0.0
24	John Grant Jr.	1	2	3	5	0	0	0	16	9	7	1	8	0	0	0	0	0.0
16	Adam Jones	1	4	1	5	0	0	0	9	9	0	2	3	2	0	0	0	0.0
13	Mat MacLeod	1	1	1	2	0	0	0	6	4	2	1	0	0	2	0	2	0.0
37	Dan Coates	1	0	2	2	0	0	0	1	0	1	4	0	1	1	0	1	0.0
62	Creighton Reid	1	0	1	1	0	0	0	0	0	0	0	0	0	0	0	0	0.0
17	Sean Pollock	1	0	1	1	2	0	0	4	4	0	2	0	0	0	0	0	0.0
44	Jamie Lincoln	1	0	0	0	0	0	0	0	0	0	0	1	0	0	0	0	0.0
42	Rory Smith	1	0	0	0	2	0	0	0	0	0	2	0	1	0	0	0	0.0
19	Cameron Holding	1	0	0	0	0	0	0	2	1	1	4	0	0	0	0	0	0.0
82	Joey Cupido	1	0	0	0	0	0	0	1	1	0	5	2	2	0	0	0	0.0
21	Chet Koneczny	1	0	0	0	0	0	0	0	0	0	9	1	1	0	0	0	0.0
66	Richard Morgan	1	0	0	0	0	0	0	0	0	0	2	0	0	0	0	0	0.0
12	Jarett Park	1	0	0	0	0	0	0	0	0	0	1	0	0	0	0	0	0.0
96	Joel Dalgarno	1	0	0	0	0	0	0	4	1	3	0	1	0	0	0	0	0.0
20	Ryan Hotaling	1	0	0	0	0	0	0	1	1	0	3	2	1	26	6	20	23.1
11	John Gallant	1	0	0	0	2	0	0	0	0	0	0	1	1	0	0	0	0.0

#	Name	GP	MIN	W	L	SOG	GA	GAA	SV	SV%	
31	Tye Belanger	1	46:17	0	1	40	13	16.85	27	.675	
35	Dan Lewis	1	13:43	0	0	16	2	8.75	14	.875	



MAMMOTH REGULAR SEASON CAREER RECORDS

R MINUTES No. 3842 3296 1486 1303 hon 1124 1045 son 663
3842 3296 1486 1303 hon 1124 1045 son 663
3296 1486 1303 hon 1124 1045 son 663
1486 1303 hon 1124 1045 son 663
1303 hon 1124 1045 son 663
hon 1124 1045 son 663
1045 son 663
ion 663
614
433
n 305
R SAVES
No.
2438
2070
947
900
hon 677
666
399
399 on 388
p ysł

MAMMOTH PLAYOFF CAREER RECORDS

89

Dan Carey

GAMES PLAYED		ASSISTS		LOOSE BALLS
Name	No.	Name	No.	Name
Josh Sims	12	Gavin Prout	33	Josh Sims
John Gallant	12	Gary Gait	29	Gary Gait
Gary Gait	11	Brian Langtry	14	Paul Cantabene
Brian Langtry	11	Paul Cantabene	13	Gavin Prout
Gavin Prout	10	Jay Jalbert	13	John Gallant
Nick Carlson	8	Nick Carlson	11	Brian Langtry
Tom Ethington	8	Jamie Shewchuk	9	Erik Miller
Jamie Hanford	8	Dan Carey	9	Jamie Hanford
Dave Stilley	8	Paul Gait	8	Pat Coyle
		Josh Sims	8	Jay Jalbert
GOALS		Ben Prepchuk	8	
Name	No.			FACEOFF WINS
Gary Gait	28	POINTS		Name
Brian Langtry	27	Name	No.	Jamie Hanford
Gavin Prout	18	Gary Gait	57	Paul Cantabene
Josh Sims	14	Gavin Prout	51	Werner Krueger
John Grant	10	Brian Langtry	41	Fred Haas
Del Halladay	8	Josh Sims	22	Rodney Tapp
Adam Jones	7	Paul Cantabene	19	llija Gajic
Jamie Shewchuk	7	Jay Jalbert	17	Jim Moss
Matt Shearer	7	Jamie Shewchuk	16	Dan Britton
Ben Prepchuk	7	John Grant	16	Ryan Hotaling
		Dan Carey	15	Jon Brothers
		Nick Carlson	15	
		Ben Prepchuk	15	

	FORCED TURNOVER	S	G0/
No.	Name	No.	Nar
94	Rory Smith	3	Gee
71	Steve Toll	2	Erik
57	Adam Jones	2	Chri
56	John Gallant	2	Dev
55	Dan Coates	2	Dere
47	Nick Carlson	2	
40	Jarett Park	2	G0/
38	Joey Cupido	2	Nar
34	Mac Allen	2	Gee
32	Ilija Gajic	2	Erik
			Dev
	PENALTY MINUTES		Chri
No.	Name	No.	
133	Dave Stilley	32	
65	Nick Carlson	18	
21	Brian Reese	18	
16	Jamie Hanford	15	
13	Tony Millon	14	
12	Paul Cantabene	12	
9	Eric Gervais	12	
7	John Gallant	12	
6	Matt Leveque	11	
5	Tom Phair	8	
	Gavin Prout	8	

GOAI KEEPER MINUTES

GOALKEET EN MINOTES	
Name	No.
Gee Nash	379
Erik Miller	205
Chris Levis	177
Devin Dalep	135
Derek Collins	117

ALKEEPER SAVES

No.
231
132
112
108

* - Stats prior to 2003 season recorded before franchise relocated to Denver.



John Grant

48

2013

MAMMOTH SINGLE-SEASON RECORDS

GOALS			POINTS			PENALTY MINUTES			FORCED TURNOVER:	5 (OFFICIAL	SINCE 2011)
Gary Gait	61	2003	John Grant	116	2012	Brian Reese	98	2002	Jarett Park	23	2011
Gary Gait	57	1998	Paul Gait	114	2002	Dave Stilley	64	2006	Rory Smith	22	2012
Gary Gait	55	2004	Gary Gait	112	2002	Jay Jalbert	55	2006	Steve Toll	21	2011
Paul Gait	54	2002	Gary Gait	96	2003	Mac Allen	55	2011	Joey Cupido	20	2013
Gary Gait	50	1999	Gavin Prout	93	2006	Rich Catton	55	2008	Ilija Gajic	19	2011
Gary Gait	50	2002	Gary Gait	93	2004	Hugh Donovan	54	2002	Cameron Holding	18	2013
John Grant	50	2012	Gavin Prout	92	2008	John Gallant	54	2003	Rory Smith	17	2013
Gary Gait	43	2001	Gavin Prout	91	2004	Chet Koneczny	54	2013	Mac Allen	16	2011
John Grant	43	2013	John Grant	91	2013	John Gallant	53	2002	Tom Ethington	15	2011
Gary Gait	38	2000	Gary Gait	90	2001	Three tied with	52		Three tied with	14	
ASSISTS			LOOSE BALLS			FACE-OFFS WON			SAVES		
Gavin Prout	67	2008	Devin Dalep	193	2002	Jamie Hanford	280	2005	Chris Levis	603	2012
John Grant	66	2012	Erik Miller	186	2003	Jamie Hanford	275	2007	Gee Nash	601	2005
Gavin Prout	64	2006	Paul Cantabene	163	2002	Jamie Hanford	271	2003	Gee Nash	539	2004
Gary Gait	62	2002	Jay Jalbert	152	2006	Jamie Hanford	267	2006	Erik Miller	529	2003
Gavin Prout	61	2012	Jay Jalbert	141	2005	Jamie Hanford	208	2004	Devin Dalep	515	2002
Paul Gait	60	2002	Josh Sims	136	2007	Paul Cantabene	191	2002	Chris Levis	509	2011
Gavin Prout	59	2007	Ilija Gajic	124	2012	Brad Richardson	167	2010	Andrew Leyshon	468	2009
Gavin Prout	57	2004	Nenad Gajic	121	2008	Matt Leveque	148	2011	Gee Nash	452	2007
Gavin Prout	50	2005	Gary Gait	120	2002	Jim Moss	131	2008	Gee Nash	425	2006
Gary Gait	48	2005	Paul Cantabene	115	1999	Rodney Tapp	125	2001	Chris Sanderson	388	1999
Gavin Prout	48	2009									

MAMMOTH ALL-TIME RECORDS VS. OPPONENTS

			RE	GULAR SI	EASON								PLAYOF	FS					
		ROAD			HOME		(OVERA	L		ROAD			HOME		C	VERAI	L	
	GP	W	L	GP	W	L	GP	W	L	GP	W	L	GP	W	L	GP	W	L	
Buffalo	14	5	9	9	5	4	23	10	13	1	1	0	-	-	-	1	1	0	
Calgary	16	8	8	12	6	6	28	14	14	3	0	3	3	1	2	6	1	5	
Edmonton	9	7	2	12	7	5	21	14	7										
Minnesota	9	6	3	7	3	4	16	9	7	-	-	-	1	0	1	1	0	1	
Philadelphia	24	7	17	24	9	15	48	16	32	3	1	2	1	0	1	4	1	3	
Rochester	9	4	5	12	6	6	21	10	11	-	-	-	2	1	1	2	1	1	
Toronto	6	2	4	5	4	1	11	6	5	1	0	1	-	-	-	3	0	3	
(as Toronto)	5	2	3	4	3	1	9	5	4	1	0	1	-	-	-	3	0	3	
(as Ontario)	1	0	1	1	1	0	2	1	1										
Washington	15	2	13	16	9	7	31	11	20	-	-	-	1	0	1	1	0	1	
(as Was.Stealth)	5	0	5	6	1	5	9	1	10										
(as San Jose)	8	2	6	9	7	2	17	9	8	-	-	-	1	0	1	1	0	1	
(as Albany)	2	0	2	1	1	0	3	1	2										
Anaheim	4	3	1	6	5	1	10	8	2										
(as Anaheim)	2	2	0	4	3	1	6	5	1										
(as NJ Storm)	2	1	1	2	2	0	4	3	1										
Arizona	8	5	3	6	3	3	14	8	6	1	0	1	1	1	0	2	1	1	
(as Arizona)	6	4	2	5	3	2	11	7	4	1	0	1	1	1	0	2	1	1	
(as Columbus)	2	1	1	1	0	1	3	1	2										
Boston	1	0	1	2	1	1	3	1	2										
Detroit	4	1	3	4	1	3	8	2	6	1	0	1	-	-	-	1	0	1	
New England	5	4	1	9	5	4	14	9	5										
New York	15	6	9	17	12	5	32	18	14	2	1	1	-	-	-	2	1	1	
(as NY Saints)	13	6	7	14	11	3	27	17	10	1	0	1	-	-	-	1	0	1	
(as NJ Saints)	2	0	2	3	1	2	5	1	4	1	1	0	-	-	-	1	1	0	
Orlando	1	0	1	2	1	1	3	1	2										
(as Orlando)	-	-	-	1	0	1	1	0	1										
(as NY Titans)	1	0	1	1	1	0	2	1	1										
Ottawa	5	3	2	4	4	0	9	7	2										
(as Ottawa)	2	2	0	1	1	0	3	3	0										
(as Syracuse)	3	1	2	3	3	0	6	4	2										
Pittsburgh Bulls	3	2	1	2	1	1	5	3	2										
Portland	6	3	3	5	3	2	11	6	5										
Vancouver	3	2	1	2	2	0	5	4	1	-	-	-	1	1	0	1	1	0	
Washington Wave	3	1	2	3	1	2	6	2	4	1	1	0	-	-	-	1	1	0	

*- Stats prior to 2003 season recorded before franchise relocated to Denver.

From

Rutgers University

MAMMOTH ALL-TIME DRAFT HISTORY 2008 DISPERSAL DRAFT (AZ)

8 (93)

9 (104)

9 (105)

Chase Jaeger

Brad Reppert

Mike Nappolilli

2013 ENTRY		
Rd (overall)	Player Chosen	From
1 (3)	Dillon Ward	Bellarmine
4 (31)	Cody McMahon	Orangeville, ON
4 (32)	Cameron Mann	Jacksonville
5 (40)	Dom Sebastiani	Delaware
6 (49)	Jake Weidner	Brampton, ON
2012 ENTRY		
	Player Chosen	From
1 (9)	Colton Clark	Bellarmine University
5 (44)	Jaden Gastaldo	Burnaby, BC
6 (53)	Alex Demopoulos	University of Denver
2011 ENTRY	DRAFT	
Rd (overall)	Player Chosen	From
1 (3)	Adam Jones	Canisius College
1 (8)	Dan Coates	Canisius College
2 (13)	Jordan McBride	Stony Brook University
2 (14)	Jamie Lincoln	Hofstra University
2 (16)	Tye Belanger	Peterborough, ON
4 (30)	Craig England	Orangeville, ON
5 (38)	Joey Cupido	Six Nations, ON
6 (47)	Jovan Miller	Syracuse University
		,
2011 DISPE	RSAL DRAFT (BOS)	
Rd (overall)	Player Chosen	
2 (12)	Ryan Hotaling	
3 (21)	Greg Peyser	
4 (29)	Gary Bining	
5 (35)	Sean Morris	
6	Pass	
2010 ENTRY	DRAFT	
Rd (overall)	Player Chosen	From
2 (11)	Ned Crotty	Duke University
3 (22)	Ken Clausen	University of Virginia
5 (42)	John Rae	Barrie, ON
6 (52)	Mark Farthing	Peterborough, ON
- ()		· · · · · · · · · · · · · · · · · · ·
2010 DISPE	RSAL DRAFT	
Rd (overall)	Player Chosen	
1 (1)	Matt Vinc	
2 (11)	Jarrett Park	
3 (21)	Chad Thompson	
4 (31)	Marc Burton	
5 (38)	Bryant Barrett	
. ,	,	
2009 ENTRY	DRAFT	
Rd (overall)	Player Chosen	From
1 (4)	Cliff Smith	Denver University
1 (5)	Alex Gajic	Denver University
2 (17)	Brad Richardson	Denver University
3 (32)	Shaun Dhaliwal	Burnaby, B.C.
4 (35)	Ryan McFadyen	Duke University
5 (46)	Ben Davies	New Westminster, B.C.
6 (55)	Neil Tyacke	New Westminster, B.C.
6 (56)	Rocco Romero	Cornell University
,		
2009 DISPE	RSAL DRAFT	
Rd (overall)	Player Chosen	
1 (5)	Cory Conway	
2 (16)	David Morgan	
3 (27)	Dallas Eliuk	
. ,		
2008 ENTRY	DRAFT	
Rd (overall)	Player Chosen	From
1 (7)	Matt Danowski	Duke University
3 (31)	Mike Ward	Duke University
4 (43)	Terry Kimener	UMBC
6 (69)	Ryan McFadyen	Duke University
	,,	
2008 DISPE	RSAL DRAFT (CHI)	
Rd (overall)	Player Chosen	
1 (6)	Brad Self	
2 (17)	Steven Brooks	
. /		

2008 DISP	ERSAL DRAFT (AZ) Player Chosen	
1 (7)	Bruce Murray	
2 (20)	Matt Ward	
2007 ENTR Rd ^(overall)		
	Player Chosen	
2 (26) 3 (30)	Nathan Sanderson Dylan Llord	
3 (40)	Matt Wilson	
4 (54)	Andrew Spack	
6 (82)	Ryan Clark	
	ERSAL DRAFT	
Rd (overall)	Player Chosen	
1 (11)	Bruce Murray	
2 (14)	Matt Brown	
3 (35)	Jed Prossner	
2006 ENTR	V DRAFT	
Rd (overall)	Player Chosen	
1 (13)	Gary Bining	
2 (25)	Jamie Shewchuk	
3 (34)	Matt Poskay	
4 (51)	Curtis Morwick	
5 (64)	Casey Cittadino	
6 (77)	Sean Morris	Univ
2005 ENTR	Y DRAFT	
Rd (overall)		
1 (7)	Dan Carey	
2 (16)	Ryan Marshall	
3 (28)	Shawn Williams	
4 (49)	Scott Davidson	
5 (50)	Andy Glen	<i>c</i>
6 (62)	Adam Hughes	C
	ERSAL DRAFT	
Rd (overall)	Player Chosen	
1 (6)	Bill Greer	
2004 ENTR	Y DRAFT	
Rd (overall)	Player Chosen	
3 (29)	Lee Zink	
4 (40)	Cory Vann	
5 (52)	Andrew Huelskoetter	~
6 (63)	Mark Plonke	0
	ERSAL DRAFT	
Rd (overall)	Player Chosen	
1 (8)	Randy Daly	
2003 ENTR	Y DRAFT	
Rd (overall)	Player Chosen	
3 (24)	Curtis Smith	
3 (31)	Brian Potter	
4 (35)	Dan Cocchi	
5 (45)	Graham Palmer	
6 (55)	Devon Spilker	
7 (65) 8 (76)	Pat Meyers Mike Frissora	
	ERSAL DRAFT	
Rd ^(overall) 1 (8)	Player Chosen Brad Self	
2 (19)	Mike Henderson	
. ,		
2002 ENTR Rd ^(overall)		
Kd (overall) 2 (21)	Player Chosen Ryan Soliday	
2 (21) 5 (57)	Billy St. George	
6 (69)	Kevin Smithies	
7 (81)	Tom Ethington	

St. Catharines, ON Coquitlam, BC Loyola College Nanaimo, BC
From Ohio State University Burnaby, BC University of Virginia Victoria, BC Towson University University of Massachusetts
From Canisius College Duke University Surrey, BC University of Denver Peterborough, ON Cortland State University
From University of Maryland University of Denver University of Denver Colorado State University
From Ohio State University Victoria, BC Towson University Victoria, BC Limestone College Ohio State University Middlebury University

From Syracuse University Syracuse University Bucknell University University of Denver Delta, BC Towson University Colorado State University

MAMMOTH'S COACHING HISTORY Regular Season					
Coach	W	L	Season		
Griebe, Bob	2	4	1987		
Griebe, Bob	2	6	1988		

Griebe, Bob	2	4	1987
Griebe, Bob	2	6	1988
Total	4	10	
Stewart, John	4	4	1989
Stewart, John	4	4	1990
Stewart, John	6	4	1991
Stewart, John	3	5	1992
Stewart, John	2	6	1993
Total	19	23	
Lichtfuss, Ernest "Skip"	1	7	1994
Lichtfuss, Ernest "Skip"	3	5	1995
Lichtfuss, Ernest "Skip"	4	6	1996
Total	8	18	
Tucker, John	2	8	1997
Tucker, John	8	4	1998
Tucker, John	8	4	1999
Tucker, John	6	6	2000
Total	24	22	
Kilgour, Darris	9	5	2001
Kilgour, Darris	9	7	2002
Total	18	12	
Jensen, Rod	4	5	2003
Batley, Jamie	5	2	2003
Batley, Jamie	13	3	2004
Batley, Jamie	8	8	2005
Total	26	13	
Gait, Gary	10	6	2006
Gait, Gary	12	4	2007
Total	22	10	
McMahon, Bob	9	7	2008
McMahon, Bob	7	9	2009
McMahon, Bob	0	2	2010
Total	16	18	
Govett, Steve*	2	5	2010
Hamley, Bob	2	5	2010
Hamley, Bob	5	11	2011
Hamley, Bob	11	5	2012
Hamley, Bob	7	9	2013
Total	25	30	
Grand Total	168	166	



2

3

4

5

6

7

8

8

9

2

3

4

5

6

9

1

2

3

4

5

6

7

8

9

1998

9 (76)

MAMMOTH ALL-TIME DRAFT HISTORY

MAMMOTH'S COA Playoffs	CHING H	ISTOR	(
Coach	W	L	Season
Griebe, Bob	2	0	1987
Stewart, John	0	1	1991
Stewart, John	0	1	1992
Stewart, John	0	1	1993
Total	0	3	
Tucker, John	1	2	1998
Tucker, John	0	1	1999
Total	1	3	
Kilgour, Darris	0	1	2001
Kilgour, Darris	1	1	2002
Total	1	2	
Batley, Jamie	1	1	2003
Batley, Jamie	0	1	2004
Batley, Jamie	0	1	2005
Total	1	3	
Gait, Gary	3	0	2006
Gait, Gary	0	1	2007
Total	3	1	
McMahon, Bob	0	1	2008
McMahon, Bob	0	1	2009
Total	0	2	
Hamley, Bob	0	1	2011
Hamley, Bob	0	1	2012
Hamley, Bob	0	1	2013
Total	0	3	
Grand Total	8	17	

2001 EXPANSION DRAFT						
Rd (overall)	Player Chosen					
5 (62)	Bobby Horsey					
6 (75)	Roger Vyse					
7 (88)	Mike Talarico					
8 (101)	Tom Tamberrino					
9 (114)	Jen Adams					
2001 ENTR	Y DRAFT					
2001 ENTR Rd ^(overall)	Y DRAFT Player Chosen					
Rd ^(overall)	Player Chosen					
Rd ^(overall) 4 (22)	Player Chosen Joe High					
Rd ^(overall) 4 (22) 4 (31)	Player Chosen Joe High Chris Turner					
Rd ^(overall) 4 (22) 4 (31) 5 (40)	Player Chosen Joe High Chris Turner Steven Card					

1999 ENTRY DRAFT Rd

Todd Paradise

	Player Chosen			
	Scott Diggs			
	Tim O'Hara			
	Todd Vizcarrondo			
	Dylan Schlott			
	Chris Lamy			
	Chris Turner			
	Kevin Sturm			
	Jason Quenzer			
	Dan Ross			
B ENTRY DRAFT				

Rd Player Choser 1

r luyer enosen
Chris Sanderson
Jesse Hubbard
Matt Hahn
Dudley Dixon
Andrew Whipple
Brian Reese
A.T. Bailey

1997 ENTRY DRAFT Rd **Player Cho**

Player Chosen	
Matt Shearer	
Michael Watson	Uni
Andy Ross	ι
Billy Evans	Johns H
Doug Knight	Uni
Jason Wade	University
David Curry	Uni
Milford Marchant	Mt. Wa
Brian Volpe	

1996 ENTRY DRAFT

- **Player Chosen** Rd **Brian Dougherty** 1
- Tim Whiteley 2
- 3 David Evans 4 Sean Radebaugh
- 5 Brendan Fry

1995 ENTRY DRAFT

- Rd Player Chosen 2 Del Halladav
- 4 Dan Radebaugh 5
 - Tom Roszko

1994 ENTRY DRAFT

- **Player Chosen** Rd 2 Stewart Crotty
- 3 Ryan Murphy
- 4 Dan Stroup 5 Billy Daye

From Loyola College Six Nations, ON Drew College Georgetown University University of Maryland

From Salisbury University Salisbury University Duke University University of Mayland Georgetown University University of Maryland **Towson University**

From Duke University Loyola College Loyola College Johns Hopkins University University of Maryland UMBC Towson University UMBC Towson University

From University of Virginia Princeton University University of Maryland Johns Hopkins University University of Maryland University of Maryland

From Loyola College iversity of Virginia

Johns Hopkins University

US Naval Academy Hopkins University iversity of Virginia of North Carolina iversity of Virginia ashington College Loyola College

From University of Maryland University of Virginia Brown University Salisbury University Loyola College

From

Loyola College University of Maryland Johns Hopkins University

From

Towson University Salisbury University British Columbia University of North Carolina

1993 ENTRY DRAFT Rd

Rd

1

2

3

4

4 5

1

1

2

3

4

5

Rd	Player Chosen
2	Paul Cantabene
3	Kevin Anderson
4	Brian Kelly
5	Tom Gravante

1993 SUPPLEMENTAL DRAFT Player Chosen Dave Pietramala Lindsay Dixon Bob Martino Tim Hormes

5	Adam Wright
1992 ENT	RY DRAFT
Rd	Player Chosen
1	Jim Blanding
2	Tom Stanziale
3	Adam Wright
4	Garth Appelt
5	Brian Burlece
1991 ENT	RY DRAFT
Rd	Player Chosen
1	Tony Millon
2	Fred Haas
3	Sean Smith

Tom Johnson Glenn Smith

1990 ENT	1990 ENTRY DRAFT										
Rd	Player Chosen										
1	Brian Kroneberge										
2	Vince Angotti										
3	Chris Gunkle										
4	Greg Gunning										
5	Joe Bonaci										

1989 ENTRY DRAFT Rd

Player Chosen
Bart Aldridge
Matt Lewandowsk
Pat Gugerty
Mark Brannigan
Brad Johnson

1988 ENTRY DRAFT

Rd	Player Chosen
1	Tom McCelland
2	Peter Rubin
2	Brooks Sweet
3	Jeff Jackson
4	Ron Klausner
5	Steve Egan

From Loyola College Loyola College Johns Hopkins University . Hobart College

From

Johns Hopkins University Towson University Washington College Washington College Johns Hopkins University

From

Loyola College Roanoke College Johns Hopkins University University of Virginia University of Maryland

From

Towson University Loyola College Loyola College Loyola College Towson University

From

Loyola College Cornell University Loyola College Johns Hopkins University Syracuse University

From

University of Delaware University of Delaware University of Maryland Syracuse University Hampden Sydney College

From

Loyola College Duke University University of Massachusetts Hampden Sydney College Towson University Towson University



EDMONTON RUSH

137 Turbo Drive • Sherwood Park, AB • Phone: 780-732-7874 • www.edmontonrush.com

TEAM DIRECTORY

Owner & Governor:	Bruce Urban
Alternate Governor:	Al Ryz
General Manager/Head Coach:	Derek Keenan
Assistant Coaches:	Jeff McComb, Jimmy Quinlan
Athletic Trainer:	Tahisha Naidu
Director of Communications:	Pauline Hughes
Phone:	
E-Mail:	phughes@northlands.com
Broadcast Partners:	NLL on YouTube (Online)

TEAM INFORMATION

Home Arena/Seating Capacity	Rexall Place/16,000
NLL Team Established	
Colors	Black, Silver, White



Bruce Urban Owner and Governor



Derek Keenan General Manager and Head Coach



Pauline Hughes Director of Communications

12/28/2013 - Edmonton @ Colorado 1/11/2014 - Colorado @ Edmonton 1/17/2014 - Calgary @ Edmonton 1/25/2014 - Edmonton @ Vancouver 2/1/2014 - Rochester @ Edmonton 2/8/2014 - Edmonton @ Philadelphia 2/15/2014 - Edmonton @ Minnesota 2/28/2014 - Toronto @ Edmonton 3/8/2014 - Vancouver @ Edmonton 3/14/2014 - Edmonton @ Calgary 3/21/2014 - Buffalo @ Edmonton 3/29/2014 - Edmonton @ Rochester 3/30/2014 - Edmonton @ Toronto 4/5/2014 - Colorado @ Edmonton 4/11/2014 - Edmonton @ Colorado 4/12/2014 - Edmonton @ Calgary 4/19/2014 - Calgary @ Edmonton 4/25/2014 - Vancouver @ Edmonton

2013 Results Regular Season Record: 9-7 • Playoffs: 0-1

1/13/2013 - Toronto 10 @ Edmonton 9 1/20/2013 - Edmonton 18 @ Washington 10 1/25/2013 - Washington 12 @ Edmonton 10 2/2/2013 - Calgary 18 @ Edmonton 15 2/9/2013 - Edmonton 8 @ Calgary 9 2/15/2013 - Washington 10 @ Edmonton 15 2/16/2013 - Edmonton 14 @ Colorado 7 2/22/2013 - Minnesota 13 @ Edmonton 8 2/24/2013 - Edmonton 14 @ Minnesota 9 3/2/2013 - Edmonton 18 @ Calgary 13 3/16/2013 - Edmonton 11 @ Rochester 9 3/23/2013 - Edmonton 14 @ Buffalo 7 3/24/2013 - Edmonton 17 @ Toronto 12 4/6/2013 - Colorado 9 @ Edmonton 7 4/14/2013 - Rochester 10 @ Edmonton 14 4/20/2013 - Calgary 12 @ Edmonton 11 4/27/2013 - Edmonton 11 @ Washington 12*

* -- Playoff Game

RUSH 2013 REGULAR SEASON STATISTICS

#	Name	GP	G	Α	PTS	PIM	PPG	SHG	S	SOG	SOFF	LB	TO	FT	FO	FOW	FOL	F0%
44	Ryan Ward	16	21	54	75	6	6	0	130	94	36	29	18	1	0	0	0	0.0
42	Mark Matthews	16	38	31	69	12	5	0	233	162	71	47	29	3	0	0	0	0.0
15	Corey Small	16	28	36	64	0	2	0	163	119	44	55	25	1	0	0	0	0.0
88	Zack Greer	15	28	25	53	2	7	0	177	126	51	46	13	1	0	0	0	0.0
9	Curtis Knight	16	19	27	46	0	6	0	99	69	30	51	22	5	2	0	2	0.0
23	Jarrett Davis	16	16	25	41	14	5	0	89	61	28	60	15	8	0	0	0	0.0
91	Cory Conway	14	6	31	37	8	0	0	39	31	8	43	9	2	0	0	0	0.0
87	Alex Turner	15	9	13	22	8	1	0	74	48	26	37	17	3	0	0	0	0.0
16	Chris Corbeil	16	9	5	14	8	0	4	25	17	8	107	9	21	0	0	0	0.0
33	John LaFontaine	16	3	9	12	19	0	0	26	19	7	39	5	12	0	0	0	0.0
74	Jeremy Thompson	16	7	5	12	32	1	0	41	30	11	131	19	20	374	164	210	43.9
3	Jarrett Toll	16	2	9	11	8	0	0	9	9	0	41	4	11	57	19	38	33.3
4	Kyle Rubisch	16	3	8	11	38	0	0	8	6	2	128	10	44	0	0	0	0.0
24	Ryan Dilks	16	4	6	10	6	0	1	17	11	6	59	4	13	0	0	0	0.0
2	Brett Mydske	16	6	4	10	18	0	0	16	14	2	72	10	28	0	0	0	0.0
81	Jim Quinlan	16	1	8	9	5	0	0	23	15	8	37	2	11	0	0	0	0.0
13	Jeff Cornwall	16	2	7	9	0	0	0	13	12	1	50	5	8	0	0	0	0.0
77	Aaron Bold	12	0	4	4	2	0	0	0	0	0	9	2	0	0	0	0	0.0
6	John Lintz	16	0	2	2	8	0	0	0	0	0	48	2	16	0	0	0	0.0
10	Mike Burke	2	1	0	1	0	0	0	4	2	2	2	1	0	0	0	0	0.0
8	Tom Johnson	1	0	0	0	0	0	0	5	3	2	2	0	0	0	0	0	0.0
89	Mike Cudmore	1	0	0	0	0	0	0	0	0	0	0	1	0	0	0	0	0.0
50	Brodie Macdonald	2	0	0	0	0	0	0	0	0	0	3	0	0	0	0	0	0.0

#	Name	GP	MIN	W	L	SOG	GA	GAA	SV	SV%	
77	Aaron Bold	16	857:56	8	5	590	151	10.56	439	.744	
50	Brodie Macdonald	16	112:05	1	2	73	15	8.03	58	.795	



RUSH 2013 PLAYOFF STATISTICS

#	Name	GP	G	A	PTS	PIM	PPG	SHG	S	SOG	SOFF	LB	TO	FT	FO	FOW	FOL	F0%
15	Corey Small	1	3	3	6	0	0	0	13	9	4	2	2	0	0	0	0	0.0
42	Mark Matthews	1	2	2	4	0	1	0	15	10	5	2	4	0	0	0	0	0.0
23	Jarrett Davis	1	2	1	3	2	0	0	6	5	1	5	1	0	0	0	0	0.0
44	Ryan Ward	1	0	3	3	0	0	0	4	3	1	2	1	0	0	0	0	0.0
91	Cory Conway	1	0	2	2	0	0	0	3	2	1	1	1	0	0	0	0	0.0
9	Curtis Knight	1	1	1	2	0	0	0	7	5	2	4	0	0	0	0	0	0.0
74	Jeremy Thompson	1	0	2	2	0	0	0	2	2	0	6	1	0	26	6	20	23.1
33	John LaFontaine	1	1	0	1	0	0	0	4	3	1	1	0	0	0	0	0	0.0
13	Jeff Cornwall	1	1	0	1	4	0	0	3	2	1	4	1	2	0	0	0	0.0
87	Alex Turner	1	1	0	1	2	0	0	3	3	0	0	0	0	0	0	0	0.0
81	Jim Quinlan	1	0	1	1	2	0	0	2	2	0	2	0	1	0	0	0	0.0
16	Chris Corbeil	1	0	1	1	0	0	0	1	1	0	6	0	0	0	0	0	0.0
4	Kyle Rubisch	1	0	1	1	2	0	0	1	1	0	6	0	2	0	0	0	0.0
88	Zack Greer	1	0	0	0	2	0	0	11	5	6	3	0	0	0	0	0	0.0
24	Ryan Dilks	1	0	0	0	0	0	0	1	1	0	2	0	1	0	0	0	0.0
6	John Lintz	1	0	0	0	0	0	0	0	0	0	1	0	2	0	0	0	0.0
3	Jarrett Toll	1	0	0	0	0	0	0	0	0	0	2	0	0	0	0	0	0.0
2	Brett Mydske	1	0	0	0	2	0	0	0	0	0	5	0	1	0	0	0	0.0

#	Name	GP	MIN	W	L	SOG	GA	GAA	SV	SV%	
50	Brodie Macdonald	1	0:00	0	0	0	0	0.00	0	.000	
77	Aaron Bold	1	60:00	0	1	48	12	12.00	36	.750	



RUSH REGULAR SEASON CAREER RECORDS

GAMES PLAYED		ASSISTS		LOOSE BALLS		FORCED TURNOVER	S	GOALTENDER MINUT	ES
Name	No.	Name	No.	Name	No.	Name	No.	Name	No.
Jim Quinlan	127	Ryan Ward	168	Jim Quinlan	544	Kyle Rubisch	87	Matt Disher	1901
Rory Glaves	76	Corey Small	127	lan Hawksbee	447	Brett Mydske	56	Aaron Bold	1809
Chris McElroy	65	Jim Quinlan	119	Brodie Merrill	377	Jarrett Toll	39	Curtis Palidwor	1401
Ryan Ward	64	Andy Secore	87	Chris McElroy	294	Chris Corbeil	34	Pat Campbell	928
Brett Mydske	63	Brodie Merrill	74	Kyle Rubisch	279	Brodie Merrill	30	Chris Levis	596
Derek Suddons	62	Gavin Prout	66	Brett Mydske	237	John Lintz	28	Steve Dietrich	295
Corey Small	62	Jamey Bowen	57	Rory Glaves	213	Jeff Cornwall	27	Brandon Atherton	265
lan Hawksbee	54	Dan Teat	53	Chris McKay	198	Ryan Dilks	25	Dwight Maetche	239
Andy Secore	44	Shawn Williams	52	Corey Small	194	John LaFontaine	25	Matt King	141
Buck Stobart	43	Mike Hominuck	49	Jarrett Toll	172	Jim Quinlan	25	Brodie Macdonald	135
John LaFontaine	43								
		POINTS		FACEOFF WINS		PENALTY MINUTES		GOALTENDER SAVES	
GOALS		Name	No.	Name	No.	Name	No.	Name	No.
Name	No.	Ryan Ward	264	Pat Jones	216	Jim Quinlan	143	Matt Disher	1194
Jim Quinlan	100	Jim Quinlan	219	Mac Allen	168	Chris McElroy	129	Aaron Bold	1010
Ryan Ward	96	Corey Small	214	Jeremy Thompson	164	Scott Evans	106	Curtis Palidwor	834
Corey Small	87	Andy Secore	144	Rob Williams	153	Brett Mydske	98	Pat Campbell	603
Zack Greer	68	Zack Greer	115	Jarrett Toll	148	lan Hawksbee	79	Chris Levis	386
Andy Secore	57	Gavin Prout	104	Brad Dairon	113	Buck Stobart	70	Steve Dietrich	198
Dan Stroup	50	Brodie Merrill	100	Shayne Bennett	71	Jamie Floris	67	Brandon Atherton	160
Scott Evans	50	Dan Stroup	93	Scott Stewart	70	Andrew Turner	66	Dwight Maetche	138
Chris Gill	49	Scott Evans	93	Scott Self	68	Brodie Merrill	65		
Mark Matthews Gavin Prout	38 38	Jamey Bowen	87	Mike Accursi	48	Trent Smalley	64		

RUSH PLAYOFF CAREER RECORDS

GAMES PLAYED		ASSISTS		LOOSE BALLS		FORCED
Name	No.	Name	No.	Name	No.	Name
Corey Small	6	Ryan Ward	26	Jarrett Toll	36	Kyle Rub
Jim Quinlan	6	Shawn Williams	11	Brodie Merrill	24	Jeff Corn
Brett Mydske	6	Corey Small	10	Kyle Rubisch	22	Ryan Dil
Ryan Ward	6	Aaron Wilson	9	Chris Corbeil	18	Chris Cor
Derek Suddons	5	Zack Greer	7	Brett Mydske	18	Brett My
10 tied with	4	Ryan Powell	7	Corey Small	18	John Lin
		Andy Secore	6	Derek Suddons	16	Steve To
GOALS		Gavin Prout	6	Jim Quinlan	15	Derek Su
Name	No.	John LaFontaine	4	Jeff Cornwall	14	Jim Quin
Corey Small	14	Aaron Bold	4	Ryan Ward	13	
Ryan Ward	13			Scott Stewart	13	PENALT
Zack Greer	6	POINTS				Name
Aaron Wilson	5	Name	No.	FACEOFF WINS		Derek Su
Dean Hill	5	Ryan Ward	39	Name	No.	lan Crasł
Gavin Prout	4	Corey Small	24	Jarrett Toll	40	Jeff Corn
Andy Secore	3	Aaron Wilson	14	Pat Jones	22	Tom N. J
Tom N. Johnson	3	Shawn Williams	13	Jeremy Thompson	б	Jim Quin
Five tied with	2	Zack Greer	13			Zack Gre
		Gavin Prout	10			Kyle Rub
		Andy Secore	9			Tyler Coo
		Ryan Powell	8			Shawn V
		Dean Hill	7			Gavin Pr
		John LaFontaine	6			Brett My
						,

FORCED TURNOVER	s
Name	No.
Kyle Rubisch	11
Jeff Cornwall	7
Ryan Dilks	6
Chris Corbeil	5
Brett Mydske	4
John Lintz	4
Steve Toll	3
Derek Suddons	3
Jim Quinlan	3
PENALTY MINUTES	
Name	No.
Derek Suddons	8
lan Crashley	8
Jeff Cornwall	8
Tom N. Johnson	7
Jim Quinlan	6
Zack Greer	4
Kyle Rubisch	4
Tyler Codron	4
Shawn Williams	4
Gavin Prout	4
Gavin Prout Brett Mydske	4 4

GOALTENDER MINU	TES

Name	No.
Aaron Bold	239
Matt Disher	120
GOALTENDER SAVES	
Name	No.
Aaron Bold	140
Matt Disher	104



RUSH SINGLE-SEASON RECORDS

GOALS			POINTS			PENALTY MINUTES			FACE-OFFS WON		
Mark Matthews	38	2013	Ryan Ward	75	2013	Jamie Floris	67	2009	Jeremy Thompson	164	2013
Chris Gill	37	2007	Ryan Ward	74	2010	Trent Smalley	64	2006	Pat Jones	132	2010
Ryan Ward	31	2010	Dan Teat	69	2009	Scott Evans	54	2011	Jarrett Toll	129	2012
Zack Greer	31	2012	Mark Matthews	69	2013	Scott Evans	52	2012	Mac Allen	115	2007
Dan Stroup	29	2007	Shawn Williams	68	2012	lan Crashley	50	2010	Brad Dairon	113	2006
Dan Teat	28	2009	Gavin Prout	67	2010	Ian Hawksbee	47	2008	Pat Jones	84	2011
Zack Greer	28	2013	Corey Small	64	2013	Buck Stobart	44	2008	Shayne Bennett	71	2009
Corey Small	28	2013	Andy Secore	63	2009	Ryan McNish	44	2009	Scott Stewart	70	2011
Scott Evans	27	2011	Corey Small	63	2011	Kyle Rubisch	38	2013	Scott Self	68	2009
Gavin Prout	27	2010	Chris Gill	62	2007	Chris McElroy	36	2009	Rob Williams	66	2008
ASSISTS			LOOSE BALLS			FORCED TURNOVERS	6 (OFFICIAL	SINCE 2011)	SAVES		
ASSISTS Ryan Ward	54	2013	LOOSE BALLS Brodie Merrill	190	2010	FORCED TURNOVERS Kyle Rubisch	6 (OFFICIAL 44	SINCE 2011) 2013	SAVES Aaron Bold	571	2012
	54 52	2013 2012		190 187	2010 2011		•••		Aaron Bold	571 541	2012 2011
Ryan Ward			Brodie Merrill			Kyle Rubisch	44	2013	Aaron Bold Matt Disher	541	2011
Ryan Ward Shawn Williams	52	2012	Brodie Merrill Brodie Merrill	187	2011	Kyle Rubisch Kyle Rubisch	44 43	2013 2012	Aaron Bold Matt Disher Matt Disher	541 527	2011 2010
Ryan Ward Shawn Williams Ryan Ward	52 43	2012 2010	Brodie Merrill Brodie Merrill Kyle Rubisch	187 151	2011 2012	Kyle Rubisch Kyle Rubisch Brodie Merrill	44 43 30	2013 2012 2011	Aaron Bold Matt Disher Matt Disher Curtis Palidwor	541 527 465	2011 2010 2007
Ryan Ward Shawn Williams Ryan Ward Dan Teat	52 43 41	2012 2010 2009	Brodie Merrill Brodie Merrill Kyle Rubisch Ian Hawksbee	187 151 150	2011 2012 2009	Kyle Rubisch Kyle Rubisch Brodie Merrill Brett Mydske	44 43 30 28	2013 2012 2011 2013	Aaron Bold Matt Disher Matt Disher Curtis Palidwor Pat Campbell	541 527 465 456	2011 2010 2007 2006
Ryan Ward Shawn Williams Ryan Ward Dan Teat Gavin Prout	52 43 41 40	2012 2010 2009 2010	Brodie Merrill Brodie Merrill Kyle Rubisch Ian Hawksbee Chris McKay	187 151 150 142	2011 2012 2009 2009	Kyle Rubisch Kyle Rubisch Brodie Merrill Brett Mydske Chris Corbeil	44 43 30 28 21	2013 2012 2011 2013 2013	Aaron Bold Matt Disher Matt Disher Curtis Palidwor	541 527 465	2011 2010 2007
Ryan Ward Shawn Williams Ryan Ward Dan Teat Gavin Prout Andy Secore	52 43 41 40 40	2012 2010 2009 2010 2009	Brodie Merrill Brodie Merrill Kyle Rubisch Ian Hawksbee Chris McKay Ian Hawksbee	187 151 150 142 136	2011 2012 2009 2009 2010	Kyle Rubisch Kyle Rubisch Brodie Merrill Brett Mydske Chris Corbeil Jarrett Toll	44 43 30 28 21 20	2013 2012 2011 2013 2013 2013 2012	Aaron Bold Matt Disher Matt Disher Curtis Palidwor Pat Campbell Aaron Bold Chris Levis	541 527 465 456 439 386	2011 2010 2007 2006 2013 2009
Ryan Ward Shawn Williams Ryan Ward Dan Teat Gavin Prout Andy Secore Corey Small Brodie Merrill Ryan Ward	52 43 41 40 40 40	2012 2010 2009 2010 2009 2011 2011 2011	Brodie Merrill Brodie Merrill Kyle Rubisch Ian Hawksbee Chris McKay Ian Hawksbee Jeremy Thompson Kyle Rubisch Ian Hawksbee	187 151 150 142 136 131 128 123	2011 2012 2009 2009 2010 2013 2013 2013 2008	Kyle Rubisch Kyle Rubisch Brodie Merrill Brett Mydske Chris Corbeil Jarrett Toll Jererny Thompson Jeff Cornwall Brett Mydske	44 43 30 28 21 20 20	2013 2012 2011 2013 2013 2013 2012 2013 2012 2012	Aaron Bold Matt Disher Matt Disher Curtis Palidwor Pat Campbell Aaron Bold	541 527 465 456 439	2011 2010 2007 2006 2013
Ryan Ward Shawn Williams Ryan Ward Dan Teat Gavin Prout Andy Secore Corey Small Brodie Merrill	52 43 41 40 40 40 38	2012 2010 2009 2010 2009 2011 2011	Brodie Merrill Brodie Merrill Kyle Rubisch Ian Hawksbee Chris McKay Ian Hawksbee Jeremy Thompson Kyle Rubisch	187 151 150 142 136 131 128	2011 2012 2009 2009 2010 2013 2013	Kyle Rubisch Kyle Rubisch Brodie Merrill Brett Mydske Chris Corbeil Jarrett Toll Jeremy Thompson Jeff Cornwall	44 43 30 28 21 20 20 19	2013 2012 2011 2013 2013 2013 2012 2013 2012	Aaron Bold Matt Disher Matt Disher Curtis Palidwor Pat Campbell Aaron Bold Chris Levis Curtis Palidwor	541 527 465 456 439 386 369	2011 2010 2007 2006 2013 2009 2008

RUSH ALL-TIME RECORDS VS. OPPONENTS

			REG	GULAR SE	ASON								PLAYOFI	S				
		ROAD			HOME		C	VERA	L.		ROAD			HOME		0	VERAI	L.
	GP	W	L	GP	W	L	GP	W	L	GP	W	L	GP	W	L	GP	W	L
Buffalo	1	1	0	3	2	1	4	3	1									
Calgary	12	3	9	16	2	14	28	5	23	2	2	0	-	-	-	2	2	0
Colorado	12	5	7	9	2	7	21	7	14									
Minnesota	5	2	3	5	3	2	10	5	5	1	1	0	-	-	-	1	1	0
Philadelphia	1	0	1	3	2	1	4	2	2									
Rochester	3	2	1	2	2	0	5	4	1	1	0	1	-	-	-	1	0	1
Toronto	7	1	6	8	4	4	15	5	10									
Washington	11	4	7	10	5	5	21	9	12									
(as Was.Stealth)	5	4	1	6	4	2	11	8	3	2	0	2	-	-	-	2	0	2
(as San Jose)	6	0	6	4	1	3	10	1	9									
Arizona	2	0	2	2	1	1	4	1	3									
Boston	1	0	1	1	0	1	2	0	2									
Chicago	2	1	1	-	-	-	2	1	1									
Orlando	1	0	1	-	-	-	1	0	1									
(as NY Titans)	1	0	1	-	-	-	1	0	1									
Portland	6	1	5	5	3	2	11	4	7									



RUSH ALL-TIME DRAFT HISTORY

	RY DRAFT	
Rd (overall)	Player Chosen	From
1 (5)	Robert Church	Drexel
2 (11) 2 (13)	Riley Loewen Adrian Sorichetti	Limestone Hofstra
4 (30)	Reid Mydske	New Westminster, BC
6 (51)	Ben Snider	Delta, BC
0(31)	benbinder	bena) be
	RY DRAFT	
Rd (overall)		From
1 (1)	Mark Matthews	Denver University
1 (8)	Curtis Knight	Whitby, ON
2 (15) 3 (28)	Michael Cudmore Michael Burke	University of Hartford Brampton, ON
3 (28) 4 (33)	Simon Giourmetakis	Canisius College
4 (35)	Mitchell Bannister	Okotokes, AB
6 (55)	Kyle Goodchild	University of Hartford
	RY DRAFT	
Rd (overall)		From
3 (20)	Jesse Fehr	Duke University
2011 DIC	PERSAL DRAFT (BOS)	
Rd (overall)		
1(2)	Kyle Rubisch	
2 (11)	Ryan Dilks	
3	Pass	
	RY DRAFT	_
Rd (overall)		From
3 (28) 3 (29)	John LaFontaine Alexander Kedoh Hill	Whitby, ON Six Nations, ON
3 (29) 4 (38)	Cameron Holding	Florida Southern
5 (48)	Jarrett Toll	New Westminster, BC
6 (58)	Eric Lewthwaite	New Westminster, BC
	PERSAL DRAFT	
Rd (overall)	Player Chosen	
Rd ^(overall) 1 (7)	Player Chosen Bill Greer	
Rd ^(overall) 1 (7) 2 (17)	Player Chosen Bill Greer Matt Alrich	
Rd ^(overall) 1 (7)	Player Chosen Bill Greer	
Rd ^(overall) 1 (7) 2 (17) 3 (27)	Player Chosen Bill Greer Matt Alrich	
Rd ^(overall) 1 (7) 2 (17) 3 (27)	Player Chosen Bill Greer Matt Alrich Pass	From
Rd ^(overall) 1 (7) 2 (17) 3 (27) 2009 ENT	Player Chosen Bill Greer Matt Alrich Pass RY DRAFT	From University of Albany
Rd (overall) 1 (7) 2 (17) 3 (27) 2009 ENT Rd (overall) 1 (9) 1 (12)	Player Chosen Bill Greer Matt Alrich Pass RY DRAFT Player Chosen Corey Small Scott Tinning	University of Albany Brampton, ONT
Rd (overall) 1 (7) 2 (17) 3 (27) 2009 ENT Rd (overall) 1 (9) 1 (12) 2 (14)	Player Chosen Bill Greer Matt Alrich Pass RY DRAFT Player Chosen Corey Small Scott Tinning Dane Stevens	University of Albany Brampton, ONT Brampton, ONT
Rd (overall) 1 (7) 2 (17) 3 (27) 2009 ENT Rd (overall) 1 (9) 1 (12) 2 (14) 3 (25)	Player Chosen Bill Greer Matt Alrich Pass RY DRAFT Player Chosen Corey Small Scott Tinning Dane Stevens Brett Mydske	University of Albany Brampton, ONT Brampton, ONT New Westminster, B.C.
Rd (overall) 1 (7) 2 (17) 3 (27) 2009 ENT Rd (overall) 1 (9) 1 (12) 2 (14) 3 (25) 5 (42)	Player Chosen Bill Greer Matt Alrich Pass RY DRAFT Player Chosen Corey Small Scott Tinning Dane Stevens Brett Mydske Geoff McNulty	University of Albany Brampton, ONT Brampton, ONT New Westminster, B.C. St. Catharines, ONT
Rd (overall) 1 (7) 2 (17) 3 (27) 2009 ENT Rd (overall) 1 (9) 1 (12) 2 (14) 3 (25) 5 (42) 5 (48)	Player Chosen Bill Greer Matt Alrich Pass RY DRAFT Player Chosen Corey Small Scott Tinning Dane Stevens Brett Mydske Geoff McNulty Shane Lopatynski	University of Albany Brampton, ONT Brampton, ONT New Westminster, B.C. St. Catharines, ONT Edmonton, AB
Rd (overall) 1 (7) 2 (17) 3 (27) 2009 ENT Rd (overall) 1 (9) 1 (12) 2 (14) 3 (25) 5 (42)	Player Chosen Bill Greer Matt Alrich Pass RY DRAFT Player Chosen Corey Small Scott Tinning Dane Stevens Brett Mydske Geoff McNulty	University of Albany Brampton, ONT Brampton, ONT New Westminster, B.C. St. Catharines, ONT
Rd (overall) 1 (7) 2 (17) 3 (27) 2009 ENT Rd (overall) 1 (12) 2 (14) 3 (25) 5 (42) 5 (48) 6 (52) 2009 DISI	Player Chosen Bill Greer Matt Alrich Pass RY DRAFT Player Chosen Corey Small Scott Tinning Dane Stevens Brett Mydske Geoff McNulty Shane Lopatynski	University of Albany Brampton, ONT Brampton, ONT New Westminster, B.C. St. Catharines, ONT Edmonton, AB
Rd (overall) 1 (7) 2 (17) 3 (27) 2009 ENT Rd (overall) 1 (9) 1 (12) 2 (14) 3 (25) 5 (42) 5 (48) 6 (52)	Player Chosen Bill Greer Matt Alrich Pass RY DRAFT Player Chosen Corey Small Scott Tinning Dane Stevens Brett Mydske Geoff McNulty Shane Lopatynski Craig Zeeh	University of Albany Brampton, ONT Brampton, ONT New Westminster, B.C. St. Catharines, ONT Edmonton, AB
Rd (overall) 1 (7) 2 (17) 3 (27) 2009 ENT Rd (overall) 1 (9) 1 (12) 2 (14) 3 (25) 5 (42) 5 (48) 6 (52) 2009 DISI Rd (overall) 1 (1)	Player Chosen Bill Greer Matt Alrich Pass RY DRAFT Player Chosen Corey Small Scott Tinning Dane Stevens Brett Mydske Geoff McNulty Shane Lopatynski Craig Zeeh PERSAL DRAFT Player Chosen Brodie Merrill	University of Albany Brampton, ONT Brampton, ONT New Westminster, B.C. St. Catharines, ONT Edmonton, AB
Rd (overall) 1 (7) 2 (17) 3 (27) 2009 ENT Rd (overall) 1 (9) 1 (12) 2 (14) 3 (25) 5 (42) 5 (42) 5 (42) 7 (48) 6 (52) 2009 DISI Rd (overall) 1 (1) 2 (12)	Player Chosen Bill Greer Matt Alrich Pass RY DRAFT Player Chosen Corey Small Scott Tinning Dane Stevens Brett Mydske Geoff McNulty Shane Lopatynski Craig Zeeh PERSAL DRAFT Player Chosen Brdie Merrill Matt Disher	University of Albany Brampton, ONT Brampton, ONT New Westminster, B.C. St. Catharines, ONT Edmonton, AB
Rd (overall) 1 (7) 2 (17) 3 (27) 2009 ENT Rd (overall) 1 (9) 1 (12) 2 (14) 3 (25) 5 (42) 5 (48) 6 (52) 2009 DISI Rd (overall) 1 (1)	Player Chosen Bill Greer Matt Alrich Pass RY DRAFT Player Chosen Corey Small Scott Tinning Dane Stevens Brett Mydske Geoff McNulty Shane Lopatynski Craig Zeeh PERSAL DRAFT Player Chosen Brodie Merrill	University of Albany Brampton, ONT Brampton, ONT New Westminster, B.C. St. Catharines, ONT Edmonton, AB
Rd (verenil) 1 (7) 2 (17) 3 (27) 2009 ENT Rd (verenil) 1 (9) 1 (12) 2 (14) 3 (25) 5 (42) 5 (42) 5 (48) 6 (52) 2009 DISI Rd (verenil) 1 (1) 2 (12) 3 (23)	Player Chosen Bill Greer Matt Alrich Pass RY DRAFT Player Chosen Corey Small Scott Tinning Dane Stevens Brett Mydske Geoff McNulty Shane Lopatynski Craig Zeeh PERSAL DRAFT Player Chosen Brodie Merrill Matt Disher Pat Jones	University of Albany Brampton, ONT Brampton, ONT New Westminster, B.C. St. Catharines, ONT Edmonton, AB
Rd (overall) 1 (7) 2 (17) 3 (27) 2 009 ENT Rd (overall) 1 (9) 1 (12) 2 (14) 3 (25) 5 (42) 5 (42) 5 (42) 5 (42) 5 (42) 5 (43) 6 (52) 2009 DISI Rd (overall) 1 (1) 2 (12) 3 (23) 2008 ENT	Player Chosen Bill Greer Matt Alrich Pass RY DRAFT Player Chosen Corey Small Scott Tinning Dane Stevens Brett Mydske Geoff McNulty Shane Lopatynski Craig Zeeh PERSAL DRAFT Player Chosen Brodie Merrill Matt Disher Pat Jones	University of Albany Brampton, ONT Brampton, ONT New Westminster, B.C. St. Catharines, ONT Edmonton, AB Kitchener, ONT
Rd (overall) 1 (7) 2 (17) 3 (27) 2 009 ENT Rd (overall) 1 (9) 1 (12) 2 (14) 3 (25) 5 (42) 5 (42) 5 (48) 6 (52) 2009 DISI Rd (overall) 1 (1) 2 (12) 3 (23) 2008 ENT Rd (overall)	Player Chosen Bill Greer Matt Alrich Pass RY DRAFT Player Chosen Corey Small Scott Tinning Dane Stevens Brett Mydske Geoff McNulty Shane Lopatynski Craig Zeeh PERSAL DRAFT Player Chosen Brodie Merrill Matt Disher Pat Jones	University of Albany Brampton, ONT Brampton, ONT New Westminster, B.C. St. Catharines, ONT Edmonton, AB Kitchener, ONT
Rd (overall) 1 (7) 2 (17) 3 (27) 2 009 ENT Rd (overall) 1 (9) 1 (12) 2 (14) 3 (25) 5 (42) 5 (42) 5 (42) 5 (42) 5 (42) 5 (43) 6 (52) 2009 DISI Rd (overall) 1 (1) 2 (12) 3 (23) 2008 ENT	Player Chosen Bill Greer Matt Alrich Pass RY DRAFT Player Chosen Corey Small Scott Tinning Dane Stevens Brett Mydske Geoff McNulty Shane Lopatynski Craig Zeeh PERSAL DRAFT Player Chosen Brodie Merrill Matt Disher Pat Jones	University of Albany Brampton, ONT Brampton, ONT New Westminster, B.C. St. Catharines, ONT Edmonton, AB Kitchener, ONT From Bellarmine University Dowling College
Rd (overall) 1 (7) 2 (17) 3 (27) 2 009 ENT Rd (overall) 1 (9) 1 (12) 2 (14) 3 (25) 5 (42) 5 (42) 5 (42) 5 (42) 5 (42) 5 (42) 5 (42) 6 (52) 2009 DISI Rd (overall) 1 (1) 2 (12) 3 (23) 2008 ENT Rd (overall) 1 (4) 1 (10) 3 (27)	Player Chosen Bill Greer Matt Alrich Pass RY DRAFT Player Chosen Corey Small Scott Tinning Dane Stevens Brett Mydske Geoff McNulty Shane Lopatynski Craig Zeeh PERSAL DRAFT Player Chosen Brodie Merrill Matt Disher Pat Jones RY DRAFT Player Chosen Jamie Floris Ryan Campbell Kelly Kilpatrick	University of Albany Brampton, ONT Brampton, ONT New Westminster, B.C. St. Catharines, ONT Edmonton, AB Kitchener, ONT From Bellarmine University
Rd (overall) 1 (7) 2 (17) 3 (27) 2 009 ENT Rd (overall) 1 (9) 1 (12) 2 (14) 3 (25) 5 (42) 5 (42) 5 (42) 5 (42) 5 (42) 5 (42) 5 (42) 7 (48) 6 (52) 2 009 DISI Rd (overall) 1 (1) 2 (12) 3 (23) 2 008 ENT Rd (overall) 1 (4) 1 (4) 1 (10) 3 (27) 5 (51)	Player Chosen Bill Greer Matt Alrich Pass RY DRAFT Player Chosen Corey Small Scott Tinning Dane Stevens Brett Mydske Geoff McNulty Shane Lopatynski Craig Zeeh PERSAL DRAFT Player Chosen Brodie Merrill Matt Disher Pat Jones RY DRAFT Player Chosen Jamie Floris Ryan Campbell Kelly Kilpatrick Myles Kenny	University of Albany Brampton, ONT Brampton, ONT New Westminster, B.C. St. Catharines, ONT Edmonton, AB Kitchener, ONT Bellarmine University Dowling College Coquitlam, BC
Rd (overall) 1 (7) 2 (17) 3 (27) 2 009 ENT Rd (overall) 1 (9) 1 (12) 2 (14) 3 (25) 5 (42) 5 (42) 5 (42) 5 (42) 5 (42) 5 (42) 5 (42) 6 (52) 2009 DISI Rd (overall) 1 (1) 2 (12) 3 (23) 2008 ENT Rd (overall) 1 (4) 1 (10) 3 (27)	Player Chosen Bill Greer Matt Alrich Pass RY DRAFT Player Chosen Corey Small Scott Tinning Dane Stevens Brett Mydske Geoff McNulty Shane Lopatynski Craig Zeeh PERSAL DRAFT Player Chosen Brodie Merrill Matt Disher Pat Jones RY DRAFT Player Chosen Jamie Floris Ryan Campbell Kelly Kilpatrick	University of Albany Brampton, ONT Brampton, ONT New Westminster, B.C. St. Catharines, ONT Edmonton, AB Kitchener, ONT From Bellarmine University Dowling College Coquitlam, BC
Rd (overall) 1 (7) 2 (17) 3 (27) 2 009 ENT Rd (overall) 1 (9) 1 (12) 2 (14) 3 (25) 5 (42) 5 (42) 5 (48) 6 (52) 2 009 DISI Rd (overall) 1 (1) 2 (12) 3 (23) 2 008 ENT Rd (overall) 1 (4) 1 (4) 1 (4) 1 (10) 3 (25) 5 (51) 6 (64)	Player Chosen Bill Greer Matt Alrich Pass RY DRAFT Player Chosen Corey Small Scott Tinning Dane Stevens Brett Mydske Geoff McNulty Shane Lopatynski Craig Zeeh PERSAL DRAFT Player Chosen Brodie Merrill Matt Disher Pat Jones RY DRAFT Player Chosen Jamie Floris Ryan Campbell Kelly Kilpatrick Myles Kenny Adam Foss	University of Albany Brampton, ONT Brampton, ONT New Westminster, B.C. St. Catharines, ONT Edmonton, AB Kitchener, ONT Bellarmine University Dowling College Coquitlam, BC
Rd (overall) 1 (7) 2 (17) 3 (27) 2009 ENT Rd (overall) 1 (9) 1 (12) 2 (14) 3 (25) 5 (42) 5 (42) 5 (42) 7 (44) 1 (1) 2 (12) 3 (23) 2009 DISI Rd (overall) 1 (1) 2 (12) 3 (23) 2008 ENT Rd (overall) 1 (4) 1 (10) 3 (27) 5 (51) 6 (64) 2008 DISI	Player Chosen Bill Greer Matt Alrich Pass RY DRAFT Player Chosen Corey Small Scott Tinning Dane Stevens Brett Mydske Geoff McNuty Shane Lopatynski Craig Zeeh PERSAL DRAFT Player Chosen Brodie Merrill Matt Disher Pat Jones RY DRAFT Player Chosen Jamie Floris Ryan Campbell Kelly Kilpatrick Myles Kenny Adam Foss	University of Albany Brampton, ONT Brampton, ONT New Westminster, B.C. St. Catharines, ONT Edmonton, AB Kitchener, ONT Bellarmine University Dowling College Coquitlam, BC
Rd (overall) 1 (7) 2 (17) 3 (27) 2009 ENT Rd (overall) 1 (9) 1 (12) 2 (14) 3 (25) 5 (42) 5 (42) 5 (42) 5 (42) 5 (42) 5 (42) 5 (42) 5 (42) 5 (42) 5 (42) 5 (42) 5 (42) 5 (42) 7 (000 DISI Rd (overall) 1 (1) 2 (12) 3 (23) 20008 ENT Rd (overall) 1 (4) 1 (10) 3 (27) 5 (51) 6 (64) 2008 DISI Rd (overall)	Player Chosen Bill Greer Matt Alrich Pass RY DRAFT Player Chosen Corey Small Scott Tinning Dane Stevens Brett Mydske Geoff McNulty Shane Lopatynski Craig Zeeh PERSAL DRAFT Player Chosen Brodie Merrill Matt Disher Pat Jones RY DRAFT Player Chosen Jamie Floris Ryan Campbell Kelly Kilpatrick Myles Kenny Adam Foss	University of Albany Brampton, ONT Brampton, ONT New Westminster, B.C. St. Catharines, ONT Edmonton, AB Kitchener, ONT Bellarmine University Dowling College Coquitlam, BC
Rd (overall) 1 (7) 2 (17) 3 (27) 2009 ENT Rd (overall) 1 (9) 1 (12) 2 (14) 3 (25) 5 (42) 5 (42) 5 (42) 7 (44) 1 (1) 2 (12) 3 (23) 2009 DISI Rd (overall) 1 (1) 2 (12) 3 (23) 2008 ENT Rd (overall) 1 (4) 1 (10) 3 (27) 5 (51) 6 (64) 2008 DISI	Player Chosen Bill Greer Matt Alrich Pass RY DRAFT Player Chosen Corey Small Scott Tinning Dane Stevens Brett Mydske Geoff McNulty Shane Lopatynski Craig Zeeh PERSAL DRAFT Player Chosen Brodie Merrill Matt Disher Pat Jones RY DRAFT Player Chosen Jamie Floris Ryan Campbell Kelly Kilpatrick Myles Kenny Adam Foss PERSAL DRAFT (CHI) Player Chosen	University of Albany Brampton, ONT Brampton, ONT New Westminster, B.C. St. Catharines, ONT Edmonton, AB Kitchener, ONT Bellarmine University Dowling College Coquitlam, BC
Rd (overall) 1 (7) 2 (17) 3 (27) 2 009 ENT Rd (overall) 1 (9) 1 (12) 2 (14) 3 (25) 5 (42) 5 (42) 7 (42) 8 (overall) 1 (1) 2 (12) 3 (23) 2 008 ENT Rd (overall) 1 (4) 3 (27) 5 (51) 6 (64) 2 008 DISI Rd (overall) 1 (2)	Player Chosen Bill Greer Matt Alrich Pass RY DRAFT Player Chosen Corey Small Scott Tinning Dane Stevens Brett Mydske Geoff McNulty Shane Lopatynski Craig Zeeh PERSAL DRAFT Player Chosen Brodie Merrill Matt Disher Pat Jones RY DRAFT Player Chosen Jamie Floris Ryan Campbell Kelly Kilpatrick Myles Kenny Adam Foss PERSAL DRAFT (CHI) Player Chosen Scott Self	University of Albany Brampton, ONT Brampton, ONT New Westminster, B.C. St. Catharines, ONT Edmonton, AB Kitchener, ONT Bellarmine University Dowling College Coquitlam, BC

2008 DISPERSAL DR	AFT (AZ)

Rd (overall)	Player Chosen
1 (2)	Andy Secore
2 (15)	Chris Seller

2007 ENTRY DRAFT

2007 ENTRY	DKAFI
Rd (overall)	Player Chosen
2 (15)	Steve Hutchins
3 (34)	John Lintz
4 (45)	Steve Conrad
4 (48)	Dan Hartzell
5 (62)	Calvin Craig
6 (76)	Jordan Coffey

2007 DISPERSAL DRAFT Rd (overall) **Player Chosen** 2 (20)

Chris Seller Chris McKay 3 (29)

2006 ENTRY DRAFT						
Rd (overall)	Player Chosen					
3 (28)	Kurtis Wagar					
4 (46)	Cory Melville					
5 (54)	Kris Hartzell					

2005 ENTRY DRAFT

Rd (overall)	Player Chosen
2 (14)	Mike McLellan
3 (24)	Greg Whitenect
3 (30)	Shane Pederson
4 (35)	Brad Rennie
5 (46)	Jon Maresse
6 (57)	Kyle Dupont
6 (60)	Aaron Davis

2005 EXPANSION DRAFT Se

Selection	Player Chosen
2	Rob Blasdell
4	Kevin Howard
6	Sandy Chapman
8	Pat Campbell
10	Brad Dairon
12	Randy Daly
14	Scott Campbell
16	Cory Bomberry
18	Jeff Spano

2005 DISPERSAL DRAFT

Rd (overall) **Player Chosen** 1 (1) Rory Glaves 2 (12) Damien Davis

Whitby, ON Coquitlam, BC Clarington, ON St. Andrews College Coquitlam, BC Brampton, ON

From

From St. Catharines, ON Burnaby, BC

St. Andrew's College From Mercyhurst College

> Edmonton, AB Victoria, BC Elmira College Edmonton, AB Peterborough, ON Coquitlam, BC

> > From San Jose Calgary Toronto Rochester San Jose Colorado Minnesota Arizona Philadelphia

RUSH'S COACHING HISTORY Regular Season Coach W L Season Day, Paul 15 2006 1 Day, Paul 10 2007 6 Day, Paul 2008 0 5 Total 7 30 Hamley, Bob 4 7 2008 Hamley, Bob 5 11 2009 Total 9 18 Keenan, Derek 10 6 2010 Keenan, Derek 5 11 2011 2012 Keenan, Derek 6 10 9 Keenan, Derek 2013 7 30 34 Total **Grand Total** 46 82 **Playoffs** Coach W Season L Keenan, Derek 1 1 2010 2 2012 Keenan, Derek 1 0 1 2013 Keenan, Derek Total 3 3

www.nll.com

MINNESOTA SWARM

Xcel Energy Center • 317 Washington Street • St. Paul, MN 55102 • Phone: 888-667-9276 • www.mnswarm.com

TEAM DIRECTORY

Owner and Governor:	John Arlotta
Co-Owner and President:	Andy Arlotta
Associate General Manager and Head Coach:	Joe Sullivan
Assistant Coaches:	Aime Caines, Bobby Keast
Director, Brand Marketing:	Matt McCormack
Director of Media and Lacrosse Relations:	Alec Schimke
Phone:	651-726-1759
E-Mail:	aschimke@mnswarm.com
Broadcast Partners: KSTC-TV 45 (TV), KFGI 101.5 SAM FM	(Radio), NLL on YouTube (Online)

TEAM INFORMATION

Home Arena/Seating Capacity	Xcel Energy Center/18,064
NLL Team Established	
Colors	Blue, Yellow and Gray

2014 Schedule

12/28/2013 - Minnesota @ Rochester 1/11/2014 - Minnesota @ Vancouver 1/18/2014 - Minnesota @ Philadelphia 1/19/2014 - Philadelphia @ Minnesota 2/1/2014 - Minnesota @ Colorado 2/8/2014 - Calgary @ Minnesota 2/15/2014 - Edmonton @ Minnesota 2/22/2014 - Minnesota @ Toronto 2/23/2014 - Minnesota @ Philadelphia 3/8/2014 - Minnesota @ Buffalo 3/16/2014 - Toronto @ Minnesota 3/23/2014 - Buffalo @ Minnesota 3/29/2014 - Minnesota @ Calgary 4/4/2014 - Rochester @ Minnesota 4/5/2014 - Minnesota @ Rochester 4/12/2014 - Buffalo @ Minnesota 4/19/2014 - Colorado @ Minnesota 4/26/2014 - Toronto @ Minnesota

2013 Results Regular Season Record: 7-9 • Playoffs: 1-1

1/12/2013 - Minnesota 12 @ Buffalo 13 1/25/2013 - Minnesota 12 @ Toronto 13 1/26/2013 - Washington 14 @ Minnesota 15 2/2/2013 - Minnesota 9 @ Colorado 15 2/8/2013 - Toronto 12 @ Minnesota 13 2/16/2013 - Calgary 17 @ Minnesota 16 2/22/2013 - Minnesota 13 @ Edmonton 8 2/24/2013 - Edmonton 14 @ Minnesota 9 3/3/2013 - Minnesota 8 @ Washington 11 3/8/2013 - Minnesota 15 @ Calgary 19 3/16/2013 - Washington 5 @ Minnesota 12 3/29/2013 - Philadelphia 11 @ Minnesota 20 4/6/2013 - Buffalo 7 @ Minnesota 21 4/7/2013 - Minnesota 13 @ Philadelphia 15 4/13/2013 - Minnesota 17 @ Colorado 12 4/20/2013 - Colorado 16 @ Minnesota 14 4/28/2013 - Minnesota 20 @ Toronto 11* 5/4/2013 - Minnesota 10 @ Rochester 12*

* -- Playoff Game



Joe Sullivan Associate General Manager and Head Coach



Alec Schimke Director of Media and Lacrosse Relations





SWARM 2013 REGULAR SEASON STATISTICS

#	Name	GP	G	Α	PTS	PIM	PPG	SHG	S	SOG	SOFF	LB	TO	FT	FO	FOW	FOL	F0%
98	Callum Crawford	14	32	63	95	2	6	1	134	104	30	55	52	7	0	0	0	0.0
21	Ryan Benesch	16	34	50	84	14	10	2	192	136	56	59	43	4	0	0	0	0.0
32	Shayne Jackson	16	24	39	63	11	6	1	133	89	44	54	19	1	0	0	0	0.0
46	Kiel Matisz	16	29	33	62	4	11	1	127	101	26	70	27	8	0	0	0	0.0
24	Jordan MacIntosh	16	27	28	55	6	4	2	134	95	39	197	44	14	434	241	193	55.5
84	Corbyn Tao	15	6	17	23	2	0	1	56	38	18	49	12	7	6	1	5	16.7
81	Josh Gillam	6	4	15	19	0	1	0	25	15	10	20	5	2	0	0	0	0.0
77	Jay Card	15	11	5	16	10	0	2	66	46	20	24	11	1	0	0	0	0.0
33	David Earl	16	8	7	15	6	0	1	23	20	3	102	10	14	0	0	0	0.0
4	Jeff Gilbert	16	3	12	15	14	0	0	7	5	2	64	8	16	0	0	0	0.0
9	Tyler Hass	15	8	4	12	41	1	1	20	18	2	71	16	23	0	0	0	0.0
66	Matt Gibson	8	6	6	12	0	0	0	11	10	1	7	11	0	0	0	0	0.0
3	Brock Sorensen	16	6	5	11	14	0	0	25	20	5	51	11	10	0	0	0	0.0
85	Mitch Belisle	16	1	10	11	10	0	0	4	3	1	60	6	10	0	0	0	0.0
22	Andrew Watt	12	6	3	9	4	0	1	18	16	2	40	16	8	0	0	0	0.0
94	Joel Henry	8	5	3	8	6	0	0	27	19	8	18	5	0	0	0	0	0.0
10	Alex Crepinsek	16	3	5	8	4	0	0	15	9	6	51	4	18	10	2	8	20.0
8	Greg Downing	16	1	6	7	8	0	0	8	5	3	72	7	12	0	0	0	0.0
20	Andrew Suitor	5	4	1	5	11	0	0	22	19	3	34	10	4	32	11	21	34.4
79	Nik Bilic	13	1	3	4	32	0	0	13	10	3	31	9	8	0	0	0	0.0
30	Tyler Carlson	10	0	4	4	2	0	0	1	0	1	8	6	4	0	0	0	0.0
39	Dan Ball	14	0	4	4	20	0	0	7	5	2	27	5	10	0	0	0	0.0
35	Evan Kirk	6	0	2	2	0	0	0	0	0	0	3	7	0	0	0	0	0.0
27	Pat Smith	1	0	0	0	0	0	0	2	2	0	1	1	0	0	0	0	0.0
16	Michael O'Brien	2	0	0	0	0	0	0	0	0	0	3	0	3	0	0	0	0.0

#	Name	GP	MIN	W	L	SOG	GA	GAA	SV	SV%	
30	Tyler Carlson	16	570:29	4	6	458	105	11.04	353	.771	
35	Evan Kirk	16	393:59	3	3	359	95	14.47	264	.735	

SWARM 2013 PLAYOFF STATISTICS

#	Name	GP	G	Α	PTS	PIM	PPG	SHG	S	SOG	SOFF	LB	TO	FT	FO	FOW	FOL	F0%
21	Ryan Benesch	2	7	9	16	0	2	0	32	18	14	9	4	1	0	0	0	0.0
98	Callum Crawford	2	2	13	15	0	0	0	20	12	8	11	3	0	0	0	0	0.0
46	Kiel Matisz	2	5	5	10	0	0	0	10	8	2	6	1	0	0	0	0	0.0
24	Jordan MacIntosh	2	5	3	8	0	0	0	13	10	3	15	3	0	57	39	18	68.4
32	Shayne Jackson	2	5	3	8	4	2	1	12	11	1	6	4	0	0	0	0	0.0
81	Josh Gillam	2	3	1	4	2	2	0	16	14	2	3	1	0	0	0	0	0.0
77	Jay Card	2	2	2	4	2	0	0	10	4	6	4	1	0	0	0	0	0.0
33	David Earl	2	0	3	3	4	0	0	2	0	2	14	1	1	0	0	0	0.0
84	Corbyn Tao	2	1	1	2	5	1	0	5	2	3	3	0	0	0	0	0	0.0
3	Brock Sorensen	2	0	2	2	2	0	0	4	2	2	14	0	0	0	0	0	0.0
10	Alex Crepinsek	2	0	1	1	0	0	0	1	1	0	11	0	1	2	0	2	0.0
22	Andrew Watt	1	0	1	1	0	0	0	2	2	0	5	0	1	0	0	0	0.0
30	Tyler Carlson	2	0	1	1	0	0	0	0	0	0	2	1	0	0	0	0	0.0
39	Dan Ball	2	0	1	1	0	0	0	0	0	0	6	0	1	0	0	0	0.0
79	Nik Bilic	1	0	0	0	0	0	0	0	0	0	2	0	0	0	0	0	0.0
8	Greg Downing	2	0	0	0	0	0	0	1	1	0	7	1	0	0	0	0	0.0
66	Matt Gibson	2	0	0	0	0	0	0	5	3	2	4	1	1	0	0	0	0.0
85	Mitch Belisle	2	0	0	0	4	0	0	1	0	1	13	1	1	0	0	0	0.0
4	Jeff Gilbert	2	0	0	0	6	0	0	3	2	1	7	1	0	0	0	0	0.0
9	Tyler Hass	2	0	0	0	0	0	0	0	0	0	4	2	1	0	0	0	0.0

#	Name	GP	MIN	W	L	SOG	GA	GAA	SV	SV%	
30	Tyler Carlson	2	120:00	1	1	107	23	11.50	84	.785	
35	Evan Kirk	2	0:00	0	0	0	0	0.00	0	.000	



No.

No.

SWARM REGULAR SEASON CAREER RECORDS 100SE RALLS

	ASSISTS
No.	Name
107	Callum Crawford
105	Sean Pollock
104	Ryan Ward
94	Ryan Benesch
91	Chad Culp
83	Aaron Wilson
73	Kevin Ross
71	Jordan MacIntosh
68	Jamie Taylor
64	Andy Secore
	Kasey Beirnes
No.	POINTS
141	Name
131	Callum Crawford
116	Ryan Benesch
114	Sean Pollock
86	Ryan Ward
85	Chad Culp
77	Aaron Wilson
51	Kevin Ross
50	Jordan MacIntosh
49	Kasey Beirnes
	Kelly Hall
	Dean Hill
	107 105 104 94 91 83 73 71 68 64 No. 141 131 116 114 86 85 77 51 50

LOOSE BALLS		FACEOFF WINS
Name	No.	Name
Ryan Cousins	448	Jordan MacIntos
lon Sullivan	385	Travis Hill
Sean Pollock	377	Mark Miyashita
had Culp	361	Jay Thorimbert
ordan MacIntosh	350	D'Arcy Berthiaun
loah Talbot	331	Andrew Suitor
Fravis Hill	325	Craig Conn
Andrew Watt	312	Darren Halls
Andrew Suitor	262	Kevin Fines
Ryan Benesch	261	Andrew Biers
FORCED TURNOVERS		PENALTY MINU
Name	No.	Name
Andrew Watt	42	Sean Pollock
eff Gilbert	42	Travis Hill
Andrew Suitor	41	Ryan Cousins
Fyler Hass	34	Ryan Sharp
lordan MacIntosh	28	Eric Pacey
David Earl	27	Andrew Suitor
Callum Crawford	25	Mike Kilby
Ryan Benesch	23	Jon Sullivan
	22	Chad Culp
Richard Morgan	~~	

Name	No.
Jordan MacIntosh	392
Travis Hill	339
Mark Miyashita	247
Jay Thorimbert	180
D'Arcy Berthiaume	148
Andrew Suitor	119
Craig Conn	79
Darren Halls	59
Kevin Fines	50
Andrew Biers	31
PENALTY MINUTES	
Name	No.
Sean Pollock	184
Travis Hill	176
Ryan Cousins	167
Ryan Sharp	140
Eric Pacey	133
Andrew Suitor	129
Mike Kilby	119
Jon Sullivan	105
Jon Junivan	105

GOALTENDER MINUTE	S
Name	No.
Nick Patterson	4244
Matt Disher	1516
Tyler Carlson	1069
Kevin Croswell	953
Evan Kirk	809
GOALTENDER SAVES	
Name	No.
Nick Patterson	2667
Matt Disher	947
Tyler Carlson	650
Tyler Carlson Kevin Croswell	650 623

SWARM PLAYOFF CAREER RECORDS

GAMES PLAYED		ASSISTS		LOOSE BALLS		FORCED TURNOVERS	FORCED TURNOVERS				
	Name	No.	Name	No.	Name	No.	Name	No.	Name	Ν	
	Ryan Benesch	6	Ryan Benesch	20	Callum Crawford	33	Tyler Hass	8	Nick Patterson	2	
	Callum Crawford	6	Callum Crawford	19	Andrew Suitor	32	Jeff Gilbert	6	Tyler Carlson	1	
	Nick Patterson	5	Chad Culp	9	Ryan Benesch	29	Andrew Watt	4	Evan Kirk	1	
	Eric Pacey	5	Ryan Ward	6	Jordan MacIntosh	26	Dan Ball	4			
	Sean Pollock	5	Kevin Ross	6	Jeff Gilbert	25	Kevin Ross	3	GOALTENDER SAVES		
	Jon Sullivan	5	Kiel Matisz	5	Jon Sullivan	24	David Earl	3	Name	Ν	
	Noah Talbot	5	Jordan MacIntosh	5	Tyler Hass	23	Ryan Benesch	3	Nick Patterson	1	
	Andrew Watt	5	Sean Pollock	4	Travis Hill	23	Andrew Suitor	2			
	Tyler Hass	5	Nick Patterson	4	Ryan Sharp	22	Evan Kirk	2			
			Jay Card	4	Eric Pacey	21	Mitch Belisle	2			
	GOALS										
	Name	No.	POINTS		FACEOFF WINS		PENALTY MINUTES				
	Ryan Benesch	12	Name	No.	Name	No.	Name	No.			
	Callum Crawford	7	Ryan Benesch	32	Jordan MacIntosh	55	Andrew Suitor	33			
	Jordan MacIntosh	6	Callum Crawford	26	Travis Hill	22	Jon Sullivan	9			
	Kiel Matisz	5	Jordan MacIntosh	11	Andrew Suitor	16	Jamie Taylor	7			
	Shayne Jackson	5	Chad Culp	11	Jay Thorimbert	16	Tyler Hass	7			
	Sean Pollock	5	Kevin Ross	10	Mark Miyashita	11	Jeff Gilbert	6			
	Aaron Wilson	4	Kiel Matisz	10			David Earl	6			
	Corbyn Tao	4	Sean Pollock	9			Corbyn Tao	5			
	Jay Card	4	Ryan Ward	9			Joe Cinosky	5			
	Kevin Ross	4	Jay Card	8							

Shayne Jackson

No.

No.



SWARM SINGLE-SEASON RECORDS

GOALS			POINTS		
Ryan Benesch	46	2011	Callum Crawford	96	2010
Aaron Wilson	40	2010	Ryan Benesch	95	2011
Ryan Benesch	34	2013	Callum Crawford	95	2013
Ryan Ward	33	2008	Aaron Wilson	89	2010
Ryan Benesch	33	2012	Ryan Benesch	84	2013
Callum Crawford	32	2010	Ryan Benesch	83	2010
Dean Hill	32	2007	Callum Crawford	83	2012
Callum Crawford	32	2013	Andy Secore	76	2008
Kiel Matisz	29	2013	Ryan Ward	75	2007
Ryan Benesch	28	2010	Ryan Benesch	72	2012
Andy Secore	28	2008			
Kevin Ross	28	2012	LOOSE BALLS		
			Jordan MacIntosh	197	2013
ASSISTS			Jordan MacIntosh	153	2012
Callum Crawford	64	2010	Jay Thorimbert	152	2010
Callum Crawford	63	2013	Andrew Suitor	120	2012
Callum Crawford	58	2012	Ryan Cousins	108	2007
Ryan Benesch	55	2010	Travis Hill	108	2008
Ryan Ward	52	2007	Andrew Suitor	108	2011
Ryan Benesch	50	2013	David Earl	102	2013
Ryan Benesch	49	2011	Mark Miyashita	98	2007
Aaron Wilson	49	2010	Riley Kemp	94	2005
Andy Secore	48	2008			
Ryan Ward	47	2006			

PENALTY MINUTES			FACE-OFFS WON		
Travis Hill	86	2008	Jordan MacIntosh	241	2013
Andrew Suitor	74	2012	Jay Thorimbert	180	2010
Ryan Sharp	72	2008	Jordan MacIntosh	151	2012
Mike Kilby	56	2007	Mark Miyashita	129	2007
Rory Smith	47	2011	Travis Hill	104	2009
Sean Pollock	46	2010	D'Arcy Berthiaume	99	2005
Ryan Cousins	45	2005	Travis Hill	93	2007
Mike Kilby	45	2005	Travis Hill	81	2008
Andrew Suitor	44	2011	Mark Miyashita	80	2006
Tyler Hass	41	2013	Craig Conn	79	2005
FORCED TURNOVER	RS (OFFICIAL	SINCE 2011)	SAVES		
Jeff Gilbert	26	2012	SAVES Nick Patterson	598	2008
Jeff Gilbert Andrew Suitor		2012 2012		598 512	2008 2005
Jeff Gilbert Andrew Suitor Tyler Hass	26 25 23	2012 2012 2013	Nick Patterson		
Jeff Gilbert Andrew Suitor Tyler Hass Andrew Watt	26 25 23 21	2012 2012 2013 2012	Nick Patterson Matt Disher	512	2005
Jeff Gilbert Andrew Suitor Tyler Hass Andrew Watt Alex Crepinsek	26 25 23	2012 2012 2013	Nick Patterson Matt Disher Nick Patterson	512 497	2005 2011
Jeff Gilbert Andrew Suitor Tyler Hass Andrew Watt Alex Crepinsek Jeff Gilbert	26 25 23 21 18 16	2012 2012 2013 2012 2013 2013	Nick Patterson Matt Disher Nick Patterson Nick Patterson	512 497 459	2005 2011 2010
Jeff Gilbert Andrew Suitor Tyler Hass Andrew Watt Alex Crepinsek Jeff Gilbert Ryan Benesch	26 25 23 21 18 16 15	2012 2012 2013 2012 2013 2013 2013 2011	Nick Patterson Matt Disher Nick Patterson Nick Patterson Nick Patterson	512 497 459 430	2005 2011 2010 2007
Jeff Gilbert Andrew Suitor Tyler Hass Andrew Watt Alex Crepinsek Jeff Gilbert	26 25 23 21 18 16	2012 2012 2013 2012 2013 2013	Nick Patterson Matt Disher Nick Patterson Nick Patterson Nick Patterson Tyler Carlson	512 497 459 430 353	2005 2011 2010 2007 2013
Jeff Gilbert Andrew Suitor Tyler Hass Andrew Watt Alex Crepinsek Jeff Gilbert Ryan Benesch Jordan MacIntosh Joe Cinosky	26 25 23 21 18 16 15	2012 2012 2013 2012 2013 2013 2013 2011	Nick Patterson Matt Disher Nick Patterson Nick Patterson Tyler Carlson Nick Patterson	512 497 459 430 353 342	2005 2011 2010 2007 2013 2006
Jeff Gilbert Andrew Suitor Tyler Hass Andrew Watt Alex Crepinsek Jeff Gilbert Ryan Benesch Jordan MacIntosh	26 25 23 21 18 16 15 14	2012 2012 2013 2012 2013 2013 2013 2011 2012	Nick Patterson Matt Disher Nick Patterson Nick Patterson Tyler Carlson Nick Patterson Kevin Croswell	512 497 459 430 353 342 331	2005 2011 2010 2007 2013 2006 2009

SWARM ALL-TIME RECORDS VS. OPPONENTS

	REGULAR SEASON				PLAYOFFS													
	ROAD HOME		(OVERALL			ROAD			HOME			OVERALL					
	GP	W	L	GP	W	L	GP	W	L	GP	W	L	GP	W	L	GP	W	L
Buffalo	11	2	9	8	2	6	19	4	15	2	0	2	-	-	-	2	0	2
Calgary	8	3	5	5	2	3	13	5	8									
Colorado	7	4	3	9	3	6	16	7	9	1	1	0	-	-	-	1	1	0
Edmonton	5	2	3	5	3	2	10	5	5	-	-	-	1	0	1	1	0	1
Philadelphia	9	4	5	10	7	3	19	11	8									
Rochester	7	2	5	8	3	5	15	5	10	1	0	1	-	-	-	1	0	1
Toronto	6	3	3	5	3	2	11	6	5	1	1	0	-	-	-	1	1	0
Washington	9	4	5	7	7	0	16	11	5	1	0	1	1	0	1	2	0	2
(as Was.Stealth)	6	2	4	5	5	0	11	7	4	1	0	1	1	0	1	2	0	2
(as San Jose)	3	2	1	2	2	0	5	4	1									
Anaheim	1	1	0	1	0	1	2	1	1									
Arizona	1	0	1	1	1	0	2	1	1									
Boston	1	0	1	2	0	2	3	0	3									
Chicago	3	2	1	3	1	2	6	3	3									
Orlando	1	1	0	5	3	2	6	4	2	-	-	-	1	0	1	1	0	1
(as Orlando)	-	-	-	1	0	1	1	0	1									
(as NY Titans)	1	1	0	4	3	1	5	4	1	-	-	-	1	0	1	1	0	1
Portland	3	3	0	3	1	2	6	4	2									



SWARM ALL-TIME DRAFT HISTORY

2013 ENTRY	DRAFT	
Rd (overall)	Player Chosen	From
1(1)	Logan Schuss	Ohio State
1(2)	Jason Noble	Cornell
1 (4) 1 (7)	Cameron Flint Scott Jones	Denver UMBC
3 (21)	Reid Acton	Loyola
3 (23)	Zach Palmer	Johns Hopkins
4 (29)	Jordan Houtby	Detroit
5 (39)	Dominique Alexander	Ohio State
5 (42)	JJ Laforet	Stony Brook
6 (52)	Nicholas Jonas	Minnesota
2012 ENTRY Rd ^(overall)	DRAFT Player Chosen	From
1 (2)	Brock Sorensen	Ohio State University
1 (3)	Kiel Matisz	Robert Morris University
1 (4)	Shayne Jackson	Limestone College
1 (10)	Alex Crepinsek	Rochester Institute of Technology
3 (24)	Sam Bradman	Salisbury College
4 (37)	Tyler Tanguay	Adrian College
5 (42)	Bryan Campbell	Brock University
5 (46)	Matt Gibson	Yale University
6 (49)	Michael Teeter	Victoria, BC
6 (51)	Chris Cudmore	Mars Hill College
2011 ENTRY	DRAFT	
Rd (overall)	Player Chosen	From
1 (4)	Jordan McIntosh	Rochester Inst. of Tech.
1 (6)	Evan Kirk	Hobart College
2 (12)	Corbyn Tao	Robert Morris University
3 (19)	Jay Card	Hofstra University
3 (27)	David Earl	Notre Dame
4 (29)	Brian Karalunas	Villanova University
4 (31) 5 (39)	Patrick Smith Jeremy Boltus	Robert Morris University U.S. Military Academy
6 (48)	Todd Baxter	University of Denver
0 (10)	loud bakter	
	RSAL DRAFT (BOS)	
Rd (overall)	Player Chosen	
Rd ^(overall) 1 (3)	Player Chosen Anthony Cosmo	
Rd ^(overall) 1 (3) 1 (4)	Player Chosen Anthony Cosmo Josh Sanderson	
Rd ^(overall) 1 (3) 1 (4) 1 (9)	Player Chosen Anthony Cosmo Josh Sanderson Greg Downing	
Rd ^(overall) 1 (3) 1 (4) 1 (9) 2 (13)	Player Chosen Anthony Cosmo Josh Sanderson Greg Downing Mitch Belisle	
Rd ^(overall) 1 (3) 1 (4) 1 (9) 2 (13) 3 (22)	Player Chosen Anthony Cosmo Josh Sanderson Greg Downing Mitch Belisle Jason Duboe	
Rd ^(overall) 1 (3) 1 (4) 1 (9) 2 (13)	Player Chosen Anthony Cosmo Josh Sanderson Greg Downing Mitch Belisle	
Rd (overall) 1 (3) 1 (4) 1 (9) 2 (13) 3 (22) 4 (30) 5	Player Chosen Anthony Cosmo Josh Sanderson Greg Downing Mitch Belisle Jason Duboe Tyler Collins Pass	
Rd (overall) 1 (3) 1 (4) 1 (9) 2 (13) 3 (22) 4 (30) 5 2010 ENTRY	Player Chosen Anthony Cosmo Josh Sanderson Greg Downing Mitch Belisle Jason Duboe Tyler Collins Pass DRAFT	
Rd (overall) 1 (3) 1 (4) 1 (9) 2 (13) 3 (22) 4 (30) 5 2010 ENTRY Rd (overall)	Player Chosen Anthony Cosmo Josh Sanderson Greg Downing Mitch Belisle Jason Duboe Tyler Collins Pass DRAFT Player Chosen	From
Rd (overall) 1 (3) 1 (4) 1 (9) 2 (13) 3 (22) 4 (30) 5 2010 ENTRY Rd (overall) 1 (4)	Player Chosen Anthony Cosmo Josh Sanderson Greg Downing Mitch Belisle Jason Duboe Tyler Collins Pass DRAFT Player Chosen Andrew Suitor	Rochester Inst. of Tech.
Rd (overall) 1 (3) 1 (4) 1 (9) 2 (13) 3 (22) 4 (30) 5 2010 ENTRY Rd (overall) 1 (4) 2 (15)	Player Chosen Anthony Cosmo Josh Sanderson Greg Downing Mitch Belisle Jason Duboe Tyler Collins Pass DRAFT Player Chosen Andrew Suitor Scott Rodgers	Rochester Inst. of Tech. Univ. of Notre Dame
Rd (overall) 1 (3) 1 (4) 1 (9) 2 (13) 3 (22) 4 (30) 5 2010 ENTRY Rd (overall) 1 (4) 2 (15) 2 (18)	Player Chosen Anthony Cosmo Josh Sanderson Greg Downing Mitch Belisle Jason Duboe Tyler Collins Pass DRAFT Player Chosen Andrew Suitor Scott Rodgers Josh Gillam	Rochester Inst. of Tech. Univ. of Notre Dame Dartmouth College
Rd (overall) 1 (3) 1 (4) 1 (9) 2 (13) 3 (22) 4 (30) 5 2010 ENTRY Rd (overall) 1 (4) 2 (15) 2 (18) 3 (27)	Player Chosen Anthony Cosmo Josh Sanderson Greg Downing Mitch Belisle Jason Duboe Tyler Collins Pass DRAFT Player Chosen Andrew Suitor Scott Rodgers	Rochester Inst. of Tech. Univ. of Notre Dame Dartmouth College Cornell University
Rd (overall) 1 (3) 1 (4) 1 (9) 2 (13) 3 (22) 4 (30) 5 2010 ENTRY Rd (overall) 1 (4) 2 (15) 2 (18)	Player Chosen Anthony Cosmo Josh Sanderson Greg Downing Mitch Belisle Jason Duboe Tyler Collins Pass DRAFT Player Chosen Andrew Suitor Scott Rodgers Josh Gillam Ryan Hurley	Rochester Inst. of Tech. Univ. of Notre Dame Dartmouth College
Rd (overall) 1 (3) 1 (4) 2 (13) 3 (22) 4 (30) 5 2010 ENTRY Rd (overall) 1 (4) 2 (15) 2 (18) 3 (27) 5 (45) 6 (55)	Player Chosen Anthony Cosmo Josh Sanderson Greg Downing Mitch Belisle Jason Duboe Tyler Collins Pass DRAFT Player Chosen Andrew Suitor Scott Rodgers Josh Gillam Ryan Hurley John McClure Steve Waldeck	Rochester Inst. of Tech. Univ. of Notre Dame Dartmouth College Cornell University Dowling College
Rd (overall) 1 (3) 1 (4) 1 (9) 2 (13) 3 (22) 4 (30) 5 2010 ENTRY Rd (overall) 1 (4) 2 (15) 2 (18) 3 (27) 5 (45) 6 (55) 2010 DISPEE	Player Chosen Anthony Cosmo Josh Sanderson Greg Downing Mitch Belisle Jason Duboe Tyler Collins Pass DRAFT Player Chosen Andrew Suitor Scott Rodgers Josh Gillam Ryan Hurley John McClure Steve Waldeck RSAL DRAFT	Rochester Inst. of Tech. Univ. of Notre Dame Dartmouth College Cornell University Dowling College
Rd (overall) 1 (3) 1 (4) 1 (9) 2 (13) 3 (22) 4 (30) 5 2010 ENTRY Rd (overall) 1 (4) 2 (15) 2 (18) 3 (27) 5 (45) 6 (55) 2010 DISPEF Rd (overall)	Player Chosen Anthony Cosmo Josh Sanderson Greg Downing Mitch Belisle Jason Duboe Tyler Collins Pass DRAFT Player Chosen Andrew Suitor Scott Rodgers Josh Gillam Ryan Hurley John McClure Steve Waldeck RSAL DRAFT Player Chosen	Rochester Inst. of Tech. Univ. of Notre Dame Dartmouth College Cornell University Dowling College
Rd (overall) 1 (3) 1 (4) 1 (9) 2 (13) 3 (22) 4 (30) 5 2010 ENTRY Rd (overall) 1 (4) 2 (15) 2 (18) 3 (27) 5 (45) 6 (55) 2010 DISPEH Rd (overall) 1 (4)	Player Chosen Anthony Cosmo Josh Sanderson Greg Downing Mitch Belisle Jason Duboe Tyler Collins Pass DRAFT Player Chosen Andrew Suitor Scott Rodgers Josh Gillam Ryan Hurley John McClure Steve Waldeck RSAL DRAFT Player Chosen Roys Smith	Rochester Inst. of Tech. Univ. of Notre Dame Dartmouth College Cornell University Dowling College
Rd (overall) 1 (3) 1 (4) 1 (9) 2 (13) 3 (22) 4 (30) 5 2010 ENTRY Rd (overall) 1 (4) 2 (15) 2 (18) 3 (27) 5 (45) 6 (55) 2010 DISPEF Rd (overall) 1 (4) 2 (14)	Player Chosen Anthony Cosmo Josh Sanderson Greg Downing Mitch Belisle Jason Duboe Tyler Collins Pass DRAFT Player Chosen Andrew Suitor Scott Rodgers Josh Gillam Ryan Hurley John McClure Steve Waldeck CSAL DRAFT Player Chosen Rory Smith Tim O'Brien	Rochester Inst. of Tech. Univ. of Notre Dame Dartmouth College Cornell University Dowling College
Rd (overall) 1 (3) 1 (4) 1 (9) 2 (13) 3 (22) 4 (30) 5 2010 ENTRY Rd (overall) 1 (4) 2 (15) 2 (18) 3 (27) 5 (45) 6 (55) 2010 DISPEH Rd (overall) 1 (4)	Player Chosen Anthony Cosmo Josh Sanderson Greg Downing Mitch Belisle Jason Duboe Tyler Collins Pass DRAFT Player Chosen Andrew Suitor Scott Rodgers Josh Gillam Ryan Hurley John McClure Steve Waldeck RSAL DRAFT Player Chosen Roys Smith	Rochester Inst. of Tech. Univ. of Notre Dame Dartmouth College Cornell University Dowling College
Rd (overall) 1 (3) 1 (4) 1 (9) 2 (13) 3 (22) 4 (30) 5 2010 ENTRY Rd (overall) 1 (4) 2 (15) 2 (18) 3 (27) 5 (45) 6 (55) 2010 DISPEER Rd (overall) 1 (4) 2 (14) 3 (24) 4 (36)	Player Chosen Anthony Cosmo Josh Sanderson Greg Downing Mitch Belisle Jason Duboe Tyler Collins Pass DRAFT Player Chosen Andrew Suitor Scott Rodgers Josh Gillam Ryan Hurley John McClure Steve Waldeck RSAL DRAFT Player Chosen Rory Smith Tim O'Brien Matt Bocklet Pass	Rochester Inst. of Tech. Univ. of Notre Dame Dartmouth College Cornell University Dowling College
Rd (overall) 1 (3) 1 (4) 1 (9) 2 (13) 3 (22) 4 (30) 5 2010 ENTRY Rd (overall) 1 (4) 2 (15) 2 (18) 3 (27) 5 (45) 6 (55) 2010 DISPEI Rd (overall) 1 (4) 2 (14) 3 (24) 4 (36) 2009 ENTRY	Player Chosen Anthony Cosmo Josh Sanderson Greg Downing Mitch Belisle Jason Duboe Tyler Collins Pass DRAFT Player Chosen Andrew Suitor Scott Rodgers Josh Gillam Ryan Hurley John McClure Steve Waldeck RSAL DRAFT Player Chosen Rory Smith Tim O'Brien Matt Bocklet Pass DRAFT	Rochester Inst. of Tech. Univ. of Notre Dame Dartmouth College Cornell University Dowling College Stony Brook Univ.
Rd (overall) 1 (3) 1 (4) 1 (9) 2 (13) 3 (22) 4 (30) 5 2010 ENTRY Rd (overall) 1 (4) 2 (15) 2 (18) 3 (27) 5 (45) 6 (55) 2010 DISPEI Rd (overall) 1 (4) 2 (14) 3 (24) 4 (36) 2009 ENTRY Rd (overall)	Player Chosen Anthony Cosmo Josh Sanderson Greg Downing Mitch Belisle Jason Duboe Tyler Collins Pass DRAFT Player Chosen Andrew Suitor Scott Rodgers Josh Gillam Ryan Hurley John McClure Steve Waldeck CSAL DRAFT Player Chosen Rory Smith Tim O'Brien Matt Bocklet Pass DRAFT Player Chosen	Rochester Inst. of Tech. Univ. of Notre Dame Dartmouth College Cornell University Dowling College Stony Brook Univ.
Rd (overall) 1 (3) 1 (4) 1 (9) 2 (13) 3 (22) 4 (30) 5 2010 ENTRY Rd (overall) 1 (4) 2 (15) 2 (18) 3 (27) 5 (45) 6 (55) 2010 DISPEF Rd (overall) 1 (4) 2 (14) 3 (24) 4 (36) 2009 ENTRY Rd (overall) 1 (3)	Player Chosen Anthony Cosmo Josh Sanderson Greg Downing Mitch Belisle Jason Duboe Tyler Collins Pass DRAFT Player Chosen Andrew Suitor Scott Rodgers Josh Gillam Ryan Hurley John McClure Steve Waldeck RSAL DRAFT Player Chosen Rory Smith Tim O'Brien Matt Bocklet Pass DRAFT Player Chosen Zach Greer	Rochester Inst. of Tech. Univ. of Notre Dame Dartmouth College Cornell University Dowling College Stony Brook Univ. From Bryant University
Rd (overall) 1 (3) 1 (4) 2 (13) 3 (22) 4 (30) 5 2010 ENTRY Rd (overall) 1 (4) 2 (15) 2 (18) 3 (27) 5 (45) 6 (55) 2010 DISPEE Rd (overall) 1 (4) 2 (14) 3 (27) 5 (45) 6 (55) 2010 DISPEE Rd (overall) 1 (4) 3 (24) 4 (36)	Player Chosen Anthony Cosmo Josh Sanderson Greg Downing Mitch Belisle Jason Duboe Tyler Collins Pass DRAFT Player Chosen Andrew Suitor Scott Rodgers Josh Gillam Ryan Hurley John McClure Steve Waldeck RSAL DRAFT Player Chosen Rory Smith Tim O'Brien Matt Bocklet Pass DRAFT Player Chosen Zach Greer Kevin Colleluori	Rochester Inst. of Tech. Univ. of Notre Dame Dartmouth College Cornell University Dowling College Stony Brook Univ. From Bryant University Colgate University
Rd (overall) 1 (3) 1 (4) 1 (9) 2 (13) 3 (22) 4 (30) 5 2010 ENTRY Rd (overall) 1 (4) 2 (15) 2 (18) 3 (27) 5 (45) 6 (55) 2010 DISPEE Rd (overall) 1 (4) 2 (14) 3 (24) 4 (36) 2009 ENTRY Rd (0verall) 1 (3) 4 (36) 5 (44)	Player Chosen Anthony Cosmo Josh Sanderson Greg Downing Mitch Belisle Jason Duboe Tyler Collins Pass DRAFT Player Chosen Andrew Suitor Scott Rodgers Josh Gillam Ryan Hurley John McClure Steve Waldeck ESAL DRAFT Player Chosen Rory Smith Tim O'Brien Matt Bocklet Pass DRAFT Player Chosen Zach Greer Kevin Colleluori Cody Johnson	Rochester Inst. of Tech. Univ. of Notre Dame Dartmouth College Cornell University Dowling College Stony Brook Univ. From Bryant University Colgate University Onondaga C.C.
Rd (overall) 1 (3) 1 (4) 2 (13) 3 (22) 4 (30) 5 2010 ENTRY Rd (overall) 1 (4) 2 (15) 2 (18) 3 (27) 5 (45) 6 (55) 2010 DISPEE Rd (overall) 1 (4) 2 (14) 3 (27) 5 (45) 6 (55) 2010 DISPEE Rd (overall) 1 (4) 3 (24) 4 (36)	Player Chosen Anthony Cosmo Josh Sanderson Greg Downing Mitch Belisle Jason Duboe Tyler Collins Pass DRAFT Player Chosen Andrew Suitor Scott Rodgers Josh Gillam Ryan Hurley John McClure Steve Waldeck RSAL DRAFT Player Chosen Rory Smith Tim O'Brien Matt Bocklet Pass DRAFT Player Chosen Zach Greer Kevin Colleluori	Rochester Inst. of Tech. Univ. of Notre Dame Dartmouth College Cornell University Dowling College Stony Brook Univ. From Bryant University Colgate University
Rd (overall) 1 (3) 1 (4) 1 (9) 2 (13) 3 (22) 4 (30) 5 2010 ENTRY Rd (overall) 1 (4) 2 (15) 2 (18) 3 (27) 5 (45) 6 (55) 2010 DISPEF Rd (overall) 1 (4) 2 (14) 3 (24) 4 (36) 2009 ENTRY Rd (overall) 1 (3) 4 (36) 5 (44) 6 (54) 2009 DISPEF	Player Chosen Anthony Cosmo Josh Sanderson Greg Downing Mitch Belisle Jason Duboe Tyler Collins Pass DRAFT Player Chosen Andrew Suitor Scott Rodgers Josh Gillam Ryan Hurley John McClure Steve Waldeck RSAL DRAFT Player Chosen Rory Smith Tim O'Brien Matt Bocklet Pass DRAFT Player Chosen Zach Greer Kevin Colleluori Cody Johnson Matt Kelly RSAL DRAFT	Rochester Inst. of Tech. Univ. of Notre Dame Dartmouth College Cornell University Dowling College Stony Brook Univ. From Bryant University Colgate University Onondaga C.C.
Rd (overall) 1 (3) 1 (4) 1 (3) 2 (13) 3 (22) 4 (30) 5 2010 ENTRY Rd (overall) 1 (4) 2 (15) 2 (18) 3 (27) 5 (45) 6 (55) 2010 DISPEI Rd (overall) 1 (4) 2 (14) 3 (24) 4 (36) 2009 ENTRY Rd (overall) 1 (3) 4 (36) 5 (44) 6 (54) 2009 DISPEI Rd (overall)	Player Chosen Anthony Cosmo Josh Sanderson Greg Downing Mitch Belisle Jason Duboe Tyler Collins Pass DRAFT Player Chosen Andrew Suitor Scott Rodgers Josh Gillam Ryan Hurley John McClure Steve Waldeck RSAL DRAFT Player Chosen Rory Smith Tim O'Brien Matt Bocklet Pass DRAFT Player Chosen Zach Greer Kevin Colleluori Cody Johnson Matt Kelly RSAL DRAFT Player Chosen	Rochester Inst. of Tech. Univ. of Notre Dame Dartmouth College Cornell University Dowling College Stony Brook Univ. From Bryant University Colgate University Onondaga C.C.
Rd (overall) 1 (3) 1 (4) 1 (3) 2 (13) 3 (22) 4 (30) 5 2010 ENTRY Rd (overall) 1 (4) 2 (15) 2 (18) 3 (27) 5 (45) 6 (55) 2010 DISPEI Rd (overall) 1 (4) 2 (14) 3 (24) 4 (36) 2009 ENTRY Rd (overall) 1 (3) 4 (36) 5 (44) 6 (54) 2009 DISPEI Rd (overall) 1 (3)	Player Chosen Anthony Cosmo Josh Sanderson Greg Downing Mitch Belisle Jason Duboe Tyler Collins Pass DRAFT Player Chosen Andrew Suitor Scott Rodgers Josh Gillam Ryan Hurley John McClure Steve Waldeck Stack DRAFT Player Chosen Rory Smith Tim O'Brien Matt Bocklet Pass DRAFT Player Chosen Zach Greer Kevin Colleluori Cody Johnson Matt Kelly Stack DRAFT Player Chosen Zach Greer Kevin Colleluori Cody Johnson Matt Kelly	Rochester Inst. of Tech. Univ. of Notre Dame Dartmouth College Cornell University Dowling College Stony Brook Univ. From Bryant University Colgate University Onondaga C.C.
Rd (overall) 1 (3) 1 (4) 1 (3) 2 (13) 3 (22) 4 (30) 5 2010 ENTRY Rd (overall) 1 (4) 2 (15) 2 (18) 3 (27) 5 (45) 6 (55) 2010 DISPEI Rd (overall) 1 (4) 2 (14) 3 (24) 4 (36) 2009 ENTRY Rd (overall) 1 (3) 4 (36) 5 (44) 6 (54) 2009 DISPEI Rd (overall)	Player Chosen Anthony Cosmo Josh Sanderson Greg Downing Mitch Belisle Jason Duboe Tyler Collins Pass DRAFT Player Chosen Andrew Suitor Scott Rodgers Josh Gillam Ryan Hurley John McClure Steve Waldeck RSAL DRAFT Player Chosen Rory Smith Tim O'Brien Matt Bocklet Pass DRAFT Player Chosen Zach Greer Kevin Colleluori Cody Johnson Matt Kelly RSAL DRAFT Player Chosen	Rochester Inst. of Tech. Univ. of Notre Dame Dartmouth College Cornell University Dowling College Stony Brook Univ. From Bryant University Colgate University Onondaga C.C.

2008 ENTRY DRAFT

Player Chosen
Andrew Watt
Kevin Buchanan
Joe Cinosky
Tom Michaelsen
Ricky Pages
Justin Haworth
Bruce Bickford

2008 DISPERSAL DRAFT (CHI)

Rd (overall) Player Chosen 1 (10) **Kevin Fines** 2 (20) Drew Candy

2008 DISPERSAL DRAFT (AZ) Rd (overall) **Player Chosen**

1 (11) Chris McKay 2 (24

Z (Z4)	Brad Dairon
2007 ENTR	Y DRAFT

Rd (overall)	Player Chosen
1 (9)	Justin Norbraten
2 (18)	Brandon Swamp
2 (23)	Marc Jackson
2 (27)	Chris Courtney
4 (51)	Angus Goodleaf
5 (60)	Brad Favero
6 (79)	Mike Paul

2007 DISPERSAL DRAFT

Rd (overall)	Player Chosen
1 (5)	Andy Secore
1 (8)	Ryan Avery
2 (17)	Mike Grimes
3 (32)	Mark Tinning
2006 ENTRY	DRAFT
Rd (overall)	Player Chosen
3 (30)	Tyler Haas
3 (31)	Kevin Crosswell
4 (44)	Kevin Milkowski
5 (57)	Andrew Witt
5 (63)	Dave Ellis
6 (70)	Huey Johnson
2005 ENTRY	DRAFT

Kd (overall)	Player Chosen
2 (17)	Nolan Heavenor
4 (37)	Nate Andres
4 (38)	Tyler Perry
5 (48)	Dean Hill
6 (59)	Mike Leong

2005 DISPERSAL DRAFT

Rd (overall) **Player Chosen** 1 (4) Bruce Murray 2 (15) Ryan Powell

2004 EXPANSION DRAFT Sel

1

2

3 4

5

6

7

8

9

10

ection	Player Chosen
	Cam Bergman
	Sean Pollock
	Jason Clark
	Matt King
	Curtis Smith
	Shawn Nadelen
	John Harasym
	Dan Teat
	Rusty Kruger
	Bruce Alexander

2004 ENTRY DRAFT R

Rd (overall)	Player Chosen
1 (6)	Ryder Bateman
2 (10)	Scott Campbell
5 (44)	Kyle Ross Port
6 (55)	Mike Attwood

From
Robert Morris College
Ohio State University
University of Maryland
St. John's University
Ohio State University
Limestone College
Drexel University

1(6)

From **Bellarmine University** SUNY Potsdam Whitby, ON

Six Nations, ON

Canisius College

Burnaby, BC

New Westminster, BC From Victoria, BC Port Coguitlam, BC

Victoria, BC New Westminster, BC Six Nations, ON Six Nations, ON From

Limestone College Whitby, ON Whitby, ON Spartan, ON Surrey, BC

2004 DISPERSAL DRAFT Rd (overall) **Player Chosen** 1(1) Craig Conn Nick Patterson 2 (11) D'Arcy Berthiume

From Anaheim Storm Arizona Sting Buffalo Bandits **Calgary Roughnecks** Colorado Mammoth Philadelphia Wings Rochester Knighthawks San Jose Stealth Toronto Rock

> From Victoria, BC Brooklin, ON Coquitlam, BC St. Catharines, ON

> Vancouver Ravens

SWARM'S COACHING HISTORY

Regular Season			c
Coach		L	Season
Simpson, Mike	5	11	2005
Mueller, Adam	8	8	2006
Jacobs, Duane	9	7	2007
Jacobs, Duane	10	6	2008
Jacobs, Duane	6	10	2009
Total	25	23	
Lines, Mike	5	11	2010
Lines, Mike	8	8	2011
Lines, Mike	3	3	2012
Total	16	22	
Sullivan, Joe	6	4	2012
Sullivan, Joe	7	9	2013
Total	13	13	
Grand Total	67	77	
Grand Total Playoffs	67	77	
	67 W	77 L	Season
Playoffs			Season 2006
Playoffs Coach	W	L	
Playoffs Coach Mueller, Adam	W 0	L	2006
Playoffs Coach Mueller, Adam Jacobs, Duane	W 0 0	L 1 1	2006 2007
Playoffs Coach Mueller, Adam Jacobs, Duane Jacobs, Duane	W 0 0 0	L 1 1 1	2006 2007
Playoffs Coach Mueller, Adam Jacobs, Duane Jacobs, Duane Total	W 0 0 0 0	L 1 1 1 2	2006 2007 2008
Playoffs Coach Mueller, Adam Jacobs, Duane Jacobs, Duane Total Lines, Mike	W 0 0 0 0 0	L 1 1 1 2 1	2006 2007 2008 2010
Playoffs Coach Mueller, Adam Jacobs, Duane Jacobs, Duane Total Lines, Mike Lines, Mike	W 0 0 0 0 0 0 0	L 1 1 1 2 1 1	2006 2007 2008 2010
Playoffs Coach Mueller, Adam Jacobs, Duane Jacobs, Duane Total Lines, Mike Lines, Mike Total	W 0 0 0 0 0 0 0 0 0 0	L 1 1 2 1 1 2	2006 2007 2008 2010 2011
Playoffs Coach Mueller, Adam Jacobs, Duane Jacobs, Duane Total Lines, Mike Lines, Mike Total Sullivan, Joe	W 0 0 0 0 0 0 0 0 0 0 1	L 1 1 2 1 1 2 1 2 1	2006 2007 2008 2010 2011 2012

www.nll.com

2 (14)

3 (25)

Tim Campeau

Bruce Alexander

PHILADELPHIA WINGS

Wells Fargo Center • 3601 South Broad Street • Philadelphia, PA 19148 • Phone: 215-389-9464 • www.wingslax.com

TEAM DIRECTORY

President/Owner:	Michael French
Co-Owners:	Brad Brewster, Ted Goldthorpe
Chief Operating Officer:	Rich Lisk
General Manager:	Johnny Mouradian
Head Coach:	Blane Harrison
Assistant Coaches:	Jim Milligan, Thomas Hajek
Athletic Trainer:	
Director of Marketing:	Nikki Varoutsos
Media Relations:	Bryan McIntyre
Phone:	
E-Mail:	bmcintyre@comcast-spectacor.com
Broadcast Partners:	Comcast SportsNet (TV), NLL on YouTube (Online)

TEAM INFORMATION

Home Arena/Seating Capacity	Wells Fargo Center/12,096
NLL Team Established	
Colors	Red, Grey and White

2014 Schedule

12/28/2013 - Philadelphia @ Buffalo 1/11/2014 - Philadelphia @ Rochester 1/12/2014 - Buffalo @ Philadelphia 1/18/2014 - Minnesota @ Philadelphia 1/19/2014 - Philadelphia @ Minnesota 2/1/2014 - Vancouver @ Philadelphia 2/7/2014 - Philadelphia @ Toronto 2/8/2014 - Edmonton @ Philadelphia 2/15/2014 - Philadelphia @ Buffalo 2/23/2014 - Minnesota @ Philadelphia 3/8/2014 - Philadelphia @ Rochester 3/16/2014 - Rochester @ Philadelphia 3/22/2014 - Toronto @ Philadelphia 3/29/2014 - Philadelphia @ Colorado 4/4/2014 - Calgary @ Philadelphia 4/12/2014 - Philadelphia @ Toronto 4/19/2014 - Philadelphia @ Vancouver 4/26/2014 - Colorado @ Philadelphia

2013 Results Regular Season Record: 7-9 • Playoffs: 0-1

1/11/2013 - Buffalo 8 @ Philadelphia 13 1/19/2013 - Philadelphia 8 @ Toronto 7 1/26/2013 - Philadelphia 13 @ Buffalo 14 1/27/2013 - Calgary 16 @ Philadelphia 8 2/8/2013 - Rochester 20 @ Philadelphia 10 2/23/2013 - Philadelphia 10 @ Rochester 8 2/24/2013 - Colorado 12 @ Philadelphia 14 3/1/2013 - Philadelphia 11 @ Buffalo 10 3/9/2013 - Washington 16 @ Philadelphia 10 3/16/2013 - Toronto 13 @ Philadelphia 8 3/29/2013 - Philadelphia 11 @ Minnesota 20 3/30/2013 - Philadelphia 9 @ Colorado 10 4/6/2013 - Philadelphia 7 @ Rochester 14 4/7/2013 - Minnesota 13 @ Philadelphia 15 4/13/2013 - Toronto 9 @ Philadelphia 10 4/20/2013 - Philadelphia 13 @ Washington 17 4/27/2013 - Philadelphia 8 @ Rochester 10*

* -- Playoff Game



Johnny Mouradian General Manager



Blane Harrison Head Coach



Bryan McIntyre Media Relations

WINGS 2013 REGULAR SEASON STATISTICS

#	Name	GP	G	A	PTS	PIM	PPG	SHG	S	SOG	SOFF	LB	TO	FT	FO	FOW	FOL	F0%
10	Kevin Crowley	16	34	38	72	7	9	1	263	189	74	64	32	7	0	0	0	0.0
26	Drew Westervelt	16	30	29	59	25	7	3	149	110	39	60	28	2	0	0	0	0.0
27	Kevin Buchanan	16	16	38	54	6	2	1	112	77	35	57	28	2	4	4	0	100.0
71	Kevin Ross	16	20	33	53	20	9	2	162	121	41	62	29	12	0	0	0	0.0
44	Jordan Hall	15	14	28	42	12	5	0	90	62	28	78	13	1	0	0	0	0.0
9	Paul Rabil	16	17	21	38	18	1	2	139	111	28	60	40	7	15	4	11	26.7
17	Brodie Merrill	14	10	16	26	16	1	4	41	34	7	123	12	11	0	0	0	0.0
2	Brendan Mundorf	6	8	14	22	2	4	1	61	38	23	19	13	0	0	0	0	0.0
11	Joel White	16	2	10	12	17	0	0	15	12	3	87	4	16	4	2	2	50.0
81	Kyle Hartzell	16	4	7	11	6	0	0	17	13	4	80	9	14	3	0	3	0.0
22	Ned Crotty	16	3	7	10	13	0	0	19	15	4	53	15	2	0	0	0	0.0
7	Kyle Sweeney	9	2	5	7	4	0	0	5	5	0	37	3	7	2	1	1	50.0
19	Mike McLellan	11	3	4	7	0	0	0	23	14	9	8	7	1	0	0	0	0.0
5	Mike Manley	15	2	4	6	26	0	0	4	4	0	67	8	6	0	0	0	0.0
3	Ethan Farrell	5	3	2	5	2	0	0	11	9	2	12	2	1	0	0	0	0.0
36	Brandon Miller	13	0	5	5	12	0	0	1	1	0	9	10	1	0	0	0	0.0
8	Steve Holmes	15	0	4	4	11	0	0	4	4	0	44	7	6	0	0	0	0.0
21	Jeff Reynolds	11	1	2	3	6	0	0	3	3	0	97	9	4	206	126	80	61.2
4	CJ Costabile	13	0	2	2	10	0	0	5	4	1	45	8	2	104	42	62	40.4
25	Pat Heim	14	1	1	2	0	0	0	7	6	1	33	2	10	85	24	61	28.2
13	Brett Manney	13	0	1	1	8	0	0	2	0	2	39	4	7	0	0	0	0.0
20	Jim Forsythe	3	0	0	0	14	0	0	0	0	0	5	0	0	0	0	0	0.0
15	Brian Tueber	1	0	0	0	0	0	0	0	0	0	1	0	0	0	0	0	0.0
6	Rob Campbell	1	0	0	0	5	0	0	1	1	0	9	0	0	0	0	0	0.0
31	Kevin Croswell	2	0	0	0	0	0	0	0	0	0	2	0	0	0	0	0	0.0
39	Alex Fortier	1	0	0	0	0	0	0	0	0	0	0	0	0	0	0	0	0.0
4	Will Harrington	1	0	0	0	0	0	0	0	0	0	0	0	0	0	0	0	0.0
55	Chad Wiedmaier	9	0	0	0	2	0	0	0	0	0	7	1	2	1	0	1	0.0
41	John McFadyen	2	0	0	0	0	0	0	0	0	0	1	1	0	0	0	0	0.0
31	Angus Dineley	4	0	0	0	0	0	0	0	0	0	5	0	3	0	0	0	0.0
99	Brandon Francis	2	0	0	0	18	0	0	1	1	0	2	1	0	13	5	8	38.5

GOALTENDER

#	Name	GP	MIN	W	L	SOG	GA	GAA	SV	SV%
36	Brandon Miller	15	831:51	7	8	724	168	12.12	556	.768
31	Kevin Croswell	9	33:13	0	0	35	11	19.87	24	.686
39	Alex Fortier	1	0:00	0	0	0	0	0.00	0	.000
31	Angus Dineley	7	98:09	0	1	76	26	15.89	50	.658

WINGS 2013 PLAYOFF STATISTICS

#	Name	GP	G	Α	PTS	PIM	PPG	SHG	S	SOG	SOFF	LB	TO	FT	FO	FOW	FOL	F0%
26	Drew Westervelt	1	2	2	4	2	0	1	12	10	2	3	1	0	0	0	0	0.0
2	Brendan Mundorf	1	2	1	3	0	0	0	9	4	5	8	1	1	0	0	0	0.0
27	Kevin Buchanan	1	1	2	3	0	0	0	5	3	2	3	1	0	0	0	0	0.0
17	Brodie Merrill	1	0	2	2	0	0	0	3	2	1	4	0	0	0	0	0	0.0
21	Jeff Reynolds	1	1	1	2	2	0	0	1	1	0	6	0	0	21	16	5	76.2
10	Kevin Crowley	1	2	0	2	2	1	0	15	7	8	7	4	1	0	0	0	0.0
44	Jordan Hall	1	0	1	1	0	0	0	9	4	5	4	1	1	0	0	0	0.0
11	Joel White	1	0	1	1	0	0	0	0	0	0	6	0	0	0	0	0	0.0
36	Brandon Miller	1	0	1	1	0	0	0	0	0	0	0	0	0	0	0	0	0.0
7	Kyle Sweeney	1	0	1	1	0	0	0	0	0	0	0	0	0	1	0	1	0.0
71	Kevin Ross	1	0	1	1	0	0	0	6	3	3	7	2	0	0	0	0	0.0
9	Paul Rabil	1	0	1	1	2	0	0	4	2	2	6	2	0	0	0	0	0.0
81	Kyle Hartzell	1	0	0	0	0	0	0	0	0	0	1	0	1	0	0	0	0.0
55	Chad Wiedmaier	1	0	0	0	0	0	0	0	0	0	0	0	0	0	0	0	0.0
5	Mike Manley	1	0	0	0	0	0	0	0	0	0	5	1	0	0	0	0	0.0
13	Brett Manney	1	0	0	0	0	0	0	0	0	0	1	0	0	0	0	0	0.0
25	Pat Heim	1	0	0	0	0	0	0	0	0	0	1	0	0	0	0	0	0.0
22	Ned Crotty	1	0	0	0	2	0	0	0	0	0	0	0	0	0	0	0	0.0
19	Mike McLellan	1	0	0	0	0	0	0	2	1	1	0	0	0	0	0	0	0.0

GOALTENDER

#	Name	GP	MIN	W	L	SOG	GA	GAA	SV	SV%	
36	Brandon Miller	1	60:00	0	1	38	10	10.00	28	.737	
31	Angus Dineley	1	0:00	0	0	0	0	0.00	0	.000	





WINGS REGULAR SEASON CAREER RECORDS

GAMES PLAYED		ASSISTS		LOOSE BALLS
Name	No.	Name	No.	Name
Dallas Eliuk	168	Tom Marechek	374	Peter Jacobs
Tom Marechek	146	Jake Bergey	301	Dallas Eliuk
Peter Jacobs	146	Kevin Finneran	283	Geoff Snider
Jake Bergey	133	Dan Marohl	215	Tom Marechek
Thomas Hajek	120	Keith Cromwell	181	Kyle Sweeney
Kevin Finneran	110	Jeff Ratcliffe	152	Thomas Hajek
Kyle Sweeney	108	Drew Westervelt	138	Jake Bergey
Jeff Ratcliffe	107	Gary Gait	102	Kevin Finneran
Keith Cromwell	89	Geoff Snider	99	Jeff Ratcliffe
Brandon Miller	87	Athan lannucci	99	Rob Van Beek
GOALS		POINTS		FACEOFF WINS
GOALS Name	No.	POINTS Name	No.	FACEOFF WINS Name
	No. 399		No. 773	
Name		Name		Name
Name Tom Marechek	399	Name Tom Marechek	773	Name Peter Jacobs
Name Tom Marechek Jake Bergey	399 256	Name Tom Marechek Jake Bergey	773 557	Name Peter Jacobs Geoff Snider
Name Tom Marechek Jake Bergey Jeff Ratcliffe	399 256 228	Name Tom Marechek Jake Bergey Kevin Finneran	773 557 475	Name Peter Jacobs Geoff Snider Jeff Reynolds
Name Tom Marechek Jake Bergey Jeff Ratcliffe Kevin Finneran	399 256 228 192	Name Tom Marechek Jake Bergey Kevin Finneran Jeff Ratcliffe	773 557 475 380	Name Peter Jacobs Geoff Snider Jeff Reynolds Scott Gabrielsen
Name Tom Marechek Jake Bergey Jeff Ratcliffe Kevin Finneran Drew Westervelt	399 256 228 192 164	Name Tom Marechek Jake Bergey Kevin Finneran Jeff Ratcliffe Dan Marohl	773 557 475 380 306	Name Peter Jacobs Geoff Snider Jeff Reynolds Scott Gabrielsen Chris Flynn
Name Tom Marechek Jake Bergey Jeff Ratcliffe Kevin Finneran Drew Westervelt Athan lannucci	399 256 228 192 164 153	Name Tom Marechek Jake Bergey Kevin Finneran Jeff Ratcliffe Dan Marohl Drew Westervelt	773 557 475 380 306 302	Name Peter Jacobs Geoff Snider Jeff Reynolds Scott Gabrielsen Chris Flynn Jamie Hanford
Name Tom Marechek Jake Bergey Jeff Ratcliffe Kevin Finneran Drew Westervelt Athan Iannucci Gary Gait	399 256 228 192 164 153 150	Name Tom Marechek Jake Bergey Kevin Finneran Jeff Ratcliffe Dan Marohl Drew Westervelt Keith Cromwell	773 557 475 380 306 302 275	Name Peter Jacobs Geoff Snider Jeff Reynolds Scott Gabrielsen Chris Flynn Jamie Hanford Paul Cantabene

GAMES PLAYED		ASSISTS		LOOSE BALLS		FORCED TURNOVER	RS
Name	No.	Name	No.	Name	No.	Name	1
Dallas Eliuk	20	Kevin Finneran	49	Dallas Eliuk	155	Jeff Reynolds	2
Kevin Finneran	17	Tom Marechek	46	Kevin Finneran	88		
Tom Marechek	15	Gary Gait	20	Tom Marechek	80	PENALTY MINUTES	
Billy Miller	15	John Nostrant	17	Chris Flynn	72	Name	1
Scott Gabrielsen	15	Jake Bergey	17	Scott Gabrielsen	70	Steve Govett	2
Chris Flynn	14	Scott Gabrielsen	16	Billy Miller	68	Paul Deniken	1
Brian Voelker	14	Jim Rogers	14	Peter Jacobs	53	Gary Martin	1
Jim Rogers	11	Paul Deniken	14	Brian Voelker	50	Brian Voelker	1
Chris Bates	11	Dallas Eliuk	13	Matt Ogelsby	47	Billy Miller	1
John Nostrant	11	Billy Miller	13	John McEvoy	46	Fred Jenner	1
		·				Rob Shek	1
GOALS		POINTS		FACEOFF WINS		Tom Marechek	1
Name	No.	Name	No.	Name	No.	Tom Ryan	9
Gary Gait	35	Kevin Finneran	76	Chris Flynn	90	John Nostrant	ç
Kevin Finneran	27	Tom Marechek	69	Scott Gabrielsen	88		
Tom Marechek	23	Gary Gait	55	Peter Jacobs	86	GOALTENDER MINU	JTES
Paul Deniken	21	Paul Deniken	35	Jeff Reynolds	40	Name	1
Paul Gait	18	Jake Bergey	30	Jamie Hanford	29	Dallas Eliuk	1
Steve Govett	15	Paul Gait	30	Geoff Snider	28	Brandon Miller	1
Jake Bergey	13	Billy Miller	24				
Chris Flynn	12	John Nostrant	24			GOALTENDER SAVE	S
Billy Miller	11	Chris Flynn	23			Name	1
		Steve Govett	23			Dallas Eliuk	7

PENALTY MINUTES		GOALTENDER MINUTES
Name	No.	Name
Thomas Hajek	390	Dallas Eliuk
Geoff Snider	297	Brandon Miller
Rob Van Beek	180	Matt Roik
Tom Marechek	178	Rob Blasdell
Jeff Ratcliffe	134	Andrew Piazza
Jake Bergey	122	Nick Schroeder
Taylor Wray	118	Chris Sanderson
Bryan Barrett	118	Erik Miller
Tom Phair	116	Jay Preece
Andrew Guindon	115	Ken Montour
Steve Govett	115	
		GOALTENDER SAVES
FORCED TURNOVERS		Name
Name	No.	Dallas Eliuk
Brett Manney	37	Brandon Miller
Steve Holmes	34	Matt Roik
Brodie Merrill	27	Rob Blasdell
Max Seibald	21	Andrew Piazza
Taylor Wray	17	Nick Schroeder
Patrick Heim	16	Chris Sanderson
Joel White	16	Erik Miller
Kevin Crowley	16	Jay Preece
Paul Dawson	15	Kurtis Wagar
Kyle Sweeney	15	
David Brock	15	

No.

No.

No.

No.

No.

ıllas Eliuk	8124
andon Miller	4337
att Roik	1553
b Blasdell	1129
ndrew Piazza	679
ck Schroeder	593
iris Sanderson	440
ik Miller	148
y Preece	110
n Montour	102
DALTENDER SAVES	
ALIENDEN SAVES	
ame	No.
	No. 5372
ame	
ame Illas Eliuk	5372
ame Illas Eliuk andon Miller	5372 2832
ame Illas Eliuk andon Miller att Roik	5372 2832 944
ame Illas Eliuk andon Miller att Roik Ib Blasdell	5372 2832 944 738
ame Illas Eliuk andon Miller att Roik Ib Blasdell Idrew Piazza	5372 2832 944 738 410
ame Illas Eliuk andon Miller att Roik Ib Blasdell Idrew Piazza ck Schroeder	5372 2832 944 738 410 327
ame Illas Eliuk andon Miller att Roik Ib Blasdell Idrew Piazza ck Schroeder Iris Sanderson	5372 2832 944 738 410 327 278
ame Illas Eliuk andon Miller att Roik Ib Blasdell Idrew Piazza ck Schroeder Iris Sanderson ik Miller	5372 2832 944 738 410 327 278 75

No.



WINGS SINGLE-SEASON RECORDS

GOALS			POINTS			PENALTY MINUTES			FACE-OFFS WON		
Athan lannucci	71	2008	Dan Dawson	103	2012	Geoff Snider	103	2008	Geoff Snider	318	2008
Tom Marechek	48	2001	Athan lannucci	100	2008	Geoff Snider	79	2010	Peter Jacobs	318	2005
Jeff Ratcliffe	47	2002	Tom Marechek	98	2002	Thomas Hajek	77	2008	Geoff Snider	295	2010
Tom Marechek	45	2002	Tom Marechek	87	2003	Rob Van Beek	72	2006	Peter Jacobs	280	2006
Jake Bergey	43	2001	Jake Bergey	86	2001	Thomas Hajek	68	2006	Geoff Snider	260	2009
Gary Gait	43	1996	Dan Marohl	80	2005	Paul Dawson	67	2012	Jeff Reynolds	244	2012
Tom Marechek	42	2003	Tom Marechek	80	2005	Geoff Snider	62	2007	Peter Jacobs	215	2002
Tom Marechek	41	2000	Kevin Finneran	79	2002	Thomas Hajek	55	2004	Geoff Snider	201	2007
Jeff Ratcliffe	41	2004	Tom Marechek	79	2001	Geoff Snider	53	2009	Jeff Reynolds	182	2011
Gary Gait	40	1997	Dan Marohl	73	2006	Thomas Hajek	53	2007	Peter Jacobs	166	2004
Tom Marechek	40	2005	Sean Greenhalgh	73	2006						
						FORCED TURNOVER	RS (OFFICIAL	SINCE 2011)	SAVES		
ASSISTS			LOOSE BALLS			FORCED TURNOVEF Steve Holmes	RS (OFFICIAL 18	SINCE 2011) 2012	SAVES Dallas Eliuk	608	2003
Dan Dawson	78	2012	Geoff Snider	245	2010	Steve Holmes Brodie Merrill		2012 2012		608 581	2003 2010
	78 57	2012 2005		245 244	2010 2008	Steve Holmes	18	2012	Dallas Eliuk Brandon Miller		
Dan Dawson Dan Marohl Tom Marechek	57 53	2005 2002	Geoff Snider Geoff Snider Geoff Snider	244 220	2008 2009	Steve Holmes Brodie Merrill Max Seibald Joel White	18 16	2012 2012 2012 2012 2013	Dallas Eliuk	581	2010
Dan Dawson Dan Marohl	57	2005	Geoff Snider Geoff Snider	244	2008	Steve Holmes Brodie Merrill Max Seibald	18 16 16	2012 2012 2012	Dallas Eliuk Brandon Miller Brandon Miller	581 556	2010 2013
Dan Dawson Dan Marohl Tom Marechek Dan Marohl Mat Giles	57 53	2005 2002 2006 2009	Geoff Snider Geoff Snider Geoff Snider Geoff Snider Peter Jacobs	244 220 180 180	2008 2009 2007 2005	Steve Holmes Brodie Merrill Max Seibald Joel White Brett Manney Brett Manney	18 16 16 16	2012 2012 2012 2013 2011 2012	Dallas Eliuk Brandon Miller Brandon Miller Brandon Miller	581 556 548	2010 2013 2011
Dan Dawson Dan Marohl Tom Marechek Dan Marohl Mat Giles Tom Marechek	57 53 52	2005 2002 2006 2009 2003	Geoff Snider Geoff Snider Geoff Snider Geoff Snider Peter Jacobs Jeff Reynolds	244 220 180 180 166	2008 2009 2007 2005 2012	Steve Holmes Brodie Merrill Max Seibald Joel White Brett Manney Brett Manney Kyle Hartzell	18 16 16 16 15	2012 2012 2012 2013 2011 2012 2013	Dallas Eliuk Brandon Miller Brandon Miller Brandon Miller Brandon Miller	581 556 548 547	2010 2013 2011 2012
Dan Dawson Dan Marohl Tom Marechek Dan Marohl Mat Giles Tom Marechek Dan Marechek	57 53 52 47	2005 2002 2006 2009 2003 2007	Geoff Snider Geoff Snider Geoff Snider Peter Jacobs Jeff Reynolds Brodie Merrill	244 220 180 180 166 157	2008 2009 2007 2005 2012 2012	Steve Holmes Brodie Merrill Max Seibald Joel White Brett Manney Brett Manney Kyle Hartzell Kevin Ross	18 16 16 16 15 15	2012 2012 2012 2013 2011 2012 2013 2013	Dallas Eliuk Brandon Miller Brandon Miller Brandon Miller Brandon Miller Matt Roik	581 556 548 547 521	2010 2013 2011 2012 2006
Dan Dawson Dan Marohl Tom Marechek Dan Marohl Mat Giles Tom Marechek Dan Marohl Jake Bergey	57 53 52 47 45 44 43	2005 2002 2006 2009 2003 2007 2001	Geoff Snider Geoff Snider Geoff Snider Geoff Snider Peter Jacobs Jeff Reynolds	244 220 180 180 166 157 147	2008 2009 2007 2005 2012 2012 2012 2006	Steve Holmes Brodie Merrill Max Seibald Joel White Brett Manney Brett Manney Kyle Hartzell Kevin Ross David Brock	18 16 16 15 15 15	2012 2012 2012 2013 2011 2011 2012 2013 2013	Dallas Eliuk Brandon Miller Brandon Miller Brandon Miller Brandon Miller Matt Roik Dallas Eliuk	581 556 548 547 521 504	2010 2013 2011 2012 2006 2001
Dan Dawson Dan Marohl Tom Marechek Dan Marohl Mat Giles Tom Marechek Dan Marechek	57 53 52 47 45 44	2005 2002 2006 2009 2003 2007	Geoff Snider Geoff Snider Geoff Snider Peter Jacobs Jeff Reynolds Brodie Merrill	244 220 180 180 166 157	2008 2009 2007 2005 2012 2012	Steve Holmes Brodie Merrill Max Seibald Joel White Brett Manney Brett Manney Kyle Hartzell Kevin Ross	18 16 16 15 15 14 12	2012 2012 2012 2013 2011 2012 2013 2013	Dallas Eliuk Brandon Miller Brandon Miller Brandon Miller Matt Roik Dallas Eliuk Dallas Eliuk	581 556 548 547 521 504 474	2010 2013 2011 2012 2006 2001 1999

WINGS ALL-TIME RECORDS VS. OPPONENTS

REGULAR S	SEASON								PLAYOFF	s				
ROAD	HOME		0	VERAL	L		ROAD			HOME		0	VERALL	
GP W L GP	W	L	GP	W	L	GP	W	L	GP	W	L	GP	w	L
Buffalo 25 11 14 23	13	10	48	24	24	5	2	3	2	1	1	7	3	4
Calgary 2 1 1 3	1	2	5	2	3									
Colorado 23 14 9 23	17	6	46	31	15	1	1	0	3	2	1	4	3	1
(as Colorado) 7 4 3 7	5	2	14	9	5									
(as Was. Power) 2 0 2 2	2	0	4	2	2	-	-	-	1	0	1	1	0	1
(as Pit. C.Fire) 1 0 1 1	0	1	2	0	2					•	•		•	·
(as Baltimore) 13 10 3 13	10	3	26	20	6	1	1	0	2	2	0	3	3	0
Edmonton 3 1 2 1	1	0	4	2	2		•	·	-	-	•	5	5	·
Minnesota 10 3 7 9	5	4	19	8	11									
Rochester 22 6 16 22	10	12	44	16	28	2	0	2	3	2	1	5	2	3
Toronto 17 6 11 20	8	12	37	14	23	3	1	2	-	-	-	3	1	2
(as Toronto) 16 5 11 19	8	11	35	13	22	3	1	2	-	_	-	3	1	2
(as Ontario) 1 1 0 1	0	1	2	1	1	5		2				5		2
Washington 7 3 4 7	6	1	14	9	5									
(as Was.Stealth) 1 0 1 2	1	1	3	1	2									
(as San Jose) 2 1 1 3	3	0	5	4	1									
(as Albany) 4 2 2 2	2	0	6	4	2									
	2	U	0	т	2									
Anaheim 3 2 1 3	2	1	6	4	2									
(as Anaheim) 1 0 1 1	1	0	2	1	1									
(as NJ Storm) 2 2 0 2	1	1	4	3	1									
Arizona 2 2 0 4	2	2	6	4	2									
(as Arizona) 1 1 0 2	1	1	3	2	1									
(as Columbus) 1 1 0 2	1	1	3	2	1									
Boston 4 1 3 5	2	3	9	3	6									
Chicago 2 0 2 2	2	0	4	2	2									
Detroit 3 1 2 5	4	1	8	5	3									
New England 7 5 2 5	4	1	12	9	3	1	1	0	1	1	0	2	2	0
New York 16 9 7 16	12	4	32	21	11	2	1	1	4	4	0	6	5	1
(as NY Saints) 14 9 5 14	11	3	28	20	8	1	1	0	4	4	Ő	5	5	0
(as NJ Saints) 2 0 2 2	1	1	4	1	3	1	0	1	-	-	-	1	0	1
Orlando 6 2 4 5	2	3	11	4	7		Ū						Ū	•
(as Orlando) 2 0 2 1	0	1	3	0	3									
(as NY Titans) 4 2 2 4	2	2	8	4	4									
Ottawa 4 2 2 4	4	0	8	6	2									
(as Ottawa) 1 0 1 2	2	0	3	2	1									
(as Syracuse) 3 2 1 2	2	0	5	4	1									
Pittsburgh Bulls 3 2 1 4	3	1	7	5	2									
Portland 2 1 1 2	0	2	4	1	3									
Vancouver 2 1 1 -	-	-	2	1	1									
Washington Wave 3 1 2 3	2	1	6	3	3	_	_	_	1	0	1	1	0	1
	4	1	0	5	5				'	v	I		v	'



WINGS ALL-TIME DRAFT HISTORY

3013 ENT			
2013 ENT Rd ^(overall)	Player Chosen	From	2008 DI Rd (overall
2 (12)	A.J. Masson	Vermont	1 (9)
2 (12)	James Delaney	Seton Hill	2 (22)
3 (19)	Tucker Durkin	Johns Hopkins	- ()
4 (33)	Don Alton	Six Nations, ON	2007 EN
6 (50)	Rob Pannell	Cornell	Rd (overall
. ,			1 (2)
2012 ENT	RY DRAFT		2 (25)
Rd (overall)	Player Chosen	From	3 (37)
4 (32)	Michael Manley	Duke University	3 (41)
5 (39)	CJ Costabile	Duke University	6 (74)
5 (41)	Kevin Randall	University of Notre Dame	6 (77)
2011 ENT		-	2007 DI
Rd ^(overall)	Player Chosen Kevin Crowley	From Change Description	Rd (overall
1 (1) 4 (28)	Steve Fryer	Stony Brook University Coquitlam, AB	1 (3) 2 (22)
4 (28) 5 (37)	Matt Stefurak	University of Delaware	3 (27)
5(57)	Matt Sterulak	University of Delaware	5 (27)
2011 DISI	PERSAL DRAFT (BOS)		2006 EN
Rd (overall)	Player Chosen		Rd (overall
1 (1)	Dan Dawson		1 (4)
2 (10)	John Orsen		1 (5)
3 (19)	Nick Cotter		1 (8)
4 (28)	Brett Queener		4 (43)
5	Pass		5 (56)
			6 (69)
2010 ENT		_	Rd (overall
Rd (overall)	Player Chosen	From	1 (3)
2 (19)	Brodie MacDonald	Coquitlam, BC	1 (4)
2 (20)	Max Quinzani Christian Scudari	Duke University Hofstra University	1 (9)
3 (23) 3 (25)	Christian Scuderi Justin Pennington	Rutgers University	2 (22) 3 (27)
3 (23) 4 (33)	Ryan Nizolek	University of Virginia	5 (49)
5 (43)	Parker McKee	Duke University	J (47)
6 (53)	Max Pomper	University of Virginia	2004 EN
			Rd (overall
2010 DISI	PERSAL DRAFT		1 (5)
Rd (overall)	Player Chosen		2 (14)
1 (8)	Brendan Mundorf		3 (25)
2 (12)	Stephen Peyser		4 (36)
3 (22)	Jeff Bigas		4 (42)
4 (32)	Dan Cocoziello		5 (48)
5 (39)	Pass		6 (59)
2009 ENT			2004 DI
Rd (overall)	Player Chosen	From	Rd (overall
2 (16)	Bobby Snider	Bellarmine University	1 (7)
3 (26)	John Glynn	Cornell University	2 (14)
4 (37)	Peet Poillon	UMBC	
4 (40)	Mike Timms	University of Virginia	2003 EN
5 (45)	PT Ricci	Loyola College	Rd (overall
			1 (3)
	PERSAL DRAFT		1 (9)
Rd ^(overall)	Player Chosen		3 (30)
1 (4)	Peter Jacobs		4 (41)
2 (15)	Matt Flindell		5 (51)
3 (26)	Derek Malawsky		6 (61)
2008 ENT			7 (72) 10 (83)
Rd (overall)	Player Chosen	From	10 (05)
1 (9)	Sean Thomson	Bellarmine University	2003 DI
2 (25)	Matt Bocklet	Johns Hopkins University	Rd (overall
3 (36)	Mike Leveille	Syracuse University	1 (4)
4 (45)	Matt Lalli	Colgate University	2 (15)
4 (47)	Jordan Levine	University at Albany	3 (26)
5 (58)	Jerry Lambe	Georgetown University	
5 (60)	Tony McDevitt	Duke University	2002 EN
6 (71)	Steve Grossi	Drexel University	Rd (overall
			3 (35)
	PERSAL DRAFT (CHI)		4 (44)
Rd (overall)	Player Chosen		5 (56)
1 (8)	Mat Giles		6 (68)
			7 (80) 8 (92)
			6 (92)

)R	Y	
	RSAL DRAFT (AZ)	
all)	Player Chosen	
	Rob Blasdell Luke Pinder	
	Lukerinder	
NTRY all)	DRAFT	
an)	Player Chosen Merrick Thomson	From University of Albany
	David Mitchell	Cornell University
	Drew Westervelt	UMBC
	Jim Borell	University of Maryland
	Adam Crystal Brian Hubschmann	Drexel University University of Notre Dame
		oniversity of notice bunc
DISPE all)	RSAL DRAFT	
	Player Chosen Rob Blasdell	
	Jamie Rooney	
	Brenden Thenhaus	
NTRY	DRAFT	
all)	Player Chosen	From
	Geoff Snider	University of Denver
	lan Llord	St. Catharines, ON
	Athan lanucci Kyle Dixon	Hofstra University University of Virginia
	Pat Walsh	University of Notre Dame
		of Virginia 2005 ENTRY DRAFT
all)	Player Chosen	From
	Sean Greenhalgh Luke Wiles	Cornell University
	Chad Thompson	University of Delaware Orillia, ON
	Kyle Harrison	Johns Hopkins University
	Benson Erwin	Johns Hopkins University
	John Christmas	University of Virginia
NTRY	DRAFT	
all)	Player Chosen	From
	Rob Van Beek	Port Coquitlam, BC
	Dan Fink Scott Paterson	Whittier College
	Brian Nee	Orangeville, ON Syracuse University
	Andy Murray	Salisbury University
	Kris Davis	Roanoke College
	Stephen Berger	Washington College
DISPE	RSAL DRAFT	
all)	Player Chosen	
	Matt Dwane	
	lan Hawksbee	
	DRAFT	
all)	Player Chosen	From
	Ryan Ward Tom Hajek	Butler University Victoria, BC
	Michael Howley	University of Maryland
	Kevin Brennan	Duke University
	Pat Collins	Georgetown University
	Michael Springer	Syracuse University
	Michael Pape Kyle Sweeney	Cabrini Georgetown University
	NIC SWEENCY	Georgetown oniversity
	RSAL DRAFT	
all)	Player Chosen Kevin Howard	
	Jake Lawson	
	DJ Serr	
NTRV	' DRAFT	
all)	Player Chosen	From
	Ashton McLean	Toronto, ON

McLean Rob Coscia Will Driscoll Drew Cavadias Paul Chamoun Mike Lamonica

8 (92)

University of Maryland Drexel University iniversity of Notre Dame	Eva Eva Eva Eva Eva Eva
	Fre
From University of Denver St. Catharines, ON Hofstra University University of Virginia Iniversity of Notre Dame Ia2005 ENTRY DRAFT From Cornell University University of Delaware Orillia, ON	Res Res Res Res Tot Mu
ohns Hopkins University University of Virginia	Mu Tot
From Port Coquitlam, BC Whittier College Orangeville, ON Syracuse University	Sar Sar Sar To t
Salisbury University Roanoke College Washington College	Hu Hu Hu To t
From Butler University	Tuc Mo Mo To 1
Victoria, BC University of Maryland Duke University Georgetown University Syracuse University Cabrini Georgetown University	Gra

From
Toronto, ON
C.W. Post
Penn State University
C.W. Post
Lemoyne College
University of Maryland

WINGS' COACHING HISTORY

Regular Season			
Coach	W	L	Season
Wey, Steve	3	3	1987
Wey, Steve	3	5	1988
Total	6	8	
Evans, Dave	6	2	1989
Evans, Dave	6	2	1990
Evans, Dave	5	5	1991
Evans, Dave	3	5	1992
Evans, Dave	7	1	1993
Total	27	15	
French, Mike	б	2	1994
Resch, Tony	7	1	1995
Resch, Tony	8	2	1996
Resch, Tony	7	3	1997
Resch, Tony	9	3	1998
Resch, Tony	5	7	1999
Resch, Tony	7	5	2000
Resch, Tony	10	4	2001
Total	53	25	
Mueller, Adam	8	8	2002
Mueller, Adam	8	8	2003
Mueller, Adam	7	9	2004
Total	23	25	
Sanderson, Lindsay	6	10	2005
Sanderson, Lindsay	8	8	2006
Sanderson, Lindsay	6	10	2007
Total	20	28	
Huntley, Dave	10	6	2008
Huntley, Dave	7	9	2009
Huntley, Dave	5	11	2010
Total	22	26	
Tucker, John	5	11	2011
Mouradian, Johnny	7	9	2012
Mouradian, Johnny	7	9	2013
Total	14	18	
Grand Total	176	158	

UMBC

Penn State

WINGS ALL-TIME DRAFT HISTORY

Ricky Fried

Chris Dent

VV I IN	IGS ALL-I	
2001 EXPA	NSION DRAFT	
Rd (overall)	Player Chosen	From
9 (33)	Dan Martin	Washington
2001 ENTR	Y DRAFT	
Rd (overall)	Player Chosen	From
3 (36)	Mike Hominuck	St. Catharines, ON
4 (52)	Matt Striebel	Princeton University
5 (65)	Chris Campbell	Limestone
6 (78)	Andrew Combs	University of Maryland
7 (91)	Rodger Combs	Georgetown University
8 (104) 9 (117)	Greg Patchuk Matt Bailer	Duke University Princeton University
2(117)	Matt Danci	Thiceton oniversity
2000 ENTR		_
Rd ^(overall)	Player Chosen	From
1 (4)	Jeff Ratcliffe	UMBC
2 (16) 3 (24)	Jay Jalbert Sam Bassett	Virginia Curacuca University
3 (24) 4 (33)	John Ciliberto	Syracuse University University of Delaware
4 (33) 5 (42)	Jeff Shirk	University of Maryland
7 (60)	Richard Brzeski	Elmira
8 (69)	Scott Ward	Widner
9 (78)	Doug Hill	Peterborough, ON
	5	
1999 ENTR		
Rd 1	Player Chosen	From Coorgotown University
1	Greg McCavera Gewas Schindler	Georgetown University Loyola College
2	Matt Cutia	Syracuse University
3	Jim Bruder	University of Delaware
4	Brody Bush	Rutgers University
5	Tucker Radebaugh	University of Virginia
6	Kurt Lunkenheimer	Princeton University
1998 ENTR Rd	Y DRAFT Player Chosen	From
1	Jamie Hanford	Loyola College
2	Nathan Roost	Hobart College
4	Todd Rassas	University of Notre Dame
5	Andy Lopatin	Washington College
6	Marc Schaffer	St. Joseph's University
7	Steve Hettrich	Denison University
7	Todd Evans	University of Maryland
8	Vince Ferraro	Yale University
8	Todd Snellenburg	Drexel University
9	Steve Phipps	Salisbury State
1997 ENTR	Y DRAFT	
Rd	Player Chosen	From
1	Rusty Kruger	Orangeville, ON
2	Verigin Tutty	Vancouver
3	Brad Downey	Coquitlam, BC
4	David Stilley	Duke University
5	Jake Bergey	Salisbury State
6	George Atterbury	Washington College
7	Jude Collins	North Carolina
8	Werner Krueger	Johns Hopkins University
9	Tim Lucky	Mt. Washington
1996 ENTR	Y DRAFT	
Rd	Player Chosen	From
1	Greg Traynor	Virginia
2	Mike Busza	Penn State
3	Ryan Traynor	Randolph-Macon
1995 ENTR	VDPACT	
Rd Rd	Player Chosen	From
π α 1	Matt Dwan	Loyola College
1	Peter Jacobs	Inhos Honkins University

ns Hopkins University Mt. Washington	
From	
Virginia	
Penn State	
Randolph-Macon	
From	
Loyola College	
ns Hopkins University	
Princeton University	
Salisbury State	
Drexel	

Johi

1994 ENTRY	DRAFT	
Rd	Player Chosen	From
1	Ryan Wade	North Carolina
1	Scott Reinhardt	Princeton University
2	Gabby Roe	Virginia
4	Paul Gilhool	Penn State University
5	Taylor Simmers	Princeton University
5	Taylor Similicis	T intector onwersity
1993 ENTRY	DRAFT	
Rd	Player Chosen	From
1	David Webster	North Carolina
2	Kevin Morrow	Princeton University
3	Kevin Beach	Loyola College
1992 ENTRY	DRAFT	
Rd	Player Chosen	From
Waived partie	cipation in draft with	acquisition of Paul and Gary Gait.
1991 ENTRY		
Rd	Player Chosen	From
1	Rob Shek	Towson State
2	John Dick	Pennsylvania
3	Matt Panetta	Johns Hopkins University
4	Bill Miller	Hobart
5	Brian Voelker	Johns Hopkins University
1990 ENTRY		_
Rd	Player Chosen	From
2	Andy DeCicco	Rutgers University
3	Ted Nichols	Loyola College
4	Tony Pavlik	Loyola College
5	Brian Willard	Maryland
1989 ENTRY	DRAFT	
Rd	Player Chosen	From
1	Chris Flynn	Pennsylvania
2	Brett Davy	North Carolina
3	Tim Goldstein	Cornell
4	Phill Willard	Maryland
5	John Holghaus	Loyola College
5	John Holynaus	Loyoid College
1988 ENTRY	DRAFT	
Rd	Player Chosen	From
1	Andy Wilson	Loyola College
3	Bill Dirrigl	Syracuse University
4	Dialas Faire d	Syndease officially

WINGS' COACHING HISTORY

Playoffs								
Coach	W	L	Season					
Wey, Steve	0	1	1987					
Wey, Steve	0	1	1988					
Total	0	2						
Evans, Dave	1	0	1989					
Evans, Dave	2	0	1990					
Evans, Dave	2	1	1992					
Evans, Dave	1	1	1993					
Total	6	2						
French, Mike	2	0	1994					
Resch, Tony	2	0	1995					
Resch, Tony	1	1	1996					
Resch, Tony	0	1	1997					
Resch, Tony	3	0	1998					
Resch, Tony	0	1	1999					
Resch, Tony	0	1	2000					
Resch, Tony	2	0	2001					
Total	8	4						
Mueller, Adam	0	1	2002					
Huntley, Dave	0	1	2008					
Mouradian, Johnny	0	1	2012					
Mouradian, Johnny	0	1	2013					
Total	0	2						
Grand Total	16	12						



www.nll.com

Peter Jacobs

Scott Conklin

Erik Miller

Joe Christie



ROCHESTER KNIGHTHAWKS

144 Exchange Boulevard, Suite 102 • Rochester, NY 14614 • Phone: 585-454-4295 • www.knighthawks.net

TEAM DIRECTORY

Owner and General Manager:	Curt Styres
President:	Lewis Staats
Assistant General Manager:	Landon Miller
Vice President of Player Personnel:	Jody Gage
Vice President of Lacrosse:	Paul Gait
Head Coach:	Mike Hasen
Assistant Coaches:Jason Johnson, Paul Day,	Andy Secore, Pat O'Toole, Derek General
Director of Communications:	Craig Rybczynski
Phone:	585-454-4295 ext. 3008
E-Mail:	craig.ryb@knighthawks.net
Equipment Manager:	Christian Shognosh
Athletic Trainer:	
Broadcast Partners: . Time Warner Cable Sports (TV), ESPN Ra	adio 950 AM (Radio), NLL on YouTube (Online)

TEAM INFORMATION

Home Arena/Seating Capacity	.Blue Cross Arena/10,424
NLL Team Established	
Colors	White, Teal, Purple

2014 Schedule

12/28/2013 - Minnesota @ Rochester 1/11/2014 - Philadelphia @ Rochester 1/18/2014 - Toronto @ Rochester 1/25/2014 - Rochester @ Buffalo 2/1/2014 - Rochester @ Edmonton 2/8/2014 - Buffalo @ Rochester 2/15/2014 - Rochester @ Toronto 2/22/2014 - Rochester @ Calgary 3/1/2014 - Rochester @ Colorado 3/8/2014 - Philadelphia @ Rochester 3/15/2014 - Rochester @ Toronto 3/16/2014 - Rochester @ Philadelphia 3/29/2014 - Edmonton @ Rochester 4/4/2014 - Rochester @ Minnesota 4/5/2014 - Minnesota @ Rochester 4/12/2014 - Vancouver @ Rochester 4/19/2014 - Buffalo @ Rochester 4/26/2014 - Rochester @ Buffalo

2013 Results Regular Season Record: 8-8 • Playoffs: 3-0

1/5/2013 - Rochester 12 @ Washington 13 1/19/2013 - Buffalo 14 @ Rochester 13 1/26/2013 - Toronto 11 @ Rochester 7 2/2/2013 - Washington 6 @ Rochester 7 2/8/2013 - Rochester 20 @ Philadelphia 10 2/9/2013 - Rochester 15 @ Buffalo 7 2/16/2013 - Buffalo 10 @ Rochester 6 2/23/2013 - Philadelphia 10 @ Rochester 8 3/2/2013 - Rochester 12 @ Colorado 11 3/16/2013 - Edmonton 11 @ Rochester 9 3/30/2013 - Toronto 8 @ Rochester 12 4/6/2013 - Philadelphia 7 @ Rochester 14 4/7/2013 - Rochester 9 @ Toronto 10 4/13/2013 - Rochester 15 @ Calgary 14 4/14/2013 - Rochester 10 @ Edmonton 14 4/20/2013 - Rochester 10 @ Buffalo 9 4/27/2013 - Philadelphia 8 @ Rochester 10* 5/4/2013 - Minnesota 10 @ Rochester 12* 5/11/2013 - Rochester 11 @ Washington 10*

* -- Playoff Game





Curt Styres Owner and General Manager



Mike Hasen Head Coach



Craig Rybczynski Director of Communications

KNIGHTHAWKS 2013 REGULAR SEASON STATISTICS

#	Name	GP	G	A	PTS	PIM	PPG	SHG	S	SOG	SOFF	LB	T0	FT	FO	FOW	FOL	F0%
88	Cody Jamieson	16	28	61	89	25	13	1	187	137	50	56	35	2	0	0	0	0.0
6	Dan Dawson	16	23	52	75	4	0	1	133	108	25	67	28	1	1	1	0	100.0
23	Cory Vitarelli	15	25	19	44	17	3	2	103	78	25	75	18	4	0	0	0	0.0
93	Johnny Powless	16	22	19	41	5	4	0	114	76	38	37	10	2	0	0	0	0.0
44	Mike Accursi	13	18	18	36	4	2	1	83	63	20	37	26	1	0	0	0	0.0
1	Joe Walters	15	9	25	34	7	0	0	57	43	14	22	15	0	0	0	0	0.0
28	Stephen Keogh	12	13	11	24	14	2	1	81	63	18	25	14	1	0	0	0	0.0
22	Casey Powell	7	8	14	22	6	1	0	65	43	22	27	11	1	0	0	0	0.0
25	Brad Self	16	9	13	22	8	0	3	32	23	9	96	12	13	0	0	0	0.0
9	Craig Point	10	9	11	20	7	4	0	65	45	20	18	11	1	51	23	28	45.1
10	Joel McCready	15	7	8	15	19	0	0	37	32	5	46	6	5	1	1	0	100.0
48	Matt Vinc	13	0	6	6	0	0	0	1	0	1	14	6	1	0	0	0	0.0
26	Mike Kirk	15	0	6	6	12	0	0	6	2	4	72	8	4	0	0	0	0.0
37	Scott Campbell	16	3	1	4	12	0	1	11	8	3	62	9	6	0	0	0	0.0
29	lan Llord	14	1	2	3	34	0	0	1	1	0	42	4	8	0	0	0	0.0
16	Dylan Evans	16	0	3	3	23	0	0	5	2	3	50	8	5	222	81	141	36.5
79	Sid Smith	16	0	3	3	14	0	0	0	0	0	68	6	16	8	0	8	0.0
7	Tyler Burton	12	2	0	2	14	0	0	3	3	0	28	2	8	99	31	68	31.3
2	Paul Dawson	16	1	0	1	34	0	0	10	5	5	38	6	5	0	0	0	0.0
98	Jimmy Purves	5	1	0	1	4	0	0	4	4	0	15	0	1	0	0	0	0.0
5	Scott Self	7	0	1	1	2	0	0	1	1	0	22	6	4	20	6	14	30.0
14	Matt Hummel	1	0	0	0	0	0	0	0	0	0	3	1	0	0	0	0	0.0
4	Jamie Batson	5	0	0	0	12	0	0	2	2	0	18	1	4	3	1	2	33.3
55	Angus Goodleaf	3	0	0	0	0	0	0	0	0	0	0	0	0	0	0	0	0.0
57	Jon Sullivan	1	0	0	0	0	0	0	0	0	0	1	0	0	0	0	0	0.0
33	Jake Henhawk	1	0	0	0	0	0	0	0	0	0	0	1	0	0	0	0	0.0
86	Rory Glaves	13	0	0	0	6	0	0	0	0	0	18	5	1	0	0	0	0.0

GOALTENDER

#	Name	GP	MIN	W	L	SOG	GA	GAA	SV	SV%	
48	Matt Vinc	16	955:29	8	8	824	162	10.17	662	.803	
33	Jake Henhawk	1	0:00	0	0	0	0	0.00	0	.000	
55	Angus Goodleaf	15	4:28	0	0	7	0	0.00	7	1.000	

KNIGHTHAWKS 2013 PLAYOFF STATISTICS

#	Name	GP	G	Α	PTS	PIM	PPG	SHG	S	SOG	SOFF	LB	TO	FT	FO	FOW	FOL	F0%
6	Dan Dawson	3	6	8	14	0	1	0	27	22	5	7	2	0	0	0	0	0.0
88	Cody Jamieson	3	5	9	14	0	0	1	27	20	7	13	6	0	0	0	0	0.0
1	Joe Walters	3	3	9	12	2	0	0	17	14	3	6	5	0	0	0	0	0.0
93	Johnny Powless	3	4	6	10	0	0	0	24	18	6	10	2	0	0	0	0	0.0
9	Craig Point	3	6	2	8	0	1	0	27	16	11	5	2	0	0	0	0	0.0
44	Mike Accursi	3	3	3	6	0	0	0	11	8	3	2	5	0	0	0	0	0.0
28	Stephen Keogh	2	1	4	5	0	0	0	8	5	3	5	0	0	0	0	0	0.0
23	Cory Vitarelli	2	2	2	4	6	0	0	17	12	5	5	4	0	0	0	0	0.0
79	Sid Smith	3	0	3	3	0	0	0	0	0	0	15	2	3	0	0	0	0.0
25	Brad Self	3	1	2	3	2	0	0	4	2	2	25	0	2	0	0	0	0.0
7	Tyler Burton	3	0	2	2	4	0	0	0	0	0	7	0	1	20	5	15	25.0
2	Paul Dawson	3	1	0	1	2	0	0	2	1	1	9	0	0	0	0	0	0.0
37	Scott Campbell	3	0	1	1	0	0	0	2	1	1	9	2	0	0	0	0	0.0
98	Jimmy Purves	3	1	0	1	0	0	0	5	5	0	9	1	1	0	0	0	0.0
48	Matt Vinc	3	0	0	0	0	0	0	0	0	0	4	0	0	0	0	0	0.0
29	lan Llord	3	0	0	0	0	0	0	0	0	0	4	1	1	0	0	0	0.0
10	Joel McCready	2	0	0	0	0	0	0	7	3	4	4	1	1	0	0	0	0.0
26	Mike Kirk	3	0	0	0	2	0	0	1	1	0	15	1	0	0	0	0	0.0
16	Dylan Evans	3	0	0	0	5	0	0	1	0	1	10	0	1	44	13	31	29.5
5	Scott Self	3	0	0	0	4	0	0	2	1	1	12	2	1	8	1	7	12.5

GOALTENDER

#	Name	GP	MIN	W	L	SOG	GA	GAA	SV	SV%	
48	Matt Vinc	3	180:00	3	0	121	28	9.33	93	.769	
55	Angus Goodleaf	3	0:00	0	0	0	0	0.00	0	.000	



KNIGHTHAWKS REGULAR SEASON CAREER RECORDS

GAMES PLAYED		ASSISTS		LOOSE BALLS		PENALTY MINUTES		GOALTENDER MINU	JTES
Name	No.	Name	No.	Name	No.	Name	No.	Name	No.
Regy Thorpe	193	Shawn Williams	491	Regy Thorpe	966	Regy Thorpe	385	Pat O'Toole	9122
Pat O'Toole	173	John Grant	461	John Grant	902	Casey Zaph	291	Matt Vinc	2827
Shawn Williams	160	Mike Accursi	221	Steve Toll	826	Scott Evans	279	Steve Dietrich	2530
John Grant	140	Shawn Evans	220	Shawn Williams	742	Shawn Evans	279	Derek General	486
Chris Schiller	138	Cory Bomberry	219	Chris Schiller	715	John Grant	245	Aaron Bold	344
Tim Soudan	125	Duane Jacobs	185	Tim Soudan	665	Kyle Laverty	221	Pat Campbell	344
Mike Hasen	114	Scott Evans	179	Pat O'Toole	663	Mike Hasen	193	Derek Collins	189
Jeremy Hollenbeck	111	Tim Soudan	161	Shawn Evans	594	Chris Schiller	180	Phil Wetherup	187
Pat Cougevan	102	Curt Malawsky	149	Mike Hasen	575	Andrew Turner	171	-	
Marshall Abrams	96	Derek Malawsky	148	Jeremy Hollenbeck	483	Pat McCready	169	GOALTENDER SAVE	S
								Name	No.
GOALS		POINTS		FACEOFF WINS		FORCED TURNOVER	IS	Pat O'Toole	5754
Name	No.	Name	No.	Name	No.	Name	No.	Matt Vinc	1830
John Grant	433	John Grant	894	Stephen Hoar	891	Sid Smith	43	Steve Dietrich	1749
Shawn Williams	309	Shawn Williams	800	Cory Bomberry	534	Brad Self	33	Derek General	339
Duane Jacobs	169	Shawn Evans	363	Regy Thorpe	344	Tyler Burton	28	Aaron Bold	219
Scott Evans	163	Mike Accursi	358	Tim Soudan	316	Scott Campbell	20	Pat Campbell	202
Tim Soudan	155	Duane Jacobs	354	Craig Point	195	Chris Schiller	17	Phil Wetherup	119
Shawn Evans	143	Scott Evans	342	Tyler Burton	169	Pat McCready	17	Derek Collins	116
Mike Accursi	137	Cory Bomberry	338	Brad MacArthur	154	Shawn Evans	13		
Curt Malawsky	134	Tim Soudan	316	Brian Silcott	149	Mike Kirk	13		
Cory Bomberry	110	Court Malanualau	202	Dulan Evanc	112	Joel McCready	11		
Cory bolliberry	119	Curt Malawsky	283	Dylan Evans	112	JUEI MICCIEauy	11		

No.

No.

KNIGHTHAWKS PLAYOFF CAREER RECORDS

GAMES PLAYED		ASSISTS		LOOSE BALLS
Name	No.	Name	No.	Name
Regy Thorpe	24	Shawn Williams	37	Regy Thorpe
Pat O'Toole	18	John Grant	35	Pat O'Toole
Tim Soudan	16	Randy Mearns	26	John Grant
Jeremy Hollenbeck	16	Tim Soudan	25	Steve Toll
Shawn Williams	14	Pat O'Toole	22	Randy Mearns
John Grant	14	Cody Jamieson	21	Tim Soudan
Mike Hasen	14	Scott Evans	19	Chris Schiller
Mike Accursi	14	Joe Walters	18	Jeremy Hollenbeck
Chris Schiller	12	Cory Bomberry	18	Shawn Evans
Pat McCready	12	Duane Jacobs	17	
				FACEOFF WINS
GOALS		POINTS		Name
GOALS Name	No.	POINTS Name	No.	Name Stephen Hoar
	No. 47		No. 82	
Name		Name		Stephen Hoar
Name John Grant	47	Name John Grant	82	Stephen Hoar Cory Bomberry
Name John Grant Mike Accursi	47 28	Name John Grant Shawn Williamsn	82 58	Stephen Hoar Cory Bomberry Regy Thorpe
Name John Grant Mike Accursi Paul Gait	47 28 22	Name John Grant Shawn Williamsn Mike Accursi	82 58 43	Stephen Hoar Cory Bomberry Regy Thorpe Brian Silcott
Name John Grant Mike Accursi Paul Gait Shawn Williams	47 28 22 21	Name John Grant Shawn Williamsn Mike Accursi Paul Gait	82 58 43 36	Stephen Hoar Cory Bomberry Regy Thorpe Brian Silcott Tim Soudan
Name John Grant Mike Accursi Paul Gait Shawn Williams Curt Malawsky	47 28 22 21 19	Name John Grant Shawn Williamsn Mike Accursi Paul Gait Tim Soudan	82 58 43 36 36	Stephen Hoar Cory Bomberry Regy Thorpe Brian Silcott Tim Soudan Dylan Evans
Name John Grant Mike Accursi Paul Gait Shawn Williams Curt Malawsky Duane Jacobs	47 28 22 21 19 16	Name John Grant Shawn Williamsn Mike Accursi Paul Gait Tim Soudan Cody Jamieson	82 58 43 36 36 34	Stephen Hoar Cory Bomberry Regy Thorpe Brian Silcott Tim Soudan Dylan Evans Tyler Burton
Name John Grant Mike Accursi Paul Gait Shawn Williams Curt Malawsky Duane Jacobs Cody Jamieson	47 28 22 21 19 16 13	John Grant John Grant Shawn Williamsn Mike Accursi Paul Gait Tim Soudan Cody Jamieson Duane Jacobs	82 58 43 36 36 34 33	Stephen Hoar Cory Bomberry Regy Thorpe Brian Silcott Tim Soudan Dylan Evans Tyler Burton Brad MacArthur
Name John Grant Mike Accursi Paul Gait Shawn Williams Curt Malawsky Duane Jacobs Cody Jamieson Craig Point	47 28 22 21 19 16 13 12	John Grant John Grant Shawn Williamsn Mike Accursi Paul Gait Tim Soudan Cody Jamieson Duane Jacobs Randy Mearns	82 58 43 36 36 34 33 30	Stephen Hoar Cory Bomberry Regy Thorpe Brian Silcott Tim Soudan Dylan Evans Tyler Burton Brad MacArthur Matt Riter
Name John Grant Mike Accursi Paul Gait Shawn Williams Curt Malawsky Duane Jacobs Cody Jamieson Craig Point Cory Bomberry	47 28 22 21 19 16 13 12 11	John Grant John Grant Shawn Williamsn Mike Accursi Paul Gait Tim Soudan Cody Jamieson Duane Jacobs Randy Mearns Curt Malawsky	82 58 43 36 36 34 33 30 29	Stephen Hoar Cory Bomberry Regy Thorpe Brian Silcott Tim Soudan Dylan Evans Tyler Burton Brad MacArthur Matt Riter

Name Pat O'Toole Matt Vinc Steve Dietrich GOALTENDER SAVES Name Pat O'Toole Matt Vinc Steve Dietrich	1 2 3 1 6 2 2 2 2
Matt Vinc Steve Dietrich GOALTENDER SAVES Name Pat O'Toole Matt Vinc	1 2 3 3 1 6 2 2 2
Steve Dietrich GOALTENDER SAVES Name Pat O'Toole Matt Vinc	2 3 1 6 2 2 2
GOALTENDER SAVES Name Pat O'Toole Matt Vinc	3
Name Pat O'Toole Matt Vinc	
Name Pat O'Toole Matt Vinc	
Pat O'Toole Matt Vinc	
Matt Vinc	
	1
Steve Dietrich	2

No.

No.



KNIGHTHAWKS SINGLE-SEASON RECORDS

GOALS			POINTS			PENALTY MINUTES	5		FACE-OFFS WON		
John Grant	54	2006	John Grant	111	2007	Kyle Laverty	83	2009	Stephen Hoar	240	2007
John Grant	52	2002	John Grant	105	2005	Scott Evans	79	2010	Stephen Hoar	221	2006
John Grant	51	2007	John Grant	105	2002	Scott Ditzell	68	2007	Stephen Hoar	204	2008
John Grant	49	2005	John Grant	99	2003	Shawn Evans	63	2008	Brad MacArthur	148	2001
John Grant	47	2008	John Grant	97	2006	Shawn Evans	61	2010	Cory Bomberry	119	2003
John Grant	46	2003	Shawn Williams	93	2009	Shawn Evans	59	2006	Stephen Hoar	116	2005
Scott Evans	45	2007	John Grant	92	2008	Casey Zaph	59	2003	Stephen Hoar	110	2004
Shawn Williams	45	2004	Shawn Williams	91	2007	Scott Ditzell	58	2008	Craig Point	107	2010
Scott Evans	44	2008	John Grant	90	2001	Casey Zaph	58	2005	Cory Bomberry	103	1999
John Grant	42	2001	Cody Jamieson	89	2013	Scott Evans	55	2006	Cory Bomberry	102	2002
ASSISTS			LOOSE BALLS			FORCED TURNOVE	RS (OFFICIAL	SINCE 2011)	SAVES		
ASSISTS Shawn Williams	67	2009	LOOSE BALLS Steve Toll	178	2009	FORCED TURNOVE Brad Self	RS (OFFICIAL 20	SINCE 2011) 2012	SAVES Matt Vinc	662	2013
	67 61	2009 2013		178 177	2009 2007				Matt Vinc	662 598	2013 2006
Shawn Williams			Steve Toll			Brad Self	20	2012	Matt Vinc Pat O'Toole	598	2006
Shawn Williams Cody Jamieson	61	2013	Steve Toll Steve Toll	177	2007	Brad Self Sid Smith	20 16	2012 2013	Matt Vinc		
Shawn Williams Cody Jamieson John Grant	61 60	2013 2007	Steve Toll Steve Toll Steve Toll	177 166	2007 2008	Brad Self Sid Smith Sid Smith	20 16 15	2012 2013 2011	Matt Vinc Pat O'Toole Matt Vinc Matt Vinc	598 585 583	2006 2011 2012
Shawn Williams Cody Jamieson John Grant John Grant	61 60 56	2013 2007 2005	Steve Toll Steve Toll Steve Toll Steve Toll	177 166 153	2007 2008 2010	Brad Self Sid Smith Sid Smith Chris Schiller	20 16 15 14	2012 2013 2011 2011	Matt Vinc Pat O'Toole Matt Vinc	598 585	2006 2011
Shawn Williams Cody Jamieson John Grant John Grant Shawn Williams	61 60 56 55	2013 2007 2005 2007	Steve Toll Steve Toll Steve Toll Steve Toll Pat O'Toole	177 166 153 151 125 124	2007 2008 2010 2003 2004 2001	Brad Self Sid Smith Sid Smith Chris Schiller Shawn Evans	20 16 15 14 13	2012 2013 2011 2011 2011	Matt Vinc Pat O'Toole Matt Vinc Matt Vinc Pat O'Toole	598 585 583 579	2006 2011 2012 2005
Shawn Williams Cody Jamieson John Grant John Grant Shawn Williams Shawn Williams	61 60 56 55 55 54 53	2013 2007 2005 2007 2008 2004 2004	Steve Toll Steve Toll Steve Toll Steve Toll Pat O'Toole Derek Malawsky	177 166 153 151 125 124 122	2007 2008 2010 2003 2004 2001 2002	Brad Self Sid Smith Sid Smith Chris Schiller Shawn Evans Brad Self	20 16 15 14 13 13	2012 2013 2011 2011 2011 2011 2013	Matt Vinc Pat O'Toole Matt Vinc Matt Vinc Pat O'Toole Pat O'Toole	598 585 583 579 572	2006 2011 2012 2005 2002
Shawn Williams Cody Jamieson John Grant John Grant Shawn Williams Shawn Williams Derek Malawsky	61 60 56 55 55 55	2013 2007 2005 2007 2008 2004	Steve Toll Steve Toll Steve Toll Steve Toll Pat O'Toole Derek Malawsky John Grant	177 166 153 151 125 124	2007 2008 2010 2003 2004 2001	Brad Self Sid Smith Sid Smith Chris Schiller Shawn Evans Brad Self Sid Smith	20 16 15 14 13 13 12	2012 2013 2011 2011 2011 2011 2013 2012	Matt Vinc Pat O'Toole Matt Vinc Matt Vinc Pat O'Toole Pat O'Toole Pat O'Toole	598 585 583 579 572 566	2006 2011 2012 2005 2002 2007

KNIGHTHAWKS ALL-TIME RECORDS VS. OPPONENTS

			REG	GULAR SE	ASON								PLAYOFI	s				
		ROAD			HOME		(OVERA	L		ROAD			HOME		0	VERAL	L
	GP	W	L	GP	W	L	GP	W	L	GP	W	L	GP	W	L	GP	W	L
Buffalo	23	12	11	26	16	10	49	28	21	5	3	2	3	2	1	8	5	3
Calgary	3	1	2	4	3	1	7	4	3									
Colorado	14	6	8	10	6	4	24	12	12	2	1	1	-	-	-	2	1	1
(as Colorado)	7	3	4	3	1	2	10	4	6									
(as Was. Power)	2	0	2	1	1	0	3	1	2									
(as Pit. C.Fire)	1	1	0	1	1	0	2	2	0									
(as Baltimore)	4	2	2	5	3	2	9	5	4	2	1	1	-	-	-	2	1	1
Edmonton	2	0	2	3	1	2	5	1	4	-	-	-	1	1	0	1	1	0
Minnesota	8	5	3	7	5	2	15	10	5	-	-	-	1	1	0	1	1	0
Philadelphia	22	12	10	22	16	6	44	28	16	3	1	2	2	2	0	5	3	2
Toronto	20	5	15	21	17	4	41	22	19	5	1	4	3	2	1	8	3	5
(as Toronto)	19	4	15	20	16	4	39	20	19	5	1	4	3	2	1	8	3	5
(as Ontario)	1	1	0	1	1	0	2	2	0									
Washington	9	6	3	8	6	2	17	12	5	2	1	1	-	-	-	2	1	1
(as Was.Stealth)	3	1	2	2	2	0	5	3	2	1	1	0	-	-	-	1	1	0
(as San Jose)	3	2	1	2	1	1	5	3	2									
(as Albany)	3	3	0	4	3	1	7	6	1	1	0	1	-	-	-	1	0	1
Anaheim	2	1	1	1	0	1	3	1	2									
(as Anaheim)	2	1	1	-	-	-	2	1	1									
(as NJ Storm)	-	-	-	1	0	1	1	0	1									
Arizona	3	2	1	6	5	1	9	7	2	1	1	0	-	-	-	1	1	0
(as Arizona)	1	0	1	3	2	1	4	2	2	1	1	0	-	-	-	1	1	0
(as Columbus)	2	2	0	3	3	0	5	5	0									
Boston	4	2	2	3	2	1	7	4	3									
Chicago	2	2	0	2	1	1	4	3	1									
Montreal	1	1	0	1	1	0	2	2	0									
New England	3	0	3	2	1	1	5	1	4	-	-	-	1	1	0	1	1	0
New York Saints	7	5	2	7	4	3	14	9	5									
Orlando	4	1	3	5	2	3	9	3	6	1	0	1	-	-	-	1	0	1
(as Orlando)	1	0	1	1	0	1	2	0	2									
(as NY Titans)	3	1	2	4	2	2	7	3	4	1	0	1	-	-	-	1	0	1
Ottawa	5	4	1	4	4	0	9	8	1									
(as Ottawa)	2	2	0	1	1	0	3	3	0									
(as Syracuse)	3	2	1	3	3	0	6	5	1									
Portland	1	1	0	1	1	0	2	2	0									
Vancouver	1	1	0	1	0	1	2	1	1	-	-	-	1	1	0	1	1	0



KNIGHTHAWKS ALL-TIME DRAFT HISTORY

2013 ENTRY		
Rd (overall)	Player Chosen	From
3 (27)	Mark White	Southern Maine
4 (37)	Taylor Northway	Delta, BC
5 (46)	Zac Reid	Mercyhurst
6 (55)	Brandon Styres	Six Nations, ON
2012 ENTRY	DRAFT	
Rd (overall)	Player Chosen	From
3 (26)	Robbie Campbell	Stony Brook University
3 (29)	Cody Hawkins	Delta, BC
4 (38)	Matt Hummel	Mercyhurst University
5 (47)	Chris Attwood	St. Catharines, ON
6 (56)	Cody McLeod	Orangeville, ON
2011 ENTRY		
Rd (overall)	Player Chosen	From
1 (2)	Stephen Keogh	Syracuse University
1 (5)	Johnny Powless	Six Nations, ON
2 (10)	Joel White	Syracuse University
3 (23)	Kyle Andrews	Brampton, ON
4 (32)	Shane Cater	Six Nations, ON
5 (36)	Aaron Tackaberry	Calgary, AB
5 (40)	Cal Kitson	Brampton, ON
6 (45)	Kraig Maracle	Six Nations, ON
6 (49)	Grant Catalino	University of Maryland
	SAL DRAFT (BOS)	
Rd (overall)	Player Chosen	
1 (5)	Mike Kirk	
2 (14)	Casey Powell	
3 (23)	Jack Reid	
4	Pass	
2010 ENTRY		
Rd ^(overall)	Player Chosen	From
1 (1)	Cody Jamieson	Syracuse University
1 (5)	Jarret Davis	Bellarmine Univeristy
2 (12)	Josh Ruys	Burlington, ON
3 (24)	Scott Johnson	Burlington, ON
5 (44)	Marty Hill	Six Nations, ON
2010 DISPER		
Rd (overall)		
	Player Chosen	
1 (3)	Jordan Hall	
2 (2)	Dan Hardy	
3 (23)	Kenny Nims Mike Evans	
4 (33)		
5 (40)	Bobby Horsey	
2009 ENTRY	DRAFT	
Rd (overall)	Player Chosen	From
1 (1)	Sid Smith	Syracuse University
1 (2)	Ilija Gajic	Denver University
2 (18)	Holdon Vyse	Six Nations, ONT
3 (28)	Brendan Doran	Brampton, ONT
3 (34)	Ryan Hoff	University of Notre Dame
5 (47)	Dan Groot	University of Maryland
6 (57)	Brandon Corp	Colgate University
0(37)	bianaon corp	congute oniversity
2009 DISPER	SAL DRAFT	
Rd (overall)	Player Chosen	
2 (17)	Dan Stroup	
3 (28)	PASS	
2008 ENTRY	DRAFT	
Rd (overall)	Player Chosen	From
2 (18)	Joel McCready	Cornell University
3 (29)	Kyle Guadagnolo	Syracuse University
3 (30)	Brendan Loftus	Syracuse University
4 (41)	Jesse Guerin	Peterborough, ON
5 (54)	Logan Kane	Onondaga Community College
6 (67)	Mitch Nanticoke	Six Nations, ON

	SAL DRAFT (CHI)
Rd ^(overall)	Player Chosen
1 (4) 2 (16)	Mike Kirk Bobby McBride
3 (24)	Craig Robertson
4 (25)	Pat Saunders
5 (26)	Brock Boyle
	SAL DRAFT (AZ)
Rd (overall) 1 (5)	Player Chosen Lindsay Plunkett
2 (18)	Matt Brown
2007 ENTRY	
Rd (overall)	Player Chosen
1 (8) 1 (14)	Mat MacLeod Andrew Potter
5 (70)	Lucas Miller
6 (83)	Chad Amidon
6 (84)	Cody Richardson
2007 DISPER Rd (overall)	Player Chosen
1 (12)	Jack Reid
2 (13)	Matt Lyons
3 (36)	Alex Smith
2006 ENTRY	DRAFT
Rd (overall)	Player Chosen
1 (10)	Jack Reid
2 (22)	Ashton McLean
3 (38)	Matt Currie
4 (48) 5 (61)	Greg Gurenlian Cory Vitarelli
6 (74)	Kyle Hagel
6 (75)	Dave Thering
2005 ENTRY Rd ^(overall)	
1 (2)	Player Chosen Shawn Evans
2 (12)	Scott Ditzell
3 (26)	Jonathan Durno
4 (41)	Ryan Dryburgh
5 (52)	Greg McIntyre
2005 DISPER	SAL DRAFT
Rd ^(overall)	Player Chosen
1 (8)	Cam Bergman
2004 ENTRY	DALT
Rd ^(overall)	Player Chosen
1 (8)	Mike Morrison
3 (26)	Sean Lindsay
4 (32)	Danny Walters
4 (37) 5 (49)	Matt Moulson T.J. Rogers
6 (60)	Justin Wahl
2004 DISPER	
Rd ^(overall)	Player Chosen
1 (5) 2 (15)	Chris McKay Peter Morgan
2 (15)	retermorgan
2003 ENTRY	DRAFT
Rd ^(overall)	Player Chosen
1 (5) 2 (16)	Scott Evans Buck Stobart
2 (16) 3 (26)	Tim Booth
3 (32)	Kevin Cassese
4 (37)	Solomon Bliss
5 (47)	Jon Sullivan Chric Dotalli
6 (57) 7 (67)	Chris Rotelli Kevin Eansor
8 (78)	Mike Mollot

From Orangeville, ON St. Catharines, ON Six Nations, ON Nazareth College Orangeville, ON
From University of Massachusetts Elmira College Peterborough, ON Penn State University Peterborough, ON Oakville, ON Rochester Inst. of Tech.
From Bellarmine University Syracuse University Brooklin, ON Kitchener, ON Peterborough, ON
From Brooklin, ON Syracuse University Brampton, ON Mississauga, ON Nazareth College Nazareth College
From Peterborough, ON Victoria, BC Hobart College Duke University Syracuse University St. Catharines, ON University of Virginia University of Maryland

KNIGHTHAWKS' COACHING HISTORY

Regular Season			
Coach	W	L	Season
Powless, Barry	4	4	1995
Powless, Barry	6	4	1996
Powless, Barry	5	5	1997
Total	15	13	
Day, Paul	6	б	1998
Day, Paul	8	4	1999
Day, Paul	8	4	2000
Day, Paul	10	4	2001
Day, Paul	13	3	2002
Day, Paul	12	4	2003
Day, Paul	8	8	2004
Day, Paul	10	6	2005
Total	75	39	
Comeau, Ed	9	7	2006
Comeau, Ed	14	2	2007
Comeau, Ed	8	8	2008
Total	31	17	
Gait, Paul	7	9	2009
Gait, Paul	7	9	2010
Total	14	18	
Hasen, Mike	10	6	2011
Hasen, Mike	7	9	2011
Hasen, Mike	8	8	2012
Total	25	23	2015
Grand Total	160		
	100	110	
	100	110	
Playoffs Coach	W	L	Season
Playoffs			Season 1995
Playoffs Coach	W	L	
Playoffs Coach Powless, Barry	W 1	L	1995
Playoffs Coach Powless, Barry Powless, Barry	W 1 0	L 1 1	1995 1996
Playoffs Coach Powless, Barry Powless, Barry Powless, Barry Total	W 1 0 2	L 1 1 0	1995 1996
Playoffs Coach Powless, Barry Powless, Barry Powless, Barry Total Day, Paul	W 1 0 2 3	L 1 1 0 2	1995 1996 1997
Playoffs Coach Powless, Barry Powless, Barry Powless, Barry Total Day, Paul Day, Paul	W 1 0 2 3 0	L 1 1 0 2 1	1995 1996 1997 1998
Playoffs Coach Powless, Barry Powless, Barry Powless, Barry Total Day, Paul Day, Paul Day, Paul	W 1 0 2 3 0 1	L 1 1 0 2 1 1	1995 1996 1997 1998 1999 2000
Playoffs Coach Powless, Barry Powless, Barry Powless, Barry Total Day, Paul Day, Paul Day, Paul Day, Paul Day, Paul	W 1 0 2 3 0 1 1	L 1 0 2 1 1 1 1	1995 1996 1997 1998 1999 2000 2001
Playoffs Coach Powless, Barry Powless, Barry Powless, Barry Total Day, Paul Day, Paul Day, Paul Day, Paul Day, Paul Day, Paul Day, Paul	W 1 0 2 3 0 1 1 1 0	L 1 0 2 1 1 1 1 1 1	1995 1996 1997 1998 1999 2000 2001 2001 2002
Playoffs Coach Powless, Barry Powless, Barry Powless, Barry Total Day, Paul Day, Paul Day, Paul Day, Paul Day, Paul Day, Paul Day, Paul Day, Paul	W 1 0 2 3 0 1 1 0 1	L 1 0 2 1 1 1 1 1 1 1 1	1995 1996 1997 1998 1999 2000 2001 2002 2003
Playoffs Coach Powless, Barry Powless, Barry Powless, Barry Total Day, Paul Day, Paul Day, Paul Day, Paul Day, Paul Day, Paul Day, Paul Day, Paul Day, Paul Day, Paul	W 1 0 2 3 0 1 1 1 0 1 1	L 1 0 2 1 1 1 1 1 1 1 1	1995 1996 1997 1998 1999 2000 2001 2002 2003 2004
Playoffs Coach Powless, Barry Powless, Barry Powless, Barry Total Day, Paul Day, Paul Day, Paul Day, Paul Day, Paul Day, Paul Day, Paul Day, Paul	W 1 0 2 3 0 1 1 1 0 1 1 1 0	L 1 0 2 1 1 1 1 1 1 1 1 1 1	1995 1996 1997 1998 1999 2000 2001 2002 2003
Playoffs Coach Powless, Barry Powless, Barry Total Day, Paul Day, Paul Day, Paul Day, Paul Day, Paul Day, Paul Day, Paul Day, Paul Day, Paul Day, Paul	W 1 0 2 3 0 1 1 0 1 1 0 1 1 0 1 5	L 1 0 2 1 1 1 1 1 1 1 1 1 1 8	1995 1996 1997 1998 1999 2000 2001 2002 2003 2004 2005
Playoffs Coach Powless, Barry Powless, Barry Total Day, Paul Day, Paul Day, Paul Day, Paul Day, Paul Day, Paul Day, Paul Day, Paul Day, Paul Day, Paul Comeau, Ed	W 1 0 2 3 0 1 1 0 1 1 0 1 5 1	L 1 0 2 1 1 1 1 1 1 1 1 1 8 8 1	1995 1996 1997 1998 1999 2000 2001 2002 2003 2004 2005 2006
Playoffs Coach Powless, Barry Powless, Barry Total Day, Paul Day, Paul Day, Paul Day, Paul Day, Paul Day, Paul Day, Paul Day, Paul Day, Paul Day, Paul Comeau, Ed Comeau, Ed	W 1 0 2 3 0 1 1 0 1 1 0 1 5 1 3	L 1 0 2 1 1 1 1 1 1 1 1 1 8 1 0	1995 1996 1997 1998 1999 2000 2001 2002 2003 2004 2005
Playoffs Coach Powless, Barry Powless, Barry Total Day, Paul Day, Paul Comeau, Ed Comeau, Ed Comeau, Ed	W 1 0 2 3 0 1 1 0 1 1 0 1 5 1 3 4	L 1 1 2 1 1 1 1 1 1 1 1 1 1 8 8 1 0 1	1995 1996 1997 1998 1999 2000 2001 2002 2003 2004 2005 2006 2007
Playoffs Coach Powless, Barry Powless, Barry Total Day, Paul Day, Paul Day, Paul Day, Paul Day, Paul Day, Paul Day, Paul Day, Paul Day, Paul Day, Paul Comeau, Ed Comeau, Ed	W 1 0 2 3 0 1 1 0 1 1 0 1 5 1 3	L 1 0 2 1 1 1 1 1 1 1 1 1 8 1 0	1995 1996 1997 1998 1999 2000 2001 2002 2003 2004 2005 2006
Playoffs Coach Powless, Barry Powless, Barry Total Day, Paul Day, Paul Comeau, Ed Comeau, Ed Comeau, Ed	W 1 0 2 3 0 1 1 0 1 5 1 3 4 0 0 0	L 1 1 2 1 1 1 1 1 1 1 1 1 1 8 8 1 0 1	1995 1996 1997 1998 1999 2000 2001 2002 2003 2004 2005 2006 2007
Playoffs Coach Powless, Barry Powless, Barry Total Day, Paul Day, Paul Day, Paul Day, Paul Day, Paul Day, Paul Day, Paul Day, Paul Day, Paul Day, Paul Comeau, Ed Comeau, Ed Comeau, Ed Total Gait, Paul Hasen, Mike Hasen, Mike	W 1 0 2 3 0 1 1 0 1 5 1 3 4 0 0 3 3	L 1 2 1 1 1 1 1 1 1 1 1 8 1 0 1 1	1995 1996 1997 1998 1999 2000 2001 2002 2003 2004 2005 2006 2007 2009
Playoffs Coach Powless, Barry Powless, Barry Total Day, Paul Day, Paul Day, Paul Day, Paul Day, Paul Day, Paul Day, Paul Day, Paul Day, Paul Day, Paul Comeau, Ed Comeau, Ed Comeau, Ed Total Gait, Paul Hasen, Mike	W 1 0 2 3 0 1 1 0 1 5 1 3 4 0 0 3 3	L 1 0 2 1 1 1 1 1 1 1 1 8 1 0 1 1 1 1	1995 1996 1997 1998 1999 2000 2001 2002 2003 2004 2005 2006 2007 2009 2011
Playoffs Coach Powless, Barry Powless, Barry Total Day, Paul Day, Paul Day, Paul Day, Paul Day, Paul Day, Paul Day, Paul Day, Paul Day, Paul Day, Paul Comeau, Ed Comeau, Ed Comeau, Ed Total Gait, Paul Hasen, Mike Hasen, Mike	W 1 0 2 3 0 1 1 0 1 5 1 3 4 0 0 3 3	L 1 1 2 1 1 1 1 1 1 1 1 8 1 0 1 1 1 1 0	1995 1996 1997 1998 1999 2000 2001 2002 2003 2004 2005 2006 2007 2009 2011 2012
Playoffs Coach Powless, Barry Powless, Barry Total Day, Paul Day, Paul Comeau, Ed Comeau, Ed Comeau, Ed Total Gait, Paul Hasen, Mike Hasen, Mike Hasen, Mike	W 1 0 2 3 0 1 1 0 1 5 1 3 4 0 0 3 3	L 1 1 2 1 1 1 1 1 1 1 1 8 1 0 0 1 1 1 0 0 0	1995 1996 1997 1998 1999 2000 2001 2002 2003 2004 2005 2006 2007 2009 2011 2012



4 (34)

4 (35)

5 (44)

6 (53)

7 (62)

8 (71)

9 (80)

Jeff Franey

Kevin Howard

Craig Whipple

Chris Corcoran

Patrick Sullivan

Ron Cogan

Rick Boza

1

4

6

7

8

9

199

Rd

1

1

2

3

3

4

5

5

6

7

8

9

Rd

2

3

4

5

6

8

9

1

2

3

4

5

Elmira College

Orangeville, ON

Nazareth College

Elmira College

Six Nations, ON

Canisius College

Rochester Inst. of Tech.

KNIGHTHAWKS ALL-TIME DRAFT HISTORY

2003 DISPEI Rd ^(overall)	RSAL DRAFT Player Chosen	
1 (10)	Mat Giles	
2 (21)	Shawn Zettel	
2002 ENTRY	DRAFT	
Rd (overall)	Player Chosen	From
1 (11)	Peter Benedict	Onondaga
2 (18)	Ryan Avery	Burlington, ON
2 (18)	Steve Jennings	Orangeville, ON
2 (22)	Steve Hoar	Whitby, ON
3 (32)	John Glatzel	Syracuse University
4 (47)	Corey Graziano	Toronto, ON
5 (59)	Chad DeBolt	University of Notre Dame
6 (71)	Marvin Barr	Clarington, ON
7 (83)	Nick Reed	Toronto, ON
8 (95)	Brandon Cullen	St. Catharines, ON
9 (107)	Asher Flaum	Syracuse University
, (107)		Synactics Connecticity
2001 ENTRY	DRAFT	
Rd (overall)	Player Chosen	From
1 (11)	Ted Jenner	Mercyhurst College
2 (23)	Sean Wilkins	Rochester Inst. of Tech.
3 (37)	Eric Wedin	Johns Hopkins University
4 (50)	Paul Sallie	Whitby, ON
5 (63)	Eric Goodberlet	Nazareth College
7 (89)	Joel Cocarell	Peterborough, ON
8 (102)	Justin Kohlbrenner	LeMoyne College
9 (115)	Dan Stessen	Syracuse University
2000 ENTRY	DRAFT	
Rd (overall)	Player Chosen	From
1 (8)	Lindsay Plunkett	Burnaby, BC
2 (11)	Josh Sims	Princeton University
2 (17)	Sean Steinwald	Cornell University
3 (23)	Marc Landriault	Burlington, ON
3 (26)	Scott Urick	Georgetown University
	1 (()	

1999 ENTRY DRAFT Rd

9 ENTRY	DRAFT
	Player Chosen
	John Grant, Jr.
	Ben Hunt
	Billy Serino
	Travis Johnson
	Joe Tuschong
	Chris Nadelen
	Marc Heagney
8 ENTRY	DRAFT
	Player Chosen
	Casey Powell
	Brad MacArthur
	Andrew Turner
	Anthony Cosmo
	Brandon Piccarreto
	Mike Ferruci
	Peter Morgan

Peter Morga Kevin Stewardson Tom Hajek Ira Vanterpool David Robinson Gary Rosyski

1997 ENTRY DRAFT

ENTRIPRAFI									
Player Chosen									
Josh Sanderson									
Kevin Dance									
Bob Fisher St.									
Pat Cougevan									
Dan Garrett									
Phillip Sanderson									
Rory Thorpe									
Matt Kerwick									

1996 ENTRY DRAFT Rd Disuas Char

Player Chose
Cory Bomberry
Colin Doyle
Neal Powless
Terry Goetz
Ben Wineburg

From University of Delaware Rochester Inst. of Tech. Nazareth College Rochester Inst. of Tech. Rochester Inst. of Tech. Nazareth College Rochester Inst. of Tech.

From Syracuse University Brooklin, ON St. Catharines, ON Burnaby, BC Nazareth College Harvard University Port Coquitlam, BC Maple Ridge, BC St. Catharines, ON Syracuse University

Orangeville, ON Brooklin, ON

From Orangeville, ON Brampton, ON Catharines, ON Syracuse University Nazareth College Orangeville, ON Syracuse University Hobart College

> From Six Nations, ON Kitchener, ON Nazareth College Nazareth College Nazareth College



Rd

1

2

3

4

5

1

2

3

4

5

Rd **Player Chosen** Cam Bomberry Dallas Squire Matt Riter Jeremy Hollenbeck Dom Fin

Rochester Inst. of Tech. Syracuse University Rochester Inst. of Tech.
From Nazareth College
McMaster

Scarborough, ON

Syracuse University

From

Syracuse University Nazareth College Syracuse University



TORONTO ROCK

1132 Invicta Drive • Oakville, Ontario • L6H 6G1 • Phone (416) 596-3075 • www.torontorock.com

TEAM DIRECTORY

President & Owner:	Jamie Dawick
General Manager:	Terry Sanderson
Head Coach:	John Lovell
Assistant Coaches:	Pat Campbell, Dan Ladouceur, Blaine Manning, Matt Sawyer
Director of Business Operations:	Terri Giberson
Director of Communications and L	acrosse Operations:Mike Hancock
Phone:	
E-Mail:	mhancock@torontorock.com
Athletic Therapist:	Dave Murray
Broadcast Partners:	TSN (TV), TSN Radio 1050 AM (Radio), NLL on YouTube (Online)


TEAM INFORMATION

Home Arena/Seating Capacity	Air Canada Centre/18,800
NLL Team Established	1998 (Ontario), 1999 (Toronto)
Colors	Navy, Red, White





Terry Sanderson General Manager



John Lovell Head Coach



Mike Hancock Communications Manager

2014 Schedule

1/3/2014 - Calgary @ Toronto 1/10/2014 - Toronto @ Buffalo 1/18/2014 - Toronto @ Rochester 1/31/2014 - Vancouver @ Toronto 2/1/2014 - Toronto @ Buffalo 2/7/2014 - Philadelphia @ Toronto 2/15/2014 - Rochester @ Toronto 2/22/2014 - Minnesota @ Toronto 2/28/2014 - Toronto @ Edmonton 3/1/2014 - Toronto @ Calgary 3/15/2014 - Rochester @ Toronto 3/16/2014 - Toronto @ Minnesota 3/22/2014 - Toronto @ Philadelphia 3/30/2014 - Edmonton @ Toronto 4/5/2014 - Toronto @ Vancouver 4/12/2014 - Philadelphia @ Toronto 4/18/2014 - Buffalo @ Toronto 4/26/2014 - Toronto @ Minnesota

2013 Results Regular Season Record: 10-6 • Playoffs: 0-1

1/12/2013 - Toronto 13 @ Calgary 11 1/13/2013 - Toronto 10 @ Edmonton 9 1/19/2013 - Philadelphia 8 @ Toronto 7 1/25/2013 - Minnesota 12 @ Toronto 13 1/26/2013 - Toronto 11 @ Rochester 7 2/2/2013 - Toronto 14 @ Buffalo 12 2/8/2013 - Toronto 12 @ Minnesota 13 2/15/2013 - Calgary 12 @ Toronto 17 2/28/2013 - Buffalo 15 @ Toronto 13 3/8/2013 - Colorado 10 @ Toronto 14 3/16/2013 - Toronto 13 @ Philadelphia 8 3/24/2013 - Edmonton 17 @ Toronto 12 3/29/2013 - Buffalo 11 @ Toronto 18 3/30/2013 - Toronto 8 @ Rochester 12 4/7/2013 - Rochester 9 @ Toronto 10 4/13/2013 - Toronto 9 @ Philadelphia 10 4/28/2013 - Minnesota 20 @ Toronto 11*

* -- Playoff Game



ROCK 2013 REGULAR SEASON STATISTICS

#	Name	GP	G	A	PTS	PIM	PPG	SHG	S	SOG	SOFF	LB	TO	FT	FO	FOW	FOL	F0%
13	Garrett Billings	16	30	70	100	4	15	1	215	146	69	66	28	3	0	0	0	0.0
7	Colin Doyle	15	26	58	84	13	8	2	129	99	30	41	20	1	0	0	0	0.0
19	Josh Sanderson	16	29	33	62	4	11	1	138	108	30	68	15	2	0	0	0	0.0
17	Stephan Leblanc	16	22	36	58	14	3	0	133	99	34	80	36	6	0	0	0	0.0
33	Kasey Beirnes	16	31	23	54	6	6	2	114	95	19	48	14	1	0	0	0	0.0
16	Blaine Manning	15	11	19	30	6	4	0	68	54	14	40	16	1	0	0	0	0.0
15	Scott Evans	11	11	11	22	12	2	0	70	51	19	40	18	1	0	0	0	0.0
4	Jesse Gamble	16	9	6	15	12	2	0	33	31	2	108	13	7	1	0	1	0.0
10	Rob Hellyer	9	7	4	11	0	0	0	45	30	15	41	6	0	0	0	0	0.0
9	Patrick Merrill	16	1	6	7	27	0	0	6	4	2	56	11	8	163	73	90	44.8
11	Mike Hobbins	15	3	4	7	8	0	0	8	8	0	38	4	4	0	0	0	0.0
21	Bill Greer	16	3	3	6	9	0	0	15	14	1	53	9	12	1	0	1	0.0
14	Rob Marshall	15	2	4	6	13	0	1	9	7	2	68	7	4	0	0	0	0.0
81	Roger Vyse	3	2	4	6	0	2	0	18	11	7	9	1	0	0	0	0	0.0
22	Cam Woods	15	1	4	5	12	0	0	4	2	2	64	7	7	0	0	0	0.0
66	Nick Rose	12	0	5	5	0	0	0	4	1	3	7	4	0	0	0	0	0.0
87	Kyle Belton	13	3	2	5	0	0	0	9	7	2	56	8	5	0	0	0	0.0
44	Stephen Hoar	16	1	3	4	12	0	0	15	11	4	74	0	8	179	72	107	40.2
12	Chris White	16	0	3	3	21	0	0	0	0	0	40	5	2	0	0	0	0.0
45	Damon Edwards	9	1	2	3	32	0	0	12	11	1	28	4	3	0	0	0	0.0
88	Scott Johnston	8	1	0	1	9	0	0	5	4	1	39	6	5	0	0	0	0.0
5	Sandy Chapman	16	0	1	1	8	0	0	4	3	1	65	5	10	83	21	62	25.3
35	Zack Boychuk	1	0	0	0	0	0	0	0	0	0	1	0	0	0	0	0	0.0

GOALTENDER

#	Name	GP	MIN	W	L	SOG	GA	GAA	SV	SV%	
66	Nick Rose	16	905:01	10	5	767	160	10.61	607	.791	
35	Zack Boychuk	16	60:28	0	1	49	13	12.90	36	.735	



ROCK 2013 PLAYOFF STATISTICS

#	Name	GP	G	A	PTS	PIM	PPG	SHG	S	SOG	SOFF	LB	TO	FT	FO	FOW	FOL	F0%
7	Colin Doyle	1	3	3	6	0	1	0	13	9	4	7	1	0	0	0	0	0.0
13	Garrett Billings	1	0	5	5	0	0	0	13	11	2	6	2	0	0	0	0	0.0
15	Scott Evans	1	2	1	3	19	0	0	10	8	2	3	0	0	0	0	0	0.0
5	Sandy Chapman	1	1	1	2	2	0	0	2	2	0	6	0	2	1	0	1	0.0
16	Blaine Manning	1	1	1	2	0	1	0	8	6	2	3	0	0	0	0	0	0.0
45	Damon Edwards	1	1	0	1	2	0	0	5	4	1	3	1	1	0	0	0	0.0
87	Kyle Belton	1	1	0	1	0	0	0	1	1	0	8	0	0	0	0	0	0.0
11	Mike Hobbins	1	0	1	1	0	0	0	0	0	0	1	0	0	0	0	0	0.0
17	Stephan Leblanc	1	1	0	1	8	0	1	8	7	1	5	2	0	0	0	0	0.0
33	Kasey Beirnes	1	1	0	1	0	1	0	9	8	1	4	0	0	0	0	0	0.0
19	Josh Sanderson	1	0	1	1	0	0	0	5	4	1	1	0	0	0	0	0	0.0
22	Cam Woods	1	0	0	0	0	0	0	0	0	0	1	0	0	0	0	0	0.0
21	Bill Greer	1	0	0	0	0	0	0	1	1	0	5	0	0	0	0	0	0.0
44	Stephen Hoar	1	0	0	0	0	0	0	1	1	0	7	1	0	9	3	6	33.3
14	Rob Marshall	1	0	0	0	0	0	0	4	3	1	5	0	0	0	0	0	0.0
66	Nick Rose	1	0	0	0	0	0	0	0	0	0	2	0	0	0	0	0	0.0
12	Chris White	1	0	0	0	4	0	0	0	0	0	1	0	0	0	0	0	0.0
9	Patrick Merrill	1	0	0	0	2	0	0	1	0	1	5	0	0	24	8	16	33.3
4	Jesse Gamble	1	0	0	0	10	0	0	1	0	1	6	0	1	0	0	0	0.0

GOALTENDER

#	Name	GP	MIN	W	L	SOG	GA	GAA	SV	SV%	
66	Nick Rose	1	53:24	0	1	50	17	19.10	33	.660	
35	Zack Boychuk	1	6:36	0	0	5	3	27.27	2	.400	



ROCK REGULAR SEASON CAREER RECORDS

GAMES PLAYED		ASSISTS		LOOSE BALLS		PENA
Name	No.	Name	No.	Name	No.	Name
Bob Watson	208	Colin Doyle	585	Jim Veltman	1958	Dan La
Colin Doyle	189	Blaine Manning	526	Blaine Manning	847	Patrick
Blaine Manning	181	Jim Veltman	380	Colin Doyle	775	Pat Co
Jim Veltman	154	Josh Sanderson	296	Rob Marshall	599	Colin D
Dan Ladouceur	136	Garrett Billings	246	Pat Coyle	597	Jim Ve
Patrick Merrill	117	Stephan Leblanc	162	Steve Toll	569	Glenn
Sandy Chapman	108	Aaron Wilson	144	Bob Watson	555	Blaine
Rob Marshall	108	Steve Toll	133	Aaron Wilson	514	Cam W
Chris Driscoll	96	Kasey Beirnes	104	Patrick Merrill	485	Scott C
Aaron Wilson	91	Dan Stroup	94	Phil Sanderson	478	Kim Sc
				Glenn Clark	478	
GOALS		POINTS				FORCE
Name	No.	Name	No.	FACEOFF WINS		Name
Colin Doyle	397	Colin Doyle	982	Name	No.	Stephe
Blaine Manning	307	Blaine Manning	833	Stephen Hoar	629	Cam W
Aaron Wilson	190	Jim Veltman	482	Patrick Merrill	587	Sandy
Aaron Wilson Josh Sanderson	190 165	5			587 317	Sandy Phil Sa
		Jim Veltman	482	Patrick Merrill		
Josh Sanderson	165	Jim Veltman Josh Sanderson	482 461	Patrick Merrill Steve Toll	317	Phil Sa
Josh Sanderson Kasey Beirnes	165 140	Jim Veltman Josh Sanderson Garrett Billings	482 461 372	Patrick Merrill Steve Toll Ken Millin	317 306	Phil Sa Rob M
Josh Sanderson Kasey Beirnes Garrett Billings	165 140 126	Jim Veltman Josh Sanderson Garrett Billings Aaron Wilson	482 461 372 334	Patrick Merrill Steve Toll Ken Millin Rory Graham	317 306 302	Phil Sa Rob M Mike H
Josh Sanderson Kasey Beirnes Garrett Billings Dan Stroup	165 140 126 119	Jim Veltman Josh Sanderson Garrett Billings Aaron Wilson Stephan Leblanc	482 461 372 334 281	Patrick Merrill Steve Toll Ken Millin Rory Graham Peter Lough	317 306 302 190	Phil Sa Rob M Mike H Patrick
Josh Sanderson Kasey Beirnes Garrett Billings Dan Stroup Stephan Leblanc	165 140 126 119 119	Jim Veltman Josh Sanderson Garrett Billings Aaron Wilson Stephan Leblanc Kasey Beirnes	482 461 372 334 281 244	Patrick Merrill Steve Toll Ken Millin Rory Graham Peter Lough Pat Jones	317 306 302 190 136	Phil Sa Rob M Mike F Patrick Bill Gre
Josh Sanderson Kasey Beirnes Garrett Billings Dan Stroup Stephan Leblanc Chris Gill	165 140 126 119 119 105	Jim Veltman Josh Sanderson Garrett Billings Aaron Wilson Stephan Leblanc Kasey Beirnes Steve Toll	482 461 372 334 281 244 229	Patrick Merrill Steve Toll Ken Millin Rory Graham Peter Lough Pat Jones Mike Accursi	317 306 302 190 136 111	Phil Sa Rob M Mike H Patrick Bill Gre Drew F

ROCK PLAYOFF CAREER RECORDS

GAMES PLAYED ASSISTS LOOSE BALLS Name No. Name No. Name Colin Doyle 23 **Colin Doyle** 47 Jim Veltman 21 **Blaine Manning** Colin Doyle **Bob Watson** 41 Jim Veltman **Blaine Manning Blaine Manning** 18 38 Sandy Chapman 16 **Garrett Billings** 32 Pat Coyle Steve Toll 25 Steve Toll Jim Veltman 15 Dan Ladouceur 14 Stephan Leblanc 18 Sandy Chapman Patrick Merrill 13 Kim Sauire 15 Glenn Clark Steve Toll 11 Aaron Wilson 12 **Bob Watson** Pat Coyle 11 Josh Sanderson 11 **Rob Marshall** Rob Marshall 11 **Bob Watson** Patrick Merrill 9 **Rodd Squire** 9 GOALS **FACEOFF WINS** POINTS Name No. Name Stephen Hoar **Colin Doyle** 46 Name No. **Blaine Manning** 23 Colin Doyle 93 Patrick Merrill Dan Stroup 22 **Blaine Manning** 64 Rory Graham **Kasey Beirnes** 16 Jim Veltman 49 Ken Millin **Garrett Billings** 15 **Garrett Billings** 47 Steve Toll 14 Steve Toll 33 Kim Squire Stephan Leblanc 14 Stephan Leblanc 32 Josh Sanderson 12 Kim Squire 29 Jim Veltman 11 Dan Stroup 28 Kaleb Toth 9 Josh Sanderson 23 **Kasey Beirnes** 21

PENALTY MINUTES		GOALTENDER MINUTES	
Name	No.	Name	No.
Dan Ladouceur	428	Bob Watson	10174
Patrick Merrill	318	Nick Rose	1247
Pat Coyle	305	Anthony Cosmo	1139
Colin Doyle	235	Matt Roik	546
Jim Veltman	170	Steve Dietrich	344
Glenn Clark	162	Rob Blasdell	310
Blaine Manning	156	Pat Campbell	268
Cam Woods	131	Mike Poulin	249
Scott Campbell	121	Phil Wetherup	118
Kim Squire	113		
		GOALTENDER SAVES	
FORCED TURNOVERS		Name	No.
Name	No.	Bob Watson	6316
Stephen Hoar	45	Nick Rose	791
Cam Woods	42	Anthony Cosmo	687
Sandy Chapman	33	Matt Roik	300
Phil Sanderson	31	Steve Dietrich	206
Rob Marshall	27	Rob Blasdell	177
Mike Hobbins	25	Pat Campbell	153
Patrick Merrill	24	Mike Poulin	147
Bill Greer	20		
Drew Petkoff	13		
Stephan Leblanc	13		

No.
6
5
4
3
3
3
No.
59
19
19
18
17
15
14
14
14
12
12
5
No.
1213
166

No.

207

115

97

78

76

74

71

67

62

59

No.

94

84

47

45

32

Name

Bob Watson

No. 749



ROCK SINGLE-SEASON RECORDS

GOALS			POINTS			
Colin Doyle	47	2002	Garrett Billings	114	2012	
Colin Doyle	43	2006	Colin Doyle	111	2005	
Colin Doyle	42	2005	Blaine Manning	105	2005	
Aaron Wilson	41	2005	Josh Sanderson	102	2005	
Blaine Manning	40	2003	Garrett Billings	100	2013	
Colin Doyle	39	2003	Josh Sanderson	98	2006	
Blaine Manning	39	2005	Colin Doyle	96	2006	
Aaron Wilson	39	2006	Colin Doyle	94	2003	
Dan Stroup	37	2002	Blaine Manning	90	2004	
Aaron Wilson	37	2007	Colin Doyle	88	2004	
ASSISTS			LOOSE BALLS			
Garrett Billings	82	2012	Jim Veltman	226	2006	
Josh Sanderson	71	2005	Jim Veltman	207	2003	
Garrett Billings	70	2013	Jim Veltman	203	2002	
Colin Doyle	69	2005	Jim Veltman	194	1998	
Josh Sanderson	69	2006	Jim Veltman	193	2005	
Blaine Manning	66	2005	Jim Veltman	179	2004	
Colin Doyle	62	2010	Jim Veltman	166	1999	
Colin Doyle	58	2013	Jim Veltman	164	2000	
Blaine Manning	56	2007	Jim Veltman	161	2001	
Colin Doyle	55	2003	Jim Veltman	143	2007	
Colin Doyle	55	2004				

PENALTY MINUTES			FACE-OFFS WON		
Cam Woods	78	2008	Stephen Hoar	185	2009
Pat Coyle	65	2001	Patrick Merrill	179	2006
Pat Coyle	60	2002	Peter Lough	160	2008
Dan Ladouceur	60	2001	Rory Graham	158	2000
Dan Ladouceur	55	2002	Stephen Hoar	146	2012
Kim Squire	54	2002	Patrick Merrill	145	2005
Dan Ladouceur	54	2003	Rory Graham	144	1999
Patrick Merrill	53	2007	Stephen Hoar	135	2011
Craig Conn	52	2009	Pat Jones	131	2003
Craig Gelsvik	51	2001	Ken Millin	117	2004
			Ken Millin	114	2002
FORCED TURNOVERS	(OFFICIAL	SINCE 2011)			
Stephen Hoar	25	2011	SAVES		
Phil Sanderson	23	2011	Nick Rose	607	2013
Cam Woods	19	2011	Bob Watson	586	2007
Cam Woods	16	2012	Bob Watson	575	2006
Rob Marshall	13	2011	Bob Watson	543	2005
Mike Hobbins	13	2012	Bob Watson	530	2011
			Bob Watson	525	2009
			Bob Watson	513	2008
			Bob Watson	425	2002
			Bob Watson	422	2000
			Bob Watson	415	2001

ROCK ALL-TIME RECORDS VS. OPPONENTS

			RE	GULAR SE	ASON								PLAYOF	FS				
		ROAD			HOME		(OVERAI	L.		ROAD			HOME		0	VERAI	L.
	GP	W	L	GP	W	L	GP	W	L	GP	W	L	GP	W	L	GP	W	L
Buffalo	21	14	7	18	8	10	39	22	17	1	1	0	3	2	1	4	3	1
Calgary	12	7	5	13	9	4	25	16	9									
Colorado	7	1	6	8	5	3	14	5	9	-	-	-	3	3	0	3	3	0
(as Colorado)	2	0	2	3	1	2	4	0	4	-	-	-	1	1	0	1	1	0
(as Was. Power)	2	0	2	2	1	1	4	1	3	-	-	-	2	2	0	2	2	0
(as Pit. C.Fire)	1	1	0	1	1	0	2	2	0									
(as Baltimore)	2	0	2	2	2	0	4	2	2									
Edmonton	8	4	4	7	6	1	15	10	5									
Minnesota	5	2	3	6	3	3	11	5	6	-	-	-	1	0	1	1	0	1
Philadelphia	20	12	8	17	11	6	37	23	14	-	-	-	3	2	1	3	2	1
Rochester	21	4	17	20	15	5	41	19	22	3	1	2	5	4	1	8	5	3
Washington	3	2	1	6	4	2	9	6	3	2	1	1	1	1	0	3	1	1
(as Was.Stealth)	1	1	0	2	1	1	3	2	1	1	0	1	1	1	0	2	1	1
(as San Jose)	-	-	-	1	1	0	1	1	0									
(as Albany)	2	1	1	3	2	1	5	3	2	1	1	0	-	-	-	1	1	0
Anaheim	1	1	0	-	-	-	1	1	0									
Arizona	1	1	0	3	2	1	4	3	1	-	-	-	1	1	0	1	1	0
(as Arizona)	-	-	-	2	1	1	2	1	1	-	-	-	1	1	0	1	1	0
(as Columbus)	1	1	0	1	1	0	2	2	0									
Boston	3	2	1	3	2	1	6	4	2									
Chicago	2	1	1	2	1	1	4	2	2									
Montreal	1	0	1	1	1	0	2	1	1									
NY Saints	3	2	1	5	5	0	8	7	1									
Orlando	3	1	2	4	1	3	7	2	5	1	1	0	-	-	-	1	1	0
(as Orlando)	1	0	1	1	0	1	2	0	2	1	1	0	-	-	-	1	1	0
(as NY Titans)	2	1	1	3	1	2	5	2	3									
Ottawa	6	6	0	6	6	0	12	12	0									
(as Ottawa)	3	3	0	3	3	0	6	6	0									
(as Syracuse)	3	3	0	3	3	0	6	6	0									
Vancouver	3	2	1	3	3	0	6	5	1									



Burlington, ON

5 (61)

6 (73)

7 (85)

8 (97)

9 (109)

Craig Seibel

Mark Craig

Tom Montour

Matt Marchildon

Brian LaMastro

ROCK ALL-TIME DRAFT HISTORY

noc		
2013 ENTRY	' DRAFT	
Rd (overall)	Player Chosen	From
1 (9)	Ethan O'Connor	Hobart
2 (16)	Mike Woods	Albany
3 (25)	Keegan Bal	New Westminster, BC
3 (28)	Eric Law	Denver Whithur ON
4 (35) 5 (44)	Emerson Clark Alex Lubczuk	Whitby, ON Kitchener, ON
J (++)	Alex Lubezuk	Kitchener, on
2012 ENTRY	' DRAFT	
Rd (overall)	Player Chosen	From
2 (14)	Bradley Kri	Orangeville, ON
2 (20)	Mike Lum-Walker	Whitby, ON
3 (25)	Kyle Pereira	Brampton, ON
3 (27)	Kyle Belton	Stony Brook University
4 (34)	Dustin Caravello	Orangeville, ON
5 (43)	Robert Koger	Georgetown University
6 (52)	Tyler Glebe	London, ON
2011 ENTRY	' DRAFT	
Rd (overall)	Player Chosen	From
2 (17)	Jesse Gamble	Cornell University
3 (26)	Pete Rennie	Peterborough, ON
4 (35)	Eric Bissell	Peterborough, ON
5 (44)	Kyle Davis	Brampton, ON
6 (50)	Phil Rawn	Kitchener, ON
6 (53)	Mark Burnett	Mars Hill College
2011 DISPE	RSAL DRAFT (BOS)	
Rd (overall)	Player Chosen	
2 (18)	Jon Durno	
3	Pass	
2010 ENTRY		F
Rd ^(overall)	Player Chosen Glen Bryan	From Orangouille ON
2 (14) 2 (16)	Sean Robinson	Orangeville, ON Hobart College
3 (30)	Rob Hellyer	Orangeville, ON
4 (34)	Kyle O'Brien	Dowling College
4 (40)	Michael McNamara	Six Nations, ON
5 (50)	Ryan Dilks	Coquitlam, BC
6 (59)	Sean Gillies	R.I.T
2010 DISPE Rd (overall)	RSAL DRAFT	
1 (9)	Player Chosen Mike McLellan	
2 (19)	Mat MacLeod	
3 (29)	Pass	
2009 ENTRY		
Rd ^(overall)	Player Chosen	From
1 (6)	Garrett Billings	University of Virginia
1 (7)	Joel Dalgarno	Ohio State University
1 (11) 3 (31)	Stephen Leblanc Damon Edwards	Queens University Orangeville, ONT
5 (43)	Anthony Lackey	Orangeville, ONT
6 (53)	John Quarrie	Orangeville, ONT
	RSAL DRAFT	
Rd (overall)	Player Chosen	
1 (2)	Tyler Codron Joel Weber	
2 (13) 3 (24)	PASS	
J (24)	1755	
2008 DISPE	RSAL DRAFT (CHI)	
Rd (overall)	Player Chosen	
1 (3)	Bill McGlone	
2 (15)	Josh Wasson	
2008 ENTRY		
2008 ENTRY Rd (overall)	Player Chosen	From
2 (17)	Mike Fleming	Robert Morris University
3 (28)	Nick Rose	Orangeville, ON
5 (53)	Derrick Gordon	Orillia, ON
6 (66)	Tommy Hurley	Burlington, ON

-	••••	
	2007 ENTRY	DRAFT
	Rd (overall)	Player Chosen
	2 (21)	Mark Scherman
	3 (35)	Matt Baker
	4 (49)	Tyler Worden
	4 (54)	Wes McDonald
	5 (63)	Wes McFarlane
	2007 DISPER	SAL DRAFT
		Player Chosen
	2 (19)	Curtis Ptolemy
	3 (30)	Jon Harasym
	2006 ENTRY	
	Rd (overall)	Player Chosen
	2 (15)	Mike MacLeod
	2 (19)	Jeff Gilbert
	3 (35)	Matt Carroll
	4 (45) 5 (58)	Bryan Riddell Joe Hall
	6 (71)	Brady Campbell
	6 (73)	Tim Chisolm
	2005 ENTRY	DDACT
	2005 ENTRY Rd (overall)	Player Chosen
	2 (15)	Tyler Gibbons
	3 (23)	Nathan Gilchrist
	3 (32)	Cam Monroe
	3 (33)	Chet Koneczny
	4 (44)	Sean Felstead
	5 (55)	Nick Inch
	6 (61)	Travis Gault
	6 (67)	Ben Powless
	2004 ENTRY	DRAFT
	Rd (overall)	Player Chosen
	2 (16)	Jeff Summerfield
	3 (22)	Andrew Burkholder
	3 (27)	Donevan Ruesen
	4 (38) 5 (50)	David Campbell
	5 (50) 6 (61)	Kris Bryan Jordan Bosomworth
	2003 ENTRY Rd ^(overall)	DKAFI Player Chosen
	1 (8)	Josh Bergey
	2 (13)	Stew Monture
	2 (17)	Ryan McClay
	4 (38)	Matt Marchildon
	5 (48)	Chad Francis
	6 (58)	Chris McElory
	7 (68)	Cal Smith
	8 (79) 8 (80)	Joshua Arnold Justin Kennedy
	0 (00)	Justin Kenneuy
	2003 DISPER Rd (overall)	
	ка (отегал) 1 (11)	Player Chosen Ryan Painter
	2 (22)	Kevin Lunnie
	3 (33)	Ryan McNish
	2002 ENTRY	DDAFT
	2002 ENTRY Rd (overall)	
	ка (отегал) 1 (1)	Player Chosen Patrick Merrill
	1 (10)	Brian Croswell
	1 (13)	John McLellan
	2 (25)	Bobby McBride
	3 (37)	Garret Kikot
	4 (49)	Scott Stapleford
	5 (61)	Craig Seibel

Roanoke College From Orangeville, ON Robert Morris University Whitby, ON Barrie, ON Ottawa, ON Orangeville, ON University of Hartford From Owen Sound, ON Six Nations, ON Kitchener, ON Orangeville, ON Brampton, ON Kitchener, ON Orangeville, ON Six Nations, ON From Brampton, ON Spartan, ON Spartan, ON Whitby, ON Orangeville, ON Elora, ON From Salisbury University Six Nations, ON Cornell University Brock, ON Barrie, ON Orangeville, ON Adelphi University Milton, ON Barrie, ON From Mercyhurst College Peterborough, ON Toronto, ON Toronto, ON Toronto, ON Whitby, ON Kitchener, ON Whitby, ON Six Nations, ON

Orangeville, ON

University of Hartford

From

Notre Dame de Namur

Orangeville, ON

Whitby, ON Hobart College

Regular Season Coach	W	1	(and
Bartley, Les	6	 6	Seaso 199
Bartley, Les	9	3	19
Bartley, Les	9	3	200
Bartley, Les	11	3	200
Bartley, Les	11	5	20
Bartley, Les	11	5	200
Total	57	25	20
Comeau, Ed*	2	4	200
Sanderson, Terry	8	2	20
Sanderson, Terry	12	4	20
Sanderson, Terry	8	8	20
Total	28	14	
Clark, Glenn	6	10	20
Clark, Glenn	5	7	20
Clark, Glenn	1	2	20
Total	12	19	
Bullen, Terry*	2	2	20
Batley, Jamie	5	8	20
Cordingley, Troy	9	7	20
Cordingley, Troy	10	6	20
Cordingley, Troy	9	7	20
Cordingley, Troy	10	6	20
Total	38	26	
Grand Total	144	98	
Playoffs			_
Coach	<u>W</u>	0	Sease 19
Bartley, Les	2 2	0	20
Bartley, Les	2 1	1	20
Bartley, Les Bartley, Les	2	0	20
Bartley, Les	2	0	20
Total	2 9	1	20
Sanderson, Terry	0	1	20
Sanderson, Terry	2	0	20
Sanderson, Terry	0	1	20
Sanuerson, terry	2	2	
Total			20
	0	1	
Total Clark, Glenn Cordingley, Troy	2	1	20
Total Clark, Glenn Cordingley, Troy Cordingley, Troy	2 3	1 0	20
Total Clark, Glenn Cordingley, Troy Cordingley, Troy Cordingley, Troy	2 3 1	1 0 1	20 20
Total Clark, Glenn Cordingley, Troy Cordingley, Troy Cordingley, Troy Cordingley, Troy	2 3 1 0	1 0 1 1	
Total Clark, Glenn Cordingley, Troy Cordingley, Troy Cordingley, Troy	2 3 1	1 0 1	20 20

6 (66)

Tommy Hurley

ROCK ALL-TIME DRAFT HISTORY

	TRY DRAFT	1998 EN		Y DRAFT	2001 ENTR
From	Player Chosen	Rd	From	Player Chosen	Rd (overall)
Burnaby, BC	Kaleb Toth	1	Brampton, ON	Sandy Chapman	1 (12)
Burnaby, BC	Rory Graham	1	Whitby, ON	Barrett Church	2 (21)
Burnaby, BC	Cam Sedgewick	2	Burnaby, BC	Kevin Fines	2 (25)
Burnaby, BC	Brad Dairon	3	Victoria, BC	John Preece	3 (38)
Brooklin, ON	Jason Crosbie	4	Burlington, ON	Charles Doxtater	4 (51)
Toronto, ON	Ryan Gray	5	Toronto, ON	Chris Durno	5 (64)
Kitchener, ON	Craig Fotopoulos	6	St. Catharines, ON	Matt Skinne	6 (77)
Peterborough, ON	Jamie Yale	7	Wallaceburg, ON	Bill Taylor	7 (90)
Whitby, ON	Scott Forbes	8	Adelphi University	Rich Dommer	8 (103)
Brooklin, ON	Peter Lough	9	Six Nations, ON	Russ Davis	9 (116)
	TRY DRAFT	1997 EN		Y DRAFT	2000 ENTR
From	Player Chosen	Rd	From	Player Chosen	Rd (overall)
Six Nations, ON	Ken Millin	1	Burlington, ON	Jamie Taylor	1 (9)
New Westminster, BC	Derek Malawsky	2	Mississauga, ON	Drew Candy	2 (18)
Cornell University	Chris Langdale	3	Burnaby, BC	Matt Dwane	3 (27)
Brooklin, ON	Glenn Clark	4	Toronto, ON	Carter Livingston	4 (36)
Peterborough, ON	Ryan Phillips	5	Victoria, BC	Chris MacKay	5 (45)
Niagara Falls, ON	Steve Toll	6	Soth Fraiser, BC	Nick Schroeder	6 (54)
Whitby, ON	Pat Jones	7	Whitby, ON	Wes Suddons	7 (63)
Coquitlam, BC	Kris Bryde	8	Toronto, ON	Mike McLellan	8 (72)
Six Nations, ON	Chad Squire	9	Orangeville, ON	J.J. Dickie	9 (81)
	ESTERN CANADIAN DRAFT	1997 WI		Y DRAFT	1999 ENTR
From	Player Chosen	Rd	From	Player Chosen	Rd
Maple Ridge, BC	Chris Gill	1	Burnaby, BC	John Olson	1
Burnaby, BC	Dan Stroup	2	Rochester Inst. of Tech.	Kevin Langdale	1
Coquitlam, BC	Pat Coyle	3	Burnaby, BC	Adam Bysouth	2
			South Fraser, BC	Ryan Okada	3
L DRAFT	PANSION AND SUPPLEMENTAI	1997 EX	Whitby, ON	Brad Reed	5
From	Player Chosen	Rd	Whitby, ON	Niall Maynard	6
Buffalo, NY	Bill Callan	1	South Fraser, BC	Jayme Bryde	7
Six Nations, ON	Dallas Squire	2	New Westminster, BC	Mike Kennedy	8
Brooklin, ON	Jonas Derks	3	St. Catharines, ON	Matt Roik	9





VANCOUVER STEALTH

Langley Events Centre • #273- 7888 200 St. • Township of Langley, BC V2Y 3J4 • Phone: 604-882-8800 • www.stealthlax.com

TEAM DIRECTORY

Team Owners:	Bill & Denise Watkins
President:	David Takata
General Manager:	Doug Locker
Head Coach:	Chris Hall
Assistant Coaches:	Art Webster, Dan Stroup, Jason Bloom, Dave Evans
Director - Player Development:	
Scout:	Joe Romano
Eastern Scout:	Mark Baldini
Media Relations Coordinator:	Kyle Donen
Phone:	
E-Mail:	kdonen@langleyeventscentre.com
	NLL on YouTube (Online)

TEAM INFORMATION

Home Arena/Seating Capacity	Langley Events Centre/5,500
NLL Team Established 1999 (Albany), 2003 (San Jose)	, 2009 (Washington), 2014 (Vancouver)
Colors	Black, Red, White

2014 Schedule

1/4/2014 - Vancouver @ Colorado 1/11/2014 - Minnesota @ Vancouver 1/17/2014 - Colorado @ Vancouver 1/18/2014 - Vancouver @ Calgary 1/25/2014 - Edmonton @ Vancouver 1/31/2014 - Vancouver @ Toronto 2/1/2014 - Vancouver @ Philadelphia 2/8/2014 - Colorado @ Vancouver 2/14/2014 - Vancouver @ Colorado 2/15/2014 - Vancouver @ Calgary 3/8/2014 - Vancouver @ Edmonton 3/21/2014 - Calgary @ Vancouver 3/29/2014 - Buffalo @ Vancouver 4/5/2014 - Toronto @ Vancouver 4/12/2014 - Vancouver @ Rochester 4/19/2014 - Philadelphia @ Vancouver 4/25/2014 - Vancouver @ Edmonton 4/26/2014 - Calgary @ Vancouver

2013 Results Regular Season Record: 9-7 • Playoffs: 2-1

1/5/2013 - Rochester 12 @ Washington 13 1/12/2013 - Washington 17 @ Colorado 13 1/20/2013 - Edmonton 18 @ Washington 10 1/25/2013 - Washington 12 @ Edmonton 10 1/26/2013 - Washington 14 @ Minnesota 15 2/2/2013 - Washington 6 @ Rochester 7 2/9/2013 - Colorado 6 @ Washington 13 2/15/2013 - Washington 10 @ Edmonton 15 2/23/2013 - Calgary 14 @ Washington 16 3/3/2013 - Minnesota 8 @ Washington 11 3/9/2013 - Washington 16 @ Philadelphia 10 3/16/2013 - Washington 5 @ Minnesota 12 3/30/2013 - Calgary 13 @ Washington 11 4/6/2013 - Washington 12 @ Calgary 11 4/13/2013 - Buffalo 15 @ Washington 10 4/20/2013 - Philadelphia 13 @ Washington 17 4/27/2013 - Edmonton 11 @ Washington 12* 5/4/2013 - Washington 14 @ Calgary 13* 5/11/2013 - Rochester 11 @ Washington 10*

* -- Playoff Game





Doug Locker Vice President and General Manager



Chris Hall Head Coach



Kyle Donen Media Relations Coordinator



STEALTH 2013 REGULAR SEASON STATISTICS

#	Name	GP	G	Α	PTS	PIM	PPG	SHG	S	SOG	SOFF	LB	TO	FT	FO	FOW	FOL	F0%
10	Rhys Duch	16	45	51	96	6	7	3	211	150	61	62	60	4	0	0	0	0.0
42	Lewis Ratcliff	16	31	36	67	0	8	1	229	173	56	40	30	2	0	0	0	0.0
83	Athan lannucci	14	22	25	47	8	4	0	150	98	52	40	43	0	0	0	0	0.0
27	Cliff Smith	15	15	30	45	4	0	1	92	68	24	26	18	1	0	0	0	0.0
26	Brett Bucktooth	16	16	28	44	6	7	0	84	64	20	46	28	5	0	0	0	0.0
73	Dean Hill	16	20	18	38	4	8	0	74	60	14	29	13	0	0	0	0	0.0
9	Kyle Buchanan	9	4	18	22	2	0	1	42	28	14	26	15	1	0	0	0	0.0
23	Mike Grimes	16	8	12	20	23	0	0	24	19	5	95	13	14	0	0	0	0.0
91	Tyler Garrison	16	4	10	14	17	0	0	21	18	3	42	6	21	4	1	3	25.0
32	Mitch McMichael	14	5	9	14	13	0	0	34	26	8	43	12	4	13	9	4	69.2
3	Jeff Moleski	11	5	8	13	21	0	2	17	14	3	66	12	7	0	0	0	0.0
11	Kyle Sorensen	16	3	8	11	27	0	0	18	13	5	71	14	23	1	0	1	0.0
2	Matt Beers	16	2	8	10	60	0	0	16	8	8	62	10	19	0	0	0	0.0
41	Bob Snider	16	5	4	9	0	0	0	18	14	4	169	18	2	428	262	166	61.2
19	Justin Salt	13	4	4	8	2	0	1	10	7	3	39	9	7	0	0	0	0.0
00	Tyler Richards	13	0	7	7	13	0	0	0	0	0	23	8	4	0	0	0	0.0
6	Curtis Hodgson	16	3	4	7	2	0	0	10	5	5	45	4	3	0	0	0	0.0
21	Tim Henderson	11	0	4	4	17	0	0	8	6	2	19	5	2	0	0	0	0.0
16	Mitch Jones	3	1	3	4	0	0	0	17	11	6	1	3	0	0	0	0	0.0
24	Chris O'Dougherty	15	0	2	2	9	0	0	4	4	0	44	5	6	0	0	0	0.0
93	Nick Patterson	2	0	1	1	2	0	0	0	0	0	7	1	0	0	0	0	0.0
44	Chris McElroy	4	0	0	0	2	0	0	1	1	0	8	2	1	0	0	0	0.0
20	Justin Pychel	9	0	0	0	18	0	0	2	0	2	16	1	0	0	0	0	0.0
66	David Joyce	1	0	0	0	0	0	0	0	0	0	1	0	1	0	0	0	0.0
28	Billy Hostrawser	9	0	0	0	20	0	0	0	0	0	16	2	1	0	0	0	0.0
33	Matt Roik	2	0	0	0	0	0	0	0	0	0	0	0	1	0	0	0	0.0

GOALTENDER

#	Name	GP	MIN	W	L	SOG	GA	GAA	SV	SV%	
00	Tyler Richards	15	818:50	8	5	728	149	10.92	579	.795	
93	Nick Patterson	9	114:14	1	1	107	32	16.81	75	.701	
34	Neil Tyacke	1	11:19	0	0	7	3	15.91	4	.571	
33	Matt Roik	7	15:37	0	1	15	6	23.05	9	.600	



STEALTH 2013 PLAYOFF STATISTICS

#	Name	GP	G	Α	PTS	PIM	PPG	SHG	S	SOG	SOFF	LB	TO	FT	FO	FOW	FOL	F0%
10	Rhys Duch	3	10	7	17	2	4	0	41	32	9	10	10	1	0	0	0	0.0
26	Brett Bucktooth	3	4	10	14	0	1	0	28	19	9	6	4	0	0	0	0	0.0
83	Athan lannucci	3	6	7	13	0	1	0	29	18	11	4	10	0	0	0	0	0.0
42	Lewis Ratcliff	3	3	9	12	0	1	0	26	16	10	4	5	0	0	0	0	0.0
27	Cliff Smith	3	3	6	9	0	0	0	14	11	3	4	3	0	0	0	0	0.0
91	Tyler Garrison	3	4	1	5	0	0	0	8	7	1	8	2	2	0	0	0	0.0
23	Mike Grimes	3	1	4	5	0	0	0	8	6	2	13	1	2	0	0	0	0.0
00	Tyler Richards	3	0	4	4	0	0	0	1	0	1	5	0	1	0	0	0	0.0
3	Jeff Moleski	3	1	2	3	4	0	0	4	4	0	17	1	0	0	0	0	0.0
73	Dean Hill	3	1	2	3	0	1	0	19	13	6	6	1	0	0	0	0	0.0
11	Kyle Sorensen	3	0	2	2	2	0	0	3	2	1	14	1	0	0	0	0	0.0
19	Justin Salt	3	2	0	2	0	0	0	6	5	1	7	1	1	0	0	0	0.0
41	Bob Snider	3	0	1	1	0	0	0	1	0	1	22	6	1	82	47	35	57.3
28	Billy Hostrawser	3	0	1	1	2	0	0	1	1	0	6	1	1	0	0	0	0.0
21	Tim Henderson	3	1	0	1	0	0	0	3	3	0	3	1	0	0	0	0	0.0
24	Chris O'Dougherty	3	0	0	0	0	0	0	1	1	0	6	1	2	0	0	0	0.0
2	Matt Beers	3	0	0	0	10	0	0	2	0	2	9	1	2	0	0	0	0.0
9	Kyle Buchanan	1	0	0	0	0	0	0	1	1	0	0	0	0	0	0	0	0.0
6	Curtis Hodgson	3	0	0	0	0	0	0	1	1	0	8	2	4	0	0	0	0.0
20	Justin Pychel	2	0	0	0	2	0	0	0	0	0	1	0	0	0	0	0	0.0

GOALTENDER

#	Name	GP	MIN	W	L	SOG	GA	GAA	SV	SV%	
00	Tyler Richards	3	177:25	2	1	153	35	11.84	118	.771	
33	Matt Roik	3	2:35	0	0	2	0	0.00	2	1.000	

No.

No.



No.

STEALTH REGULAR SEASON CAREER RECORDS

GAMES PLAYED		ASSISTS		LOOSE BALLS		PENALTY MINUTES
Name	No.	Name	No.	Name	No.	Name
Curtis Hodgson	143	Gary Rosyski	280	Eric Martin	848	Eric Martin
Gary Rosyski	132	Rhys Duch	252	Cam Woods	799	Shaydon Santos
Cam Sedgwick	120	Josh Sanderson	246	Gary Rosyski	636	Gary Rosyski
Eric Martin	114	Cam Sedgwick	236	Curtis Hodgson	543	Cam Woods
Shaydon Santos	111	Jeff Zywicki	203	Phil Sanderson	524	Kyle Sorensen
Cam Woods	106	Colin Doyle	193	Rob Blasdell	508	Jim Moss
Kyle Sorensen	91	Lewis Ratcliff	178	Jim Moss	488	Matt Beers
Jeff Zywicki	88	Luke Wiles	155	Bob Snider	473	Phil Sanderson
Jim Moss	81	Dan Teat	93	Jeff Zywicki	451	Mike Grimes
Rhys Duch	78	Eric Martin	80	Cam Sedgwick	417	Curtis Hodgson
Rob Blasdell	78					
		POINTS		FACEOFF WINS		FORCED TURNOVERS
GOALS		Name	No.	Name	No.	Name
N		Come Doguald	520	DICIL	007	Miles Crimeses
Name	No.	Gary Rosyski	530	Bob Snider	807	Mike Grimes
Name Gary Rosyski	No. 250	Rhys Duch	530 440	Bob Snider Steve Fannell	807 528	Kyle Sorensen
Gary Rosyski	250	Rhys Duch	440	Steve Fannell	528	Kyle Sorensen
Gary Rosyski Jeff Zywicki	250 191	Rhys Duch Jeff Zywicki	440 394	Steve Fannell Tim Booth	528 358	Kyle Sorensen Matt Beers
Gary Rosyski Jeff Zywicki Rhys Duch	250 191 188	Rhys Duch Jeff Zywicki Josh Sanderson	440 394 382	Steve Fannell Tim Booth Jamison Koesterer	528 358 351	Kyle Sorensen Matt Beers Eric Martin
Gary Rosyski Jeff Zywicki Rhys Duch Lewis Ratcliff	250 191 188 154	Rhys Duch Jeff Zywicki Josh Sanderson Cam Sedgwick	440 394 382 358	Steve Fannell Tim Booth Jamison Koesterer Chris Cercy	528 358 351 212	Kyle Sorensen Matt Beers Eric Martin Jeff Moleski
Gary Rosyski Jeff Zywicki Rhys Duch Lewis Ratcliff Josh Sanderson	250 191 188 154 136	Rhys Duch Jeff Zywicki Josh Sanderson Cam Sedgwick Lewis Ratcliff	440 394 382 358 332	Steve Fannell Tim Booth Jamison Koesterer Chris Cercy Shaydon Santos	528 358 351 212 164	Kyle Sorensen Matt Beers Eric Martin Jeff Moleski Jason Bloom
Gary Rosyski Jeff Zywicki Rhys Duch Lewis Ratcliff Josh Sanderson Mike Regan	250 191 188 154 136 128	Rhys Duch Jeff Zywicki Josh Sanderson Cam Sedgwick Lewis Ratcliff Colin Doyle	440 394 382 358 332 280	Steve Fannell Tim Booth Jamison Koesterer Chris Cercy Shaydon Santos Darren Reisig	528 358 351 212 164 140	Kyle Sorensen Matt Beers Eric Martin Jeff Moleski Jason Bloom Curtis Hodgson
Gary Rosyski Jeff Zywicki Rhys Duch Lewis Ratcliff Josh Sanderson Mike Regan Dan Teat	250 191 188 154 136 128 125	Rhys Duch Jeff Zywicki Josh Sanderson Cam Sedgwick Lewis Ratcliff Colin Doyle Luke Wiles	440 394 382 358 332 280 271	Steve Fannell Tim Booth Jamison Koesterer Chris Cercy Shaydon Santos Darren Reisig Drew Virk	528 358 351 212 164 140 125	Kyle Sorensen Matt Beers Eric Martin Jeff Moleski Jason Bloom Curtis Hodgson Tyler Garrison

GAMES PLAYED		ASSISTS		LOOSE BALLS
Name	No.	Name	No.	Name
Kyle Sorensen	14	Rhys Duch	35	Eric Martin
Curtis Hodgson	14	Gary Rosyski	25	Kyle Sorensen
Tyler Richards	11	Colin Doyle	25	Mike Grimes
Mike Grimes	11	Lewis Ratcliff	25	Rhys Duch
Cam Sedgwick	11	Cam Sedgwick	23	Jeff Zywicki
Rhys Duch	11	Jeff Zywicki	20	Paul Rabil
Jeff Zywicki	11	Luke Wiles	15	Curtis Hodgson
Eric Martin	11	Josh Sanderson	12	Bob Snider
Matt Roik	9	Brett Bucktooth	10	Matt Beers
Matt Beers	9	Mike Grimes	10	Cam Sedgwick
Lewis Ratcliff	9	Tyler Richards	10	
				FACEOFF WINS
GOALS		POINTS		Name
Name	No.	Name	No.	Bob Snider
Jeff Zywicki	32	Rhys Duch	65	Tim Booth
Rhys Duch	30	Jeff Zywicki	52	Jamison Koesterer
Lewis Ratcliff	17	Lewis Ratcliff	42	Steve Fannell
Gary Rosyski	13	Gary Rosyski	38	Andrew Biers
Cam Sedgwick	10	Cam Sedgwick	33	Chris Cercys
Josh Sanderson	9	Colin Doyle	31	
Luke Wiles	9	Luke Wiles	24	
Paul Rabil	8	Josh Sanderson	21	
Dan Teat	7	Paul Rabil	17	
		Brett Bucktooth	14	
		Cliff Smith	14	

FORCED TURNOVER	RS
Name	No.
Mike Grimes	10
Paul Rabil	5
Curtis Hodgson	5
Matt Beers	4
Craig Conn	3
PENALTY MINUTES	
Name	No.
Eric Martin	33
Kyle Sorensen	20
Paul Rabil	18
Matt Beers	16
Shaydon Santos	10
Rhys Duch	8
Mike Grimes	8
Jim Moss	7
Luke Wiles	7
GOALKEEPER MINU	ITES
Name	No.
Tyler Richards	619
Anthony Cosmo	166
Rob Blasdell	161

No.

No.

Rob Blasdell	3966
Tyler Richards	3025
Anthony Cosmo	3021
Matt Roik	1342
Brandon Miller	921
Aaron Bold	399
Kevin Croswell	149
Nick Patterson	114
GOALTENDER SAVES	
GOALTENDER SAVES Name	No.
	No. 2493
Name	
Name Rob Blasdell	2493
Name Rob Blasdell Tyler Richards	2493 2089
Name Rob Blasdell Tyler Richards Anthony Cosmo	2493 2089 1942
Name Rob Blasdell Tyler Richards Anthony Cosmo Matt Roik	2493 2089 1942 807

GOALTENDER MINUTES

Name

GOALKEEPER SAVES							
Name	No.						
Tyler Richards	439						
Anthony Cosmo	103						
Rob Blasdell	100						



STEALTH SINGLE-SEASON RECORDS

GOALS			POINTS			PENALTY MINUTES			FACE-OFFS WON		
Jeff Zywicki	48	2008	Colin Doyle	111	2009	Eric Martin	89	2009	Bob Snider	319	2012
Lewis Ratcliff	46	2010	Josh Sanderson	103	2002	Eric Martin	71	2008	Jamison Koesterer	265	2010
Rhys Duch	45	2013	Lewis Ratcliff	97	2010	Matt Beers	67	2010	Bob Snider	262	2013
Mike Regan	44	2004	Rhys Duch	96	2013	Matt Beers	60	2013	Bob Snider	226	2011
Gary Rosyski	44	2002	Lewis Ratcliff	92	2011	Gary Rosyski	58	2000	Steve Fannell	215	2001
Rhys Duch	42	2011	Rhys Duch	90	2011	Kyle Sorensen	55	2008	Chris Cercy	212	2004
Ted Dowling	41	2000	Jeff Zywicki	90	2008	Jim Moss	53	2002	Tim Booth	191	2008
Lewis Ratcliff	41	2011	Josh Sanderson	89	2004	Eric Martin	53	2010	Tim Booth	167	2007
Jeff Zywicki	40	2007	Rhys Duch	89	2009	Shaydon Santos	53	2002	Steve Fannell	157	2000
Colin Doyle	38	2009	Colin Doyle	88	2008	Gary Rosyski	49	2003	Steve Fannell	156	2002
Nick Trudeau	38	2002									
			LOOSE BALLS			FORCED TURNOVER	S (OFFICIAL	SINCE 2011)	SAVES		
ASSISTS			Bob Snider	202	2012	Mike Grimes	27	2011	Rob Blasdell	644	2002
Colin Doyle	73	2009	Bob Snider	169	2013	Kyle Sorensen	23	2013	Tyler Richards	579	2012
Josh Sanderson	68	2002	Rob Blasdell	158	2002	Tyler Garrison	21	2013	Anthony Cosmo	571	2008
Josh Sanderson	61	2004	Cam Woods	154	2001	Matt Beers	19	2013	Anthony Cosmo	524	2000
Colin Doyle	61	2008	Phil Sanderson	154	2001	Eric Martin	18	2011	Tyler Richards	514	2012
Colin Doyle	59	2007	Paul Rabil	153	2011	Jason Bloom	16	2011	Rob Blasdell	513	2003
Rhys Duch	54	2009	Eric Martin	151	2008	Mike Grimes	14	2012	Rob Blasdell	474	2003
Rhys Duch	53	2010	Eric Martin	132	2007	Kyle Sorensen	14	2012	Tyler Richards	463	2011
Luke Wiles	52	2007	John Rosa	127	2000	Mike Grimes	14	2013	Rob Blasdell	434	2000
Lewis Ratcliff	51	2010	Jim Moss	127	2002	Paul Rabil	13	2011	Anthony Cosmo	427	2005
Lewis Ratcliff	51	2011				Matt Beers	13	2012		/	_ , , , ,
Rhys Duch	51	2013									

STEALTH ALL-TIME RECORDS VS. OPPONENTS

			RE	GULAR SE									PLAYOF					
		ROAD			HOME			OVERA			ROAD			HOME			VERAL	
	GP	W	L	GP	W	L	GP	W	L	GP	W	L	GP	W	L	GP	W	L
Buffalo	7	3	4	8	2	6	15	5	10									
Calgary	13	9	4	16	4	12	29	13	16	3	2	1	1	0	1	4	2	2
Colorado	17	8	9	16	13	3	33	21	12	1	1	0	-	-	-	1	1	0
(as Colorado)	16	7	9	14	12	2	30	19	11	1	1	0	-	-	-	1	1	0
(as Was. Power)	1	1	0	1	0	1	2	1	1									
(as Pit. C.Fire)	-	-	-	1	1	0	1	1	0									
Edmonton	10	5	5	11	7	4	21	12	9	-	-	-	2	2	0	2	2	0
Minnesota	7	0	7	9	5	4	16	5	11	1	1	0	1	1	0	2	2	0
Philadelphia	7	1	6	7	4	3	14	5	9									
Rochester	8	2	6	9	3	6	17	5	12	-	-	-	2	1	1	2	1	1
Toronto	6	2	4	3	1	2	9	3	6	1	0	1	2	1	1	3	1	2
Anaheim	5	4	1	3	3	0	8	7	1									
(as Anaheim)	3	2	1	2	2	0	5	4	1									
(as NJ Storm)	2	2	0	1	1	0	3	3	0									
Arizona	8	4	4	8	4	4	16	8	8	1	0	1	-	-	-	1	0	1
(as Arizona)	5	1	4	5	2	3	10	3	7	1	0	1	-	-	-	1	0	1
(as Columbus)	3	3	0	3	2	1	6	5	1									
Boston	2	0	2	1	1	0	3	1	2									
Chicago	-	-	-	2	1	1	2	1	1									
Montreal	1	1	0	1	1	0	2	2	0									
NY Saints	4	2	2	4	4	0	8	6	2									
Orlando	4	3	1	-		-	4	3	1									
(as Orlando)	1	1	0	_	_	_	1	1	0									
(as NY Titans)	3	2	1	_	_	-	3	2	1									
Ottawa	2	2	0	- 3	3	0	5	5	0									
(as Ottawa)	1	۲ 1	0	2	2	0	3	3	0									
· ,	-	1		2	1													
(as Syracuse) Portland	1	1	0	•	1	0	2	2	0	1	1	٥	1	0	1	n	1	1
	6	4	2	6	1	5	12	5	7	I	I	0	1	0	1	2	1	1
Vancouver Ravens	2		1	2	2	0	4	3	1									



STEALTH ALL-TIME DRAFT HISTORY

J E/		
2013 ENTRY		
Rd (overall)	Player Chosen	From
1 (8)	Cody Bremner	Cornell
2 (17)	Nick Weiss	Peterborough, ON
3 (20)	Tyler Digby Kevin Neufeld	Robert Morris Robert Morris
3 (22) 3 (26)	Brett Dobrav	
5 (20) 4 (36)	Blair Goss	Langley, BC Orangeville, ON
4 (30) 5 (41)	Josh Hawkins	Loyola
5 (45)	Brendan Rouse	New Westminster, BC
6 (54)	Chris Wardle	Victoria, BC
0 (54)	child warance	victoria, be
2012 ENTRY	DRAFT	
Rd (overall)	Player Chosen	From
2 (11)	Tyler Garrison	Coquitlam, BC
2 (12)	Billy Hostrawser	(Orangeville, ON
2 (19)	Justin Pychel	Six Nations, ON
3 (21)	Mitch Jones	Orangeville, ON
3 (23)	Tim Henderon	Army
4 (30)	TJ Cowx	Mars Hill
6 (48)	Kyle Buchanan	Robert Morris University
2011 ENTRY		_
Rd (overall)	Player Chosen	From
3 (21)	Mike Mallory	Delta, BC
3 (22)	Adam McGourty	Brampton, ON
4 (34)	Trevor Moore	Robert Morris University
5 (43)	Brett Hickey	Windsor, ON
6 (52)	Justin Salt	New Westminster, BC
	RSAL DRAFT (BOS)	
Rd (overall)	Player Chosen	
1 (8)	Jamie Rooney	
2 (17)	Josh Wasson	
3 (26)	Dan Teat	
4	Pass	
-		
2009 ENTRY	DRAFT	
Rd (overall)	Player Chosen	From
2 (13)	Matt Beers	Coquitlam, B.C.
2 (23)	Erik Sage	Victoria, B.C.
3 (24)	Ben Hunt	University of North Carolina
3 (29)	Rhys Jones	Victoria, B.C.
3 (30)	Ray Hodgkinson	Burnaby, B.C.
5 (49)	Chris Taylor	Georgetown University
6 (58)	Chris O'Dougherty	Rutgers University
2009 DISPE	DOAL DRAFT	
Rd (overall)	Player Chosen	
1 (7)	Peter Morgan	
2 (18)	Brad MacDonald	
3 (29)	Derek Lowe	
5 (27)	berenzone	
2008 ENTRY	DRAFT	
Rd (overall)	Player Chosen	From
1 (2)	Paul Rabil	Johns Hopkins University
1 (3)	Rhys Duch	University of Stony Brook
1 (5)	Kevin Huntley	Johns Hopkins University
3 (32)	Alex Turner	Simon Fraser University
5 (57)	Trevor Wagar	University of Vermont
6 (70)	Nick O'Hara	Duke University
	RSAL DRAFT (CHI)	
Rd (overall)	Player Chosen	
1(7)	Steve McKinlay	
2 (18)	Jake Byrne	
2008 DISPE	RSAL DRAFT (AZ)	
Rd (overall)	Player Chosen	
1 (8)	Mike Grimes	

IISIUKI		
2007 ENTRY	DRAFT	
Rd (overall)	Player Chosen	
1 (5)	Frank Resetarits	
1(7)	Tom Johnson	
3 (31) 4 (46)	Steve Panarelli Tyler Richards	
5 (64)	Trevor Scott	
6 (73)	Ray Megill	
6 (78)	Andrew Recchione	
2007 DISPE	DOVI DAVET	
Rd (overall)	Player Chosen	
1 (7)	Peter Veltman	
2 (18)	Sean Morris	
3 (31)	Keegan Davidson	
2006 ENTRY	DRAFT	
Rd (overall)	Player Chosen	
1 (1)	Ryan Benesch	
1 (2)	Kyle Sorensen	
1(7)	Paul Dawson	
2 (16) 4 (42)	Wes Green Brad Trottier	
5 (55)	Joe Vasold	
6 (68)	Steve Holmes	
2005 ENTRY		
2005 ENTRY Rd (overall)	Player Chosen	
1 (6)	Matt Vinc	
1 (8)	Jeff Zywicki	
1 (11)	Ed Brown	
2 (19)	Jarett Park	
3 (25)	Tony Frick	
4 (36) 5 (47)	Daryl Seymour Grant Halford	
6 (58)	Will Patton	
Rd (overall)	RSAL DRAFT Player Chosen	
1 (3)	Matt Roik	
2 (14)	Mike Law	
2004 ENTRY	DRAFT	
Rd (overall)	Player Chosen	
1 (3)	Ryan Boyle	
2 (12)	Eric Martin	
2 (17)	Mike Powell	
3 (24)	Matt Alrich Andrew Roth	
3 (28) 4 (39)	Nenad Gajic	
5 (51)	Drew Virk	
6 (62)	Walid Hajj	
6 (66)	Cory O'Neill	
2004 DISPE	RSAL DRAFT	
Rd (overall)	Player Chosen	
1 (4)	Kevin Olson	
2 (17)	Rich Catton	
2003 ENTRY	DRAFT	
Rd (overall)	Player Chosen	
1 (7)	Scott Ranger	
1 (10)	Kelly Hall Dorok Lowo	
2 (15) 2 (18)	Derek Lowe Andrew Biers	
2 (18)	Kyle McEwen	
4 (42)	Kitan Gbadebo	

2003 DISPERSAL DRAFT

Rd ^(overall)	Player Chosen
1 (5)	Brennan Day
2 (16)	Chris Konopliff
3 (27)	Rick Matthews

University of Albany **Bellarmine University** Syracuse University Coquitlam, BC Univ. of Massachusetts From Bellarmine University Canisius College University of Massachusetts Middlebury College Syracuse University Brown University Bucknell University Loyola College Univ. of California Santa Barbara

Rd ^(overall)	Player Chosen
1 (7)	Scott Ranger
1 (10)	Kelly Hall
2 (15)	Derek Lowe
2 (18)	Andrew Biers
2 (21)	Kyle McEwen
4 (42)	Kitan Gbadebo
5 (52)	Luke Gilbert
6 (62)	Matt Bontaites
7 (73)	Kevin Reid

Victoria, BC University of Maryland Kitchener, ON Brampton, ON Adelphi University Barrie, ON New York Tech University of Virginia From

From

From Princeton Universiy Salisbury University

Syracuse University University of Delaware Cortland State Burnaby, BC Univeristy of Maryland Georgetown University Salisbury University

From

Victoria, BC Whittier College Port Coquitlam, BC Whittier College New Westminster, BC Coquitlam, BC Whittier College Syracuse University Coquitlam, B

STEALTH'S COACHING HISTORY

Regular Season * Interim Coach			
Coach	W	L	Season
Sanderson, Terry	б	6	2000
Sanderson, Terry	5	9	2001
Total	11	15	
McMahon, Bob	14	2	2002
McMahon, Bob	8	8	2003
Total	22	10	
Mouradian, Johnny	11	5	2004
Mouradian, Johnny	4	12	2005
Total	15	17	
Christianson, Walt	5	11	2006
Christianson, Walt	9	7	2007
Christianson, Walt	9	7	2008
Total	23	25	
Dowling, Jeff	3	7	2009
Hall, Chris	4	2	2009
Hall, Chris	11	5	2010
Hall, Chris	8	8	2011
Hall, Chris	3	7	2012
Hall, Chris	9	7	2013
Total	35	29	
Webster, Art*	1	5	2012
	1 110	5 108	2012
Grand Total Playoffs			2012
Grand Total Playoffs Coach	110 W	108 L	Season
Grand Total Playoffs Coach	110	108	
Grand Total Playoffs Coach McMahon, Bob	110 W	108 L	Season
Grand Total Playoffs Coach McMahon, Bob Mouradian, Johnny Christianson, Walt	110 <u>W</u> 1	108 <u>L</u>	Season 2002
Grand Total Playoffs Coach McMahon, Bob Mouradian, Johnny Christianson, Walt Christianson, Walt	110 W 1 0 1 0	108 L 1 1 1 1 1	Season 2002 2004
Grand Total Playoffs Coach McMahon, Bob Mouradian, Johnny Christianson, Walt Christianson, Walt	110 W 1 0 1	108 L 1 1 1	Season 2002 2004 2007
Grand Total Playoffs Coach McMahon, Bob Mouradian, Johnny Christianson, Walt Christianson, Walt Total	110 W 1 0 1 0	108 L 1 1 1 1 1	Season 2002 2004 2007
Grand Total Playoffs Coach McMahon, Bob Mouradian, Johnny Christianson, Walt Christianson, Walt Total Hall, Chris	110 W 1 0 1 0 1 1 1 3	108 L 1 1 1 1 1 2	Season 2002 2004 2007 2008
Grand Total Playoffs Coach McMahon, Bob Mouradian, Johnny Christianson, Walt Christianson, Walt Total Hall, Chris Hall, Chris Hall, Chris	110 W 1 0 1 0 1 1 3 2	108 L 1 1 1 1 2 1 0 1	Season 2002 2004 2007 2008 2009 2010 2011
Grand Total Playoffs Coach McMahon, Bob Mouradian, Johnny Christianson, Walt Christianson, Walt Total Hall, Chris Hall, Chris Hall, Chris Hall, Chris Hall, Chris	110 W 1 0 1 0 1 1 3 2 2	108 L 1 1 1 1 2 1 0 1 1 1	Season 2002 2004 2007 2008 2009 2010
Webster, Art* Grand Total Playoffs Coach McMahon, Bob Mouradian, Johnny Christianson, Walt Christianson, Walt Total Hall, Chris Hall, Chris Hall, Chris Hall, Chris Hall, Chris Total	110 W 1 0 1 0 1 1 3 2	108 L 1 1 1 1 2 1 0 1	Season 2002 2004 2007 2008 2009 2010 2011



STEALTH ALL-TIME DRAFT HISTORY

2002 ENT	RY DRAFT		1999 EN	RY DRAFT
Rd (overall)	Player Chosen	From	Rd	Player Chosen
1 (8)	Josh Coffman	Syracuse University	1 (6)	Scott Stewart
2 (11)	Brock Boyle	Mississauga, ON	3 (18)	Rob Kirkby
3 (11)	Mark Morley	University of Massachusetts	4 (26)	Ken Montour
4 (48)	Josh McNaughton	Halton Hills, ON	5 (34)	Hamilton Pollar
5 (60)	Jamie Dowdell	Orangeville, ON	6 (42)	Kevin Howard
6 (72)	Michael McKay	Whitby, ON	7 (50)	Dennis DeBussc
7 (84)	Tyler Harris	Clarington, ON	8 (58)	Bruce Murray
8 (96)	Pat Magee	Toronto, ON	9 (66)	Bruce Codd
9 (108)	Mike Mastriani	Siena College		
2001 ENT	RY DRAFT			
Rd (overall)	Player Chosen	From		
1 (7)	Brian Kazarian	Orangeville, ON		
2 (20)	Chris White	Peterborough, ON		
3 (32)	Jeff Sonke	University of North Carolina		
3 (33)	Doug Shanahan	Hofstra University		
4 (46)	Stuart Schwartz	Duke University		
5 (59)	Brock Robertson	Orillia, ON		
6 (72)	John Madigan	University of Massachusetts		
7 (85)	Kyle Szymaczyk	Johns Hopkins University		
8 (98)	Bobby Gormsen	University of North Carolina		
9 (111)	Steve Field	Marymount College		
2000 ENT	RY DRAFT			
Rd (overall)	Player Chosen	From		
2 (10)	Mike Regan	Butler University		
2 (14)	Aaron Wilson	Kitchener, ON		
3 (25)	Mark Steenhuis	St. Catharines, ON		
6 (50)	Charlie Parsons	Kitchener, ON		
6 (51)	Willy Buckland	Burlington, ON		
7 (59)	Greg Tregunno	Burlington, ON		
8 (68)	Darryl McDonald	St. Catharines, ON		
9 (77)	Jake Henhawk	Six Nations, ON		

1999 ENTRY DRAFT

n	From
	Burlington, ON
	Whitby, ON
	Six Nations, ON
ard	Penn State University
	Edmonton, AB
schere	University of Delaware
	New Westminster, BC
	Orangeville, ON





-1986-

3-13-86: Chris Fritz and Russ Cline incorporate the Eagle Pro Box Lacrosse League. Fritz is named President and Cline Executive Vice President. The League was to play in 1987 with four teams: Washington Wave at the Capital Centre; Baltimore Thunder at the Baltimore Arena; Philadelphia Wings at the Spectrum; and the New Jersey Saints at the Meadowlands Arena.

-1987-

1-9-87: The League makes final preparations to begin its first season with each of the four teams playing a six-game schedule, with three games at home and three on the road.

1-10-87: The first game in the League features Philadelphia at New Jersey in which the Saints defeat the Wings by the score of 11-8 before a crowd of 5,976 fans.

1-31-87: The Philadelphia Wings defeat the New Jersey Saints 17-11 at the Spectrum before a crowd of 14,903, the largest of 1987.

2-26-87: The Baltimore Thunder defeat the New Jersey Saints 14-9 in first round playoff action before a crowd of 8,586 at the Meadowlands. The Thunder advances to the championship game.

3-8-87: The Washington Wave advances to the championship game by defeating the Philadelphia Wings, 20-15.

3-21-87: The Baltimore Thunder, coached by Bob Griebe, defeat the Washington Wave by a score of 11-10 to capture the first League Championship. A crowd of 7,019 was on hand at the Capital Centre.

3-22-87: The League announces a total of 124,536 fans attend Eagle Pro Box Lacrosse League games in its first year.

5-13-87: The League announces that Darrell Russell has been named Commissioner of the League.

-1988-

1-2-88: The League begins its second year with each of the four teams playing an eight-game schedule.

1-3-88: The New Jersey Saints and the defending champion Baltimore Thunder open the season in New Jersey. The Saints downed the defending champs 16-10 in front of 7,130 fans at the Meadowlands.

3-6-88: The New Jersey Saints eliminate the Philadelphia Wings from the playoffs with a 12-10 victory in front of a crowd of 4,118.

3-20-88: The New Jersey Saints become the second League champions by defeating the Washington Wave, 17-16 before 8,125 fans at the Capital Centre. For the Wave, it was the second time in as many years they reached the championship game, only to come away on the short end of a one-goal game.

5-15-88: The league becomes known as the Major Indoor Lacrosse League (MILL)

10-18-88: The League announces that it will award expansion teams to Detroit and Boston. The teams will begin play in the 1989 season. The Detroit team will be named the Turbos and play in the Joe Louis Arena. Their team colors will be purple, silver and black. The Boston entry will be called the New England Blazers and play their home games at the Worcester Centrum. The Blazers will have green, orange, and white as their team colors.

10-27-88: The League announces that the Saints will relocate to the Nassau Coliseum on Long Island beginning in the 1989 season. The team name will be changed to the New York Saints to reflect their new home.

-1989-

1-6-89: The League prepares to open its third season with six teams – Baltimore Thunder, Detroit Turbos, New England Blazers, New York Saints, Philadelphia Wings and Washington Wave. Each of the six teams will play an eight-game schedule, with four home games and four road games.

1-7-89: In its first ever regular season game, 12,171 Detroit fans watch the expansion Turbos defeat the Washington Wave, 11-9, in the 1989 League opener.

2-4-89: The New York Saints defeat the Baltimore Thunder, 12-11, in the lone overtime game of the 1989 season.

3-19-89: Regular season attendance figures for the League total 230,724 for 24 regular season games, an average of 9,614 per game.

4-1-89: The New York Saints knock the Detroit Turbos out of the playoffs with a 9-8 win.

4-7-89: The Philadelphia Wings became the third different team to capture the League Championship. In front of a record post-season crowd of 16,042 Philadelphia fans at the Spectrum, the Wings defeat the New York Saints, 11-10, to win the title.

4-8-89: The League announces its attendance figures for the 1989 regular and post-season games. Attendance reached 255,088 in 1989, an average of 9,811 per game. 6-14-89: The League announces a new expansion Pittsburgh Bulls. The Bulls will call the Civic Arena home and sport the traditional Pittsburgh colors of black and gold.

-1990-

1-4-90: The League prepares to open its fourth season with six teams – Baltimore Thunder, Detroit Turbos, New England Blazers, New York Saints, Philadelphia Wings and Pittsburgh Bulls. Each of the six teams will once again play an eight-game schedule featuring four home and away games.

1-5-90: In its first ever-regular season game, 9,213 Pittsburgh fans watch the expansion Bulls defeat the New England Blazers, 14-11, in the League's regular season opener.

2-17-90: A crowd of 10,904 witnessed the first regular season double overtime game in League history, as the Philadelphia Wings edge the Baltimore Thunder 13-12.

3-24-90: The New York Saints defeat the Philadelphia Wings, 8-5, before the first sellout and largest crowd in League history - 17,177 at the Spectrum in Philadelphia. The Saints victory forces a rematch the next week in the playoffs.

3-25-90: The League announces that the 1990 regular season attendance figures reached 262,554.

3-26-90: The League announces its first All-Pro teams. First team honors go to Rick Sowell of the Baltimore Thunder, Brad Kotz and John Tucker of the Philadelphia Wings, Brian Nikula of the Pittsburgh Bulls, Jay Fay of the New England Blazers and Ted Sawicki of the Detroit Turbos. Second team honors go to Toby Boucher and Dan O'Neill of the New England Blazers, Tim Welsh of the Baltimore Thunder, Don Borges of the New York Saints, Dave Pietramala of the Pittsburgh Bulls and Ron Martinello of the Detroit Turbos.

4-7-90: The Philadelphia Wings become the first team to win two League Championship Games, as the defeat the New England Blazers 17-7, in front of 11,479 fans at the Spectrum.

4-14-90: The League announces that attendance for the 26 games were 287,585, an average of 11,060 per game.

5-27-90: The League announces that identical twins Paul and Gary Gait, who earned three-time All-American status at Syracuse University, were drafted and signed to play with the Detroit Turbos. The Gaits were the leaders on the Syracuse NCAA Championship teams of 1988, 1989, and 1990.

12-4-90: The season schedule is increased from eight games to ten, with each team playing five games at home and on the road.

12-29-90: The professional debuts of Detroit rookie twin brothers Paul and Gary Gait was successful, as they paced the Turbos to a 20-16 victory over the Baltimore Thunder.

-1991-

2-8-91: Rick Nichols is appointed as Vice President and General Manager of the League.

2-10-91: The Detroit Turbos outpace the Philadelphia Wings, 14-12, at the Spectrum before 16,642 fans, the largest crowd of the season.

3-27-91: 1991 was a record-breaking year, especially in Detroit. Rookies Paul and Gary Gait set new standards in most offensive categories. Paul scored a record 47 goals, while Gary was second in the league with 32. Gary established new records with 36 assists and 68 points. Both Gait brothers are named First Team All-Pro. As a team, the Turbos set records for goals scored with 184, assists with 227 and total points with 411.

4-6-91: The Detroit Turbos defeat the Baltimore Thunder, 14-12, to claim the League's fifth title and the Turbos first. The World Championship Game was attended by 10,814 at the Baltimore Arena.

4-20-91: The National Division All-Stars defeat the American Division All-Stars, 25-20, in the inaugural League All-Star Game. A crowd of 7,658 witnesses the All-Star gala at the Spectrum in Philadelphia.

10-1-91: The League announces the Buffalo Bandits as an expansion team to join the league for the 1992 season. The Bandits name Bob "Buff" McCready as head coach, Johnny Mouradian as General Manager, and Peter Crawford as assistant coach.

10-15-91: The League announces the New England Blazers will move their home games to the historic Boston Garden, and will be known as the Boston Blazers.

-1992-

1-4-92: The expansion Buffalo Bandits lose to the New York Saints, 21-17, in their debut with 9,052 in attendance at the Memorial Auditorium in Buffalo.

2-28-92: The Buffalo Bandits defeat the Philadelphia Wings, 20-11, in their first ever sellout of 16,325 in Memorial Auditorium. It marks the second sellout in League history.

4-11-92: For the first time since the League's inaugural season, an expansion team wins the League's World Championship, as the Buffalo Bandits defeat the Philadelphia Wings, 11-10, in an exciting overtime game. The game was broadcast live in Buffalo on Empire Sports Network.



-1993-

1-9-93: The League begins its seventh season of indoor lacrosse when the Baltimore Thunder defeats the Boston Blazers, 18-17, before 8,134 fans at the Baltimore Arena.

2-6-93: Paul Gait becomes the first League player to score 100 career goals during a six-goal, two-assist night in helping his new team, the Philadelphia Wings, defeat the arch-rival New York Saints, 13-8, before 16,731 at the Spectrum.

3-13-93: The "Blizzard of the Century" slams the Northeastern United States, forcing the first cancellations in League history, when three venues (Buffalo, Boston and Philadelphia) are closed because of severe weather conditions.

3-20-93: The defending champion Buffalo Bandits become the first team to sell out every regular season home game, defeating the Detroit Turbos, 20-14, before 16,325 fans.

4-10-93: Buffalo wins their second consecutive League Championship with a 13-12 comeback victory over the Philadelphia Wings before 16,325 in sold out Memorial Auditorium. The Bandits keep their 18-game winning streak alive, the longest in league history. Buffalo joins the Wings as the only team to win back-to-back championships.

6-7-93: Bruce Lucker joins the League as its third owner, heading a minority investment consortium.

11-30-93: ESPN signs a six-year agreement, making them the network of the League. Regular season games will be shown on ESPN2, as well as the playoff broadcasts on both ESPN and ESPN2.

12-8-93: The League and the Players Association announce a three-year contract agreement.

-1994-

1-8-94: The League begins its eighth season when the Detroit Turbos defeat the Baltimore Thunder, 15-8, at the Baltimore Arena.

1-17-94: ESPN2's first Monday night broadcast features the Detroit Turbos against the Baltimore Thunder.

2-26-94: The record for fewest goals in a game was broken by the Philadelphia Wings when they scored only four goals against the New York Saints, in a 13-4 loss at Nassau Coliseum.

3-26-94: Paul Gait of the Philadelphia Wings breaks his own League record of eight goals in a game by scoring ten against the Boston Blazers at Boston Garden.

4-16-94: The Philadelphia Wings deny the Buffalo Bandits a third consecutive World Championship by defeating the Bandits, 26-15, in front of a sellout crowd of 16,284 at Memorial Auditorium. The win gives the Wings their third League Championship, the most of any team in the league. ESPN broadcasts the game live from Buffalo, marking the first live telecast by ESPN of a League game.

8-1-94: The League announces the Detroit Turbos will discontinue operations for future seasons.

10-4-94: The League announces the an expansion team in Rochester, New York will be named the Knighthawks, wear the colors white, teal, purple, and black and will play at the Rochester War Memorial.

-1995-

1-7-95: The expansion Rochester Knighthawks won their inaugural game, 12-8, against the New York Saints in the War Memorial.

1-20-95: For the first time in League history, Paul Gait (Rochester) played against his twin brother Gary Gait (Philadelphia).

3-11-95: Philadelphia breaks the League's attendance record as 17,380 fans witness the Wings defeat of the Baltimore Thunder in the regular season finale.

4-8-95: The Philadelphia Wings win back-to-back championships by defeating the Rochester Knighthawks, 15-14, in a thrilling overtime game. The Wings have won four League titles in their nine-year history.

10-3-95: The League announced the addition of the Charlotte Cobras for the 1996 season. The team will play at the Independence Arena and will wear the colors red, bronze and black.

10-10-95: The League announced its 1996 schedule with an expanded 10-game regular season. In addition, the Boston Blazers announced they will play at the new Fleet Center in 1996.

12-1-95: The 1996 television schedule was announced with the ESPN2 Game of the Week to be broadcast Monday nights from 7:30 p.m.-9:30 p.m. ET during the season.

12-30-95: The League kicks off its 10th Anniversary celebration season as the Baltimore Thunder defeat the Boston Blazers 15-11, before 5,122 fans at the Baltimore Arena.

-1996-

1-12-96: The expansion Charlotte Cobras open their inaugural season at the Independence Arena with a 17-4 loss to the Boston Blazers.

2-24-96: The fourth largest crowd in League history (16,818) watched the Philadelphia Wings defeat the Charlotte Cobras 26-11, at the CoreStates Spectrum in Philadelphia.

4-6-96: The Philadelphia Wings advance to their fifth consecutive World Championship Game by defeating the Boston Blazers 10-8, in the CoreStates Spectrum. This game marks the final game to be played in the Spectrum building, as the Wings move to the brand new CoreStates Center in 1997.

4-12-96: The Buffalo Bandits deny the Philadelphia Wings a third consecutive League World Championship by defeating the Wings 15-10, in front of a sold-out Memorial Auditorium in Buffalo. The win gives the Bandits their third League Championship in their history. The game also marks the final League game to be played in the historical Aud.

8-19-96: The League announces the Charlotte Cobras will discontinue operations for future seasons.

9-11-96: The League conducts its annual Entry Draft for the 1997 season via conference call with each team's head coach selecting players over five rounds. The New York Saints selected forward Tim Langton of Towson State as the number one pick in the draft.

-1997-

1-4-97: The eleventh season opens with three games, including Rochester playing Buffalo at the Bandits' new home, Marine Midland Arena, in front of a new League record (sellout) crowd of 18,595.

1-18-97: The League plays at another new facility as the Philadelphia Wings defeat the visiting Baltimore Thunder 16-11 at the CoreStates Center.

3-15-97: The Bandits match their opening night league attendance record, taking on the rival Wings before another capacity crowd of 18,595.

4-5-97: Rochester and Buffalo post semi-final playoff victories, marking the first time since 1991 that the League's World Championship Game will not include the Philadelphia Wings.

4-12-97: The Rochester Knighthawks claim their first World Championship in the league's final title game during the time it was known as the MILL. The visitors won before the third largest crowd in league history, with 18,055 in attendance at Marine Midland Arena.

7-21-97: A new entity, combining the tradition of the Major Indoor Lacrosse League with two expansion teams and individual team ownership is announced – the National Lacrosse League. Syracuse, New York (nicknamed Smash and playing at the Onondaga County War Memorial) and Hamilton, Ontario (nicknamed Raiders and playing at Copps Coliseum) are the new professional indoor lacrosse entries.

9-11-97: John Livsey, Jr. is named as the first Commissioner of the National Lacrosse League.

9-18-97: A blockbuster trade sees seven-time All-Pro Paul Gait go to the expansion Syracuse Smash in exchange for draft picks and player compensation.

11-8-97: A three-year collective bargaining agreement between the NLL and the Professional Lacrosse Players Association (PLPA) is announced.

11-24-97: The 1998 regular season schedule is announced, with teams now playing 12 games (six at home and six on the road) and facing their six opponents twice each (once at home and once on the road). In addition, the playoff format will see a best-of-three Championship Series with Semifinal playoff action to still take place in a single-game elimination format.

-1998-

1-3-98: The league plays its first ever game in Canada, as the expansion Ontario Raiders make their debut at Copps Coliseum in Hamilton. In the game, Rochester defeated Ontario in overtime, 15-14.

1-9-98: A television schedule providing game coverage over regional sports networks Comcast SportsNet, Empire Sports Network, and Home Team Sports is announced.

1-17-98: The Smash make their debut in Syracuse, defeating Thruway rival Rochester 14-12 at the Onondaga County War Memorial after starting off the season with two road losses.

3-21-98: The largest crowd of the season, 17,077, watch the host Philadelphia Wings drop a 15-14 decision to the New York Saints.

4-19-98: Baltimore plays their first post-season contest since 1993 and defeat Rochester to advance to the Championship Series against Philadelphia, who had defeated Buffalo one night earlier.

4-28-98: The Philadelphia Wings sweep the best-of-three Championship Series with a 17-12 win over the Thunder after having won 16-12 two days earlier. Game Two marks the first title game appearance by Baltimore since 1991 and the win is Philadelphia's fifth in franchise history. Wings goal tender Dallas Eliuk is named Championship Series MVP.

7-7-98: Over 40 players, coaches, and staff members from NLL teams represent their countries at the World Lacrosse Championships in Baltimore.



9-14-98: The League announces that for the first time the annual entry draft will be taken out of the office and held on-site, with Empire Sports Network providing coverage from the proceedings at the ESL Sports Centre in Rochester, New York.

9-22-98: Syracuse University all-time points leader Casey Powell is the first player chosen overall in the draft, selected by Rochester.

9-30-98: The League announces that the Board of Governors have approved the sale of the Ontario Raiders, who will be moved to Toronto where they will play their home games at Maple Leaf Gardens. The 1999 schedule is released; featuring seven teams playing 12 games each (six home, six away).

11-12-98: Ron Wicks, a former National Hockey League referee, is hired as the League's Director of Officials.

12-3-98: Toronto announces that their nickname will be "Rock" and unveils their logo and uniforms.

-1999-

1-9-99: Gary Gait of Baltimore scores ten times to tie the record for most goals in one game set by his twin brother Paul almost five years earlier.

1-22-99: Casey Powell makes his pro debut with one goal and three assists as Rochester wins in Philadelphia.

2-20-99: The All-Star Game is played, with the Canadians defeating the Americans 25-24 in overtime after a dramatic comeback by the Canadians. A crowd of 9,070 at the Blue Cross Arena in Rochester watches the game.

4-3-99: The largest crowd of the season, and fifth largest in the almost 13 years of pro indoor lacrosse, 17,573, watch the Philadelphia Wings edge the visiting New York Saints 10-9 at the First Union Center.

4-9-99: Three games close out the regular season, with a total of 384,761 fans attending the 42 League games in 1998-99, an average of 9,161 per game, a figure which is 1,400 more than the previous year.

4-14-99: Gary Gait is named Most Valuable Player for the fifth straight season.

4-16-99: A new record is set for fewest goals in a game by one team as the Philadelphia Wings beat Toronto goaltender Bob Watson just twice in a 13-2 Rock win at Maple Leaf Gardens in a Semifinal Playoff Game. The victory, coupled with Rochester's win in Baltimore the next day, sets the stage for a Champion-ship Game in Toronto.

4-23-99: The Toronto Rock finish the season with a perfect home record, going a combined 8-0 (regular season and playoffs) after a 13-10 win over the Rochester Knighthawks in the Championship Game before a sellout crowd of 15,691 in Maple Leaf Gardens. The game is televised throughout Canada by CTV SportsNet, and in the United States on ESPN2

7-1-99: A press conference is held at the Pepsi Arena to announce Albany, New York as an expansion team, the Albany Attack, to be owned by Herb Chorbajian.

8-2-99: A press conference is held at the Civic Arena in Pittsburgh, Pennsylvania to announce that the Baltimore Thunder have moved there and will be re-named.

9-21-99: The Entry Draft is held at Marine Midland Arena in Buffalo, with the Rochester Knighthawks making a trade which enables them to make the first selection overall – 1999 NCAA Division I Outstanding Player and Outstanding Attackman of the Year, John Grant, Jr. from the University of Delaware.

-2000-

2-12-00: The Pittsburgh CrosseFire acquire Paul Gait in a mid-season trade with the Syracuse Smash that reunites Paul with his brother Gary Gait for the first time in their pro careers since 1994.

2-26-00: 18,911 fans pack the First Union Center in Philadelphia to watch their Philadelphia Wings defeat the Pittsburgh CrosseFire 14-8. This is the largest single-game crowd to ever see a professional indoor lacrosse game.

4-19-00: Buffalo Bandits Captain and team leading scorer John Tavares, is named the 2000 Most Valuable Player. This marks the first time since 1994 that Gary Gait does not receive MVP honor. John Grant Jr. caps off his breakout rookie season by capturing the 2000 Rookie of the Year Award.

4-21-00: The Rochester Knighthawks defeat the Buffalo Bandits 15-11 in their Semifinal Game to earn their second straight berth in the Championship Game.

4-22-00: The Toronto Rock hold off the Philadelphia Wings 14-10 in their Semifinal Game for the right to defend their 1999 title, and set up a rematch of last year's final against Rochester.

5-6-00: Kaleb Toth beats Knighthawks goaltender Pat O'Toole with 1.1 seconds remaining in regulation time to give the Toronto Rock a 14-13 victory, and their second straight Championship. Dubbed the "Greatest Professional Indoor Lacrosse Game of All-Time", the 2000 Final is the last sporting event to be held in the historic Maple Leaf Gardens.

9-16-00: The city of Columbus, Ohio is granted an Expansion team.

9-17-00: At a press conference at the ESPNZone in New York City, Jim Jennings is named the new Commissioner of the National Lacrosse League. Jennings announces that League's Headquarters will be relocated from Buffalo, New York to Lyndhurst, New Jersey.

9-20-00: Commissioner Jim Jennings appoints George Daniel to the position of Deputy Commissioner and General Counsel for the NLL

1-21-00: The League holds it 2000 Entry Draft at the Air Canada Centre. The Columbus Landsharks drafted Tracey Kelusky from the University of Hartford as the first overall selection.

10-16-00: The sale of the Syracuse Smash is complete and the franchise will be relocated to Ottawa, Ontario. The Ottawa Rebel will begin play in the Corel Center in the 2000-2001 season.

10-25-00: The Pittsburgh CrosseFire are sold and relocated to Washington D.C., and the franchise is later re-named the Washington Power.

12-21-00: The season opens up with the Back-to-Back World Champion Toronto Rock hosting the Ottawa Rebel at the Air Canada Centre. The Rock won by a score of 17-7 in front of a crowd of 13,333.

12-30-00: The Washington Power mark the League's return to Washington DC. The Power loses to the Buffalo Bandits by a score of 20-19 at the MCI Center in Washington.

12-30-00: The expansion Columbus Landsharks play their first ever game on their home floor at the Nationwide Arena. Columbus loses to New York, 17-12, in front of 8,123.

-2001-

1-5-01: The League expands its growth in Canada as the Ottawa Rebel play their first-ever home game at the Corel Centre in Kanata, Ontario. The Rebel loses to the Toronto Rock, 16-7 in front of 12,193 fans.

3-17-01: Buffalo Bandits forward John Tavares collected his 86th point to break the League's single season scoring record at the HSBC Arena against the Albany Attack.

3-28-01: A press conference is held in Calgary, Alberta to announce the Calgary Roughnecks as the tenth League franchise. The Roughnecks are owned by Calgary businessman Brad Banister. The Roughnecks will play their home games at the Penngrowth Saddledome, starting in the 2001-2002 season.

3-31-01: The Toronto Rock sells out the Air Canada Centre. 19,059 fans pack the ACC as the Rock defeat the Columbus Landsharks 11-8. The crowd sets a new League single-game attendance record.

4-9-01: A press conference is held in Vancouver, British Columbia to announce the Vancouver Ravens as the eleventh League franchise. The Ravens will play their home games at General Motors Place, starting in the 2001–2002 season.

4-27-01: In front of the League's largest crowd in history, the Philadelphia Wings won their sixth League Championship Title with a 9-8 win over the Toronto Rock at the Air Canada Centre in front of 19,409 fans. Wings goaltender Dallas Eliuk is named Most Valuable Player.

5-2-01: A press conference is held in East Rutherford, New Jersey to announce the New Jersey Storm as the twelfth League franchise. The Storm is owned by former New Jersey Nets All-Star Jayson Williams. The Storm will play their home games at the Continental Airlines Arena in East Rutheford, New Jersey, starting in the 2001-2002 season.

5-4-01: A press conference is held in Montreal to announce the Montreal Express as the thirteenth League franchise. Randy Gilles and Michael Holliday are the principal owners. The Express will play their home games at the Molson Centre, starting in the 2001-2002 season.

8-13-01: The League relocates its office from Lyndhurst, NJ to New York City. The offices are located in the heart of midtown Manhattan.

8-20-01: The League announces a two-year agreement with CNN/Sports Illustrated to be the League's national broadcast partner in the United States for the 2001-02 and 2002-03 seasons. CNN/SI will broadcast 23 games throughout each season, including 17 "Game of the Week" broadcasts and all five playoff games, including the Championship Game in April of 2002.

8-25-01: The 2001 Entry Draft is held at the HSBC Arena in Buffalo. The New York Saints use the number one pick to draft Gavin Prout, a high-scoring forward from Whitby, Ontario.

9-5-01: The League announces a second national television partner in the United States. HDNet, the world's first all high-definition sports and entertainment network, announces it will carry 34 games during the upcoming season.

9-11-01: The terrorist attacks on the World Trade Center claim thousands of lives, including a former member of the New York Saints. John Salerno of Port Washington, New York played for the Saints in 1993. Salerno was an employee of Cantor Fitzgerald Securities, one of the hardest hit firms on September 11th.

9-20-01: The League announces Rogers Sportsnet to be the league's national broadcast partner in Canada. Sportsnet will broadcast 26 games during the 2001-2002 regular season. Sportsnet will also carry the 2001-2002 Playoffs, including the Championship Game in April of 2002.



11-16-01: The 2001-2002 regular season opens with the New Jersey Storm playing their inaugural game. The Storm fall to the Albany Attack by a score of 20-16 at the Pepsi Arena in Albany, New York.

11-24-01: The Calgary Roughnecks host the Montreal Express in the inaugural game for both clubs. History is made at the Penngrowth Saddledome in Calgary as the Express defeat the Roughnecks by a score of 32-17. The game sets new League records for most combined goals scored in one game (49), and most goals scored by one team in a single game (32). A crowd of 9,517 saw the historic game.

11-26-01: Paul Gait announces that his twelfth season in the League will be his last, set to retire following the 2001-2002 season. The Washington Power forward comes into the season as the League's second-leading goal scorer of all time, trailing only his brother Gary. The eight teams hosting home games against the Washington Power this season begin planning events as part of Paul Gait's Farewell Tour.

11-29-01: The Montreal Express hosted their first ever home-game. The Express beat Calgary 23-16 in front of 7,634 at the Molson Centre in Montreal.

11-30-01: The New Jersey Storm play their inaugural home game. The Storm fall to the New York Saints, 14-9 in front of 7,634 at the Continental Airlines Arena in East Rutherford, New Jersey.

12-1-01: The Vancouver Ravens play their inaugural home game at General Motors Place in Vancouver. The Ravens give the crowd of 13,772 much to cheer about, beating the Toronto Rock 13-12. The crowd makes history as the largest ever to attend the first home game of a new League franchise.

-2002-

1-12-02: The league holds its first-ever "Scoop n' Shoot" event. Scoop n' Shoot is a skills competition for children ages 6-14. The first Scoop n' Shoot participants test their skills during halftime of the New York Saints home game against the Philadelphia Wings. The program is an instant success – hundreds of youngsters would take part at Scoop n' Shoot events throughout the season.

1-26-02: The Toronto Rock fans make history again. A crowd of 18,543 fill the Air Canada Centre as the Rock defeat the Rochester Knighthawks, 14-9. The crowd is the sixth-largest in League history, and gives Toronto three of the top six single-game attendance records of all-time.

2-3-02: In Toronto, fans rally for a young lacrosse player recovering from a tragic accident. 15-year old Dustin Sanderson of Orangeville, Ontario was paralyzed from the waist down after being injured while playing lacrosse. The crowd of 14,515 join the team's corporate sponsors in raising thousands of dollars to assist in paying the medical bills for Dustin's recovery. Dustin conducted the ceremonial opening face-off, and the Toronto Rock defeated the Montreal Express, 17-12.

3-7-02: The Ottawa Rebel play for the first time at their new home, the Ottawa Civic Centre. The Rebel had played their first season and half of their second season at the Corel Centre in Kanata, Ontario. In the game, Ottawa loses to the Washington Power by a score of 18-15.

3-24-02: A new individual player record is set for assists in a single-season. Albany Attack forward Josh Sanderson tallies four assists, giving him a final total of 68 for the season. Sanderson breaks the previous record of 64, set by Buffalo Bandits forward John Tavares during the 2000-2001 season. The Tavares mark is still the highest for all seasons with fourteen regular season games or less.

3-24-02: Washington Power forward Paul Gait wins the League scoring title in his final regular season before retirement. Gait tallied 54 goals and 60 assists for 114 points.

3-24-02: The 2001-2002 regular season is complete. For the first time in League history, the Champions Cup Playoffs will feature six teams. Albany is the top seed, followed by Toronto, Washington, Rochester, Vancouver and Philadelphia.

3-28-02: The League's Board of Governors vote unanimously to raise the price of expansion franchises to three million dollars, U.S. funds. The previous price was one million.

4-5-02: In the first semi-final, the Toronto Rock defeat the Washington Power, 12-11 in double overtime. The loss eliminates Washington, and marks the end of Paul Gait's twelve-year career in the League. Gait retires with 404 regular-season goals (second highest of all time), 299 assists (fourth) for a total of 703 points (third). Gait was awarded with the League MVP Award for the 2001-2002 season.

4-13-02: The Albany Attack host the Toronto Rock in the 2002 Champion's Cup Final. The Rock defeat the Attack by a score of 13-12 to capture their third title, all won in the past four seasons. 9,289 fans watch the game at the Pepsi Arena in Albany. Toronto forward Colin Doyle was voted Championship Game MVP, scoring three goals and one assist.

4-21-02: The 2002 All-Star Game is played at the Mohegan Sun Arena in Uncasville, Connecticut. The All-Stars of the North Team, composed of players from Calgary, Montreal, Ottawa, Rochester, Toronto and Vancouver defeat the All-Stars of the South Team, composed of players from Albany, Buffalo, Columbus, New Jersey, New York, Philadelphia and Washington by a score of 14-10. Toronto Rock forward Steve Toll wins the All-Star Game MVP Award, scoring three goals and adding one assist.

7-9-02: The League announces the sale and relocation of the Washington Power franchise to the city of Denver, Colorado. The franchise will play its home games at the Pepsi Center. The team is now owned by Kroenke Sports Enterprises, whose holdings include the Colorado Avalanche, Denver Nuggets, Pepsi Center, and the yet-to-be-named Colorado NLL team. The new team marks the League's first United States team west of the Mississippi River.

8-16-02: The League grants a one-year suspension of operations to the Montreal Express franchise. The Express players will be dispersed to the other twelve NLL clubs via Dispersal Draft, to be held on the day of the 2002 Entry Draft.

9-17-02: The 2002 Entry Draft is held at the Air Canada Centre in Toronto. The Toronto Rock use the first selection to draft defenseman Patrick Merrill of Orangeville, Ontario and Mercyhurst College.

9-17-02: A Dispersal Draft of Montreal Express players is held prior to the Entry Draft. The Calgary Roughnecks use the first selection to draft forward Tracey Kelusky, a former number one Entry Draft selection and Rookie of the Year Winner in 2001.

10-16-02: The League introduces Labatt Blue as the official beer sponsor of the NLL.

10-24-02: Kroenke Sports Enterprises introduces the name and logo of the Colorado Mammoth.

12-6-02: New Jersey Storm goaltender Ginny Capicchoni becomes the first woman to play in the NLL. Capicchoni stops ten out of fifteen shots faced in helping the Storm defeat the Buffalo Bandits 14-12 in a preseason contest at HSBC Arena in Buffalo.

-2003-

1-3-03: The Colorado Mammoth play their inaugural home game at the Pepsi Center in Denver. The Mammoth treated the home crowd of 16,121 fans to a thrilling 13-12 win in double overtime against the Toronto Rock. The crowd broke the previous record for an inaugural home game attendance, previously held by the Vancouver Ravens (13,772 in 2001).

1-31-03: In front of a sellout crowd of 18,207 at the Pepsi Center, the Colorado Mammoth defeat the New York Saints by a score of 19-13. The crowd was the first of two sellout crowds the Mammoth would host during their first season.

4-11-03: In front of a season high crowd of 13,869 at the Saddledome, the Calgary Roughnecks defeat the Buffalo Bandits 16-14 in their final regular season game. The win propels the Roughnecks to their first franchise playoff appearance.

5-2-03: Colorado Forward Gary Gait is named the Most Valuable Player for the 2002-03 season while scoring 61 goals and picking up 35 assists for 96 points. Gait's teammate, Mammoth forward Brian Langtry, also earned Rookie of the Year honors.

5-3-03: The Rochester Knighthawks host the Toronto Rock in the 2003 Champion's Cup Final. The Rock defeated the Knighthawks by a score of 8-6 to capture their fourth title, all won in the past five seasons. 11,051 fans attend the game at the Blue Cross Arena in Rochester. Toronto goalie Bob Watson earns Championship Game MVP honors with his 40 saves.

6-9-03: The League announces the sale and relocation of the Albany Attack franchise to the city of San Jose, California. The franchise will play its home games at the HP Pavilion. The team will be owned and operated by a partnership consisting of two entities: Silicon Valley Sports and Entertainment, the marketing and business arm of the San Jose Sharks of the National Hockey League; the second partnership is a group of investors, lead by John Bergsma and Peter Wendell. The new team marks the League's first United States team on the west coast of the United States.

7-24-03: The League announces the sale and relocation of the New Jersey Storm to Anaheim, California. Home games will be played at the Arrowhead Pond of Anaheim. The team will be operated by the management and staff of the Arrowhead Pond. The new Anaheim team gives the league a presence in the second largest population and television market in the United States.

7-30-03: The League grants a one-year suspension of operations to the Ottawa Rebel franchise. The Ottawa players are dispersed to the other eleven teams via Dispersal Draft. The Anaheim, California franchise selects veteran goaltender Matt Disher with the first selection in the Dispersal Draft.

8-11-03: The League awards the 2004 All-Star Game to the city of Denver. The Colorado Mammoth and Pepsi Center are designated as the host team and arena for the All-Star Game, to be played on February 22nd, 2004.

8-22-03: The League grants a one-year suspension of operations to the New York Saints franchise. The Saints players are declared free agents. The team played its games at the Nassau Coliseum on Long Island.

8-28-03: The League announces the sale and relocation of the Columbus Landsharks to the city of Phoenix, Arizona. The Arizona team will be partially owned and operated by the Phoenix Coyotes of the National Hockey League. The team will join the Coyotes in playing at the brand new Glendale Arena, located in suburban Phoenix.



9-8-03: A new divisional format is announced for the regular season. The first ever Western Division will consist of Anaheim, Arizona, Calgary, Colorado, San Jose and Vancouver. The East will consist of Buffalo, Philadelphia, Rochester and Toronto. The top three teams in each division shall earn playoff berths, with the division champions receiving byes. The second and third place finishers shall face each other in the opening round with the winners facing their respective division champions in the semi-final round. The semi-final winners shall meet in the 2004 Champion's Cup Final with the higher seed hosting.

9-10-03: The Score network becomes the league's new national broadcast partner in Canada. The Score will consist of fifteen live regular season game broadcasts, spread across a "Game of the Week" format. The Score will also carry the 2002-2003 All-Star Game and Playoffs, including the Championship's Cup Game in April of 2003.

9-16-03: Bay Area Lacrosse introduces the name and logo of the San Jose Stealth.

9-17-03: Anaheim Lacrosse announces that the team will retain the same Storm logo and colors as used in their previous two seasons in New Jersey.

10-25-03: The 2003 Entry Draft is held at the Westin Harbour Castle in Toronto. The Vancouver Ravens use the first selection to draft Mark Miyashita from Canisius College.

11-15-03: Arizona Lacrosse introduces the name and logo of the Arizona Sting

12-17-03: League announces a new partnership with Fox Sports Net to broadcast NLL games to over 50 million homes during the 2003-04 season.

12-18-03: Toronto Rock forward Kevin Finneran announced his retirement from the National Lacrosse League after 13 seasons. Coined as the "Iron Man", Finneran holds the record for most consecutive indoor lacrosse games played in league history (138). In his career he accumulated 644 points on 262 goals and 382 assists.

12-22-03: The National Lacrosse League announces a return to the YES Network (Yankees Entertainment and Sports Network) for the 2003-04 season. The YES Network will carry eight regular season games with an emphasis on the league's two New York teams, the Buffalo Bandits and the Rochester Knighthawks.

12-26-2003: The Arizona Sting play their inaugural game at the Glendale Arena against the Vancouver Ravens. The Sting defeated the Ravens 16-12. The Vancouver-Arizona game was part of the Grand Opening Weekend of the Arena, which also serves as home of the Phoenix Coyotes of the National Hockey League.

-2004-

1-10-2004: The Arizona Sting defeated the Anaheim Storm in triple-overtime, 19-18, in front of 6,476 fans at the Arrowhead Pond in the NLL's first ever regular season game in Southern California. The game marked the first time an NLL game was decided in triple overtime.

1-10-04: The San Jose Stealth played their inaugural home opener. The Stealth defeated Colorado by score of 13-12 in front of 8,137 fans at HP Pavilion in San Jose. The Stealth went on to post a regular season home record of 7-1 in their inaugural season.

1-30-04: The Colorado Mammoth host a sellout crowd of 18,305 at Pepsi Center in a 14-13 loss to the Calgary Roughnecks. The Mammoth went on to record five sellout crowds on the season.

2-22-04: The 2004 All-Star Game was played in front of 16,742 fans at Pepsi Center in Denver, home of the Colorado Mammoth. The crowd was the largest All-Star Game crowd in league history. The East Division All-Stars defeated the West Division All-Stars by a score of 19-15.

2-29-04: Calgary Roughnecks goaltender Curtis Palidwor ties the goals against record for a single regular season game by holding the Arizona Sting to four goals in a 14-4 win. It was the eight time in league history that a team was held to four goals.

3-6-04: Arizona Sting goaltender Mike Miron ties the goals against record for a single regular season game by holding the Rochester Knighthawks to four goals in a 14-4 win. Miron tied the record only one week after Curtis Palidwor of the Roughnecks tied the same record against the Sting. It is the ninth time in league history that a team was held to four goals.

3-25-04: Gary Gait became the first player in league history to reach 1,000 career points. Gait scored six goals and added two assists for eight points to reach the milestone in an 18-6 victory over the San Jose Stealth in front of a sellout crowd of 18,305 at Pepsi Center in Denver.

5-6-04: Jim Veltman of the Toronto Rock was named the league MVP for the 2003-04 season. The award was Veltman's first league MVP award. Veltman totaled 12 goals and 53 assists for 65 points and led that league in loose balls for the twelfth time with 179. He has led the league in loose balls for each of his twelve seasons played.

5-7-04: The Calgary Roughnecks won their first ever Champion's Cup by defeating the Buffalo Bandits 14-11 at Pengrowth Saddledome in Calgary. The game was played in front of 19,289 fans. The sellout crowd is the largest in Roughnecks history and the second high single game attendance total in NLL history. 8-10-04: The league announces the placement of a franchise in Minnesota. The new team will be owned and operated by Minnesota Sports and Entertainment, owners of the Minnesota Wild of the National Hockey League. The Minnesota team will enter the league for the 2005 season and play its home games at the Xcel Energy Center in St. Paul.

10-01-04: The National Lacrosse League reached a new three-year Collective Bargaining Agreement with the Professional Lacrosse Player's Association (PLPA). The agreement covers the league's 2005, 2006 and 2007 seasons.

10-25-04: Minnesota Lacrosse introduces the name and logo of the Minnesota Swarm.

12-11-04: A new pre-season attendance record is set as 14,084 fans come to the Xcel Energy Center in St. Paul for the first home exhibition game of the expansion Minnesota Swarm. The game marks the first professional lacrosse game ever played in the state of Minnesota. The Swarm lose to Colorado by a score of 16-6.

-2005-

1-1-05: The Minnesota Swarm defeated the Rochester Knighthawks, 12-11, in front of 8,532 fans at the Blue Cross Arena in Rochester, to open the 2005 season. The expansion Swarm became only the third expansion team to win their inaugural game.

1-30-05: The league announced a historic television agreement with NBC Sports that would bring the game of lacrosse to network television for the first time in history of the sport. The announcement was made by Ken Schanzer, President, NBC Sports and NLL Commissioner Jim Jennings. NBC would provide live broadcasts of the NLL All-Star Game and Champion's Cup Final.

2-1-05: The league announced a weekly television broadcast schedule in the United States for the remainder of the 2005 season. The league would broadcast the "NLL Game of the Week" into millions of homes each week through its new broadcast partnerships with the America One Television Network and a host of regional sports networks across the country, including Cox Sports Television and Comcast stations across the country.

2-2-05: The league announced that the 2005 All-Star Game and Champion's Cup Final would each air on the CNBC Europe and CNBC Asia networks. The two networks, members of the NBC Universal family of stations, reach a combined 50 million homes throughout Europe and Asia.

2-11-05: Buffalo Bandits forward John Tavares tallied his 500th career assist in a 20-9 win over the Anaheim Storm as part of an eleven point performance (2G, 9A) that evening. The veteran forward was the first player to ever tally 500 career assists in league history.

2-19-05: Buffalo Bandits forward John Tavares reached another career milestone tallying his 1,000th career point in an 11-7 win over the Rochester Knighthawks. Tavares scored seven points on the evening (3 goals, 4 assists) and became just the second ever player to reach the 1,000 career point milestone. He reached the milestone in his 154th career regular season game, three games quicker than the only other player to reach the milestone, Colorado Mammoth forward Gary Gait. Gait tallied his 1,000th point on March 26, 2004 in his 157th career regular season game.

2-23-05: The league announced the television broadcast team for the 2005 All-Star Game, on NBC. Veteran National Hockey League announcer Mike "Doc" Emrick would handle the play-by-play, while Brian Shanahan from the Score would serve as the color analyst. NBC's Mark Morgan would be the sideline reporter.

2-26-05: The National Lacrosse League All-Star Game aired live on NBC at 2pm Eastern. The game became the first live broadcast of lacrosse on national U.S. network television. The game was also televised in Canada on The Score, and internationally via CNBC International, CNBC Asia and on Armed Forces Network. The East Division (Buffalo, Minnesota, Philadelphia, Rochester, Toronto) defeated the West Division (Anaheim, Arizona, Calgary, Colorado, San Jose) 11-10 in overtime in front of 11,511 fans at Pengrowth Saddledome in Calgary.

3-11-05: Buffalo Bandits veteran forward John Tavares scored his 500th career goal and was just the second ever player to reach the milestone. Tavares netted five goals on the evening and added five assists for ten points in a 23-16 victory over the Minnesota Swarm. After reaching the 500 goals mark, Tavares became the first ever player to reach all three major career milestones - 500 goals, 500 assists, and 1,000 points.

3-14-05: The NLL announced an agreement with Bell Express Vu, Canada's leading direct-to-home satellite television company to broadcast games to out-of-market fans on its pay-per-view channels to regions of Canada that are outside of the regional broadcast territories.

3-24-05: Legendary lacrosse superstars and twin brothers Paul and Gary Gait were reunited when Paul ended his retirement signing with the Colorado Mammoth. Paul Gait would join his brother, Mammoth captain Gary, for the remaining four games of the regular season and the team's playoff run. He would make his Mammoth debut on April 1 at Minnesota and then returned to Denver for the team's final regularseason home game on April 2 against the Anaheim Storm at Pepsi Center.



3-31-05: Veteran Philadelphia Wings forward and all-time franchise scoring leader Tom "Hollywood" Marechek announced he would retire at the end of the 2005 season after 12 seasons in the league, all with the Wings.

4-11-05: The league awarded its 2006 All-Star Game to the Toronto Rock, at the Air Canada Centre on Saturday, February 25th, 2006 and the 2006 All-Star Game logo was unveiled.

4-15-05: NLL greats and twin brothers Gary and Paul Gait played their final regular season game in a 13-12 road loss to the Rochester Knighthawks. Gary scored six points (5g, 1a) and Paul scored two points (1g, 1a) in the game.

4-15-05: Veteran Philadelphia Wings forward and all-time franchise scoring leader Tom Marechek played his final NLL game in a 14-12 loss to the Minnesota Swarm and had five points (3g, 2a) in the contest. He retired from the NLL after twelve seasons all with the Wings and as the league's third all-time leading scorer with 773 career points, as the league's fourth all-time goal scorer with 399, and as the league's fourth all-time assists leader with 373.

4-25-05: The Arizona Sting defeat the Colorado Mammoth 16-13 in the franchise's first ever playoff game. The Sting would go on to advance to their first ever appearance in the Champion's Cup Final against the Toronto Rock. Colorado Mammoth veteran forwards Gary and Paul Gait played their final NLL game in the loss to the Sting. Gary scored five points (1g, 4a) and Paul scored a goal in the loss.

5-6-05: The league awards a franchise to the city of Edmonton, Alberta to begin play in the 2006 season. The Edmonton franchise plays its home games at Rexall Place, also the home arena of the Edmonton Oilers of the National Hockey League.

5-11-05: The league awards a franchise to the City of Portland, Oregon to begin play in the 2006 season. Portland will play their home games at the Global Spectrum-managed Rose Garden home of the NBA's Trail Blazers.

5-12-05: Colin Doyle of the Toronto Rock was name the league's Most Valuable Player for the 2005 season. The award was Doyle's first league MVP award. Doyle led the league in scoring during the regular season with 111 points on 42 goals and 69 assists.

5-14-05: The 2005 Edge NLL Championship Game is played in front of an NLL record 19,432 fans at the Air Canada Centre in Toronto and in front of a national network television audience in the US on NBC and in Canada on the Score. The Toronto Rock defeated the Arizona Sting 19-13 capturing their fifth title in seven seasons. Colin Doyle was named MVP of the game after leading the Rock with five goals and three assists.

5-15-05: Legendary coach Les Bartley passes away after an 18 month battle with colon cancer. Bartley served as Head Coach and General Manager of the Toronto Rock between 1999 and 2003. He posted a 51-19 regular season record and 9-1 post-season record in five seasons. He also led the team to a 37-5 regular season home record in the same time. Bartley began his coaching career in 1991 and would go on to lead his teams to eleven Championship games, winning seven League Championships. Four of those seven were with the Rock; back-to-back titles in 1999/2000 and 2002/2003. Prior to coming to Toronto, Bartley coached the Bandits to titles in 1992, 1993 and 1996.

5-23-05: The league announces that the 2005 attendance average was 10,400, a 3% increase over 2004's average of 10,088.

6-3-05: The NLL announces that the league will consist of eleven teams for the 2006 season. The eleven-team league will include expansion teams in Edmonton, Alberta and Portland, Oregon. The league announces that Anaheim Storm lacrosse club has suspended operations.

6-9-05: The expansion Edmonton team announces the team name to be the Edmonton Rush.

6-15-05: The league announces the divisional alignments and an expanded Champion's Cup Playoffs format for the 2006 season. The league continues playing with two divisions, the East (Buffalo, Minnesota, Philadelphia, Rochester, Toronto) and West (Arizona, Calgary, Colorado, Edmonton, Portland, San Jose). The divisional alignments were expanded so the top four teams in each division will advance to the playoffs.

6-16-05: The league announces the establishment of the National Lacrosse League Hall of Fame. The Hall of Fame opens with five charter members who have made immeasurable contributions to the league and the sport of lacrosse. The five charter members are league founders Russ Cline and Chris Fritz; legendary lacrosse stars Gary Gait and Paul Gait, and the late Les Bartley, the winningest coach in league history.

6-21-05: The Colorado Mammoth announce Hall of Fame forward Gary Gait as Head Coach.

7-12-05: The expansion Portland team announces the team name to be the Portland LumberJax and unveils the team logo and colors.

8-29-05: The 2005 NLL Entry Draft is held at Rexall Place in Edmonton, home of the Edmonton Rush. The Portland LumberJax selected Georgetown University graduate Brodie Merrill with the first overall selection.

11-14-05: The NLL unveils a special logo commemorating the league's 20th season.

11-15-05: The NLL and Reebok announce a multi-year exclusive partnership in which all NLL players will use Reebok equipment and will be exclusively outfitted in the brand's footwear and apparel. The partnership makes the brand the official equipment, uniform and footwear provider of the league. The agreement makes Reebok the exclusive licensee of official NLL apparel including authentic and replica jerseys, caps, shirts and additional clothing.

12-30-05: The league's 20th season begins as the Colorado Mammoth host the Philadelphia Wings at Pepsi Center in Denver, Colorado. The Wings went on to defeat the Mammoth 13-11 in the contest. The game also marked Hall of Fame player Gary Gait's first game as a coach in the league, serving as Colorado Mammoth Head Coach. Prior to the game, the Mammoth retired Gait's #22 jersey.

-2006-

1-6-06: The Edmonton Rush play their inaugural game and home opener in front of 11,385 fans at Rexall Place in Edmonton, Alberta. The Rush lost 10-9 in overtime to the San Jose Stealth. The game was only the second time in league history that an expansion team forced overtime in their inaugural game.

1-13-06: The Portland LumberJax play their inaugural game on the road against the Arizona Sting. The LumberJax fell 12-7 to the Sting.

1-21-06: The Portland LumberJax win their inaugural home game 12-11 over the Colorado Mammoth at Rose Garden in Portland, Oregon in front of 9,916 fans.

2-5-06: Toronto Rock veteran and team captain Jim "Scoop" Veltman collected his 2,000th loose ball in a 14-10 win over the Calgary Roughnecks. Veltman is the first player in league history to reach the milestone.

2-16-06: The NLL announces it has awarded a franchise to the city of Chicago for the 2007 season. The Chicago team becomes the league's twelfth franchise, and it will play its home games at the Sears Centre, a brand new, state-of-the-art, indoor arena in Hoffman Estates, a northwest suburb of Chicago.

2-18-06: Buffalo Bandits veteran forward John Tavares tied the NLL All-Time Career Points record held by Gary Gait at 1,091 points. Tavares scored the historic point at 8:02 into the third period on an assist to Cory Bomberry in a 14-9 win over the Minnesota Swarm.

2-23-06: The Inaugural Class of the National Lacrosse League Hall of Fame was officially inducted into the Hall of Fame. The ceremony was held in Toronto, Ontario as part of the 2006 Hall of Fame and All-Star Game weekend. League founders Russ Cline and Chris Fritz, legendary players Paul and Gary Gait, and the late Les Bartley, the winningest coach in league history, were all enshrined as the first members of the National Lacrosse League Hall of Fame.

2-24-06: The Toronto Rock host the Philadelphia Wings in the inaugural Hall of Fame Game, a regular season game played in honor of the first class of the NLL Hall of Fame. The Rock defeated the Wings 12-11 in overtime in front of 16,164 fans at Air Canada Centre.

2-25-06: The 2006 National Lacrosse League All-Star Game was held at the Air Canada Centre in Toronto, Ontario, home of the Toronto Rock. The West Division (Arizona Sting, Calgary Roughnecks, Colorado Mammoth, Edmonton Rush, Portland LumberJax, San Jose Stealth) defeated the East Division (Buffalo Bandits, Minnesota Swarm, Philadelphia Wings, Rochester Knighthawks, Toronto Rock) by a score of 14-13 in front of 15,924 fans. Calgary Roughnecks forward Lewis Ratcliff scored the game winning goal with 4.4 seconds remaining. Ratcliff was named the Game MVP.

3-4-06: Buffalo Bandits veteran forward John Tavares broke the all-time career points record passing Gary Gait (1,091 points). Tavares scored the record breaking 1,092nd point of his career on an assist to Mark Steenhuis at 11:57 into the second quarter against the Minnesota Swarm. Tavares dished a pass to Steenhuis on the power play, and Steenhuis scored a goal past Minnesota Swarm goaltender Matt Disher.

4-15-06: The Portland LumberJax defeated the Minnesota Swarm 13-8 to complete an 11-5 regular season record and winning the West Division regular season title. The LumberJax became the first expansion team in league history to win a regular season title.

4-28-06: The National Lacrosse League sets a new attendance record as more than 1 million fans attend NLL games during the 2006 season. The NLL reached the milestone for the first time in the league's 20-year existence hitting the one million mark at the West Division final playoff game between the Colorado Mammoth and Arizona Sting at Pepsi Center.

5-8-06: Portland LumberJax Managing Partner Angela Batinovich is named the NLL's Executive of the Year for the 2006 season for successfully introducing the sport of professional lacrosse to Portland and the Pacific Northwest. Batinovich, 25, becomes the leagues first female recipient of the award, and the youngest ever recipient of the award.

5-11-06: Buffalo Bandits goaltender Steve Dietrich wins the NLL's 2006 Jet Blue Most Valuable Player award. Dietrich becomes the first goaltender in league history to win season MVP honors. Dietrich led the Bandits to an 11-5 record and to the top overall seed in the 2006 playoffs.

5-13-06: The Colorado Mammoth defeat the Buffalo Bandits 16-9 in front of 16,104 fans at HSBC Arena in Buffalo to secure the first championship Colorado Mammoth history. Mammoth forward Gavin Prout is named game MVP scoring four goals and adding three assists for seven points in the win.



5-13-06: The National Lacrosse League finishes its 20th season by setting an all-ime single season attendance mark, reaching a total of 1,037,147 fans for the 2006 season, including 88 regular season games, six playoff games, the 2006 All-Star Game in Toronto, and the 2006 RBK NLL Championship Game presented by Edge Active Care. The league season average attendance was 10,804.

6-12-06: The National Lacrosse League and OLN announce a historic partnership bringing the NLL to live national television every week throughout the 2007 season. The telecasts will air primarily in primetime on Saturday nights, starting in January and running through mid-April on OLN, which, as of September of 2006 will be known as VERSUS.

7-11-06: The National Lacrosse League announces the awarding of a franchise to New York City for the 2007 season. The official announcement was made during a press conference at East River Park in Manhattan by the honorable Michael Bloomberg, Mayor of New York City and National Lacrosse League Commissioner Jim Jennings. The New York team becomes the league's thirteenth franchise and will play it's games at Madison Square Garden.

7-18-06: The NLL awards the 2007 All-Star Game to the Portland LumberJax, who will host the contest at Rose Garden on Saturday, March 10th at 10PM Eastern/7 PM Pacific. The announcement was made at Portland City Hall, by NLL Commissioner Jim Jennings, LumberJax Managing Partner Angela Batinovich and Portland Mayor Tom Potter. The league also announced a live national telecast of the 2007 All-Star Game on OLN, which will be changing its name to Versus in September 2006. Versus will telecast NLL games weekly throughout the league's 2007 regular season.

9-13-06: The expansion New York franchise announces the team name to be the "New York Titans". The team also unveiled its logo, website and inaugural season schedule. The team will play four home games at Madison Square Garden and four home games at Nassau Coliseum.

9-13-06: The 2006 NLL Entry Draft is held at the Theater Lobby at Madison Square Garden in New York City. Ryan Benesch is taken with the first overall selection by the San Jose Stealth.

-2007-

1-6-07: The expansion Chicago Shamrox and expansion New York Titans each play their inaugural game as the Shamrox hosted the Titans at Sears Centre in Illinois. Chicago defeated New York 15-12.

1-20-07: The expansion New York Titans play their home opener at Madison Square Garden in the first ever professional lacrosse game at the World's Most Famous Arena. The Titans defeated the expansion Chigaco Shamrox 11-9 in front of 13,127 fans.

1-27-07: Rochester Knighthawks veteran forward John Grant sets an NLL single game points record. Grant broke out with 15 points on nine goals and six assists in Rochester's 22-18 win over the New York Titans.

2-1-07: The NLL & SIRIUS Satellite Radio sign a multi-year broadcasting agreement that makes SIRIUS the exclusive Official Satellite Radio Partner of the NLL. SIRIUS also debuted a weekly one-hour show later in the 2007 season featuring highlights, news and analysis.

2-16-07: The NLL inducts the second class into the National Lacrosse League Hall of Fame at a ceremony at the Racquet Club in Philadelphia. Darris Kilgour (Buffalo Bandits), Tom Marechek (Philadelphia Wings) and Mike French (Philadelphia Wings) are officially inducted into the hall. Tom Borrelli (Buffalo News) was officially recognized by the Hall of Fame, becoming the first member of the National Lacrosse League media to be recognized with the honor.

2-17-07: The Buffalo Bandits defeat the Philadelphia Wings 12-8 at Wachovia Center in Philadelphia in the second ever National Lacrosse League Hall of Fame Game.

3-10-07: The Eastern Division defeats the Western Division 20-16 in front of 12,856 fans at Rose Garden in Portland, Oregon, home of the Portland LumberJax, in the 2007 National Lacrosse League All-Star Game. Buffalo Bandits forward Mark Steenhuis was named the game's Most Valuable Player, becoming the first player in NLL history to win two All-Star Game MVP honors. Steenhuis also won the award in 2004.

3-12-07: The National Lacrosse League awards its 2008 All-Star Game to the Edmonton Rush, who will host the contest at Rexall Place on Sunday, March 16, 2008.

3-31-07: The NLL reaches a milestone as the league plays its 1,000th regular season game. The Minnesota Swarm hosted the Colorado Mammoth at Xcel Energy Center in Minneapolis/St Paul in the historic game. The Mammoth beat the Swarm 11-9.

5-9-07: The league announced it has awarded a franchise to the city of Boston. The Boston team becomes the league's fourteenth franchise, and will play its home games at TD Banknorth Garden, the home arena of the NHL's Boston Bruins and the NBA's Boston Celtics. The team also announced that former Philadelphia Wings player Tom Ryan will be Head Coach. The expansion Boston team will begin play in January of 2009.

5-12-07: The Rochester Knighthawks defeated the Arizona Sting, 13-11, in the 2007 NLL Championship presented by Edge Active Care at Jobing.com Arena. John Grant was named Championship Game MVP with a three goal, five assist performance. The victory marks the first time Rochester has won the title since 1997.

5-12-07: The Rochester Knighthawks defeated the Arizona Sting, 13-11, in the 2007 NLL Championship presented by Edge Active Care at Jobing.com Arena. John Grant was named Championship Game MVP with a three goal, five assist performance. The victory marks the first time Rochester has won the title since 1997.

9-01-07: The 2007 NLL Entry Draft is held at Pepsi Center in Denver. Jordan Hall is selected first overall by the New York Titans.

10-05-07: The league's new Boston team which will begin play in 2009 unveils their name -- the Blazers -- and logo at a press conference at TD Banknorth Garden.

10-25-07: The NLL reaches a new seven-year agreement with the players' union.

-2008-

1-19-08: John Tavares breaks Gary Gait's all-time goal scoring record. Tavares, who had already captured the all-time points and assists records, notched his record-breaking 597th career goal in the third quarter of Buffalo's 17-13 victory over New York.

2-28-08: The league honors its newest members of the NLL Hall of Fame. The 2008 class consisted of three inductees: Johnny Mouradian, Tony Resch and Sal LoCascio. The league also recognized Neil Stevens, the second member of the media to be recognized by the Hall of Fame.

4-12-08: Despite seeing his team lose 15-14 to Minnesota, Philadelphia Forward Athan lannucci breaks Gary Gait's single season scoring record of 61 goals. His three goals on the night increased his total to 63, and he went on to finish the season with 71 goals.

5-17-08: The Buffalo Bandits defeated the Portland Lumberjax by the score of 14-13 in the 2008 Edge NLL Championship game at HSBC Arena. The event, which aired nationally on ESPN2, drew a sellout crowd of 18,690 fans. Mark Steenhuis captured the game's MVP honors with five goals and one assist.

9-7-08: The expansion Boston Blazers choose Darryl Veltman with the first overall pick in the 2008 entry draft, held in Boston, MA.

10-14-08: All-time great Gary Gait comes out of retirement to play for the Rochester Knighthawks. Gait's rights were acquired in a trade with the Colorado Mammoth.

11-20-08: Tom Borrelli, the first media member recognized by the NLL Hall of Fame, passes away at the age of 51. A reporter for the Buffalo News, Borrelli died from complications suffered in an accident while covering a high school football game in Buffalo on November 8th.

11-25-08: The league announces the addition of instant replay for officials to review disputed goals and crease violations during games.

-2009-

1-10-09: George Daniel is appointed Commissioner of the National Lacrosse League.

1-17-09: The expansion Boston Blazers play their first home game at TD Banknorth Garden. The Blazers fall to the Titans, 13-9, in front of 9,313 fans.

2-14-09: Buffalo Bandits transition player Mark Steenhuis sets two single-game records in Buffalo's 25-10 victory over the Toronto Rock at HSBC Arena. Steenhuis recorded 13 assists to break the previous mark of 11 held by Derek Malawsky and added four goals to finish the contest with 17 points, breaking the previous single-game points record of 15 held by John Grant.

3-5-09: Dallas Eliuk and Jim Veltman are inducted into the NLL Hall of Fame at a ceremony in Denver. Eliuk was a legendary goaltender, while Veltman was a team captain and picked up more loose balls than any player in league history.

5-15-09: Calgary wins its second championship, defeating New York 12-10 in front of 13,042 at Pengrowth Saddledome. Josh Sanderson was named Championship Game MVP, finishing with two goals and three assists.

8-11-09: The Titans relocate from New York to Orlando. The Orlando Titans will play home games at Arnway Arena.

-2010-

2-20-10: The Boston Blazers defeated the Orlando Titans 12-11 at Amway Arena in the longest game in league history. Blazers forward Sean Morris scored the game winner 16:06 into overtime.

3-12-10: The Buffalo Bandits defeated the Toronto Rock, 11-10 in overtime. With the win, Buffalo Bandits Head Coach Darris Kilgour passes Les Bartley for most regular season wins all-time with 94. Kilgour finished the season with 98.

4-27-10: The first NLL video game in nearly a decade was released as "NLL Lacrosse 2010 presented by Reebok Lacrosse" became available for the Xbox 360 platform. The game would go on to be named "Best Indie Sports Game of the Year" by a leading video gaming website.



PRO LACROSSE TIMELINE

5-15-10: The Washington Stealth defeated the Toronto Rock 15-11 in the NLL Championship game at Comcast Arena in front of a sellout crowd of 8,609. Lewis Ratcliff was awarded the Reebok Championship game MVP with five goals. Stealth forward Rhys Duch tied the records for most assists (8) and most points (11) in Championship Game history.

9-8-10: The 2010 NLL Entry Draft is held at the Westin Harbour Castle in Toronto. Cody Jamieson is selected first overall by the Rochester Knighthawks.

9-9-10: The NLL inducts Rich Kilgour, Dan Stroup, and John Tucker into the National Lacrosse League Hall of Fame. The ceremony also took place at the Westin Harbour Castle in Toronto.

-2011-

1-8-11: The league begins its 25th Anniversary season with all teams in action.

2-19-11: John Tavares becomes the first player in league history to reach 1,500 career regular season points. The league's all-time goals and assists leader reached the milestone with an assist on a goal scored by Brendan Thenhaus in the first quarter of a Buffalo Bandits home game against the Philadelphia Wings.

5-12-11: Calgary Roughnecks transition player Jeff Shattler wins the Most Valuable Player Award for the 2011 season. Shattler becomes the first transition player and the first player in Roughnecks franchise history to win the MVP award.

5-15-11: The league's 25th Anniversary Season concludes in thrilling fashion, as the Toronto Rock & Washington Stealth meet in the Championship Game for the second consecutive year. Playing his final game before retirement, Rock goaltender Bob Watson makes 46 saves and is named Championship Game MVP as Toronto holds off Washington 8-7 before a crowd of 14,488 fans at Air Canada Centre. The game airs live across North America on VERSUS & TSN.

9-20-11: Bob Watson is inducted into the NLL Hall of Fame, the lone member of the Class of 2011. The Toronto goaltender and six-time champion wins induction in his first year of eligibility.

9-21-11: At the 2011 Entry Draft, the Philadelphia Wings select Kevin Crowley of Stony Brook University with the first overall selection.

11-14-11: The league and CBS Sports Network announce a two-year broadcast partnership for regular season and playoff games to air live and in primetime on Saturday nights.

-2012-

1-21-12: Colorado Mammoth forward John Grant, Jr. becomes the fifth player in NLL history to record 1,000 career points with an assist on the game-winning goal in a 13-12 overtime win over the Calgary Roughnecks.

1-27-12: Toronto Rock captain Colin Doyle ties Steve Toll for the NLL ironman record by playing his 188th consecutive game. Doyle's streak was snapped the following week and surpassed by Shawn Williams later in the season.

2-25-12: The 2012 NLL All-Star Game is held in Buffalo, NY for the first time at First Niagara Center, home of the Buffalo Bandits. The West All-Stars defeated the East by a score of 20-18 in front of 13,466 fans while Calgary's Geoff Snider was named ASG MVP.

3-2-12: Colorado Mammoth forward John Grant, Jr. becomes just the third player in NLL history to score 500 career goals, joining Gary Gait and John Tavares.

3-10-12: Edmonton Rush forward Shawn Williams becomes just the sixth player in league history to record 1,000 career points, joining Gary Gait, John Tavares, Colin Doyle, Josh Sanderson and John Grant, Jr.

3-17-12: Edmonton Rush forward Shawn Williams passes Colin Doyle and Steve Toll to set the new NLL record for consecutive games played with his 189th consecutive game. Williams finished the season with an active ironman streak of 196 games.

3-31-12: Toronto Rock forward Garrett Billings becomes the first player in NLL history to record a point on each of his team's goals (minimum 10 goals) after recording 15 points (4+11) in Toronto's 15-9 win over the Buffalo Bandits.

4-7-12: The NLL makes its debut on CBS Sports Network with a live telecast of the Buffalo Bandits 17-7 win over the Philadelphia Wings in Buffalo.

4-28-12: Two significant NLL records were broken on the same night. Colorado Mammoth forward John Grant, Jr. set the single-season scoring record with his 116th point of the season on his league-high 50th goal to surpass the 115 points recorded by John Tavares in 2001. Toronto's Garrett Billings set the new single-season assist record with his 82nd assist of year, surpassing Philadelphia's Dan Dawson, who finished 2012 with 78 assists. Both players broke Dawson's previous record of 74 assists shared with Josh Sanderson, both set in 2009.

5-19-12: The Rochester Knighthawks defeated the Edmonton Rush at home by a score of 9-6 in the 2012 NLL Championship Game at Blue Cross Arena. Knighthawks forward Cody Jamieson was named game MVP after recording four goals and four assists. The game marked the fifth different NLL team to win the championship over the last five years and the fifth consecutive year in which the home team won the title.

10-1-12: At the 2012 NLL Entry Draft, the Edmonton Rush selected Mark Matthews from the University of Denver with the first overall pick. With the second, third and fourth overall selections in the first round, the Minnesota Swarm became the first team in NLL history to hold three of the first four draft picks.

10-2-12: Steve Dietrich is inducted into the NLL Hall of Fame as the lone member of the Class of 2012. The 18-year veteran goaltender won a championship with Rochester in 1997 and became the first goalie in NLL history to be named league MVP in 2006.

11-12-12: The NLL, in partnership with The Lacrosse Network, announces that the league's online game broadcasts will air live on YouTube during the 2013 season.

-2013-

1-5-13: The 2013 season, the 27th year of professional indoor lacrosse, begins with the Washington Stealth hosting the defending champion Rochester Knighthawks.

1-26-13: Buffalo Bandits forward Shawn Williams plays in his 200th consecutive game. The NLL's ironman finished the 2013 season with an active streak of 212 straight games played.

3-30-13: Colorado Mammoth forward John Grant, Jr. surpasses Gary Gait (1,165) to move into third on the league's all-time scoring list behind John Tavares and Colin Doyle.

4-20-13: The playoff race concludes in thrilling fashion with a record crowd of 19,070 at sold-out First Niagara Center for the regular season finale between the Buffalo Bandits and Rochester Knighthawks. Rochester goaltender Matt Vinc passes Rob Blasdell (644) to set the new NLL single-season saves record (662). The 12-11 overtime win by the Calgary Roughnecks over the Edmonton Rush in the finale marked the fifth-longest game in NLL history (70:05). One of the most competitive regular seasons in league history, 22 of the 72 games were decided by just one goal (30%).

5-9-13: Calgary Roughnecks forward Shawn Evans wins the Most Valuable Player award for the 2013 season. Evans lead the league with 112 points, tied for fifth-most in league history, while his 80 assists were the second-most in NLL single-season history.

5-11-13: The Rochester Knighthawks defeat the Washington Stealth in the 2013 NLL Championship Game by a score of 11-10 before a sold-out crowd at Langley Events Centre in British Columbia. The contest, which aired live on CBS Sports Network, marked 12th title game in league's 27-year history decided by just one goal. Knighthawks become just the sixth team to win back-to-back championships and the first team in a decade to do so. Rochester's Cody Jamieson wins second Championship Game MVP award, becomes sixth player to accomplish the feat and only the second to do it consecutively.

8-2-13: NLL returns to British Columbia as the Stealth franchise relocates from its previous home in Everett, Washington to the Langley, B.C. The Vancouver Stealth will begin play at Langley Events Centre during the 2014 NLL season.

8-23-13: First-ever Jr. NLL Tournament takes place at Toronto Rock Athletic Centre in Oakville, Ont. with six of the league's nine teams represented by youth teams during the weekend-long event.

9-16-13: 2013 NLL Entry Draft at Toronto Rock Athletic Centre is broadcast live on The Lacrosse Network. The Minnesota Swarm selected Logan Schuss from Ohio State University with the first overall pick, in addition to three more first-round picks, while a total of 55 players were drafted.

10-22-13: League reaches accord with PLPA for new seven-year collective bargaining agreement through the 2020 season. Highlights of the CBA included increase to 18-game regular season schedule, expanded playoff format, division realignment and modifications to the free agency system.

10-24-13: New Era, the international lifestyle brand rooted in sports, announces the addition of the NLL to its sports headwear collections. The two-year agreement league makes New Era the league's exclusive cap supplier through the 2015 season.

11-25-13: NLL announces Under Armour as the league's new exclusive supplier of performance apparel, footwear and equipment starting with the 2014 season through 2016.

Date TBD: The NLL announces that the league's online game broadcasts will air live on YouTube via The Lacrosse Network during the 2014 season.

12-7-13: Pat O'Toole is inducted into the NLL Hall of Fame as the lone member of the Class of 2013. The goaltender won two championships during his 16-year career and retired in 2010 as the league's all-time saves leader. The 2003 NLL Goaltender of the Year, who spent 12 years with the Rochester Knighthawks, was a two-time All-Pro and won the 1996 Championship Game MVP award with the Buffalo Bandits.

ALL-TIME HONORS AND AWARDS

LEAGUE MVP

LLAGUL	ALA L
2013	Shawn Evans, Calgary Roughnecks
2012	John Grant, Jr., Colorado Mammoth
2011	Jeff Shattler, Calgary Roughnecks
2010	Casey Powell, Orlando Titans
2009	Dan Dawson, Boston Blazers
2008	Athan lannucci, Philadelphia Wings
2007	John Grant Jr., Rochester Knighthawks
2006	Steve Dietrich, Buffalo Bandits
2005	Colin Doyle, Toronto Rock
2004	Jim Veltman, Toronto Rock
2003	Gary Gait, Colorado Mammoth
2002	Paul Gait, Washington Power
2001	John Tavares, Buffalo Bandits
2000	John Tavares, Buffalo Bandits
1999	Gary Gait, Baltimore Thunder
1998	Gary Gait, Baltimore Thunder
1997	Gary Gait, Philadelphia Wings
1996	Gary Gait, Philadelphia Wings
1995	Gary Gait, Philadelphia Wings
1994	John Tavares, Buffalo Bandits
DEFENSI	/E PLAYER OF THE YEAR
2013	Kyle Rubisch, Edmonton Rush

- 2012 Kyle Rubisch, Edmonton Rush
- 2011 Pat McCready, Rochester Knighthawks
- 2010 Sandy Chapman, Toronto Rock
- 2009 Billy Dee Smith, Buffalo Bandits
- 2008 Ryan Cousins, Minnesota Swarm
- 2007 Ryan Cousins, Minnesota Swarm
- 2006 Brodie Merrill, Portland LumberJax
- 2005 Andrew Turner, Rochester Knighthawks
- 2004 Cam Woods, San Jose Stealth
- Taylor Wray, Calgary Roughnecks
- 2003 Jim Moss, Albany Attack
- Pat Coyle, Toronto Rock 2002

GOALTENDER OF THE YEAR

- 2013 Matt Vinc, Rochester Knighthawks
- 2012 Mike Poulin, Calgary Roughnecks
- Matt Vinc, Rochester Knighthawks 2011
- 2010 Matt Vinc, Orlando Titans
- 2009 Ken Montour, Buffalo Bandits
- 2008 Bob Watson, Toronto Rock
- 2007 Anthony Cosmo, Minnesota Swarm
- 2006 Steve Dietrich, Buffalo Bandits
- 2005 Steve Dietrich, Buffalo Bandits
- 2004 Gee Nash, Colorado Mammoth
- 2003 Pat O'Toole, Rochester Knighthawks
- 2002 Bob Watson, Toronto Rock

www.nll.com

ROO	KIE	OF '	THE	YEAI

- R 2013 Mark Matthews, Edmonton Rush 2012 Adam Jones, Colorado Mammoth 2011 Curtis Dickson, Calgary Roughnecks 2010 Stephan LeBlanc, Toronto Rock 2009 Rhys Duch, San Jose Stealth 2008 Craig Point, Minnesota Swarm 2007 Ryan Benesch, Toronto Rock 2006 Brodie Merrill, Portland LumberJax 2005 Ryan Boyle, San Jose Stealth 2004 Taylor Wray, Calgary Roughnecks 2003 Brian Langtry, Colorado Mammoth 2002 Blaine Manning, Toronto Rock 2001 Tracey Kelusky, Columbus Landsharks 2000 John Grant Jr., Rochester Knighthawks
- 1999 Jesse Hubbard, Baltimore Thunder
- 1998 Colin Doyle, Ontario Raiders
- 1997 Jeff Wilfong, Boston Blazers 1996 Darren Fridge, Boston Blazers
- 1995 Charlie Lockwood, New York Saints
- 1994 Tom Marechek, Philadelphia Wings
- 1992 Derek Keenan, Buffalo Bandits
- 1991 Gary Gait, Detroit Turbos

SPORTSMANSHIP AWARD

- 2013 Garrett Billings, Toronto Rock
- 2012 Johnny Powless, Rochester Knighthawks
- 2011 Jordan Hall, Rochester Knighthawks
- 2010 Shawn Williams, Rochester Knighthawks
- 2009 Dan Dawson, Boston Blazers
- 2008 Dan Carey, Colorado Mammoth
- 2007 Tracey Kelusky, Calgary Roughnecks
- 2006 Sean Greenhalgh, Philadelphia Wings
- 2005 Gary Gait, Colorado Mammoth
- 2004 Gary Gait, Colorado Mammoth
- Peter Lough, Arizona Sting
- 2003 Chris Driscoll, NY Saints/Toronto Rock
- 2002 Jim Veltman, Toronto Rock

TRANSITION PLAYER OF THE YEAR

- 2013 Jordan MacIntosh, Minnesota Swarm
- 2012 Andrew Suitor, Minnesota Swarm
- 2011 Jeff Shattler, Calgary Roughnecks
- 2010 Brodie Merrill, Edmonton Rush
- 2009 Brodie Merrill, Portland Lumberjax
- 2008 Mark Steenhuis, Buffalo Bandits
- 2007 Steve Toll, Rochester Knighthawks

GENERAL MANAGER OF THE YEAR

- Derek Keenan, Edmonton Rush 2013
- 2012 John Arlotta, Minnesota Swarm
- 2011 Curt Styres, Rochester Knighthawks
- 2010 Derek Keenan, Edmonton Rush
- 2009 Ed Comeau, New York Titans
- 2008 Marty O'Neill, Minnesota Swarm
- 2007 Marty O'Neill, Minnesota Swarm
- 2006 Derek Keenan, Portland LumberJax
- 2005 Bob Hamley, Arizona Sting
- 2004 Johnny Mouradian, San Jose Stealth
- 2003 Kurt Silcott, Buffalo Bandits
- 2002 Dave Evans, Vancouver Ravens

EXECUTIVE OF THE YEAR

- 2013 Jamie Dawick, Toronto Rock
- 2012 Andy Arlotta, Minnesota Swarm
- 2011 Curt Styres, Rochester Knighthawks
- 2010 David Takata, Washington Stealth
- 2009 John J. Arlotta, Minnesota Swarm
- 2008 Tom Garrity, Minnesota Swarm
- 2007 Dave Zygaj, Buffalo Bandits
- 2006 Angela Batinovich, Portland LumberJax
- 2005 Les Bartley, Toronto Rock
- 2004 Steve Govett, Colorado Mammoth
- 2003 Brad Banister, Calgary Roughnecks
- 2002 Tom Mayenknecht, Vancouver Ravens
- 2001 Russ Cline, Philadelphia Wings

"LES BARTLEY AWARD" HEAD COACH OF THE YEAR

- 2013 Trov Cordinaley, Toronto Rock
- 2012 Joe Sullivan, Minnesota Swarm
- 2011 Mike Hasen, Rochester Knighthawks
- 2010 Derek Keenan, Edmonton Rush Chris Hall, Washington Stealth
- 2009 Troy Cordingley, Calgary Roughnecks
- 2008 Adam Mueller, New York Titans
- 2007 Ed Comeau, Rochester Knighthawks
- 2006 Derek Keenan, Portland LumberJax
- 2005 Bob Hamley, Arizona Sting
- 2004 Paul Day, Rochester Knighthawks
- 2003 Darris Kilgour, Buffalo Bandits

Bob McMahon, Albany Attack

Tony Resch, Philadelphia Wings

Stephen Stamp, Inside Lacrosse

Jake Elliott, Minnesota Swarm

Budd Bailey, The Buffalo News

Sal Maiorana, Rochester D&C

Mike Koreen, Toronto Sun

Ty Pilson, Calgary Sun

"THE TOM BORRELLI AWARD" MEDIA PERSON OF THE YEAR

Paul Tutka, NLLInsider.com/Inside Lacrosse

Paul Tutka, NLLInsider.com/Inside Lacrosse

Paul Tutka, NLLInsider.com/Inside Lacrosse

73

2002

2001

2013

2012

2011

2010

2009

2008

2007

2006

2005



LEAGUE ALL-PRO TEAMS -2013-

Position

Forward

Team

Calgary

Toronto

Washington

Minnesota

Edmonton

Rochester

Team

Minnesota

Calgary

Colorado

Toronto

Team

Colorado

Toronto

Philadelphia

Minnesota

Edmonton

Calgary

Washington

Philadelphia

First Team Player Shawn Evans **Garrett Billings Rhys Duch** Jordan MacIntosh Kyle Rubisch Matt Vinc

Second Team Player Callum Crawford **Curtis Dickson** John Grant, Jr. Jesse Gamble **Mike Grimes Brandon Miller**

First Team Player John Grant, Jr. **Garrett Billings** Dan Dawson Andrew Suitor Kyle Rubisch **Mike Poulin**

- Second Team Player John Tavares Cody Jamieson Shawn Evans **Brodie Merrill** Jeff Gilbert Scott Carnegie Aaron Bold
- First Team Player Ryan Benesch **Rhys Duch** Dan Dawson Jeff Shattler Pat McCready Matt Vinc

Second Team Player Lewis Ratcliff John Tavares Stephen Leblanc **Brodie Merrill** Mike Carnegie Anthony Cosmo

Forward Forward Transition Defense Goaltender Position Forward Forward Forward Transition Defense Goaltender -2012-Position Forward Forward Forward Transition Defense Goalie

Position Team Forward Buffalo Forward Rochester Forward Calgary Transition Philadelphia Defense Minnesota Defense Calgary Edmonton

-2011-

Goalie

Goalie

Forward

Forward

Forward

Transition

Defense

Goalie

Position Team Forward Minnesota Forward Washington Forward Boston Transition Calgary Defense Rochester Rochester Position

Team Washington **Buffalo** Toronto Edmonton Calgary Boston

First Team Player **Casey Powell** Josh Sanderson Dan Dawson **Brodie Merrill** Sandy Chapman Matt Vinc

Second Team Player Colin Dovle Lewis Ratcliff **Rhvs Duch** Jordan Hall John Orsen Anthony Cosmo

First Team Player Dan Dawson **Casey Powell** Colin Doyle **Brodie Merrill Billy Dee Smith** Ken Montour

Second Team Player Josh Sanderson John Taveres Jordan Hall Mark Steenhuis Mac Allen Anthony Cosmo

First Team Player Athan lannucci **Casey Powell** John Tavares Mark Steenhuis **Ryan Cousins**

Second Team Player

Colin Doyle **Gavin Prout** Jeff Zywicki Geoff Snider Scott Self Matt Vinc

Transition Edmonton Defense Toronto Orlando Goalie Position Team Forward Toronto Forward Washington Forward Washington Transition Orlando Defense Orlando Goalie Boston -2009-Position Team Boston Forward Forward New York Forward San Jose Transition Portland Buffalo Defense

Position Team Forward Calgary Forward Buffalo Forward New York Buffalo Transition Defense Rochester Goalie Boston

Buffalo

-2008-

Position

Forward

Forward

Forward

Transition

Defense

Goal

Goalie

Bob Watson

Position Forward Forward Forward Transition Defense Goal

Team Philadelphia New York Buffalo Buffalo Minnesota Toronto

Team San Jose Colorado



New York





-2010-

Team

Orlando

Calgary

Boston

Position

Forward

Forward

Forward

Records and History || 2014 NLL MEDIA GUIDE AND RECORD BOOK



LEAGUE ALL-PRO TEAMS

	-2007-			- 2004-			-2001-			
First Team			First Team			First Team				
Player	Position	Team	Player	Position	Team	Player	Position	Team		
John Grant Jr.	Forward	Rochester	Jim Veltman	Forward	Toronto	John Tavares	Forward	Buffalo		
John Tavares	Forward	Buffalo	Gary Gait	Forward	Colorado	Gary Gait	Forward	Washington		
Dan Dawson	Forward	Arizona	John Tavares	Forward	Buffalo	Roy Colsey	Forward	New York		
Steve Toll	Transition	Rochester	Shawn Williams	Forward	Rochester	John Grant Jr	Forward	Rochester		
Ryan Cousins	Defense	Minnesota	Taylor Wray	Defense	Calgary	Tom Marechek	Forward	Philadelphia		
Anthony Cosmo	Goal	San Jose	Cam Woods	Defense	San Jose	Bob Watson	Goal	Toronto		
Anthony Cosmo	Godi	San Jose	Gee Nash	Goal	Colorado	202 Watson	Goui	ioronto		
Second Team						Second Team				
Player	Position	Team	Second Team			Player	Position	Team		
Gavin Prout	Forward	Colorado	Player	Position	Team	Jake Bergey	Forward	Philadelphia		
Colin Doyle	Forward	San Jose	Gavin Prout	Forward	Colorado	Jim Veltman	Defense	Toronto		
Casey Powell	Forward	New York	Josh Sanderson	Forward	San Jose	Kim Squire	Forward	Toronto		
Lewis Ratcliff	Forward	Calgary	Blaine Manning	Forward	Toronto	Colin Doyle	Forward	Toronto		
Shawn Williams	Forward	Rochester	Colin Doyle	Forward	Toronto	Tracey Kelusky	Forward	Columbus		
Nick Patterson	Goal	Minnesota	Tracey Kelusky	Forward	Calgary	Gee Nash	Goal	New York		
			Pat O'Toole	Goal	Rochester					
	-2006-		1400 10010		nothester		-2000-			
First Team				-2003-		First Team				
Player	Position	Team	First Team			Player	Position	Team		
Colin Doyle	Forward	Toronto	Player	Position	Team	John Tavares	Forward	Buffalo		
John Grant Jr.	Forward	Rochester	Colin Doyle	Forward	Toronto	Gary Gait	Forward	Pittsburgh		
Gavin Prout	Forward	Colorado	Tracey Kelusky	Forward	Calgary	Jim Veltman	Forward	Toronto		
Josh Sanderson	Forward	Toronto	John Tavares	Forward	Buffalo	John Grant Jr.	Forward	Rochester		
Brodie Merrill	Defense	Portland	Gary Gait	Forward	Colorado	Tom Marechek	Forward	Philadelphia		
Steve Dietrich	Goal	Buffalo	Jim Moss	Defense	Albany	Bob Watson	Goal	Toronto		
Steve Dictiteit	Goui	bunuto	Pat O'Toole	Goal	Rochester		QUAI	10101110		
Second Team						Second Team				
Player	Position	Team	Second Team			Player	Position	Team		
Craig Conn	Forward	Arizona	Player	Position	Team	Josh Sanderson	Forward	Albany		
Dan Dawson	Forward	Arizona	Blaine Manning	Forward	Toronto	Roy Colsey	Defense	New York		
Lewis Ratcliff	Forward	Calgary	John Grant Jr.	Forward	Rochester	Ted Dowling	Forward	Albany		
John Tavares	Forward	Buffalo	Tom Marechek	Forward	Philadelphia	Paul Gait	Forward	Pittsburgh		
Jay Jalbert	Defense	Colorado	Josh Sanderson	Forward	Albany	Mike Accursi	Forward	Buffalo		
Nick Patterson	Goal	Minnesota	Jim Veltman	Defense	Toronto	Dallas Eliuk	Goal	Philadelphia		
			Matt Disher	Goal	Ottawa					
	-2005-						-1999-			
First Team				-2002-		First Team				
Player	Position	Team	First Team			Player	Position	Team		
Colin Doyle	Forward	Toronto	Player	Position	Team	Gary Gait	Forward	Baltimore		
John Tavares	Forward	Buffalo	Paul Gait	Forward	Washington	Jim Veltman	Forward	Toronto		
Dan Dawson	Forward	Arizona	Pay Coyle	Defense	Toronto	Jake Bergey	Forward	Philadelphia		
John Grant Jr.	Forward	Rochester	Josh Sanderson	Forward	Albany	John Tavares	Forward	Buffalo		
Andrew Turner	Defense	Rochester	Gary Gait	Forward	Washington	Tom Marechek	Forward	Philadelphia		
Steve Dietrich	Goal	Buffalo	Tracey Kelusky	Forward	Montreal	Dallas Eliuk	Goal	Philadelphia		
Stere Dictiteit	Goui	Dunino	Rob Blasdell	Goal	Albany	Dunus Enur	Goui	i inducipina		
Second Team					,	Second Team				
Player	Position	Team	Second Team			Player	Position	Team		
Tracey Kelusky	Forward	Calgary	Player	Position	Team	Paul Gait	Forward	Syracuse		
Josh Sanderson	Forward	Toronto	Colin Doyle	Forward	Toronto	Duane Jacobs	Forward	Rochester		
Blaine Manning	Forward	Toronto	Chris Gill	Forward	Vancouver	Joe Hiltz	Forward	Baltimore		
Jim Veltman	Forward	Toronto	John Grant Jr.	Forward	Rochester	Matt Panetta	Forward	New York		
Gary Gait	Forward	Colorado	Gavin Prout	Forward	New York	Mark Millon	Forward	New York		
Bob Watson	Goal	Toronto	John Tavares	Forward	Buffalo	Bob Watson	Goal	Toronto		
200			Dwight Maetche	Goal	Vancouver	200 110001				
				uuai	VancouVCI					



LEAGUE ALL-PRO TEAMS

	-1998-			-1995-			-1992-	
First Team			First Team			First Team		
Player	Position	Team	Player	Position	Team	Player	Position	Team
Gary Gait	Forward	Baltimore	Gary Gait	Forward	Philadelphia	Rick Sowell	Forward	Baltimore
Kevin Finneran	Forward	Philadelphia	John Tavares	Forward	Buffalo	Paul Gait	Forward	Detroit
Mark Millon	Forward	New York	Paul Gait	Forward	Rochester	Gary Gait	Forward	Detroit
Darris Kilgour	Forward	Buffalo	Ted Dowling	Forward	Boston	John Tucker	Forward	Philadelphia
John Tavares	Forward	Buffalo	Jim Veltman	Forward	Buffalo	Dave Pietramala	Forward	Pittsburgh
Dallas Eliuk	Goal	Philadelphia	Dallas Eliuk	Goal	Philadelphia	Sal LoCascio	Goal	New York
Dunus Linux	doui	1 maacipma				Sur Locuscio	Goui	new long
Second Team			Second Team			Second Team		
Player	Position	Team	Player	Position	Team	Player	Position	Team
Tom Marechek	Forward	Philadelphia	Tom Carmean	Forward	Boston	Jeff Jackson	Forward	Baltimore
Jim Veltman	Forward	Ontario	Tim Hormes	Forward	Baltimore	Derek Keenan	Forward	Buffalo
Colin Doyle	Forward	Ontario	Tom Marechek	Forward	Philadelphia	Darris Kilgour	Forward	Buffalo
Paul Gait	Forward	Syracuse	Mark Millon	Forward	Baltimore	Jim Veltman	Forward	Buffalo
Duane Jacobs	Forward	Rochester	Bob Martino	Forward	Baltimore	John Nostrant	Forward	Philadelphia
Bob Watson	Goal	Ontario	Steve Dietrich	Goal	Rochester	Dallas Eliuk	Goal	Philadelphia
								-
	-1997-			-1994-			-1991-	
First Team			First Team			First Team		
Player	Position	Team	Player	Position	Team	Player	Position	Team
John Tavares	Forward	Buffalo	John Tavares	Forward	Buffalo	Rick Sowell	Forward	Baltimore
Paul Gait	Forward	Rochester	Paul Gait	Forward	Philadelphia	Paul Gait	Forward	Detroit
Gary Gait	Forward	Philadelphia	Gary Gait	Forward	Philadelphia	Gary Gait	Forward	Detroit
Tom Marechek	Forward	Philadelphia	Jim Veltman	Forward	Buffalo	John Tucker	Forward	Philadelphia
Mark Millon	Forward	New York	Tim Soudan	Forward	Boston	John Conley	Forward	Philadelphia
Dallas Eliuk	Goal	Philadelphia	Dallas Eliuk	Goal	Philadelphia	Ted Sawicki	Goal	Detroit
6 IT			(I T			с I Т		
Second Team	D	.	Second Team	Desition	Tanın	Second Team	D	.
Player	Position	Team	Player Tod Douiling	Position	Team	Player	Position	Team
Duane Jacobs	Forward	Rochester	Ted Dowling	Forward	Detroit	Butch Marino	Forward	Pittsburgh
Tom Carmean	Forward	Boston	Tom Carmean	Forward	Boston	Jeff Jackson	Forward	Baltimore
Bob Martino	Forward	Baltimore	Stu Aird	Forward	Buffalo	Mike Cummings	Forward	New York
Darris Kilgour	Forward	Buffalo	Kevin Finneran	Forward Forward	Philadelphia Baltimore	John Nostrant	Forward	Philadelphia Dittahumuh
Jeff Klodzen	Forward	Baltimore	Lindsay Dixon Sal LoCascio	Goal	New York	Brian Nikula	Forward	Pittsburgh New York
Sal LoCascio	Goal	New York	Jai Lucasciu	Guai	New TOTK	Sal LoCascio	Goal	New fork
	-1996-			-1993-			-1990-	
First Team			First Team			First Team		
Player	Position	Team	Player	Position	Team	Player	Position	Team
Gary Gait	Forward	Philadelphia	Paul Gait	Forward	Philadelphia	Rick Sowell	Forward	Baltimore
John Tavares	Forward	Buffalo	Gary Gait	Forward	Philadelphia	John Tucker	Forward	Philadelphia
Jim Veltman	Forward	Buffalo	John Tavares	Forward	Buffalo	Brad Kotz	Forward	Philadelphia
Paul Gait	Forward	Rochester	Jim Veltman	Forward	Buffalo	Brian Nikula	Forward	Pittsburgh
Tom Marechek	Forward	Philadelphia	Dave Pietramala	Forward	Pittsburgh	John Fay	Forward	New England
Dallas Eliuk	Goal	Philadelphia	Dallas Eliuk	Goal	Philadelphia	Ryan Painter	Forward	Ottawa
		·				Ted Sawicki	Goal	Detroit
Second Team			Second Team					
Player	Position	Team	Player	Position	Team	Second Team		
Tom Carmean	Forward	Boston	John Tucker	Forward	Baltimore	Player	Position	Team
Duane Jacobs	Forward	Rochester	Tom Carmean	Forward	Boston	Toby Boucher	Forward	New England
Kevin Finneran	Forward	Philadelphia	Rob Shek	Forward	Philadelphia	Tim Welsh	Forward	Baltimore
Chris Bates	Forward	Charlotte	Jeff Jackson	Forward	Baltimore	Don Borges	Forward	New York
Chris Driscoll	Forward	Rochester	Derek Keenan	Forward	Buffalo	Dave Pietramala	Forward	Pittsburgh
Steve Dietrich	Goal	Rochester	Sal LoCascio	Goal	New York	Ron Martinello	Forward	Detroit
						Dan O'Neill	Goal	New England

Records and History || 2014 NLL MEDIA GUIDE AND RECORD BOOK



LEAGUE ALL-ROOKIE TEAMS

	-2013-		-2008-			-2003-			
Player	Position	Team	Player	Position	Team	Player	Position	Team	
Mark Matthews	Forward	Edmonton	Craig Point	Forward	Minnesota	Brian Langtry	Forward	Colorado	
Shayne Jackson	Forward	Minnesota	Tyler Codron	Transition	Portland	Marc Morley	Forward	New Jersey	
Curtis Knight	Forward	Edmonton	Jordan Hall	Transition	New York	Lewis Ratcliff	Forward	Calgary	
Joe Resetarits	Forward	Calgary	Bobby McBride	Transition	Chicago	Chris Schiller	Defender	Rochester	
Joey Cupido	Transition	Colorado	Jamie Rooney	Forward	Philadelphia	Cam Sedgwick	Forward	Vancouver	
Kiel Matisz	Transition	Minnesota	Merrick Thomson	Forward	Philadelphia	Aaron Wilson	Forward	Toronto	
Dhane Smith	Transition	Buffalo							
				-2007-			-2002-		
	-2012-		Player	Position	Team	Player	Position	Team	
Player	Position	Team	Ryan Benesch	Forward	Toronto	Mike Miron	Goal	Columbus	
Adam Jones	Forward	Colorado	Geoff Snider	Transition	Philadelphia	Peter Morgan	Forward	Vancouver	
Kevin Crowley	Forward	Philadelphia	Athan lannucci	Forward	Philadelphia	Gavin Prout	Forward	New York	
Johnny Powless	Forward	Rochester	Jamie Shewchuk	Forward	Colorado	Kasey Beirnes	Forward	Columbus	
Stephen Keogh	Forward	Rochester	Bill McGlone	Forward	Chicago	Blaine Manning	Forward	Toronto	
Jordan Macintosh	Transition	Minnesota	Nenad Gajic	Transition	Colorado	Ryan Painter	Forward	Ottawa	
Evan Kirk	Goalie	Minnesota							
Gune minesotu				-2006-		-2001-			
	-2011-		Player	Position	Team	Player	Position	Team	
Player	Position	Team	Brodie Merrill	Defense	Portland	Tracey Kelusky	Forward	Columbus	
Curtis Dickson	Forward	Calgary	Sean Greenhalgh	Forward	Philadelphia	Kris Bryde	Forward	Ottawa	
Cody Jamieson	Forward	Rochester	Dan Carey	Forward	Colorado	Jeff Ratcliffe	Forward	Philadelphia	
Aaron Pascas	Forward	Toronto	Jeff Zywicki	Forward	San Jose	Marshall Abrams	Defense	Columbus	
Andrew Suitor	Transition	Minnesota	Shawn Evans	Forward	Rochester	Mike Regan	Forward	Albany	
Tyler Hass	Transition	Minnesota	Luke Wiles	Forward	San Jose	Phil Wetherup	Goal	Buffalo	
Kyle Rubisch	Defense	Boston	Lune They	. of france	Sansose	. in recirclup	Goui	Dunino	
.,				-2005-					
	-2010-		Player	Position	Team				
Player	Position	Team	Ryan Boyle	Forward	San Jose				
Stephan Leblanc	Forward	Toronto	Delby Powless	Forward	Buffalo				
Garrett Billings	Forward	Toronto	Andrew Burkholder	Forward	Philadelphia				
Alex Gajic	Forward	Colorado	Rory Glaves	Defense	Anaheim				
Curtis Manning	Defense	Calgary	Ryder Bateman	Forward	Minnesota				
Matt Beers	Defense	Washington	Dan Finck	Forward	Philadelphia				
Chris Corbeil	Defense	Buffalo	Duntiner	Tornara	1 mudelpmu				
	berense	Duning		-2004-					
	-2009-		Player	Position	Team				
Player	Position	Team	Taylor Wray	Defense	Calgary				
Rhys Duch	Forward	San Jose	Scott Evans	Forward	Rochester				
Kevin Buchanan	Forward	Minnesota	Craig Conn	Forward	Vancouver				
Daryl Veltman	Forward	Boston	Ryan Ward	Forward	Philadelphia				
Paul Rabil	Transition	San Jose	AJ Shannon	Forward	Buffalo				
Stephen Peyser	Defense	New York	Thomas Hajek	Defense	Philadelphia				
	Goalie	San Jose	monius nujek	Derende	i illuacipilla				





REGULAR SEASON CAREER RECORDS

GAMES PLAYED		ASSISTS		LOOSE BALLS		FORCED TURNOVERS		GOALTENDER SAVE	5
Name	No.	Name	No.	Name	No.	Name	No.	Name	No.
John Tavares	280	John Tavares	887	Jim Veltman	2417	Kyle Rubisch	107	Bob Watson	6471
Shawn Williams	239	Colin Doyle	778	John Tavares	2091	Mike Carnegie	63	Pat O'Toole	6464
Colin Doyle	237	Josh Sanderson	746	Pat McCready	1593	Brodie Merrill	57	Dallas Eliuk	6356
Chris Driscoll	234	Shawn Williams	671	Steve Toll	1562	Brett Mydske	56	Steve Dietrich	5514
Mike Accursi	233	John Grant	622	Geoff Snider	1527	Mike Grimes	55	Matt Disher	4904
Josh Sanderson	222	Gavin Prout	621	Brodie Merrill	1494	Scott Carnegie	54	Anthony Cosmo	4851
Pat McCready	219	Dan Dawson	577	Cam Woods	1352	Jeff Gilbert	53	Gee Nash	4328
Bob Watson	217	Gary Gait	530	Mark Steenhuis	1299	Rory Smith	52	Rob Blasdell	4287
Dallas Eliuk	213	Blaine Manning	526	Phil Sanderson	1266	Chris Corbeil	50	Brandon Miller	4105
Pat O'Toole	204	Jim Veltman	493	Gary Gait	1171	Stephen Hoar	45	Curtis Palidwor	4075
GOALS		POINTS		FACEOFF WINS		PENALTY MINUTES		GOALTENDER MINU	TES
GOALS Name	No.	POINTS Name	No.	FACEOFF WINS Name	No.	PENALTY MINUTES Name	No.	GOALTENDER MINU Name	TES No.
	No. 779		No. 1666		No. 2091		No. 625		
Name		Name		Name		Name		Name	No.
Name John Tavares	779	Name John Tavares	1666	Name Jamie Hanford	2091	Name Kyle Laverty	625	Name Bob Watson	No. 10,442
Name John Tavares Gary Gait	779 635	Name John Tavares Colin Doyle	1666 1262	Name Jamie Hanford Geoff Snider	2091 1895	Name Kyle Laverty Geoff Snider	625 495	Name Bob Watson Pat O'Toole	No. 10,442 10,285
Name John Tavares Gary Gait John Grant	779 635 562	Name John Tavares Colin Doyle John Grant	1666 1262 1184	Name Jamie Hanford Geoff Snider Peter Jacobs	2091 1895 1774	Name Kyle Laverty Geoff Snider Pat McCready	625 495 468	Name Bob Watson Pat O'Toole Dallas Eliuk	No. 10,442 10,285 9,714
Name John Tavares Gary Gait John Grant Colin Doyle	779 635 562 484	Name John Tavares Colin Doyle John Grant Gary Gait	1666 1262 1184 1165	Name Jamie Hanford Geoff Snider Peter Jacobs Stephen Hoar	2091 1895 1774 1520	Name Kyle Laverty Geoff Snider Pat McCready Billy Dee Smith	625 495 468 466	Name Bob Watson Pat O'Toole Dallas Eliuk Steve Dietrich	No. 10,442 10,285 9,714 8,339
Name John Tavares Gary Gait John Grant Colin Doyle Shawn Williams	779 635 562 484 431	Name John Tavares Colin Doyle John Grant Gary Gait Josh Sanderson	1666 1262 1184 1165 1143	Name Jamie Hanford Geoff Snider Peter Jacobs Stephen Hoar Pat Jones	2091 1895 1774 1520 1247	Name Kyle Laverty Geoff Snider Pat McCready Billy Dee Smith Patrick Merrill	625 495 468 466 452	Name Bob Watson Pat O'Toole Dallas Eliuk Steve Dietrich Anthony Cosmo	No. 10,442 10,285 9,714 8,339 7,814
Name John Tavares Gary Gait John Grant Colin Doyle Shawn Williams Lewis Ratcliff	779 635 562 484 431 411	Name John Tavares Colin Doyle John Grant Gary Gait Josh Sanderson Shawn Williams	1666 1262 1184 1165 1143 1102	Name Jamie Hanford Geoff Snider Peter Jacobs Stephen Hoar Pat Jones Rodney Tapp	2091 1895 1774 1520 1247 1118	Name Kyle Laverty Geoff Snider Pat McCready Billy Dee Smith Patrick Merrill Dan Ladouceur	625 495 468 466 452 428	Name Bob Watson Pat O'Toole Dallas Eliuk Steve Dietrich Anthony Cosmo Matt Disher	No. 10,442 10,285 9,714 8,339 7,814 7,475
Name John Tavares Gary Gait John Grant Colin Doyle Shawn Williams Lewis Ratcliff Paul Gait	779 635 562 484 431 411 410	Name John Tavares Colin Doyle John Grant Gary Gait Josh Sanderson Shawn Williams Dan Dawson	1666 1262 1184 1165 1143 1102 946	Name Jamie Hanford Geoff Snider Peter Jacobs Stephen Hoar Pat Jones Rodney Tapp Paul Cantabene	2091 1895 1774 1520 1247 1118 982	Name Kyle Laverty Geoff Snider Pat McCready Billy Dee Smith Patrick Merrill Dan Ladouceur Eric Martin	625 495 468 466 452 428 418	Name Bob Watson Pat O'Toole Dallas Eliuk Steve Dietrich Anthony Cosmo Matt Disher Rob Blasdell	No. 10,442 10,285 9,714 8,339 7,814 7,475 6,937

PLAYOFF CAREER RECORDS

GAMES PLAYED		ASSISTS		LOOSE BALLS		FORCED TURNOVERS	(Since 2011)	GOALTENDER SAVE	5
Name	No.	Name	No.	Name	No.	Name	No.	Name	No.
John Tavares	33	John Tavares	106	Jim Veltman	330	Kyle Rubisch	14	Pat O'Toole	802
Pat McCready	31	Dan Dawson	73	John Tavares	251	Geoff Snider	13	Dallas Eliuk	774
Colin Doyle	28	Colin Doyle	72	Pat McCready	198	Mike Grimes	10	Bob Watson	749
Mike Accursi	26	Jim Veltman	63	Steve Toll	160	Jon Harnett	10	Steve Dietrich	643
Jim Veltman	25	Gary Gait	57	Dallas Eliuk	157	Tyler Hass	8	Matt Vinc	501
Rich Kilgour	25	Kevin Finneran	53	Mark Steenhuis	147	Pat McCready	7	Tyler Richards	439
Regy Thorpe	24	Josh Sanderson	50	Colin Doyle	134	Jeff Cornwall	7	Rob Blasdell	332
Dallas Eliuk	24	Derek Malawsky	50	Pat O'Toole	132	Ryan Dilks	7	Anthony Cosmo	270
GOALS		Shawn Williams	49	Gary Gait	125	PENALTY MINUTES		Mike Thompson	269
Name	No.	Lewis Ratcliff	49	Pat Coyle	119	Name	No.	Ross Cowie	235
John Tavares	77	POINTS		FACEOFF WINS		Pat Coyle	82	GOALTENDER MINU	TES
Gary Gait	67	Name	No.	Name	No.	Darris Kilgour	67	Name	No.
Mike Accursi	58	John Tavares	183	Stephen Hoar	195	Billy Dee Smith	63	Pat O'Toole	1,241
John Grant	57	Colin Doyle	124	Jamie Hanford	189	Regy Thorpe	55	Dallas Eliuk	1,224
Colin Doyle	52	Gary Gait	124	Geoff Snider	133	Patrick Merrill	53	Bob Watson	1,213
Paul Gait	52	Dan Dawson	118	Cory Bomberry	118	Pat McCready	51	Steve Dietrich	912
Dan Dawson	45	Mike Accursi	99	Pat Jones	96	Ted Dowling	47	Matt Vinc	820
Mark Steenhuis	41	John Grant	98	Chris Flynn	90	lan Llord	42	Tyler Richards	619
Tracey Kelusky	37	Paul Gait	90	Scott Gabrielsen	88	Dave Stilley	38	Rob Blasdell	488
Casey Powell	33	Jim Veltman	83	Peter Jacobs	86	Jamie Hanford	35	Anthony Cosmo	443
		Lewis Ratcliff	81	Patrick Merrill	84	Rory Smith	35	Mike Thompson	386
		Kevin Finneran	80	Bob Snider	82			Gee Nash	379



FT0

Saves

Year 2013

Year

SINGLE-SEASON RECORDS

GOALS				LOOSE BALLS				FORCED TURNOV	ERS (Since 2011)
Name	Team	Year	Goals	Name	Team	Year	LBs	Name	Team
Athan lannucci	Philadelphia	2008	71	Geoff Snider	Philadelphia	2010	245	Kyle Rubisch	Edmonton
Gary Gait	Colorado	2003	61	Geoff Snider	Philadelphia	2008	244	Kyle Rubisch	Edmonton
Gary Gait	Baltimore	1998	57	Geoff Snider	Calgary	2013	235	Brodie Merrill	Edmonton
Gary Gait	Colorado	2004	55	Geoff Snider	Calgary	2012	232	Brett Mydske	Edmonton
Paul Gait	Washington	2002	54	Jim Veltman	Toronto	2006	226	Mike Grimes	Washington
John Grant	Rochester	2006	54	Geoff Snider	Philadelphia	2009	220	Geoff Snider	Calgary
Chris Gill	Vancouver	2002	53	Brodie Merrill	Portland	2009	216	Jeff Gilbert	Minnesota
John Grant	Rochester	2002	52	Brodie Merrill	Portland	2006	214	Scott Carnegie	Calgary
Roy Colsey	New York	2001	51	Brodie Merrill	Portland	2008	211	Mike Carnegie	Calgary
John Tavares	Buffalo	2001	51	Jim Veltman	Toronto	2003	207	Stephen Hoarr	Toronto
John Grant	Rochester	2007	51					Andrew Suitor	Minnesota
Mark Steenhuis	Buffalo	2009	51	PENALTY MINUT	ES				
John Tavares	Buffalo	2009	51	Name	Team	Year	Minutes	SAVES	
				Rory Smith	Orlando	2010	104	Name	Team
ASSISTS				Geoff Snider	Philadelphia	2008	103	Matt Vinc	Rochester
Name	Team	Year	Assists	Brian Reese	Washington	2002	98	Rob Blasdell	Albany
Garrett Billings	Toronto	2012	82	Eric Martin	San Jose	2009	89	Curtis Palidwor	Montreal
Shawn Evans	Calgary	2013	80	Travis Hill	Minnesota	2008	86	Matt Vinc	New York
Dan Dawson	Philadelphia	2012	78	Tony Millon	Syracuse	2000	84	Matt Vinc	Orlando
Dan Dawson	Boston	2009	74	Kyle Laverty	Rochester	2009	83	Dallas Eliuk	Philadelphia
Josh Sanderson	Calgary	2009	74	Scott Evans	Rochester	2010	79	Nick Rose	Toronto
Colin Doyle	San Jose	2009	73	Geoff Snider	Philadelphia	2010	79	Matt King	Calgary
Josh Sanderson	Toronto	2005	71	Cam Woods	Toronto	2008	78	Chris Levis	Colorado
Josh Sanderson	Calgary	2010	70					Brandon Miller	Chicago
Garrett Billings	Toronto	2013	70	FACE-OFFS WON					
Colin Doyle	Toronto	2005	69	Name	Team	Year	FOW		
Josh Sanderson	Toronto	2006	69	Bob Snider	Washington	2012	319		
				Peter Jacobs	Philadelphia	2005	318		
POINTS				Geoff Snider	Philadelphia	2008	318		
Name	Team	Year	Points	Geoff Snider	Calgary	2013	310		
John Grant	Colorado	2012	116	Geoff Snider	Philadelphia	2010	295		
John Tavares	Buffalo	2001	115	Jamie Hanford	Colorado	2005	280		
Paul Gait	Washington	2002	114	Peter Jacobs	Philadelphia	2006	280		
Garrett Billings	Toronto	2012	114	Geoff Snider	Calgary	2012	276		
Gary Gait	Washington	2002	112	Jamie Hanford	Colorado	2007	275		
Shawn Evans	Calgary	2013	112	Jamie Hanford	Colorado	2003	271		
Colin Doyle	Toronto	2005	111						
John Grant	Rochester	2007	111						
Colin Doyle	San Jose	2009	111						
John Tavares	Buffalo	2003	107						
Dan Dawson	Arizona	2007	107						

CONSECUTIVE GAMES PLAYED STREAKS

Regular Season Only – Players with at least 100 consecutive games.

Name	2013 Team	Total Games	Date Streak Started (current streaks only)
Shawn Williams	BUF	212	Mar. 11, 2000 with Buffalo vs. NY Saints
Colin Doyle		188	
Steve Toll		188	
Dan Dawson	ROC	179	Mar. 9, 2002 with Columbus vs. Albany
Lewis Ratcliff	WAS	174	Jan. 24, 2003 with Calgary @ Columbus
Blaine Manning		162	
Aaron Wilson	BUF	146	Apr. 2, 2004 with Toronto @ Calgary
Josh Sanderson		141	
Gavin Prout		136	
Ryan Boyle		112	
Bruce Codd		112	
Mike Kirk		105	
Sandy Chapman	TOR	100	Mar. 31, 2007 with Rochester vs. Philadelphia
Player streaks act	ive at end of 201.	3 season in bold.	



SINGLE-SEASON ROOKIE RECORDS

GOALS			
Name	Team	Year	Goals
Paul Gait	Detroit	1991	47
Ryan Painter	Ottawa	2002	45
Mark Matthews	Edmonton	2013	38
John Grant Jr.	Rochester	2001	37
Stephan Leblanc	Toronto	2010	36
Kevin Crowley	Philadelphia	2012	36
Rhys Duch	San Jose	2009	35
Colin Doyle	Ontario	1998	34
Daryl Veltman	Boston	2009	34
Ryan Benesch	Toronto	2007	33
Garrett Billings	Toronto	2010	33
Curtis Dickson	Calgary	2011	33
ASSISTS			
Name	Team	Year	Assists
Rhys Duch	San Jose	2009	54
Gavin Prout	New York Saints	2002	52
Garrett Billings	Toronto	2010	50
Blaine Manning	Toronto	2002	50
Adam Jones	Colorado	2012	47
Stephan Leblanc	Toronto	2010	46
Dan Carey	Colorado	2006	45
Jordan Hall	New York Titans	2008	45
Daryl Veltman	Boston	2009	43
Jamey Bowen	Vancouver Ravens	2002	42
Ryan Boyle	San Jose	2005	42
Sean Greenhalgh	Philadelphia	2006	42
POINTS			
Name	Team	Year	Points
Rhys Duch	San Jose	2009	89
Garrett Billings	Toronto	2005	83
Gavin Prout	New York Saints	2010	82
Stephan Leblanc	Toronto	2002	82
John Grant Jr.	Rochester	2010	77
Daryl Veltman	Boston	2000	77
Adam Jones	Colorado	2009	76
Sean Greenhalgh	Philadelphia	2012	73
Blaine Manning	Toronto	2000	73 71
Kevin Crowley	Philadelphia	2002	71
Nevill Clowley	i maucipina	2012	11

Team	Year	LBs
Portland	2006	214
Philadelphia	2007	180
Minnesota	2012	153
Columbus	2002	152
Boston	2011	143
Columbus	2002	138
New York Titans	2009	137
Columbus	2003	131
Philadelphia	2007	123
Calgary	2002	118
Team	Year	Minutes
Edmonton	2009	67
Washington Stealth	2010	67
Ottawa	2002	64
Philadelphia	2007	62
Rochester	2006	59
Albany	2000	58
New Jersey Storm	2002	56
Philadelphia	2004	55
Buffalo	1996	53
Washington Power	2002	53
Calgary	2002	53
Team	Year	FOW
New York Titans	2009	239
Boston	2009	217
San Jose	2004	212
Philadelphia	2007	201
Calgary	2002	172
Vancouver Ravens	2004	168
San Jose	2007	167
Colorado	2010	167
Boston	2010	162
Minnesota	2012	151
	Portland Philadelphia Minnesota Columbus Boston Columbus New York Titans Columbus New York Titans Columbus Philadelphia Calgary Philadelphia Buffalo Washington Power Calgary Team New York Titans Boston San Jose Philadelphia Calgary Yancouver Ravens San Jose Colorado Boston	Team Year Ortland 2006 Philadelphia 2007 Minnesota 2012 Columbus 2002 Boston 2011 Columbus 2002 New York Titans 2009 Columbus 2003 Philadelphia 2007 Calgary 2002 Team Year Edmonton 2009 Washington Stealth 2010 Ottawa 2002 Philadelphia 2007 Rochester 2006 Albany 2000 New Jersey Storm 2002 Philadelphia 2002 Philadelphia 2002 Vashington Power 2002 Calgary 2002 Team Year New York Titans 2009 Soston 2009 Soston 2009 Soston 2007 Calgary 2002 Vancouver Ravens 2004

FORCED TURNOVERS (Since	2011)
-------------------------	-------

Name	Team	Year	FT0
Tyler Garrison	Washington Stealth	2013	21
Kyle Rubisch	Boston	2011	20
Alex Crepinsek	Minnesota	2013	18
Dan MacRae	Calgary	2011	16
Jordan MacIntosh	Minnesota	2012	14
SAVES			
Name	Team	Year	Saves
Matt King	Calgary	2002	603
Matt Roik	New Jersey Storm	2002	430
Chris Sanderson	Baltimore	1999	388
Mike Miron	Columbus	2002	319
Phil Wetherup	Buffalo	2001	318
Andrew Leyshon	Ottawa	2002	299
Tyler Carlson	Minnesota	2012	297
Evan Kirk	Minnesota	2012	284
Curtis Palidwor	Columbus	2001	266
Matt Disher	Buffalo	1999	257





SINGLE-GAME INDIVIDUAL AND TEAM RECORDS

INDIVIDUAL PLAYER

Category	Stat	Player, Team and Opponent (Date)
Goals	10	Paul Gait, Philadelphia @ Boston (Mar. 26, 1994)
	10	Gary Gait, Baltimore vs. Toronto (Jan. 9, 1999)
Assists	13	Mark Steenhuis, Buffalo vs. Boston (Feb. 14, 2009)
Points	17	Mark Steenhuis, Buffalo vs. Boston (Feb. 14, 2009)
Penalty Minutes	49	Rory Smith, Orlando vs. Philadelphia (Jan. 8, 2010)
PP Goals	5	Joe Hiltz, Baltimore @ Buffalo (Jan. 16, 1999)
SH Goals	3	Five Times
		MR: Rhys Duch, Washington @ Philadelphia (Mar. 9, 2013)
Total Shots	34	Paul Gait, Baltimore vs. Syracuse (Apr. 3, 1999)
Shots on goal	30	Paul Gait, Baltimore vs. Syracuse (Apr. 3, 1999)
Loose Balls ^	32	Geoff Snider, Philadelphia @ Minnesota (Apr. 12, 2008)
Forced Turnovers *	9	Geoff Snider, Calgary vs. Colorado (Jan. 19, 2013)
F0 Taken	51	Todd Katanchik, Calgary vs. Montreal (Nov. 24, 2001)
F0 Won	30	Two Times
		MR: Bob Snider, Washington vs. Buffalo (Apr. 28, 2012)
Shots Faced	87	Matt King, Calgary @ Toronto (Feb. 23, 2002)
Saves	73	Matt King, Calgary @ Toronto (Feb. 23, 2002)
∧ - Position Player on	y; * - Officia	I Since 2011

TEAM

Most goals - Visiting Team

32 - Montreal @ Calgary, November 24, 2001

Most goals - Home Team

28 - Buffalo vs. Charlotte, February 24, 1996 28 - Boston vs. Baltimore, March 23, 1996

Most goals - Combined

49 - Montreal (32) @ Calgary (17), November 24, 2001

Most goals - Road team losing

21 – Syracuse (21) @ Buffalo (22), January 29, 2000

Most goals - Home team losing 22 - Washington (22) vs. Buffalo (23), March 23, 2002

Fewest goals - Visiting Team 2 - Philadelphia @ Toronto, April 16, 1999*

Fewest goals - Home Team

3 - Pittsburgh vs. Detroit, March 21, 19923 - Minnesota vs. Edmonton, May 12, 2012*

Fewest goals - Combined 11 - Albany (4) @ Toronto (7), January 11, 2001

Fewest goals - Road team winning 7 - Minnesota @ Edmonton, February 3, 2006

Fewest goals - Home team winning

7 - Toronto vs. Albany, January 11, 2001

7 - Colorado vs. Edmonton, April 2, 2011

- 7 Toronto vs. Buffalo, May 5, 2012*
- 7 Rochester vs. Washington Stealth, February 2, 2013

* - Playoff Game

** - Championship Game







MISCELLANEOUS LEAGUE SINGLE-GAME RECORDS

LONGEST OVERTIME GAMES IN LEAGUE HISTORY

Time	Date	Final Score							
76:06	Feb. 20, 2010	Boston Blazers 12 @ Orlando Titans 11 (20T)							
72:23	Feb. 10, 2012	Minnesota Swarm 10 @ Edmonton Rush 9							
71:42	Jan. 13, 2007	San Jose Stealth 17 @ Calgary Roughnecks 16							
71:34	Feb. 18, 2005	Arizona Sting 17 vs. Minnesota Swarm 16							
70:45	Jan. 10, 2004	Arizona Sting 19 @ Anaheim Storm 18 (30T*)							
70:05	Apr. 20, 2013	Calgary Roughnecks 12 @ Edmonton Rush 11							
*Note: Following the 2004 season, the league changed the length of overtime periods from five to fifteen minutes.									

HIGHEST ATTENDED GAMES IN LEAGUE HISTORY

Attendance	Date	Game and Score
19,432	May 14, 2005**	Toronto 19 vs. Arizona 13
19,409	Apr. 27, 2001**	Philadelphia 9 @ Toronto 8
19,289	May 7, 2004**	Calgary 14 vs. Buffalo 11
19,070	Apr. 20, 2013	Rochester 10 @ Buffalo 9
19,059	Mar. 31, 2001	Toronto 11 vs. Columbus 8
** - Championship G	ame	

QUICKEST GOALS TO START...

A game:		
Time	Date	Scored by:
0:05	Jan. 26, 2008	Geoff Snider, Philadelphia vs. Buffalo
A guarter:		
Time	Date	Scored by:
0:03	Jan. 1, 2005	Brad MacDonald, Calgary @ Colorado (2nd quarter)
Overtime:		

over anne.		
Time	Date	Scored by:
0:07	Apr. 5, 2008	Bobby McBride, Chicago vs. Philadelphia

GOALS SCORED BY GOALTENDERS (IN CHRONOLOGICAL ORDER)

Date	Goalie, Team	Opponent
2001 season	Pat O'Toole, Rochester	
December 1, 2001	Rob Blasdell, Albany	vs. Philadelphia
January 12, 2002	Pat O'Toole, Rochester	at Albany
March 7, 2003	Rob Blasdell, Albany	at Columbus
April 26, 2003	Pat O'Toole, Rochester	vs. Buffalo*
April 2, 2004	Brandon Miller, San Jose	at Anaheim
January 8, 2005	Matt Roik, Anaheim	vs. Philadelphia
December 30, 2005	Gee Nash, Colorado	vs. Philadelphia
January 27, 2006	Dallas Eliuk, Portland	at San Jose
March 16, 2007	Rob Blasdell, Arizona	vs. Calgary
January 12, 2008	Matt Vinc, New York Titans	at Portland
March 14, 2008	Rob Blasdell, Philadelpha	vs. San Jose
March 28, 2009	Brandon Miller, Philadelphia	vs. Colorado
May 9, 2009	Matt King, Calgary	vs. San Jose*

CAREER LEADERS (WITH SEASONS SCORING A GOAL)

- 4 Rob Blasdell (2001, 2003, 2007, 2008)
- 3 Pat O'Toole (2001, 2002, 2003*)
- 2 Brandon Miller (2004, 2009)
- 1 Matt Roik (2005), Dallas Eliuk (2006), Gee Nash (2006), Matt Vinc (2008), Matt King (2009*)

*Playoff game

Sean Morris Ryan Benesch Luke Wiles Jonas Derks Peter Lough Shawn Evans

GW Goal



ALL-TIME REGULAR SEASON COACHING RECORDS

Sorted alphabetically; coaches active at the end of the 2013 season in bold.

Coach	Games	Won	Lost	Win %	Coach	Games	Won	Lost	Win %	Coach	Games	Won	Lost	Win %
Alexander, Kevin	12	2	10	.167	Gallagher, Chris	7	1	6	.143	Pfeifer, Vinnie	25	10	15	.400
Bartley, Les	131	93	38	.710	Govett, Steve	7	2	5	.286	Phillips, John	7	4	3	.571
Batley, Jamie	84	43	41	.512	Griebe, Bob	14	4	10	.286	Powless, Barry	28	15	13	.536
Beardmore, Clayton "B	ud″ 6	2	4	.333	Hall, Chris	152	81	71	.533	Pym, Dave	48	33	15	.688
Brady, Jim	9	2	7	.222	Hamley, Bob	162	75	87	.463	Resch, Tony	78	53	25	.679
Bucktooth, Freeman	12	3	9	.250	Hasen, Mike	48	25	23	.521	Roy, Ron	9	4	5	.444
Bullen, Terry	4	2	2	.500	Hinkson, Jim	16	5	11	.313	Ryan, Tom	32	18	14	.563
Christianson, Walt	48	23	25	.479	Huff, Scott	24	8	16	.333	Sanderson, Lindsay	59	23	36	.390
Clark, Glenn	31	12	19	.387	Huntley, Dave	48	22	26	.458	Sanderson, Shane	16	8	8	.500
Colley, Wayne	7	1	6	.143	Jacobs, Duane	48	25	23	.521	Sanderson, Terry	100	51	49	.510
Comeau, Ed	86	54	32	.628	Jensen, Rod	9	4	5	.444	Sawicki, Ted	35	21	14	.600
Cooper, Marty	19	4	15	.211	Keenan, Derek	144	65	79	.451	Sawyer, Matt	16	8	8	.500
Cordingley, Troy	96	57	39	.594	Kilgour, Darris	206	121	85	.587	Scaramuzzino, Steve	12	3	9	.250
Dal Monte, Paul	48	24	24	.500	Lichtfuss, Ernest "Skip"	26	8	18	.308	Seivold, Joseph	10	0	10	.000
Day, Paul	151	82	69	.543	Lines, Mike	38	16	22	.421	Silcott, Kurt	1	1	0	1.000
Donahue, Patrick	24	4	20	.167	Little, Glenn	16	7	9	.438	Simpson, Mike	16	5	11	.313
Dougherty, William	24	9	15	.375	LoCascio, Sal	30	11	19	.367	Stewart, John	42	19	23	.452
Dowling, Jeff	17	7	10	.412	Malawsky, Curt	16	9	7	.563	Sullivan, Joe	26	13	13	.500
Engelke, Bob	48	30	18	.625	Martinello, Medo	34	21	13	.618	Tucker, John	62	29	33	.468
Engelke, Norm	7	4	3	.571	McCabe, Pat	29	4	25	.138	Vipond, Peter	10	1	9	.100
Evans, Dave	42	27	15	.643	McCready, Bob	3	0	3	.000	Vitarelli, Mark	14	1	13	.071
Fraser, Ron	78	34	44	.436	McMahon, Bob	66	38	28	.576	Wakeling, Les	24	10	14	.417
French, Mike	8	6	2	.750	Mouradian, Johnny	64	29	35	.453	Webster, Art	6	1	5	.167
Gait, Gary	32	22	10	.688	Mueller, Adam	96	45	51	.469	Wey, Dennis	34	10	24	.294
Gait, Paul	32	14	18	.438	Nielsen, Frank	7	3	4	.429	Wey, Steve	14	6	8	.429

Sorted by number of coaching wins; coaches active at the end of the 2013 season in bold.


Coach	Games	Won	Lost	Win %	Coach	Games	Won	Lost	Win %	Coach	Games	Won	Lost	Win %
Kilgour, Darris	206	121	85	.587	Gait, Gary	32	22	10	.688	Simpson, Mike	16	5	11	.313
Bartley, Les	131	93	38	.710	Sawicki, Ted	35	21	14	.600	Griebe, Bob	14	4	10	.286
Day, Paul	151	82	69	.543	Martinello, Medo	34	21	13	.618	Roy, Ron	9	4	5	.444
Hall, Chris	152	81	71	.533	Stewart, John	42	19	23	.452	Phillips, John	7	4	3	.571
Hamley, Bob	162	75	87	.463	Ryan, Tom	32	18	14	.563	Engelke, Norm	7	4	3	.571
Keenan, Derek	144	65	79	.451	Lines, Mike	38	16	22	.421	Donahue, Patrick	24	4	20	.167
Cordingley, Troy	96	57	39	.594	Powless, Barry	28	15	13	.536	McCabe, Pat	29	4	25	.138
Comeau, Ed	86	54	32	.628	Gait, Paul	32	14	18	.438	Cooper, Marty	19	4	15	.211
Resch, Tony	78	53	25	.679	Sullivan, Joe	26	13	13	.500	Jensen, Rod	9	4	5	.444
Sanderson, Terry	100	51	49	.510	Clark, Glenn	31	12	19	.387	Bucktooth, Freeman	12	3	9	.250
Mueller, Adam	96	45	51	.469	LoCascio, Sal	30	11	19	.367	Scaramuzzino, Steve	12	3	9	.250
Batley, Jamie	84	43	41	.512	Wey, Dennis	34	10	24	.294	Nielsen, Frank	7	3	4	.429
McMahon, Bob	66	38	28	.576	Wakeling, Les	24	10	14	.417	Govett, Steve	7	2	5	.286
Fraser, Ron	78	34	44	.436	Pfeifer, Vinnie	25	10	15	.400	Brady, Jim	9	2	7	.222
Pym, Dave	48	33	15	.688	Dougherty, William	24	9	15	.375	Bullen, Terry	4	2	2	.500
Engelke, Bob	48	30	18	.625	Malawsky, Curt	16	9	7	.563	Beardmore, Clayton "Buc	l″ 6	2	4	.333
Mouradian, Johnny	64	29	35	.453	Sawyer, Matt	16	8	8	.500	Alexander, Kevin	12	2	10	.167
Tucker, John	62	29	33	.468	Huff, Scott	24	8	16	.333	Colley, Wayne	7	1	6	.143
Evans, Dave	42	27	15	.643	Sanderson, Shane	16	8	8	.500	Silcott, Kurt	1	1	0	1.000
Hasen, Mike	48	25	23	.521	Lichtfuss, Ernest "Skip"	26	8	18	.308	Webster, Art	6	1	5	.167
Jacobs, Duane	48	25	23	.521	Little, Glenn	16	7	9	.438	Gallagher, Chris	7	1	6	.143
Dal Monte, Paul	48	24	24	.500	Dowling, Jeff	17	7	10	.412	Vitarelli, Mark	14	1	13	.071
Sanderson, Lindsay	59	23	36	.390	Wey, Steve	14	6	8	.429	Vipond, Peter	10	1	9	.100
Christianson, Walt	48	23	25	.479	French, Mike	8	6	2	.750	McCready, Bob	3	0	3	.000
Huntley, Dave	48	22	26	.458	Hinkson, Jim	16	5	11	.313	Seivold, Joseph	10	0	10	.000



ALL-TIME PLAYOFF COACHING RECORDS

Sorted alphabetically; coaches active at the end of the 2013 season in bold.

Coach	Games	Won	Lost	Win %	Coach	Games	Won	Lost
Bartley, Les	22	18	4	.818	Lines, Mike	2	0	2
Batley, Jamie	4	1	3	.250	Little, Glenn	1	0	1
Beardmore, Clayton "Bud	<i>"</i> 2	1	1	.500	Malawsky, Curt	2	1	1
Christianson, Walt	3	1	2	.333	Martinello, Medo	3	1	2
Clark, Glenn	1	0	1	.000	McMahon, Bob	4	1	3
Comeau, Ed	10	7	3	.700	Mouradian, Johnny	3	0	3
Cordingley, Troy	14	10	4	.714	Mueller, Adam	4	1	3
Dal Monte, Paul	2	0	2	.000	Pfeifer, Vinnie	1	0	1
Day, Paul	13	5	8	.385	Powless, Barry	5	3	2
Dougherty, William	3	1	2	.333	Pym, Dave	4	1	3
Dowling, Jeff	1	0	1	.000	Resch, Tony	12	8	4
Engelke, Bob	7	3	4	.429	Ryan, Tom	2	0	2
Evans, Dave	8	6	2	.750	Sanderson, Shane	2	0	2
Fraser, Ron	6	1	5	.167	Sanderson, Terry	4	2	2
French, Mike	2	2	0	1.000	Sawicki, Ted	1	0	1
Gait, Gary	4	3	1	.750	Sawyer, Matt	1	0	1
Gait, Paul	1	0	1	.000	Stewart, John	3	0	3
Griebe, Bob	2	2	0	1.000	Sullivan, Joe	4	2	2
Hall, Chris	17	11	6	.647	Tucker, John	4	1	3
Hamley, Bob	11	5	6	.455	Wakeling, Les	1	0	1
Hasen, Mike	7	6	1	.857	Wey, Steve	2	0	2
Huntley, Dave	1	0	1	.000				
Jacobs, Duane	2	0	2	.000				
Keenan, Derek	11	5	6	.455				
Kilgour, Darris	23	12	11	.522				



Win % .000 .000 .500 .333 .250 .000 .250 .000 .600 .250 .667 .000 .000 .500 .000 .000 .000 .500 .250 .000 .000

Sorted by number of coaching wins; coaches active at the end of the 2013 season in bold.


Coach	Games	Won	Lost	Win %	Coach	Games	Won	Lost	Win %
Bartley, Les	22	18	4	.818	McMahon, Bob	4	1	3	.250
Kilgour, Darris	23	12	11	.522	Beardmore, Clayton "Bud	″2	1	1	.500
Hall, Chris	17	11	6	.647	Malawsky, Curt	2	1	1	.500
Cordingley, Troy	14	10	4	.714	Batley, Jamie	4	1	3	.250
Resch, Tony	12	8	4	.667	Huntley, Dave	1	0	1	.000
Comeau, Ed	10	7	3	.700	Sawyer, Matt	1	0	1	.000
Hasen, Mike	7	6	1	.857	Little, Glenn	1	0	1	.000
Evans, Dave	8	6	2	.750	Mouradian, Johnny	3	0	3	.000
Keenan, Derek	11	5	6	.455	Dal Monte, Paul	2	0	2	.000
Day, Paul	13	5	8	.385	Wakeling, Les	1	0	1	.000
Hamley, Bob	11	5	6	.455	Sanderson, Shane	2	0	2	.000
Gait, Gary	4	3	1	.750	Pfeifer, Vinnie	1	0	1	.000
Engelke, Bob	7	3	4	.429	Sawicki, Ted	1	0	1	.000
Powless, Barry	5	3	2	.600	Dowling, Jeff	1	0	1	.000
Sanderson, Terry	4	2	2	.500	Stewart, John	3	0	3	.000
French, Mike	2	2	0	1.000	Clark, Glenn	1	0	1	.000
Griebe, Bob	2	2	0	1.000	Gait, Paul	1	0	1	.000
Sullivan, Joe	4	2	2	.500	Lines, Mike	2	0	2	.000
Fraser, Ron	6	1	5	.167	Ryan, Tom	2	0	2	.000
Dougherty, William	3	1	2	.333	Wey, Steve	2	0	2	.000
Mueller, Adam	4	1	3	.250	Jacobs, Duane	2	0	2	.000
Tucker, John	4	1	3	.250					
Pym, Dave	4	1	3	.250					
Martinello, Medo	3	1	2	.333					
Christianson, Walt	3	1	2	.333					





YEAR-BY-YEAR LEADERS

GOALS				1995	G. Gait	Phi	48	2013	G. Snider	Cal	69	SHORT	HANDED GOAL	s
1987	M. French	Phi	14	1996	J. Tavares	Buf	81					1998	G. Gait	Bal
1988	M. Gold	Wsh	22	1997	G. Gait	Phi	72	FACE-OI	FFS WON			1999	E. Fay	Syr
1989	B. Kotz	Phi	28	1998	G. Gait	Bal	85	1992	P. Talmo	Bos	108	2000	C. Gill	Tor
1990	B. Nikula	Pit	20	1999	G. Gait	Bal	82	1993	P. Talmo	Bos	97		T. Dowling	Alb
1991	P. Gait	Det	47	2000	G.Gait	Pit	83	1994	B. Silcott	Buf	78	2001	P. Maddalena	Buf
1992	P. Gait	Det	33		J. Tavares	Buf	83	1995	P. Talmo	Bos	75	2002	S. Toll	Tor
1993	J. Tavares	Buf	35	2001	J. Tavares	Buf	115	1996	R. Tapp	Bos	121	2003	M. Steenhuis	Buf
1994	P. Gait	Phi	31	2002	P. Gait	Was	114	1997	R. Tapp	Bos	141		B. Prepchuk	Col
1995	G. Gait	Phi	30	2003	J. Tavares	Buf	107	1998	R. Tapp	Syr	209	2004	M. Steenhuis	Buf
1996	G. Gait	Phi	43	2004	G. Gait	Col	93	1999	R. Graham	Tor	144	2005	A. Wilson	Tor
1997	G. Gait	Phi	40		J. Tavares	Buf	93	2000	R. Klausner	Syr	174		P. Maddalena	Arz
1998	G. Gait	Bal	57	2005	C. Doyle	Tor	111	2001	S. Fannell	Alb	215	2006	C. Conn	Arz
1999	G. Gait	Bal	50	2006	J. Sanderson	Tor	98	2002	J. Hanford	NJ	232		C. Seller	Arz
2000	T. Dowling	Alb	41	2007	J. Grant Jr.	Roc	111	2003	J. Hanford	Col	271	2007	J. Grant Jr.	Roc
	T. Marechek	Phi	41	2008	A. lannucci	Phi	100	2004	C. Cercy	SJ	212		B. McGlone	Chi
2001	J. Tavares	Buf	51	2009	C. Doyle	SJ	111	2005	P. Jacobs	Phi	318		J. Moleski	Cal
2002	P. Gait	Was	54	2010	J. Sanderson	Cal	104	2006	P. Jacobs	Phi	280	2008	J. Zywicki	SJ
2003	G. Gait	Col	61	2011	R. Benesch	Min	95	2007	J. Hanford	Col	275	2009	T. Kelusky	Cal
2004	G. Gait	Col	55	2012	J. Grant	Col	116	2008	G. Snider	Phi	318		A. Watt	Min
2005	J. Grant Jr.	Roc	49	2013	Sh. Evans	Cal	115	2009	G. Snider	Phi	260	2010	Six tied with	
2006	J. Grant Jr.	Roc	54					2010	G. Snider	Phi	295	2011	A. Watt	Min
2007	J. Grant Jr.	Roc	51	LOOSE	BALLS			2011	G. Snider	Cal	235		J. Shattler	Cal
2008	A. lannucci	Phi	71	1992	J. Veltman	Buf	111	2012	B. Snider	Was	319		C. Dickson	Cal
2009	M. Steenhuis	Buf	51	1993	J. Veltman	Buf	102	2013	G. Snider	Cal	310		S. Evans	Roc
	J. Tavares	Buf	51	1994	J. Veltman	Buf	130					2012	C. Jamieson	Roc
2010	L. Ratcliff	Was	46	1995	J. Veltman	Buf	91	SAVES					R. Duch	Was
2011	R. Benesch	Min	46	1996	J. Veltman	Buf	125	1992	D. Eliuk	Phi	312		A. Watt	Min
2012	J. Grant	Col	50	1997	J. Tavares	Buf	104	1993	S. LoCascio	NY	319	2013	C. Dickson	Cal
2013	R. Duch	Was	45	1998	J. Veltman	Ont	194	1994	S. LoCascio	NY	300			
				1999	J. Veltman	Tor	166	1995	S. Dietrich	Roc	322	FORCEE	TURNOVERS	
ASSIST	S			2000	J. Veltman	Tor	164	1996	S. Dietrich	Roc	377	2011	B. Merrill	Edm
1987	J. Tucker	Phi	14	2001	J. Veltman	Tor	161	1997	S. Dietrich	Roc	396	2012	K. Rubisch	Edm
	J. Lamon	Wsh	14	2002	J. Veltman	Tor	203	1998	D. Eliuk	Phi	435	2013	K. Rubisch	Edm
1988	J. Gold	Wsh	14	2003	J. Veltman	Tor	207	1999	D. Eliuk	Phi	474			
1989	J. Tucker	Phi	24	2004	J. Veltman	Tor	179	2000	R. Blasdell	Alb	434		-	
1990	T. Martinello	Det	20	2005	J. Veltman	Tor	193	2001	G. Nash	NY	571			
1991	G. Gait	Det	36	2006	J. Veltman	Tor	226	2002	R. Blasdell	Alb	644			
1992	D. Keenan	Buf	23	2007	B. Merrill	Por	196	2003	D. Eliuk	Phi	608	11		
	J. Veltman	Buf	23	2008	G. Snider	Phi	244	2004	M. Miron	Ari	572		10 10 V	- 1
1993	J. Tavares	Buf	23	2009	G. Snider	Phi	220	2005	G. Nash	Col	601			
1994	J. Veltman	Buf	24	2010	G. Snider	Phi	245	2006	P. O'Toole	Roc	598	19.00	5-00	1
1995	T. Carmean	Bos	27	2011	B. Merrill	Edm	187	2007	B. Miller	Chi	602	100	MARY	
1996	J. Tavares	Buf	40	2012	G. Snider	Cal	232	2008	N. Patterson	Min	598		THE PARTY OF	
1997	G. Gait	Phi	32	2013	G. Snider	Cal	235	2009	M. Vinc	NYT	609	1		
1998	J. Veltman	Ont	40					2010	M. Vinc	NYT	609	1		
1999	J. Hiltz	Bal	46	PENALT	'Y MINUTES			2011	M. Vinc	Roc	585			1
2000	J. Tavares	Buf	49	1987	Three tied with	18		2012	C. Levis	Col	603		- 2	
2001	J. Tavares	Buf	64	1988	F. Tashman	NJ	12	2013	M. Vinc	Roc	662	1		
2002	J Sanderson	Alb	68	1989	J. Goldberg	NY	28					100		
2003	J. Tavares	Buf	58	1990	K. Forrester	Pit	28	POWE	R PLAY GOALS			0.625	Chi an	
2004	J. Sanderson	SJ	61	1991	N. Doddridge	Det	39	1998	D. Kilgour	Buf	16			
2005	J. Sanderson	Tor	71	1992	D. Kilgour	Buf	49	1999	J. Hiltz	Bal	15			
2006	J. Sanderson	Tor	69	1993	P. Welsh	Bal	38	2000	R. Colsey	NY	13			
2007	J. Tavares	Buf	61	1994	B. Kroneberger	Bal	25		T. Marechek	Phi	13			11
2008	G. Prout	Col	67	1995	S. Govett	Phi	39	2001	J. Tavares	Buf	22			
2009	D. Dawson	Bos	74	1996	T. Phair	Buf	53		S. Williams	Buf	22			
	J. Sanderson	Cal	74	1997	T. Phair	Buf	58	2002	R. Painter	0tt	19			12
2010	J. Sanderson	Cal	70	1998	P. Coyle	Ont	48	2003	B. Manning	Tor	17			3
2011	D. Dawson	Bos	59	1999	T. Millon	Syr	59	2004	B. Manning	Tor	19			24
2012	G. Billings	Tor	82	2000	T. Millon	Syr	84	2005	K. Hall	Min	19			11 =
2013	Sh. Evans	Cal	80	2001	B.Reese	Was	98	2006	C. Gill	Col	17	11.5	1020	-1
				2003	C. Zaph	Roc	59	2007	G. Rosyski	SJ	18			1
POINTS	5			2004	T. Bonterre	Arz	73	2008	M. McLellan	NY	19			1
1987	J. Tucker	Phi	26	2005	J. Phillips	Cal	69	2009	J. Zwyicki	SJ	17			. 8
1988	J. Gold	Wsh	34	2006	R. Van Beek	Phi	72	2010	L. Ratcliff	Was	13	al and		
1989	B. Kotz	Phi	44	2007	S. Ditzell	Rock	68	2011	C. Powell	Bos	14	200	and they	
1990	T. Martinello	Det	34	2008	G. Snider	Phi	103	2012	J. Tavares	Buf	21	-		454
1991	G. Gait	Det	68	2009	K. Laverty	Roc	78	2013	G. Billings	Tor	15		All and	
1992	P. Gait	Det	53	2010	R. Smith	Orl	104		D. Dobbie	Cal	15	Sec. 1	in the second	
1993	J. Tavares	Buf	58	2011	G. Snider	Cal	74		J. Grant, Jr.	Col	15	8		
1994	J. Tavares	Buf	47	2012	A. Suitor	Min	74					Sec.		





NLL CHAMPIONSHIP GAME HISTORY

Year	Game and score	Attendance	MVP
2013	Rochester Knighthawks (11) @ Washington Stealth (10)*	5,200	Cody J
2012	Rochester Knighthawks (9) vs. Edmonton Rush (6)	9,277	Cody J
2011	Toronto Rock (8) vs. Washington Stealth (7)	14,488	Bob W
2010	Washington Stealth (15) vs. Toronto Rock (11)	8,609	Lewis
2009	Calgary Roughnecks (12) vs. New York Titans (10)	13,042	Josh S
2008	Buffalo Bandits (14) vs. Portland LumberJax (13)	18,690	Mark S
2007	Rochester Knighthawks (13) @ Arizona Sting (11)	9,796	John G
2006	Colorado Mammoth (16) @ Buffalo Bandits (9)	16,104	Gavin
2005	Toronto Rock (19) vs. Arizona Sting (13)	19,432	Colin [
2004	Calgary Roughnecks (14) vs. Buffalo Bandits (11)	19,289	Curtis
2003	Toronto Rock (8) @ Rochester Knighthawks (6)	11,051	Bob W
2002	Toronto Rock (13) @ Albany Attack (12)	9,289	Colin [
2001	Philadelphia Wings (9) @ Toronto Rock (8)	19,409	Dallas
2000	Toronto Rock (14) vs. Rochester Knighthawks (13)	14,211	Dan St
1999	Toronto Rock (13) vs. Rochester Knighthawks (10)	15,691	Colin [
1998	Philadelphia Wings def. Baltimore Thunder, Two games to none	(best-of-three series)	Dallas
	 Game 1: Philadelphia (16) vs. Baltimore (12) 	9,860	Dallas
	 Game 2: Philadelphia (17) @ Baltimore (12) 	3,137	Bill Mi
1997	Rochester Knighthawks (15) @ Buffalo Bandits (12)	18,055	Steve
1996	Buffalo Bandits (15) vs. Philadelphia Wings (10)	16,230	Pat O'
1995	Philadelphia Wings (15) vs. Rochester Knighthawks (14) — OT	14,284	Gary G
1994	Philadelphia Wings (26) @ Buffalo Bandits (15)	16,284	Paul G
1993	Buffalo Bandits (13) vs. Philadelphia Wings (12)	16,325	John T
1992	Buffalo Bandits (11) @ Philadelphia Wings (10) — OT	13,572	John T
1991	Detroit Turbos (14) @ Baltimore Thunder (12)	10,814	Gary G
1990	Philadelphia Wings (17) @ New England Blazers (7)	11,479	Brad K
1989	Philadelphia Wings (11) vs. New York Saints (10)	16,042	John T
1988	New Jersey Saints (17) @ Washington Wave (16)	8,215	Larry (
1987	Baltimore Thunder (11) @ Washington Wave (10)	7,019	Buzz S

*Game played in Langley, British Columbia, Canada

NLL CHAMPIONSHIP GAME RECORDS

CHAMPIONSHIP GAME PLAYER RECORDS Category Stat **Player, Date and Opponent** Paul Gait, Philadelphia vs. Buffalo (Apr. 16, 1994) Goals 8 Assists 8 Kevin Finneran, Philadelphia vs. Buffalo (Apr. 16, 1994) Rhys Duch, Washington vs. Toronto (May 15, 2010) Paul Gait, Philadelphia vs. Buffalo (Apr. 16, 1994) 11 Points Rhys Duch, Washington vs. Toronto (May 15, 2010) Penalty Minutes 19 Billy Dee Smith, Buffalo vs. Colorado (May 13, 2006) PP Goals Paul Gait, Philadelphia vs. Buffalo (Apr. 16, 1994) 4 SH Goals 2 Steve Toll, Toronto vs. Rochester (May 3, 2003) **Total Shots** 24 Paul Gait, Philadelphia vs. Buffalo (Apr. 16, 1994) Shots on goal 17 Paul Gait, Philadelphia vs. Buffalo (Apr. 16, 1994) John Grant Jr., Rochester @ Toronto (May 3, 2003) Loose Balls \wedge 19 Paul Gait, Philadelphia vs. Buffalo (Apr. 16, 1994) Forced Turnovers * Mike Grimes, Washington @ Toronto (May 15, 2011) 5 FO Taken 35 Patrick Merrill, Toronto vs. Arizona (May 14, 2005) F0 Won 23 Patrick Merrill, Toronto vs. Arizona (May 14, 2005) Shots Faced 66 Steve Dietrich, Rochester @ Buffalo (Apr. 12, 1997) Saves 54 Steve Dietrich, Rochester @ Buffalo (Apr. 12, 1997)

^ - Position Players only; * - Official since 2011

CHAMPIONSHIP GAME TEAM RECORDS

Category	Team(s) - record	Year
Most Goals (single team)	Philadelphia – 26	1994
Fewest Goals (single team)	Rochester – 6	2003
Most Goals (combined)	Philadelphia/Buffalo – 41	1994
Fewest Goals (combined)	Toronto/Rochester – 14	2003
Greatest Margin of Victory	Philadelphia def. Buffalo – 11	1994

Cody Jamieson, Rochester (3 G + 3 A)
Cody Jamieson, Rochester (4 G + 4 A)
Bob Watson, Toronto (46 Svs)
Lewis Ratcliff, Washington (5 $G + 1 A$)
Josh Sanderson, Calgary (2 G + 3 A)
Mark Steenhuis (5 G + 1 A)
John Grant, Rochester (3 G + 5 A)
Gavin Prout, Colorado (4 G + 3 A)
Colin Doyle, Toronto (5 G + 3 A)
Curtis Palidwor, Calgary (41 Svs)
Bob Watson, Toronto (40 Svs)
Colin Doyle, Toronto (3 G + 1 A)
Dallas Eliuk, Philadelphia (40 Svs)
Dan Stroup, Toronto (5 G)
Colin Doyle, Toronto (4 G + 2 A)
Dallas Eliuk (Series MVP)
Dallas Eliuk, Philadelphia (35 Svs)
Bill Miller, Philadelphia (3 G + 2 A)
Steve Dietrich, Rochester (54 Svs)
Pat O'Toole, Buffalo (40 Svs)
Gary Gait, Philadelphia (6 G + 1 A)
Paul Gait, Philadelphia (8 G + 3 A)
John Tavares, Buffalo (4 G + 3 A)
John Tavares, Buffalo (4 G + 1 A)
Gary Gait, Detroit (3 G + 3 A)
Brad Kotz, Philadelphia (3 G + 4 A)
John Tucker, Philadelphia (1 G + 4 A)
Larry Quinn, New Jersey (32 Svs) & Jeff Goldberg, New Jersey (4 G)
Buzz Sheain, Baltimore (46 Svs)

Appearances Wins		lphia — 9 Iphia — 6 — 6	1989, 90, 92-96, 98, 2001 1989, 90, 94, 95, 98, 2001 1999-2000, 02-03, 05, 11
OVERTIME GAMES			
Teams (score)		Year	OT Winner (Time)
Buffalo (11) @ Philad	elphia (10)	1992	John Tavares (1:45)
Philadelphia (15) v. R	ochester (14)	1995	Gary Gait (0:51)
CHAMPIONSHIP GA	ME CAREER REC	ORDS	
Category	Stat		Player
Games Played	10		Jim Veltman
Goals	23		Paul Gait
	22		John Tavares
	21		Gary Gait
	16		Colin Doyle
	12		Jim Veltman
	12		Lewis Ratcliff
Assists	26		Kevin Finneran
	23		Jim Veltman
	22		John Tavares
	19		Dan Dawson

Gary Gait

Blaine Manning

15

15



ALL-STAR GAME HISTORY

February 25, 2012

The 2012 NLL All-Star Game is held in Buffalo, NY for the first time at First Niagara Center, home of the Buffalo Bandits. The West All-Stars defeated the East by a score of 20-18 in front of 13,466 fans while Calgary's Geoff Snider was named ASG MVP.

February 28, 2011

The East defeated the West 30-26 in the 2011 NLL All-Star Game at the Event Center at the Turning Stone Resort Casino in Verona, NY, presented by the Oneida Indian Nation. Shawn Evans of the Rochester Knighthawks was the game's MVP, with 12 points on 4 goals and 8 assists.

March 7, 2009

The Colorado Mammoth became the first team in league history to host an All-Star Game for a second time, having also hosted the event in 2004. The East Division defeated the West Division 27-21 in the second highest goal scoring All-Star Game in league history.

March 16, 2008

The East Division defeated the West Division 17-16 in overtime. It was the league's eighth All-Star Game and the third time the game went into overtime. Shawn Williams of the Rochester Knighthawks scored the game winner, as the game was held at Rexall Place in Edmonton and hosted by the Edmonton Rush.

March 10, 2007

The East Division defeated the West Division 20-16 in front of 12,856 fans at Rose Garden in Portland, Oregon, home of the Portland LumberJax. Buffalo transition player Mark Steenhuis scored five goals and added an assist en route to winning his second career All-Star Game MVP Award (won first in 2004). Gavin Prout led the West with eight points (3 goals, 5 assists) and home team representative Ryan Powell scored four goals in the game. The game marked the first professional sports All-Star Game ever hosted in the city of Portland.

February 25, 2006

The West Division defeated the East Division 14-13 in front of 15,924 fans at the Air Canada Centre, home of the Toronto Rock. The game aired on regional sports networks across the US and Canada. The East held a 13-9 lead in the fourth quarter, but Portland LumberJax goaltender Dallas Eliuk and the West defense held their opposition scoreless for the final 12 minutes of the game, as the rest of the West stars rallied for five consecutive goals to win the game. Calgary Roughnecks forward Lewis Ratcliff was named Game MVP, as he scored four goals, including the game-winner with 4.4 seconds remaining in regulation.

February 26, 2005

The East Division defeated the West Division 11-10 in overtime at Penngrowth Saddledome, home of the Calgary Roughnecks. In front of 11,511 fans at the Saddledome, and a live national television audience on NBC, the East trailed 9-7 heading into the fourth quarter, but scored three straight goals to take a 10-9 lead. Arizona's Dan Dawson fired back for the West scoring with less then three minutes remaining to tie the game and force overtime. In overtime, Buffalo Bandits veteran forward John Tavares scored the gamewinning overtime goal at 1:15 into the extra period.

February 22, 2004

The East Division defeated the West Division by a score of 19-15 in front of 16,742 fans at Pepsi Center in Denver, home of the Colorado Mammoth. The Eastern Division All-Stars used a seven-goal run in the fourth quarter to pull away for a 19-15 victory over the Western Division All-Stars in front of a live television audience on Fox Sports Net. Buffalo Bandits forward Mark Steenhuis was named MVP, leading all scorers with six goals.

April 21, 2002

The North Division defeated the South Division by a score of 14-10 at the Mohegan Sun Arena in Uncasville, CT. The North reeled off seven straight goals late in the contest to overcome the South. The Toronto Rock's Steve Toll was named the game MVP. Toll scored three goals and added an assist.

February 20, 1999

Team Canada defeated Team USA, by a score of 25-24 in overtime in front of 9,070 fans at the Blue Cross Arena, in Rochester, NY. The All-Stars were placed into their respective teams by their Nationality.

April 20, 1991

The National Division defeated the American Division, by a score of 25-20, in front of 7,658 fans at the Spectrum in Philadelphia.





2013 REGULAR SEASON							
East							
Team	W	L	PCT	GB	GF	GA	Division
Toronto	10	6	0.625	-	194	176	5-4
Rochester	8	8	0.5	2	179	165	5-5
Philadelphia	7	9	0.438	3	170	207	5-4
Buffalo	6	10	0.375	4	171	211	4-6
bunalo	0	10	0.575		17.1	211	10
West							
Team	w	L	РСТ	GB	GF	GA	Division
	vv 9	7		dD	222	211	8-4
Calgary	-	-	0.563				
Washington	9	7	0.563	-	193	192	6-5
Edmonton	9	7	0.563	-	203	170	5-6
Colorado	7	9	0.438	2	185	202	4-6
Minnesota	7	9	0.438	2	219	202	4-6
PLAYOFFS							
Divisional Round							
Opponents		Score		Arena		Attendance	2
Rochester d. Philadelphia		10-8	E	Blue Cross Are	ena	5,963	
Washington d. Edmonton		12-11		Comcast Arei	na	3,022	
Calgary d. Colorado		15-10	Scoti	abank Saddl	edome	8,726	
Minnesota d. Toronto		20-11	A	ir Canada Cer	ntre	9,066	
		20				2,000	
Divisional Finals							
Opponents		Score		Arena		Attendance	2
Rochester d. Minnesota		12-10	E	Blue Cross Are	ena	5,093	
Washington d. Calgary		14-13	Scoti	abank Saddl	edome	9,583	
2013 CHAMPIONSHIP G							
	AME	Canna		A		A 44 a m d a m d	
Opponents		Score		Arena		Attendance	-
Rochester d. Washington		11-10	Lan	gley Events (.enter	5,200	
2012 REGULAR SEASON							
East							
East Team	w	L	РСТ	GB	GF	GA	Division
East Team Toronto	9	7	0.563	-	198	196	5-4
East Team		-					
East Team Toronto	9	7	0.563	-	198	196	5-4
East Team Toronto Rochester	9 7	7 9	0.563 0.438	- 2	198 191	196 197	5-4 4-5
East Team Toronto Rochester Philadelphia	9 7 7	7 9 9	0.563 0.438 0.438	- 2 2	198 191 176	196 197 207	5-4 4-5 4-5
East Team Toronto Rochester Philadelphia	9 7 7	7 9 9	0.563 0.438 0.438	- 2 2	198 191 176	196 197 207	5-4 4-5 4-5
East Team Toronto Rochester Philadelphia Buffalo	9 7 7	7 9 9	0.563 0.438 0.438	- 2 2	198 191 176	196 197 207	5-4 4-5 4-5
East Team Toronto Rochester Philadelphia Buffalo West	9 7 7 7	7 9 9 9	0.563 0.438 0.438 0.438	- 2 2 2	198 191 176 198	196 197 207 204	5-4 4-5 4-5 5-4
East Team Toronto Rochester Philadelphia Buffalo West Team	9 7 7 7	7 9 9 9	0.563 0.438 0.438 0.438 PCT	- 2 2 2 GB	198 191 176 198 GF	196 197 207 204	5-4 4-5 4-5 5-4 Division
East Team Toronto Rochester Philadelphia Buffalo West Team Calgary Colorado	9 7 7 7 7 W	7 9 9 9 9	0.563 0.438 0.438 0.438 PCT 0.75 0.688	- 2 2 2 GB - 1	198 191 176 198 GF 216 217	196 197 207 204 GA 170 201	5-4 4-5 4-5 5-4 Division 9-2 6-4
East Team Toronto Rochester Philadelphia Buffalo West Team Calgary Colorado Minnesota	9 7 7 7 W 12 11 9	7 9 9 9 9 9 4 5 7	0.563 0.438 0.438 0.438 PCT 0.75 0.688 0.563	- 2 2 2 GB - 1 3	198 191 176 198 GF 216 217 202	196 197 207 204 GA 170 201 190	5-4 4-5 5-4 Division 9-2 6-4 5-5
East Team Toronto Rochester Philadelphia Buffalo West Team Calgary Colorado Minnesota Edmonton	9 7 7 7 W 12 11 9 6	7 9 9 9 L 4 5 7	0.563 0.438 0.438 0.438 PCT 0.75 0.688 0.563 0.375	- 2 2 2 GB - 1 3 6	198 191 176 198 GF 216 217 202 167	196 197 207 204 GA 170 201 190 175	5-4 4-5 5-4 Division 9-2 6-4 5-5 4-7
East Team Toronto Rochester Philadelphia Buffalo West Team Calgary Colorado Minnesota	9 7 7 7 W 12 11 9	7 9 9 9 9 9 4 5 7	0.563 0.438 0.438 0.438 PCT 0.75 0.688 0.563	- 2 2 2 GB - 1 3	198 191 176 198 GF 216 217 202	196 197 207 204 GA 170 201 190	5-4 4-5 5-4 Division 9-2 6-4 5-5
East Team Toronto Rochester Philadelphia Buffalo West Team Calgary Colorado Minnesota Edmonton Washington	9 7 7 7 W 12 11 9 6	7 9 9 9 L 4 5 7	0.563 0.438 0.438 0.438 PCT 0.75 0.688 0.563 0.375	- 2 2 2 GB - 1 3 6	198 191 176 198 GF 216 217 202 167	196 197 207 204 GA 170 201 190 175	5-4 4-5 5-4 Division 9-2 6-4 5-5 4-7
East Team Toronto Rochester Philadelphia Buffalo West Team Calgary Colorado Minnesota Edmonton Washington	9 7 7 7 W 12 11 9 6	7 9 9 9 L 4 5 7	0.563 0.438 0.438 0.438 PCT 0.75 0.688 0.563 0.375	- 2 2 2 GB - 1 3 6	198 191 176 198 GF 216 217 202 167	196 197 207 204 GA 170 201 190 175	5-4 4-5 5-4 Division 9-2 6-4 5-5 4-7
East Team Toronto Rochester Philadelphia Buffalo West Team Calgary Colorado Minnesota Edmonton Washington PLAYOFFS Divisional Round	9 7 7 7 W 12 11 9 6	7 9 9 9 9 9 L 4 5 7 10 12	0.563 0.438 0.438 0.438 PCT 0.75 0.688 0.563 0.375	2 2 2 GB - 1 3 6 8	198 191 176 198 GF 216 217 202 167	196 197 207 204 GA 170 201 190 175 204	5-4 4-5 5-4 Division 9-2 6-4 5-5 4-7 2-8
East Team Toronto Rochester Philadelphia Buffalo West Team Calgary Colorado Minnesota Edmonton Washington PLAYOFFS Divisional Round Opponents	9 7 7 7 W 12 11 9 6	7 9 9 9 9 9 9 9 9 9 9 9 9 9 9 9 9 9 9 9	0.563 0.438 0.438 0.438 PCT 0.75 0.688 0.563 0.375 0.25	- 2 2 2 - 1 3 6 8	198 191 176 198 GF 216 217 202 167 179	196 197 207 204 GA 170 201 190 175 204	5-4 4-5 5-4 Division 9-2 6-4 5-5 4-7 2-8
East Team Toronto Rochester Philadelphia Buffalo West Team Calgary Colorado Minnesota Edmonton Washington PLAYOFFS Divisional Round Opponents Rochester d. Philadelphia	9 7 7 7 W 12 11 9 6	7 9 9 9 9 9 L 4 5 7 10 12 Score 14-13	0.563 0.438 0.438 0.438 PCT 0.75 0.688 0.563 0.375 0.25	- 2 2 2 - 1 3 6 8 8 4rena	198 191 176 198 GF 216 217 202 167 179	196 197 207 204 GA 170 201 190 175 204 Attendance 5,176	5-4 4-5 5-4 Division 9-2 6-4 5-5 4-7 2-8
East Team Toronto Rochester Philadelphia Buffalo West Team Calgary Colorado Minnesota Edmonton Washington PLAYOFFS Divisional Round Opponents Rochester d. Philadelphia Toronto d. Buffalo	9 7 7 7 W 12 11 9 6	7 9 9 9 4 5 7 10 12 Score 14-13 7-6	0.563 0.438 0.438 0.438 PCT 0.75 0.688 0.563 0.375 0.25	- 2 2 2 GB - 1 3 6 8 8 Varena 8 Jue Cross Are ir Canada Cer	198 191 176 198 GF 216 217 202 167 179	196 197 207 204 GA 170 201 190 175 204 Attendance 5,176 9,472	5-4 4-5 5-4 Division 9-2 6-4 5-5 4-7 2-8
East Team Toronto Rochester Philadelphia Buffalo West Team Calgary Colorado Minnesota Edmonton Washington PLAYOFFS Divisional Round Opponents Rochester d. Philadelphia Toronto d. Buffalo Minnesota d. Colorado	9 7 7 7 W 12 11 9 6	7 9 9 9 4 5 7 10 12 Score 14-13 7-6 14-10	0.563 0.438 0.438 0.438 PCT 0.75 0.688 0.563 0.375 0.25	- 2 2 2 GB - 1 3 6 8 8 We Cross Are ir Canada Cer Pepsi Cente	198 199 191 176 198 GF 216 217 202 167 179 202 167 179	196 197 207 204 GA 170 201 190 175 204 Attendance 5,176 9,472 14,152	5-4 4-5 5-4 Division 9-2 6-4 5-5 4-7 2-8
East Team Toronto Rochester Philadelphia Buffalo West Team Calgary Colorado Minnesota Edmonton Washington PLAYOFFS Divisional Round Opponents Rochester d. Philadelphia Toronto d. Buffalo	9 7 7 7 W 12 11 9 6	7 9 9 9 4 5 7 10 12 Score 14-13 7-6	0.563 0.438 0.438 0.438 PCT 0.75 0.688 0.563 0.375 0.25	- 2 2 2 GB - 1 3 6 8 8 Varena 8 Jue Cross Are ir Canada Cer	198 199 191 176 198 GF 216 217 202 167 179 202 167 179	196 197 207 204 GA 170 201 190 175 204 Attendance 5,176 9,472	5-4 4-5 5-4 Division 9-2 6-4 5-5 4-7 2-8
East Team Toronto Rochester Philadelphia Buffalo West Team Calgary Colorado Minnesota Edmonton Washington PLAYOFFS Divisional Round Opponents Rochester d. Philadelphia Toronto d. Buffalo Minnesota d. Colorado	9 7 7 7 W 12 11 9 6	7 9 9 9 4 5 7 10 12 Score 14-13 7-6 14-10	0.563 0.438 0.438 0.438 PCT 0.75 0.688 0.563 0.375 0.25	- 2 2 2 GB - 1 3 6 8 8 We Cross Are ir Canada Cer Pepsi Cente	198 199 191 176 198 GF 216 217 202 167 179 202 167 179	196 197 207 204 GA 170 201 190 175 204 Attendance 5,176 9,472 14,152	5-4 4-5 5-4 Division 9-2 6-4 5-5 4-7 2-8
East Team Toronto Rochester Philadelphia Buffalo West Team Calgary Colorado Minnesota Edmonton Washington PLAYOFFS Divisional Round Opponents Rochester d. Philadelphia Toronto d. Buffalo Minnesota d. Colorado Edmonton d. Calgary	9 7 7 7 W 12 11 9 6	7 9 9 9 9 4 5 7 10 12 Score 14-13 7-6 14-10 19-11	0.563 0.438 0.438 0.438 PCT 0.75 0.688 0.563 0.375 0.25	2 2 2 2 4 6 8 7 1 3 6 8 8 8 8 8 9 1 8 9 1 8 9 1 8 9 1 9 1 8 9 1 9 1	198 199 191 176 198 GF 216 217 202 167 179 202 167 179	196 197 207 204 GA 170 201 190 175 204 Attendance 5,176 9,472 14,152 11,161	5-4 4-5 5-4 Division 9-2 6-4 5-5 4-7 2-8
East Team Toronto Rochester Philadelphia Buffalo West Team Calgary Colorado Minnesota Edmonton Washington PLAYOFFS Divisional Round Opponents Rochester d. Philadelphia Toronto d. Buffalo Minnesota d. Colorado Edmonton d. Calgary Divisional Finals Opponents	9 7 7 7 W 12 11 9 6	7 9 9 9 4 5 7 10 12 Score 14-13 7-6 14-10 19-11 Score	0.563 0.438 0.438 0.438 PCT 0.75 0.688 0.563 0.375 0.25 E A Scoti	- 2 2 2 2 GB - 1 3 6 8 8 4 rena 8 1ue Cross Are ir Canada Cer Pepsi Cente iabank Saddl	98 191 176 198 GF 216 217 202 167 179 202 167 179	GA 196 197 207 204 GA 170 201 190 175 204 Attendance 5,176 9,472 14,152 11,161	5-4 4-5 5-4 Division 9-2 6-4 5-5 4-7 2-8
East Team Toronto Rochester Philadelphia Buffalo West Team Calgary Colorado Minnesota Edmonton Washington PLAYOFFS Divisional Round Opponents Rochester d. Philadelphia Toronto d. Buffalo Minnesota d. Colorado Edmonton d. Calgary Divisional Finals Opponents Rochester d. Toronto	9 7 7 7 W 12 11 9 6	7 9 9 9 4 5 7 10 12 Score 14-13 7-6 14-10 19-11 Score 17-13	0.563 0.438 0.438 0.438 PCT 0.75 0.688 0.563 0.375 0.25 E A Scoti	2 2 2 2 GB - 1 3 6 8 8 Varena Slue Cross Are ir Canada Cer Pepsi Cente iabank Saddl Arena ir Canada Cer	198 191 176 198 GF 216 217 202 167 179 **********************************	GA 197 207 204 GA 170 201 190 175 204 Attendance 5,176 9,472 14,152 11,161 Attendance 9,384	5-4 4-5 5-4 Division 9-2 6-4 5-5 4-7 2-8
East Team Toronto Rochester Philadelphia Buffalo West Team Calgary Colorado Minnesota Edmonton Washington PLAYOFFS Divisional Round Opponents Rochester d. Philadelphia Toronto d. Buffalo Minnesota d. Colorado Edmonton d. Calgary Divisional Finals Opponents	9 7 7 7 W 12 11 9 6	7 9 9 9 4 5 7 10 12 Score 14-13 7-6 14-10 19-11 Score	0.563 0.438 0.438 0.438 PCT 0.75 0.688 0.563 0.375 0.25 E A Scoti	- 2 2 2 2 GB - 1 3 6 8 8 4 rena 8 1ue Cross Are ir Canada Cer Pepsi Cente iabank Saddl	198 191 176 198 GF 216 217 202 167 179 **********************************	GA 196 197 207 204 GA 170 201 190 175 204 Attendance 5,176 9,472 14,152 11,161	5-4 4-5 5-4 Division 9-2 6-4 5-5 4-7 2-8
East Team Toronto Rochester Philadelphia Buffalo West Team Calgary Colorado Minnesota Edmonton Washington PLAYOFFS Divisional Round Opponents Rochester d. Philadelphia Toronto d. Buffalo Minnesota d. Colorado Edmonton d. Calgary Divisional Finals Opponents Rochester d. Toronto	9 7 7 7 12 11 9 6 4	7 9 9 9 4 5 7 10 12 Score 14-13 7-6 14-10 19-11 Score 17-13	0.563 0.438 0.438 0.438 PCT 0.75 0.688 0.563 0.375 0.25 E A Scoti	2 2 2 2 GB - 1 3 6 8 8 Varena Slue Cross Are ir Canada Cer Pepsi Cente iabank Saddl Arena ir Canada Cer	198 191 176 198 GF 216 217 202 167 179 **********************************	GA 197 207 204 GA 170 201 190 175 204 Attendance 5,176 9,472 14,152 11,161 Attendance 9,384	5-4 4-5 5-4 Division 9-2 6-4 5-5 4-7 2-8
East Team Toronto Rochester Philadelphia Buffalo West Team Calgary Colorado Minnesota Edmonton Washington PLAYOFFS Divisional Round Opponents Rochester d. Philadelphia Toronto d. Buffalo Minnesota d. Colorado Edmonton d. Calgary Divisional Finals Opponents Rochester d. Toronto Edmonton d. Minnesota	9 7 7 7 12 11 9 6 4	7 9 9 9 4 5 7 10 12 Score 14-13 7-6 14-10 19-11 Score 17-13	0.563 0.438 0.438 0.438 PCT 0.75 0.688 0.563 0.375 0.25 E A Scoti	- 2 2 2 2 GB - 1 3 6 8 8 4 rena 8 8 4 rena 6 8 8 4 7 7 8 8 7 7 7 8 7 8 7 7 7 7 7 7 7	198 191 176 198 GF 216 217 202 167 179 **********************************	GA 197 207 204 GA 170 201 190 175 204 Attendance 5,176 9,472 14,152 11,161 Attendance 9,384	5-4 4-5 5-4 Division 9-2 6-4 5-5 4-7 2-8
East Team Toronto Rochester Philadelphia Buffalo West Team Calgary Colorado Minnesota Edmonton Washington PLAYOFFS Divisional Round Opponents Rochester d. Philadelphia Toronto d. Buffalo Minnesota d. Colorado Edmonton d. Calgary Divisional Finals Opponents Rochester d. Toronto Edmonton d. Minnesota 2012 CHAMPIONSHIP G	9 7 7 7 12 11 9 6 4	7 9 <td< td=""><td>0.563 0.438 0.438 0.438 PCT 0.75 0.688 0.563 0.375 0.25 E A Scoti</td><td>2 2 2 2 GB - 1 3 6 8 8 Jue Cross Are ir Canada Cer Pepsi Cente abank Saddl Arena ir Canada Cer cal Energy Ce</td><td>198 191 176 198 GF 216 217 202 167 179 ena attre r edome</td><td>196 197 207 204 GA 170 201 190 175 204 Attendance 5,176 9,472 14,152 11,161 Attendance 9,384 6,491</td><td>5-4 4-5 5-4 Division 9-2 6-4 5-5 4-7 2-8</td></td<>	0.563 0.438 0.438 0.438 PCT 0.75 0.688 0.563 0.375 0.25 E A Scoti	2 2 2 2 GB - 1 3 6 8 8 Jue Cross Are ir Canada Cer Pepsi Cente abank Saddl Arena ir Canada Cer cal Energy Ce	198 191 176 198 GF 216 217 202 167 179 ena attre r edome	196 197 207 204 GA 170 201 190 175 204 Attendance 5,176 9,472 14,152 11,161 Attendance 9,384 6,491	5-4 4-5 5-4 Division 9-2 6-4 5-5 4-7 2-8

2011 REGULAR SEASON W PCT Team L GB Buffalo 10 6 0.625 -10 0.625 Toronto 6 -Rochester 10 0.625 -6 Boston 8 8 0.5 2 11 Philadelphia 5 0.313 5

West							
Team	W	L	PCT	GB	GF	GA	Division
Calgary	11	5	0.688	-	198	181	8-4
Minnesota	8	8	0.5	3	187	180	7-3
Washington	8	8	0.5	3	203	198	6-6
Colorado	5	11	0.313	6	151	172	4-8
Edmonton	5	11	0.313	6	175	204	4-8

GF

169

187

176

166

143

Division

8-4

7-4

6-6

5-6

3-9

GA

159

168

159

155

179

PLAYOFFS

East

Score	Arena	Attendance
11-10	HSBC Arena	11,273
10-8	Air Canada Centre	10,228
10-6	Scotiabank Saddledome	10,092
14-8	Xcel Energy Center	5,878
Score	Arena	Attendance
12-11	HSBC Arena	12,349
10-8	Scotiabank Saddledome	10,125
Score	Arena	Attendance
8-7	Air Canada Centre	14,488
	11-10 10-8 10-6 14-8 Score 12-11 10-8 Score	11-10 HSBC Arena 10-8 Air Canada Centre 10-6 Scotiabank Saddledome 14-8 Xcel Energy Center Score Arena 10-8 Scotiabank Saddledome 12-11 HSBC Arena 10-8 Scotiabank Saddledome Score Arena Score Arena

2010 REGULAR SEASON

Washington d. Toronto

East								
Team	W	L	GB	PCT	GF	GA	Home	Away
Orlando	11	5		.688	172	154	5-3	6-2
Toronto	9	7	2	.562	197	156	6-2	3-5
Buffalo	8	8	3	.500	169	170	4-4	4-4
Boston	8	8	3	.500	161	162	5-3	3-5
Rochester	7	9	4	.438	155	181	4-4	3-5
Philadelphia	5	11	6	.312	168	194	3-5	2-6
West								
Team	W	L	GB	PCT	GF	GA	Home	Away
Washington	11	5		.688	211	179	6-2	5-3
Calgary	10	6	1	.625	193	169	5-3	5-3
Edmonton	10	6	1	.625	186	201	5-3	5-3
Minnesota	5	11	6	.312	189	201	3-5	2-6
Colorado	4	12	7	.250	167	201	0-8	4-4
PLAYOFFS								
Divisional Se	mifinals							
Opponents			Score		Arena		Attendance	
Orlando d. Bos			12-11		Amway Aren	а	4,205	
Toronto d. Buff	alo		13-11		Air Canada Cen	itre	9,367	
Washington d.	Minneso	ta	14-10		Comcast Arer	na	3,268	
Edmonton d. C	algary		11-7	Pe	engrowth Saddle	edome	10,388	
Divisional Fir	nals							
Opponents			Score		Arena		Attendance	
Toronto d. Orla	ndo		15-10		Amway Aren	а	4,651	
Washington d.	Edmonto	n	12-11 OT		Key Arena		4,242	
2010 CHAMP	IONSHIP	GAME						
Opponents			Score		Arena		Attendance	
	T .		45 44		C		0 (0 0	

15-11

8,609

Comcast Arena



2009 REGULAR SEASON

2009 REGULA	R SEASO	N						
East			C D	DCT		~		
Team Buffalo	W 10	L 6	GB	PCT	GF	G/		
banaro	10	-		.625	223			5-3
Boston	10	6		.625	181	16		6-2
New York	10	6		.625	190			5-3
Rochester	7	9	3	.438	169			1-7
Philadelphia	7	9	3	.438	188			3-5
Toronto	6	10	4	.375	194	21	8 3-5	3-5
West								
Team	W	L	GB	PCT	GF	G/	A Home	e Away
Calgary	12	4		.750	206	16	7 5-3	7-1
Portland	9	7	3	.563	181	17	7 4-4	5-3
San Jose	7	9	5	.438	200	18	5 5-3	2-6
Colorado	7	9	5	.438	174	19	8 4-4	3-5
Minnesota	6	10	6	.375	141	19	7 2-6	4-4
Edmonton	5	11	7	.313	159	20	0 4-4	1-7
PLAYOFFS Divisional Se	mifinals		Carro		A		A44	
Opponents			Score		Aren		Attenda	
New York d. Ro			11-10	Ma	adison Squa			
San Jose d. Por	tland		20-16		Rose Ga	rden	6,053	
Buffalo d. Bost	on		11-8		HSBC Ar	ena	13,34	3
Calgary d. Colo	rado		15-8	Pe	ngrowth Sa	ddledome	9,760)
Divisional Fir	nals							
Opponents	luis		Score		Aren	а	Attenda	nce
New York d. Bu	iffalo		9-3		Prudential	-	5,644	
Calgary d. San			17-5	Pe	ngrowth Sa		,	
5,		CANE					.,	
2009 CHAMP	IONSHIP	GAME	C		A		A 44	
Opponents	. Vl.		Score	D	Aren		Attenda	nce
Calgary d. New	/ YOFK		12-10	Pe	ngrowth Sa	aaleaome	e 13,0	
2008 REGULA East	R SEASO	N						
Team	W	L	GB	РСТ	GF	GA	Home	Away
Buffalo	10	6		.625	203	174	7-2	3-4
Minnesota	10	6		.625	199	196	6-2	4-4
New York	10	6		.625	197	186	5-1	5-5
Philadelphia	10	6		.625	225	220	7-1	3-5
Rochester	8	8	2	.500	197	171	4-4	4-4
Toronto	7	9	3	.438	172	174	4-5	3-4
Chicago	6	10	4	.375	176	212	3-5	3-5
5								
West Team	w	L	GB	РСТ	GF	GA	Home	Away
San Jose	12	4			185	4	4-4	
Colorado	9	7	3	.750 .563	184	1/2 167	6-2	5-3 3-5
Calgary	9	7	3	.563	183	178	5-3	2-6
Portland	9	7	3	.563	179	194	3-5	3-5
Edmonton	6	10	6	.375	141	194	3-5	1-7
	0	10	0	.575	141	197	7-7	1-7
PLAYOFFS Divisional Se	mifinals							
Opponents			Score		Arena		Attendance	
Buffalo d. Phila	adelphia		14-12		HSBC Arena		9,344	
New York d. Mi	innesota		11-8	Хсе	l Energy Cer	nter	11,088	
Calgary d. Colo	rado		15-13		Pepsi Center	r	15,554	
Portland d. Sar			18-16		Jose HP Pav		2,697	
				2411			,	
Divisional Fir	Idis		C		A		A44.00 cl	
Opponents Buffalo d Now	Vorl		Score		Arena		Attendance	
Buffalo d. New			19-12		HSBC Arena		11,012	
Portland d. Cal			16-12	rengr	owth Saddl	euvine	9,327	
2008 CHAMP	IONSHIP	GAME						
Opponents			Score		Arena		Attendance	
Buffalo d. Port	land		14-13		HSBC Arena		18,690	

2007 REGULA East	R SEASO	N						
Team	W	L	GB	РСТ	GF	GA	Home	Away
Rochester	14	2		.875	249	194	8-0	6-2
Buffalo	10	6	4	.625	207	188	6-2	4-4
Minnesota	9	7	5	.563	200	207	4-4	5-3
Toronto	6	10	8	.375	187	183	3-5	3-5
Chicago	6	10	8	.375	176	191	4-4	2-6
Philadelphia	6	10	8	.375	178	186	4-4	2-6
New York	4	12	10	.250	195	233	3-5	1-7
West								
Team	W	L	GB	РСТ	GF	GA	Home	Away
Colorado	12	4		.750	209	179	7-1	5-3
Calgary	9	7	3	.563	219	202	4-4	5-3
Arizona	9	7	3	.563	188	181	6-2	3-5
San Jose	9	7	3	.563	181	170	4-4	5-3
Edmonton	6	10	6	.375	160	189	4-4	2-6
Portland	4	12	8	.250	153	199	3-5	1-7
PLAYOFFS								
Divisional Ser	nifinals							
Opponents			Score		Arena		Attendance	
Rochester d. To	ronto		10-6	BI	ue Cross Are	na	7,003	
Buffalo d. Minn	esota		14-8		HSBC Arena		9,003	
			12.0	D				
Arizona d. Calg San Jose d. Colo			13-9 15-14	5	rowth Saddl		10,057	
San Jose d. Colo	orado		15-14		Pepsi Center		16,309	
Divisional Fin	als							
Opponents			Score		Arena		Attendance	
Rochester d. Bu	ıffalo		14-13		ue Cross Are		8,558	
Arizona d. San .	lose		9-7	Job	oing.com Are	ena	6,924	
2007 CHAMPI	ONSHIP	GAME						
Opponents			Score		Arena		Attendance	
Rochester d. Ar	izona		13-11	Job	oing.com Are	ena	9,796	
2006 REGULA	R SEASO	N						
East				5.67	~			
East Team	W	L	GB	PCT	GF	GA	Home	Away
East Team Buffalo	W 11	L 5		.688	193	167	6-2	5-3
East Team Buffalo Rochester	W 11 9	L 5 7	2	.688 .563	193 196	167 180	6-2 6-2	5-3 3-5
East Team Buffalo Rochester Toronto	W 11 9 8	L 5 7 8	 2 3	.688 .563 .500	193 196 182	167 180 179	6-2 6-2 5-3	5-3 3-5 3-5
East Team Buffalo Rochester Toronto Minnesota	W 11 9 8 8	L 5 7 8 8	2 3 3	.688 .563 .500 .500	193 196 182 158	167 180 179 171	6-2 6-2 5-3 3-5	5-3 3-5 3-5 5-3
East Team Buffalo Rochester Toronto Minnesota Philadelphia	W 11 9 8	L 5 7 8	 2 3	.688 .563 .500	193 196 182	167 180 179	6-2 6-2 5-3	5-3 3-5 3-5
East Team Buffalo Rochester Toronto Minnesota Philadelphia West	W 11 9 8 8 8	L 5 7 8 8 8	2 3 3 3	.688 .563 .500 .500 .500	193 196 182 158 184	167 180 179 171 184	6-2 6-2 5-3 3-5 5-3	5-3 3-5 3-5 5-3 3-5
East Team Buffalo Rochester Toronto Minnesota Philadelphia West Team	W 11 9 8 8 8 8 W	L 5 7 8 8 8	2 3 3	.688 .563 .500 .500 .500	193 196 182 158 184 GF	167 180 179 171 184 GA	6-2 6-2 5-3 3-5 5-3 Home	5-3 3-5 3-5 5-3 3-5 Away
East Team Buffalo Rochester Toronto Minnesota Philadelphia West Team Portland	W 11 9 8 8 8 8 8 W 11	L 5 7 8 8 8 8 8 5	2 3 3 3 GB	.688 .563 .500 .500 .500 PCT .688	193 196 182 158 184 GF 188	167 180 179 171 184 GA 177	6-2 6-2 5-3 3-5 5-3 Home 5-3	5-3 3-5 3-5 5-3 3-5 Away 6-2
East Team Buffalo Rochester Toronto Minnesota Philadelphia West Team Portland Colorado	W 11 9 8 8 8 8 W 11 10	L 5 7 8 8 8 8 5 6	2 3 3 3 GB 1	.688 .563 .500 .500 .500 PCT .688 .625	193 196 182 158 184 GF 188 200	167 180 179 171 184 GA 177 172	6-2 6-2 5-3 3-5 5-3 Home 5-3 6-2	5-3 3-5 5-3 3-5 3-5 Away 6-2 4-4
East Team Buffalo Rochester Toronto Minnesota Philadelphia West Team Portland Colorado Calgary	W 11 9 8 8 8 8 8 8 11 10 9	L 5 7 8 8 8 8 5 6 7	2 3 3 3 GB 1 2	.688 .563 .500 .500 .500 PCT .688 .625 .563	193 196 182 158 184 GF 188 200 183	167 180 179 171 184 GA 177 172 178	6-2 6-2 5-3 3-5 5-3 Home 5-3 6-2 4-4	5-3 3-5 5-3 3-5 Away 6-2 4-4 5-3
East Team Buffalo Rochester Toronto Minnesota Philadelphia West Team Portland Colorado Calgary Arizona	W 11 9 8 8 8 8 8 W 11 10 9 8	L 5 7 8 8 8 8 5 6 7 8	2 3 3 3 GB 1 2 3	.688 .563 .500 .500 .500 PCT .688 .625 .563 .500	193 196 182 158 184 GF 188 200 183 198	167 180 179 171 184 GA 177 172 178 199	6-2 6-2 5-3 3-5 5-3 Home 5-3 6-2 4-4 4-4	5-3 3-5 5-3 3-5 Away 6-2 4-4 5-3 4-4
East Team Buffalo Rochester Toronto Minnesota Philadelphia West Team Portland Colorado Calgary Arizona San Jose	W 11 9 8 8 8 8 8 8 11 10 9 8 5	L 5 7 8 8 8 5 6 7 8 11	2 3 3 3 GB 1 2 3 6	.688 .563 .500 .500 .500 .500 PCT .688 .625 .563 .500 .313	193 196 182 158 184 GF 188 200 183 198 151	167 180 179 171 184 GA 177 172 178 199 174	6-2 6-2 5-3 3-5 5-3 Home 5-3 6-2 4-4 4-4 3-5	5-3 3-5 5-3 3-5 Away 6-2 4-4 5-3 4-4 2-6
East Team Buffalo Rochester Toronto Minnesota Philadelphia West Team Portland Colorado Calgary Arizona San Jose Edmonton	W 11 9 8 8 8 8 8 W 11 10 9 8	L 5 7 8 8 8 8 5 6 7 8	2 3 3 3 GB 1 2 3	.688 .563 .500 .500 .500 PCT .688 .625 .563 .500	193 196 182 158 184 GF 188 200 183 198	167 180 179 171 184 GA 177 172 178 199	6-2 6-2 5-3 3-5 5-3 Home 5-3 6-2 4-4 4-4	5-3 3-5 5-3 3-5 Away 6-2 4-4 5-3 4-4
East Team Buffalo Rochester Toronto Minnesota Philadelphia West Team Portland Colorado Calgary Arizona San Jose Edmonton PLAYOFFS	W 11 9 8 8 8 8 W 11 10 9 8 5 1	L 5 7 8 8 8 8 5 6 7 8 11 15	2 3 3 3 GB 1 2 3 6	.688 .563 .500 .500 .500 .500 PCT .688 .625 .563 .500 .313	193 196 182 158 184 GF 188 200 183 198 151	167 180 179 171 184 GA 177 172 178 199 174	6-2 6-2 5-3 3-5 5-3 Home 5-3 6-2 4-4 4-4 3-5	5-3 3-5 5-3 3-5 Away 6-2 4-4 5-3 4-4 2-6
East Team Buffalo Rochester Toronto Minnesota Philadelphia West Team Portland Colorado Calgary Arizona San Jose Edmonton PLAYOFFS Divisional See	W 11 9 8 8 8 8 W 11 10 9 8 5 1	L 5 7 8 8 8 8 5 6 7 8 11 15	2 3 3 3 GB 1 2 3 6 10	.688 .563 .500 .500 .500 .500 PCT .688 .625 .563 .500 .313	193 196 182 158 184 GF 188 200 183 198 151 150	167 180 179 171 184 GA 177 172 178 199 174	6-2 6-2 5-3 3-5 5-3 Home 5-3 6-2 4-4 4-4 3-5 0-8	5-3 3-5 5-3 3-5 Away 6-2 4-4 5-3 4-4 2-6
East Team Buffalo Rochester Toronto Minnesota Philadelphia West Team Portland Colorado Calgary Arizona San Jose Edmonton PLAYOFFS Divisional See Opponents	W 11 9 8 8 8 7 11 10 9 8 5 1 1 nifinals	L 5 7 8 8 8 8 5 6 7 8 11 15	 2 3 3 3 GB 1 2 3 6 10	.688 .563 .500 .500 .500 PCT .688 .625 .563 .500 .313 .063	193 196 182 158 184 GF 188 200 183 198 151 150 Xrena	167 180 179 171 184 GA 177 172 178 199 174 202	6-2 6-2 5-3 3-5 5-3 Home 5-3 6-2 4-4 4-4 3-5 0-8 Attendance	5-3 3-5 5-3 3-5 Away 6-2 4-4 5-3 4-4 2-6
East Team Buffalo Rochester Toronto Minnesota Philadelphia West Team Portland Colorado Calgary Arizona San Jose Edmonton PLAYOFFS Divisional Ser Opponents Buffalo d. Minn	W 11 9 8 8 8 8 11 10 9 8 5 1 1 mifinals	L 5 7 8 8 8 8 5 6 7 8 11 15	 2 3 3 3 GB 1 2 3 6 10 Score 11-10	.688 .563 .500 .500 .500 .500 PCT .688 .625 .563 .500 .313 .063	193 196 182 158 184 GF 188 200 183 198 151 150 Arena HSBC Arena	167 180 179 171 184 GA 177 172 178 199 174 202	6-2 6-2 5-3 3-5 5-3 Home 5-3 6-2 4-4 4-4 3-5 0-8 Attendance 8,110	5-3 3-5 5-3 3-5 Away 6-2 4-4 5-3 4-4 2-6
East Team Buffalo Rochester Toronto Minnesota Philadelphia West Team Portland Colorado Calgary Arizona San Jose Edmonton PLAYOFFS Divisional Sen Opponents Buffalo d. Minn Rochester d. To	W 11 9 8 8 8 8 W 11 10 9 8 5 1 1 mifinals	L 5 7 8 8 8 8 5 6 7 8 11 15	 2 3 3 3 GB 1 2 3 6 10 Score 11-10 16-8	.688 .563 .500 .500 .500 .500 .500 .688 .625 .563 .500 .313 .063	193 196 182 158 184 GF 188 200 183 198 151 150 Xrena HSBC Arema uc Cross Arema	167 180 179 171 184 GA 177 172 178 199 174 202	6-2 6-2 5-3 3-5 5-3 Home 5-3 6-2 4-4 4-4 3-5 0-8 Attendance 8,110 7,295	5-3 3-5 5-3 3-5 Away 6-2 4-4 5-3 4-4 2-6
East Team Buffalo Rochester Toronto Minnesota Philadelphia West Team Portland Colorado Calgary Arizona San Jose Edmonton PLAYOFFS Divisional See Opponents Buffalo d. Minn Rochester d. To Arizona d. Portti	W 11 9 8 8 8 8 W 11 10 9 8 5 1 1 mifinals ronto and	L 5 7 8 8 8 8 5 6 7 8 11 15	 2 3 3 3 GB 1 2 3 6 10 Score 11-10 16-8 14-11	.688 .563 .500 .500 .500 .500 .500 .688 .625 .563 .500 .313 .063	193 196 182 158 184 GF 188 200 183 198 151 150 HSBC Arema HSBC Arema uc Cross Are Rose Garder	167 180 179 171 184 177 172 178 199 174 202	6-2 6-2 5-3 3-5 5-3 Home 5-3 6-2 4-4 4-4 3-5 0-8 Attendance 8,110 7,295 10,843	5-3 3-5 5-3 3-5 Away 6-2 4-4 5-3 4-4 2-6
East Team Buffalo Rochester Toronto Minnesota Philadelphia West Team Portland Colorado Calgary Arizona San Jose Edmonton PLAYOFFS Divisional Sen Opponents Buffalo d. Minn Rochester d. To	W 11 9 8 8 8 8 W 11 10 9 8 5 1 1 mifinals ronto and	L 5 7 8 8 8 8 5 6 7 8 11 15	 2 3 3 3 GB 1 2 3 6 10 Score 11-10 16-8	.688 .563 .500 .500 .500 .500 .500 .688 .625 .563 .500 .313 .063	193 196 182 158 184 GF 188 200 183 198 151 150 Xrena HSBC Arema uc Cross Arema	167 180 179 171 184 177 172 178 199 174 202	6-2 6-2 5-3 3-5 5-3 Home 5-3 6-2 4-4 4-4 3-5 0-8 Attendance 8,110 7,295	5-3 3-5 5-3 3-5 Away 6-2 4-4 5-3 4-4 2-6
East Team Buffalo Rochester Toronto Minnesota Philadelphia West Team Portland Colorado Calgary Arizona San Jose Edmonton PLAYOFFS Divisional See Opponents Buffalo d. Minn Rochester d. To Arizona d. Portti	W 11 9 8 8 8 W 11 10 9 8 5 1 mifinals resota ronto land gary	L 5 7 8 8 8 8 5 6 7 8 11 15	 2 3 3 3 GB 1 2 3 6 10 Score 11-10 16-8 14-11	.688 .563 .500 .500 .500 .500 .500 .688 .625 .563 .500 .313 .063	193 196 182 158 184 GF 188 200 183 198 151 150 HSBC Arema HSBC Arema uc Cross Are Rose Garder	167 180 179 171 184 177 172 178 199 174 202	6-2 6-2 5-3 3-5 5-3 Home 5-3 6-2 4-4 4-4 3-5 0-8 Attendance 8,110 7,295 10,843	5-3 3-5 5-3 3-5 Away 6-2 4-4 5-3 4-4 2-6
East Team Buffalo Rochester Toronto Minnesota Philadelphia West Team Portland Colorado Calgary Arizona San Jose Edmonton PLAYOFFS Divisional Ser Opponents Buffalo d. Minn Rochester d. To Arizona d. Portt Colorado d. Cal	W 11 9 8 8 8 W 11 10 9 8 5 1 mifinals resota ronto land gary	L 5 7 8 8 8 8 5 6 7 8 11 15	 2 3 3 3 GB 1 2 3 6 10 Score 11-10 16-8 14-11	.688 .563 .500 .500 .500 .500 .500 .688 .625 .563 .500 .313 .063	193 196 182 158 184 GF 188 200 183 198 151 150 HSBC Arema HSBC Arema uc Cross Are Rose Garder	167 180 179 171 184 177 172 178 199 174 202	6-2 6-2 5-3 3-5 5-3 Home 5-3 6-2 4-4 4-4 3-5 0-8 Attendance 8,110 7,295 10,843	5-3 3-5 5-3 3-5 Away 6-2 4-4 5-3 4-4 2-6
East Team Buffalo Rochester Toronto Minnesota Philadelphia West Team Portland Colorado Calgary Arizona San Jose Edmonton PLAYOFFS Divisional Sen Opponents Buffalo d. Minn Rochester d. To Arizona d. Portl Colorado d. Cali	W 11 9 8 8 8 7 11 10 9 8 5 1 1 mifinals ronto and gary als	L 5 7 8 8 8 8 5 6 7 8 11 15	 2 3 3 3 GB 1 2 3 6 10 Score 11-10 16-8 14-11 18-17 (OT)	.688 .563 .500 .500 .500 .500 .688 .625 .563 .500 .313 .063	193 196 182 158 184 GF 188 200 183 198 151 150 Arena HSBC Arena ue Cross Are Rose Garder Pepsi Centel	167 180 179 171 184 GA 177 172 178 199 174 202	6-2 6-2 5-3 3-5 5-3 Home 5-3 6-2 4-4 4-4 3-5 0-8 Attendance 8,110 7,295 10,843 13,426	5-3 3-5 5-3 3-5 Away 6-2 4-4 5-3 4-4 2-6
East Team Buffalo Rochester Toronto Minnesota Philadelphia West Team Portland Colorado Calgary Arizona San Jose Edmonton PLAYOFFS Divisional Sen Opponents Buffalo d. Minn Rochester d. To Arizona d. Portt Colorado d. Cale	W 11 9 8 8 8 W 11 10 9 8 5 1 nifinals resota ronto and gary als ester	L 5 7 8 8 8 8 5 6 7 8 11 15	 2 3 3 3 GB 1 2 3 6 10 Score 11-10 16-8 14-11 18-17 (OT) Score	.688 .563 .500 .500 .500 PCT .688 .625 .563 .500 .313 .063	193 196 182 158 184 GF 188 200 183 198 151 150 Arena HSBC Arena ue Cross Are Rose Garder Pepsi Center Arena	167 180 179 171 184 177 172 178 199 174 202	6-2 6-2 5-3 3-5 5-3 Home 5-3 6-2 4-4 4-4 3-5 0-8 Attendance 8,110 7,295 10,843 13,426 Attendance	5-3 3-5 5-3 3-5 Away 6-2 4-4 5-3 4-4 2-6
East Team Buffalo Rochester Toronto Minnesota Philadelphia West Team Portland Colorado Calgary Arizona San Jose Edmonton PLAYOFFS Divisional Ser Opponents Buffalo d. Minn Rochester d. To Arizona d. Portl Colorado d. Calu Divisional Fin Opponents Buffalo d. Roch Colorado d. Ariz	W 11 9 8 8 8 W 11 10 9 8 5 1 mifinals resota ronto land gary als ester zona	L 5 7 8 8 8 8 8 7 8 11 15	 2 3 3 3 GB 1 2 3 6 10 Score 11-10 16-8 14-11 18-17 (OT) Score 15-10	.688 .563 .500 .500 .500 PCT .688 .625 .563 .500 .313 .063	193 196 182 158 184 GF 188 200 183 198 151 150 Arena HSBC Arena ue Cross Are Rose Garder Pepsi Center Arena HSBC Arena	167 180 179 171 184 177 172 178 199 174 202	6-2 6-2 5-3 3-5 5-3 Home 5-3 6-2 4-4 4-4 3-5 0-8 Attendance 8,110 7,295 10,843 13,426 Attendance 10,897	5-3 3-5 5-3 3-5 Away 6-2 4-4 5-3 4-4 2-6
East Team Buffalo Rochester Toronto Minnesota Philadelphia West Team Portland Colorado Calgary Arizona San Jose Edmonton PLAYOFFS Divisional Ser Opponents Buffalo d. Minn Rochester d. To Arizona d. Portl Colorado d. Calu Divisional Fin Opponents Buffalo d. Roch Colorado d. Ariz 2006 CHAMPI	W 11 9 8 8 8 W 11 10 9 8 5 1 mifinals resota ronto land gary als ester zona	L 5 7 8 8 8 8 8 7 8 11 15	 2 3 3 3 GB 1 2 3 6 10 Score 11-10 16-8 14-11 18-17 (OT) Score 15-10 13-12	.688 .563 .500 .500 .500 PCT .688 .625 .563 .500 .313 .063	193 196 182 158 184 GF 188 200 183 198 151 150 Arena HSBC Arena ue Cross Are Rose Garder Pepsi Center Arena HSBC Arena Pepsi Center	167 180 179 171 184 177 172 178 199 174 202	6-2 6-2 5-3 3-5 5-3 Home 5-3 6-2 4-4 4-4 3-5 0-8 Attendance 8,110 7,295 10,843 13,426 Attendance 10,897 12,537	5-3 3-5 5-3 3-5 Away 6-2 4-4 5-3 4-4 2-6
East Team Buffalo Rochester Toronto Minnesota Philadelphia West Team Portland Colorado Calgary Arizona San Jose Edmonton PLAYOFFS Divisional Ser Opponents Buffalo d. Minn Rochester d. To Arizona d. Portl Colorado d. Calu Divisional Fin Opponents Buffalo d. Roch Colorado d. Ariz	W 11 9 8 8 W 11 10 9 8 5 1 mifinals resota ronto and gary als ester zona ONSHIP	L 5 7 8 8 8 8 8 7 8 11 15	 2 3 3 3 GB 1 2 3 6 10 Score 11-10 16-8 14-11 18-17 (OT) Score 15-10	.688 .563 .500 .500 .500 .500 .500 .688 .625 .563 .500 .3113 .063	193 196 182 158 184 GF 188 200 183 198 151 150 Arena HSBC Arena ue Cross Are Rose Garder Pepsi Center Arena HSBC Arena	167 180 179 171 184 GA 177 172 178 199 174 202	6-2 6-2 5-3 3-5 5-3 Home 5-3 6-2 4-4 4-4 3-5 0-8 Attendance 8,110 7,295 10,843 13,426 Attendance 10,897	5-3 3-5 5-3 3-5 Away 6-2 4-4 5-3 4-4 2-6



YEAR-BY-YEAR STANDINGS

2005 REGULA East	R SEASO	N						
Team	W	L	РСТ	GB	GF	GA	Home	Away
Toronto	12	4	.750		227	190	6-2	6-2
Buffalo	11	5	.688	1	217	183	5-3	6-2
Rochester	10	6	.625	2	193	179	5-3	5-3
Philadelphia	6	10	.375	6	213	218	3-5	3-5
Minnesota	5	11	.313	7	188	231	2-6	3-5
West								
Team	W	L	PCT	GB	GF	GA	Home	Away
Calgary	10	6	.625		216	208	6-2	4-4
Arizona	9	7	.563	1	209	209	5-3	4-4
Colorado	8	8	.500	2	201	182	5-3	3-5
Anaheim	5	11	.313	5	175	212	2-6	3-5
San Jose	4	12	.250	6	170	197	2-6	2-6
PLAYOFFS								
Divisional Se	mifinals							
Opponents			Score		Arena		Attendance	
Arizona d. Colo	rado		16-13	G	lendale Are	na	5,549	
Rochester d. B	uffalo		19-14		HSBC Arena	I	10,014	
Divisional Fir	nals							
Opponents			Score		Arena		Attendance	
Toronto d. Roc	hester		12-10	Air	Canada Cer	ntre	17,289	
Arizona d. Calg	Jary		19-15	Peng	rowth Sadd	ledome	11,468	
2005 CHAMP	IONSHIF	GAME						
Opponents			Score		Arena		Attendance	
Toronto d. Ariz	ona		19-13	Air	Canada Cer	ntre	19,432	
2004 REGULA East	R SEASO	N						
	R SEASO W	N	РСТ	GB	GF	GA	Home	Away
East			PCT .625	GB	GF 202	GA 176	Home 5-3	Away 5-3
East Team	w	L						
East Team Toronto	W 10	L 6	.625		202	176	5-3	5-3
East Team Toronto Rochester	W 10 8	L 6 8	.625 .500	 2	202 173	176 186	5-3 6-2	5-3 2-6
East Team Toronto Rochester Buffalo	W 10 8 8	L 6 8 8	.625 .500 .500	 2 2	202 173 205	176 186 198	5-3 6-2 4-4	5-3 2-6 4-4
East Team Toronto Rochester Buffalo Philadelphia	W 10 8 8	L 6 8 8	.625 .500 .500	 2 2	202 173 205	176 186 198	5-3 6-2 4-4	5-3 2-6 4-4
East Team Toronto Rochester Buffalo Philadelphia West	W 10 8 8 7	L 6 8 9	.625 .500 .500 .438	2 2 3	202 173 205 192	176 186 198 198	5-3 6-2 4-4 3-5	5-3 2-6 4-4 4-4
East Team Toronto Rochester Buffalo Philadelphia West Team	W 10 8 7 W	L 6 8 9 L	.625 .500 .500 .438	 2 2 3 GB	202 173 205 192	176 186 198 198 GA	5-3 6-2 4-4 3-5 Home	5-3 2-6 4-4 4-4
East Team Toronto Rochester Buffalo Philadelphia West Team Colorado	W 10 8 8 7 W 13	L 6 8 9 L 3	.625 .500 .500 .438 PCT .813	 2 3 GB	202 173 205 192 GF 223	176 186 198 198 GA 173	5-3 6-2 4-4 3-5 Home 7-1	5-3 2-6 4-4 4-4 Away 6-2
East Team Toronto Rochester Buffalo Philadelphia West Team Colorado San Jose	W 10 8 7 W 13 11	L 6 8 9 L 3 5	.625 .500 .500 .438 PCT .813 .688	 2 3 GB 2	202 173 205 192 GF 223 204	176 186 198 198 GA 173 201	5-3 6-2 4-4 3-5 Home 7-1 7-1	5-3 2-6 4-4 4-4 Away 6-2 4-4
East Team Toronto Rochester Buffalo Philadelphia West Team Colorado San Jose Calgary	W 10 8 7 W 13 11 10	L 6 8 9 L 3 5 6	.625 .500 .500 .438 PCT .813 .688 .667	 2 3 GB 2 3	202 173 205 192 GF 223 204 214	176 186 198 198 GA 173 201 187	5-3 6-2 4-4 3-5 Home 7-1 7-1 4-4	5-3 2-6 4-4 4-4 Away 6-2 4-4 6-2
East Team Toronto Rochester Buffalo Philadelphia West Team Colorado San Jose Calgary Arizona	W 10 8 7 W 13 11 10 7	L 6 8 9 L 3 5 6 9	.625 .500 .500 .438 PCT .813 .688 .667 .438	 2 2 3 GB 2 3 6	202 173 205 192 GF 223 204 214 200	176 186 198 198 GA 173 201 187 208	5-3 6-2 4-4 3-5 Home 7-1 7-1 4-4 6-2	5-3 2-6 4-4 4-4 4-4 Away 6-2 4-4 6-2 1-7
East Team Toronto Rochester Buffalo Philadelphia West Team Colorado San Jose Calgary Arizona Vancouver Anaheim PLAYOFFS Divisional Se	 W 10 8 8 7 W 13 11 10 7 5 1 	L 6 8 9 L 3 5 6 9 11 15	.625 .500 .500 .438 PCT .813 .688 .667 .438 .313 .063	 2 3 GB 2 3 6 8	202 173 205 192 GF 223 204 214 200 183 171	176 186 198 198 GA 173 201 187 208 213	5-3 6-2 4-4 3-5 Home 7-1 7-1 4-4 6-2 3-5 1-7	5-3 2-6 4-4 4-4 4-4 6-2 1-7 2-6
East Team Toronto Rochester Buffalo Philadelphia West Team Colorado San Jose Calgary Arizona Vancouver Anaheim PLAYOFFS Divisional Se Opponents	W 10 8 7 13 11 10 7 5 1 mifinals	L 6 8 9 L 3 5 6 9 11 15	.625 .500 .500 .438 PCT .813 .688 .667 .438 .313 .063	 2 3 GB 2 3 6 8 12	202 173 205 192 GF 223 204 214 200 183 171	176 186 198 198 GA 173 201 187 208 213 227	5-3 6-2 4-4 3-5 Home 7-1 7-1 4-4 6-2 3-5 1-7 Attendance	5-3 2-6 4-4 4-4 4-4 6-2 1-7 2-6
East Team Toronto Rochester Buffalo Philadelphia West Team Colorado San Jose Calgary Arizona Vancouver Anaheim PLAYOFFS Divisional Se Opponents Buffalo d. Roch	 W 10 8 8 7 W 13 11 10 7 5 1 mifinals nester 	L 6 8 9 L 3 5 6 9 11 15	.625 .500 .500 .438 PCT .813 .688 .667 .438 .313 .063 Score 13-9	 2 3 GB 2 3 6 8 12	202 173 205 192 GF 223 204 214 200 183 171 Arena ue Cross Area	176 186 198 198 198 GA 173 201 187 208 213 227	5-3 6-2 4-4 3-5 Home 7-1 7-1 4-4 6-2 3-5 1-7 Attendance 7,029	5-3 2-6 4-4 4-4 4-4 6-2 1-7 2-6
East Team Toronto Rochester Buffalo Philadelphia West Team Colorado San Jose Calgary Arizona Vancouver Anaheim PLAYOFFS Divisional Se Opponents Buffalo d. Roch Calgary d. San	W 10 8 7 W 13 11 10 7 5 1 mifinals nester Jose	L 6 8 9 L 3 5 6 9 11 15	.625 .500 .500 .438 PCT .813 .688 .667 .438 .313 .063	 2 3 GB 2 3 6 8 12	202 173 205 192 GF 223 204 214 200 183 171	176 186 198 198 198 GA 173 201 187 208 213 227	5-3 6-2 4-4 3-5 Home 7-1 7-1 4-4 6-2 3-5 1-7 Attendance	5-3 2-6 4-4 4-4 4-4 6-2 1-7 2-6
East Team Toronto Rochester Buffalo Philadelphia West Team Colorado San Jose Calgary Arizona Vancouver Anaheim PLAYOFFS Divisional Se Opponents Buffalo d. Roch	W 10 8 7 W 13 11 10 7 5 1 mifinals nester Jose	L 6 8 9 L 3 5 6 9 11 15	.625 .500 .500 .438 PCT .813 .688 .667 .438 .313 .063 Score 13-9 15-14	 2 3 GB 2 3 6 8 12	202 173 205 192 GF 223 204 214 200 183 171 Arena ue Cross Area	176 186 198 198 198 GA 173 201 187 208 213 227	5-3 6-2 4-4 3-5 Home 7-1 7-1 4-4 6-2 3-5 1-7 Attendance 7,029 4,874	5-3 2-6 4-4 4-4 4-4 6-2 1-7 2-6
East Team Toronto Rochester Buffalo Philadelphia West Team Colorado San Jose Calgary Arizona Vancouver Anaheim PLAYOFFS Divisional Se Opponents Buffalo d. Roch Calgary d. San Divisional Fin Opponents	W 10 8 7 W 13 11 10 7 5 1 mifinals nester Jose nals	L 6 8 9 L 3 5 6 9 11 15	.625 .500 .500 .438 PCT .813 .688 .667 .438 .313 .063 Score 13-9 15-14 Score	 2 2 3 GB 2 3 6 8 12 BI	202 173 205 192 GF 223 204 214 200 183 171 Arena ue Cross Are HP Pavilion Arena	176 186 198 198 198 GA 173 201 187 208 213 227	5-3 6-2 4-4 3-5 Home 7-1 7-1 4-4 6-2 3-5 1-7 Attendance 7,029 4,874 Attendance	5-3 2-6 4-4 4-4 4-4 6-2 1-7 2-6
East Team Toronto Rochester Buffalo Philadelphia West Team Colorado San Jose Calgary Arizona Vancouver Anaheim PLAYOFFS Divisional Se Opponents Buffalo d. Roch Calgary d. San Divisional Fir Opponents Calgary d. Colo	W 10 8 8 7 W 13 11 10 7 5 1 mifinals nester Jose nals	L 6 8 9 L 3 5 6 9 11 15	.625 .500 .500 .438 PCT .813 .688 .667 .438 .313 .063 Score 13-9 15-14	 2 3 GB 2 3 6 8 12 BI	202 173 205 192 GF 223 204 214 200 183 171 Arena ue Cross Are HP Pavilion Arena Pepsi Cente	176 186 198 198 198 GA 173 201 187 208 213 227	5-3 6-2 4-4 3-5 Home 7-1 7-1 4-4 6-2 3-5 1-7 Attendance 7,029 4,874 Attendance 14,283	5-3 2-6 4-4 4-4 4-4 6-2 1-7 2-6
East Team Toronto Rochester Buffalo Philadelphia West Team Colorado San Jose Calgary Arizona Vancouver Anaheim PLAYOFFS Divisional Se Opponents Buffalo d. Roch Calgary d. San Divisional Fin Opponents	W 10 8 8 7 W 13 11 10 7 5 1 mifinals nester Jose nals	L 6 8 9 L 3 5 6 9 11 15	.625 .500 .500 .438 PCT .813 .688 .667 .438 .313 .063 Score 13-9 15-14 Score	 2 3 GB 2 3 6 8 12 BI	202 173 205 192 GF 223 204 214 200 183 171 Arena ue Cross Are HP Pavilion Arena	176 186 198 198 198 GA 173 201 187 208 213 227	5-3 6-2 4-4 3-5 Home 7-1 7-1 4-4 6-2 3-5 1-7 Attendance 7,029 4,874 Attendance	5-3 2-6 4-4 4-4 4-4 6-2 1-7 2-6
East Team Toronto Rochester Buffalo Philadelphia West Team Colorado San Jose Calgary Arizona Vancouver Anaheim PLAYOFFS Divisional Se Opponents Buffalo d. Roch Calgary d. San Divisional Fir Opponents Calgary d. Colo	W 10 8 7 W 13 11 10 7 5 1 mifinals nester Jose nals rado	L 8 9 L 3 5 6 9 11 15	.625 .500 .500 .438 PCT .813 .688 .667 .438 .313 .063 Score 13-9 15-14 Score 13-11	 2 3 GB 2 3 6 8 12 BI	202 173 205 192 GF 223 204 214 200 183 171 Arena ue Cross Are HP Pavilion Arena Pepsi Cente	176 186 198 198 198 GA 173 201 187 208 213 227	5-3 6-2 4-4 3-5 Home 7-1 7-1 4-4 6-2 3-5 1-7 Attendance 7,029 4,874 Attendance 14,283	5-3 2-6 4-4 4-4 4-4 6-2 1-7 2-6
East Team Toronto Rochester Buffalo Philadelphia West Team Colorado San Jose Calgary Arizona Vancouver Anaheim PLAYOFFS Divisional Se Opponents Buffalo d. Rock Calgary d. San Divisional Fin Opponents Calgary d. Colo Buffalo d. Toro	W 10 8 7 W 13 11 10 7 5 1 mifinals nester Jose nals rado	L 8 9 L 3 5 6 9 11 15	.625 .500 .500 .438 PCT .813 .688 .667 .438 .313 .063 Score 13-9 15-14 Score 13-11	 2 3 GB 2 3 6 8 12 BI	202 173 205 192 GF 223 204 214 200 183 171 Arena ue Cross Are HP Pavilion Arena Pepsi Cente	176 186 198 198 198 GA 173 201 187 208 213 227	5-3 6-2 4-4 3-5 Home 7-1 7-1 4-4 6-2 3-5 1-7 Attendance 7,029 4,874 Attendance 14,283	5-3 2-6 4-4 4-4 4-4 6-2 1-7 2-6
East Team Toronto Rochester Buffalo Philadelphia West Team Colorado San Jose Calgary Arizona Vancouver Anaheim PLAYOFFS Divisional Se Opponents Buffalo d. Rock Calgary d. San Divisional Fin Opponents Calgary d. Colo Buffalo d. Toro 2004 CHAMP	W 10 8 7 W 13 11 10 7 5 1 mifinals nester Jose nals rado nto	L 8 9 L 3 5 6 9 11 15	.625 .500 .500 .438 PCT .813 .688 .667 .438 .313 .063 Score 13-9 15-14 Score 13-91 15-14	 2 3 GB 2 3 6 8 12 BI	202 202 173 205 192 GF 223 204 214 200 183 171 Arena ue Cross Are HP Pavilion Arena Pepsi Cente Canada Cer	176 186 198 198 GA 173 201 187 208 213 227 ena	5-3 6-2 4-4 3-5 Home 7-1 7-1 4-4 6-2 3-5 1-7 Attendance 7,029 4,874 Attendance 14,283 14,618	5-3 2-6 4-4 4-4 4-4 6-2 1-7 2-6

North								
Team	W	L	PCT	GB	GF	GA	Home	Away
Toronto	11	5	.688		195	164	6-2	5-3
Calgary	9	7	.562	2	209	207	6-2	3-5
Vancouver	9	7	.562	2	208	196	5-3	4-4
Ottawa	4	12	.250	7	174	214	3-5	1-7
Central								
Team	W	L	PCT	GB	GF	GA	Home	Away
Rochester	12	4	.750		214	173	6-2	6-2
Buffalo	12	4	.750		231	188	8-0	4-4
Albany	8	8	.500	4	198	191	4-4	4-4
Columbus	8	8	.500	4	184	203	4-4	4-4
East								
Team	W	L	PCT	GB	GF	GA	Home	Away
Colorado	9	7	.562		226	223	6-2	3-5
Philadelphia	8	8	.500	1	203	209	6-2	2-6
New Jersey	3	13	.188	6	187	220	2-6	1-7
New York	3	13	.188	6	198	239	3-5	0-8
PLAYOFFS								
Divisional Se	mifinals	;						
Opponents			Score		Arena		Attendance	
Buffalo d.Calga	ary		16-9		HSBC Arena		6,761	
Colorado d. Vai	ncouver		15-12		Pepsi Center		17,129	
Divisional Fir	nals							
Opponents			Score		Arena		Attendance	
Toronto d. Colo	rado		15-11		Air Canada Cen	tre	16,733	
Rochester d. B	uffalo		16-13		Blue Cross Are	na	8,834	
2003 CHAMP	IONSHII	P GAME						
Opponents			Score		Arena		Attendance	
Toronto d. Roc	nester		8-6		Blue Cross Are	na	11,051	

2003 REGULAR SEASON



2002 REGULAR SEASON

North								
Team	W	L	PCT	GB	GF	GA	Home	Away
Toronto	11	5	.688		223	176	8-0	3-5
Vancouver	10	6	.625	1	236	191	6-2	4-4
Calgary	4	12	.250	7	224	264	2-6	2-6
Ottawa	4	12	.250	7	202	245	1-7	3-5
Central								
Team	w	ι	РСТ	GB	GF	GA	Home	Awav
Albany	14	2	.875		250	194	7-1	7-1
Rochester	13	3	.813	1	258	200	8-0	5-3
Buffalo	8	8	.500	6	208	212	4-4	4-4
Montreal	8	8	.500	6	236	225	4-4	4-4
Columbus	5	11	.313	9	198	230	2-6	3-5
East								
Team	w	L	РСТ	GB	GF	GA	Home	Away
Washington	9	7	.563		253	233	6-2	3-5
Philadelphia	8	8	.505	1	233	237	6-2	2-6
New Jersey	5	11	.313	4	178	232	2-6	3-5
New York	5	11	.313	4	200	249	3-5	2-6
	5		.515	-	200	217	55	20
PLAYOFFS								
Divisional Se	minnais		C		A		A	
Opponents Weekington d	Dhiladal	- h: -	Score 12-11		Arena First Union Cer		Attendance	
Washington d. Rochester d. Va		onia			Blue Cross Are		10,041	
Kochester a. Vo	ancouver		11-10 (OT)		Blue Cross Are	lld	8,266	
Divisional Fi	nals							
Opponents			Score		Arena		Attendance	
Toronto d. Was	5		12-11 (OT)		Air Canada Cer		14,442	
Albany d. Roch	nester		14-10		Pepsi Arena	I	5,074	
2002 CHAMP	IONSHIP	GAME						
Opponents			Score		Arena		Attendance	
Toronto d. Alba	any		13-12		Pepsi Arena	I	9,289	
2001 REGULA		M						
Team	W	L	РСТ	GB	GF	GA	Home	Away
Toronto	11	3	.786		168	125	6-1	5-2
Philadelphia	10	4	.714	1	205	177	6-1	4-3
Rochester	10	4	.714	1	198	159	6-1	4-3
Washington	9	5	.643	2	226	204	4-3	5-2
Buffalo	8	6	.571	3	248	218	4-3	4-3
New York	6	8	.429	5	179	181	3-4	3-4
Albany	5	9	.357	6	152	169	3-4	2-5
Columbus	3	11	.214	8	132	201	1-6	2-5
Ottawa	1	13	.071	10	144	220	0-7	1-6
		15	.071	10		220	0,	10
PLAYOFFS			6.		,		A 44 1	
Opponents			Score		Arena		Attendance	
Philadelphia d		er	12-11		First Union Cer		10,259	
Toronto d. Was	snington		10-9		Air Canada Cer	itre	14,442	
2001 CHAMP	IONSHIP	GAME						
Opponents			Score		Arena		Attendance	
Philadelphia d	. Toronto		9-8		Air Canada Cer	ntre	19,409	

2000 REGULA	R SEASO	N						
Team	W	L	PCT	GB	GF	GA	Home	Away
Toronto	9	3	.750		162	130	5-1	4-2
Buffalo	8	4	.667	1	202	194	5-1	3-3
Rochester	8	4	.667	1	187	149	5-1	3-3
Philadelphia	7	5	.583	2	172	165	4-2	3-3
Albany	6	6	.500	3	169	160	4-2	2-4
Pittsburgh	6	6	.500	3	184	164	4-2	2-4
New York	3	9	.250	6	152	194	2-4	1-5
Syracuse	1	11	.083	8	135	207	1-5	0-6
PLAYOFFS								
Opponents			Score		Arena		Attendance	
Toronto d. Phil	adelphia		14-10	Ma	ple Leaf Gar	dens	10,561	
Rochester d. B			15-11		HSBC Arena		7,873	
2000 CHAMP	IONSHIP	GAME						
Opponents			Score		Arena		Attendance	
Toronto d. Roc	hester		14-13	Ma	ple Leaf Gar	dens	14,211	
1999 REGULA		N						
Team	W	L	РСТ	GB	GF	GA	Home	Away
Toronto	9	3	.750		157	139	6-0	3-3
Baltimore	8	4	.667	1	211	175	5-1	3-3
Rochester	8	4	.667	1	169	160	4-2	4-2
Philadelphia	5	7	.417	4	153	153	4-2	1-5
New York	5	7	.417	4	133	156	2-4	3-3
Buffalo	4	8	.333	5	158	177	1-5	3-3
Syracuse	3	9	.250	6	150	198	3-3	0-6
	5	,	.250	0	101	170	55	00
PLAYOFFS			<i>c</i>					
Opponents			Score		Arena		Attendance	
Toronto d. Phil	•		13-2		ple Leaf Gar		12,026	
Rochester d. B	altimore		14-12	В	altimore Are	ena	6,325	
1999 CHAMP	IONSHIP	GAME						
Opponents			Score		Arena		Attendance	
Toronto d. Roc	hester		13-10	Ма	ple Leaf Gar	dens	15,691	
1998 REGULA	R SEASO	N						
Team	W	Ľ	РСТ	GB	GF	GA	Home	Away
Philadelphia	9	3	.750		166	148	3-3	6-0
Baltimore	8	4	.667	1	184	160	4-2	4-2
Rochester	6	6	.500	3	168	159	3-3	3-3
Buffalo	6	6	.500	3	166	171	4-2	2-4
Ontario	6	6	.500	3	165	157	4-2	2-4
New York	5	7	.417	4	165	165	3-3	2-4
Syracuse	2	10	.167	7	163	219	2-4	0-6
PLAYOFFS								
Opponents			Score		Arena		Attendance	
Philadelphia d	Buffalo		17-12	(0	reStates Cer	nter	9,795	
Baltimore d. R			15-14		altimore Are		3,427	
				-			J ₁ -121	
1998 CHAMP	IUNSHIP	SERIES (۸.,		A	
Opponents	Delation		Score	~	Arena		Attendance	
Philadelphia d			16-12		reStates Cer		9,860	
Philadelphia d	. Baltimoi	re	17-12	В	altimore Are	ena	3,137	



1997 REGULA								
Team	W	L	РСТ	GB	GF	GA	Home	Away
	7	3	.700	UD	137	115	3-2	нway 4-1
Philadelphia New York	6	3 4	.700		137	115	3-2 4-1	4-1 2-3
New York Buffalo	6 6	4		-			4-1 3-2	
Dunaro	•	•	.600	1	158	153	52	3-2
Rochester	5	5	.500	2	156	136	2-3	3-2
Boston	4	6	.400	3	120	135	3-2	1-4
Baltimore	2	8	.200	5	125	165	1-4	1-4
PLAYOFFS								
Opponents			Score		Arena		Attendance	
Rochester d. Ph	iladalahi	-	15-13	0	oreStates Cer	tor	9,372	
Buffalo d. New		d					,	
Buttalo d. New	YORK		19-10	Mar	ine Midland	Arena	12,115	
1997 CHAMP	ONSHIP	GAME						
Opponents	UND III		Score		Arena		Attendance	
Rochester d. Bu	ıffalo		15-12	Mari	ine Midland	Arona	18,055	
nochester u. De	inaio		13-12	man		AICHA	10,055	
1996 REGULA	R SEASO	N						
Team	W	L	РСТ	GB	GF	GA	Home	Away
Buffalo	8	2	.800		172	127	3-2	5-0
Philadelphia	8	2	.800		165	114	4-1	4-1
Boston	6	4	.600	2	146	113	4-1	2-3
Rochester	6	4	.600	2	148	137	4-1	2-3
Baltimore	4	6	.400	4	144	163	3-2	1-4
New York	3	7	.300	5	125	144	2-3	1-4
Charlotte	0	10	.000	8	85	186	0-5	0-5
	0	10	.000	0	05	100	0-5	0-5
PLAYOFFS								
Opponents			Score		Arena		Attendance	
Buffalo d. Roch			18-10	Memorial Auditorium			14,435	
Philadelphia d.	Boston		10-8	Spectrum			12,092	
1996 CHAMP	ONSHIP	GAME						
Opponents			Score		Arena		Attendance	
Buffalo d. Phila	delphia		15-10	Memorial Auditorium			16,230	
1995 REGULA		-						
Team	W	L	PCT	GB	GF	GA	Home	Away
Philadelphia	7	1	.875		115	94	4-0	3-1
Boston	5	3	.625	2	93	91	2-2	3-1
Rochester	4	4	.500	3	97	94	3-1	1-3
Buffalo	3	5	.375	4	109	108	2-2	1-3
Baltimore	3	5	.375	4	98	117	2-2	1-3
New York	2	6	.250	5	83	93	1-3	1-3
PLAYOFFS								
Opponents			Score		Arena		Attendance	
Philadelphia d.	Buffalo		19-16	Mer	norial Audito	orium	10,557	
Rochester d. Bo			10-8		War Memoria		7,024	
nochester u. De			10-0		mai memori		7,027	
1995 CHAMP	ONSHIP	GAME						
Opponents			Score		Arena		Attendance	
Philadelphia d.	Rocheste	r	15-14 (OT)		Spectrum		14,824	
u.cipind u.		-			spectrum		,02 1	

	1994 REGULA		N						
ay	National Divi								
-1	Team	W	L	PCT	GB	GF	GA	Home	Away
-3	Buffalo	6	2	.714		121	99	3-1	3-1
-2	Detroit	5	3	.625	1	94	95	3-1	2-2
-2	Boston	4	4	.500	2	93	91	1-3	3-1
-4 -4	American Div	vision							
-4	Team	W	L	PCT	GB	GF	GA	Home	Away
	Philadelphia	6	2	.714		127	89	4-0	2-2
	New York	2	6	.250	4	81	102	2-2	0-4
	Baltimore	1	7	.125	5	93	133	1-3	0-4
	PLAYOFFS								
	Opponents			Score		Arena		Attendance	
	Buffalo d. Detr	oit		16-10	Mem	norial Audit	orium	15,836	
	Philadelphia d	. New Yor	k	17-7		Spectrum		10,794	
	1994 CHAMP		CAME						
	Opponents	IUNJHIP	GAME	Score		Arena		Attendance	
	Philadelphia d	Buffalo		26-15	Merr	norial Audit	nrium	16,284	
/ay	i muucipinu u	Dunuio		20 15	men	ionui /iuuit	Jium	10,201	
-0	1993 REGULA	R SEASO	N						
-1	National Divi								
-3	Team	w	L	PCT	GB	GF	GA	Home	Away
-3	Buffalo	8	0	1.000		143	108	4-0	4-0
-4	Detroit	3	5	.375	5	109	122	2-2	1-3
-4	Boston	2	6	.250	6	93	108	2-2	0-4
-5	Pittsburgh	1	7	.125	7	97	108	1-3	0-4
	American Div	vision							
	Team	W	L	РСТ	GB	GF	GA	Home	Away
	Philadelphia	7	1	.875		121	86	4-0	3-1
	New York	5	3	.625	2	88	89	3-1	2-2
	Baltimore	2	6	.250	5	122	147	1-3	1-3
	PLAYOFFS Divisional Se	mifinale							
	Opponents	minais		Score		Arena		Attendance	
	Boston d. Detro	nit		18-5	R	oston Gard	on	3,182	
/ay	New York d. Ba			10-9		assau Colise		5,182	
-1				10-5	INC.		um	5,077	
-1	Divisional Fir	nals							
-3	Opponents			Score		Arena		Attendance	
-3	Buffalo d. Bost			12-10	Merr	norial Audit	orium	16,325	
-3	Philadelphia d	. New Yor	K	17-9		Spectrum		13,380	
-3	1993 CHAMP	IONSHIP	GAME						
	Opponents			Score		Arena		Attendance	
	Buffalo d. Phila	adelphia		13-12	Mem	norial Audit	orium	16,325	



1992 REGULA								
National Divis								
Team	W	L	PCT	GB	GF	GA	Home	Away
Detroit	6	2	.750		140	107	2-2	4-0
Buffalo	5	3	.625	1	161	125	2-2	3-1
Boston	3	5	.375	3	101	116	2-2	1-3
Pittsburgh	3	5	.375	3	97	121	2-2	1-3
American Div	icion							
Team	W	L	РСТ	GB	GF	GA	Home	Away
New York	5	3	.625		104	101	3-1	2-2
Philadelphia	3	5	.025	2	104	101	1-3	2-2
	3	5	.375	2				2-2 1-3
Baltimore	3	С	.3/5	Z	117	147	2-2	1-5
PLAYOFFS								
Divisional Ser	nifinals							
Opponents			Score		Arena		Attendance	
Buffalo d. Bosto	n		22-16	Mer	norial Audito	rium	15,603	
Philadelphia d.	Baltimore		14-12		Spectrum		10,185	
District on all Fire	. I.				·			
Divisional Fin	ais		C		A		A	
Opponents			Score		Arena		Attendance	
Buffalo d. Detro			19-16	-	oe Louis Aren	-	4,136	
Philadelphia d.	New York		8-6	N	assau Coliseu	m	9,678	
1992 CHAMPI	ONSHIP (AME						
Opponents			Score		Arena		Attendance	
Buffalo d. Phila	delphia		11-10 (OT)		Spectrum		13,572	
			. ,		•		,	
1991 REGULA	R SEASON							
National Divis	sion							
Team	W	L	PCT	GB	GF	GA	Home	Away
Detroit	8	2	.800		184	136	4-1	4-1
Pittsburgh	3	7	.300	5	125	158	1-4	2-3
New England	3	7	.300	5	109	136	2-3	1-4
5								
American Div								
Team	W	L	РСТ	GB	GF	GA	Home	Away
Baltimore	W 6	4	.600		156	157	3-2	3-2
Baltimore New York	W 6 5	4 5	.600 .500	 1	156 146	157 131	3-2 3-2	3-2 2-3
Baltimore	W 6	4	.600		156	157	3-2	3-2
Baltimore New York	W 6 5 5	4 5 5	.600 .500	 1	156 146	157 131	3-2 3-2	3-2 2-3
Baltimore New York Philadelphia 1991 CHAMPI	W 6 5 5	4 5 5	.600 .500 .500	 1	156 146 129	157 131	3-2 3-2 3-2	3-2 2-3
Baltimore New York Philadelphia 1991 CHAMPI Opponents	W 6 5 5 0NSHIP 0	4 5 5	.600 .500 .500 Score	 1 1	156 146 129 Arena	157 131 131	3-2 3-2 3-2 Attendance	3-2 2-3
Baltimore New York Philadelphia 1991 CHAMPI	W 6 5 5 0NSHIP 0	4 5 5	.600 .500 .500	 1 1	156 146 129	157 131 131	3-2 3-2 3-2	3-2 2-3
Baltimore New York Philadelphia 1991 CHAMPI Opponents	W 6 5 5 ONSHIP C	4 5 5	.600 .500 .500 Score	 1 1	156 146 129 Arena	157 131 131	3-2 3-2 3-2 Attendance	3-2 2-3
Baltimore New York Philadelphia 1991 CHAMPI Opponents Detroit d. Baltir	W 6 5 5 ONSHIP C	4 5 5	.600 .500 .500 Score	 1 1	156 146 129 Arena	157 131 131	3-2 3-2 3-2 Attendance	3-2 2-3 2-3
Baltimore New York Philadelphia 1991 CHAMPI Opponents Detroit d. Baltir 1990 REGULAI Team	W 6 5 5 ONSHIP C nore R SEASON	4 5 5 6AME	.600 .500 .500 Score 14-12 PCT	 1 1 B	156 146 129 Arena altimore Arer	157 131 131	3-2 3-2 3-2 Attendance 10,814	3-2 2-3
Baltimore New York Philadelphia 1991 CHAMPI Opponents Detroit d. Baltir 1990 REGULAI Team New England	W 6 5 5 ONSHIP C nore R SEASON W 6	4 5 5 6AME L 2	.600 .500 .500 Score 14-12 PCT .750	 1 1 B GB	156 146 129 Arena altimore Arer GF 98	157 131 131 na GA 80	3-2 3-2 3-2 Attendance 10,814 Home 3-1	3-2 2-3 2-3 Away 3-1
Baltimore New York Philadelphia 1991 CHAMPI Opponents Detroit d. Baltir 1990 REGULAI Team New England Philadelphia	W 6 5 0NSHIP C nore R SEASON W 6 6	4 5 5 6AME L 2 2	.600 .500 .500 Score 14-12 PCT .750 .750	 1 1 B GB 	156 146 129 Arena altimore Arer GF 98 89	157 131 131 na GA 80 82	3-2 3-2 3-2 Attendance 10,814 Home 3-1 3-1	3-2 2-3 2-3 Away 3-1 3-1
Baltimore New York Philadelphia 1991 CHAMPI Opponents Detroit d. Baltir 1990 REGULAI Team New England Philadelphia New York	W 6 5 5 0NSHIP C nore R SEASON W 6 6 6 4	4 5 5 5 6 AME 2 2 4	.600 .500 .500 Score 14-12 PCT .750 .750 .500	 1 1 B GB 2	156 146 129 Arena altimore Arer GF 98 89 77	157 131 131 na GA 80 82 78	3-2 3-2 3-2 Attendance 10,814 Home 3-1 3-1 3-1 1-3	3-2 2-3 2-3 Away 3-1 3-1 3-1
Baltimore New York Philadelphia 1991 CHAMPI Opponents Detroit d. Baltir 1990 REGULAI Team New England Philadelphia New York Baltimore	W 6 5 5 0NSHIP C nore R SEASON W 6 6 4 4	4 5 5 6AME 2 2 4 4	.600 .500 .500 Score 14-12 PCT .750 .750 .500 .500	 1 1 B GB 2 2 2	156 146 129 Arena altimore Arer GF 98 89 77 96	157 131 131 na GA 80 82 78 95	3-2 3-2 3-2 Attendance 10,814 Home 3-1 3-1 1-3 2-2	3-2 2-3 2-3 Away 3-1 3-1 3-1 3-1 2-2
Baltimore New York Philadelphia 1991 CHAMPI Opponents Detroit d. Baltir 1990 REGULAI Team New England Philadelphia New York Baltimore Pittsburgh	W 6 5 5 0NSHIP C nore R SEASON W 6 6 4 4 4 3	4 5 5 5 6 AME 2 2 4 4 5	.600 .500 .500 Score 14-12 PCT .750 .750 .500 .500 .375	 1 1 GB 2 2 3	156 146 129 Arena altimore Arer GF 98 89 77 96 86	157 131 131 na GA 80 82 78 95 86	3-2 3-2 3-2 Attendance 10,814 Home 3-1 3-1 1-3 2-2 2-2	3-2 2-3 2-3 Away 3-1 3-1 3-1 2-2 1-3
Baltimore New York Philadelphia 1991 CHAMPI Opponents Detroit d. Baltir 1990 REGULAI Team New England Philadelphia New York Baltimore Pittsburgh Detroit	W 6 5 5 0NSHIP C nore R SEASON W 6 6 4 4	4 5 5 6AME 2 2 4 4	.600 .500 .500 Score 14-12 PCT .750 .750 .500 .500	 1 1 B GB 2 2 2	156 146 129 Arena altimore Arer GF 98 89 77 96	157 131 131 na GA 80 82 78 95	3-2 3-2 3-2 Attendance 10,814 Home 3-1 3-1 1-3 2-2	3-2 2-3 2-3 Away 3-1 3-1 3-1 3-1 2-2
Baltimore New York Philadelphia 1991 CHAMPI Opponents Detroit d. Baltir 1990 REGULAI Team New England Philadelphia New York Baltimore Pittsburgh	W 6 5 5 0NSHIP C nore R SEASON W 6 6 4 4 4 3	4 5 5 5 6 AME 2 2 4 4 5	.600 .500 .500 Score 14-12 PCT .750 .750 .500 .500 .375	 1 1 GB 2 2 3	156 146 129 Arena altimore Arer GF 98 89 77 96 86	157 131 131 na GA 80 82 78 95 86	3-2 3-2 3-2 Attendance 10,814 Home 3-1 3-1 1-3 2-2 2-2	3-2 2-3 2-3 Away 3-1 3-1 3-1 2-2 1-3
Baltimore New York Philadelphia 1991 CHAMPI Opponents Detroit d. Baltir 1990 REGULAI Team New England Philadelphia New York Baltimore Pittsburgh Detroit PLAYOFFS Opponents	W 6 5 5 0NSHIP C nore R SEASON W 6 6 4 4 3 1	4 5 5 5 6 AME 2 2 4 4 5	.600 .500 .500 Score 14-12 PCT .750 .750 .500 .500 .375	 1 1 GB 2 2 3	156 146 129 Arena altimore Arer GF 98 89 77 96 86	157 131 131 na GA 80 82 78 95 86	3-2 3-2 3-2 Attendance 10,814 Home 3-1 3-1 1-3 2-2 2-2	3-2 2-3 2-3 Away 3-1 3-1 3-1 2-2 1-3
Baltimore New York Philadelphia 1991 CHAMPI Opponents Detroit d. Baltir 1990 REGULAI Team New England Philadelphia New York Baltimore Pittsburgh Detroit PLAYOFFS	W 6 5 5 0NSHIP C nore R SEASON W 6 6 4 4 3 1	4 5 5 5 6 AME 2 2 4 4 5	.600 .500 .500 Score 14-12 PCT .750 .750 .500 .500 .375 .125	 1 1 GB 2 2 3	156 146 129 Arena altimore Arer 98 89 77 96 86 89	157 131 131 na GA 80 82 78 95 86	3-2 3-2 3-2 Attendance 10,814 Home 3-1 3-1 3-1 1-3 2-2 2-2 1-3	3-2 2-3 2-3 Away 3-1 3-1 3-1 2-2 1-3
Baltimore New York Philadelphia 1991 CHAMPI Opponents Detroit d. Baltin 1990 REGULAI Team New England Philadelphia New York Baltimore Pittsburgh Detroit PLAYOFFS Opponents Philadelphia d.	W 6 5 5 0NSHIP C nore R SEASON W 6 6 4 4 3 1 New York	4 5 5 5 L 2 4 4 5 7	.600 .500 .500 Score 14-12 PCT .750 .500 .500 .375 .125 Score 9-8	 1 1 GB 2 2 3	156 146 129 Arena altimore Arer 98 89 77 96 86 89 Arena	157 131 131 na GA 80 82 78 95 86	3-2 3-2 3-2 Attendance 10,814 Home 3-1 3-1 3-1 1-3 2-2 2-2 1-3 Attendance	3-2 2-3 2-3 Away 3-1 3-1 3-1 2-2 1-3
Baltimore New York Philadelphia 1991 CHAMPI Opponents Detroit d. Baltir 1990 REGULAI Team New England Philadelphia New York Baltimore Pittsburgh Detroit PLAYOFFS Opponents Philadelphia d. 1990 NLL CHA	W 6 5 5 0NSHIP C nore R SEASON W 6 6 4 4 3 1 New York	4 5 5 5 L 2 4 4 5 7	.600 .500 .500 Yecre 14-12 PCT .750 .500 .500 .375 .125 Score 9-8 ME	 1 1 GB 2 2 3	Arena altimore Arer GF 98 89 77 96 86 89 Arena Spectrum	157 131 131 na GA 80 82 78 95 86	3-2 3-2 3-2 Attendance 10,814 Home 3-1 3-1 3-1 1-3 2-2 2-2 1-3 Attendance 13,552	3-2 2-3 2-3 Away 3-1 3-1 3-1 2-2 1-3
Baltimore New York Philadelphia 1991 CHAMPI Opponents Detroit d. Baltin 1990 REGULAI Team New England Philadelphia New York Baltimore Pittsburgh Detroit PLAYOFFS Opponents Philadelphia d.	W 6 5 5 ONSHIP C nore R SEASON W 6 6 6 4 4 3 1 New York MPIONSE	4 5 5 5 L 2 4 4 5 7	.600 .500 .500 Score 14-12 PCT .750 .500 .500 .375 .125 Score 9-8	 1 1 1 GB 2 2 3 5	156 146 129 Arena altimore Arer 98 89 77 96 86 89 Arena	157 131 131 131 6A 80 82 78 95 86 111	3-2 3-2 3-2 Attendance 10,814 Home 3-1 3-1 3-1 1-3 2-2 2-2 1-3 Attendance	3-2 2-3 2-3 Away 3-1 3-1 3-1 2-2 1-3

1989 REGULAR	SEASON							
Team	W	L	PCT	GB	GF	GA	Home	Away
Philadelphia	6	2	.750		122	96	4-0	2-2
Detroit	6	2	.750		104	87	3-1	3-1
New York	6	2	.750		103	87	2-2	4-0
Baltimore	4	4	.500	2	99	96	1-3	3-1
New England	1	7	.125	5	70	110	0-4	1-3
Washington	1	7	.125	5	80	102	0-4	1-3
PLAYOFFS								
Opponents			Score		Arena		Attendance	
New York d. Detr	oit		9-8 (20T)		Joe Louis Arena		8,319	
Philadelphia Re	eceives By	e						
1990 NLL CHAI	NPIONS	IIP GA						
Opponents			Score		Arena		Attendance	
Philadelphia d. N	lew York		11-10		Spectrum		16,042	
1988 REGULAR	SEASON							
Team	W	L	PCT	GB	GF	GA	Home	Away
Washington	6	2	.750		121	119	4-0	2-2
New Jersey	5	3	.625	1	127	112	3-1	2-2
Philadelphia	3	5	.375	3	97	90	2-2	1-3
Baltimore	2	6	.250	4	98	122	2-2	0-4
PLAYOFFS								
Opponents			Score		Arena		Attendance	
New Jersey d. Ph	iladelphi	a	12-10	Meadowlands Arena			4,118	
Washington Re	ceives Bye	<u></u>						
1988 NLL CHAI	NPIONS	IIP GA	ME					
Opponents			Score	Arena			Attendance	
New Jersey d. Wa	ashington		17-16		Capital Centre		8,215	
1987 REGULAR	SEASON							
Team	W	L	PCT	GB	GF	GA	Home	Away
New Jersey	5	1	.833		88	75	3-0	2-1
Philadelphia	3	3	.500	2	86	82	2-1	1-2
Washington	2	4	.333	3	83	97	1-2	1-2
Baltimore	2	4	.333	3	79	82	1-2	1-2
PLAYOFFS								
Opponents			Score		Arena		Attendance	
Baltimore d. Nev	v lersev		14-9	М	leadowlands Are	na	9,015	
Washington d. P		ia	20-15		Spectrum	iiu	8,027	
1987 NLL CHAI					spectrum		0,027	
	WP IUNSI	IIP GAI			Arona		Attendan	
Opponents			Score				Attendance	
Baltimore d. Was	mington		11-10		Capital Center		7,019	



ALL-TIME RESULTS 1007 CEACON

1987 SEASON	l
Date	Game & Score
1/10/1987	Philadelphia 8 @ NJ Saints 11
1/10/1987	Baltimore 13 @ Washington Wave 16
1/18/1987	Washington Wave 17 @ NJ Saints 20
1/24/1987	Philadelphia 19 @ Baltimore 20
1/31/1987	NJ Saints 11 @ Philadelphia 17
2/1/1987	NJ Saints 19 @ Washington Wave 12
2/7/1987	Baltimore 11 @ NJ Saints 14
2/14/1987	Washington Wave 12 @ Philadelphia 15
2/15/1987	NJ Saints 13 @ Baltimore 10
2/22/1987	Baltimore 14 @ Philadelphia 8
2/25/1987	Philadelphia 19 @ Washington Wave 14
2/26/1987	Washington Wave 12 @ Baltimore 11
PLAYOFFS	
3/7/1987	Baltimore 14 @ NJ Saints 9
3/8/1987	Washington Wave 20 @ Philadelphia 15
3/21/1987	Baltimore 11 @ Washington Wave 10
4000 65460	
1988 SEASON	
1988 SEASON Date	Game & Score
-	
Date	Game & Score
Date 1/3/1988	Game & Score Baltimore 10 @ NJ Saints 16
Date 1/3/1988 1/9/1988	Game & Score Baltimore 10 @ NJ Saints 16 NJ Saints 18 @ Baltimore 14
Date 1/3/1988 1/9/1988 1/9/1988	Game & Score Baltimore 10 @ NJ Saints 16 NJ Saints 18 @ Baltimore 14 Philadelphia 13 @ Washington Wave 14
Date 1/3/1988 1/9/1988 1/9/1988 1/16/1988	Game & Score Baltimore 10 @ NJ Saints 16 NJ Saints 18 @ Baltimore 14 Philadelphia 13 @ Washington Wave 14 Washington Wave 11 @ Philadelphia 10
Date 1/3/1988 1/9/1988 1/9/1988 1/16/1988 1/24/1988	Game & Score Baltimore 10 @ NJ Saints 16 NJ Saints 18 @ Baltimore 14 Philadelphia 13 @ Washington Wave 14 Washington Wave 11 @ Philadelphia 10 Washington Wave 15 @ Baltimore 17
Date 1/3/1988 1/9/1988 1/9/1988 1/16/1988 1/24/1988 1/26/1988	Game & Score Baltimore 10 @ NJ Saints 16 NJ Saints 18 @ Baltimore 14 Philadelphia 13 @ Washington Wave 14 Washington Wave 11 @ Philadelphia 10 Washington Wave 15 @ Baltimore 17 Washington Wave 15 @ NJ Saints 25
Date 1/3/1988 1/9/1988 1/9/1988 1/16/1988 1/24/1988 1/26/1988 1/30/1988	Game & Score Baltimore 10 @ NJ Saints 16 NJ Saints 18 @ Baltimore 14 Philadelphia 13 @ Washington Wave 14 Washington Wave 11 @ Philadelphia 10 Washington Wave 15 @ Baltimore 17 Washington Wave 15 @ NJ Saints 25 Baltimore 7 @ Philadelphia 12
Date 1/3/1988 1/9/1988 1/9/1988 1/16/1988 1/24/1988 1/26/1988 1/30/1988 1/30/1988	Game & Score Baltimore 10 @ NJ Saints 16 NJ Saints 18 @ Baltimore 14 Philadelphia 13 @ Washington Wave 14 Washington Wave 11 @ Philadelphia 10 Washington Wave 15 @ Baltimore 17 Washington Wave 15 @ NJ Saints 25 Baltimore 7 @ Philadelphia 12 NJ Saints 16 @ Washington Wave 17
Date 1/3/1988 1/9/1988 1/9/1988 1/9/1988 1/24/1988 1/24/1988 1/26/1988 1/30/1988 1/30/1988 2/6/1988	Game & Score Baltimore 10 @ NJ Saints 16 NJ Saints 18 @ Baltimore 14 Philadelphia 13 @ Washington Wave 14 Washington Wave 11 @ Philadelphia 10 Washington Wave 15 @ Baltimore 17 Washington Wave 15 @ NJ Saints 25 Baltimore 7 @ Philadelphia 12 NJ Saints 16 @ Washington Wave 17 NJ Saints 10 @ Philadelphia 7
Date 1/3/1988 1/9/1988 1/9/1988 1/9/1988 1/24/1988 1/24/1988 1/26/1988 1/30/1988 2/6/1988 2/6/1988	Game & Score Baltimore 10 @ NJ Saints 16 NJ Saints 18 @ Baltimore 14 Philadelphia 13 @ Washington Wave 14 Washington Wave 11 @ Philadelphia 10 Washington Wave 15 @ Baltimore 17 Washington Wave 15 @ NJ Saints 25 Baltimore 7 @ Philadelphia 12 NJ Saints 16 @ Washington Wave 17 NJ Saints 10 @ Philadelphia 7 Baltimore 12 @ Washington Wave 15
Date 1/3/1988 1/9/1988 1/9/1988 1/9/1988 1/24/1988 1/24/1988 1/26/1988 1/30/1988 2/6/1988 2/6/1988 2/6/1988 2/13/1988	Game & Score Baltimore 10 @ NJ Saints 16 NJ Saints 18 @ Baltimore 14 Philadelphia 13 @ Washington Wave 14 Washington Wave 11 @ Philadelphia 10 Washington Wave 15 @ Baltimore 17 Washington Wave 15 @ NJ Saints 25 Baltimore 7 @ Philadelphia 12 NJ Saints 16 @ Washington Wave 17 NJ Saints 10 @ Philadelphia 7 Baltimore 12 @ Washington Wave 15 NJ Saints 15 @ Baltimore 16
Date 1/3/1988 1/9/1988 1/9/1988 1/9/1988 1/24/1988 1/26/1988 1/30/1988 2/6/1988 2/6/1988 2/6/1988 2/13/1988 2/13/1988 2/14/1988	Game & Score Baltimore 10 @ NJ Saints 16 NJ Saints 18 @ Baltimore 14 Philadelphia 13 @ Washington Wave 14 Washington Wave 11 @ Philadelphia 10 Washington Wave 15 @ Baltimore 17 Washington Wave 15 @ NJ Saints 25 Baltimore 7 @ Philadelphia 12 NJ Saints 16 @ Washington Wave 17 NJ Saints 10 @ Philadelphia 7 Baltimore 12 @ Washington Wave 15 NJ Saints 15 @ Baltimore 16 Philadelphia 12 @ Washington Wave 13
Date 1/3/1988 1/9/1988 1/9/1988 1/16/1988 1/24/1988 1/26/1988 1/30/1988 2/6/1988 2/6/1988 2/13/1988 2/13/1988 2/14/1988 2/20/1988	Game & Score Baltimore 10 @ NJ Saints 16 NJ Saints 18 @ Baltimore 14 Philadelphia 13 @ Washington Wave 14 Washington Wave 11 @ Philadelphia 10 Washington Wave 15 @ Baltimore 17 Washington Wave 15 @ NJ Saints 25 Baltimore 7 @ Philadelphia 12 NJ Saints 16 @ Washington Wave 17 NJ Saints 10 @ Philadelphia 7 Baltimore 12 @ Washington Wave 15 NJ Saints 15 @ Baltimore 16 Philadelphia 12 @ Washington Wave 13 Baltimore 13 @ Philadelphia 14
Date 1/3/1988 1/9/1988 1/9/1988 1/9/1988 1/24/1988 1/26/1988 1/30/1988 2/6/1988 2/6/1988 2/6/1988 2/13/1988 2/14/1988 2/20/1988 2/21/1988	Game & Score Baltimore 10 @ NJ Saints 16 NJ Saints 18 @ Baltimore 14 Philadelphia 13 @ Washington Wave 14 Washington Wave 11 @ Philadelphia 10 Washington Wave 15 @ Baltimore 17 Washington Wave 15 @ NJ Saints 25 Baltimore 7 @ Philadelphia 12 NJ Saints 16 @ Washington Wave 17 NJ Saints 10 @ Philadelphia 7 Baltimore 12 @ Washington Wave 15 NJ Saints 15 @ Baltimore 16 Philadelphia 12 @ Washington Wave 13 Baltimore 13 @ Philadelphia 14 Philadelphia 12 @ NJ Saints 13
Date 1/3/1988 1/9/1988 1/9/1988 1/9/1988 1/24/1988 1/26/1988 1/30/1988 2/6/1988 2/6/1988 2/13/1988 2/14/1988 2/20/1988 2/21/1988 2/27/1988	Game & Score Baltimore 10 @ NJ Saints 16 NJ Saints 18 @ Baltimore 14 Philadelphia 13 @ Washington Wave 14 Washington Wave 11 @ Philadelphia 10 Washington Wave 15 @ Baltimore 17 Washington Wave 15 @ NJ Saints 25 Baltimore 7 @ Philadelphia 12 NJ Saints 16 @ Washington Wave 17 NJ Saints 10 @ Philadelphia 7 Baltimore 12 @ Washington Wave 15 NJ Saints 15 @ Baltimore 16 Philadelphia 12 @ Washington Wave 13 Baltimore 13 @ Philadelphia 14 Philadelphia 12 @ NJ Saints 13 Philadelphia 17 @ Baltimore 9

3/6/1988 Philadelphia 10 @ NJ Saints 12 3/20/1988 NJ Saints 17 @ Washington Wave 16

1989 SEASON

1707 JENJU	
Date	Game & Score
1/7/1989	Washington Wave 9 @ Detroit 11
1/14/1989	New England 8 @ Philadelphia 19
1/15/1989	Baltimore 14 @ Washington Wave 12
1/20/1989	Baltimore 10 @ NY Saints 9
1/21/1989	Philadelphia 14 @ Baltimore 13
1/21/1989	Detroit 15 @ New England 9
1/28/1989	Washington Wave 16 @ Baltimore 14
1/28/1989	Philadelphia 16 @ NY Saints 20
1/29/1989	New England 7 @ Detroit 14
2/4/1989	NY Saints 12 @ Baltimore 11
2/12/1989	Baltimore 9 @ Philadelphia 14
2/12/1989	NY Saints 15 @ Washington Wave 9
2/17/1989	Washington Wave 10 @ NY Saints 13
2/18/1989	New England 9 @ Baltimore 15
2/18/1989	Detroit 10 @ Philadelphia 19
2/24/1989	Philadelphia 16 @ New England 11

PI AVOFFS	
3/19/1989	Detroit 12 @ Washington Wave 8
3/19/1989	NY Saints 11 @ New England 6
3/12/1989	Detroit 16 @ NY Saints 11
3/11/1989	Baltimore 13 @ New England 10
3/10/1989	Washington Wave 9 @ Philadelphia 13
3/4/1989	New England 10 @ Washington Wave 7
3/4/1989	Philadelphia 11 @ Detroit 16
2/25/1989	NY Saints 13 @ Detroit 9

PLAYOFFS

4/1/1989	NY Saints 9 @ Detroit 8
4/7/1989	NY Saints 10 @ Philadelphia 11

1990 SEASON

Date	Game & Score
1/5/1990	New England 11 @ Pittsburgh Bulls 14
1/12/1990	Philadelphia 9 @ NY Saints 4
1/13/1990	Detroit 13 @ Baltimore 14
1/13/1990	NY Saints 10 @ New England 9
1/13/1990	Pittsburgh Bulls 8 @ Philadelphia 11
1/20/1990	Pittsburgh Bulls 11 @ Detroit 12
1/21/1990	NY Saints 8 @ Baltimore 11
2/3/1990	New England 11 @ NY Saints 9
2/3/1990	Baltimore 15 @ Pittsburgh Bulls 13
2/10/1990	Pittsburgh Bulls 10 @ New England 12
2/11/1990	Detroit 19 @ Philadelphia 21
2/17/1990	Philadelphia 13 @ Baltimore 12
2/17/1990	New England 12 @ Detroit 11
2/17/1990	Pittsburgh Bulls 13 @ NY Saints 9
2/23/1990	Detroit 9 @ New England 13
3/3/1990	New England 13 @ Baltimore 6
3/3/1990	NY Saints 13 @ Detroit 9
3/3/1990	Philadelphia 9 @ Pittsburgh Bulls 8
3/11/1990	Baltimore 9 @ Philadelphia 10
3/16/1990	Philadelphia 11 @ New England 14
3/17/1990	Baltimore 11 @ NY Saints 16
3/17/1990	Detroit 7 @ Pittsburgh Bulls 9
3/24/1990	Baltimore 18 @ Detroit 9
3/24/1990	NY Saints 8 @ Philadelphia 5
PLAYOFFS	
4/7/1990	NY Saints 8 @ Philadelphia 9
4/13/1990	Philadelphia 17 @ New England 7

1991 SEASON

Date	Game & Score
12/29/1990	Detroit 20 @ Baltimore 16
1/5/1991	Philadelphia 8 @ Detroit 18
1/5/1991	NY Saints 10 @ New England 11
1/5/1991	Baltimore 10 @ Pittsburgh Bulls 19
1/11/1991	New England 10 @ Philadelphia 11
1/19/1991	New England 15 @ Baltimore 19
1/19/1991	Pittsburgh Bulls 12 @ Detroit 26
1/19/1991	Philadelphia 13 @ NY Saints 19
1/26/1991	Baltimore 21 @ New England 10
1/26/1991	NY Saints 8 @ Philadelphia 13
1/26/1991	Detroit 23 @ Pittsburgh Bulls 18
2/1/1991	Pittsburgh Bulls 16 @ NY Saints 14
2/2/1991	NY Saints 19 @ Detroit 13
2/9/1991	NY Saints 14 @ Baltimore 15
2/10/1991	Detroit 14 @ Philadelphia 12

2/15/1991	Baltimore 14 @ NY Saints 10
2/16/1991	New England 11 @ Pittsburgh Bulls 7
2/22/1991	Philadelphia 11 @ New England 13
2/23/1991	Baltimore 14 @ Detroit 22
2/24/1991	New England 8 @ NY Saints 12
2/28/1991	Pittsburgh Bulls 9 @ Philadelphia 11
3/2/1991	Pittsburgh Bulls 12 @ Baltimore 14
3/2/1991	Detroit 15 @ New England 8
3/8/1991	Detroit 15 @ NY Saints 17
3/9/1991	Philadelphia 15 @ Pittsburgh Bulls 7
3/17/1991	Pittsburgh Bulls 12 @ New England 11
3/17/1991	Baltimore 17 @ Philadelphia 14
3/23/1991	Philadelphia 21 @ Baltimore 16
3/23/1991	New England 12 @ Detroit 18
3/23/1991	NY Saints 23 @ Pittsburgh Bulls 13

CHAMPIONSHIP

1992 SEASON

4/11/1992

	•
Date	Game & Score
12/27/1991	NE/Boston 14 @ Baltimore 21
1/4/1992	NY Saints 21 @ Buffalo 17
1/4/1992	Baltimore 13 @ Detroit 20
1/11/1992	NE/Boston 12 @ Philadelphia 11
1/17/1992	Pittsburgh Bulls 12 @ Detroit 25
1/18/1992	Buffalo 16 @ NY Saints 19
1/24/1992	Philadelphia 9 @ Pittsburgh Bulls 14
1/25/1992	NY Saints 11 @ Baltimore 12
1/25/1992	Detroit 23 @ Buffalo 17
1/25/1992	Pittsburgh Bulls 13 @ NE/Boston 15
1/31/1992	Detroit 13 @ NY Saints 8
2/2/1992	NY Saints 9 @ Philadelphia 8
2/28/1992	Philadelphia 11 @ Buffalo 20
2/8/1992	Philadelphia 16 @ Detroit 15
2/8/1992	Baltimore 18 @ NE/Boston 17
2/8/1992	Buffalo 23 @ Pittsburgh Bulls 13
2/14/1992	Baltimore 12 @ Philadelphia 16
2/21/1992	Pittsburgh Bulls 10 @ NY Saints 12
2/28/1992	NY Saints 12 @ NE/Boston 15
2/29/1992	Detroit 22 @ Baltimore 13
2/29/1992	NE/Boston 9 @ Pittsburgh Bulls 10
3/7/1992	Buffalo 22 @ Detroit 9
3/7/1992	Pittsburgh Bulls 19 @ Philadelphia 15
3/13/1992	Baltimore 20 @ Buffalo 27
3/14/1992	Philadelphia 20 @ Baltimore 8
3/14/1992	NE/Boston 10 @ NY Saints 12
3/21/1992	Buffalo 19 @ NE/Boston 9
3/21/1992	Detroit 13 @ Pittsburgh Bulls 3
PLAYOFFS	
3/27/1992	NE/Boston 16 @ Buffalo 22
3/29/1992	Baltimore 12 @ Philadelphia 14
4/4/1992	Buffalo 19 @ Detroit 16
4/4/1992	Philadelphia 8 @ NY Saints 6

Buffalo 11 @ Philadelphia 10



1993 SEASON

1775 564501	•
Date	Game & Score
1/9/1993	NE/Boston 17 @ Baltimore 18
1/9/1993	Buffalo 17 @ Pittsburgh Bulls 10
1/15/1993	Baltimore 14 @ Philadelphia 17
1/16/1993	Buffalo 18 @ Detroit 14
1/16/1993	Pittsburgh Bulls 10 @ NY Saints 11
1/22/1993	Philadelphia 12 @ NE/Boston 9
1/23/1993	Baltimore 13 @ Buffalo 23
1/23/1993	Detroit 15 @ Philadelphia 22
1/29/1993	Baltimore 15 @ NY Saints 18
1/30/1993	Philadelphia 23 @ Baltimore 19
1/30/1993	Buffalo 17 @ NE/Boston 13
1/30/1993	Detroit 17 @ Pittsburgh Bulls 16
2/6/1993	NE/Boston 14 @ Buffalo 16
2/6/1993	Pittsburgh Bulls 13 @ Detroit 16
2/6/1993	NY Saints 8 @ Philadelphia 13
2/13/1993	NY Saints 12 @ Pittsburgh Bulls 10
2/20/1993	Buffalo 19 @ Baltimore 18
2/20/1993	NE/Boston 9 @ Detroit 10
2/20/1993	Philadelphia 13 @ NY Saints 10
2/27/1993	Philadelphia 12 @ Buffalo 13
2/27/1993	Detroit 12 @ NE/Boston 13
2/27/1993	Baltimore 16 @ Pittsburgh Bulls 14
3/6/1993	NY Saints 11 @ Detroit 10
3/12/1993	Pittsburgh Bulls 16 @ Baltimore 9
3/12/1993	NE/Boston 10 @ NY Saints 11
3/20/1993	Detroit 14 @ Buffalo 20
3/21/1993	NY Saints 7 @ NE/Boston 8
3/21/1993	Pittsburgh Bulls 8 @ Philadelphia 9
PLAYOFFS	
3/28/1993	Detroit 5 @ NE/Boston 18
3/28/1993	Baltimore 9 @ NY Saints 10
4/3/1993	NE/Boston 10 @ Buffalo 12

1994 SEASON

4/3/1993

4/10/1993

Date	Game & Score
1/8/1994	Detroit 15 @ Baltimore 8
1/21/1994	Buffalo 17 @ Detroit 16
1/22/1994	Detroit 10 @ NE/Boston 9
1/23/1994	Baltimore 12 @ Buffalo 17
1/23/1994	NY Saints 7 @ Philadelphia 20
1/29/1994	NE/Boston 17 @ Baltimore 11
1/29/1994	Buffalo 18 @ NY Saints 10
2/5/1994	Philadelphia 11 @ Buffalo 15
2/5/1994	NY Saints 8 @ Detroit 11
2/12/1994	NY Saints 11 @ NE/Boston 12
2/13/1994	Baltimore 9 @ Philadelphia 25
2/19/1994	Philadelphia 20 @ Baltimore 10
2/19/1994	NE/Boston 14 @ Buffalo 10
2/26/1994	Philadelphia 4 @ NY Saints 13
2/27/1994	NE/Boston 7 @ Detroit 12
3/4/1994	NE/Boston 14 @ NY Saints 7
3/5/1994	Baltimore 13 @ Detroit 14
3/11/1994	Detroit 6 @ Philadelphia 15
3/12/1994	NY Saints 10 @ Baltimore 12
3/12/1994	Buffalo 14 @ NE/Boston 10
3/19/1994	Buffalo 12 @ Philadelphia 16

NY Saints 9 @ Philadelphia 17

Philadelphia 12 @ Buffalo 13

3/26/1994	Detroit 10 @ Buffalo 18
3/26/1994	Philadelphia 16 @ NE/Boston 10
3/26/1994	Baltimore 11 @ NY Saints 15
PLAYOFFS	
4/9/1994	Detroit 10 @ Buffalo 16

4/ 2/ 1 2 24	
4/10/1994	NY Saints 7 @ Philadelphia 17
4/16/1994	Philadelphia 26 @ Buffalo 15

1995 SEASON

Date	Game & Score
1/7/1995	NE/Boston 16 @ Baltimore 11
1/7/1995	Philadelphia 13 @ Buffalo 17
1/7/1995	NY Saints 8 @ Rochester 12
1/14/1995	Buffalo 11 @ NE/Boston 12
1/14/1995	Philadelphia 11 @ NY Saints 10
1/14/1995	Baltimore 13 @ Rochester 16
1/20/1995	Rochester 17 @ Philadelphia 18
1/27/1995	Baltimore 17 @ NY Saints 15
1/28/1995	NY Saints 7 @ Baltimore 9
1/28/1995	Rochester 9 @ NE/Boston 11
1/28/1995	Buffalo 10 @ Philadelphia 17
2/4/1995	NE/Boston 16 @ Buffalo 13
2/11/1995	Rochester 10 @ Baltimore 14
2/11/1995	Philadelphia 15 @ NE/Boston 10
2/11/1995	Buffalo 16 @ NY Saints 13
2/17/1995	NY Saints 8 @ Philadelphia 11
2/18/1995	NE/Boston 11 @ Rochester 8
2/25/1995	Philadelphia 15 @ Baltimore 10
2/25/1995	Rochester 13 @ Buffalo 8
3/3/1995	NE/Boston 8 @ NY Saints 12
3/4/1995	Baltimore 12 @ Buffalo 23
3/4/1995	NY Saints 12 @ NE/Boston 9
3/5/1995	Buffalo 11 @ Rochester 12
3/11/1995	Baltimore 12 @ Philadelphia 15
PLAYOFFS	
3/25/1995	Philadelphia 19 @ Buffalo 16
2/26/1005	NE/Pastan 9 @ Pachastar 10

 3/26/1995
 NE/Boston 8 @ Rochester 10

 4/8/1995
 Rochester 14 @ Philadelphia 15

1996 SEASON

1770 SEASOI	1
Date	Game & Score
12/30/1995	NE/Boston 11 @ Baltimore 15
1/6/1996	NY Saints 11 @ Rochester 17
1/12/1996	NE/Boston 17 @ Charlotte 4
1/12/1996	Buffalo 15 @ Philadelphia 12
1/13/1996	Philadelphia 17 @ Baltimore 12
1/13/1996	Charlotte 9 @ NE/Boston 19
1/13/1996	Rochester 14 @ NY Saints 15
1/20/1996	Baltimore 16 @ Buffalo 18
1/20/1996	Charlotte 10 @ Rochester 15
1/27/1996	Baltimore 16 @ Charlotte 6
1/27/1996	Rochester 9 @ NE/Boston 12
1/27/1996	NY Saints 8 @ Philadelphia 23
2/2/1996	Rochester 14 @ Philadelphia 17
2/3/1996	NE/Boston 11 @ Buffalo 18
2/3/1996	Philadelphia 15 @ NY Saints 6
2/10/1996	Charlotte 10 @ Baltimore 14
2/10/1996	NY Saints 10 @ NE/Boston 14
2/10/1996	Buffalo 14 @ Rochester 9

2/16/1996 2/17/1996 2/24/1996 2/24/1996 3/2/1996 3/2/1996 3/2/1996 3/9/1996 3/9/1996 3/9/1996 3/16/1996 3/22/1996	NY Saints 20 @ Charlotte 9 Baltimore 11 @ NY Saints 18 Philadelphia 15 @ Rochester 18 Charlotte 6 @ Buffalo 28 NE/Boston 10 @ Philadelphia 12 Buffalo 25 @ Baltimore 17 Philadelphia 14 @ Charlotte 8 NE/Boston 12 @ NY Saints 11 Buffalo 13 @ NE/Boston 12 Charlotte 11 @ Philadelphia 26 Baltimore 17 @ Rochester 18 Rochester 17 @ Buffalo 14 Buffalo 16 @ NY Saints 13 Philadelphia 14 @ Buffalo 12
	e i i i

PLAYOFFS

 4/6/1996
 Rochester 10 @ Buffalo 18

 4/6/1996
 NE/Boston 8 @ Philadelphia 10

 4/12/1996
 Philadelphia 10 @ Buffalo 15

1997 SEASON

Date	Game & Score
1/4/1997	NE/Boston 17 @ Baltimore 11
1/4/1997	Rochester 19 @ Buffalo 17
1/4/1997	Philadelphia 17 @ NY Saints 14
1/11/1997	Philadelphia 12 @ NE/Boston 11
1/11/1997	NY Saints 14 @ Rochester 12
1/18/1997	NE/Boston 13 @ Buffalo 15
1/18/1997	Rochester 12 @ NY Saints 13
1/18/1997	Baltimore 11 @ Philadelphia 16
1/24/1997	NE/Boston 11 @ Rochester 21
1/25/1997	Rochester 18 @ Baltimore 16
1/25/1997	Buffalo 15 @ NE/Boston 16
1/25/1997	NY Saints 9 @ Philadelphia 10
2/7/1997	Buffalo 22 @ Baltimore 15
2/8/1997	NY Saints 14 @ Buffalo 16
2/8/1997	Baltimore 11 @ NE/Boston 10
2/9/1997	Rochester 17 @ Philadelphia 12
2/14/1997	NE/Boston 11 @ Philadelphia 18
2/15/1997	Buffalo 16 @ Rochester 15
2/21/1997	Buffalo 16 @ NY Saints 18
2/22/1997	Philadelphia 10 @ Baltimore 11
3/1/1997	NY Saints 16 @ Baltimore 12
3/1/1997	Rochester 11 @ NE/Boston 12
3/7/1997	Baltimore 13 @ NY Saints 15
3/15/1997	Philadelphia 16 @ Buffalo 8
3/22/1997	NY Saints 8 @ NE/Boston 11
3/22/1997	Buffalo 14 @ Philadelphia 13
3/22/1997	Baltimore 11 @ Rochester 22
3/29/1997	Baltimore 14 @ Buffalo 19
3/29/1997	NE/Boston 8 @ NY Saints 13
3/29/1997	Philadelphia 13 @ Rochester 9
PLAYOFFS	
4/5/1997	NY Saints 10 @ Buffalo 19

NY Saints 10 @ Buffalo 19 Rochester 15 @ Philadelphia 13 Rochester 15 @ Buffalo 12

4/5/1997 4/12/1997



1/22/1999

1/22/1999

1/23/1999

1/23/1999

1/29/1999

1/29/1999

1/30/1999

1/30/1999

2/5/1999

2/5/1999

2/6/1999

2/12/1999

2/19/1999

ALL-TIME RESULTS

1998 SEASON	4
Date	Game & Score
1/3/1998	Syracuse 13 @ Baltimore 23
1/3/1998	Philadelphia 14 @ Buffalo 12
1/3/1998	Rochester 15 @ Ontario 14
1/9/1998	Philadelphia 15 @ NY Saints 8
1/10/1998	Syracuse 12 @ Rochester 17
1/16/1998	Rochester 11 @ NY Saints 9
1/16/1998	Baltimore 12 @ Philadelphia 9
1/17/1998	Ontario 10 @ Baltimore 11
1/17/1998	NY Saints 12 @ Buffalo 16
1/17/1998	Rochester 12 @ Syracuse 14
1/24/1998	NY Saints 11 @ Ontario 13
1/24/1998	Philadelphia 17 @ Syracuse 15
1/30/1998	Baltimore 20 @ Syracuse 11
1/31/1998	Philadelphia 15 @ Baltimore 9
1/31/1998	Syracuse 10 @ NY Saints 23
1/31/1998	Buffalo 6 @ Rochester 15
2/7/1998	Buffalo 9 @ Philadelphia 15
2/7/1998	Ontario 9 @ Rochester 14
2/13/1998	Ontario 10 @ NY Saints 11
2/13/1998	Syracuse 11 @ Philadelphia 14 Buffalo 15 @ Baltimore 20
2/14/1998	Rochester 15 @ Buffalo 16
2/20/1998	Buffalo 15 @ Ontario 17
2/21/1998	NY Saints 17 @ Syracuse 19
2/21/1998 2/28/1998	Rochester 15 @ Baltimore 14
2/28/1998	Buffalo 14 @ NY Saints 13
2/28/1998	Philadelphia 12 @ Ontario 11
3/7/1998	Baltimore 12 @ Buffalo 10
3/7/1998	Syracuse 11 @ Ontario 15
3/13/1998	Baltimore 14 @ Ontario 17
3/14/1998	Ontario 12 @ Buffalo 14
3/14/1998	NY Saints 16 @ Rochester 10
3/21/1998	NY Saints 15 @ Philadelphia 14
3/27/1998	Ontario 22 @ Syracuse 21
3/28/1998	Baltimore 16 @ NY Saints 17
3/28/1998	Rochester 12 @ Philadelphia 13
4/4/1998	NY Saints 15 @ Baltimore 17
4/4/1998	Philadelphia 20 @ Rochester 19
4/4/1998	Buffalo 20 @ Syracuse 16
4/11/1998	Syracuse 10 @ Buffalo 19
4/11/1998	Ontario 15 @ Philadelphia 8
4/11/1998	Baltimore 16 @ Rochester 13
	-
PLAYOFFS	Buffalo 12 @ Philadelphia 17
4/18/1998	Rochester 14 @ Baltimore 15
4/19/1998 4/26/1998	Baltimore 12 @ Philadelphia 16
7/20/1770	(Championship Gm 1)
4/28/1998	Philadelphia 17 @ Baltimore 12
7/20/1770	(Championship Gm 2)
	(championship din 2)
1999 SEASON	u
Date	Game & Score
12/26/1998	NY Saints 12 @ Rochester 11
1/2/1000	

2/19/1999	Philadelphia 7 @ loronto 9
2/26/1999	Rochester 17 @ Syracuse 15
2/26/1999	NY Saints 9 @ Toronto 13
2/27/1999	Buffalo 16 @ Baltimore 15
2/27/1999	Toronto 11 @ Philadelphia 12
	Syracuse 8 @ NY Saints 13
2/28/1999	
3/6/1999	NY Saints 13 @ Buffalo 12
3/6/1999	Syracuse 6 @ Philadelphia 15
3/13/1999	Rochester 20 @ NY Saints 15
3/13/1999	Baltimore 13 @ Philadelphia 16
3/13/1999	Toronto 19 @ Syracuse 12
3/20/1999	Rochester 17 @ Buffalo 11
3/26/1999	Philadelphia 13 @ NY Saints 14
3/26/1999	Syracuse 12 @ Toronto 19
3/27/1999	Toronto 13 @ Buffalo 12
3/27/1999	Baltimore 14 @ Rochester 11
3/27/1999	NY Saints 15 @ Syracuse 14
4/2/1999	Baltimore 15 @ Toronto 16
4/3/1999	Syracuse 17 @ Baltimore 26
4/3/1999	NY Saints 9 @ Philadelphia 10
4/3/1999	Buffalo 13 @ Rochester 15
4/9/1999	Toronto 10 @ NY Saints 9
4/10/1999	Philadelphia 9 @ Rochester 10
4/10/1999	Buffalo 11 @ Syracuse 14
PLAYOFFS	
PLAYOFFS 4/16/1999	Philadelphia 2 @ Toronto 13
4/16/1999	
4/16/1999 4/17/1999	Rochester 14 @ Baltimore 12
4/16/1999	
4/16/1999 4/17/1999	Rochester 14 @ Baltimore 12 Rochester 10 @ Toronto 13
4/16/1999 4/17/1999 4/23/1999	Rochester 14 @ Baltimore 12 Rochester 10 @ Toronto 13
4/16/1999 4/17/1999 4/23/1999 2000 SEASO Date	Rochester 14 @ Baltimore 12 Rochester 10 @ Toronto 13 N Game & Score
4/16/1999 4/17/1999 4/23/1999 2000 SEASO Date 1/7/2000	Rochester 14 @ Baltimore 12 Rochester 10 @ Toronto 13 N Game & Score Albany 11 @ Philadelphia 12
4/16/1999 4/17/1999 4/23/1999 2000 SEASO Date 1/7/2000 1/8/2000	Rochester 14 @ Baltimore 12 Rochester 10 @ Toronto 13 N Game & Score Albany 11 @ Philadelphia 12 Toronto 17 @ Buffalo 14
4/16/1999 4/17/1999 4/23/1999 2000 SEASO Date 1/7/2000 1/8/2000 1/8/2000	Rochester 14 @ Baltimore 12 Rochester 10 @ Toronto 13 N Game & Score Albany 11 @ Philadelphia 12 Toronto 17 @ Buffalo 14 Pittsburgh CrossFire 23 @ NY Saints 12
4/16/1999 4/17/1999 4/23/1999 2000 SEASO Date 1/7/2000 1/8/2000 1/8/2000 1/8/2000	Rochester 14 @ Baltimore 12 Rochester 10 @ Toronto 13 N Game & Score Albany 11 @ Philadelphia 12 Toronto 17 @ Buffalo 14 Pittsburgh CrossFire 23 @ NY Saints 12 Rochester 16 @ Syracuse 6
4/16/1999 4/17/1999 4/23/1999 2000 SEASO Date 1/7/2000 1/8/2000 1/8/2000 1/8/2000 1/14/2000	Rochester 14 @ Baltimore 12 Rochester 10 @ Toronto 13 M Game & Score Albany 11 @ Philadelphia 12 Toronto 17 @ Buffalo 14 Pittsburgh CrossFire 23 @ NY Saints 12 Rochester 16 @ Syracuse 6 Pittsburgh CrossFire 19 @ Albany 21
4/16/1999 4/17/1999 4/23/1999 2000 SEASO Date 1/7/2000 1/8/2000 1/8/2000 1/8/2000 1/14/2000 1/15/2000	Rochester 14 @ Baltimore 12 Rochester 10 @ Toronto 13 N Game & Score Albany 11 @ Philadelphia 12 Toronto 17 @ Buffalo 14 Pittsburgh CrossFire 23 @ NY Saints 12 Rochester 16 @ Syracuse 6 Pittsburgh CrossFire 19 @ Albany 21 Syracuse 13 @ NY Saints 14
4/16/1999 4/17/1999 4/23/1999 2000 SEASO Date 1/7/2000 1/8/2000 1/8/2000 1/8/2000 1/14/2000 1/15/2000 1/15/2000	Rochester 14 @ Baltimore 12 Rochester 10 @ Toronto 13 N Game & Score Albany 11 @ Philadelphia 12 Toronto 17 @ Buffalo 14 Pittsburgh CrossFire 23 @ NY Saints 12 Rochester 16 @ Syracuse 6 Pittsburgh CrossFire 19 @ Albany 21 Syracuse 13 @ NY Saints 14 Pittsburgh CrossFire 14 @ Rochester 18
4/16/1999 4/17/1999 4/23/1999 2000 SEASO Date 1/7/2000 1/8/2000 1/8/2000 1/8/2000 1/14/2000 1/15/2000 1/15/2000 1/21/2000	Rochester 14 @ Baltimore 12 Rochester 10 @ Toronto 13 M Game & Score Albany 11 @ Philadelphia 12 Toronto 17 @ Buffalo 14 Pittsburgh CrossFire 23 @ NY Saints 12 Rochester 16 @ Syracuse 6 Pittsburgh CrossFire 19 @ Albany 21 Syracuse 13 @ NY Saints 14 Pittsburgh CrossFire 14 @ Rochester 18 NY Saints 5 @ Toronto 9
4/16/1999 4/17/1999 4/23/1999 2000 SEASO Date 1/7/2000 1/8/2000 1/8/2000 1/8/2000 1/14/2000 1/15/2000 1/15/2000 1/22/2000	Rochester 14 @ Baltimore 12 Rochester 10 @ Toronto 13 M Game & Score Albany 11 @ Philadelphia 12 Toronto 17 @ Buffalo 14 Pittsburgh CrossFire 23 @ NY Saints 12 Rochester 16 @ Syracuse 6 Pittsburgh CrossFire 19 @ Albany 21 Syracuse 13 @ NY Saints 14 Pittsburgh CrossFire 14 @ Rochester 18 NY Saints 5 @ Toronto 9 Philadelphia 15 @ Pittsburgh CrossFire 16
4/16/1999 4/17/1999 4/23/1999 2000 SEASO Date 1/7/2000 1/8/2000 1/8/2000 1/8/2000 1/14/2000 1/15/2000 1/15/2000 1/22/2000 1/28/2000	Rochester 14 @ Baltimore 12 Rochester 10 @ Toronto 13 N Game & Score Albany 11 @ Philadelphia 12 Toronto 17 @ Buffalo 14 Pittsburgh CrossFire 23 @ NY Saints 12 Rochester 16 @ Syracuse 6 Pittsburgh CrossFire 19 @ Albany 21 Syracuse 13 @ NY Saints 14 Pittsburgh CrossFire 14 @ Rochester 18 NY Saints 5 @ Toronto 9 Philadelphia 15 @ Pittsburgh CrossFire 16 Toronto 11 @ Pittsburgh CrossFire 9
4/16/1999 4/17/1999 4/23/1999 2000 SEASO Date 1/7/2000 1/8/2000 1/8/2000 1/8/2000 1/14/2000 1/15/2000 1/15/2000 1/22/2000	Rochester 14 @ Baltimore 12 Rochester 10 @ Toronto 13 N Game & Score Albany 11 @ Philadelphia 12 Toronto 17 @ Buffalo 14 Pittsburgh CrossFire 23 @ NY Saints 12 Rochester 16 @ Syracuse 6 Pittsburgh CrossFire 19 @ Albany 21 Syracuse 13 @ NY Saints 14 Pittsburgh CrossFire 14 @ Rochester 18 NY Saints 5 @ Toronto 9 Philadelphia 15 @ Pittsburgh CrossFire 16 Toronto 11 @ Pittsburgh CrossFire 9 Syracuse 21 @ Buffalo 22
4/16/1999 4/17/1999 4/23/1999 2000 SEASO Date 1/7/2000 1/8/2000 1/8/2000 1/8/2000 1/14/2000 1/15/2000 1/15/2000 1/22/2000 1/28/2000	Rochester 14 @ Baltimore 12 Rochester 10 @ Toronto 13 N Game & Score Albany 11 @ Philadelphia 12 Toronto 17 @ Buffalo 14 Pittsburgh CrossFire 23 @ NY Saints 12 Rochester 16 @ Syracuse 6 Pittsburgh CrossFire 19 @ Albany 21 Syracuse 13 @ NY Saints 14 Pittsburgh CrossFire 14 @ Rochester 18 NY Saints 5 @ Toronto 9 Philadelphia 15 @ Pittsburgh CrossFire 16 Toronto 11 @ Pittsburgh CrossFire 9 Syracuse 21 @ Buffalo 22 Albany 16 @ NY Saints 17
4/16/1999 4/17/1999 4/23/1999 2000 SEASO Date 1/7/2000 1/8/2000 1/8/2000 1/8/2000 1/14/2000 1/15/2000 1/21/2000 1/22/2000 1/28/2000 1/29/2000	Rochester 14 @ Baltimore 12 Rochester 10 @ Toronto 13 N Game & Score Albany 11 @ Philadelphia 12 Toronto 17 @ Buffalo 14 Pittsburgh CrossFire 23 @ NY Saints 12 Rochester 16 @ Syracuse 6 Pittsburgh CrossFire 19 @ Albany 21 Syracuse 13 @ NY Saints 14 Pittsburgh CrossFire 14 @ Rochester 18 NY Saints 5 @ Toronto 9 Philadelphia 15 @ Pittsburgh CrossFire 16 Toronto 11 @ Pittsburgh CrossFire 9 Syracuse 21 @ Buffalo 22
4/16/1999 4/17/1999 4/23/1999 2000 SEASO Date 1/7/2000 1/8/2000 1/8/2000 1/8/2000 1/14/2000 1/15/2000 1/15/2000 1/22/2000 1/22/2000 1/29/2000 1/29/2000	Rochester 14 @ Baltimore 12 Rochester 10 @ Toronto 13 N Game & Score Albany 11 @ Philadelphia 12 Toronto 17 @ Buffalo 14 Pittsburgh CrossFire 23 @ NY Saints 12 Rochester 16 @ Syracuse 6 Pittsburgh CrossFire 19 @ Albany 21 Syracuse 13 @ NY Saints 14 Pittsburgh CrossFire 14 @ Rochester 18 NY Saints 5 @ Toronto 9 Philadelphia 15 @ Pittsburgh CrossFire 16 Toronto 11 @ Pittsburgh CrossFire 9 Syracuse 21 @ Buffalo 22 Albany 16 @ NY Saints 17
4/16/1999 4/17/1999 4/23/1999 2000 SEASO Date 1/7/2000 1/8/2000 1/8/2000 1/8/2000 1/14/2000 1/15/2000 1/21/2000 1/22/2000 1/29/2000 1/29/2000 1/29/2000	Rochester 14 @ Baltimore 12 Rochester 10 @ Toronto 13 N Game & Score Albany 11 @ Philadelphia 12 Toronto 17 @ Buffalo 14 Pittsburgh CrossFire 23 @ NY Saints 12 Rochester 16 @ Syracuse 6 Pittsburgh CrossFire 19 @ Albany 21 Syracuse 13 @ NY Saints 14 Pittsburgh CrossFire 14 @ Rochester 18 NY Saints 5 @ Toronto 9 Philadelphia 15 @ Pittsburgh CrossFire 16 Toronto 11 @ Pittsburgh CrossFire 9 Syracuse 21 @ Buffalo 22 Albany 16 @ NY Saints 17 Rochester 12 @ Philadelphia 15
4/16/1999 4/17/1999 4/23/1999 2000 SEASO Date 1/7/2000 1/8/2000 1/8/2000 1/8/2000 1/14/2000 1/15/2000 1/15/2000 1/22/2000 1/29/2000 1/29/2000 2/5/2000	Rochester 14 @ Baltimore 12 Rochester 10 @ Toronto 13 N Game & Score Albany 11 @ Philadelphia 12 Toronto 17 @ Buffalo 14 Pittsburgh CrossFire 23 @ NY Saints 12 Rochester 16 @ Syracuse 6 Pittsburgh CrossFire 19 @ Albany 21 Syracuse 13 @ NY Saints 14 Pittsburgh CrossFire 14 @ Rochester 18 NY Saints 5 @ Toronto 9 Philadelphia 15 @ Pittsburgh CrossFire 16 Toronto 11 @ Pittsburgh CrossFire 9 Syracuse 21 @ Buffalo 22 Albany 16 @ NY Saints 17 Rochester 12 @ Philadelphia 15 Albany 17 @ Buffalo 21
4/16/1999 4/17/1999 4/23/1999 2000 SEASO Date 1/7/2000 1/8/2000 1/8/2000 1/8/2000 1/14/2000 1/15/2000 1/15/2000 1/22/2000 1/29/2000 1/29/2000 2/5/2000 2/5/2000	Rochester 14 @ Baltimore 12 Rochester 10 @ Toronto 13 N Game & Score Albany 11 @ Philadelphia 12 Toronto 17 @ Buffalo 14 Pittsburgh CrossFire 23 @ NY Saints 12 Rochester 16 @ Syracuse 6 Pittsburgh CrossFire 19 @ Albany 21 Syracuse 13 @ NY Saints 14 Pittsburgh CrossFire 14 @ Rochester 18 NY Saints 5 @ Toronto 9 Philadelphia 15 @ Pittsburgh CrossFire 16 Toronto 11 @ Pittsburgh CrossFire 9 Syracuse 21 @ Buffalo 22 Albany 16 @ NY Saints 17 Rochester 12 @ Philadelphia 15 Albany 17 @ Buffalo 21 NY Saints 13 @ Philadelphia 15

Rochester 15 @ Philadelphia 12

Buffalo 10 @ Toronto 11

Baltimore 15 @ NY Saints 14

Syracuse 13 @ Rochester 20

Syracuse 16 @ Buffalo 17

Rochester 9 @ Toronto 16

Buffalo 12 @ NY Saints 11

Philadelphia 13 @ Buffalo 11

Baltimore 14 @ Syracuse 15

Toronto 10 @ Rochester 11

NY Saints 15 @ Baltimore 18

Philadelphia 7 @ Toronto 9

Philadelphia 17 @ Baltimore 18

2/11/2000	Philadelphia 17 @ NY Saints 11
2/11/2000	Rochester 10 @ Toronto 11
2/12/2000	Buffalo 14 @ Pittsburgh CrossFire 17
2/13/2000	NY Saints 15 @ Syracuse 13
2/18/2000	Rochester 14 @ Buffalo 18
2/25/2000	NY Saints 15 @ Pittsburgh CrossFire 20
2/26/2000	Pittsburgh CrossFire 14 @ Philadelphia 8
2/26/2000	Albany 17 @ Rochester 15
2/26/2000	Buffalo 18 @ Toronto 12
3/3/2000	Syracuse 10 @ Toronto 15
3/10/2000	Rochester 17 @ Pittsburgh CrossFire 12
3/11/2000	Toronto 7 @ Albany 8
3/11/2000	NY Saints 18 @ Buffalo 19
3/17/2000	NY Saints 6 @ Albany 16
3/18/2000	Buffalo 13 @ Rochester 16
3/18/2000	Philadelphia 17 @ Syracuse 14
3/25/2000	Buffalo 21 @ NY Saints 16
3/25/2000	Toronto 15 @ Philadelphia 13
3/25/2000	Syracuse 9 @ Pittsburgh CrossFire 21
3/31/2000	Rochester 12 @ NY Saints 10
3/31/2000	Albany 17 @ Syracuse 6
3/31/2000	Pittsburgh CrossFire 10 @ Toronto 14
4/1/2000	Philadelphia 11 @ Buffalo 16
4/1/2000	Syracuse 10 @ Rochester 23
4/2/2000	Philadelphia 13 @ Albany 12
4/8/2000	Buffalo 11 @ Philadelphia 22
4/8/2000	Pittsburgh CrossFire 9 @ Syracuse 10
4/8/2000	Albany 8 @ Toronto 17
4/15/2000	Buffalo 15 @ Albany 13
4/15/2000 4/15/2000	Philadelphia 14 @ Rochester 20
4/15/2000	Toronto 25 @ Syracuse 11
PLAYOFFS	
4/21/2000	Rochester 15 @ Buffalo 11
4/22/2000	Philadelphia 10 @ Toronto 14
5/6/2000	Rochester 13 @ Toronto 14
2001 SEASO	
Date	v Game & Score
12/21/2000	Ottawa 7 @ Toronto 17
12/21/2000	Ottawa 7 @ Albany 14
12/29/2000	NY Saints 17 @ Columbus 12
12/30/2000	Philadelphia 17 @ Rochester 16
12/30/2000	Buffalo 20 @ Washington Power 19
12/ 30/ 2000	

1/5/2001	Toronto 16 @ Ottawa 7
1/6/2001	Columbus 10 @ Buffalo 23
1/7/2001	Rochester 16 @ Washington Power 18
1/11/2001	Albany 4 @ Toronto 7
1/12/2001	Rochester 14 @ NY Saints 13
1/12/2001	Ottawa 8 @ Philadelphia 17
1/13/2001	Washington Power 19 @ Columbus 11
1/14/2001	Ottawa 14 @ Washington Power 18
1/19/2001	NY Saints 9 @ Ottawa 8
1/20/2001	Rochester 12 @ Albany 11
1/20/2001	Philadelphia 18 @ Buffalo 26
1/21/2001	Columbus 9 @ Washington Power 7
1/26/2001	Ottawa 10 @ Columbus 11
1/26/2001	Washington Power 16 @ Toronto 13
1/27/2001	Toronto 14 @ Buffalo 13

Toronto 12 @ Washington Power 13

NY Saints 10 @ Albany 11

12/31/2000

1/5/2001

1/2/1999

1/8/1999

1/9/1999

1/9/1999

1/16/1999

Rochester 13 @ Baltimore 20

Buffalo 18 @ Philadelphia 17

Philadelphia 12 @ Syracuse 19

Toronto 10 @ Baltimore 21

Baltimore 22 @ Buffalo 15



1/27/2001	Albany 9 @ Philadelphia 18
1/27/2001	NY Saints 12 @ Rochester 21
2/3/2001	Ottawa 14 @ Buffalo 25
2/3/2001	Toronto 14 @ NY Saints 9
2/3/2001	Rochester 12 @ Philadelphia 14
2/9/2001	Albany 13 @ Ottawa 10
2/9/2001	Philadelphia 11 @ Toronto 17
2/10/2001	Washington Power 21 @ Buffalo 17
2/10/2001	Philadelphia 13 @ NY Saints 12
2/16/2001	Albany 15 @ Columbus 8
2/16/2001	Buffalo 21 @ Ottawa 12
2/17/2001	Toronto 7 @ Rochester 12
2/18/2001	Washington Power 18 @ Albany 15
2/24/2001	Albany 11 @ NY Saints 13
2/24/2001	Buffalo 12 @ Philadelphia 17
2/24/2001	Columbus 6 @ Rochester 18
2/25/2001	NY Saints 9 @ Toronto 10
3/10/2001	Buffalo 22 @ Columbus 19
3/2/2001	Rochester 17 @ Ottawa 11
3/3/2001	NY Saints 18 @ Washington Power 16
3/9/2001	Columbus 8 @ Albany 11
3/10/2001	Columbus 9 @ NY Saints 15
3/10/2001	Toronto 11 @ Philadelphia 7
3/16/2001	Toronto 8 @ Columbus 5
3/17/2001	Albany 13 @ Buffalo 18
3/17/2001	NY Saints 10 @ Philadelphia 14
3/17/2001	Washington Power 11 @ Rochester 13
3/18/2001	Washington Power 17 @ Ottawa 13
3/25/2001	Rochester 10 @ Buffalo 9
3/30/2001	Buffalo 17 @ Albany 14
3/30/2001	Ottawa 15 @ NY Saints 14
3/31/2001	Washington Power 13 @ Philadelphia 14
3/31/2001	Buffalo 12 @ Rochester 19
3/31/2001	Columbus 8 @ Toronto 11
4/1/2001	Philadelphia 19 @ Washington Power 20
4/5/2001	Rochester 4 @ Toronto 11
4/6/2001	Columbus 11 @ Ottawa 8
4/7/2001	Philadelphia 17 @ Columbus 7
4/7/2001	Buffalo 13 @ NY Saints 18
4/7/2001	Albany 7 @ Rochester 14
4/14/2001	Philadelphia 9 @ Albany 4
PLAYOFFS	Destruction 11 on Dhile destruction 12
4/20/2001	Rochester 11 @ Philadelphia 12
4/21/2001	Washington Power 9 @ Toronto 10
4/27/2001	Philadelphia 9 @ Toronto 8

2002 SEASON Det

	-
Date	Game & Score
11/16/2001	New Jersey Storm 16 @ Albany 20
11/17/2001	Vancouver 11 @ Toronto 16
11/18/2001	Vancouver 10 @ Ottawa 13
11/24/2001	Washington Power 15 @ Buffalo 17
11/24/2001	Montreal 32 @ Calgary 17
11/24/2001	Albany 16 @ Rochester 22
11/29/2001	Calgary 16 @ Montreal 23
11/30/2001	NY Saints 14 @ New Jersey Storm 9
12/1/2001	Philadelphia 16 @ Albany 20
12/1/2001	Montreal 18 @ Buffalo 17
12/1/2001	New Jersey Storm 13 @ Columbus 12
12/1/2001	Toronto 12 @ Vancouver 13

12/1/2001	Rochester 12 @ Washington Power 13
12/2/2001	Calgary 17 @ Ottawa 11
12/8/2001	Albany 13 @ New Jersey Storm 5
12/8/2001	Calgary 14 @ NY Saints 20
12/9/2001	Philadelphia 18 @ Vancouver 14
12/14/2001	Columbus 13 @ Calgary 20
12/14/2001	Vancouver 17 @ Montreal 13
12/14/2001	Ottawa 6 @ Toronto 12
12/15/2001	Philadelphia 10 @ Rochester 15
12/15/2001	New Jersey Storm 9 @ Washington Power 21
12/16/2001	Buffalo 16 @ NY Saints 13
12/21/2001	NY Saints 8 @ Albany 20
12/21/2001	New Jersey Storm 11 @ Calgary 20
12/21/2001	Rochester 14 @ Ottawa 10
12/23/2001	New Jersey Storm 10 @ Vancouver 22
12/28/2001	NY Saints 17 @ Columbus 13
12/28/2001	Calgary 14 @ New Jersey Storm 13
12/29/2001	Calgary 13 @ Rochester 14
1/4/2002	Columbus 15 @ Ottawa 11
1/5/2002	Rochester 22 @ Buffalo 11
1/5/2002	Toronto 11 @ Washington Power 12
1/11/2002	Columbus 13 @ Montreal 12
1/12/2002	Rochester 17 @ Albany 14
1/12/2002	Toronto 15 @ Calgary 12
1/12/2002	Philadelphia 18 @ NY Saints 21
1/13/2002	Washington Power 15 @ Columbus 19
1/18/2002	Buffalo 13 @ Calgary 12
1/18/2002	NY Saints 10 @ Philadelphia 11
1/19/2002	Ottawa 17 @ Albany 18
1/19/2002	Columbus 9 @ Rochester 24
1/19/2002	Washington Power 17 @ Vancouver 12
1/20/2002	Philadelphia 17 @ New Jersey Storm 15
1/25/2002	Vancouver 11 @ Columbus 12
1/25/2002	Ottawa 15 @ Montreal 20
1/25/2002	Washington Power 17 @ NY Saints 12
1/25/2002	Buffalo 7 @ Philadelphia 8
1/26/2002	Vancouver 14 @ Buffalo 17
1/26/2002	Rochester 9 @ Toronto 14
1/26/2002	NY Saints 15 @ Washington Power 23
1/27/2002	Albany 12 @ Calgary 7
1/27/2002	Montreal 13 @ Ottawa 9
2/1/2002	Buffalo 7 @ Montreal 10
2/1/2002	Rochester 13 @ Philadelphia 21
2/2/2002	Columbus 8 @ Buffalo 12
2/2/2002	Albany 13 @ NY Saints 8
2/2/2002	Ottawa 10 @ Vancouver 21
2/2/2002	Calgary 15 @ Washington Power 19
2/2/2002	Montreal 12 @ Toronto 17
2/8/2002	Columbus 12 @ Albany 13
2/8/2002	Vancouver 13 @ New Jersey Storm 8
2/9/2002	Albany 11 @ Buffalo 9
2/9/2002	Ottawa 20 @ Calgary 15 Vancouver 13 @ NY Saints 7
2/9/2002	-
2/9/2002	Montreal 10 @ Rochester 13
2/10/2002	Washington Power 14 @ Toronto 17
2/15/2002	Washington Power 8 @ New Jersey Storm 15
2/16/2002	Buffalo 12 @ Columbus 10
2/16/2002	Toronto 15 @ Ottawa 8
2/16/2002	New Jersey Storm 13 @ Philadelphia 11
2/16/2002	NY Saints 8 @ Vancouver 15

2/16/2002	Albany 17 @ Washington Power 9
2/17/2002	Rochester 21 @ Montreal 16
2/22/2002	Philadelphia 14 @ Buffalo 19
2/23/2002	Buffalo 14 @ Albany 15
2/23/2002	Columbus 15 @ Philadelphia 14
2/23/2002	NY Saints 9 @ Rochester 20
2/23/2002	Calgary 13 @ Toronto 14
2/23/2002	Montreal 11 @ Vancouver 16
3/2/2002	Toronto 8 @ Buffalo 7
3/2/2002	Montreal 12 @ Columbus 10
3/2/2002	Ottawa 17 @ Philadelphia 19
3/7/2002	Washington Power 18 @ Ottawa 15
3/8/2002	Toronto 9 @ Montreal 15
3/9/2002	Albany 20 @ Columbus 15
3/9/2002	New Jersey Storm 9 @ NY Saints 15
3/9/2002	Buffalo 7 @ Rochester 12
3/9/2002	Philadelphia 12 @ Washington Power 19
3/15/2002	Albany 14 @ Montreal 13
3/15/2002	NY Saints 7 @ Toronto 21
3/16/2002	Ottawa 12 @ New Jersev Storm 10
3/16/2002	Washington Power 11 @ Philadelphia 12
3/16/2002	Toronto 14 @ Rochester 16
3/16/2002	Calgary 10 @ Vancouver 17
3/22/2002	Rochester 14 @ Columbus 13
3/22/2002	Philadelphia 9 @ Toronto 17
3/23/2002	Vancouver 17 @ Calgary 7
3/23/2002	Columbus 9 @ New Jersey Storm 10
3/23/2002	Ottawa 17 @ NY Saints 16
3/23/2002	Toronto 11 @ Philadelphia 12
3/23/2002	Buffalo 23 @ Washington Power 22
3/24/2002	Montreal 6 @ Albany 14
3/24/2002	New Jersey Storm 12 @ Ottawa 11
PLAYOFFS	
3/30/2002	Washington Power 12 @ Philadelphia 11
3/30/2002	Vancouver 10 @ Rochester 11
4/5/2002	Washington Power 11 @ Toronto 12
4/6/2002	Rochester 10 @ Albany 14
4/13/2002	Toronto 13 @ Albany 12
2003 SEASOI	
Date	Game & Score
12/27/2002	Toronto 13 @ Albany 9
12/27/2002	NY Saints 10 @ Columbus 15
12/28/2002	Calgary 14 @ Ottawa 9
12/28/2002	New Jersey Storm 13 @ Rochester 11
1/2/2003	Albany 10 @ NY Saints 8
1/3/2003	Toronto 12 @ Colorado 13
1/3/2003	Ottawa 13 @ Columbus 14
1/3/2003	Philadelphia 10 @ Vancouver 14
1/4/2003	Albany 10 @ Buffalo 11
1/4/2003	Ottawa 16 @ NY Saints 12
1/5/2003	Columbus 10 @ New Jersey Storm 9

NY Saints 9 @ New Jersey Storm 19

New Jersey Storm 9 @ Calgary 14

Rochester 18 @ Vancouver 11

Columbus 14 @ Albany 13

Toronto 13 @ Calgary 10

Columbus 6 @ Buffalo 15

Colorado 11 @ Ottawa 13

Albany 12 @ Toronto 9

1/10/2003

1/11/2003

1/11/2003

1/11/2003

1/12/2003

1/12/2003

1/17/2003

1/17/2003



2/7/2004

2/7/2004

2/9/2004

2/8/2004

2/13/2004

2/14/2004

2/14/2004

2/14/2004

ALL-TIME RESULTS

4 /4 0 /2 0 0 2	
1/18/2003	Philadelphia 9 @ Colorado 13
1/18/2003	Vancouver 15 @ Rochester 14
1/19/2003	Buffalo 10 @ New Jersey Storm 4
1/23/2003	Toronto 15 @ Ottawa 6
1/24/2003	Calgary 9 @ Columbus 14
1/24/2003	Buffalo 13 @ Toronto 17
1/25/2003	Calgary 17 @ Buffalo 23
1/25/2003	Rochester 18 @ NY Saints 17
1/25/2003	Colorado 11 @ Philadelphia 13
1/31/2003	Vancouver 12 @ Calgary 13
1/31/2003	NY Saints 13 @ Colorado 19
2/1/2003	Buffalo 19 @ Columbus 16
2/1/2003	New Jersey Storm 8 @ Ottawa 12
2/1/2003	Toronto 13 @ Philadelphia 9
2/1/2003	Albany 9 @ Rochester 12
2/2/2003	Rochester 14 @ Albany 13
2/2/2003	Calgary 14 @ Vancouver 11
2/6/2003	Philadelphia 16 @ New Jersey Storm 15
2/6/2003	Colorado 12 @ NY Saints 20
2/7/2003	Columbus 7 @ Calgary 11
2/7/2003	Ottawa 10 @ Toronto 13
2/8/2003	Toronto 8 @ Buffalo 14
2/8/2003	New Jersey Storm 14 @ Colorado 16
2/8/2003	Rochester 12 @ Philadelphia 9
2/14/2003	Calgary 14 @ Colorado 13
2/14/2003	New Jersey Storm 9 @ Columbus 12
2/14/2003	Toronto 12 @ Vancouver 10
2/15/2003	Buffalo 16 @ Albany 11
2/15/2003	Philadelphia 9 @ Ottawa 11
2/15/2003	Columbus 5 @ Rochester 12
2/16/2003	NY Saints 10 @ Buffalo 16
2/21/2003	Colorado 15 @ Albany 19
2/22/2003	New Jersey Storm 14 @ Philadelphia 16
2/22/2003	Rochester 10 @ Toronto 11
2/28/2003	Albany 11 @ New Jersey Storm 8
2/28/2003	Ottawa 7 @ Rochester 13
2/28/2003	Calgary 6 @ Toronto 15
2/28/2003	NY Saints 16 @ Vancouver 18
3/1/2003	Vancouver 12 @ Colorado 18
3/1/2003	Columbus 12 @ Philadelphia 13
3/2/2003	NY Saints 8 @ Calgary 12
3/6/2003	Philadelphia 18 @ NY Saints 17
3/7/2003	Rochester 10 @ Buffalo 12
3/7/2003	Albany 11 @ Columbus 7
3/7/2003	Vancouver 7 @ Toronto 11
3/8/2003	Vancouver 13 @ Ottawa 10
3/8/2003	NY Saints 14 @ Philadelphia 15
3/14/2003	Toronto 10 @ Rochester 13
3/15/2003	NY Saints 8 @ Albany 13
3/15/2003	Ottawa 15 @ New Jersey Storm 16
3/15/2003	Buffalo 12 @ Philadelphia 15
3/16/2003	Colorado 9 @ Vancouver 14
3/21/2003	Ottawa 9 @ Buffalo 12
3/21/2003	Rochester 16 @ Colorado 12
3/21/2003	Philadelphia 9 @ Toronto 12
3/21/2003	Albany 15 @ Vancouver 16
3/22/2003	Buffalo 11 @ Ottawa 9
3/22/2003	Calgary 13 @ Philadelphia 19
3/23/2003	Rochester 11 @ Columbus 10
3/23/2003	Colorado 18 @ New Jersey Storm 17

3/23/2003	Calgary 9 @ NY Saints 10
3/28/2003	Albany 16 @ Colorado 19
3/28/2003	Ottawa 7 @ Vancouver 10
3/29/2003	Buffalo 9 @ Rochester 18
3/30/2003	Ottawa 16 @ Calgary 26
4/4/2003	Philadelphia 13 @ Albany 14
4/4/2003	Columbus 18 @ NY Saints 13
4/5/2003	New Jersey Storm 12 @ Buffalo 19
4/5/2003	Colorado 14 @ Calgary 11
4/5/2003	Vancouver 19 @ Columbus 7
4/11/2003	Buffalo 14 @ Calgary 16
4/12/2003	Vancouver 8 @ Albany 12
4/12/2003	New Jersey Storm 11 @ NY Saints 13
4/12/2003	Columbus 17 @ Ottawa 11
4/12/2003	Philadelphia 10 @ Rochester 12
4/13/2003	Vancouver 18 @ New Jersey Storm 9
4/13/2003	Colorado 13 @ Toronto 10
4/13/2003	
PLAYOFFS	
4/19/2003	Calgary 9 @ Buffalo 16
4/19/2003	Vancouver 12 @ Colorado 15
4/26/2003	Buffalo 13 @ Rochester 16
4/26/2003	Colorado 11 @ Toronto 15
5/3/2003	Toronto 8 @ Rochester 6
2004 SEASO	
Date	Game & Score
12/26/2003	Vancouver 12 @ Arizona 16
12/26/2003 12/27/2003	Vancouver 12 @ Arizona 16 Philadelphia 13 @ Rochester 7
12/26/2003 12/27/2003 1/2/2004	Vancouver 12 @ Arizona 16 Philadelphia 13 @ Rochester 7 San Jose 8 @ Colorado 17
12/26/2003 12/27/2003 1/2/2004 1/3/2004	Vancouver 12 @ Arizona 16 Philadelphia 13 @ Rochester 7 San Jose 8 @ Colorado 17 Rochester 11 @ Buffalo 12
12/26/2003 12/27/2003 1/2/2004	Vancouver 12 @ Arizona 16 Philadelphia 13 @ Rochester 7 San Jose 8 @ Colorado 17 Rochester 11 @ Buffalo 12 Colorado 12 @ Arizona 11
12/26/2003 12/27/2003 1/2/2004 1/3/2004	Vancouver 12 @ Arizona 16 Philadelphia 13 @ Rochester 7 San Jose 8 @ Colorado 17 Rochester 11 @ Buffalo 12 Colorado 12 @ Arizona 11 Calgary 10 @ Vancouver 8
12/26/2003 12/27/2003 1/2/2004 1/3/2004 1/9/2004	Vancouver 12 @ Arizona 16 Philadelphia 13 @ Rochester 7 San Jose 8 @ Colorado 17 Rochester 11 @ Buffalo 12 Colorado 12 @ Arizona 11 Calgary 10 @ Vancouver 8 Arizona 19 @ Anaheim 18
12/26/2003 12/27/2003 1/2/2004 1/3/2004 1/9/2004 1/9/2004	Vancouver 12 @ Arizona 16 Philadelphia 13 @ Rochester 7 San Jose 8 @ Colorado 17 Rochester 11 @ Buffalo 12 Colorado 12 @ Arizona 11 Calgary 10 @ Vancouver 8 Arizona 19 @ Anaheim 18 Philadelphia 16 @ Buffalo 13
12/26/2003 12/27/2003 1/2/2004 1/3/2004 1/9/2004 1/9/2004 1/10/2004	Vancouver 12 @ Arizona 16 Philadelphia 13 @ Rochester 7 San Jose 8 @ Colorado 17 Rochester 11 @ Buffalo 12 Colorado 12 @ Arizona 11 Calgary 10 @ Vancouver 8 Arizona 19 @ Anaheim 18 Philadelphia 16 @ Buffalo 13 Toronto 8 @ Rochester 13
12/26/2003 12/27/2003 1/2/2004 1/3/2004 1/9/2004 1/9/2004 1/10/2004 1/10/2004	Vancouver 12 @ Arizona 16 Philadelphia 13 @ Rochester 7 San Jose 8 @ Colorado 17 Rochester 11 @ Buffalo 12 Colorado 12 @ Arizona 11 Calgary 10 @ Vancouver 8 Arizona 19 @ Anaheim 18 Philadelphia 16 @ Buffalo 13 Toronto 8 @ Rochester 13 Colorado 12 @ San Jose 13
12/26/2003 12/27/2003 1/2/2004 1/3/2004 1/9/2004 1/9/2004 1/10/2004 1/10/2004 1/10/2004	Vancouver 12 @ Arizona 16 Philadelphia 13 @ Rochester 7 San Jose 8 @ Colorado 17 Rochester 11 @ Buffalo 12 Colorado 12 @ Arizona 11 Calgary 10 @ Vancouver 8 Arizona 19 @ Anaheim 18 Philadelphia 16 @ Buffalo 13 Toronto 8 @ Rochester 13 Colorado 12 @ San Jose 13 Calgary 12 @ Toronto 18
12/26/2003 12/27/2003 1/2/2004 1/3/2004 1/9/2004 1/9/2004 1/10/2004 1/10/2004 1/10/2004 1/10/2004	Vancouver 12 @ Arizona 16 Philadelphia 13 @ Rochester 7 San Jose 8 @ Colorado 17 Rochester 11 @ Buffalo 12 Colorado 12 @ Arizona 11 Calgary 10 @ Vancouver 8 Arizona 19 @ Anaheim 18 Philadelphia 16 @ Buffalo 13 Toronto 8 @ Rochester 13 Colorado 12 @ San Jose 13 Calgary 12 @ Toronto 18 Buffalo 15 @ Vancouver 16
12/26/2003 12/27/2003 1/2/2004 1/3/2004 1/9/2004 1/9/2004 1/10/2004 1/10/2004 1/10/2004 1/10/2004 1/16/2004 1/16/2004 1/16/2004	Vancouver 12 @ Arizona 16 Philadelphia 13 @ Rochester 7 San Jose 8 @ Colorado 17 Rochester 11 @ Buffalo 12 Colorado 12 @ Arizona 11 Calgary 10 @ Vancouver 8 Arizona 19 @ Anaheim 18 Philadelphia 16 @ Buffalo 13 Toronto 8 @ Rochester 13 Colorado 12 @ San Jose 13 Calgary 12 @ Toronto 18
12/26/2003 12/27/2003 1/2/2004 1/3/2004 1/9/2004 1/9/2004 1/10/2004 1/10/2004 1/10/2004 1/10/2004 1/16/2004	Vancouver 12 @ Arizona 16 Philadelphia 13 @ Rochester 7 San Jose 8 @ Colorado 17 Rochester 11 @ Buffalo 12 Colorado 12 @ Arizona 11 Calgary 10 @ Vancouver 8 Arizona 19 @ Anaheim 18 Philadelphia 16 @ Buffalo 13 Toronto 8 @ Rochester 13 Colorado 12 @ San Jose 13 Calgary 12 @ Toronto 18 Buffalo 15 @ Vancouver 16 Rochester 17 @ Philadelphia 11 Buffalo 16 @ Anaheim 12
12/26/2003 12/27/2003 1/2/2004 1/3/2004 1/9/2004 1/9/2004 1/10/2004 1/10/2004 1/10/2004 1/10/2004 1/16/2004 1/16/2004 1/16/2004	Vancouver 12 @ Arizona 16 Philadelphia 13 @ Rochester 7 San Jose 8 @ Colorado 17 Rochester 11 @ Buffalo 12 Colorado 12 @ Arizona 11 Calgary 10 @ Vancouver 8 Arizona 19 @ Anaheim 18 Philadelphia 16 @ Buffalo 13 Toronto 8 @ Rochester 13 Colorado 12 @ San Jose 13 Calgary 12 @ Toronto 18 Buffalo 15 @ Vancouver 16 Rochester 17 @ Philadelphia 11
12/26/2003 12/27/2003 1/2/2004 1/3/2004 1/9/2004 1/9/2004 1/10/2004 1/10/2004 1/10/2004 1/10/2004 1/16/2004 1/16/2004 1/17/2004 1/18/2004	Vancouver 12 @ Arizona 16 Philadelphia 13 @ Rochester 7 San Jose 8 @ Colorado 17 Rochester 11 @ Buffalo 12 Colorado 12 @ Arizona 11 Calgary 10 @ Vancouver 8 Arizona 19 @ Anaheim 18 Philadelphia 16 @ Buffalo 13 Toronto 8 @ Rochester 13 Colorado 12 @ San Jose 13 Calgary 12 @ Toronto 18 Buffalo 15 @ Vancouver 16 Rochester 17 @ Philadelphia 11 Buffalo 16 @ Anaheim 12
12/26/2003 12/27/2003 1/2/2004 1/3/2004 1/9/2004 1/9/2004 1/10/2004 1/10/2004 1/10/2004 1/10/2004 1/16/2004 1/16/2004 1/17/2004 1/18/2004	Vancouver 12 @ Arizona 16 Philadelphia 13 @ Rochester 7 San Jose 8 @ Colorado 17 Rochester 11 @ Buffalo 12 Colorado 12 @ Arizona 11 Calgary 10 @ Vancouver 8 Arizona 19 @ Anaheim 18 Philadelphia 16 @ Buffalo 13 Toronto 8 @ Rochester 13 Colorado 12 @ San Jose 13 Calgary 12 @ Toronto 18 Buffalo 15 @ Vancouver 16 Rochester 17 @ Philadelphia 11 Buffalo 16 @ Anaheim 12 Colorado 13 @ Vancouver 12
12/26/2003 12/27/2003 1/2/2004 1/3/2004 1/9/2004 1/9/2004 1/10/2004 1/10/2004 1/10/2004 1/10/2004 1/16/2004 1/16/2004 1/16/2004 1/18/2004 1/18/2004 1/18/2004	Vancouver 12 @ Arizona 16 Philadelphia 13 @ Rochester 7 San Jose 8 @ Colorado 17 Rochester 11 @ Buffalo 12 Colorado 12 @ Arizona 11 Calgary 10 @ Vancouver 8 Arizona 19 @ Anaheim 18 Philadelphia 16 @ Buffalo 13 Toronto 8 @ Rochester 13 Colorado 12 @ San Jose 13 Calgary 12 @ Toronto 18 Buffalo 15 @ Vancouver 16 Rochester 17 @ Philadelphia 11 Buffalo 16 @ Anaheim 12 Colorado 13 @ Vancouver 12 Philadelphia 10 @ San Jose 12
12/26/2003 12/27/2003 1/2/2004 1/3/2004 1/9/2004 1/9/2004 1/10/2004 1/10/2004 1/10/2004 1/10/2004 1/16/2004 1/16/2004 1/16/2004 1/18/2004 1/18/2004 1/23/2004	Vancouver 12 @ Arizona 16 Philadelphia 13 @ Rochester 7 San Jose 8 @ Colorado 17 Rochester 11 @ Buffalo 12 Colorado 12 @ Arizona 11 Calgary 10 @ Vancouver 8 Arizona 19 @ Anaheim 18 Philadelphia 16 @ Buffalo 13 Toronto 8 @ Rochester 13 Colorado 12 @ San Jose 13 Calgary 12 @ Toronto 18 Buffalo 15 @ Vancouver 16 Rochester 17 @ Philadelphia 11 Buffalo 16 @ Anaheim 12 Colorado 13 @ Vancouver 12 Philadelphia 10 @ San Jose 12 Vancouver 12 @ Toronto 17
12/26/2003 12/27/2003 1/2/2004 1/3/2004 1/9/2004 1/9/2004 1/10/2004 1/10/2004 1/10/2004 1/10/2004 1/16/2004 1/16/2004 1/16/2004 1/18/2004 1/18/2004 1/23/2004 1/23/2004 1/25/2004	Vancouver 12 @ Arizona 16 Philadelphia 13 @ Rochester 7 San Jose 8 @ Colorado 17 Rochester 11 @ Buffalo 12 Colorado 12 @ Arizona 11 Calgary 10 @ Vancouver 8 Arizona 19 @ Anaheim 18 Philadelphia 16 @ Buffalo 13 Toronto 8 @ Rochester 13 Colorado 12 @ San Jose 13 Calgary 12 @ Toronto 18 Buffalo 15 @ Vancouver 16 Rochester 17 @ Philadelphia 11 Buffalo 16 @ Anaheim 12 Colorado 13 @ Vancouver 12 Philadelphia 10 @ San Jose 12 Vancouver 12 @ Toronto 17 San Jose 8 @ Anaheim 7 Vancouver 14 @ Calgary 10 Arizona 13 @ Colorado 14
12/26/2003 12/27/2003 1/2/2004 1/3/2004 1/9/2004 1/9/2004 1/10/2004 1/10/2004 1/10/2004 1/10/2004 1/16/2004 1/16/2004 1/16/2004 1/18/2004 1/18/2004 1/23/2004 1/23/2004 1/25/2004	Vancouver 12 @ Arizona 16 Philadelphia 13 @ Rochester 7 San Jose 8 @ Colorado 17 Rochester 11 @ Buffalo 12 Colorado 12 @ Arizona 11 Calgary 10 @ Vancouver 8 Arizona 19 @ Anaheim 18 Philadelphia 16 @ Buffalo 13 Toronto 8 @ Rochester 13 Colorado 12 @ San Jose 13 Calgary 12 @ Toronto 18 Buffalo 15 @ Vancouver 16 Rochester 17 @ Philadelphia 11 Buffalo 16 @ Anaheim 12 Colorado 13 @ Vancouver 12 Philadelphia 10 @ San Jose 12 Vancouver 12 @ Toronto 17 San Jose 8 @ Anaheim 7 Vancouver 14 @ Calgary 10
12/26/2003 12/27/2003 1/2/2004 1/3/2004 1/9/2004 1/9/2004 1/10/2004 1/10/2004 1/10/2004 1/10/2004 1/10/2004 1/10/2004 1/16/2004 1/16/2004 1/16/2004 1/18/2004 1/23/2004 1/25/2004 1/25/2004	Vancouver 12 @ Arizona 16 Philadelphia 13 @ Rochester 7 San Jose 8 @ Colorado 17 Rochester 11 @ Buffalo 12 Colorado 12 @ Arizona 11 Calgary 10 @ Vancouver 8 Arizona 19 @ Anaheim 18 Philadelphia 16 @ Buffalo 13 Toronto 8 @ Rochester 13 Colorado 12 @ San Jose 13 Calgary 12 @ Toronto 18 Buffalo 15 @ Vancouver 16 Rochester 17 @ Philadelphia 11 Buffalo 16 @ Anaheim 12 Colorado 13 @ Vancouver 12 Philadelphia 10 @ San Jose 12 Vancouver 12 @ Toronto 17 San Jose 8 @ Anaheim 7 Vancouver 14 @ Calgary 10 Arizona 13 @ Colorado 14
12/26/2003 12/27/2003 1/2/2004 1/3/2004 1/9/2004 1/9/2004 1/10/2004 1/10/2004 1/10/2004 1/10/2004 1/10/2004 1/16/2004 1/16/2004 1/16/2004 1/18/2004 1/18/2004 1/25/2004 1/25/2004 1/25/2004 1/30/2004	Vancouver 12 @ Arizona 16 Philadelphia 13 @ Rochester 7 San Jose 8 @ Colorado 17 Rochester 11 @ Buffalo 12 Colorado 12 @ Arizona 11 Calgary 10 @ Vancouver 8 Arizona 19 @ Anaheim 18 Philadelphia 16 @ Buffalo 13 Toronto 8 @ Rochester 13 Colorado 12 @ San Jose 13 Calgary 12 @ Toronto 18 Buffalo 15 @ Vancouver 16 Rochester 17 @ Philadelphia 11 Buffalo 16 @ Anaheim 12 Colorado 13 @ Vancouver 12 Philadelphia 10 @ San Jose 12 Vancouver 12 @ Toronto 17 San Jose 8 @ Anaheim 7 Vancouver 14 @ Calgary 10 Arizona 13 @ Colorado 14 San Jose 13 @ Arizona 16
12/26/2003 12/27/2003 1/2/2004 1/3/2004 1/9/2004 1/9/2004 1/10/2004 1/10/2004 1/10/2004 1/10/2004 1/10/2004 1/16/2004 1/16/2004 1/16/2004 1/18/2004 1/18/2004 1/25/2004 1/25/2004 1/25/2004 1/30/2004	Vancouver 12 @ Arizona 16 Philadelphia 13 @ Rochester 7 San Jose 8 @ Colorado 17 Rochester 11 @ Buffalo 12 Colorado 12 @ Arizona 11 Calgary 10 @ Vancouver 8 Arizona 19 @ Anaheim 18 Philadelphia 16 @ Buffalo 13 Toronto 8 @ Rochester 13 Colorado 12 @ San Jose 13 Calgary 12 @ Toronto 18 Buffalo 15 @ Vancouver 16 Rochester 17 @ Philadelphia 11 Buffalo 16 @ Anaheim 12 Colorado 13 @ Vancouver 12 Philadelphia 10 @ San Jose 12 Vancouver 12 @ Toronto 17 San Jose 8 @ Anaheim 7 Vancouver 14 @ Calgary 10 Arizona 13 @ Colorado 14 San Jose 13 @ Arizona 16 Calgary 14 @ Colorado 13
12/26/2003 12/27/2003 1/2/2004 1/3/2004 1/9/2004 1/9/2004 1/10/2004 1/10/2004 1/10/2004 1/10/2004 1/10/2004 1/16/2004 1/16/2004 1/18/2004 1/18/2004 1/25/2004 1/25/2004 1/25/2004 1/30/2004 1/30/2004 1/30/2004	Vancouver 12 @ Arizona 16 Philadelphia 13 @ Rochester 7 San Jose 8 @ Colorado 17 Rochester 11 @ Buffalo 12 Colorado 12 @ Arizona 11 Calgary 10 @ Vancouver 8 Arizona 19 @ Anaheim 18 Philadelphia 16 @ Buffalo 13 Toronto 8 @ Rochester 13 Colorado 12 @ San Jose 13 Calgary 12 @ Toronto 18 Buffalo 15 @ Vancouver 16 Rochester 17 @ Philadelphia 11 Buffalo 16 @ Anaheim 12 Colorado 13 @ Vancouver 12 Philadelphia 10 @ San Jose 12 Vancouver 12 @ Toronto 17 San Jose 8 @ Anaheim 7 Vancouver 14 @ Calgary 10 Arizona 13 @ Colorado 14 San Jose 13 @ Arizona 16 Calgary 14 @ Colorado 13 Arizona 6 @ Calgary 15
12/26/2003 12/27/2003 1/2/2004 1/3/2004 1/9/2004 1/9/2004 1/10/2004 1/10/2004 1/10/2004 1/10/2004 1/10/2004 1/16/2004 1/16/2004 1/16/2004 1/18/2004 1/25/2004 1/25/2004 1/25/2004 1/25/2004 1/30/2004 1/30/2004 1/31/2004	Vancouver 12 @ Arizona 16 Philadelphia 13 @ Rochester 7 San Jose 8 @ Colorado 17 Rochester 11 @ Buffalo 12 Colorado 12 @ Arizona 11 Calgary 10 @ Vancouver 8 Arizona 19 @ Anaheim 18 Philadelphia 16 @ Buffalo 13 Toronto 8 @ Rochester 13 Colorado 12 @ San Jose 13 Calgary 12 @ Toronto 18 Buffalo 15 @ Vancouver 16 Rochester 17 @ Philadelphia 11 Buffalo 16 @ Anaheim 12 Colorado 13 @ Vancouver 12 Philadelphia 10 @ San Jose 12 Vancouver 12 @ Toronto 17 San Jose 8 @ Anaheim 7 Vancouver 14 @ Calgary 10 Arizona 13 @ Colorado 14 San Jose 13 @ Arizona 16 Calgary 14 @ Colorado 13 Arizona 6 @ Calgary 15 Buffalo 18 @ Philadelphia 10

Vancouver 10 @ Colorado 11

Philadelphia 10 @ Toronto 8

San Jose 13 @ Vancouver 11

Calgary 14 @ Anaheim 13

Buffalo 13 @ Toronto 9

Anaheim 11 @ Buffalo 13

Colorado 13 @ Calgary 12 Arizona 12 @ Philadelphia 16

1/7/2005

San Jose 12 @ Calgary 10

2/14/2004 San Jose 9 @ Rochester 10 2/20/2004 San Jose 19 @ Calgary 12 2/20/2004 Toronto 15 @ Vancouver 6 2/21/2004 Anaheim 9 @ Arizona 12 2/21/2004 Buffalo 12 @ Philadelphia 8 2/27/2004 Colorado 13 @ Anaheim 8 2/27/2004 Vancouver 7 @ Calgary 14 2/27/2004 Philadelphia 15 @ Toronto 18 2/28/2004 Anaheim 10 @ Colorado 15 2/28/2004 Toronto 11 @ Philadelphia 10 2/28/2004 Buffalo 12 @ Rochester 13 2/28/2004 Arizona 12 @ San Jose 13 Calgary 14 @ Arizona 4 2/29/2004 3/5/2004 Rochester 10 @ Anaheim 13 3/5/2004 Toronto 13 @ Buffalo 11 3/6/2004 Rochester 4 @ Arizona 14 3/6/2004 Philadelphia 12 @ Colorado 13 3/12/2004 Rochester 9@Toronto 13 Anaheim 6 @ Vancouver 16 3/12/2004 3/13/2004 Vancouver 13 @ Anaheim 12 3/13/2004 Arizona 11 @ Buffalo 13 3/13/2004 Toronto 12 @ Philadelphia 10 3/13/2004 Colorado 18 @ Rochester 12 3/13/2004 Calgary 17 @ San Jose 14 3/19/2004 Colorado 13 @ Arizona 14 3/20/2004 Anaheim 9 @ Philadelphia 14 3/20/2004 Buffalo 12 @ Rochester 13 3/20/2004 Vancouver 11 @ San Jose 15 3/21/2004 Colorado 11 @ Calgary 8 3/26/2004 San Jose 6 @ Colorado 18 3/26/2004 Buffalo 11 @ Toronto 14 3/27/2004 Toronto 15 @ Buffalo 9 3/27/2004 Rochester 8 @ Philadelphia 12 3/27/2004 Anaheim 13 @ San Jose 16 3/28/2004 Calgary 19 @ Vancouver 12 4/2/2004 San Jose 12 @ Anaheim 9 4/2/2004 Toronto 10 @ Calgary 11 4/3/2004 Vancouver 10 @ Arizona 17 4/3/2004 Anaheim 10 @ Colorado 17 4/3/2004 Philadelphia 8 @ Rochester 12 4/3/2004 Calgary 13 @ San Jose 14 4/4/2004 Philadelphia 17 @ Buffalo 15 4/4/2004 Arizona 10 @ Vancouver 13 4/9/2004 Anaheim 11 @ Calgary 19 4/9/2004 Rochester 13 @ Toronto 11 4/10/2004 Arizona 13 @ San Jose 19 **PLAYOFFS** 4/17/2004 Buffalo 13 @ Rochester 9 4/18/2004 Calgary 15 @ San Jose 14 4/24/2004 Calgary 13 @ Colorado 11 4/25/2004 Buffalo 19 @ Toronto 10 5/7/2004 Buffalo 11 @ Calgary 14 2005 SEASON Date Game & Score 1/1/2005 Calgary 7 @ Colorado 12 1/1/2005 Minnesota 12 @ Rochester 11 1/7/2005 Philadelphia 10 @ Arizona 9 1/7/2005 Toronto 15 @ Buffalo 13



1/8/2005	Philadelphia 10 @ Anaheim 13
1/8/2005	Arizona 16 @ Colorado 15
1/8/2005	Calgary 14 @ San Jose 10
1/15/2005	Arizona 9 @ Rochester 8
1/15/2005	Minnesota 15 @ Toronto 19
1/21/2005	San Jose 14 @ Arizona 13
1/21/2005	Buffalo 15 @ Minnesota 10
1/22/2005	Rochester 15 @ Anaheim 11
1/22/2005	Arizona 14 @ Calgary 15
1/22/2005	Buffalo 8 @ Colorado 11
1/22/2005	Minnesota 9 @ San Jose 8
1/28/2005	Anaheim 8 @ Minnesota 7
1/28/2005	Buffalo 15 @ Philadelphia 10
1/28/2005	Rochester 15 @ Toronto 6
1/29/2005	Calgary 13 @ Anaheim 12
1/29/2005	Philadelphia 16 @ Buffalo 20
1/29/2005	Toronto 11 @ Rochester 12
1/29/2005	Colorado 10 @ San Jose 12
2/4/2005	Anaheim 10 @ Arizona 17
2/4/2005	Colorado 16 @ Calgary 18
2/5/2005	San Jose 13 @ Philadelphia 14
2/11/2005	Anaheim 9 @ Buffalo 20
2/11/2005	Toronto 15 @ Minnesota 9
2/12/2005	Philadelphia 15 @ Rochester 16
2/12/2005	Calgary 10 @ Toronto 16
2/12/2005	Arizona 12 @ Colorado 13
2/13/2005	Minnesota 16 @ Arizona 17
	-
2/18/2005	Anaheim 15 @ Calgary 18
2/18/2005	Rochester 14 @ Philadelphia 13
2/18/2005	Colorado 14 @ San Jose 6
2/19/2005	Buffalo 11 @ Rochester 7
2/20/2005	Philadelphia 18 @ Minnesota 17
2/24/2005	San Jose 8 @ Colorado 14
2/25/2005	Philadelphia 14 @ Buffalo 8
2/25/2005	Rochester 9 @ Toronto 15
3/4/2005	Colorado 13 @ Anaheim 12
3/4/2005	Buffalo 14 @ Toronto 12
3/5/2005	Minnesota 8 @ Philadelphia 15
3/11/2005	San Jose 12 @ Arizona 13
3/11/2005	Buffalo 23 @ Minnesota 16
3/12/2005	Rochester 13 @ Philadelphia 12
3/12/2005	Arizona 12 @ San Jose 10
3/13/2005	Toronto 14 @ Anaheim 6
3/13/2005	Calgary 13 @ Colorado 10
3/18/2005	Minnesota 11 @ Buffalo 13
3/18/2005	San Jose 11 @ Calgary 15
3/18/2005	Colorado 12 @ Philadelphia 15
3/18/2005	Arizona 10 @ Toronto 18
3/19/2005	Anaheim 8 @ Colorado 16
3/19/2005	Buffalo 11 @ Rochester 12
3/19/2005	Calgary 11 @ San Jose 10
3/25/2005	Calgary 16 @ Arizona 18 Dechaster 11 @ Minnesota 12
3/25/2005	Rochester 11 @ Minnesota 12
3/25/2005	Anaheim 14 @ San Jose 15
3/26/2005	San Jose 12 @ Anaheim 13
3/26/2005	Toronto 12 @ Buffalo 8
3/26/2005	Minnesota 11 @ Rochester 20
4/1/2005	Rochester 9 @ Buffalo 11
4/1/2005	Colorado 15 @ Minnesota 9
4/1/2005	Calgary 10 @ Toronto 16

4/2/2005	Anaheim 10 @ Colorado 6
4/2/2005	Toronto 17 @ Philadelphia 15
4/3/2005	Arizona 10 @ Calgary 17
4/8/2005	Rochester 8 @ San Jose 7
4/9/2005	Minnesota 12 @ Anaheim 11
4/9/2005	Colorado 12 @ Arizona 15
4/9/2005	Buffalo 14 @ Calgary 9
4/9/2005	Toronto 15 @ Philadelphia 11
4/10/2005	Philadelphia 13 @ Toronto 14
4/15/2005	Arizona 14 @ Anaheim 12
4/15/2005	Philadelphia 12 @ Minnesota 14
4/15/2005	Colorado 12 @ Rochester 13
4/16/2005	Anaheim 11 @ Arizona 10
4/16/2005	San Jose 10 @ Buffalo 13
4/17/2005	Toronto 12 @ Calgary 20
PLAYOFFS	, <u> </u>
4/22/2005	Colorado 13 @ Arizona 16
4/22/2003	Rochester 19 @ Buffalo 14
4/23/2003	Rochester 10 @ Toronto 12
4/29/2005	Arizona 19 @ Calgary 15
4/30/2003 5/14/2005	Arizona 13 @ Toronto 19
J/ 14/200J	
2006 SEASON	
Date	Game & Score
12/30/2005	Philadelphia 13 @ Colorado 11
1/6/2006	San Jose 10 @ Edmonton 9
1/6/2006	Philadelphia 15 @ Minnesota 11
1/7/2006	Rochester 11 @ Colorado 12
1/7/2006	Arizona 14 @ Toronto 13
1/13/2006	Portland 7 @ Arizona 12
1/13/2006	Edmonton 9 @ Calgary 11
1/13/2006	San Jose 7 @ Colorado 9
1/13/2006	Buffalo 13 @ Toronto 11
1/14/2006	Minnesota 13 @ Philadelphia 10
1/14/2006	Toronto 9 @ Rochester 14
1/14/2006	Colorado 7 @ San Jose 10
1/20/2006	Minnesota 12 @ Calgary 8
1/21/2006	Toronto 10 @ Buffalo 13
1/21/2006	Calgary 12 @ Edmonton 9
1/21/2006	Rochester 12 @ Minnesota 6
1/21/2006	Colorado 11 @ Portland 12
1/21/2006	Philadelphia 10 @ San Jose 7
1/27/2006	Calgary 10 @ Arizona 11
1/27/2006	Portland 15 @ San Jose 8
1/27/2006	Edmonton 8 @ Toronto 14
1/28/2006	Calgary 12 @ Portland 8
1/28/2006	Buffalo 10 @ Rochester 11
1/29/2006	Rochester 10 @ Minnesota 9
2/3/2006	Colorado 18 @ Arizona 17
2/3/2006	Minnesota 7 @ Edmonton 6
2/5/2006	Toronto 14 @ Calgary 10
2/10/2006	Portland 6 @ Buffalo 16
2/10/2006	Philadelphia 10 @ Minnesota 11
2/10/2006	Rochester 10 @ Toronto 11
2/11/2006	San Jose 7 @ Colorado 8
2/11/2006	Toronto 13 @ Edmonton 11
2/11/2006	Duffela 0 O Dhiladalahia 10
2/11/2006	Buffalo 9 @ Philadelphia 10

2/11/2006

2/17/2006

2/18/2006

Arizona 14 @ Rochester 16

Edmonton 12 @ Calgary 11

Calgary 13 @ Arizona 7

2/18/2006 Minnesota 9 @ Buffalo 14 2/18/2006 Portland 15 @ Philadelphia 12 2/18/2006 San Jose 13 @ Rochester 12 2/24/2006 Philadelphia 11 @ Toronto 12 3/3/2006 Edmonton 10 @ Colorado 15 3/3/2006 Minnesota 8 @ Toronto 13 3/4/2006 Minnesota 11 @ Buffalo 8 3/4/2006 Arizona 15 @ Edmonton 11 3/4/2006 Toronto 12 @ Philadelphia 14 Rochester 18 @ Portland 16 3/4/2006 3/10/2006 Edmonton 9 @ Arizona 13 3/10/2006 Philadelphia 8 @ Rochester 17 Toronto 10 @ Buffalo 8 3/11/2006 3/11/2006 Colorado 14 @ Calgary 15 3/11/2006 Rochester 12 @ Philadelphia 16 3/11/2006 Arizona 10 @ Portland 12 3/11/2006 Edmonton 11 @ San Jose 12 3/12/2006 Portland 12 @ Colorado 11 3/17/2006 Calgary 16 @ Edmonton 9 Minnesota 14 @ Portland 12 3/17/2006 3/18/2006 Colorado 15 @ Arizona 11 3/18/2006 Buffalo 14 @ Rochester 13 3/18/2006 Calgary 13 @ San Jose 14 3/24/2006 Buffalo 13 @ Minnesota 11 3/25/2006 Rochester 13 @ Buffalo 18 3/25/2006 Colorado 13 @ Edmonton 7 3/25/2006 Arizona 13 @ Philadelphia 12 3/25/2006 San Jose 10 @ Portland 11 3/25/2006 Calgary 11 @ Toronto 9 3/31/2006 Portland 15 @ Edmonton 11 3/31/2006 Buffalo 11 @ San Jose 9 4/1/2006 Buffalo 13 @ Arizona 10 4/1/2006 San Jose 10 @ Calgary 12 4/1/2006 Toronto 9 @ Minnesota 10 4/1/2006 Rochester 7 @ Philadelphia 8 4/2/2006 Arizona 11 @ Colorado 16 4/2/2006 Edmonton 10 @ Portland 14 4/7/2006 Portland 9 @ San Jose 6 Colorado 12 @ Buffalo 14 4/8/2006 4/8/2006 Arizona 12 @ Calgary 14 4/8/2006 Minnesota 9 @ Rochester 10 4/8/2006 Philadelphia 14 @ Toronto 15 4/9/2006 San Jose 8 @ Minnesota 9 4/14/2006 San Jose 13 @ Arizona 16 Philadelphia 7 @ Buffalo 8 4/14/2006 4/14/2006 Calgary 8 @ Colorado 11 4/14/2006 Edmonton 7 @ Portland 11 4/15/2006 Colorado 17 @ Calgary 7 4/15/2006 Portland 13 @ Minnesota 8 4/15/2006 Buffalo 11 @ Philadelphia 14 4/15/2006 Toronto 7 @ Rochester 10 4/15/2006 Arizona 12 @ San Jose 7 **PLAYOFFS** 4/22/2006 Calgary 17 @ Colorado 18

 4/22/2006
 Calgary 17 @ Colorado 18

 4/22/2006
 Arizona 14 @ Portland 11

 4/22/2006
 Toronto 8 @ Rochester 16

 4/23/2006
 Minnesota 10 @ Buffalo 11

 4/29/2006
 Rochester 10 @ Buffalo 15

 4/29/2006
 Arizona 12 @ Colorado 13

 5/13/2006
 Colorado 16 @ Buffalo 9



2007 SEASON	l
Date	Game & Score
12/30/2006	Rochester 15 @ Colorado 20
12/30/2006	Buffalo 10 @ Portland 11
1/5/2007	Colorado 10 @ Arizona 6
1/5/2007	Rochester 14 @ San Jose 11
1/6/2007	New York Titans 12 @ Chicago 15
1/6/2007	Philadelphia 12 @ Edmonton 13
1/12/2007	New York Titans 14 @ Buffalo 16
1/12/2007	San Jose 17 @ Calgary 16
1/13/2007	Buffalo 10 @ Colorado 11
1/13/2007	Calgary 13 @ Edmonton 12
1/13/2007	Chicago 11 @ Minnesota 10
1/13/2007	Portland 14 @ Philadelphia 12
1/13/2007	Toronto 6 @ Rochester 10
1/13/2007	Arizona 14 @ San Jose 11
1/19/2007	Portland 4 @ Arizona 11
1/19/2007	Colorado 16 @ Edmonton 9
1/19/2007	Rochester 10 @ Minnesota 11
1/20/2007	Minnesota 13 @ Buffalo 22
1/20/2007	Colorado 13 @ Calgary 17
1/20/2007	Chicago 9 @ New York Titans 11
1/20/2007	San Jose 8 @ Philadelphia 9
1/20/2007	Arizona 12 @ Portland 9
1/20/2007	Rochester 19 @ Toronto 15
1/25/2007	Portland 11 @ Colorado 15
1/26/2007	Philadelphia 16 @ New York Titans 11
1/26/2007	Chicago 11 @ San Jose 10
1/20/2007	Minnesota 14 @ Calgary 15
1/27/2007	Toronto 9 @ Philadelphia 10
1/27/2007	New York Titans 18 @ Rochester 22
	New York Titans 15 @ Arizona 16
2/2/2007	Toronto 14 @ Buffalo 10
2/2/2007	Minnesota 11 @ Portland 8
2/2/2007	Edmonton 7 @ Colorado 16
2/3/2007	e e e e
2/3/2007	Chicago 8 @ Rochester 13
2/3/2007	Calgary 15 @ San Jose 11
2/3/2007	Buffalo 8 @ Toronto 13
2/10/2007	Philadelphia 10 @ Calgary 7
2/10/2007	Arizona 9 @ Edmonton 11
2/11/2007	Buffalo 12 @ Chicago 11
2/15/2007	Colorado 10 @ Portland 8
2/17/2007	Minnesota 15 @ New York Titans 14
2/17/2007	Buffalo 12 @ Philadelphia 8
2/17/2007	Portland 12 @ Rochester 18
2/18/2007	Edmonton 11 @ Arizona 12
2/18/2007	Calgary 12 @ Colorado 15
2/18/2007	New York Titans 14 @ Minnesota 17
2/18/2007	Chicago 10 @ Toronto 11
2/23/2007	Toronto 12 @ Calgary 9
2/23/2007	Portland 8 @ Edmonton 9
2/24/2007	Philadelphia 12 @ Buffalo 13
2/24/2007	Minnesota 19 @ Chicago 11
2/24/2007	Portland 7 @ Colorado 13
2/24/2007	San Jose 12 @ New York Titans 11
2/24/2007	Arizona 16 @ Rochester 19
2/24/2007	Calgary 17 @ Toronto 13
3/2/2007	Chicago 7 @ Arizona 11
3/2/2007	San Jose 11 @ Edmonton 9
3/3/2007	Toronto 10 @ New York Titans 13

3/3/2007	Rochester 14 @ Philadelphia 13
3/4/2007	Buffalo 16 @ Minnesota 15
3/16/2007	Calgary 10 @ Arizona 14
3/16/2007	Toronto 9 @ Edmonton 12
3/17/2007	Rochester 15 @ Chicago 12
3/17/2007	Buffalo 11 @ New York Titans 8
3/17/2007	Portland 8 @ San Jose 17
3/17/2007	Colorado 13 @ Toronto 12
3/18/2007	Philadelphia 9 @ Minnesota 11
3/23/2007	Toronto 13 @ Minnesota 6
3/24/2007	Colorado 15 @ Buffalo 19
3/24/2007	Arizona 12 @ Calgary 14
3/24/2007	Rochester 21 @ New York Titans 15
3/24/2007	Chicago 11 @ Philadelphia 12
3/24/2007	San Jose 9 @ Portland 7
3/25/2007	New York Titans 8 @ Chicago 12
3/25/2007	Edmonton 7 @ San Jose 14
3/30/2007	Arizona 14 @ Colorado 8
3/30/2007	Calgary 12 @ Portland 13
3/30/2007	Philadelphia 6 @ Toronto 15
3/31/2007	San Jose 9 @ Arizona 10
3/31/2007	Chicago 10 @ Buffalo 15
3/31/2007	Portland 11 @ Calgary 21
3/31/2007	Colorado 11 @ Minnesota 9
3/31/2007	Edmonton 10 @ New York Titans 11
3/31/2007	Philadelphia 10 @ Rochester 12
4/1/2007	Edmonton 8 @ Chicago 6
4/6/2007	Edmonton 13 @ Calgary 12
4/6/2007	San Jose 9 @ Portland 8
4/6/2007	Minnesota 13 @ Toronto 11
4/7/2007	Arizona 5 @ Buffalo 15
4/7/2007	Toronto 13 @ Chicago 15
4/7/2007	New York Titans 8 @ Philadelphia 20
4/7/2007	Minnesota 9 @ Rochester 19
4/7/2007	Edmonton 8 @ San Jose 9
4/12/2007	San Jose 12 @ Colorado 13
4/13/2007	Calgary 12 @ Arizona 11
4/13/2007	Rochester 14 @ Buffalo 10
4/13/2007	Minnesota 11 @ Philadelphia 8
4/13/2007	Edmonton 10 @ Portland 14
4/13/2007	Colorado 10 @ San Jose 11
4/14/2007	Philadelphia 11 @ Chicago 17
4/14/2007	Calgary 17 @ Edmonton 11
4/14/2007	Arizona 15 @ Minnesota 16
4/14/2007	Buffalo 8 @ Rochester 14
4/14/2007	New York Titans 12 @ Toronto 11
PLAYOFFS	
4/20/2007	Toronto 6 @ Rochester 10
., 20, 2007	

4/20/2007	Toronto 6 @ Rochester 10
4/21/2007	Arizona 13 @ Calgary 9
4/21/2007	San Jose 15 @ Colorado 14
4/22/2007	Minnesota 8 @ Buffalo 14
4/27/2007	Buffalo 13 @ Rochester 14
4/28/2007	San Jose 7 @ Arizona 9
5/12/2007	Rochester 13 @ Arizona 11

2008 SEASON	l
Date	Game & Score
12/29/2007	Calgary 9 @ Colorado 10
1/5/2008	Toronto 11 @ Chicago 9
1/11/2008	Rochester 12 @ Buffalo 9
1/11/2008	Minnesota 17 @ Toronto 16
1/12/2008	San Jose 13 @ Calgary 12
1/12/2008	Edmonton 11 @ Colorado 14
1/12/2008	Toronto 4 @ Minnesota 11
1/12/2008	Chicago 11 @ Philadelphia 19
1/12/2008	New York Titans 14 @ Portland 11
1/12/2008	Buffalo 14 @ Rochester 9
1/18/2008	Rochester 14 @ Philadelphia 15
1/19/2008	New York Titans 13 @ Buffalo 17
1/19/2008	Toronto 14 @ Edmonton 9
1/24/2008	Colorado 12 @ Portland 11
1/25/2008	Calgary 16 @ San Jose 13
1/26/2008	Portland 6 @ Calgary 13
1/26/2008	Edmonton 11 @ Chicago 17
1/26/2008	San Jose 6 @ Colorado 11
1/26/2008	Buffalo 14 @ Philadelphia 15
1/26/2008	Minnesota 18 @ Rochester 17
1/26/2008	New York Titans 10 @ Toronto 14
1/31/2008	San Jose 12 @ New York Titans 7
2/2/2008	Portland 11 @ Edmonton 10
2/2/2008	Minnesota 14 @ San Jose 12
2/7/2008	Portland 12 @ Colorado 15
2/8/2008	Buffalo 17 @ Calgary 9
2/8/2008	New York Titans 9 @ Minnesota 16
2/9/2008	Toronto 4 @ Rochester 11
2/9/2008	Chicago 11 @ San Jose 17
2/10/2008	Portland 13 @ Minnesota 14
2/10/2008	Buffalo 9 @ New York Titans 10
2/15/2008	Philadelphia 15 @ Colorado 13
2/15/2008	Buffalo 8 @ Toronto 11
2/16/2008	Minnesota 14 @ Buffalo 16
2/16/2008	New York Titans 14 @ Chicago 9
2/16/2008	Calgary 12 @ Rochester 15
2/17/2008	Edmonton 8 @ Portland 14
2/22/2008	Minnesota 8 @ Philadelphia 17
2/22/2008	Calgary 9 @ Portland 13
2/23/2008	San Jose 11 @ Edmonton 8
2/23/2008	New York Titans 14 @ Rochester 11
2/24/2008	Colorado 9 @ Calgary 12
2/24/2008	Buffalo 13 @ Chicago 8
2/29/2008	New York Titans 12 @ Philadelphia 16
3/1/2008	Philadelphia 12 @ Buffalo 21
3/1/2008	Rochester 18 @ Chicago 8
3/1/2008	Edmonton 9 @ Portland 7
3/1/2008	Calgary 7 @ Toronto 9
3/8/2008	Minnesota 7 @ Buffalo 11
3/8/2008	Portland 12 @ Calgary 15
3/8/2008	San Jose 12 @ Colorado 8
3/14/2008	Colorado 11 @ Calgary 6
3/14/2008	Chicago 9 @ Minnesota 13
3/14/2008	San Jose 13 @ Philadelphia 16
3/14/2008	New York Titans 14 @ Toronto 10
3/15/2008	Rochester 9 @ Edmonton 10
3/20/2008	Colorado 15 @ Portland 16 Edmonton 9 @ Toronto 14
3/21/2008	Eumoniton 9 @ 101011t0 14



3/22/2008	Toronto 13 @ Buffalo 9
3/22/2008	Philadelphia 13 @ New York Titans 20
3/22/2008	Chicago 12 @ Rochester 11
3/22/2008	Calgary 12 @ San Jose 13
3/29/2008	Minnesota 10 @ Chicago 15
3/29/2008	San Jose 5 @ Edmonton 12
3/29/2008	Philadelphia 12 @ Rochester 20
4/3/2008	Rochester 8 @ Colorado 11
4/5/2008	Colorado 11 @ Buffalo 12
4/5/2008	Philadelphia 14 @ Chicago 15
4/5/2008	Calgary 9 @ Edmonton 11
4/5/2008	New York Titans 9 @ Minnesota 12
4/5/2008	San Jose 12 @ Portland 9
4/5/2008	Rochester 9 @ Toronto 6
4/6/2008	Toronto 9 @ Philadelphia 11
4/6/2008	Portland 12 @ San Jose 10
4/11/2008	Philadelphia 13 @ Portland 10
4/12/2008	Edmonton 7 @ Calgary 18
4/12/2008	Philadelphia 14 @ Minnesota 15
4/12/2008	Colorado 10 @ New York Titans 14
4/12/2008	Buffalo 6 @ Rochester 11
4/12/2008	Chicago 13 @ Toronto 12
4/13/2008	Edmonton 6 @ San Jose 14
4/18/2008	Edmonton 4 @ Colorado 15
4/18/2008	Chicago 7 @ New York Titans 14
4/18/2008	Portland 12 @ San Jose 11
4/19/2008	Chicago 9 @ Buffalo 13
4/19/2008	Toronto 11 @ Calgary 12
4/19/2008	Colorado 13 @ Edmonton 8
4/19/2008	Rochester 11 @ Minnesota 8
4/19/2008	New York Titans 11 @ Philadelphia 8
4/25/2008	Chicago 12 @ Minnesota 10
4/26/2008	Portland 10 @ Buffalo 14
4/26/2008	Minnesota 12 @ Chicago 11
4/26/2008	Calgary 12 @ Edmonton 8
4/26/2008	Rochester 11 @ New York Titans 12
4/26/2008	Colorado 6 @ San Jose 11
4/27/2008	Philadelphia 15 @ Toronto 14
PLAYOFFS	
	Philadelphia 12 @ Buffalo 14
5/2/2008 5/3/2008	-
5/3/2008	Calgary 15 @ Colorado 13 New York Titans 11 @ Minnesota 8
	Portland 18 @ San Jose 16
5/4/2008	New York Titans 12 @ Buffalo 19
5/10/2008	*
5/10/2008	Portland 16 @ Calgary 12 Portland 13 @ Buffalo 14
5/17/2008	Portialiu 13 @ Dullalo 14
2009 SEASON	a
Date	Game & Score
1/3/2009	Philadelphia 11 @ Buffalo 15
1/3/2009	Toronto 15 @ New York Titans 14
1/3/2009	Minnesota 11 @ Portland 7
1/9/2009	Colorado 12 @ Portland 10
1/9/2009	Calgary 12 @ San Jose 10
1/10/2009	Edmonton 9 @ Calgary 10
1/10/2009	Dertland 14 @ Celerado 5

1/16/2009	Rochester 6 @ Buffalo 23
1/16/2009	Portland 10 @ Edmonton 11
1/17/2009	New York Titans 13 @ Boston 9
1/17/2009	Calgary 16 @ Toronto 9
1/18/2009	Rochester 6 @ San Jose 16
1/23/2009	Boston 13 @ Philadelphia 11
1/23/2009	Edmonton 10 @ Portland 15
1/24/2009	Philadelphia 7 @ Boston 11
1/24/2009	San Jose 13 @ Calgary 16
1/24/2009	Edmonton 11 @ Colorado 9
1/24/2009	Buffalo 10 @ Minnesota 9
1/24/2009	New York Titans 8 @ Rochester 7
1/29/2009	Buffalo 13 @ Edmonton 8
1/31/2009	Portland 9 @ Boston 8
1/31/2009	New York Titans 8 @ Colorado 12
1/31/2009	Toronto 11 @ Rochester 13
1/31/2009	Edmonton 6 @ San Jose 16
2/6/2009	Minnesota 8 @ Calgary 13
2/6/2009	Buffalo 11 @ Philadelphia 13
2/7/2009	New York Titans 8 @ Boston 9
2/7/2009	Colorado 13 @ Minnesota 8
2/7/2009	San Jose 13 @ Portland 16
2/7/2009	Edmonton 9 @ Toronto 16
2/8/2009	Philadelphia 12 @ New York Titans 15
2/13/2009	Boston 8 @ Philadelphia 4
2/14/2009	Toronto 10 @ Buffalo 25
2/14/2009	Calgary 12 @ Colorado 13
2/15/2009	Rochester 9 @ New York Titans 15
2/20/2009	Boston 16 @ Minnesota 12
2/20/2009	Buffalo 17 @ Toronto 16
2/21/2009	Minnesota 12 @ Philadelphia 13
2/21/2009	New York Titans 7 @ Rochester 15
2/21/2009	Colorado 9 @ San Jose 14
2/22/2009	Boston 11 @ Calgary 10
2/22/2009	Colorado 9 @ Edmonton 10
2/27/2009	Philadelphia 14 @ Edmonton 9
2/27/2009	Minnesota 13 @ Toronto 10
2/28/2009 2/28/2009	San Jose 10 @ Boston 16
2/28/2009	Minnesota 16 @ Buffalo 15
	Calgary 12 @ New York Titans 10 Philadalphia 10 @ Portland 12
2/28/2009 2/28/2009	Philadelphia 10 @ Portland 12 Toronto 10 @ Rochester 18
3/1/2009	San Jose 14 @ New York Titans 15
3/13/2009	Calgary 22 @ Edmonton 10
3/14/2009	Toronto 9 @ Boston 8
3/14/2009	Minnesota 13 @ Philadelphia 12
3/14/2009	Buffalo 14 @ Rochester 15
3/14/2009	Colorado 14 @ San Jose 11
3/21/2009	Portland 4 @ Buffalo 14
3/21/2009	Colorado 10 @ Calgary 13
3/21/2009	Edmonton 10 @ San Jose 11
3/21/2009	Rochester 10 @ Toronto 16
3/22/2009	Minnesota 11 @ Colorado 13
3/27/2009	Toronto 12 @ Calgary 10
3/28/2009	New York Titans 11 @ Buffalo 9
3/28/2009	Toronto 12 @ Edmonton 16
3/28/2009	Calgary 13 @ Minnesota 10
3/28/2009	Colorado 13 @ Philadelphia 17
3/28/2009	Boston 10 @ Rochester 11
3/28/2009	Portland 14 @ San Jose 12
	-

3/29/2009	San Jose 13 @ Portland 8
4/3/2009	Rochester 12 @ Colorado 8
4/3/2009	Portland 10 @ Edmonton 11
4/3/2009	Minnesota 8 @ San Jose 18
4/3/2009	Boston 14 @ Toronto 13
	-
4/4/2009	Buffalo 15 @ Boston 11
4/4/2009	Rochester 9 @ Calgary 12
4/4/2009	Edmonton 7 @ Minnesota 9
4/4/2009	Philadelphia 11 @ New York Titans 7
4/4/2009	Colorado 12 @ Portland 13
4/5/2009	New York Titans 16 @ Philadelphia 13
4/10/2009	Rochester 9 @ Buffalo 13
4/10/2009	Portland 11 @ Calgary 9
4/11/2009	Rochester 5 @ Boston 10
	-
4/11/2009	San Jose 11 @ Colorado 10
4/11/2009	Calgary 14 @ Edmonton 13
4/11/2009	Portland 19 @ Minnesota 14
4/11/2009	Buffalo 9 @ New York Titans 12
4/11/2009	Toronto 14 @ Philadelphia 16
4/17/2009	Edmonton 9 @ Colorado 10
4/17/2009	Calgary 12 @ Portland 9
4/18/2009	Boston 13 @ Buffalo 12
4/18/2009	New York Titans 12 @ Minnesota 10
4/18/2009	Philadelphia 8 @ Rochester 11
4/18/2009	•
4/18/2009	San Jose 11 @ Toronto 15
PLAYOFFS	
5/1/2009	Rochester 10 @ New York Titans 11
5/1/2009	San Jose 20 @ Portland 16
5/2/2009	Boston 8 @ Buffalo 11
5/3/2009	Colorado 8 @ Calgary 15
5,5,2007	
5/9/2009	San Jose 5 @ Calgary 17
5/9/2009 5/9/2009	San Jose 5 @ Calgary 17 Buffalo 3 @ New York Titans 9
5/9/2009	Buffalo 3 @ New York Titans 9
5/9/2009 5/15/2009	Buffalo 3 @ New York Titans 9 New York Titans 10 @ Calgary 12
5/9/2009 5/15/2009 2010 SEASO	Buffalo 3 @ New York Titans 9 New York Titans 10 @ Calgary 12 N
5/9/2009 5/15/2009 2010 SEASO Date	Buffalo 3 @ New York Titans 9 New York Titans 10 @ Calgary 12 N Game & Score
5/9/2009 5/15/2009 2010 SEASO Date 1/8/2010	Buffalo 3 @ New York Titans 9 New York Titans 10 @ Calgary 12 N Game & Score Philadelphia 8 @ Orlando 13
5/9/2009 5/15/2009 2010 SEASOU Date 1/8/2010 1/9/2010	Buffalo 3 @ New York Titans 9 New York Titans 10 @ Calgary 12 N Game & Score Philadelphia 8 @ Orlando 13 Toronto 17 @ Boston 7
5/9/2009 5/15/2009 2010 SEASO Date 1/8/2010 1/9/2010 1/9/2010	Buffalo 3 @ New York Titans 9 New York Titans 10 @ Calgary 12 M Game & Score Philadelphia 8 @ Orlando 13 Toronto 17 @ Boston 7 Buffalo 5 @ Rochester 10
5/9/2009 5/15/2009 2010 SEASOU Date 1/8/2010 1/9/2010 1/9/2010 1/9/2010	Buffalo 3 @ New York Titans 9 New York Titans 10 @ Calgary 12 M Game & Score Philadelphia 8 @ Orlando 13 Toronto 17 @ Boston 7 Buffalo 5 @ Rochester 10 Colorado 8 @ Washington Stealth 17
5/9/2009 5/15/2009 2010 SEASO Date 1/8/2010 1/9/2010 1/9/2010 1/9/2010 1/10/2010	Buffalo 3 @ New York Titans 9 New York Titans 10 @ Calgary 12 M Game & Score Philadelphia 8 @ Orlando 13 Toronto 17 @ Boston 7 Buffalo 5 @ Rochester 10 Colorado 8 @ Washington Stealth 17 Minnesota 7 @ Calgary 12
5/9/2009 5/15/2009 2010 SEASO Date 1/8/2010 1/9/2010 1/9/2010 1/10/2010 1/10/2010 1/15/2010	Buffalo 3 @ New York Titans 9 New York Titans 10 @ Calgary 12
5/9/2009 5/15/2009 2010 SEASO Date 1/8/2010 1/9/2010 1/9/2010 1/9/2010 1/10/2010	Buffalo 3 @ New York Titans 9 New York Titans 10 @ Calgary 12
5/9/2009 5/15/2009 2010 SEASO Date 1/8/2010 1/9/2010 1/9/2010 1/10/2010 1/10/2010 1/15/2010	Buffalo 3 @ New York Titans 9 New York Titans 10 @ Calgary 12
5/9/2009 5/15/2009 Date 1/8/2010 1/9/2010 1/9/2010 1/9/2010 1/10/2010 1/15/2010 1/15/2010	Buffalo 3 @ New York Titans 9 New York Titans 10 @ Calgary 12
5/9/2009 5/15/2009 2010 SEASO Date 1/8/2010 1/9/2010 1/9/2010 1/9/2010 1/10/2010 1/15/2010 1/15/2010 1/15/2010	Buffalo 3 @ New York Titans 9 New York Titans 10 @ Calgary 12 Game & Score Philadelphia 8 @ Orlando 13 Toronto 17 @ Boston 7 Buffalo 5 @ Rochester 10 Colorado 8 @ Washington Stealth 17 Minnesota 7 @ Calgary 12 Calgary 10 @ Minnesota 12 Boston 7 @ Toronto 8 Edmonton 7 @ Washington Stealth 15
5/9/2009 5/15/2009 2010 SEASO Date 1/8/2010 1/9/2010 1/9/2010 1/9/2010 1/10/2010 1/15/2010 1/15/2010 1/15/2010 1/15/2010	Buffalo 3 @ New York Titans 9 New York Titans 10 @ Calgary 12 N Game & Score Philadelphia 8 @ Orlando 13 Toronto 17 @ Boston 7 Buffalo 5 @ Rochester 10 Colorado 8 @ Washington Stealth 17 Minnesota 7 @ Calgary 12 Calgary 10 @ Minnesota 12 Boston 7 @ Toronto 8 Edmonton 7 @ Washington Stealth 15 Rochester 13 @ Buffalo 11 Edmonton 14 @ Colorado 13
5/9/2009 5/15/2009 2010 SEASO Date 1/8/2010 1/9/2010 1/9/2010 1/10/2010 1/15/2010 1/15/2010 1/15/2010 1/16/2010 1/16/2010 1/16/2010	Buffalo 3 @ New York Titans 9 New York Titans 10 @ Calgary 12 N Game & Score Philadelphia 8 @ Orlando 13 Toronto 17 @ Boston 7 Buffalo 5 @ Rochester 10 Colorado 8 @ Washington Stealth 17 Minnesota 7 @ Calgary 12 Calgary 10 @ Minnesota 12 Boston 7 @ Toronto 8 Edmonton 7 @ Washington Stealth 15 Rochester 13 @ Buffalo 11 Edmonton 14 @ Colorado 13 Boston 8 @ Philadelphia 12
5/9/2009 5/15/2009 2010 SEASO Date 1/8/2010 1/9/2010 1/9/2010 1/9/2010 1/10/2010 1/15/2010 1/15/2010 1/15/2010 1/16/2010 1/16/2010 1/16/2010 1/16/2010	Buffalo 3 @ New York Titans 9 New York Titans 10 @ Calgary 12 N Game & Score Philadelphia 8 @ Orlando 13 Toronto 17 @ Boston 7 Buffalo 5 @ Rochester 10 Colorado 8 @ Washington Stealth 17 Minnesota 7 @ Calgary 12 Calgary 10 @ Minnesota 12 Boston 7 @ Toronto 8 Edmonton 7 @ Washington Stealth 15 Rochester 13 @ Buffalo 11 Edmonton 14 @ Colorado 13 Boston 8 @ Philadelphia 12 Colorado 15 @ Minnesota 14
5/9/2009 5/15/2009 2010 SEASO Date 1/8/2010 1/9/2010 1/9/2010 1/9/2010 1/10/2010 1/15/2010 1/15/2010 1/15/2010 1/16/2010 1/16/2010 1/16/2010 1/22/2010	Buffalo 3 @ New York Titans 9 New York Titans 10 @ Calgary 12 N Game & Score Philadelphia 8 @ Orlando 13 Toronto 17 @ Boston 7 Buffalo 5 @ Rochester 10 Colorado 8 @ Washington Stealth 17 Minnesota 7 @ Calgary 12 Calgary 10 @ Minnesota 12 Boston 7 @ Toronto 8 Edmonton 7 @ Washington Stealth 15 Rochester 13 @ Buffalo 11 Edmonton 14 @ Colorado 13 Boston 8 @ Philadelphia 12 Colorado 15 @ Minnesota 14 Buffalo 11 @ Washington Stealth 13
5/9/2009 5/15/2009 2010 SEASO Date 1/8/2010 1/9/2010 1/9/2010 1/9/2010 1/10/2010 1/15/2010 1/15/2010 1/15/2010 1/16/2010 1/16/2010 1/16/2010 1/16/2010 1/22/2010 1/22/2010 1/23/2010	Buffalo 3 @ New York Titans 9 New York Titans 10 @ Calgary 12 N Game & Score Philadelphia 8 @ Orlando 13 Toronto 17 @ Boston 7 Buffalo 5 @ Rochester 10 Colorado 8 @ Washington Stealth 17 Minnesota 7 @ Calgary 12 Calgary 10 @ Minnesota 12 Boston 7 @ Toronto 8 Edmonton 7 @ Washington Stealth 15 Rochester 13 @ Buffalo 11 Edmonton 14 @ Colorado 13 Boston 8 @ Philadelphia 12 Colorado 15 @ Minnesota 14 Buffalo 11 @ Washington Stealth 13 Orlando 9 @ Boston 13
5/9/2009 5/15/2009 2010 SEASO Date 1/8/2010 1/9/2010 1/9/2010 1/9/2010 1/10/2010 1/15/2010 1/15/2010 1/15/2010 1/16/2010 1/16/2010 1/22/2010 1/22/2010 1/23/2010	Buffalo 3 @ New York Titans 9 New York Titans 10 @ Calgary 12 N Game & Score Philadelphia 8 @ Orlando 13 Toronto 17 @ Boston 7 Buffalo 5 @ Rochester 10 Colorado 8 @ Washington Stealth 17 Minnesota 7 @ Calgary 12 Calgary 10 @ Minnesota 12 Boston 7 @ Toronto 8 Edmonton 7 @ Washington Stealth 15 Rochester 13 @ Buffalo 11 Edmonton 14 @ Colorado 13 Boston 8 @ Philadelphia 12 Colorado 15 @ Minnesota 14 Buffalo 11 @ Washington Stealth 13 Orlando 9 @ Boston 13 Washington Stealth 16 @ Calgary 15
5/9/2009 5/15/2009 2010 SEASO Date 1/8/2010 1/9/2010 1/9/2010 1/9/2010 1/10/2010 1/15/2010 1/15/2010 1/16/2010 1/16/2010 1/16/2010 1/22/2010 1/23/2010 1/23/2010	Buffalo 3 @ New York Titans 9 New York Titans 10 @ Calgary 12 N Game & Score Philadelphia 8 @ Orlando 13 Toronto 17 @ Boston 7 Buffalo 5 @ Rochester 10 Colorado 8 @ Washington Stealth 17 Minnesota 7 @ Calgary 12 Calgary 10 @ Minnesota 12 Boston 7 @ Toronto 8 Edmonton 7 @ Washington Stealth 15 Rochester 13 @ Buffalo 11 Edmonton 14 @ Colorado 13 Boston 8 @ Philadelphia 12 Colorado 15 @ Minnesota 14 Buffalo 11 @ Washington Stealth 13 Orlando 9 @ Boston 13 Washington Stealth 16 @ Calgary 15 Buffalo 7 @ Edmonton 11
5/9/2009 5/15/2009 2010 SEASO Date 1/8/2010 1/9/2010 1/9/2010 1/10/2010 1/15/2010 1/15/2010 1/15/2010 1/16/2010 1/16/2010 1/22/2010 1/22/2010 1/23/2010 1/23/2010 1/23/2010	Buffalo 3 @ New York Titans 9 New York Titans 10 @ Calgary 12 N Game & Score Philadelphia 8 @ Orlando 13 Toronto 17 @ Boston 7 Buffalo 5 @ Rochester 10 Colorado 8 @ Washington Stealth 17 Minnesota 7 @ Calgary 12 Calgary 10 @ Minnesota 12 Boston 7 @ Toronto 8 Edmonton 7 @ Vashington Stealth 15 Rochester 13 @ Buffalo 11 Edmonton 14 @ Colorado 13 Boston 8 @ Philadelphia 12 Colorado 15 @ Minnesota 14 Buffalo 11 @ Washington Stealth 13 Orlando 9 @ Boston 13 Washington Stealth 16 @ Calgary 15 Buffalo 7 @ Edmonton 11 Colorado 12 @ Philadelphia 11
5/9/2009 5/15/2009 2010 SEASO Date 1/8/2010 1/9/2010 1/9/2010 1/10/2010 1/15/2010 1/15/2010 1/15/2010 1/16/2010 1/16/2010 1/22/2010 1/22/2010 1/23/2010 1/23/2010 1/23/2010 1/23/2010	Buffalo 3 @ New York Titans 9 New York Titans 10 @ Calgary 12 N Game & Score Philadelphia 8 @ Orlando 13 Toronto 17 @ Boston 7 Buffalo 5 @ Rochester 10 Colorado 8 @ Washington Stealth 17 Minnesota 7 @ Calgary 12 Calgary 10 @ Minnesota 12 Boston 7 @ Toronto 8 Edmonton 7 @ Washington Stealth 15 Rochester 13 @ Buffalo 11 Edmonton 14 @ Colorado 13 Boston 8 @ Philadelphia 12 Colorado 15 @ Minnesota 14 Buffalo 11 @ Washington Stealth 13 Orlando 9 @ Boston 13 Washington Stealth 16 @ Calgary 15 Buffalo 7 @ Edmonton 11 Colorado 12 @ Philadelphia 11 Rochester 3 @ Toronto 17
5/9/2009 5/15/2009 Date 1/8/2010 1/9/2010 1/9/2010 1/9/2010 1/10/2010 1/15/2010 1/15/2010 1/15/2010 1/15/2010 1/16/2010 1/22/2010 1/22/2010 1/23/2010 1/23/2010 1/23/2010 1/23/2010 1/23/2010 1/23/2010	Buffalo 3 @ New York Titans 9 New York Titans 10 @ Calgary 12 N Game & Score Philadelphia 8 @ Orlando 13 Toronto 17 @ Boston 7 Buffalo 5 @ Rochester 10 Colorado 8 @ Washington Stealth 17 Minnesota 7 @ Calgary 12 Calgary 10 @ Minnesota 12 Boston 7 @ Toronto 8 Edmonton 7 @ Vashington Stealth 15 Rochester 13 @ Buffalo 11 Edmonton 14 @ Colorado 13 Boston 8 @ Philadelphia 12 Colorado 15 @ Minnesota 14 Buffalo 11 @ Washington Stealth 13 Orlando 9 @ Boston 13 Washington Stealth 16 @ Calgary 15 Buffalo 7 @ Edmonton 11 Colorado 12 @ Philadelphia 11 Rochester 3 @ Toronto 17 Rochester 8 @ Orlando 13
5/9/2009 5/15/2009 2010 SEASO Date 1/8/2010 1/9/2010 1/9/2010 1/10/2010 1/15/2010 1/15/2010 1/15/2010 1/16/2010 1/16/2010 1/22/2010 1/22/2010 1/23/2010 1/23/2010 1/23/2010 1/23/2010	Buffalo 3 @ New York Titans 9 New York Titans 10 @ Calgary 12 N Game & Score Philadelphia 8 @ Orlando 13 Toronto 17 @ Boston 7 Buffalo 5 @ Rochester 10 Colorado 8 @ Washington Stealth 17 Minnesota 7 @ Calgary 12 Calgary 10 @ Minnesota 12 Boston 7 @ Toronto 8 Edmonton 7 @ Vashington Stealth 15 Rochester 13 @ Buffalo 11 Edmonton 14 @ Colorado 13 Boston 8 @ Philadelphia 12 Colorado 15 @ Minnesota 14 Buffalo 11 @ Washington Stealth 13 Orlando 9 @ Boston 13 Washington Stealth 16 @ Calgary 15 Buffalo 7 @ Edmonton 11 Colorado 12 @ Philadelphia 11 Rochester 3 @ Toronto 17 Rochester 8 @ Orlando 13 Philadelphia 9 @ Boston 11
5/9/2009 5/15/2009 Date 1/8/2010 1/9/2010 1/9/2010 1/9/2010 1/10/2010 1/15/2010 1/15/2010 1/15/2010 1/15/2010 1/16/2010 1/22/2010 1/22/2010 1/23/2010 1/23/2010 1/23/2010 1/23/2010 1/23/2010 1/23/2010	Buffalo 3 @ New York Titans 9 New York Titans 10 @ Calgary 12 N Game & Score Philadelphia 8 @ Orlando 13 Toronto 17 @ Boston 7 Buffalo 5 @ Rochester 10 Colorado 8 @ Washington Stealth 17 Minnesota 7 @ Calgary 12 Calgary 10 @ Minnesota 12 Boston 7 @ Toronto 8 Edmonton 7 @ Vashington Stealth 15 Rochester 13 @ Buffalo 11 Edmonton 14 @ Colorado 13 Boston 8 @ Philadelphia 12 Colorado 15 @ Minnesota 14 Buffalo 11 @ Washington Stealth 13 Orlando 9 @ Boston 13 Washington Stealth 16 @ Calgary 15 Buffalo 7 @ Edmonton 11 Colorado 12 @ Philadelphia 11 Rochester 3 @ Toronto 17 Rochester 8 @ Orlando 13 Philadelphia 9 @ Boston 11 Minnesota 7 @ Buffalo 11
5/9/2009 5/15/2009 Date 1/8/2010 1/9/2010 1/9/2010 1/9/2010 1/10/2010 1/15/2010 1/15/2010 1/15/2010 1/15/2010 1/16/2010 1/22/2010 1/22/2010 1/23/2010 1/23/2010 1/23/2010 1/23/2010 1/23/2010 1/23/2010 1/23/2010 1/23/2010 1/23/2010 1/23/2010 1/23/2010 1/23/2010	Buffalo 3 @ New York Titans 9 New York Titans 10 @ Calgary 12 N Game & Score Philadelphia 8 @ Orlando 13 Toronto 17 @ Boston 7 Buffalo 5 @ Rochester 10 Colorado 8 @ Washington Stealth 17 Minnesota 7 @ Calgary 12 Calgary 10 @ Minnesota 12 Boston 7 @ Toronto 8 Edmonton 7 @ Vashington Stealth 15 Rochester 13 @ Buffalo 11 Edmonton 14 @ Colorado 13 Boston 8 @ Philadelphia 12 Colorado 15 @ Minnesota 14 Buffalo 11 @ Washington Stealth 13 Orlando 9 @ Boston 13 Washington Stealth 16 @ Calgary 15 Buffalo 7 @ Edmonton 11 Colorado 12 @ Philadelphia 11 Rochester 3 @ Toronto 17 Rochester 8 @ Orlando 13 Philadelphia 9 @ Boston 11
5/9/2009 5/15/2009 Date 1/8/2010 1/9/2010 1/9/2010 1/9/2010 1/10/2010 1/15/2010 1/15/2010 1/15/2010 1/15/2010 1/16/2010 1/22/2010 1/22/2010 1/23/2010 1/23/2010 1/23/2010 1/23/2010 1/23/2010 1/23/2010 1/29/2010 1/30/2010 1/30/2010	Buffalo 3 @ New York Titans 9 New York Titans 10 @ Calgary 12 N Game & Score Philadelphia 8 @ Orlando 13 Toronto 17 @ Boston 7 Buffalo 5 @ Rochester 10 Colorado 8 @ Washington Stealth 17 Minnesota 7 @ Calgary 12 Calgary 10 @ Minnesota 12 Boston 7 @ Toronto 8 Edmonton 7 @ Vashington Stealth 15 Rochester 13 @ Buffalo 11 Edmonton 14 @ Colorado 13 Boston 8 @ Philadelphia 12 Colorado 15 @ Minnesota 14 Buffalo 11 @ Washington Stealth 13 Orlando 9 @ Boston 13 Washington Stealth 16 @ Calgary 15 Buffalo 7 @ Edmonton 11 Colorado 12 @ Philadelphia 11 Rochester 3 @ Toronto 17 Rochester 8 @ Orlando 13 Philadelphia 9 @ Boston 11 Minnesota 7 @ Buffalo 11
5/9/2009 5/15/2009 Date 1/8/2010 1/9/2010 1/9/2010 1/9/2010 1/15/2010 1/15/2010 1/15/2010 1/15/2010 1/15/2010 1/16/2010 1/16/2010 1/22/2010 1/22/2010 1/23/2010 1/23/2010 1/23/2010 1/23/2010 1/23/2010 1/30/2010 1/30/2010	Buffalo 3 @ New York Titans 9 New York Titans 10 @ Calgary 12 N Game & Score Philadelphia 8 @ Orlando 13 Toronto 17 @ Boston 7 Buffalo 5 @ Rochester 10 Colorado 8 @ Washington Stealth 17 Minnesota 7 @ Calgary 12 Calgary 10 @ Minnesota 12 Boston 7 @ Toronto 8 Edmonton 7 @ Vashington Stealth 15 Rochester 13 @ Buffalo 11 Edmonton 14 @ Colorado 13 Boston 8 @ Philadelphia 12 Colorado 15 @ Minnesota 14 Buffalo 11 @ Washington Stealth 13 Orlando 9 @ Boston 13 Washington Stealth 16 @ Calgary 15 Buffalo 7 @ Edmonton 11 Colorado 12 @ Philadelphia 11 Rochester 3 @ Toronto 17 Rochester 8 @ Orlando 13 Philadelphia 9 @ Boston 11 Minnesota 7 @ Buffalo 11 Washington Stealth 12 @ Colorado 11

1/10/2009

1/10/2009

1/10/2009

1/10/2009

1/10/2009

Portland 14 @ Colorado 5

Buffalo 8 @ Toronto 6

San Jose 7 @ Minnesota 10

Boston 14 @ New York Titans 19

Philadelphia 16 @ Rochester 13



ALL-TIME RESULTS

2/5/2010	Edmonton 8 @ Calgary 13
2/5/2010	Orlando 12 @ Colorado 5
2/5/2010	Philadelphia 11 @ Toronto 19
2/5/2010	Minnesota 9 @ Washington Stealth 12
2/6/2010	Rochester 8 @ Boston 14
_, .,	•
2/6/2010	Toronto 14@Buffalo 10
2/12/2010	Edmonton 7 @ Toronto 16
2/13/2010	Washington Stealth 12 @ Minnesota 16
2/13/2010	Buffalo 13 @ Philadelphia 11
2/13/2010	Boston 9 @ Rochester 11
2/14/2010	Toronto 8 @ Calgary 10
2/19/2010	Calgary 13 @ Washington Stealth 9
2/20/2010	Colorado 5 @ Minnesota 15
2/20/2010	Boston 12 @ Orlando 11
2/20/2010	Rochester 12 @ Philadelphia 6
2/21/2010	Toronto 13 @ Edmonton 14
2/27/2010	Washington Stealth 9 @ Boston 11
2/27/2010	Philadelphia 15 @ Buffalo 11
2/27/2010	Minnesota 13 @ Colorado 12
2/27/2010	Edmonton 12 @ Rochester 11
2/27/2010	Orlando 16 @ Toronto 12
3/6/2010	Orlando 10 @ Buffalo 12
3/6/2010	Philadelphia 7 @ Calgary 15
3/12/2010	Philadelphia 9 @ Orlando 11
3/12/2010	Buffalo 11 @ Toronto 10
3/12/2010	Buffalo 9 @ Boston 8
	e e e e e e e e e e e e e e e e e e e
3/13/2010	Washington Stealth 12 @ Calgary 11
3/13/2010	Edmonton 13 @ Colorado 9
3/13/2010	Minnesota 11 @ Philadelphia 20
3/13/2010	Orlando 9 @ Rochester 4
3/20/2010	Boston 12 @ Edmonton 5
3/20/2010	Calgary 13 @ Orlando 6
3/26/2010	Minnesota 17 @ Calgary 13
3/26/2010	Washington Stealth 15 @ Colorado 14
3/27/2010	Minnesota 14 @ Edmonton 16
3/27/2010	Toronto 8 @ Orlando 10
3/27/2010	Boston 7 @ Philadelphia 13
3/27/2010	Buffalo 14 @ Rochester 7
	Colorado 9 @ Washington Stealth 12
3/27/2010	
4/2/2010	Washington Stealth 13 @ Edmonton 14
4/2/2010	Calgary 8 @ Toronto 9
4/3/2010	Orlando 13 @ Boston 10
4/3/2010	Colorado 12 @ Buffalo 11
4/3/2010	Edmonton 13 @ Minnesota 12
4/3/2010	Toronto 13 @ Philadelphia 6
4/3/2010	Calgary 11 @ Rochester 9
4/9/2010	Colorado 14 @ Edmonton 10
4/9/2010	Rochester 12 @ Minnesota 11
4/10/2010	Minnesota 8 @ Boston 13
4/10/2010	Toronto 10 @ Buffalo 13
4/10/2010	Colorado 11 @ Calgary 12
	Washington Stealth 17 @ Orlando 7
4/10/2010	
4/10/2010	Philadelphia 12 @ Rochester 15
4/16/2010	Boston 9 @ Colorado 7
4/16/2010	Calgary 15 @ Edmonton 14
4/16/2010	Buffalo 7 @ Orlando 9
4/16/2010	Rochester 7 @ Toronto 15
4/17/2010	Philadelphia 13 @ Minnesota 12
4/17/2010	Edmonton 14 @ Washington Stealth 13
4/23/2010	Calgary 11 @ Colorado 10

4/23/2010 4/24/2010 4/24/2010	Orlando 11 @ Philadelphia 5 Boston 10 @ Buffalo 13 Orlando 12 @ Minnesota 11
4/24/2010	Rochester 9 @ Washington Stealth 14
PLAYOFFS	
5/1/2010	Edmonton 11 @ Calgary 7
5/1/2010	Boston 11 @ Orlando 12
5/1/2010	Buffalo 11 @ Toronto 13
5/1/2010	Minnesota 10 @ Washington Stealth 14
5/8/2010	Toronto 15 @ Orlando 10
5/8/2010	Edmonton 11 @ Washington Stealth 12
5/15/2010	Toronto 11 @ Washington Stealth 15
2011 SEASON	
Date	Game & Score
1/8/2011	Buffalo 9 @ Calgary 10

Putt	dunic a score
1/8/2011	Buffalo 9 @ Calgary 10
1/8/2011	Washington Stealth 11 @ Colorado 10
1/8/2011	Rochester 11 @ Minnesota 10
1/8/2011	Boston 10 @ Philadelphia 6
1/8/2011	Edmonton 7 @ Toronto 13
1/9/2011	Calgary 13 @ Washington Stealth 11
1/14/2011	Minnesota 16 @ Washington Stealth 8
1/15/2011	Edmonton 7 @ Boston 10
1/15/2011	Colorado 8 @ Calgary 7
1/15/2011	Buffalo 9 @ Philadelphia 6
1/15/2011	Toronto 12 @ Rochester 9
1/21/2011	Boston 14 @ Toronto 15
1/22/2011	Rochester 11 @ Boston 10
1/22/2011	Toronto 14 @ Buffalo 15
1/22/2011	Washington Stealth 19 @ Calgary 14
1/22/2011	Philadelphia 11 @ Colorado 10
1/22/2011	Edmonton 8 @ Minnesota 9
1/28/2011	Philadelphia 11 @ Boston 5
1/28/2011	Calgary 15 @ Edmonton 11
1/29/2011	Edmonton 11 @ Calgary 12
1/29/2011	Washington Stealth 10 @ Minnesota 11
1/29/2011	Colorado 11 @ Philadelphia 12
1/29/2011	Boston 16 @ Rochester 7
1/29/2011	Buffalo 5 @ Toronto 8
2/4/2011	Minnesota 12 @ Buffalo 15
2/5/2011	Toronto 7 @ Boston 9
2/5/2011	Washington Stealth 10 @ Colorado 8
2/5/2011	Philadelphia 6 @ Rochester 11
2/11/2011	Washington Stealth 12 @ Edmonton 14
2/12/2011	Colorado 6 @ Boston 11
2/12/2011	Buffalo 16 @ Philadelphia 7
2/12/2011	Minnesota 10 @ Rochester 12
2/12/2011	Calgary 8 @ Toronto 9
2/12/2011	Edmonton 15 @ Washington Stealth 14
2/18/2011	Rochester 5 @ Toronto 10
2/18/2011	Colorado 7 @ Washington Stealth 20
2/19/2011	Philadelphia 10 @ Buffalo 9
2/19/2011	Boston 14 @ Minnesota 11
2/19/2011	Toronto 13 @ Rochester 6
2/20/2011	Minnesota 12 @ Colorado 10
2/20/2011	Calgary 12 @ Edmonton 11
2/26/2011	Toronto 16 @ Philadelphia 13
2/26/2011	Edmonton 9 @ Rochester 13
3/4/2011	Minnesota 11 @ Colorado 10
3/4/2011	Philadelphia 10 @ Toronto 15

3/5/2011	Rochester 8 @ Buffalo 11
3/5/2011	Washington Stealth 18 @ Edmonton 10
3/5/2011	Calgary 13 @ Philadelphia 7
3/6/2011	Buffalo 9 @ Boston 8
3/12/2011	Boston 10 @ Buffalo 12
3/13/2011	Calgary 17 @ Washington Stealth 13
3/19/2011	Edmonton 14 @ Calgary 19
3/25/2011	Toronto 9 @ Calgary 14
3/25/2011	Minnesota 13 @ Edmonton 14
3/25/2011	Boston 8 @ Washington Stealth 9
3/26/2011	Boston 8 @ Colorado 9
3/26/2011	Philadelphia 10 @ Rochester 13
3/27/2011	Buffalo 12 @ Minnesota 9
4/1/2011	Minnesota 12 @ Calgary 15
4/1/2011	Colorado 10 @ Edmonton 14
4/1/2011	Washington Stealth 12 @ Toronto 13
4/2/2011	Rochester 19 @ Boston 8
4/2/2011	Washington Stealth 10 @ Buffalo 9
4/2/2011	Edmonton 6 @ Colorado 7
4/2/2011	Calgary 8 @ Minnesota 13
4/2/2011	Toronto 11 @ Philadelphia 12
4/8/2011	Colorado 13 @ Calgary 14
4/8/2011	Buffalo 11 @ Toronto 8
4/9/2011	Philadelphia 7 @ Boston 9
4/9/2011	Colorado 13 @ Edmonton 6
4/9/2011	Buffalo 9 @ Rochester 8
4/9/2011	Minnesota 15 @ Washington Stealth 16
4/10/2011	Rochester 10 @ Philadelphia 6
4/15/2011	Calgary 7 @ Colorado 11
4/16/2011	Boston 16 @ Buffalo 9
4/16/2011	Toronto 14 @ Edmonton 18
4/16/2011	Philadelphia 9 @ Minnesota 11
4/16/2011	Rochester 18 @ Washington Stealth 10
4/23/2011	Rochester 15 @ Buffalo 9
4/23/2011	Colorado 8 @ Minnesota 12
PLAYOFFS	
4/30/2011	Boston 10 @ Buffalo 11
4/30/2011	Colorado 6 @ Calgary 10
4/30/2011	Washington Stealth 14 @ Minnesota 8
5/1/2011	Rochester 8 @ Toronto 10
5/7/2011	Toronto 12 @ Buffalo 11
5/7/2011	Washington Stealth 10 @ Calgary 8
5/15/2011	Washington Stealth 7 @ Toronto 8
5, 15, 2011	Tushington stearth y @ foronto o
2012 SEASO	N
Date	Game & Score
1/8/2012	Calgary 12 @ Toronto 9
1/14/2012	Toronto 10 @ Buffalo 14
1/14/2012	Minnesota 14 @ Colorado 20
1/14/2012	Rochester 22 @ Philadelphia 12
1/1//2012	Calgary 12 @ Washington Stoalth 10

Calgary 13 @ Washington Stealth 10

Washington Stealth 9 @ Philadelphia 10

Colorado 13 @ Edmonton 12

Colorado 13 @ Calgary 12

Buffalo 12 @ Rochester 9

Philadelphia 13 @ Buffalo 10

Rochester 11 @ Toronto 13

Buffalo 11 @ Minnesota 19

Toronto 14 @ Calgary 13 Rochester 11 @ Colorado 14

1/14/2012

1/20/2012

1/21/2012

1/21/2012 1/21/2012

1/27/2012

1/27/2012

1/28/2012

1/28/2012 1/28/2012



1/28/2012	Edmonton 16 @ Washington Stealth 5
2/4/2012	Washington Stealth 11 @ Buffalo 10
2/4/2012	Edmonton 7 @ Colorado 11
2/4/2012	Toronto 15 @ Philadelphia 6
2/4/2012	Minnesota 14 @ Rochester 16
2/10/2012	Edmonton 9 @ Minnesota 10
2/10/2012	Calgary 12 @ Washington Stealth 11
2/12/2012	Rochester 6 @ Minnesota 9
2/12/2012	Buffalo 13 @ Philadelphia 14
2/12/2012	
2/18/2012	Edmonton 8 @ Calgary 12 Colorado 12 @ Minnesota 7
2/18/2012	Washington Stealth 12 @ Rochester 15
_, ,	
2/18/2012	Philadelphia 14 @ Toronto 8
2/24/2012	Calgary 21 @ Colorado 10
2/24/2012	Philadelphia 10 @ Edmonton 12
2/24/2012	Rochester 12 @ Toronto 16
2/24/2012	Minnesota 15 @ Washington Stealth 7
3/3/2012	Colorado 16 @ Buffalo 13
3/3/2012	Minnesota 15 @ Calgary 11
3/3/2012	Rochester 11 @ Philadelphia 8
3/3/2012	Washington Stealth 14 @ Toronto 9
3/9/2012	Calgary 13 @ Edmonton 10
3/9/2012	Philadelphia 12 @ Toronto 10
3/10/2012	Edmonton 9 @ Calgary 16
3/10/2012	Washington Stealth 11 @ Colorado 13
3/10/2012	Buffalo 10 @ Rochester 13
3/11/2012	Colorado 8 @ Washington Stealth 11
3/16/2012	Buffalo 21 @ Toronto 14
3/17/2012	Minnesota 10 @ Buffalo 13
3/17/2012	Edmonton 15 @ Philadelphia 16
3/23/2012	Philadelphia 13 @ Colorado 12
3/24/2012	Buffalo 6 @ Calgary 17
3/24/2012	Washington Stealth 9 @ Edmonton 10
3/24/2012	Toronto 13 @ Rochester 7
3/25/2012	Colorado 16 @ Philadelphia 15
3/25/2012	Minnesota 13 @ Washington Stealth 20
3/30/2012	Calgary 15 @ Minnesota 10
3/31/2012	Toronto 15 @ Buffalo 9
3/31/2012	Washington Stealth 11 @ Calgary 13
3/31/2012	Minnesota 8 @ Edmonton 9
3/31/2012	Colorado 16 @ Rochester 12
4/6/2012	Rochester 14 @ Calgary 15
4/6/2012	Minnesota 13 @ Philadelphia 9
4/7/2012	Philadelphia 7 @ Buffalo 17
	Edmonton 8 @ Toronto 12
4/7/2012	Toronto 12 @ Colorado 19
4/14/2012	Buffalo 8 @ Edmonton 11
4/14/2012	
4/14/2012	Washington Stealth 9 @ Minnesota 14
4/14/2012	Calgary 12 @ Rochester 14
4/20/2012	Edmonton 14 @ Colorado 11
4/20/2012	Toronto 16 @ Washington Stealth 13
4/21/2012	Rochester 9 @ Buffalo 14
4/21/2012	Calgary 9 @ Edmonton 6
4/21/2012	Philadelphia 10 @ Minnesota 15
4/28/2012	Toronto 12 @ Edmonton 11
4/28/2012	Colorado 13 @ Minnesota 16
4/28/2012	Philadelphia 7 @ Rochester 9
4/28/2012	Buffalo 17 @ Washington Stealth 16

PLAYOFFS

Philadelphia 13 @ Rochester 14
Edmonton 19 @ Calgary 11
Minnesota 14 @ Colorado 10
Buffalo 6 @ Toronto 7
Edmonton 15 @ Minnesota 3
Rochester 17 @ Toronto 13
Edmonton 6 @ Rochester 9

2013 SEASON

Date	Game & Score
1/5/2013	Rochester 12 @ Washington Stealth 13
1/11/2013	Buffalo 8 @ Philadelphia 13
1/12/2013	Minnesota 12 @ Buffalo 13
1/12/2013	Toronto 13 @ Calgary 11
1/12/2013	Washington Stealth 17 @ Colorado 13
1/13/2013	Toronto 10 @ Edmonton 9
1/19/2013	Philadelphia 8 @ Toronto 7
1/19/2013	Buffalo 14 @ Rochester 13
1/19/2013	Colorado 13 @ Calgary 12
1/20/2013	Edmonton 18 @ Washington Stealth 10
1/25/2013	Minnesota 12 @ Toronto 13
1/25/2013	Calgary 19 @ Colorado 12
1/25/2013	Washington Stealth 12 @ Edmonton 10
1/26/2013	Philadelphia 13 @ Buffalo 14
1/26/2013	Toronto 11 @ Rochester 7
1/26/2013	Washington Stealth 14 @ Minnesota 15
1/27/2013	Calgary 16 @ Philadelphia 8
2/2/2013	Toronto 14 @ Buffalo 12
2/2/2013	Washington Stealth 6 @ Rochester 7
2/2/2013	Minnesota 9 @ Colorado 15
2/2/2013	Calgary 18 @ Edmonton 15
2/8/2013	Rochester 20 @ Philadelphia 10
2/8/2013	Toronto 12 @ Minnesota 13
2/9/2013	Rochester 15 @ Buffalo 7
2/9/2013	Edmonton 8 @ Calgary 9
2/9/2013	Colorado 6 @ Washington Stealth 13
2/15/2013	Calgary 12 @ Toronto 17
2/15/2013	Washington Stealth 10 @ Edmonton 15
2/16/2013	Calgary 17 @ Minnesota 16
2/16/2013	Buffalo 10 @ Rochester 6
2/16/2013	Edmonton 14 @ Colorado 7
2/22/2013	Minnesota 13 @ Edmonton 8
2/23/2013	Philadelphia 10 @ Rochester 8
2/23/2013	Calgary 14 @ Washington Stealth 16
2/24/2013	Edmonton 14 @ Minnesota 9
2/24/2013	Colorado 12 @ Philadelphia 14
2/28/2013	Buffalo 15 @ Toronto 13
3/1/2013	Philadelphia 11 @ Buffalo 10
3/2/2013	Edmonton 18 @ Calgary 13
3/2/2013	Rochester 12 @ Colorado 11
3/3/2013	Minnesota 8 @ Washington Stealth 11
3/8/2013	Colorado 10 @ Toronto 14
3/8/2013	Minnesota 15 @ Calgary 19
3/9/2013	Colorado 12 @ Buffalo 6
3/9/2013	Washington Stealth 16 @ Philadelphia 10
3/16/2013	Toronto 13 @ Philadelphia 8
3/16/2013	Edmonton 11 @ Rochester 9
3/16/2013	Washington Stealth 5 @ Minnesota 12
3/16/2013	Buffalo 13 @ Colorado 16

3/23/2013	Edmonton 14 @ Buffalo 7
3/23/2013	Colorado 11 @ Calgary 12
3/24/2013	Edmonton 17 @ Toronto 12
3/29/2013	Buffalo 11 @ Toronto 18
3/29/2013	Philadelphia 11 @ Minnesota 20
3/30/2013	Toronto 8 @ Rochester 12
3/30/2013	Philadelphia 9 @ Colorado 10
3/30/2013	Calgary 13 @ Washington Stealth 11
4/6/2013	Philadelphia 7 @ Rochester 14
4/6/2013	Buffalo 7 @ Minnesota 21
4/6/2013	Washington Stealth 12 @ Calgary 11
4/6/2013	Colorado 9 @ Edmonton 7
4/7/2013	Rochester 9 @ Toronto 10
4/7/2013	Minnesota 13 @ Philadelphia 15
4/13/2013	Toronto 9 @ Philadelphia 10
4/13/2013	Rochester 15 @ Calgary 14
4/13/2013	Minnesota 17 @ Colorado 12
4/13/2013	Buffalo 15 @ Washington Stealth 10
4/14/2013	Rochester 10 @ Edmonton 14
4/20/2013	Rochester 10 @ Buffalo 9
4/20/2013	Colorado 16 @ Minnesota 14
4/20/2013	Calgary 12 @ Edmonton 11
4/20/2013	Philadelphia 13 @ Washington Stealth 17

PLAYOFFS

4/27/2013	Colorado 10 @ Calgary 15
4/27/2013	Philadelphia 8 @ Rochester 10
4/27/2013	Edmonton 11 @ Washington Stealth 12
4/28/2013	Minnesota 20 @ Toronto 11
5/4/2013	Washington Stealth 14 @ Calgary 13
5/4/2013	Minnesota 10 @ Rochester 12
5/11/2013	Rochester 11 @ Washington Stealth 10



FIRST ROUND DRAFT HISTORY

Player

Plaver

Mark Matthews

Brock Sorensen

Shayne Jackson

Dhane Smith

Joe Resetarits

Curtis Knight

Colton Clark

Alex Crepinsek

Player

David Brock

Matthew Dinsda

Kiel Matisz

2013 FIRST ROUND

- Team No. 1. Minnesota Swarm 2. Minnesota Swarm Colorado Mammoth 3.
- 4 Minnesota Swarm 5. Edmonton Rush
- 6. Calgary Roughnecks
- 7. Minnesota Swarm
- 8 Vancouver Stealth 9. Toronto Rock

2012 FIRST ROUND

- No. Team Edmonton Rush 1
- Minnesota Swarm 2 3 Minnesota Swarm
- 4 Minnesota Swarm
- 5 **Buffalo Bandits**
- 6 Calgary Roughnecks
- Calgary Roughnecks 8 Edmonton Rush
- 9 Colorado Mammoth
- 10 Minnesota Swarm

2011 FIRST ROUND

- No. Team Philadelphia Wings 1
- 2 Rochester Knighthawks
- 3 Colorado Mammoth Minnesota Swarm 4
- 5 Rochester Knighthawks
- 6 Minnesota Swarm
- Calgary Roughnecks 7
- 8 Colorado Mammoth

2010 FIRST ROUND

- No. Team
- Rochester Knighthawks 1 Boston Blazers 2
- Calgary Roughnecks 3
- 4 Minnesota Swarm
- Rochester Knighthawks 5
- Calgary Roughnecks 6
- Boston Blazers
- 8 Calgary Roughnecks
- 9 **Buffalo Bandits**
- 10 Rochester Knighthawks

From Logan Schuss Ohio State University Jason Noble Cornell University Dillon Ward Bellarmine University Cameron Flint University of Denve Robert Church Drexel University Tor Reinholdt Limestone College Scott Iones UMBC Cody Bremner Cornell University Hobart College Ethan O'Connor

	From
	University of Denver
	Ohio State University
	Robert Morris University
	Limestone College
	Kitchener, ON
	University of Albany
le	Coquitlam, BC
	Whitby, ON
	Bellarmine University
	RIT

Player	From
Kevin Crowley	Stony Brook
Stephen Keogh	Syracuse
Adam Jones	Canisius
Jordan McIntosh	R.I.T.
Johnny Powless	Six Nations, ON
Evan Kirk	Hobart
Travis Cornwall	Coquitlam, BC
Dan Coates	Canisius
Player	From

Cody Jamieson Svracuse Kyle Rubisch Dowling Delaware Curtis Dickson Andrew Suitor R.I.T. Bellarmine Jarrett Davis Dan MacRae R.I.T. Albany Brandon Ivey Orangeville, ON Travis Irving New Westminster, BC Ryan McClelland Colgate

7 Toronto Rock 8 Boston Blazers 9 Edmonton Rush 10 **Buffalo Bandits** Toronto Rock 11 12 Edmonton Rush

2009 FIRST ROUND

Rochester Knighthawks

Rochester Knighthawks

Minnesota Swarm

Colorado Mammoth

Colorado Mammoth

Toronto Rock

Team

No.

2

3

4

5

6

2008 FIRST ROUND

2000	TINJI NUUND
No.	Team
1	Boston Blazers
2	San Jose Stealth
3	San Jose Stealth
4	Edmonton Rush
5	San Jose Stealth
6	Calgary Roughnecks
7	Colorado Mammoth
8	Minnesota Swarm
9	Philadelphia Wings
10	Edmonton Rush
11	Minnesota Swarm
12	Portland Lumberjax
13	Minnesota Swarm
2007	FIRST ROUND
2007 No.	FIRST ROUND Team
No.	Team
No. 1	Team New York Titans
No. 1 2	Team New York Titans Philadelphia Wings
No. 1 2 3	Team New York Titans Philadelphia Wings Boston Blazers
No. 1 2 3 4	Team New York Titans Philadelphia Wings Boston Blazers Calgary Roughnecks
No. 1 2 3 4 5	Team New York Titans Philadelphia Wings Boston Blazers Calgary Roughnecks San Jose Stealth
No. 1 2 3 4 5 6	Team New York Titans Philadelphia Wings Boston Blazers Calgary Roughnecks San Jose Stealth Portland Lumberjax
No. 1 2 3 4 5 6 7	Team New York Titans Philadelphia Wings Boston Blazers Calgary Roughnecks San Jose Stealth Portland Lumberjax San Jose Stealth
No. 1 2 3 4 5 6 7 8	Team New York Titans Philadelphia Wings Boston Blazers Calgary Roughnecks San Jose Stealth Portland Lumberjax San Jose Stealth Rochester Knighthawks
No. 1 2 3 4 5 6 7 8 9	Team New York Titans Philadelphia Wings Boston Blazers Calgary Roughnecks San Jose Stealth Portland Lumberjax San Jose Stealth Rochester Knighthawks Minnesota Swarm
No. 1 2 3 4 5 6 7 8 9 10	Team New York Titans Philadelphia Wings Boston Blazers Calgary Roughnecks San Jose Stealth Portland Lumberjax San Jose Stealth Rochester Knightawks Minnesota Swarm Calgary Roughnecks
No. 1 2 3 4 5 6 7 8 9 10 11	Team New York Titans Philadelphia Wings Boston Blazers Calgary Roughnecks San Jose Stealth Portland Lumberjax San Jose Stealth Rochester Knighthawks Minnesota Swarm Calgary Roughnecks Boston Blazers
No. 1 2 3 4 5 6 7 8 9 10 11 12	Team New York Titans Philadelphia Wings Boston Blazers Calgary Roughnecks San Jose Stealth Portland Lumberjax San Jose Stealth Rochester Knighthawks Minnesota Swarm Calgary Roughnecks Boston Blazers Chicago Shamrox

Player	From
Sid Smith	Syracuse
Ilija Gajic	Denver
Zach Greer	Bryant
Cliff Smith	Denver
Alex Gajic	Denver
Garrett Billings	Univ. of Virginia
Joel Dalgarno	Ohio State
Max Seibald	Cornell
Corey Small	Univ. of Albany
Kyle Clancy	Peterborough, ON
Stephen LeBanc	Queens Univ.
Scott Tinning	Brampton, ON
Player	From
Daryl Veltman	Hobart College
Paul Rabil	Johns Hopkins
Rhys Duch	Stony Brook
Jamie Floris	Bellarmine
Kevin Huntley	Johns Hopkins
Curtis Manning	Simon Fraser
Matt Danowski	Duke
Andrew Watt	Robert Morris
Sean Thomson	Bellarmine
Ryan Campbell	Dowling
Kevin Buchana	Ohio State
Tim Campeau	N.D. de Namur
Joe Cinosky	Maryland
Player	From
Jordan Hall	Delaware
Merrick Thomson	Albany
Craig Point	Onondaga C.C.
Dane Dobbie	Burnaby, BC
Frank Resetarits	Albany
Tyler Codron	Port Coquitlam, BC
Tom Johnson	Bellarmine
Matt MacLeod	Orangeville, ON
Justin Norbraten	Bellarmine
Peter McFeteridge	Burnaby, BC
Matt Lyons	Orangeville, ON
Kevin Ross	Canisius
Mitch Belisle	Cornell
Andrew Potter	St. Catharines, ON

2006 FIRST ROUND Team No. San Jose Stealth San Jose Stealth 2 **Buffalo Bandits** Philadelphia Wings 5 PhiladelphiaWings 6 Arizona Sting 7 San Jose Stealth 8 Philadelphia Wings 9 Calgary Roughnecks Rochester Knighthawks 10 New York Titans 11 Chicago Shamrox 12 Colorado Mammoth 13 2005 FIRST ROUND Team No.

- PortlandLumberJax Rochester Knighthawks Philadelphia Wings Philadelphia Wings 4 Arizona Sting 5 6 San Jose Stealth Colorado Mammoth San Jose Stealth 8 Philadelphia Wings 9 10 **Buffalo Bandits** 11 San Jose Stealth 2004 FIRST ROUND
- No Team **Buffalo Bandits** 1 Vancouver Ravens San Jose Stealth Arizona Sting Philadelphia Wings Minnesota Swarm Vancouver Ravens Rochester Knighthawks Calgary Roughnecks

2

4

5

6

8

From Kitchener, ON Bellarmine Syracuse Denver St. Catharines, ON Peterborough, ON Brampton, ON Hofstra Brown University UMass UMBC Hartford Ohio State From

Player

Ryan Benesch

Kyle Sorensen

Geoff Snider

Mike Grimes

Paul Dawson

Athan lanucci

Brendan Mundorf

Kyle Wailes

Josh Wasson

Gary Bining

Brodie Merrill

Shawn Evans

Luke Wiles

Matt Brown

Matt Vinc

Dan Carey

Jeff Zywicki

Jeff Shattler

Ed Brown

Player

Delby Powless

Rory Glaves

Rvan Boyle

Darren Halls

Rob Van Beek

Chris McKay

Mike Morrison

Ryder Bateman

Chad Thompson

Player

Jack Reid

lan Hord

Brett Bucktooth

Georgetown Bellarmine Sean Greenhalgh Cornell Delaware Denver Canisius College Canisius College UMass Orillia ON Brampton, ON Middlebury

From Rutgers Hartford Princeton Orangeville, ON Port Coquitlam, BC Victoria, BC Victoria, BC Brooklin, ON Matt Morehouse Surrey, BC



Records and History || 2014 NLL MEDIA GUIDE AND RECORD BOOK

No. Team

1

2

3

4

5

6

No. Team

1

2

3

1996 MILL FIRST ROUND

New York Saints

Boston Blazers

Buffalo Bandits

1995 MILL FIRST ROUND

New York Saints

. Buffalo Bandits

Philadelphia Wings

Baltimore Thunder

Philadelphia Wings

Rochester Knighthawks

Player

Tim Langton

Brian Dougherty

Cory Bomberry

Chris Panos

Greg Traynor

Mike Murray

, Brian Piccola

Matt Dwan

Jason Luke

Keith Flanigan

Derek Collins

Peter Jacobs

Cam Bomberry

Ryan Wade

Robert Felt

Kevin Lowe

Rodd Squire

Player

Scott Reinhardt

John Webster

Andy Towers

Mark Millon

David Morrow

Gil Nieuwendyk

Player

Jim Buczek

Dave Donovan

Jim Blanding

Steve Huff

Bill Callan

Tom Marechek

Greg Van Sickle

Player

Player



FIRST ROUND DRAFT HISTORY

2003 N No.

11

12

13

Rochester Knighthawks

Toronto Rock

Ottawa Rebel

200	3 NLL FIRST ROUND		
No.	Team	Player	From
1	Vancouver Ravens	Mark Miyashita	Canisus College
2	Calgary Roughnecks	Taylor Wray	Duke University
3	Philadelphia Wings	Ryan Ward	Butler University
4	Vancouver Ravens	Craig Conn	St. Catharines, ON
5	Rochester Knighthawks	Scott Evans	Peterborough, ON
6	Buffalo Bandits	A.J. Shannon	Virginia
7	San Jose Stealth	Scott Ranger	Victoria, BC
8	Toronto Rock	Josh Bergey	Salisbury
9	Philadelphia Wings	Tom Hajek	Victoria, BC
10	San Jose Stealth	Kelly Hall	Whittier College
11	Arizona Sting	Kyle Nuefield	St. Catharines, ON
12	Vancouver Ravens	Kevin Olson	Burnaby, BC
	2 NLL FIRST ROUND		
No.	Team	Player	From
1	Toronto Rock	Patrick Merrill	Merychurst
2	Columbus Landsharks	Jon Harasym	UMBC
3	Buffalo Bandits	Bill Dee Smith	St. Catharines, ON
4	Columbus Landsharks	Travis Gillespie	Limestone
5	New York Saints	Nick Carlson	Limestone
6	Ottawa Rebel	Peter Veltman	Orangeville, ON
7	Columbus Landsharks	Rory Glaves	St. Catharines, ON
8	Albany Attack	Josh Coffman	Syracuse
9	New York Saints	Chad Culp	Orangeville, ON
10	Toronto Rock	Brian Croswell	Peterborough, ON
11	Rochester Knighthawks	Peter Benedict	Onondaga
12	Columbus Landsharks	Steve Dusseau	Georgetown
13	Toronto Rock	John McLellan	Toronto, ON
200	1 NLL FIRST ROUND		
No.	Team	Player	From
1	New York Saints	Gavin Prout	Loyola College
2	Calgary Roughnecks	Blaine Manning	Radford
3	New Jersey Storm	Scott Stewart	Drexel University
4	Columbus Landsharks	Derek Suddons	Hartford
5	Columbus Landsharks	Ryan Cousins	Toronto, ON
6	Columbus Landsharks	Spencer Martin	Coquitlam, BC
7	Albany Attack	Brian Kazarian	Orangeville, ON
8	Vancouver Ravens	Geoff Snider	Burnaby, BC
9	Columbus Landsharks	Bill Greer	Whitby, ON
10	Vancouver Ravens	Kevin Hanson	Burnaby, BC

Ted Jenner

Sandy Chapman

Andrew Guindon

Mercyhurst

Brampton, ON

Burnaby, BC

2000 NEL FIRST ROUND

2000	NLL FIRST ROUND	
No.	Team	Player
1	Columbus Landsharks	Tracey Kelusky
2	Buffalo Bandits	Ryan Powell
3	New York Saints	Ben Prepchuk
4	Philadelphia Wings	Jeff Ratcliff
5	Columbus Landsharks	Marshall Abran
6	Ottawa Rebel	Jake Lawson
7	New York Saints	A. J. Haugen
8	Rochester Knighthawks	Lindsay Plunke
9	Toronto Rock	Jamie Taylor
1999	NLL FIRST ROUND	
No.	Team	Player
1	Rochester Knighthawks	John Grant, Jr.
2	New York Saints	Gee Nash
3	New York Saints	Mark Frye
4	Toronto Rock	John Olson
5	Philadelphia Wings	Greg McCavera
6	Albany Attack	Scott Stewart
7	Philadelphia Wings	Gewas Schindle
8	Toronto Rock	Kevin Langdale
9	Rochester Knighthawks	Ben Hunt
	NLL FIRST ROUND	
No.	Team	Player
1	Rochester Knighthawks	Casey Powell
2	Toronto Rock	Kaleb Toth
3	Toronto Rock	Rory Graham
4	Baltimore Thunder	Chris Sandersor
5	Rochester Knighthawks	Brad MacArthu
6	Philadelphia Wings	Jamie Hanford
7	Buffalo Bandits	Matt Disher
	NLL FIRST ROUND	
No.	Team	Player
1	Baltimore Thunder	Matt Shearer
2	Boston Blazers	Brendan Glass
3	Ontario Raiders	Ken Millin
4	Syracuse Smash	Jim Rankin
5	New York Saints	Tom Wreggitt

Philadelphia Wings Buffalo Bandits Buffalo Bandits

6

7

8

Ben Prepchuk	Burnab
Jeff Ratcliff	UMBC
Marshall Abrams	Syracus
Jake Lawson	Maple I
A. J. Haugen	Johns H
Lindsay Plunkett	Burnab
Jamie Taylor	Burling
Player	From
John Grant, Jr.	Delawa
Gee Nash	Whitby
Mark Frye	Loyola
John Olson	Burnab
Greg McCavera	George
Scott Stewart	Burling
Gewas Schindler	Loyola
Kevin Langdale	RIT
Ben Hunt	RIT
Player	From
Casey Powell	Syracus
Kaleb Toth	Burnab
Rory Graham	Burnab
Chris Sanderson	Virginia
Brad MacArthur	Brookli
Jamie Hanford	Loyola
Matt Disher	New Wes
Player	From
Matt Shearer	Loyola
Brendan Glass	UMass
Ken Millin	Six Nat
Jim Rankin	Orange
Tom Wreggitt	Peterbo
Rusty Kruger	Orange

From

From
Hartford
Syracuse
Burnaby, BC
UMBC
Syracuse
Maple Ridge, BC
Johns Hopkins
Burnaby, ON
Burlington, ON
From
Delaware
Whitby, ON
Loyola College
Burnaby, BC
Georgetown
Burlington, ON
Loyola College
RIT
RIT
From
Syracuse
Burnaby, BC
Burnaby, BC
Virginia
Brooklin, ON
Loyola College
New Westminster, BC
From
Loyola College
UMass
Six Nations, ON
Orangeville, ON

From
Syracuse
Burnaby, BC
Burnaby, BC
Virginia
Brooklin, ON
Loyola College
New Westminster, BC
From
Loyola College
UMass
Six Nations, ON
Orangeville, ON
Peterborough, ON

4	Boston Blazers
5	Rochester Knighthawks
6	Philadelphia Wings
0	r maacipma rings
19	994 MILL FIRST ROUND
No	o. Team
1	Rochester Knighthawks
2	Philadelphia Wings
3	Boston Blazers
4	New York Saints
5	Buffalo Bandits
6	Philadelphia Wings
19	993 MILL FIRST ROUND
No	o. Team
1	Philadelphia Wings
2	Boston Blazers
3	Detroit Turbos
4	New York Saints
5	Philadelphia Wings
6	Buffalo Bandits

2

3

5

6

geville, ON Peterborough, ON Whitby, ON

2	Boston Blazers
3	Detroit Turbos
4	New York Saints
5	Philadelphia Wings
6	Buffalo Bandits
1992	MILL FIRST ROUND
No.	Team
1	Pittshurah Bulls

Pittsburah Bulls Boston Blazers Baltimore Thunder New York Saints Detroit Turbos Buffalo Bandits

From
Towson State
Maryland
Six Nations
Hofstra
Virginia
Orangeville, ON

From Johns Hopkins Loyola College St. Catharines, ON Springfield Scarborough, ON Johns Hopkins

From Nazareth College North Carolina Springfield Princeton Six Nations Princeton

From North Carolina Brown University N/A UMass Princeton N/A

- From North Carolina Duke University Loyola College North Carolina N/A Syracuse

Casey Zaph

Marty O'Brien