NATIONAL LACROSSE LEAGUE




NLL



2011 GUIDE AND RECORD BOOK

2011 NLL MEDIA GUIDE

Table of Contents



5-9
10-16
17-22
23-29
30-34
35-40
41-47

HISTORY AND RECORDS

Pro Indor Lacrosse Timeline	67-83
League Award Winners and Honors	84-85
League All-Pros	86-91
All-Rookie Teams	92
Individual Records/Coaching Records.	93
All-Time Single-Season Records	94
Yearly Leaders	95-96
All-Time Leaders	97
Championship Game History	98
Championship Game Records	99
All-Star Game History	100
Year-by-Year Standings	101-117
First Round Draft History	118-120



NATIONAL LACROSSE LEAGUE STAFF DIRECTORY

53 West 36th Street, Suite 406 • New York, NY 10018

Commissioner	George Daniel
VP of Lacrosse Operations	Brian Lemon
VP of Communications	Doug Fritts
Operations Executive	Justin Rubino
Executive Administrator	Risa Whipple

2011 NLL MEDIA GUIDE AND RECORD BOOK

The 2011 NLL Media Guide and Record Book is a production of the National Lacrosse League. It is writen and edited by Doug Fritts, Justin Rubino and Kindu Jones. The guide was designed by Eric Rhew. Photos courtesy of Larry Palumbo, Perry Nelson, Doug Smith, Michael Martin Photography, Richard Pye, Scott Pierson, Adam Borgstahl, Richard Olson, Michael Kwas and SAIT Polytechnic.





Introduction to the NLL

The National Lacrosse League Guide and Record Book profiles the League's history, and sets the scene for the 2011 season, the 25th season of professional indoor lacrosse.

The league played its inaugural game in January of 1987, and was first known as the Eagle Pro Box Lacrosse League. In 1988, the name was changed to the Major Indoor Lacrosse League (MILL). The MILL became the National Lacrosse League (NLL) following the 1997 season. All of the statistics and records in this book encompass all 24 seasons of the league's existence. Therefore, a League Record is one that covers all three names and the league's entire 24-year history. A complete timeline of the major events in league history can be found in this book.

The National Lacrosse League plays indoor lacrosse. The game is a hybrid, combining parts of box lacrosse (played inside the confines of an ice hockey rink on a turf surface or concrete surface, more prevalent in Canada) with field lacrosse (played on an outdoor field, either on grass or turf, more prevalent in the United States).

Indoor lacrosse was designed to combine the most exciting elements of box and field lacrosse. The game is played inside the confines of an ice hockey rink, with glass and rink boards intact. The playing surface is artificial turf, which is placed directly over the arena's ice surface. Each team plays with five runners and a goaltender. The combination of the confined playing area and the physical play leads many fans to describe indoor lacrosse as "like hockey, on foot, with more scoring."

25 goals are scored in the average NLL game. Indoor lacrosse is similar to basketball in terms of its frequent scoring, use of a shot clock (30 seconds), and use of the over-and-back rule. When teams are on offense, they often spread the floor and pass the ball around in a manner similar to that of basketball.

The NLL game is also played in four quarters, each 15 minutes in length. Games that are tied at the end of regulation are decided in overtime, where the first team to score wins the game. There are no tie games and there are no points or credit awarded for an "overtime loss" in the NLL. The standings and team records are strictly Wins-Losses.

Each team plays a 16-game regular season schedule. The NLL schedule is structured in a similar fashion to that of the National Football League. All games are played on the weekends. The weekends of the schedule are numbered. Opening weekend of the season is Week #1.

As the League has grown, so has the schedule. Here is a look at schedule growth in recent League history:

1996: 10-game schedule 1997: 12-game schedule 2001: 14-game schedule 2002: 16-game schedule

The Champion's Cup Playoffs are single-game elimination. An explanation of the Playoff Format can be found on the next page.

NLL INFORMATION

2011 Division and Playoff Formats

The 10 active member clubs are divided into two divisions:

East DivisionWest DivisionBoston BlazersCalgary RoughnecksBuffalo BanditsColorado MammothPhiladelphia WingsEdmonton RushRochester KnighthawksMinnesota SwarmToronto RockWashington Stealth

The following is the format for NLL post-season. All playoff games are single elimination.

- 1. The top four teams in each division shall earn playoff berths. Each division champion faces the fourth place finisher from their division. The second place finisher in each division faces the third place finisher from their division in the Division Semifinals. Each game is hosted by the higher-seeded team.
- 2. In the Divisional Finals, the winner of the first vs. fourth place Divisional Semifinal game faces the winner of the second vs. third place Divisional Semifinal game in each division respectively. Each game is hosted by the higher-seeded team.
- 3. The Divisional Final winners shall meet in the 2010 Championship Game (East vs. West) with the higher overall seed hosting the game.
- 4. In the event of a tiebreaker involving three or more clubs, divisional tiebreakers shall be first applied to break ties of clubs within the division. Overall tiebreakers shall then be applied between the top seeded tied club of each division. Tiebreakers will then be re-applied between the loser of that tiebreaker and the next seeded club with the same record. (Example B, C & D below).

Divisional Tiebreakers:

The following is the tiebreaking procedure for clubs having identical won-lost records at the conclusion of the regular season within their division, to determine the order of finish and seeding within the division.

- a) Head-to-head record during the regular season (best won-lost percentage in games between tied clubs)
- b) Win-loss percentage against divisional opponents
- c) Win-loss record against common opponents played an equal number of times during the regular season.
- d) Goals for/goals (most net points) against in head-to-head match-ups.
- e) Per-game goal differential (goals for minus goals against, divided by games played) within Division
- f) Total goals for/goals (most net points) against for the regular season.
- g) Coin toss.

(Note: Only one club advances to the playoffs in any tie-breaking step. Remaining tied clubs revert to the first step of the tiebreakers. As an example, if two clubs remain tied in any tiebreaker step after all other clubs have been eliminated, the procedure reverts back to tiebreaker A to determine the winner. When one club wins the tiebreaker, all other clubs revert to tiebreaker A.) (Example A below).

Overall Tiebreakers:

The following is the tie-breaking procedure for clubs having identical won-lost records at the conclusion of the regular season to determine the order of finish and seeding:

- a) Head-to-head record during the regular season(best won-lost percentage in games between tied clubs)
- b) Win-loss record against common opponents played an equal number of games during the regular season.
- c) Goals for/goals (most net points) against in head-to-head match-ups.
- d) Total goals for/goals against (most net points) for the regular season.
- e) Coin toss.



NLL INFORMATION

Assist - Awarded to the player or players (maximum of two) who touched the ball prior to the goal, provided no defender plays or possesses the ball in between

Body Check - Slowing or stopping an opponent in possession of the ball. The check must be above the waist and below the shoulders.

Breakaway - One-on-one scoring opportunity with the offensive player and the goaltender.

Cradling (the ball) - The back and forward motion of the stick with the ball in the pocket. The cradling keeps the ball inside the pocket, making it difficult for the defender to dislodge or take it away.

Crease - Nine-foot radius area which surrounds the goals at each end of the playing surface. A goal is disallowed if a player scores while standing inside this area or steps on the line that defines the crease.

Cross Check - Using the shaft of the stick between his hands, the defensive player tries to push on the opponent's arm forcing a poor pass or shot.

Face-Off - At the start of the game, any quarter of play, and after a goal is scored, the ball is placed in the center circle and two opposing players face each other in a scrum of possession.

Goal - Awarded to the last player on the scoring club to touch the ball prior to the ball entering the net.

Hidden Ball Play - A player without the ball starts to cradle his stick drawing the attention of the defense while another teammate candidly passes the ball or shoots on net.

Loose Ball - There is no possession and the ball is bouncing, rolling or rebound off the boards or goaltender. Loose balls are also sometimes referred to as ground balls.

Major Penalty - Five minutes in length. Penalty time expires on the scoring of two goals, but penalized player must remain in penalty box for full five minutes.

Man Down - A team is considered this, or short-handed, when they must send out a four- or three-man unit as a result of having one or two of their players in the penalty box.

Minor Penalty - Two minutes in length. Penalty expires upon the scoring of a goal; penalized player returns to floor.

Offensive Screen - Legal action by an attacking player to impede the defensive coverage of a defender on an attacking player "without" possession of the ball.

Outlet Pass - The first pass from the goaltender that begins the transition from defense to offense.

Lacrosse Talk

Penalty Box - Off-field area, near midfield, where players serve penalty time.

Pick - Legal interference by an offensive player from a set position on a defensive player who is playing defense on the ball carrier. If two players execute the pick, it is referred to as a double pick.

Power Play - When a team has a(n extra) man advantage because of a penalty situation against the opposing team. Power plays can take the form of five-on-four, five-on-three, or four-on-three. Following are some examples of what is and is not considered a power-play goal:

- If a club has an advantage on a minor penalty starting at 2:02 of the quarter and it scores at 4:02, the goal is not a power-play goal.
- If a club scores on a delayed penalty, the goal is not a power-play goal.
- If a club has an advantage due to a five-minute major penalty, that club is always credited with having one more advantage than the number of power-play goals it scores during that advantage; because the penalty does not expire, a new advantage begins after such a power-play goal. For example, if Team A scores one goal during a major penalty, it is credited with two advantages.
- If a club is on a power play for any length of time, it is considered to have had an advantage.
- A double minor constitutes two opportunities.

Screen Shot - A shot on goal that is difficult for the goaltender to see because of the high amount of player traffic in front of the crease area.

Short-Handed Goal - scored by a club while it is at a manpower disadvantage due to a penalty.

Shot On Goal - if a player shoots the ball with the intention of scoring and if that shot would have gone in the net had the goaltender not stopped it, the shot is recorded as a shot "on goal". Shots which hit either of the goalposts or the crossbar are also credited as a shot on goal.

Technical Penalty - Result in loss of possession of the ball. Minor violation; no time penalty.

Tenths Of A Second - if a penalty or goal occurs in the last minute of a quarter, the time is rounded off to the previous second (i.e. - if a penalty is called with 14.6 seconds left in the quarter, the time is indicated as 14:45, and not 14:46.

200 Portland Street, Suite 301 · Boston, MA 02114 Phone: 617-904-0600 • www.blazerslacrosse.com • info@blazerslacrosse.com

CLUB DIRECTORY









Tim Armstrong 0wner

Doug Reffue President and GM

Tom Ryan Head Coach



Owner:	Tim Armstrong
President & General Manager:	Doug Reffue
Head Coach:	Tom Ryan
Assistant Coach & Assistant General Manager:	Randy Fraser
Assistant General Manager & Senior Director of Operations:	
Marketing & Event Operations Director:	Krista Olson
Senior Director of Ticket Sales:	Eric Reddy
Account Executives:	
Team Doctor:	
Athletic Trainer:	Adam Thomas
TEAM INFORMATION	
Home Arena/Seating Capacity	TD Garden/19.580
NLL Team Established	2007
Colors	Red, Black and White

	2011 SCHEDULE	
Jan. 8	at Philadelphia	7 p.m.
Jan. 15	EDMONTON	7:30 p.m.
Jan. 21	at Toronto	7:30 p.m.
Jan. 22	ROCHESTER	7:30 p.m.
Jan. 28	PHILADELPHIA	7:30 p.m.
Jan. 29	at Rochester	7:35 p.m.
Feb. 5	TORONTO	7:30 p.m.
Feb. 12	COLORADO	7:30 p.m.
Feb. 19	at Minnesota	8:30 p.m.
Mar. 6	BUFFALO	5 p.m.
Mar. 12	at Buffalo	7:30 p.m.
Mar. 25	at Washington	11 p.m.
Mar. 26	at Colorado	9 p.m.
Apr. 2	ROCHESTER	7:30 p.m.
Apr. 9	PHILADELPHIA	7:30 p.m.
Apr. 16	at Buffalo	7:30 p.m.

All Times FT

2010 RESULTS

Regular Season Record: 8-8 • Playoffs: 0-1

Jan. 9	TORONTO	L, 7-17
Jan. 15	at Toronto	L, 7-8 (ot)
Jan. 16	at Philadelphia	L, 8-12
Jan. 23	ORLANDO	W, 13-9
Jan. 30	PHILADELPHIA	W, 11-9
Feb. 6	ROCHESTER	W, 14-8
Feb. 13	at Rochester	L, 9-11
Feb. 20	at Orlando	W, 12-11 (ot)
Feb. 27	WASHINGTON	W, 11-9
Mar. 13	BUFFALO	L, 8-9 (ot)
Mar. 20	at Edmonton	W, 12-5
Mar. 27	at Philadelphia	L, 7-13
Apr. 3	ORLANDO	L, 10-13
Apr. 10	MINNESOTA	W, 13-8
Apr. 16	at Colorado	W, 9-7
Apr. 24	at Buffalo	L, 10-13
May 1	at Orlando *	L, 11-12

^{* -} Playoff game



2010 Regular Season Statistics

											icgu	IUI	500	1301		uci.	,,,,				
No.	PLAYER	POS	GP	G	Α	PTS	PIM	LB	FOA	FOW	F0%	PP	PPA	SHG	SHA	GW	OT	EN	SOG	SH	SH%
6	Dan Dawson	F	16	36	52	88	36	75	0	0	0.000	4	17	2	5	4	0	0	140	190	0.189
16	Daryl Veltman	F	16	23	42	65	9	68	0	0	0.000	6	14	0	4	2	0	0	136	196	0.117
27	Mat Giles (total)	F	15	20	34	54	14	69	0	0	0.000	7	10	1	1	0	0	0	92	113	0.177
	PHI	F	9	13	18	31	10					4	6	0	0	0	0	0		71	0.183
	BOS	F	6	7	16	23	4					3	4	1	1	0	0	0		42	0.167
10	Brenden Thenhaus	F	11	17	18	35	15	45	0	0	0.000	5	4	0	1	1	0	0	62	69	0.246
37	Nick Cotter	F	13	20	14	34	36	38	0	0	0.000	1	0	3	0	0	0	0	83	110	0.182
9	Gary Bining	F	13	15	12	27	6	35	0	0	0.000	6	1	0	1	0	0	0	70	88	0.170
90	Jamie Rooney (total)	F	8	10	11	21	2	43	0	0	0.000	1	4	1	2	0	0	0	27	38	0.263
	ROC	F	1	0	0	0	0					0	0	0	0	0	0	0		4	0.000
	BOS	F	7	10	11	21	2					1	4	1	2	0	0	0		34	0.294
23	Brett Queener	T	13	6	11	17	21	51	0	0	0.000	0	0	0	1	0	0	0	22	34	0.176
97	Kyle Ross	T	16	4	10	14	58	85	1	0	0.000	0	1	0	0	0	0	1	19	30	0.133
44	Anthony Cosmo	G	15	0	13	13	18	28	0	0	0.000	0	1	0	0	0	0	0	1	1	0.000
25	Sean Morris	F	7	4	8	12	0	9	0	0	0.000	1	1	1	0	1	1	0	29	41	0.098
8	Greg Downing	T	15	1	11	12	8	101	0	0	0.000	0	0	0	0	0	0	0	23	41	0.024
20	Ryan Hotaling	T	14	5	6	11	6	101	302	162	0.536	0	0	0	0	0	0	0	36	50	0.100
19	Matt Lyons	F	7	4	7	11	2	31	0	0	0.000	0	3	0	0	0	0	0	49	70	0.057
3	* Matt Abbott	D	7	3	6	9	0	40	0	0	0.000	0	0	0	0	0	0	0	7	8	0.375
26	Mike Kirk	D	16	1	7	8	29	70	0	0	0.000	0	0	0	0	0	0	0	2	4	0.250
85	Mitch Belisle	D	16	2	5	7	12	101	6	0	0.000	1	0	0	0	0	0	0	5	8	0.250
2	Paul Dawson	D	16	2	4	6	65	75	4	0	0.000	0	0	0	1	0	0	0	15	19	0.105
33	Jon Harnett	D	14	1	3	4	15	52	0	0	0.000	0	1	0	0	0	0	0	1	3	0.333
18	Jack Reid	D	14	0	3	3	51	35	9	3	0.333	0	1	0	0	0	0	0	5	5	0.000
12	Jon Durno	D	13	0	2	2	16	37	0	0	0.000	0	0	0	0	0	0	0	7	7	0.000
66	Nick Rose	G	2	0	1	1	0	0	0	0	0.000	0	0	0	0	0	0	0	0	0	0.000
14	x Dave Cutten	T	3	0	1	1	0	10	0	0	0.000	0	0	0	0	0	0	0	2	3	0.000
30	x Mike Poulin	G	2	0	0	0	0	1	0	0	0.000	0	0	0	0	0	0	0	0	0	0.000
24	John Ortolani	D	3	0	0	0	5	4	67	37	0.552	0	0	0	0	0	0	0	0	0	0.000
	BENCH		16	0			26													0	
	TOTALS		16	161	263	424	440	1156	389	202		28	52	8	16	8	1	1	773	1053	0.153
No.	GOALIE	GP	MINS	W	L	EN	GA	GAA	SA	svs	SV%										
66	Nick Rose	11	22	1	0	1	3	8.15	23	20	0.870										
44	Anthony Cosmo	16	890	7	6	1	141	9.50	700	559	0.799										

ALL-TIME REGULAR SEASON RECORD VS. OTHER TEAMS

x Mike Poulin

TOTALS

ALL-TIME PLAYOFF RECORD VS. OTHER TEAMS

	Home	Away	Overall	
	GP W L	GP W L	GP W L	
Buffalo	2 0 2	2 1 1	4 1 3	Buffalo
Calgary	0 0 0	1 1 0	1 1 0	
Colorado	0 0 0	1 1 0	1 1 0	
Minnesota	1 1 0	1 1 1	2 2 0	
Orlando	3 1 2	2 1 1	5 2 3	
Philadelphia	2 2 0	4 3 1	6 5 1	
Portland	1 0 1	0 0 0	1 0 1	
Rochester	2 2 0	2 0 2	4 2 2	
Washington	2 2 0	0 0 0	2 2 0	
Toronto	2 0 2	2 1 1	4 1 3	

5 71 0 2 0 16 13.54 63 47 0.746

2 160 9.76 786 626 0.796

Home Away Overall GPWL GPWL GPWL Buffalo 0 0 0 2 0 2 2 0 2

All-Time Draft Choices

2010 ENTRY DRAFT

2010 LI	IKI DIVII	
Rd (overall)	Player Chosen	From
1 (2)	Kyle Rubisch	Dowling College
1 (7)	Dave Brock	University of Albany
3 (26)	Matt Quinton	Roanoke College
4 (35)	Martin Cahill	Univ. of Delaware
4 (36)	Brock Armour	Towson University
5 (46)	Tyler Collins	Colgate University
6 (54)	Chase Wiilliams	Bellarmine Univ.

2010 DISPERSAL DRAFT

Rd (overall)	Player Chosen
1 (2)	Casey Powell
1 (6)	John Orsen
3 (25)	Mike Ammann
4 (35)	Chris Passavia
5 (41)	Pass

2009 ENTRY DRAFT

Rd (overall)	Player Chosen	From
1 (8)	Max Seibald	Cornell University
2 (20)	Matt Abbott	Syracuse University
3 (33)	Scott Kahoe	Syracuse University
4 (38)	Matt Messina	NYIT
6 (59)	Mike Stone	Middlebury College

2009 ENTRY DRAFT

Rd (overall)	Player Chosen
1 (8)	Kevin Leveille
2 (19)	Matt Yager

2008 ENTRY DRAFT

Rd (overall)	Player Chosen	From
1 (1)	Daryl Veltman	Hobart College
2 (14)	Nick Cotter	Dowling College
3 (26)	Jon Harnett	Adrian College
4 (37)	Dilan Graham	Bellarmine University
4 (44)	Reed MacPhail	Victoria, BC
5 (52)	Chad Henry	Adelphi University
5 (56)	Paul Manesis	University of Massachusetts
6 (63)	Danny Brennan	Syracuse University

2008 DISPERSAL DRAFT (CHICAGO)

Rd (Overall)	Player Chosen
1 (1)	Anthony Cosmo
2 (13)	Geoff Griffiths
3 (22)	Carter Livingstone

2008 DISPERSAL DRAFT (ARIZONA)

Rd (Overall)	Player Chosen	
1 (1)	Dan Dawson	
2 (14)	Peter Veltman	

2008 EXPANSION DRAFT

Player Chosen	From
Mike Poulin	Toronto
Mitch Belisle	New York
Matt Lyons	Rochester
Kyle Laverty	Buffalo
John Gallant	Colorado
Jake Bergey	Philadelphia
Devan Wray	Calgary
Kyle Ross	Minnesota
Tom Johnson	San Jose
Matt Holman	Chicago
Michael Kilby	Portland
Cam Bergman	Edmonton
	Mike Poulin Mitch Belisle Matt Lyons Kyle Laverty John Gallant Jake Bergey Devan Wray Kyle Ross Tom Johnson Matt Holman Michael Kilby



Single-Season Records

GOALS			LOOSE BALI	LS		SAVES		
Dan Dawson	36	2010	Jon Harnett	106	2009	Anthony Cosmo	559	2010
Daryl Veltman	34	2009	Mitch Belisle	104	2009	Anthony Cosmo	507	2009
Dan Dawson	30	2009	Ryan Hotaling	101	2010	Mike Poulin	69	2009
Brenden Thenhaus	27	2009	Greg Downing	101	2010			
Daryl Veltman	23	2010	Mitch Belisle	101	2010			
Matt Lyons	21	2009	Greg Downing	95	2009			
Nick Cotter	20	2010	Daryl Veltman	92	2009			
Gary Bining	20	2009	Kyle Ross	85	2010			
			Jay Thorimbert	84	2009			
ASSISTS								
Dan Dawson	74	2009	PENALTY M	INUTES				
Dan Dawson	52	2010	Paul Dawson	65	2010			
Daryl Veltman	43	2009	Kyle Ross	58	2010			
Daryl Veltman	42	2010	Kyle Ross	53	2009			
Matt Lyons	31	2009	Jack Reid	51	2010			
Brenden Thenhaus	26	2009	Jack Reid	38	2009			
Gary Bining	24	2009	Nick Cotter	36	2010			
			Dan Dawson	36	2010			
POINTS			Jon Harnett	31	2009			
Dan Dawson	104	2009	Paul Dawson	31	2009			
Dan Dawson	88	2010	Mike Kirk	29	2010			
Daryl Veltman	77	2009	Brett Queener	21	2010			
Daryl Veltman	65	2010	Nick Cotter	21	2009			
Brenden Thenhaus	53	2009						
Matt Lyons	52	2009	FACE-OFFS	Won				
Gary Bining	44	2009	Jay Thorimbert	217	2009			
			Jason Bloom	18	2009			



2011 NLL Media Guide and Record Book • 8


Career Records

GAMES PLAYED		LOOSE BALLS		FACE-OFFS WON	
Dan Dawson	32	Mitch Belisle	205	Jay Thorimbert	21
Brenden Thenhaus	32	Greg Downing	196	Ryan Hotaling	16
Paul Dawson	32	Kyle Ross	177	John Ortolani	3
Mitch Belisle	32	Daryl Veltman	160	Jason Bloom	1
Kyle Ross	32	Jon Harnett	159		
Daryl Veltman	31	Jack Reid	119	SAVES	
Jon Harnett	30	Brenden Thenhaus	112	Anthony Cosmo	106
Jack Reid	29	Matt Lyons	93	Mike Poulin	11
Anthony Cosmo	29	Gary Bining	84		
John Durno	25	Jay Thorimbert	84		
		Nick Cotter	70		
GOALS					
Daryl Veltman	57	PENALTY MINUTES			
Dan Dawson	66	Kyle Ross	121		
Brenden Thenhaus	38	Jack Reid	89		
Gary Bining	35	Paul Dawson	96		
Nick Cotter	28	Nick Cotter	57		
Matt Lyons	25	Jon Harnett	46		
Jason Bloom	13	Brett Queener	36		
Sean Morris	12	Jonathan Durno	33		
Kyle Ross	6	Mitch Belisle	26		
Jay Thorimbert	5	Greg Downing	18		
Greg Downing	5	Dan Dawson	8		

ASSISTS

Dan Dawson	126
Daryl Veltman	85
Brenden Thenhaus	44
Matt Lyons	38
Gary Bining	36
Sean Morris	24
Greg Downing	24
Kyle Ross	17
Jon Harnett	14
Paul Dawson	13

POINTS	
Dan Dawson	192
Daryl Veltman	142
Brenden Thenhaus	88
Gary Bining	71
Matt Lyons	63
Nick Cotter	50
Sean Morris	36
Greg Downing	29
Jason Bloom	23
Mitch Belisle	14





HSBC Arena • One Seymour H. Knox III Plaza • Buffalo, NY 14203 Phone: 716-855-4184 • Fax: 716-855-4122 • www.bandits.com

CLUB DIRECTORY









B. Thomas Golisano 0wner

Dan Dipofi Governor

Darris Kilgour Head Coach

Owner:	B. Thomas Golisano
Minority Owner, Chief Operating Officer & Governor:	Dan DiPofi
Alternate Governor:	
Director of Operations:	Scott Loffler
Head Coach & General Manager:	Darris Kilgour
Associate General Manager:	Derek Graham
Assistant Coaches:	Duane Jacobs, Rich Kilgour, Ron Henry, Chuck Brown
Public and Media Relations Manager:	lan 0tt
Team Doctors:	Dr. Michael Rauh Dr. Scott Darling, and Dr. Marc Fineberg,
Athletic Trainer:	Dr. Sherri Lashomb
Massage Therapist:	Matt Meyer

TEAM INFORMATION

All Times ET

Home Arena/Seating Capacity	HSBC Arena/18,690
NLL Team Established	
Colors	Black, Orange, White and Purple

	2011 SCHEDULE	
Jan. 8	at Calgary	9:30 p.m.
Jan. 15	at Philadelphia	7:30 p.m.
Jan. 22	TORONTO	7:30 p.m.
Jan. 29	at Toronto	7 p.m.
Feb. 4	MINNESOTA	7:30 p.m.
Feb. 12	at Philadelphia	7 p.m.
Feb. 19	PHILADELPHIA	7:30 p.m.
Mar. 5	ROCHESTER	7:30 p.m.
Mar. 6	at Boston	5 p.m.
Mar. 12	BOSTON	7:30 p.m.
Mar. 27	at Minnesota	5 p.m.
Apr. 2	WASHINGTON	7:30 p.m.
Apr. 8	at Toronto	7:30 p.m.
Apr. 9	at Rochester	7:35 p.m.
Apr. 16	BOSTON	7:30 p.m.
Apr. 23	ROCHESTER	7:30 p.m.

2010 DECLUTE

2010 RESULTS			
Regular Season Record: 8-8 • Playoffs: 0-1			
Jan. 9	at Rochester	L, 5-10	
Jan. 16	ROCHESTER	L, 11-13	
Jan. 22	at Washington	L, 11-13	
Jan. 23	at Edmonton	L, 7-11	
Jan. 30	MINNESOTA	L, 7-11	
Feb. 6	TORONTO	L, 10-14	
Feb. 13	at Philadelphia	W, 13-11	
Feb. 27	PHILADELPHIA	L, 11-15	
Mar. 6	ORLANDO	W, 12-10	
Mar. 12	at Toronto	W, 11-10 (ot)	
Mar. 13	at Boston	W, 9-8 (ot)	
Mar. 27	at Rochester	W, 14-7	
Apr. 3	COLORADO	L, 11-12 (ot)	
Apr. 10	TORONTO	W, 13-10	
Apr. 16	at Orlando	L, 7-9	
Apr. 24	BOSTON	W, 13-10	

L, 11-13

* - Playoff game

at Toronto *



No.	PLAYER	POS	GP	G	Α	PTS	PIM	LB	FOA	FOW	F0%	PP	PPA	SHG	SHA	GW	ОТ	EN	SOG	SH	SH%
9	Mark Steenhuis	T	16	36	54	90	27	99	0	0	0.000	11	14	0	2	1	0	0	175	238	0.151
11	John Tavares	F	10	21	28	49	22	57	0	0	0.000	6	11	0	1	2	2	0	67	105	0.200
44	Mike Accursi	F	15	25	19	44	16	49	7	1	0.143	6	6	1	2	1	0	0	106	151	0.166
51	Kevin Dostie	F	13	16	17	33	0	43	6	2	0.333	6	4	0	2	1	0	0	66	86	0.186
26	Brett Bucktooth	F	16	16	11	27	13	63	0	0	0.000	3	1	2	1	1	0	0	49	61	0.262
81	Roger Vyse	F	8	9	18	27	4	31	0	0	0.000	0	8	2	0	0	0	0	45	59	0.153
5	Frank Resetarits	F	13	11	12	23	0	14	0	0	0.000	1	2	0	0	0	0	0	58	71	0.155
63	Tom Montour	F	14	9	12	21	26	112	12	0	0.000	0	0	2	0	0	0	0	24	27	0.333
22	* Kyle Clancy	F	6	6	15	21	4	8	0	0	0.000	1	1	1	1	0	0	0	22	33	0.182
7	Jon Harasym	F	14	4	10	14	32	66	62	14	0.226	0	0	0	1	1	0	0	8	13	0.308
19	Sean Greenhalgh	F	6	3	9	12	5	13	0	0	0.000	0	2	0	1	0	0	0	19	38	0.079
15	* Chris Corbeil	D	12	3	6	9	2	81	0	0	0.000	0	0	1	0	0	0	0	7	11	0.273
3	Billy Dee Smith	D	16	4	4	8	48	67	0	0	0.000	0	0	1	0	0	0	0	15	19	0.211
2	lan Llord	D	12	1	7	8	53	44	0	0	0.000	0	0	0	0	0	0	0	6	6	0.167
65	Clay Hill	D	10	0	8	8	4	48	0	0	0.000	0	0	0	1	0	0	0	5	7	0.000
91	Darryl Gibson	D	11	0	8	8	21	35	0	0	0.000	0	0	0	1	0	0	0	3	3	0.000
23	* Steve Priolo	D	9	0	7	7	22	22	1	0	0.000	0	0	0	0	0	0	0	2	2	0.000
24	Kyle Schmelzle	D	13	1	5	6	7	66	178	70	0.393	0	1	0	0	0	0	1	6	8	0.125
6	Chris White	D	14	0	6	6	13	67	0	0	0.000	0	1	0	0	0	0	0	3	4	0.000
93	x Chris Driscoll	T	4	2	3	5	2	10	0	0	0.000	0	1	0	0	0	0	0	6	10	0.200
29	x Ken Montour	G	7	0	4	4	0	7	0	0	0.000	0	0	0	1	0	0	0	0	0	0.000
66	Mike Thompson	G	8	0	4	4	0	3	0	0	0.000	0	0	0	0	0	0	0	0	0	0.000
18	x AJ Shannon	F	3	1	2	3	2	7	0	0	0.000	0	1	0	0	0	0	0	14	17	0.059
84	Brandon Francis	F	10	1	2	3	53	13	138	56	0.406	0	0	0	0	1	0	0	7	8	0.125
55	* Angus Goodleaf	G	4	0	2	2	2	2	0	0	0.000	0	0	0	1	0	0	0	0	0	0.000
14	Joe Smith	D	9	0	1	1	0	19	0	0	0.000	0	0	0	0	0	0	0	1	1	0.000
8	x Delby Powless	F	1	0	0	0	0	3	0	0	0.000	0	0	0	0	0	0	0	2	3	0.000
	BENCH		16	0			16													0	
TOTA	ALS		16	169	274	443	394	1049	404	143		34	53	10	15	8	2	1	716	981	0.172
No.	GOALIE	GP	MINS	W	L	EN	GA	GAA	SA	svs	SV%										
66	Mike Thompson	11	387	5	1	0	64	9.92	335	271	0.809										
rr	* Angus Coodloof	12	100	- 1	2	0	2.4	10.75	100	124	0.700										



2010 FNTRY DRAFT

2010 LIV	IKI DIVII I	
Rd (overall)	Player Chosen	From
1 (9)	Travis Irving	New Westminster, BC
2 (13)	Ben McCullough	SUNY Potsdam
2 (21)	Wayne Van Every	Six Nations, ON
4 (37)	Holdon Vyse	Six Nations, ON
4 (47)	Jimmy Purves	Six Nations, ON
6 (57)	Elijha Printup	Six Nations, ON
6 (60)	Jordan Costa	Mississauga, ON

2010 DISPERSAL DRAFT

Rd (overall)	Player Chosen
2 (16)	Jesse Guerin
3 (26)	Matt Brown
4 (36)	Pass

2009 ENTRY DRAFT

Rd (overall)	Player Chosen	From
1 (10)	Kyle Clancy	Peterborough, ON
2(15)	Chris Corbeil	Brampton, ON
2 (21)	Steve Priolo	St. Catharines, ON
4 (39)	Zac McIlmoyle	Peterborough, ON
6 (60)	Matt Freedman	Canisius College

2009 DISPERSAL DRAFT

Rd (overall)	Player Chosen
1 (9)	Jamison Koesterer
2 (20)	Passed

2008 ENTRY DRAFT

Rd (overall)	Player Chosen	From
3 (35)	Eryn Jones	Six Nations, ON
4 (49)	Tory Gardner	Six Nations, ON
5 (62)	Shane Pollock	Wallaceburg, ON
6 (65)	Dustin Dunn	Potsdam State University

2008 DISPERSAL DRAFT (CHICAGO)

Rd (overall)	Player Chosen
1 (12)	Cody Jacobs
2 (21)	Cory Stringer

2008 DISPERSAL DRAFT (ARIZONA)

Rd (overall)	Player Chosen
1 (13)	Grea Hinman

All-Time Draft Choices

2007 ENTRY DRAFT

Rd (overall)	Player Chosen	From
3 (39)	Chris Lalonde	Wallaceburg, ON
5 (65)	Jon Mason	Roanoke College
5 (67)	Brent Wiotowicz	Hamilton, ON

2007 DISPERSAL DRAFT

Rd (overall)	Player Chosen
1 (10)	Craig Conn
2 (15)	Brian Croswell
3 (34)	loe Smith

2006 ENTRY DRAFT

Rd (overall)	Player Chosen	From
1 (3)	Brett Bucktooth	Syracuse University
2 (18)	Joe Walters	University of Maryland
2 (24)	Jay Thorimbert	Niagara, ON
3 (37)	Brendon Thenhaus	Oakville, ON
4 (47)	Brent Miller	Niagara, ON
4 (50)	Nolan Godfrey	Merrimack College
6 (76)	Daniel Sams	Peterborough, ON

2005 ENTRY DRAFT

Rd (overall)	Player Chosen	From
1 (10)	Jeff Shattler	Brampton, ON
2 (12)	Roger Vyse	Limestone College
2 (21)	Mike Poulin	Orangeville, ON
4 (42)	lan Llord St.	Catharines, ON
5 (53)	Kyle Schmelze	Niagara, ON
6 (65)	Gene Tundo Jr.	University of Massachusetts

2004 ENTRY DRAFT

Rd (overall)	Player Chosen	From
1 (1)	Delby Powless	Rutgers University
3 (21)	Jamie Rooney	Elora, ON
4 (41)	Regy Van Velzen	Spartan, ON
4 (43)	Chris Passavia	University of Maryland
5 (53)	Mike Weadick	Elora, ON
6 (64)	Brian Mevers	Towson University

2004 DISPERSAL DRAFT

Rd (overall)	Player Chosen
1 (9)	Curt Malawsky

All-Time Draft Choices

	All II	ine Diait Choices			
2003 EN7	ΓRY DRAFT		199	9 ENTRY DRAFT	
Rd (overall)	Player Chosen	From	Rd	Player Chosen	From
1 (6)	A.J. Shannon	University of Virginia	2	Todd Richard	University of Hartford
4 (36)	Adam Doneger	Johns Hopkins University	2	Pat Maddalena	Burlington, ON
5 (46)	Scott Gillingham	Mississuaga, ON	3	Trent Hill	Six Nations, ON
6 (56)	David Brown	Toronto, ON	3	Adam Pascal	Middlebury College
7 (66)	Nathan Russell	New Westminster, BC	3	Steve Evans	Peterborough, ON
8 (77)	Jon lanucci	Coquitlam, BC	4	Scott Self	Peterborough, ON
		, ,	5	Sean Holmes	Mississauga, ON
2003 DIS	PERSAL DRA	.FT	6	Scott Hochstadt	University of Maryland
Rd (overall)	Player Chosen		7	Mario Lopez	University of Massachusetts
1 (9)	Jason Clark		7	Josh Black	St. Catharines, ON
2 (20)	Marc Landriault		8	Marcus Mayus	Pace University
3 (31)	Mike Hamilton		9	Tyler Francey	Whitby, ON
- ()			-	.,,	······ / / -··
2002 ENT	TRY DRAFT		199	8 ENTRY DRAFT	
Rd (overall)	Player Chosen	From	Rd	Player Chosen	From
1 (3)	Billy Dee Smith	Mercyhurst College	1	Matt Disher	New Westminster, BC
4 (43)	Mike Longboat	St. Catharines, ON	2	John Fay	Duke University
4 (45)	Tyler Harris	Clarington, ON	3	Ryan McDermott	Nazareth College
5 (55)	Louis Alfred	Kahanwake, ON	4	D'Arcy Sweet	Butler University
7 (79)	Vincent Crawford	Whitby, ON	5	Rich Schwanke	Hobart College
8 (91)	Francis Dostie	Brampton, ON	5	John Lipinski	St. Catharines, ON
9 (103)	Craig Sleeman	Nazareth College	6	Andy Ogilvie	Coquitlam, BC
	3	,	7	Jamie Bowen	North Shore, BC
2001 ENT	TRY DRAFT		8	Tim Bomberry	Six Nations, ON
Rd (overall)	Player Chosen	From	9	Scott Komer	Burlington, ON
2 (18)	Brad Self	Peterborough, ON			, , , , , , , , , , , , , , , , , , ,
3 (27)	Bryan Sanchez	Middlebury College	199	7 ENTRY DRAFT	
5 (61)	Milan Gajic	Burnaby, BC	Rd	Player Chosen	From
6 (74)	Dan Bowman	St. Catherines, ON	1	Casey Zaph	Peterborough, ON
7 (87)	Randy McNeil	St. Joseph's	1	Marty O'Brien	Whitby, ON
8 (100)	Al Terilli	Nazareth College	2	Bob Henry	Six Nations, ON
9 (113)	Jeff Hochalter	Burlington, ON	3	Gary Scott	Orangeville, ON
		•	4	Clay Squire	Six Nations, ON
2000 ENT	TRY DRAFT		5	Sean Howe	St. Catharines, ON
Rd (overall)	Player Chosen	From	6	Cort Knodel	Canisius College
1 (2)	Ryan Powell	Syracuse University	7	Chris Clark	Michigan State University
2 (13)	Ryan Curtis	University of Virginia	8	Chris Levis	Six Nations, ON
2 (15)	Patrick Merril	Orangeville, ON	9	Jeff Hanson	Burnaby, BC
3 (20)	Joe Ceglia	Syracuse University			,,,,,,,,,,,,,,,,,,,,,,,,,,,,,,,,,,,,,,,
5 (43)	Tim Byrnes	Syracuse University	199	6 ENTRY DRAFT	
6 (52)	Drew McKnight	University of Virginia	Rd	Player Chosen	From
7 (61)	T.J. Durnan	Duke University	1	Mike Murray	Brampton, ON
8 (65)	Jake Coon	Nazareth College	2	Rusty Kruger	Orangeville, ON
8 (70)	Jared Frood	Duke University	3	Gary Scott	Orangeville, ON
9 (79)	Kevin Kelley	Syracuse University	4	Jim Rankin	Orangeville, ON
/		-,	5	Ryan Sanderson	RIT
			-	, 411 54114615011	Till I



All-Time Draft Choices

1995	ENTRY	DRAFT

Kd	Player Chosen	From
1	Jason Luke	St. Catharines, ON
2	Shaydon Santos	Brock University
3	John Grant, Jr.	Peterborough, ON
4	Tracey Kelusky	Peterborough, ON
5	Brian Beisel	Brampton, ON

1992 FNTDV DDAFT

1//2 LIVI		
Rd	Player Chosen	From
1	Tom Marechek	Syracuse University
2	Troy Cordingley	Lakehead University
3	Miles General	Six Nations, ON
4	Randy Mearns	Canisius College
5	Marty Calder	Brock University

1994 ENTRY DRAFT

Rd	Player Chosen	From
1	Rodd Squire	Six Nations, ON
2	Grant Johnston	Brock University
3	Travis Kilgour	St. Catharines, ON
3	Jamie Batley	UMBC
4	Mike Hasen	Brock University
5	Kevin Haynes	Loyola

1991 FNITRY DRAFT

1//1	LIVINI DIVALI	
Rd	Player Chosen	From
1	Darris Kilgour	Nazareth College
2	John Zulberti	Syracuse University
3	Jacob Lazore	Nazareth College
4	Darren Mutch	Niagara, ON
5	Ross Cowie	Brock University

1993 ENTRY DRAFT

Rd	Player Chosen	From
1	Gil Nieuwendyk	Barrie, ON
2	Andy Shaughnessy	Sir Sanford Fleming
3	Tyson Leies	Victoria, BC
4	Jeff Hardill	Peterborough, ON
5	Jamie Grimoldby	Georgian College

ALL-TIME REGULAR SEASON RECORD VS. OTHER TEAMS

	Н	om	e	Away	Overall
	GP	W	L	GP W I	L GPW L
Arizona	2	2	0	1 1 (3 3 0
(as Columbus)	3	3	0	3 3 (6 6 0
Boston	1	1	0	1 1 (2 2 0
Calgary	1	1	0	4 3 1	5 4 1
Chicago	2	2	0	2 2 (4 4 0
Colorado	4	3	1	2 0 2	2 6 3 3
(as Wash.)	2	1	1	2 2 (4 3 1
(as Pittsburgh)	0	0	0	1 0 1	1 1 0 1
(as Baltimore)	8	6	2	5 4 1	13 10 3
Edmonton	0	0	0	1 0 1	1 1 0 1
Minnesota	8	6	2	5 5 (13 11 2
Orlando	4	3	1	4 1 3	8 4 4
Philadelphia	22	13	9	19 8 1	1 41 21 20
Portland	3	3	0	1 0 1	1 4 3 1
Rochester	18	9	9	21 6 1	5 39 15 24
San Jose	1	1	0	1 1 (2 2 0
(as Albany)	4	3	1	4 3 1	8 6 2
Toronto	16	4	12	12 7 5	28 11 17
(as Ontario)	1	1	0	1 0 1	1 2 1 1
Washington	0	0	0	1 0 1	1 1 0 1

ALL-TIME PLAYOFF RECORD VS. OTHER TEAMS

	Н	om	e	A۱	νa	y	Overall
	GP	W	L	GP '	W	L	GP W L
Boston	1	1	0	0	0	0	1 1 0
Calgary	1	1	0	1	0	1	2 1 1
Colorado	1	0	1	0	0	0	1 0 1
Minnesota	2	2	0	0	0	0	2 2 0
New York	2	2	0	1	0	1	3 2 1
Philadelphia	5	3	2	2	1	1	7 4 3
Portland	1	1	0	0	0	0	1 1 0
Rochester	5	2	3	3	1	2	8 3 5
Toronto	0	0	0	2	1	1	2 1 1

2011 NLL Media Guide and Record Book • 14

Single-Season Records

0		_
GOALS		
John Tavares	51	2009
John Tavares	51	2001
Mark Steenhuis	51	2009
John Tavares	49	2004
John Tavares	49	2003
Shawn Williams	46	2001
John Tavares	43	2005
John Tavares	42	2007
John Tavares	42	2002
John Tavares	41	1996
ASSISTS		
John Tavares	64	2001
John Tavares	61	2007
John Tavares	59	2005
John Tavares	58	2008
John Tavares	58	2003
Mark Steenhuis	54	2010
John Tavares	53	2006
Mark Steenhuis	50	2009
John Tavares	49	2000
Derek Malawsky	47	2001
John Tavares	46	2002
POINTS		
John Tavares	115	2001
John Tavares	107	2003
John Tavares	103	2007
John Tavares	102	2005
Mark Steenhuis	101	2009
John Tavares	94	2009
John Tavares	93	2004
Mark Steenhuis	90	2010
John Tavares	88	2002
John Tavares	87	2008
John Tavares	85	2006
LOOSE BAL	LS	
Pat McCready	173	2002
Pat McCready	166	2004
Steve Dietrich	165	2003
Steve Dietrich	156	2002
John Tavares	155	2003
Pat McCready	154	2006
John Tavares	145	2002
Mark Steenhuis	144	2006
Mark Steenhuis	141	2005
Jim Veltman	130	1994



Kyle Laverty	70	2008
Kyle Laverty	66	2007
Kyle Laverty	63	2004
Billy Dee Smith	60	2005
Chris White	59	2008
Andy Ogilvie	59	2000
Billy Dee Smith	58	2008
Tom Phair	58	1997
Andy Ogilvie	56	2003
Billy Dee Smith	56	2004
FACE-OFFS	Won	
Cory Bomberry	142	2006
Craig Stevenson	121	2000
Rob Kirkby	116	2001
Rob Kirkby	109	2002
Mike Accursi	102	2003

586

568

511

480

451

2002

2006

2005

2003

2009

SAVES Steve Dietrich

Steve Dietrich

Steve Dietrich

Steve Dietrich

Ken Montour



Career Records

GAMES PLA	AYED
John Tavares	236
Rich Kilgour	200
Kyle Couling	113
Pat McCready	112
Mark Steenhuis	124
Mike Accursi	108
Billy Dee Smith	106
Steve Dietrich	88
Clay Hill	83
Kyle Laverty	76
_	
GOALS	
John Tavares	692
Mark Steenhuis	257
Mike Accursi	207
Darris Kilgour	128
Troy Cordingley	96
Rich Kilgour	94
Dan Teat	84
Jason Crosbie	81
Delby Powless	74

71

71

Jonas Derks

Pat McCready

LOOSE BALLS			
John Tavares	1,941		
Pat McCready	990		
Mark Steenhuis	986		
Rich Kilgour	824		
Mike Accursi	573		
Kyle Couling	515		
Jim Veltman	459		
Steve Dietrich	391		
Darris Kilgour	368		
Andy Ogilvie	334		
PENALTY MIN	NUTES		
PENALTY MIN Billy Dee Smith	NUTES 375		
Billy Dee Smith	375		
Billy Dee Smith John Tavares	375 296		
Billy Dee Smith John Tavares Kyle Laverty	375 296 296		
Billy Dee Smith John Tavares Kyle Laverty Rich Kilgour	375 296 296 273		
Billy Dee Smith John Tavares Kyle Laverty Rich Kilgour Darris Kilgour	375 296 296 273 257		
Billy Dee Smith John Tavares Kyle Laverty Rich Kilgour Darris Kilgour Pat McCready	375 296 296 273 257 251		

FACE-OFFS	Won
Cory Bomberry	365
Rich Kilgour	359
Mike Accursi	332
Darris Kilgour	255
Rob Kirkby	225
SAVES	
Steve Dietrich	2,748
Ross Cowie	1,133
Ken Montour	1,103
Mike Thompson	1,069
Pat O'Toole	682



Mark Steenhuis

182

Building A, Unit 9B, 6120-2nd Street S.E. • Calgary, Alberta T2H 2L8 Phone: 403-294-9244 • Fax: 403-206-4888 • www.calgaryroughnecks.com

CLUB DIRECTORY



Brad Banister President, GM and Governor



Terry Britton Chief Financial Officer and Alternate Governor



Dave Pym Head Coach



President, General Manager & Governor:	Brad Banister
Chief Financial Officer & Alternate Governor:	Terry Britton
Head Coach:	Dave Pym
Assistant Coaches:	Curt Malawsky & Rod Jensen
Media Relations Manager:	Allana Minchau
Game Day Operations:	
Head Trainer:	Neil Heraott
Equipment Manager:	Chris Norton
TEAM INFORMATION	
Home Arena/Seating Capacity	Scotiabank Saddledome/19,289
NLL Team Established	2001
Colors	Red, White, Grey and Black

2011 SCHEDULE

	2011 OCHLED OLL	
Jan. 8	BUFFALO	9:30 p.m.
Jan. 9	at Washington	8 p.m.
Jan. 15	COLORADO	9:30 p.m.
Jan. 22	WASHINGTON	9:30 p.m.
Jan. 28	at Edmonton	9 p.m.
Jan. 29	EDMONTON	9:30 p.m.
Feb. 12	at Toronto	7 p.m.
Feb. 20	at Edmonton	4 p.m.
Mar. 5	at Philadelphia	7 p.m.
Mar. 13	at Washington	8 p.m.
Mar. 19	EDMONTON	9:30 p.m.
Mar. 25	TORONTO	9:30 p.m.
Apr. 1	MINNESOTA	9:30 p.m.
Apr. 2	at Minnesota	7 p.m.
Apr. 8	COLORADO	9:30 p.m.
Apr. 15	at Colorado	9 p.m.

All Times FT

2010 RESULTS

Regular Season Record: 10-6 • Playoffs: 0-1						
Jan. 10	MINNESOTA	W, 12-7				
Jan. 15	at Minnesota	L, 10-12				
Jan. 23	WASHINGTON	L, 15-16				
Jan. 30	at Edmonton	L, 11-14				
Feb. 5	EDMONTON	W, 13-8				
Feb. 14	TORONTO	W, 10-8				
Feb. 19	at Washington	W, 13-9				
Mar. 6	PHILADELPHIA	W, 15-7				
Mar. 13	WASHINGTON	L, 11-12				
Mar. 20	at Orlando	W, 13-6				
Mar. 26	MINNESOTA	L, 13-17				
Apr. 2	at Toronto	L, 8-9				
Apr. 3	at Rochester	W, 11-9				
Apr. 10	COLORADO	W, 12-11				
Apr. 16	at Edmonton	W, 15-14 (ot)				
Apr. 23	at Colorado	W, 11-10				
May 1	EDMONTON *	L, 7-11				

^{* -} Playoff game



2010 Regular Season Statistics

No.	PLAYER	POS	GP	G	Α	PTS	PIM	LB	FOA	FOW	F0%	PP	PPA	SHG	SHA	GW	ОТ	EN	SOG	SH	SH%
19	Josh Sanderson	F	16	34	70	104	2	67	0	0	0.000	12	20	1	2	3	1	0	133	172	0.198
44	Dane Dobbie	F	16	38	42	80	18	69	0	0	0.000	11	13	1	4	0	0	1	151	203	0.187
17	Tracey Kelusky	F	13	30	34	64	10	56	0	0	0.000	10	11	2	0	3	0	0	117	156	0.192
71	Scott Ranger	F	16	24	27	51	11	62	0	0	0.000	2	6	0	4	2	0	0	106	135	0.178
77	Jeff Shattler	F	16	16	35	51	8	141	0	0	0.000	1	4	2	2	2	0	1	92	122	0.131
8	Craig Conn	F	16	19	23	42	27	61	14	5	0.357	6	7	1	1	0	0	0	82	108	0.176
9	Kaleb Toth	F	10	13	22	35	13	29	1	1	1.000	0	9	0	1	0	0	0	68	100	0.130
14	Jeff Moleski	D	16	6	10	16	36	97	0	0	0.000	0	0	1	0	0	0	0	19	26	0.231
40	Nolan Heavenor	T	14	2	10	12	8	99	271	164	0.605	0	2	0	1	0	0	0	14	20	0.100
10	* Curtis Manning	D	16	4	4	8	36	72	1	1	1.000	0	0	0	0	0	0	0	9	19	0.211
16	Mike Carnegie	D	16	2	6	8	24	68	0	0	0.000	0	0	0	0	0	0	0	7	7	0.286
7	Rob Van Beek	T	10	1	7	8	15	30	0	0	0.000	0	0	0	0	0	0	0	7	8	0.125
20	Bruce Codd	D	16	0	6	6	2	76	0	0	0.000	0	0	0	0	0	0	0	2	4	0.000
4	Devan Wray	T	6	0	5	5	2	41	100	57	0.570	0	0	0	0	0	0	0	1	1	0.000
37	Andrew McBride	D	15	0	5	5	18	66	0	0	0.000	0	0	0	0	0	0	0	3	4	0.000
80	Peter McFetridge	D	4	3	1	4	4	16	0	0	0.000	0	0	0	0	0	0	0	7	11	0.273
24	Scott Carnegie	D	15	1	3	4	25	54	0	0	0.000	0	0	0	0	0	0	0	5	5	0.200
33	Mike Poulin (total)	G	6	0	2	2	0	4	0	0	0.000	0	0	0	0	0	0	0	0	0	0.000
	BOS	G	2	0	0	0	0					0	0	0	0	0	0	0		0	0.000
	CGY	G	4	0	2	2	0					0	0	0	0	0	0	0		0	0.000
30	Matt King	G	8	0	2	2	2	23	0	0	0.000	0	0	0	0	0	0	0	0	0	0.000
55	Mike Kilby	D	15	0	2	2	14	33	0	0	0.000	0	0	0	0	0	0	0	2	2	0.000
15	x Rob Kirkby	D	5	0	1	1	10	14	42	21	0.500	0	0	0	0	0	0	0	1	1	0.000
33	x Chris Levis	G	1	0	0	0	0	0	0	0	0.000	0	0	0	0	0	0	0	0	0	0.000
28	*x Carlton Schuss	F	1	0	0	0	0	1	0	0	0.000	0	0	0	0	0	0	0	0	1	0.000
26	Craig Gelsvik	D	4	0	0	0	2	5	0	0	0.000	0	0	0	0	0	0	0	1	1	0.000
	BENCH		16	0			20													0	
TOTA	LS		16	193	317	510	307	1183	429	249		42	72	8	15	10	1	2	827	1106	0.175

No.	GOALIE	GP	MINS	W	L	EN	GA	GAA	SA	SVS	SV%
33	Mike Poulin (total)	17	405	5	3	1	66	9.79	305	239	0.784
	BOS	5	71	0	2	0	16	13.54	63	47	0.746
	CGY	12	334	5	1	1	50	8.99	242	192	0.793
30	Matt King	16	597	5	4	0	112	11.27	428	316	0.738
33	x Chris Levis	4	31	0	1	0	6	11.75	23	17	0.739
	TOTALS	16	962	10	6	1	168	10 49	693	525	0.758



2010 ENTRY DRAFT						
Rd (overall)	Player Chosen	From				
1 (3)	Curtis Dickson	Univ. of Delaware				
1 (6)	Dan MacRae	R.I.T.				
1 (8)	Brandon Ivey	Orangeville, ON				
2 (17)	Derek Hopcroft	Bellarmine Univ.				

2010 DISPERSAL DRAFT

Rd (overall)	Player Chosen
2 (18)	Kurtis Wagar
3 (28)	Keith Cromwell
4 (37)	Rob Smith
5 (42)	Brian Spallina

2009 ENTRY DRAFT

Rd (overall)	Player Chosen	From
3 (27)	Carlton Schuss	Delta, B.C.
5 (51)	Garrett Werschke	Calgary, AB
6 (62)	Casey MacIntyre	Calgary, AB

2009 DISPERSAL DRAFT

Rd (overall)	Player Chosen
1 (11)	Luke Forget
2 (22)	Dayne Michaud

2008 ENTRY DRAFT

Rd (overall)	Player Chosen	From
1 (6)	Curtis Manning	Simon Fraser University
2 (15)	Cayle Ratcliff	UMBC
2 (20)	Joe Vetere	Burnaby, BC
4 (42)	Joel Henry	Victoria, BC
5 (50)	Bryan Johnson	Bellarmine University
5 (55)	Eric Lamothe	Canisius College
6 (68)	Tyler Pridham	Calgary, AB

2008 DISPERSAL DRAFT (CHICAGO)

Rd (overall)	Player Chosen
1 (5)	Tom Montour

2008 DISPERSAL DRAFT (ARIZONA)

Rd (overall)	Player Chose
1 (6)	Bruce Codd

Rd (overall)	Player Chosen	From
1 (4)	Dane Dobbie	Burnaby, BC
1 (10)	Peter McFetridge	Burnaby, BC
2 (22)	Jamie Lincoln	Burnaby, BC
3 (38)	Scott DeFransesco	Mississuaga, ON
4 (52)	John McClure	Brampton, ON
5 (66)	Geoff Rainsford	Calgary, AB
6 (80)	Kyle Morwick	Victoria, BC

2007 DISPERSAL DRAFT

Rd (overall)	Player Chosen
1 (9)	Pat Campbell
2 (16)	Bruce Codd
3 (33)	Grea Hinman

2006 ENTRY DRAFT

Rd (overall)	Player Chosen	From
1 (9)	Kyle Wailes	Brown University
2 (14)	Luke Hinton	Victoria, BC
5 (60)	Jordan Sealock	Calgary, AB

2005 ENTRY DRAFT

Rd (overall)	Player Chosen	From
2 (18)	Callum Crawford	Dowling College
2 (20)	Andy Secore	Six Nations, ON
4 (34)	Ryan Tasker	Surrey, BC
4 (40)	Brett Christensen	Calgary, AB
5 (51)	Andrew Kirkadly	Calgary, AB
6 (63)	Paddy Corrigan	Burnahy, BC

2005 DISPERSAL DRAFT

Rd (overall)	Player Chosen
1 (7)	Matt King

2004 ENTRY DRAFT

Rd (overall)	Player Chosen	From
1 (9)	Matt Morehouse	Surrey, BC
2 (15)	Ryan Sharp	Whitby, ON
2 (19)	Jeff Callard	Surrey, BC
5 (54)	Josh Broderick	Calgary, AB
6 (64)	Gary Roberts	

2004 DISPERSAL DRAFT

2001 210	LIGHT DIG
Rd (overall)	Player Chosen
1 (10)	Pick Forfeited

(Signed Unrestricted Free Agent Andy Ogilvie)

2 (20) Rob Williams



2003 ENTRY DRAFT

2005 LIV	IKI DIVII I	
Rd (overall)	Player Chosen	From
1 (2)	Taylor Wray	Duke University
3 (23)	Brad McDonald	Orangeville, ON
4 (34)	Jeff Moleski	Prince George, BC
5 (44)	Sterling Mitchel	Victoria, BC
6 (54)	Peter Gut St.	Andrews College
7 (64)	Chris Milhus	Calgary, AB
9 (75)	Robert McGowen	Port Coquitlam, BC

2003 DISPERSAL DRAFT

2000 210	LIGHT DIGH
Rd (overall)	Player Chosen
1 (7)	Kyle Laverty
2 (18)	Kevin Dostie
3 (29)	John Tarbell

ALL-TIME REGULAR SEASON RECORD VS. OTHER TEAMS

	ш	om		Away	Overall
	GP		L	GP W L	GP W L
Arizona	5	5	0	6 3 3	11 8 3
(as Columbus)	2	2	0	1 0 1	2 2 1
Boston	1	1	0	0 0 0	1 1 0
Buffalo	4	1	3	1 0 1	5 1 4
Colorado	11	5	6	9 4 5	20 9 11
(as Wash.)	0	0	0	1 1 0	1 1 0
Edmonton	6	4	2	9 7 2	15 11 4
Minnesota	4	3	1	2 1 1	6 4 2
Orlando	1	1	0	4 2 2	5 3 2
Philadelphia	2	1	1	1 0 1	3 1 2
Portland	4	3	1	4 2 2	8 5 3
Rochester	1	1	0	3 1 2	4 2 2
Washington	9	3	6	10 7 3	19 10 9
(as Albany)	1	0	1	0 0 0	1 0 1
Toronto	9	4	5	10 2 8	19 6 13

ALL-TIME PLAYOFF RECORD VS. OTHER TEAMS

	Н	om	e	Α	wa	y	0	ver	all
	GP	W	L	GP	W	L	GP	W	L
Arizona	2	0	2	0	0	0	2	0	2
Buffalo	1	1	0	1	0	1	2	1	1
Colorado	1	1	0	3	2	1	4	3	1
Edmonton	1	0	1	0	0	0	1	0	1
Washington	1	1	0	1	1	0	2	2	0
Portland	1	0	1	0	0	0	1	0	1
Orlando	1	1	0	0	0	0	1	1	0

All-Time Draft Choices

2002 ENTRY DRAFT

2002 E11	THE DIGHT	
Rd (overall)	Player Chosen	From
2 (14)	Andrew McBride	New Westminster, BC
3 (26)	John David Smithson	Toronto, ON
3 (27)	Jeremy Richardson	Edmonton, AB
3 (33)	Jeff Frazer	Toronto, ON
4 (38)	Jordan Hernandez	Port Coquitlam, BC
5 (50)	Riley Kemp	Victoria, BC
6 (62)	Jordan West-Prat	Maple Ridge, BC
7 (74)	Chris Wellham	Victoria, BC
8 (86)	Thomas Haydon	Delta, BC
9 (98)	Trent Smalley	Delta, BC

2001 EXPANSION DRAFT

Rd (overall)	Player Chosen	From
2 (8)	Randy Mearns	Rochester
3 (11)	D'Arcy Berthiume	Albany
4 (14)	Marc Landreault	Rochester
5 (17)	Jamie Raffan	Montreal
6 (24)	Jeff Shirk	Philadelphia
7 (27)	Dan Denihan	New York
8 (30)	Kevin Howard	Rochester

2001 ENTRY DRAFT

Rd (overall)	Player Chosen	From
1 (2)	Blaine Manning	Radford University
3 (29)	Matt King	Victoria, BC
3 (34)	Shawn Cable	Victoria, BC
4 (41)	Nicci Johnston	New Westminster, BC
4 (49)	Lewis Ratcliff	Coquitlam, BC
5 (53)	Jimmy Quinlan	New Westminster, BC
6 (69)	Nick Quinn	Whittier College
7 (81)	Greg Rennie	Port Coquitlam, BC
8 (93)	Mark Miyashita	Burnaby, BC
9 (105)	Andrew Biers	Victoria, BC

Calgar

Single-Season Records

	91	iigic sci
GOALS		
Lewis Ratcliff	50	2007
Tracey Kelusky	45	2005
Dane Dobbie	41	2009
Ben Prepchuk	40	2002
Dane Dobbie	38	2010
Kaleb Toth	38	2005
Ted Dowling	38	2004
Kaleb Toth	38	2002
Lewis Ratcliff	37	2006
Tracey Kelusky	37	2003
Lewis Ratcliff	36	2005
Chris Panos	36	2002
ASSISTS		
Josh Sanderson	74	2009
Lewis Ratcliff	54	2007
Lewis Ratcliff	54	2006
Tracey Kelusky	53	2009
Tracey Kelusky	53	2007
Lewis Ratcliff	50	2005
Kaleb Toth	47	2009
Kaleb Toth	47	2007
Jason Wulder	45	2002
Kaleb Toth	41	2002
Scott Ranger	39	2008
Ben Prepchuk	38	2002
·		
POINTS		
Josh Sanderson	104	2010
Lewis Ratcliff	104	2007
Josh Sanderson	103	2009
Lewis Ratcliff	91	2006
Tracey Kelusky	88	2007
Lewis Ratcliff	86	2005
Tracey Kelusky	84	2009
Dane Dobbie	80	2010
Kaleb Toth	80	2009
Kaleb Toth	79	2002
Ben Prepchuk	78	2002
Tracey Kelusky	77	2005
Dane Dobbie	76	2009



AND DESCRIPTION OF THE PERSON	A 10	
LOOSE BAL	LS	
Jeff Shattler	141	2010
Kyle Goundrey	127	2003
Jeff Shattler	119	2009
Taylor Wray	119	2007
Jesse Phillips	118	2002
Bruce Codd	114	2008
Jeff Shattler	114	2007
Jeff Shattler	110	2008
Jeff Moleski	108	2007
Tyson Leies	108	2003
Jesse Phillips	104	2003
Taylor Wray	102	2006
PENALTY M	INUTE	S
Jesse Phillips	69	2005
Jesse Phillips	53	2002
Rob Desormeaux	47	2002
Scott Carnegie	46	2009
Andrew McBride	46	2008
Andrew McBride	44	2005
Taylor Wray	44	2004
Neil Doddridge	43	2004
Neil Doddridge	41	2003
Rob Kirkby	41	2003
Ryan McNish	40	2006
Rob Kirkby	40	2006

Devan Wray	239	2006
Devan Wray	215	2007
Iordan Sundher	172	2002
Nolan Heavenor	164	2010
Nolan Heavenor	156	2008
Brad Macarthur	151	2004
SAVES		
Matt King	603	2002
Curtis Palidwor	561	2005
Curtis Palidwor	554	2006
Curtis Palidwor	502	2003
Curtis Palidwor	496	2004

FACE-OFFS WON



Career Records

GAMES PLAYED)
Kaleb Toth	137
Andrew McBride	122
Tracey Kelusky	113
Kyle Goundrey	92
Lewis Ratcliff	90
Jason Wulder	78
Devan Wray	77
Matt King	72
Jesse Phillips	70
Jeff Moleski	69
Curtis Palidwor	64

GOALS	
Tracey Kelusky	256
Kaleb Toth	255
Lewis Ratcliff	210
Jason Wulder	108
Kyle Goundrey	78
Scott Ranger	70
Jeff Shattler	62
Ted Dowling	49

46

40

Curt Malawsky

Ben Prepchuk

ASSISTS	
Kaleb Toth	312
Lewis Ratcliff	251
Tracey Kelusky	283
Kyle Goundrey	187
Jason Wulder	154
Josh Sanderson	152
Jeff Shattler	97
Scott Ranger	90
Jesse Phillips	62
Andrew McBride	53
Taylor Wray	46

POINTS	
Kaleb Toth	567
Tracey Kelusky	539
Lewis Ratcliff	461
Kyle Goundrey	265
Jason Wulder	262
Josh Sanderson	221
Scott Ranger	160
Jeff Shattler	159
Jesse Phillips	101
Curt Malawsky	88

LOOSE BALLS	
Kaleb Toth	612
Tracey Kelusky	537
Jeff Shattler	484
Jesse Phillips	464
Lewis Ratcliff	432
Kyle Goundrey	428
Andrew McBride	420
Taylor Wray	393
Jeff Moleski	389
Devan Wray	383

PENALTY MIN	IUTES
Andrew McBride	232
Jesse Phillips	210
Taylor Wray	148
Jeff Moleski	145
Kaleb Toth	138
Ryan McNish	129
Rob Kirkby	110
Kyle Goundrey	94
Neil Doddridge	84
Andy Ogilvie	82

FACE-OFFS	WON
Devan Wray	765
Nolan Heavenor	340
Brad MacArthur	275
Jordan Sundher	233
Rob Kirkby	216

SAVES

JAVLJ	
Curtis Palidwor	2,113
Matt King	1,351
Andrew Leyshon	601
Pat Campbell	583
Ryan Avery	244



Pepsi Center • 1000 Chopper Circle • Denver, CO 80204 Phone: 303-405-1100 • Fax: 720-931-2059 • www.coloradomammoth.com

CLUB DIRECTORY







Steve Govett Governor, GM and President



Bob Hamley Head Coach



Owner:	E. Stanley Kroenke
President, General Manager & Governor:	Steve Govett
Assistant General Manager:	Bill Hall
Executive Assistant to the GM:	Don Sunblade
Head Coach:	Bob Hamley
Assistant Coaches:	Ed Comeau Sean Ferris
Special Assistant to the Head Coach:	Ward Sanderson
Special Assistant to the Head Coach: Athletic Trainer: Equipment Manager:	Craig Magri
Equipment Manager:	Greg Martinez
Director of Business Operations / Public Relations:	losh Gross
Manager, Marketing & Public Relations:	Scott Gales
TEAM INFORMATION	
Home Arena/Seating Capacity	Pepsi Center/18,007
NLL Team Established	1986 (Relocated from Washington in 2002)
Colors	Burgandy, Black, Silver and White

	2011 SCHEDU	ILE
Jan. 8	WASHINGTON	9 p.m.
Jan. 15	at Calgary	9:30 p.m.
Jan. 22	PHILADELPHIA	9 p.m.
Jan. 29	at Philadelphia	7 p.m.
Feb. 5	WASHINGTON	9 p.m.
Feb. 12	at Boston	7:30 p.m.
Feb. 18	at Washington	11 p.m.
Feb. 20	MINNESOTA	8 p.m.
Mar. 4	MINNESOTA	9 p.m.
Mar. 26	BOSTON	9 p.m.
Apr. 1	at Edmonton	9:30 p.m.
Apr. 2	EDMONTON	9 p.m.
Apr. 8	at Calgary	9:30 p.m.
Apr. 9	at Edmonton	9 p.m.
Apr. 15	CALGARY	9 p.m.
Apr. 23	at Minnesota	8:30 p.m.

2010 RESULTS

R	egular Season Record: 4	I-12 • Playoffs: DNQ
Jan. 9	at Washington	L, 8-17
Jan. 16	EDMONTON	L, 13-14
Jan. 22	at Minnesota	W, 15-14 (ot)
Jan. 23	at Philadelphia	W, 12-11 (ot)
Jan. 30	WASHINGTON	L, 11-12
Feb. 5	ORLANDO	L, 5-12
Feb. 20	at Minnesota	L, 5-15
Feb. 27	MINNESOTA	L, 12-13
Mar. 13	EDMONTON	L, 9-13
Mar. 26	WASHINGTON	L, 14-15
Mar. 27	at Washington	L, 9-12
Apr. 3	at Buffalo	W, 12-11 (ot)
Apr. 9	at Edmonton	W, 14-10
Apr. 10	at Calgary	L, 11-12
Apr. 16	BOSTON	L, 7-9
Apr. 23	CALGARY	L, 10-11

All Times ET



2010 Regular Season Statistics

No.	PLAYER	POS	GP	G	Α	PTS	PIM	LB	FOA	FOW	F0%	PP	PPA	SHG	спи	GW	ОТ	EN	SOG	SH	SH%
85	Jamie Shewchuk	F	16	31	35	66	13	83	0	0	0.000	3	6	3 nu) ()	1	0	0	123	эп 171	0.181
6	Brian Langtry	F	16	24	41	65	6	68	0	0	0.000	2	12	0	0	0	0	0	153		0.101
10	* Alex Gajic	F	16	26	22	48	29	57	0	0	0.000	8	3	1	0	1	1	0	85		0.122
1	Jed Prossner	F	13	25	10	35	0	58	0	0	0.000	5	1	0	0	0	0	0	87		0.230
91	Cory Conway	F	10	9	25	34	9	40	0	0	0.000	3	6	0	1	0	0	0	52	76	0.217
18	Derek Malawsky (total		9	8	22	30	4	30	0	0	0.000	0	5	0	0	0	0	0	38	53	0.110
10	COL	, i	9	8	22	30	4	30	v	U	0.000	0	5	0	0	0	0	0	50	53	0.151
7	Chad Culp	F	13	7	23	30	6	42	1	0	0.000	0	2	0	0	0	0	0	42	64	0.109
9	* Ilija Gajic	F	10	16	11	27	23	54	1	0	0.000	2	2	1	0	0	0	0	81	107	0.150
27	* Cliff Smith	Ť	13	10	10	20	16	39	20	10	0.500	0	1	0	0	0	0	0	39	56	0.179
8	Nick Carlson	Ť	15	3	13	16	12	71	0	0	0.000	0	1	0	0	1	1	0	13	16	0.188
19	Nenad Gajic	Ť	9	0	13	13	10	40	0	0	0.000	0	1	0	0	0	0	0	10	13	0.000
65	Jamie Floris (total)	F	4	2	4	6	0	4	24	11	0.458	0	0	0	0	0	0	0	4	7	0.286
05	COL	F	4	2	4	6	0			• • •	01.50	0	0	0	0	0	0	0		7	0.286
28	Tom Ethington	D	15	2	4	6	6	57	0	0	0.000	0	0	0	1	1	1	0	5	5	0.400
48	Rich Catton	D	14	1	5	6	11	42	0	0	0.000	0	0	0	1	0	0	0	4	5	0.200
20	Bruce Murray	D	16	1	4	5	30	78	0	0	0.000	0	1	0	1	0	0	0	5	5	0.200
36	Chris McKay	D	10	1	3	4	8	73	6	1	0.167	0	0	1	0	0	0	0	4	5	0.200
33	x Peter Veltman	F	5	0	4	4	5	8	19	11	0.579	0	0	0	0	0	0	0	7	11	0.000
41	Andrew Leyshon	G	6	0	4	4	0	4	0	0	0.000	0	0	0	1	0	0	0	0	0	0.000
17	* Brad Richardson	D	14	0	4	4	18	77	362	167	0.461	0	0	0	0	0	0	0	2	5	0.000
14	Steve Forsythe	D	9	0	3	3	2	20	0	0	0.000	0	0	0	0	0	0	0	1	1	0.000
11	John Gallant	D	13	0	3	3	6	57	0	0	0.000	0	0	0	0	0	0	0	1	1	0.000
77	* Shawn Dhaliwal	F	1	0	2	2	0	1	0	0	0.000	0	0	0	0	0	0	0	4	4	0.000
25	x Chris Gill	F	2	1	0	1	0	6	0	0	0.000	0	0	0	0	0	0	0	4	8	0.125
30	Chris Levis (total)	G	6	0	1	1	0	2	0	0	0.000	0	0	0	0	0	0	0	0	0	0.000
	CGY	G	1	0	0	0	0					0	0	0	0	0	0	0		0	0.000
	COL	G	5	0	1	1	0					0	0	0	0	0	0	0		0	0.000
	x Curtis Palidwor	G	1	0	0	0	0	0	0	0	0.000	0	0	0	0	0	0	0	0	0	0.000
88	*x Neil Tyacke	G	1	0	0	0	0	0	0	0	0.000	0	0	0	0	0	0	0	0	0	0.000
26	*x Matt Wilson	D	2	0	0	0	0	4	4	3	0.750	0	0	0	0	0	0	0	0	0	0.000
5	x David Morgan	D	3	0	0	0	12	5	0	0	0.000	0	0	0	0	0	0	0	0	0	0.000
24	* Ryan McFadyen	D	8	0	0	0	52	15	0	0	0.000	0	0	0	0	0	0	0	1	1	0.000
	BENCH		16	0			12													0	
	TOTALS		16	167	266	433	290	1035	437	203		23	41	4	5	4	3	0	765	1038	0.161
No.	GOALIE	GP	MINS	W	L	EN	GA	GAA	SA	svs	SV%										
0	x Curtis Palidwor	1	21	0	0	0	4	11.33	19	15	0.789										
30	Chris Levis (total)	15	588	2	10	1	112	11.44	474	362	0.764										
	CGY	4	31	0	1	0	6	11.75	23	17	0.739										
	COL	11	557	2	9	1	106	11.43	451	345	0.765										
41	Andrew Leyshon	16	372	2	3	1	83	13.38	292	209	0.716										
88	*x Neil Tyacke	4	18	0	0	0	6	20.47	9	3	0.333										
	TOTALS	16	968	4	12	2	199	12.34	771	572	0.742										





Rd (overall)	Player Chosen	From
2 (11)	Ned Crotty	Duke University
3 (22)	Ken Clausen	University of Virginia
5 (42)	John Rae	Barrie, ON
6 (52)	Mark Farthing	Peterborough, ON

2010 DISPERSAL DRAFT

Rd (overall)	Player Chosen
1 (1)	Matt Vinc
2 (11)	Jarrett Park
3 (21)	Chad Thompson
4 (31)	Marc Burton
5 (38)	Bryant Barrett

2009 ENTRY DRAFT

Rd (overall)	Player Chosen	From
1 (4)	Cliff Smith	Denver University
1 (5)	Alex Gajic	Denver University
2 (17)	Brad Richardson	Denver University
3 (32)	Shaun Dhaliwal	Burnaby, B.C.
4 (35)	Ryan McFadyen	Duke University
5 (46)	Ben Davies	New Westminster, B.C.
6 (55)	Neil Tyacke	New Westminster, B.C.
6 (56)	Rocco Romero	Cornell University

2009 DISPERSAL DRAFT

Rd (overall)	Player Chosen
1 (5)	Cory Conway
2 (16)	David Morgan
3 (27)	Dallas Eliuk

2008 ENTRY DRAFT

Rd (overall)	Player Chosen	From
1 (7)	Matt Danowski	Duke University
3 (31)	Mike Ward	Duke University
4 (43)	Terry Kimener	UMBC
6 (69)	Ryan McFadyen	Duke University

2008 DISPERSAL DRAFT (CHICAGO)

Rd (overall)	Player Chosen
1 (6)	Brad Self
2 (17)	Steven Brooks

2008 DISPERSAL DRAFT (ARIZONA)

Rd (overall)	Player Chosen
1 (7)	Bruce Murray
2 (20)	Matt Ward

2007 ENTRY DRAFT

Rd (overall)	Player Chosen	From
2 (26)	Nathan Sanderson	Rutgers University
3 (30)	Dylan Llord	St. Catharines, ON
3 (40)	Matt Wilson	Coquitlam, BC
4 (54)	Andrew Spack	Loyola College
6 (82)	Ryan Clark	Nanaimo, BC

2007 DISPERSAL DRAFT

Rd (overall)	Player Chosen
1 (11)	Bruce Murray
2 (14)	Matt Brown
3 (35)	Jed Prossner

2006 ENTRY DRAFT

Rd (overall)	Player Chosen	From
1 (13)	Gary Bining	Ohio State University
2 (25)	Jamie Shewchuk	Burnaby, BC
3 (34)	Matt Poskay	University of Virginia
4 (51)	Curtis Morwick	Victoria, BC
5 (64)	Casey Cittadino	Towson University
6 (77)	Sean Morris	University of Massachusetts

2005 ENTRY DRAFT

Rd (overall)	Player Chosen	From
1 (7)	Dan Carey	Canisius College
2 (16)	Ryan Marshall	Duke University
3 (28)	Shawn Williams	Surrey, BC
4 (49)	Scott Davidson	University of Denver
5 (50)	Andy Glen	Peterborough, ON
6 (62)	Adam Hughes	Cortland State University

2005 DISPERSAL DRAFT

Rd (overall)	Player Chosen
1 (6)	Bill Greer

2004 ENTRY DRAFT

Rd (overall)	Player Chosen	From
3 (29)	Lee Zink	University of Maryland
4 (40)	Cory Vann	University of Denver
5 (52)	Andrew Huelskoetter	University of Denver
6 (63)	Mark Plonke C	olorado State University

2004 DISPERSAL DRAFT

Rd (overall)	Player Chosen
1 (8)	Randy Daly



2005 LIVIKI DIKALI				
Rd (overall)	Player Chosen	From		
3 (24)	Curtis Smith	Ohio State University		
3 (31)	Brian Potter	Victoria, BC		
4 (35)	Dan Cocchi	Towson University		
5 (45)	Graham Palmer	Victoria, BC		
6 (55)	Devon Spilker	Limestone College		
7 (65)	Pat Meyers	Ohio State University		
8 (76)	Mike Frissora	Middlebury University		

2003 DISPERSAL DRAFT

Rd (overall)	Player Chosen
1 (8)	Brad Self
2 (19)	Mike Henderson

2002 ENTRY DRAFT

Rd (overall)	Player Chosen	From
2 (21)	Ryan Soliday	Syracuse University
5 (57)	Billy St. George	Syracuse University
6 (69)	Kevin Smithies	Bucknell University
7 (81)	Tom Ethington	University of Denver
8 (93)	Chase Jaeger	Delta, BC
9 (104)	Brad Reppert	Towson University
9 (105)	Mike Nappolilli	Colorado State University

2001 ENTRY DRAFT

Rd (overall)	Player Chosen	From	
5 (62)	Bobby Horsey	Loyola College	
6 (75)	Roger Vyse	Six Nations, ON	
7 (88)	Mike Talarico	Drew College	
8 (101)	Tom Tamberrino	Georgetown University	
9 (114)	Jen Adams	University of Maryland	

2000 ENTRY DRAFT

Rd (overall)	Player Chosen	From
4 (22)	Joe High	Salisbury University
4 (31)	Chris Turner	Salisbury University
5 (40)	Steven Card	Duke University
6 (49)	Casey Connor	University of Mayland
7 (58)	Peter Valepec	Georgetown University
8 (67)	Brian Zeller	University of Maryland
9 (76)	Todd Paradise	Towson University

All-Time Draft Choices

1999 ENTRY DRAFT

Rd	Player Chosen	From
2	Scott Diggs	Duke University
3	Tim O'Hara	Loyola College
4	Todd Vizcarrondo	Loyola College
5	Dylan Schlott	Johns Hopkins University
6	Chris Lamy	University of Maryland
7	Chris Turner	UMBC
8	Kevin Sturm	Towson University
8	Jason Quenzer	UMBC
9	Dan Ross	Towson University

1998 ENTRY DRAFT

Rd	Player Chosen	From
1	Chris Sanderson	University of Virginia
2	Jesse Hubbard	Princeton University
3	Matt Hahn	University of Maryland
4	Dudley Dixon	Johns Hopkins University
5	Andrew Whipple	University of Maryland
6	Brian Reese	University of Maryland
9	A.T. Bailey	Johns Hopkins University

1997 ENTRY DRAFT

Kd	Player Chosen	From
1	Matt Shearer	Loyola College
2	Michael Watson	University of Virginia
3	Andy Ross	US Naval Academy
4	Billy Evans	Johns Hopkins University
5	Doug Knight	University of Virginia
6	Jason Wade	University of North Carolina
7	David Curry	University of Virginia
8	Milford Marchant	Mt. Washington College
9	Brian Volpe	Loyola College

1996 ENTRY DRAFT

Rd	Player Chosen	From
1	Brian Dougherty	University of Maryland
2	Tim Whiteley	University of Virginia
3	David Evans	Brown University
4	Sean Radebaugh	Salisbury University
5	Brendan Fry	Loyola College

1995 ENTRY DRAFT

Rd	Player Chosen	From
2	Del Halladay	Loyola College
4	Dan Radebaugh	University of Maryland
5	Tom Roszko	Johns Hopkins University



All-Time Draft Choices

1994 Ent	RY DRAFT		1989	Entf
Rd	Player Chosen	From	Rd	F
2	Stewart Crotty	Towson University	1	Е
3	Ryan Murphy	Salisbury University	2	1
4	Dan Stroup	British Columbia	3	F
5	Billy Daye	University of North Carolina	4	N

1993 ENTRY DRAFT

Rd	Player Chosen	From
2	Paul Cantabene	Loyola College
3	Kevin Anderson	Loyola College
4	Brian Kelly	Johns Hopkins University
5	Tom Gravante	Hobart College

1993 SUPPLEMENTAL DRAFT

Rd	Player Chosen	From
1	Dave Pietramala	Johns Hopkins University
2	Lindsay Dixon	Towson University
3	Bob Martino	Washington College
4	Tim Hormes	Washington College
5	Adam Wright	Johns Hopkins University

1992 ENTRY DRAFT

Rd	Player Chosen	From
1	Jim Blanding	Loyola College
2	Tom Stanziale	Roanoke College
3	Adam Wright	Johns Hopkins University
4	Garth Appelt	University of Virginia
5	Brian Burlece	University of Maryland

1991 ENTRY DRAFT

Rd	Player Chosen	From
1	Tony Millon	Towson University
2	Fred Haas	Loyola College
3	Sean Smith	Loyola College
4	Tom Johnson	Loyola College
5	Glenn Smith	Towson University

1990 ENTRY DRAFT

Rd	Player Chosen	From
1	Brian Kroneberger	Loyola College
2	Vince Angotti	Cornell University
3	Chris Gunkle	Loyola College
4	Greg Gunning	Johns Hopkins University
5	Joe Bonaci	Syracuse University

1989 ENTRY DRAFT

1/0/	LIVINI DIGHT	
Rd	Player Chosen	From
1	Bart Aldridge	University of Delaware
2	Matt Lewandowski	University of Delaware
3	Pat Gugerty	University of Maryland
4	Mark Brannigan	Syracuse University
5	Brad Johnson	Hampden Sydney College

1988 ENTRY DRAFT

Rd	Player Chosen	From
1	Tom McCelland	Loyola College
2	Peter Rubin	Duke University
2	Brooks Sweet	University of Massachusetts
3	Jeff Jackson	Hampden Sydney College
4	Ron Klausner	Towson University
5	Steve Egan	Towson University



Single-Season Records

				9.000.0			
		POINTS			PENALTY M	INUTES	
61	2003	Paul Gait	114	2002	Brian Reese	98	2002
57	1998	Gary Gait	96	2003	Dave Stilley	64	2006
55	2004	Gary Gait	93	2004	Rich Catton	55	2008
54	2002	Gavin Prout	93	2006	Jay Jalbert	55	2006
50	2002	Gavin Prout	92	2008	John Gallant	54	2003
43	2001	Gavin Prout	91	2004	Hugh Donovan	54	2002
38	2000	Gary Gait	90	2001	John Gallant	53	2002
38	2009	Gavin Prout	89	2007	Jay Jalbert	52	2004
34	1999	Gary Gait	85	1998	Ryan McFadyen	52	2010
34	2004	Gary Gait	83	2000	John Brothers	51	2002
33	2005				Hugh Donovan	51	2001
33	2001	LOOSE BAL	LS		Nick Carlson	51	2006
		Devin Dalep	193	2002			
		Erik Miller	186	2003	FACE-OFF V	VINS	
67	2008	Paul Cantabene	163	2002	Jamie Hanford	280	2005
64	2006	Jay Jalbert	152	2006	Jamie Hanford	275	2007
62	2002	Jay Jalbert	141	2005	Jamie Hanford	271	2003
60	2002	Josh Sims	136	2007	Jamie Hanford	267	2006
59	2007	Nenad Gajic	121	2008	Jamie Hanford	208	2004
57	2004	Gary Gait	120	2002			
50	2005	Paul Cantabene	115	1999	SAVES		
48	2009	Josh Sims	112	2003	Gee Nash	601	2005
48	2005				Gee Nash	539	2004
47	2001				Erik Miller	529	2003
					Devin Dalep	515	2002
					Andrew Leyshon	468	2009
	57 55 54 50 43 38 38 34 34 33 33 33 67 64 62 60 59 57 50 48 48	57 1998 55 2004 54 2002 50 2002 43 2001 38 2009 34 1999 34 2004 33 2005 33 2001 67 2008 64 2006 62 2002 60 2002 59 2007 57 2004 50 2005 48 2009 48 2005	61 2003 Paul Gait 57 1998 Gary Gait 55 2004 Gary Gait 54 2002 Gavin Prout 50 2002 Gavin Prout 38 2001 Gary Gait 38 2009 Gavin Prout 34 1999 Gary Gait 34 2004 Gary Gait 33 2005 LOOSE BAL Devin Dalep Erik Miller 67 2008 Paul Cantabene 64 2006 Jay Jalbert 62 2002 Josh Sims 59 2007 Nenad Gajic 57 2004 Gary Gait 50 2005 Paul Cantabene 48 2009 Josh Sims 48 2009 Josh Sims	61 2003 Paul Gait 114 57 1998 Gary Gait 96 55 2004 Gary Gait 93 54 2002 Gavin Prout 92 50 2002 Gavin Prout 91 38 2001 Gavin Prout 89 34 1999 Gary Gait 85 34 2004 Gary Gait 83 33 2005 Say Gary Gait 83 33 2001 LOOSE BALLS Devin Dalep 193 Erik Miller 186 67 2008 Paul Cantabene 163 164 2006 Jay Jalbert 152 62 2002 Jay Jalbert 141 160 2002 Josh Sims 136 59 2007 Nenad Gajic 121 120 200 Gary Gait 120 50 2005 Paul Cantabene 115 115 48 2009 Josh Sims 112	61 2003 Paul Gait 114 2002 57 1998 Gary Gait 96 2003 55 2004 Gary Gait 93 2004 54 2002 Gavin Prout 93 2006 50 2002 Gavin Prout 92 2008 43 2001 Gavin Prout 91 2004 38 2000 Gary Gait 90 2001 38 2009 Gavin Prout 89 2007 34 1999 Gary Gait 85 1998 34 2004 Gary Gait 83 2000 33 2005 Say Gait 83 2000 33 2001 LOOSE BALLS Devin Dalep 193 2002 Erik Miller 186 2003 67 2008 Paul Cantabene 163 2002 64 2006 Jay Jalbert 152 2006 62 2002 Josh	61 2003 Paul Gait 114 2002 Brian Reese 57 1998 Gary Gait 96 2003 Dave Stilley 55 2004 Gary Gait 93 2004 Rich Catton 54 2002 Gavin Prout 93 2006 Jay Jalbert 50 2002 Gavin Prout 92 2008 John Gallant 43 2001 Gavin Prout 91 2004 Hugh Donovan 38 2000 Gary Gait 89 2007 Jay Jalbert 34 1999 Gary Gait 85 1998 Ryan McFadyen 34 2004 Gary Gait 83 2000 John Brothers 4 1999 Gary Gait 83 2000 John Brothers 4 1999 Gary Gait 83 2000 John Brothers 4 1999 Hugh Donovan Nick Carlson Nick Carlson 67 2008 Paul Cantabene 163 2002	61 2003 Paul Gait 114 2002 Brian Reese 98 57 1998 Gary Gait 96 2003 Dave Stilley 64 55 2004 Gary Gait 93 2004 Rich Catton 55 54 2002 Gavin Prout 93 2006 Jay Jalbert 55 50 2002 Gavin Prout 92 2008 John Gallant 54 43 2001 Gavin Prout 91 2004 Hugh Donovan 54 38 2000 Gary Gait 90 2001 John Gallant 53 38 2009 Gavin Prout 89 2007 Jay Jalbert 52 34 1999 Gary Gait 85 1998 Ryan McFadyen 52 34 2004 Gary Gait 83 2000 John Brothers 51 33 2005 Hugh Donovan 51 Nick Carlson 51 40 LOOSE BALLS Nick C

ALL-TIME REGULAR SEASON RECORD VS. OTHER TEAMS

	н	om	10	Away	Overall
	GP	•	L	GP W L	GP W L
Arizona	5	3	2	6 4 2	11 7 4
(as Columbus)	1	0	1	2 1 1	3 1 2
Boston	1	0	1	0 0 0	1 0 1
Buffalo	10	4	6	14 4 10	24 8 16
Calgary	10	6	4	11 5 6	21 11 10
Chicago	0	0	0	0 0 0	0 0 0
Edmonton	8	5	3	5 4 1	13 9 4
Minnesota	2	1	1	5 4 1	7 5 2
Orlando	2	1	1	1 0 1	3 1 2
Philadelphia	20	8	12	20 5 15	40 13 27
Portland	5	3	2	6 3 3	11 6 5
Rochester	12	7	5	9 3 6	21 10 11
Washington	11	7	4	10 2 8	21 9 12
(as Albany)	2	1	1	3 2 1	5 3 2
Toronto	5	4	1	6 3 3	11 7 4
(as Ontario)	1	1	0	1 0 1	2 1 1

ALL-TIME PLAYOFF RECORD VS. OTHER TEAMS

	Home		Away	Overall		
	GP W	L	GP W L	GP W L		
Arizona	1 1	0	1 0 1	2 1 1		
Buffalo	0 0	0	1 1 0	1 1 0		
Calgary	3 1	2	1 0 1	4 1 3		
New York	0 0	0	2 1 1	2 1 1		
Philadelphia	1 0	1	3 1 2	4 1 3		
Rochester	2 1	1	0 0 0	2 1 1		
San Jose	1 0	1	0 0 0	1 0 1		
Toronto	0 0	0	3 0 3	3 0 3		

Career Records

GAMES PLAYED	
Gary Gait	113
Josh Sims	112
John Gallant	118
Brian Langtry	118
Nick Carlson	99
Gavin Prout	96
Paul Cantabene	96
Brian Reese	81
Gee Nash	81
Jamie Hanford	76
Erik Miller	73
GOALS	
	207
Gary Gait	387
Brian Langtry	215


Gavin Prout 172 Matt Shearer 114 Paul Gait 105 Del Halladay 96 Tim Welsh 91 Tim Hormes 89 Matt Kerwick 89 Paul Cantabene 88

ASSISTS **Gavin Prout** 345 Gary Gait 335 **Brian Langtry** 248 Paul Cantabene 157 Jamie Shewchuk 132 Dan Carey 125 Josh Sims 108 Del Halladay 107 Paul Gait 102 Joe Hiltz 98

97

Rick Sowell

POINTS Gary Gait 722 **Gavin Prout** 517 **Brian Langtry** 463 Paul Cantabene 245 Matt Shearer 208 Paul Gait 207 Del Halladay 203 Dan Carey 201 Josh Sims 195 Joe Hiltz 177



LOOSE BALLS	
Josh Sims	770
John Gallant	689
Paul Cantabene	683
Gary Gait	655
Brian Langtry	558
Gavin Prout	542
Jay Jalbert	380
Jamie Hanford	375
Devin Dalep	343
Nick Carlson	331

PENALTY MINUTES Brian Reese 298 John Gallant 217 Paul Cantabene 171 **Gavin Prout** 167 Rich Catton 160 Nick Carlson 156 **Dave Stilley** 149 147 Jay Jalbert Kip Fulks 136

FACE-OFFS	Won
Jamie Hanford	1,301
Paul Cantabene	765
Rodney Tapp	365
Fred Haas	206
Jeff Jackson	142
SAVES	
Gee Nash	2,438
Erik Miller	947
Chris Levis	932

Devin Dalep

Tom Manos

900

710

137 Turbo Drive • Sherwood Park, AB Phone: 780-732-7874 • Fax: 780-467-7854 • www.edmontonrush.com

CLUB DIRECTORY



Bruce Urban Owner and Governor



Gord Sawyer President



Derek Keenan General Manager/ Head Coach



Owner & Governor:	Bruce Urban
Alternate Governor:	Al Ryz
President:	Gord Sawyer
General Manager/Head Coach:	Derek Keenan
Assistant Coaches:	Jeremy Tallevi & Todd Lorenz
Athletic Trainer:	
Equipment Manager:	Marc Bourrett
Director of Communications:	Pauline Hughes
Controller:	Myrna Januario
TEAM INFORMATION	
Home Arena/Seating Capacity	
NLL Team Established	
Colors	Rlack Silver White

7 p.m. 7:30 p.m. 8:30 p.m. 9 p.m. 9:30 p.m. 10:30 p.m. 4 p.m. 7:35 p.m. 9 p.m. 9:30 p.m. 9 p.m. 9 p.m. 9 p.m. 9 p.m. 9 p.m.

2011 SCHEDULE

	2011 OCHIED	
Jan. 8	at Toronto	
Jan. 15	at Boston	
Jan. 22	at Minnesota	
Jan. 28	CALGARY	
Jan. 29	at Calgary	
Feb. 12	at Washington	
Feb. 20	CALGARY	
Feb. 26	at Rochester	
Mar. 5	WASHINGTON	
Mar. 19	at Calgary	
Mar. 25	MINNESOTA	
Apr. 1	COLORADO	
Apr. 2	at Colorado	
Apr. 9	COLORADO	
Apr. 16	TORONTO	

All Times ET

2010 RESULTS

Regular Season Record: 10-6 • Playoffs: 1-1						
Jan. 15	at Washington	L, 7-15				
Jan. 16	at Colorado	W, 14-13				
Jan. 23	BUFFALO	W, 11-7				
Jan. 30	CALGARY	W, 14-11				
Feb. 5	at Calgary	L, 8-13				
Feb. 12	at Toronto	L, 7-16				
Feb. 21	TORONTO	W, 14-13				
Feb. 27	at Rochester	W, 12-11 (ot)				
Mar. 13	at Colorado	W, 13-9				
Mar. 20	BOSTON	L, 5-12				
Mar. 27	MINNESOTA	W, 16-14				
Apr. 2	WASHINGTON	W, 14-13 (ot)				
Apr. 3	at Minnesota	W, 13-12 (ot)				
Apr. 9	COLORADO	L, 10-14				
Apr. 16	CALGARY	L, 14-15 (ot)				
Apr. 17	at Washington	W, 14-13				
May 1	at Calgary *	W, 11-7				
May 8	at Washington *	L, 11-12 (ot)				
* - Playoff game						



2010 Regular Season Statistics

No.	PLAYER	POS	GP	G	Α	PTS	PIM	LB	FOA	FOW	F0%	PP	PPA	SHG	SHA	GW	ОТ	EN	SOG	SH	SH%
44	Rvan Ward	F	16	31	43	74	2	33	0	0	0.000	5	10	3	1	2	0	0	107	161	0.193
9	Gavin Prout	F	16	27	40	67	29	72	69	31	0.449	6	14	2	1	3	0	1	109	160	0.169
21	Andy Secore	F	16	22	34	56	14	50	0	0	0.000	7	13	1	0	2	1	0	103	147	0.150
17	Brodie Merrill	T	16	17	36	53	31	190	11	5	0.455	1	0	0	2	1	1	1	64	82	0.207
22	Ryan Powell	F	15	21	30	51	4	24	0	0	0.000	4	4	1	1	2	1	0	101	128	0.164
45	* Corey Small	F	14	17	22	39	0	44	0	0	0.000	3	6	0	1	0	0	0	78	110	0.155
73	Dean Hill	F	11	18	11	29	0	34	0	0	0.000	3	3	0	1	0	0	0	61	79	0.228
8	Scott Stewart	T	16	9	11	20	0	62	0	0	0.000	0	0	1	1	0	0	0	28	43	0.209
20	* Dane Stevens	F	6	7	10	17	2	8	0	0	0.000	2	2	0	0	0	0	0	24	28	0.250
81	Jim Quinlan	F	16	8	6	14	21	87	0	0	0.000	0	0	0	0	0	0	0	50	69	0.116
2	* Brett Mydske	D	15	4	6	10	32	67	0	0	0.000	0	0	0	0	0	0	0	7	12	0.333
5	lan Crashley	D	15	1	5	6	50	50	71	26	0.366	0	0	0	0	0	0	0	6	7	0.143
88	lan Hawksbee	D	15	0	6	6	14	136	1	0	0.000	0	0	0	0	0	0	0	4	8	0.000
7	Derek Suddons	D	16	1	4	5	16	47	0	0	0.000	0	0	0	0	0	0	0	3	3	0.333
49	Bruce Alexander	D	9	0	5	5	14	14	0	0	0.000	0	1	0	1	0	0	0	2	3	0.000
4	* Scott Tinning	F	3	1	3	4	0	1	1	0	0.000	0	0	0	0	0	0	0	5	9	0.111
43	Rory Glaves	D	16	1	3	4	0	52	0	0	0.000	0	0	0	0	0	0	0	4	6	0.167
11	Ryan McNish	D	10	1	2	3	13	18	0	0	0.000	0	0	0	0	0	0	0	3	4	0.250
1	Matt Disher	G	11	0	3	3	0	25	0	0	0.000	0	0	0	0	0	0	0	0	0	0.000
6	John Lintz (total)	D	1	0	1	1	0	3	0	0	0.000	0	0	0	0	0	0	0	0	0	0.000
	EDM	D	1	0	1	1	0					0	0	0	0	0	0	0		0	0.000
15	Chris McElroy	T	3	0	1	1	4	6	0	0	0.000	0	0	0	0	0	0	0	3	5	0.000
	Brandon Atherton	G	4	0	1	1	0	2	0	0	0.000	0	0	0	0	0	0	0	0	0	0.000
12	Pat Jones	D	10	0	1	1	6	29	278	132	0.475	0	0	0	1	0	0	0	0	0	0.000
19	x Justin Norbraten	F	1	0	0	0	0	5	24	8	0.333	0	0	0	0	0	0	0	0	0	0.000
	BENCH		16	0			8													0	
TOTA	ILS		16	186	284	470	260	1059	455	202		31	53	8	10	10	3	2	762	1064	0.175

No.	GOALIE	GP	MINS	W	L	EN	GA	GAA	SA	SVS	SV%
0	Brandon Atherton	16	165	2	1	0	27	9.82	129	102	0.791
1	Matt Disher	16	808	8	5	0	174	12.92	701	527	0.752
	TOTALS	16	973	10	6	0	201	12.40	830	629	0.758

ALL-TIME REGULAR SEASON RECORD VS. OTHER TEAMS

ALL-TIME PLAYOFF RECORD VS. OTHER TEAMS

	Н	om	ıe	P	lwa	ıy	Overall
	GP	W	L	GP	W	L	GP W L
Arizona	2	1	1	2	0	2	4 1 3
Boston	1	0	1	0	0	0	1 0 1
Buffalo	2	1	1	0	0	0	2 1 1
Calgary	8	1	7	6	2	4	14 3 11
Chicago	0	0	0	2	1	1	2 1 1
Colorado	5	1	4	8	3	5	13 4 9
Minnesota	2	1	1	2	0	2	4 1 3
Orlando	0	0	0	1	0	1	1 0 1
Philadelphia	2	1	1	0	0	0	2 1 1
Portland	5	3	2	6	1	5	11 4 7
Rochester	1	1	0	1	1	0	2 2 0
Washington	5	2	3	6	0	6	11 2 9
Toronto	5	3	2	4	0	4	9 3 6

Home Away Overall GP W L GP W L GP W L Calgary 0 0 0 0 1 1 0 0 1 1 0 1 1 1 0 Washington 0 0 0 0 1 0 1 0 1 1 0 1 1 0 1

2011 NLL Media Guide and Record Book • 31



2010 ENTRY DRAFT

Rd (overall)	Player Chosen	From
3 (28)	John LaFontaine	Whitby, ON
3 (29)	Alexander Kedoh Hill	Six Nations, ON
4 (38)	Cameron Holding	Florida Southern
5 (48)	Jarrett Toll	New Westminster, BC
6 (58)	Eric Lewthwaite	New Westminster, BC

2010 DISPERSAL DRAFT

Rd (overall)	Player Chosen
1 (7)	Bill Greer
2 (17)	Matt Alrich
3 (27)	Pass

2009 ENTRY DRAFT

Rd (overall)	Player Chosen	From
1 (9)	Corey Small	University of Albany
1 (12)	Scott Tinning	Brampton, ONT
2 (14)	Dane Stevens	Brampton, ONT
3 (25)	Brett Mydske	New Westminster, B.C.
5 (42)	Geoff McNulty	St. Catherines, ONT
5 (48)	Shane Lopatynski	Edmonton, AB
6 (52)	Craig Zeeh	Kitchener, ONT

2009 DISPERSAL DRAFT

Rd (overall)	Player Chosen
1 (1)	Brodie Merrill
2 (12)	Matt Disher
3 (23)	Pat Jones

2008 ENTRY DRAFT

Rd (overall)	Player Chosen	From
1 (4)	Jamie Floris	Bellarmine University
1 (10)	Ryan Campbell	Dowling College
3 (27)	Kelly Kilpatrick	Coquitlam, BC
5 (51)	Myles Kenny	Victoria, BC
6 (64)	Adam Foss	New Westminster, BC

2008 DISPERSAL DRAFT (CHICAGO)

Rd (overall)		Player Chosen			
	1 (2)	Scott Self			
	2 (14)	Callum Crawford			
	3 (23)	Darryl Gibson			

2008 DISPERSAL DRAFT (ARIZONA)

Rd (overall)	Player Chosen
1 (2)	Andy Secore
2 (15)	Chris Seller

All-Time Draft Choices

2007 Entry Draft					
Rd (overall)	Player Chosen	From			
2 (15)	Steve Hutchins	Whitby, ON			
3 (34)	John Lintz	Coquitlam, BC			
4 (45)	Steve Conrad	Clarington, ON			
4 (48)	Dan Hartzell	St. Andrews College			
5 (62)	Calvin Craig	Coquitlam, BC			
6 (76)	Jordan Coffey	Brampton, ON			

2007 DISPERSAL DRAFT

Rd (overall)	Player Chosen
2 (20)	Chris Seller
3 (29)	Chris McKay

2006 ENTRY DRAFT

Rd (overall)	Player Chosen	From
3 (28)	Kurtis Wagar	St. Catharines, ON
4 (46)	Cory Melville	Burnaby, BC
5 (54)	Kris Hartzell	St. Andrew's College

2005 ENTRY DRAFT

Rd (overall)	Player Chosen	From
2 (14)	Mike McLellan	Mercyhurst College
3 (24)	Greg Whitenect	Edmonton, AB
3 (30)	Shane Pederson	Victoria, BC
4 (35)	Brad Rennie	Elmira College
5 (46)	Jon Maresse	Edmonton, AB
6 (57)	Kyle Dupont	Peterborough, ON
6 (60)	Aaron Davis	Coquitlam, BC

2005 EXPANSION DRAFT

Selection	Player Chosen	From
2	Rob Blasdell	San Jose
4	Kevin Howard	Calgary
6	Sandy Chapman	Toronto
8	Pat Campbell	Rochester
10	Brad Dairon	San Jose
12	Randy Daly	Colorado
14	Scott Campbell	Minnesota
16	Cory Bomberry	Arizona
18	Jeff Spano	Philadelphia

2005 DISPERSAL DRAFT

Rd (overall)	Player Chosen
1 (1)	Rory Glaves
2 (12)	Damien Davis

Single-Season Records

GOALS

Jamey Bowen

Mike Hominuck

Jimmy Quinlan

Jimmy Quinlan

Ryan Powell

Randy Daly

Chris Gill

Ryan Benesch

Jason Wulder

Ryan Benesch

Jamey Bowen

LOOSE BALLS

GOALS			LOOSE DALLS		TACE-OTTS WON			
Chris Gill	37	2007	Brodie Merrill	190	2010	Pat Jones	132	2010
Ryan Ward	31	2010	lan Hawksbee	150	2009	Mac Allen	115	2007
Dan Stroup	29	2007	Chris McKay	142	2009	Brad Dairon	113	2006
Dan Teat	28	2009	lan Hawksbee	136	2010	Shayne Bennett	71	2009
Gavin Prout	27	2010	lan Hawksbee	123	2008	Scott Jeff	68	2009
Andy Secore	23	2009	Chris McElroy	101	2008	Rob Williams	66	2008
Jimmy Quinlan	23	2007	Andrew Turner	95	2006			
Andy Secore	22	2010	Scott Jeff	90	2009	SAVES		
Jimmy Quinlan	22	2008	Tyler Codron	89	2009	Matt Disher	527	2010
Ryan Powell	21	2010	Jim Quinlan	87	2010	Curtis Palidwor	465	2007
Dan Stroup	21	2008	Jim Quinlan	86	2006	Pat Campbell	456	2006
Kevin Howard	21	2006	Cam Bergman	86	2006	Chris Levis	386	2009
Jim Quinlan	20	2006	Jimmy Quinlan	76	2008	Curtis Palidwor	369	2008
						Steve Dietrich	198	2009
ASSISTS			PENALTY M	1INUTE	ES			
Ryan Ward	43	2010	Jamie Floris	67	2009			
Dan Teat	41	2009	Trent Smalley	64	2006			
Gavin Prout	40	2010	lan Crashley	50	2010			
Andy Secore	40	2009	lan Hawksbee	47	2008			
Brodie Merrill	36	2010	Ryan McNish	44	2009			
Jason Wulder	35	2007	Buck Stobart	44	2008			
Andy Secore	34	2010	Chris McElroy	36	2009			

34

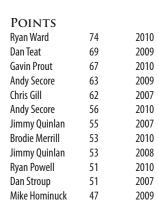
34

32

2008

2007

2006



45

44

44

33

32

32

31

30

28

27

25

2007

2009

2007

2008

2010

2007

2009

2007

2007


2009

2007

Chris McKay

Andrew Turner

Andrew Turner



FACE-OFFS WON



Career Records

GAMES PLAYED		ASSISTS		LOOSE BALLS	
Jim Quinlan	79	Jim Quinlan	97	Ian Hawksbee	409
Chris McElroy	65	Andy Secore	74	Jim Quinlan	383
Rory Glaves	73	Jamey Bowen	57	Chris McElroy	294
Ian Hawksbee	47	Dan Treat	53	Chris McKay	198
Buck Stobart	43	Mike Hominuck	49	Brodie Merrill	190
Rob Williams	33	Randy Daly	47	Andrew Turner	166
Dan Stroup	32	Jason Wulder	47	Rory Glaves	157
Andrew Turner	32	Dan Stroup	43	Cam Bergman	139
Randy Daly	31	Ryan Ward	31	Randy Daly	135
Darren Hillier	30	Chris Gill	30	Buck Stobart	130
		Kevin Howard	27		
GOALS		Ryan Benesch	27	PENALTY MINU	JTES
Jim Quinlan	89			Chris McElroy	129
Dan Stroup	50	POINTS		Jim Quinlan	122
Chris Gill	49	Jim Quinlan	178	Ian Hawksbee	77
Andy Secore	45	Andy Secore	119	Buck Stobart	70
Dan Teat	33	Dan Stroup	93	Jamie Floris	67
Mike Hominuck	31	Jamey Bowen	87	Andrew Turner	66
Jamey Bowen	30	Dan Treat	86	Trent Smalley	64
Gavin Prout	27	Mike Hominuck	80	Ian Crashley	50
Randy Daly	26	Chris Gill	79	Ryan McNish	44
Kevin Howard	22	Ryan Ward	74	Chris McKay	44
		Randy Daly	73	Brett Mydske	32
		Gavin Prout	67	Jamie Roy	32
				Brodie Merrill	31



FACE-OFFS WON

	, , 🔾 ,
Mac Allen	168
Rob Williams	153
Pat Jones	132
Brad Dairon	113
Shane Bennett	71
Scott Self	68

SAVES

Curtis Palidwor	849
Chris Levis	748
Pat Campbell	603
Matt Disher	527
Steve Dietrich	198

MINNESOTA SWARM

317 Washington Street • St. Paul, MN 55102 Phone: 888-667-9276 • Fax: 651-312-3496 • www.mnswarm.com

CLUB DIRECTORY







Andy Arlotta Co-Owner and Vice President



Marty O'Neill General Manager



-	
Owner and President:	John Arlotta
Co-Owner and Vice President:	Andy Arlotta
General Manager:	Marty O'Neill
Head Coach:	
Assistant Coaches:	Aime Caines, Joe Sullivan
Director, Scouting:	Neil Doddridge
Equipment Manager:	Mike Anderson
Director, Marketing/Events:	
Director, Player and Community Relations:	Kevin Dunnigan
Director, Brand Management and Communications:	
Media Relations:	Alec Schimke

TEAM INFORMATION Home Arena/Seating Canacity

nome Archa/Scating capacity	
NLL Team Established	
Colors	Blue, Yellow and Grav

Jan. 10 at Calgary

2011 SCHEDULE				
Jan. 8	ROCHESTER	8:30 p.m.		
Jan. 14	at Washington	11 p.m.		
Jan. 22	EDMONTON	8:30 p.m.		
Jan. 29	WASHINGTON	8:30 p.m.		
Feb. 4	at Buffalo	7:30 p.m.		
Feb. 12	at Rochester	7:35 p.m.		
Feb. 19	BOSTON	8:30 p.m.		
Feb. 20	at Colorado	8 p.m.		
Mar. 4	at Colorado	9 p.m.		
Mar. 25	at Edmonton	9 p.m.		
Mar. 27	BUFFALO	5 p.m.		
Apr. 1	at Calgary	9:30 p.m.		
Apr. 2	CALGARY	7 p.m.		
Apr. 9	at Washington	10:30 p.m.		
Apr. 16	PHILADELPHIA	8:30 p.m.		
Apr. 23	COLORADO	8:30 p.m.		

All Times ET

2010 RESULTS

Xcel Fneroy Center/18 064

L, 7-12

Regular Season Record: 6-10 • Playoffs: 0-1

	,	,
Jan. 15	CALGARY	W, 12-10
Jan. 22	COLORADO	L, 14-15 (ot)
Jan. 30	at Buffalo	L, 7-11
Feb. 5	at Washington	L, 9-12
Feb. 13	WASHINGTON	W, 16-12
Feb. 20	COLORADO	W, 15-5
Feb. 27	at Colorado	W, 13-12
Mar. 13	at Philadelphia	L, 11-20
Mar. 26	at Calgary	W, 17-13
Mar. 27	at Edmonton	L, 14-16
Apr. 3	EDMONTON	L, 12-13 (ot)
Apr. 9	ROCHESTER	L, 11-12
Apr. 10	at Boston	L, 8-13
Apr. 17	PHILADELPHIA	L, 12-13 (ot)
Apr. 24	ORLANDO	L, 11-12 (ot)
May 1	at Washington *	L, 10-14

- Playoff game



2010 Regular Season Statistics

No.	PLAYER	POS	GP	G	Α	PTS	PIM	LB	FOA	FOW	F0 %	PP	PPA	SHG	SHA	GW	OT	EN	SOG	SH	SH%
98	Callum Crawford	F	16	32	64	96	2	68	0	0	0.000	3	21	1	0	1	0	0	128	182	0.176
10	Aaron Wilson	F	16	40	49	89	6	73	0	0	0.000	12	8	0	0	0	0	0	129	189	0.212
21	Ryan Benesch	F	15	28	55	83	2	85	0	0	0.000	5	17	1	2	1	0	0	125	157	0.178
15	Tim Campeau	F	15	11	37	48	8	79	2	0	0.000	2	10	0	0	2	0	0	52	72	0.153
17	Sean Pollock	F	15	21	26	47	46	56	0	0	0.000	9	4	1	1	0	0	0	95	131	0.160
71	Kevin Ross	F	15	17	25	42	4	61	0	0	0.000	2	0	1	1	0	0	0	79	115	0.148
88	* Zack Greer	F	13	10	13	23	14	45	0	0	0.000	0	5	0	0	0	0	0	56	85	0.118
75	Jay Thorimbert	T	15	8	6	14	9	152	409	180	0.440	1	0	0	0	1	0	0	21	26	0.308
6	Scott Self	D	16	1	11	12	12	76	37	9	0.243	0	0	0	2	0	0	0	7	8	0.125
22	Andrew Watt	F	14	7	4	11	25	81	0	0	0.000	0	0	0	0	0	0	0	20	26	0.269
11	Richard Morgan	D	14	4	5	9	31	51	0	0	0.000	0	0	1	0	0	0	0	17	23	0.174
23	Jon Sullivan	D	16	3	3	6	14	72	0	0	0.000	0	0	3	1	0	0	1	5	7	0.429
4	Joe Cinosky	D	10	0	6	6	4	33	4	0	0.000	0	0	0	0	0	0	0	1	2	0.000
12	Eric Pacey	D	13	3	2	5	23	28	0	0	0.000	0	0	0	2	0	0	1	4	4	0.750
26	Ryan Sharp	T	4	2	3	5	22	18	0	0	0.000	0	0	0	0	0	0	0	8	12	0.167
7	Dan Marohl	F	3	1	3	4	0	2	0	0	0.000	1	1	0	0	0	0	0	3	5	0.200
50	x Ryan Cousins	D	7	0	4	4	16	33	0	0	0.000	0	0	0	1	0	0	0	2	2	0.000
93	Nick Patterson	G	16	0	3	3	6	13	0	0	0.000	0	0	0	0	0	0	0	0	0	0.000
24	Sean Thomson	F	1	1	1	2	0	0	2	0	0.000	1	0	0	0	0	0	0	1	2	0.500
33	x Kevin Buchanan	F	1	0	1	1	0	5	0	0	0.000	0	0	0	0	0	0	0	4	7	0.000
87	x Alex Turner	F	1	0	1	1	2	2	0	0	0.000	0	0	0	0	0	0	0	1	4	0.000
31	Kevin Croswell	G	7	0	1	1	0	5	0	0	0.000	0	0	0	0	0	0	0	0	0	0.000
34	Nick Inch	D	7	0	1	1	6	19	0	0	0.000	0	0	0	0	0	0	0	1	1	0.000
5	Josh Funk	D	11	0	1	1	12	42	0	0	0.000	0	0	0	0	0	0	0	9	10	0.000
27	Colin Achenbach	F	2	0	0	0	0	0	0	0	0.000	0	0	0	0	0	0	0	0	0	0.000
16	Noah Talbot	F	16	0	0	0	10	46	0	0	0.000	0	0	0	0	0	0	0	0	1	0.000
	BENCH		16	0			18													0	
	TOTALS		16	189	325	514	292	1145	454	189		36	66	8	10	5	0	2	768	1071	0.176

No.	GOALIE	GP	MINS	W	L	EN	GA	GAA	SA	SVS	SV%
31	Kevin Croswell	16	216	1	4	1	44	12.21	175	131	0.749
93	Nick Patterson	16	757	4	7	1	155	12.29	614	459	0.748
	TOTALS	16	973	5	11	2	199	12.27	789	590	0.748





2010 DISPERSAL DRAFT

Rd (overall)	Player Chosen
1 (4)	Rory Smith
2 (14)	Tim O'Brien
3 (24)	Matt Bocklet
4 (36)	Pass

2009 ENTRY DRAFT

Rd (overall)	Player Chosen	From
1 (3)	Zach Greer	Bryant University
4 (36)	Kevin Colleluori	Colgate University
5 (44)	Cody Johnson	Onondaga C.C.
6 (54)	Matt Kelly	University of Virginia

2009 DISPERSAL DRAFT

Rd (overall)	Player Chosen
1 (3)	Scott Stewart
1 (6)	Richard Morgan
2 (14)	Tim Campeau
3 (25)	Bruce Alexander

2008 ENTRY DRAFT

2000 ENTRY DRAFT						
Rd (overall)	Player Chosen	From				
1 (8)	Andrew Watt	Robert Morris College				
1 (11)	Kevin Buchanan	Ohio State University				
1 (13)	Joe Cinosky	University of Maryland				
2 (24)	Tom Michaelsen	St. John's University				
4 (38)	Ricky Pages	Ohio State University				
4 (40)	Justin Haworth	Limestone College				
6 (73)	Bruce Bickford	Drexel University				

2008 DISPERSAL DRAFT (CHICAGO)

Rd (overall)	Player Chosen
1 (10)	Kevin Fines
2 (20)	Drew Candy

2008 DISPERSAL DRAFT (ARIZONA)

Rd (overall)	Player Chosen
1 (11)	Chris McKay
2 (24)	Brad Dairon

200, EI	IIII DIGII	
Rd (overall)	Player Chosen	From
1 (9)	Justin Norbraten	Bellarmine University
2 (18)	Brandon Swamp	SUNY Potsdam
2 (22)	Mana la disan	Whith. ON

- (/		
2 (23)	Marc Jackson	Whitby, ON
2 (27)	Chris Courtney	Six Nations, ON
4 (51)	Angus Goodleaf	Burnaby, BC
5 (60)	Brad Favero	Canisius College
6 (79)	Mike Paul	New Westminster, BC

2007 DISPERSAL DRAFT

Player Chosen
Andy Secore
Ryan Avery
Mike Grimes
Mark Tinning

2007 ENTRY DRAFT

2006 ENTRY DRAFT

2000 LIVIRI DICALI							
Rd (overall)	Player Chosen	From					
3 (30)	Tyler Haas	Victoria, BC					
3 (31)	Kevin Crosswell	Port Coquitlam, BC					
4 (44)	Kevin Milkowski	Victoria, BC					
5 (57)	Andrew Witt	New Westminster, BC					
5 (63)	Dave Ellis	Six Nations, ON					
6 (70)	Huey Johnson	Six Nations, ON					

2005 ENTRY DRAFT

2000 EIVING BIGHT				
Rd (overall)	Player Chosen	From		
2 (17)	Nolan Heavenor	Limestone College		
4 (37)	Nate Andres	Whitby, ON		
4 (38)	Tyler Perry	Whitby, ON		
5 (48)	Dean Hill	Spartan, ON		
6 (59)	Mike Leona	Surrey, BC		

2005 DISPERSAL DRAFT

Rd (overall)	Player Chosen
1 (4)	Bruce Murray
2 (15)	Ryan Powell



2004 EXPANSION DRAFT

2004 LAI	ANSION DIG	.1 1
Selection	Player Chosen	From
1	Cam Bergman	Anaheim Storm
2	Sean Pollock	Arizona Sting
3	Jason Clark	Buffalo Bandits
4	Matt King	Calgary Roughnecks
5	Curtis Smith	Colorado Mammoth
6	Shawn Nadelen	Philadelphia Wings
7	John Harasym	Rochester Knighthawks
8	Dan Teat	San Jose Stealth
9	Rusty Kruger	Toronto Rock
10	Bruce Alexander	Vancouver Ravens

All-Time Draft Results

2004 ENTRY DRAFT

Rd (overall)	Player Chosen	From
1 (6)	Ryder Bateman	Victoria, BC
2 (10)	Scott Campbell	Brooklin, ON
5 (44)	Kyle Ross Port	Coquitlam, BC
6 (55)	Mike Attwood	St. Catherines, ON

2004 DISPERSAL DRAFT

2004 DIS	I LKSAL DKAI
Rd (overall)	Player Chosen
1 (1)	Craig Conn
1 (6)*	Nick Patterson
2 (11)	D'Arcy Berthiume



ALL-TIME REGULAR SEASON RECORD VS. OTHER TEAMS

	Home		Away	Overall		
	GP W	L	GP W L	GP W L		
Arizona	1 1	0	1 0 1	2 1 1		
Boston	1 0	1	1 0 1	2 0 2		
Buffalo	5 0	5	8 2 6	13 2 11		
Calgary	2 1	1	5 2 3	7 3 4		
Chicago	3 1	2	3 2 1	6 3 3		
Colorado	5 1	4	2 1 1	7 2 5		
Edmonton	2 2	0	2 1 1	4 3 1		
Orlando	5 3	2	1 1 1	6 4 2		
Philadelphia	7 4	3	7 3 4	14 7 7		
Portland	3 1	2	3 3 0	6 4 2		
Rochester	6 2	4	5 2 3	11 4 7		
Washington	3 3	0	4 2 2	7 5 2		
Toronto	4 2	2	5 3 2	9 5 4		

ALL-TIME PLAYOFF RECORD VS. OTHER TEAMS

	Home		Away		Overall				
	GP	W	L	GP	W	L	GP	W	L
Buffalo	0	0	0	2	0	2	2	0	2
New York	1	0	1	0	0	0	1	0	1
Washington	0	0	0	1	0	1	1	0	1

Single-Season Records

GOALS			Points			PENALTY MI	NUTES	
Aaron Wilson	40	2010	Callum Crawford	96	2010	Travis Hill	86	2008
Ryan Ward	33	2008	Aaron Wilson	89	2010	Ryan Sharp	72	2008
Callum Crawford	32	2010	Ryan Benesch	83	2010	Mike Kilby	56	2007
Dean Hill	32	2007	Andy Secore	76	2008	Sean Pollock	46	2010
Ryan Benesch	28	2010	Ryan Ward	75	2007	Ryan Cousins	45	2005
Andy Secore	28	2008	Ryan Ward	69	2008	Mike Kilby	45	2005
Craig Point	27	2008	Sean Pollock	67	2007	Eric Pacey	40	2007
Kelly Hall	27	2005	Ryan Ward	66	2006	Ryan Cousins	36	2008
Sean Pollock	26	2009	Sean Pollock	65	2009	Ray Guze	35	2005
Sean Pollock	26	2007	Craig Point	61	2008	Ryan Sharp	34	2009
Sean Pollock	24	2008	Sean Pollock	60	2008	Travis Hill	32	2009
Kasey Beirnes	24	2006	Ryan Ward	56	2009			
						FACE-OFFS \	Won	
ASSISTS			LOOSE BALL	.S		Jay Thorimbert	180	2010
Callum Crawford	64	2010	Jay Thorimbert	152	2010	Mark Miyashita	129	2007
Ryan Benesch	55	2010	Travis Hill	108	2008	Travis Hill	104	2009
Ryan Ward	52	2007	Ryan Cousins	108	2007	D'Arcy Berthiaume	99	2005
Tim Campeau	49	2010	Mark Miyashita	98	2007	Travis Hill	93	2007
Andy Secore	48	2008	Riley Kemp	94	2005	Travis Hill	81	2008
Ryan Ward	47	2006	Ryan Sharp	89	2009			
Sean Pollock	41	2007	Chad Culp	89	2008	SAVES		
Sean Pollock	39	2009	D'Arcy Berthiaume	88	2005	Nick Patterson	598	2008
Ryan Ward	36	2009	Chad Culp	87	2009	Matt Disher	512	2005
Ryan Ward	36	2008	Ryan Cousins	87	2009	Nick Patterson	459	2010
Sean Pollock	36	2008	Ryan Cousins	87	2008	Nick Patterson	430	2007
Chad Culp	35	2006	Mark Miyashita	87	2006	Nick Patterson	342	2006
Chau Cuip	55	2000	manitimyasinta	0,	2000	men i accerson	J	





	Career Records
MINITE	EACE

GAMES PLA	YED	POINTS	
Sean Pollock	89	Ryan Ward	310
Jon Sullivan	88	Sean Pollock	304
Nick Patterson	85	Chad Culp	223
Ryan Cousins	84	Aaron Wilson	132
Noah Talbot	78	Callum Crawford	96
Eric Pacey	75	Kasey Beirnes	95
Ryan Ward	73	Dean Hill	90
Chad Culp	71	Kelly Hall	90
Kevin Croswell	48	Kevin Ross	85
Mike Kirby	45	Ryan Benesch	83
GOALS		LOOSE BALLS	;
GOALS Sean Pollock	122	LOOSE BALLS Ryan Cousins	428
	122 114		
Sean Pollock		Ryan Cousins	428
Sean Pollock Ryan Ward	114	Ryan Cousins Chad Culp	428 361
Sean Pollock Ryan Ward Chad Culp	114 86	Ryan Cousins Chad Culp Sean Pollock	428 361 302
Sean Pollock Ryan Ward Chad Culp Aaron Wilson	114 86 62	Ryan Cousins Chad Culp Sean Pollock Travis Hill	428 361 302 276
Sean Pollock Ryan Ward Chad Culp Aaron Wilson Kelly Hall	114 86 62 51	Ryan Cousins Chad Culp Sean Pollock Travis Hill Noah Talbot	428 361 302 276 263
Sean Pollock Ryan Ward Chad Culp Aaron Wilson Kelly Hall Dean Hill	114 86 62 51 49	Ryan Cousins Chad Culp Sean Pollock Travis Hill Noah Talbot Jon Sullivan	428 361 302 276 263 325
Sean Pollock Ryan Ward Chad Culp Aaron Wilson Kelly Hall Dean Hill Kasey Beirnes	114 86 62 51 49 47	Ryan Cousins Chad Culp Sean Pollock Travis Hill Noah Talbot Jon Sullivan Ryan Ward	428 361 302 276 263 325 248

FACE-OFFS V	WON
Travis Hill	302
Mark Miyashita	247
Jay Thorimbert	180
D'Arcy Berthiaume	148
Craig Conn	79
Darren Hill	59
SAVES	
Nick Patterson	2,140
Matt Disher	947
Kevin Croswell	507
John McLellan	31

ASSISTS Rvan Ward

Kyali Walu	190
Sean Pollock	182
Chad Culp	137
Aaron Wilson	70
Callum Crawford	64
Ryan Benesch	55
Jamie Taylor	51
Kasey Beirnes	48
Andy Secore	48
Kevin Ross	48

PENALTY MINUTES

Ryan Cousins	165
Travis Hill	141
Ryan Sharp	128
Mike Kilby	119
Sean Pollock	105
Jon Sullivan	97
Eric Pacey	94
Chad Culp	75
Riley Kemp	68
Kelly Hall	60



Wells Fargo Center • 3601 South Broad Street • Philadelphia, PA 19148 Phone: 215-389-9464 • Fax: 215-952-5304 • www.wingslax.com

CLUB DIRECTORY



Russ Cline Owner, President and Governor



Chris Fritz Executive V.P. and Owner



Mike French Executive V.P., President, Owner and Alternate Governor



	Governor		
President/Owner:			Russ Cline
Executive Vice-Presidents/Co-Owners:			Chris Fritz, Michael French
Senior Marketing Manager:			
Marketing Manager:			
General Manager:			
Assistant General Manager:			Dave Stilley
Head Coach:			John Tucker
Assistant Coaches:		Tom Slate, E	Slane Harrison, Chris Sanderson
Team Doctor:			Dr. Larry Miller
Certified Athletic Therapist:			Jennifer Massey
Equipment Manager:			Michael J. Fox
TEAM INFORMATION			
Home Arena/Seating Capacity			•
NLL Team Established			
Colors			'
2011 SCHEDULE			RESULTS
Jan. 8 BOSTON	7 p.m.	Regular Season Reco	rd: 5-11 • Playoffs: DNQ
Jan. 15 BUFFALO	7:30 p.m.	Jan. 8 at Orlando	L, 8-13
Jan. 22 at Colorado	9 p.m.	Jan. 16 BOSTON	W, 12-8
Jan. 28 at Boston	7:30 p.m.	Jan. 23 COLORADO	L, 11-12 (ot)
Jan. 29 COLORADO	7 p.m.	Jan. 30 at Boston	L, 9-11
Feb. 5 at Rochester	2 p.m.	Feb. 5 at Toronto	L, 11-19
Feb. 12 BUFFALO	7 p.m.	Feb. 13 BUFFALO	L, 11-13
Feb. 19 at Buffalo	7:30 p.m.	Feb. 20 ROCHESTER	L, 6-12
Feb. 26 TORONTO	8 p.m.	Feb. 27 at Buffalo	W, 15-11
Mar. 4 at Toronto	7:30 p.m.	Mar. 6 at Calgary	L, 7-15
Mar. 5 CALGARY	7 p.m.	Mar. 12 at Orlando	L, 9-11
Mar. 26 at Rochester	7:35 p.m.	Mar 13 MININESOTA	W 20_11

All Times FT

Apr. 2

Apr. 9

Apr. 10

Apr. 16

TORONTO

at Boston

ROCHESTER

at Minnesota

5 L, 9-11 Mar. 12 at Orlando Mar. 13 MINNESOTA W, 20-11 Mar. 27 BOSTON W, 13-7 Apr. 3 TORONTO L, 6-13 at Rochester Apr. 10 L, 12-15 at Minnesota W, 13-12 (ot) Apr. 17

L, 5-11

Apr. 23

ORLANDO

7 p.m.

7:30 p.m.

2:30 p.m.

8:30 p.m.



2010 Regular Season Statistics

No.	PLAYER	POS	GP	G	Α	PTS	PIM	LB	FOA	FOW	F0%	PP	PPA	SHG	SHA	GW	ОТ	EN	SOG	SH	SH%
26	Drew Westervelt	F	16	32	40	72	15	87	0	0	0.000	7	12	2	0	1	0	0	158	223	0.143
88	Kyle Wailes	F	15	25	36	61	16	63	0	0	0.000	7	6	0	1	0	0	0	101	160	0.156
4	Geoff Snider	T	16	19	22	41	79	245	390	295	0.756	0	2	3	0	1	1	1	68	105	0.181
51	Dan Teat	F	10	15	21	36	0	42	0	0	0.000	5	5	0	0	0	0	1	62	70	0.214
33	Bill McGlone	F	15	19	16	35	13	61	0	0	0.000	0	0	1	1	1	0	0	64	97	0.196
27	x Mat Giles	F	9	13	18	31	10	46	0	0	0.000	4	6	0	0	0	0	0	56	71	0.183
50	* Kevin Huntley	F	16	8	19	27	5	56	0	0	0.000	1	9	0	0	1	0	0	80	108	0.074
22	David Mitchell	F	9	7	16	23	0	57	0	0	0.000	1	5	0	0	0	0	0	42	67	0.104
1	John Christmas	D	11	8	9	17	6	34	0	0	0.000	1	0	0	1	0	0	0	55	80	0.100
54	x Jason Crosbie	F	7	6	8	14	2	25	0	0	0.000	0	4	0	0	1	0	0	22	35	0.171
18	* Max Seibald (total)	T	12	4	7	11	10	54	0	0	0.000	0	0	0	0	0	0	0	29	35	0.114
	PHI	T	12	4	7	11	10					0	0	0	0	0	0	0		35	0.114
19	Josh Sims	T	11	2	9	11	8	49	0	0	0.000	0	1	0	1	0	0	0	17	22	0.091
7	Kyle Sweeney	D	15	4	6	10	4	90	1	0	0.000	0	0	1	1	0	0	0	11	11	0.364
36	Brandon Miller	G	15	0	9	9	0	25	0	0	0.000	0	0	0	0	0	0	0	1	1	0.000
25	Patrick Heim	D	11	2	6	8	2	24	4	1	0.250	0	0	0	1	0	0	0	7	11	0.182
5	Mike Ward	D	11	2	6	8	6	39	0	0	0.000	0	0	0	0	0	0	0	6	9	0.222
17	Jordan Levine	D	16	0	6	6	34	87	0	0	0.000	0	0	0	0	0	0	0	3	6	0.000
28	Thomas Hajek	D	16	1	3	4	44	60	0	0	0.000	0	0	0	0	0	0	0	4	5	0.200
41	* Bob Snider	D	10	0	4	4	17	40	28	15	0.536	0	0	0	0	0	0	0	6	11	0.000
44	Taylor Wray	D	13	0	3	3	29	51	0	0	0.000	0	0	0	1	0	0	0	4	8	0.000
55	Steve Panarelli	D	10	0	2	2	0	27	3	1	0.333	0	0	0	1	0	0	0	2	3	0.000
21	* Jeff Reynolds	D	4	1	0	1	0	5	0	0	0.000	0	0	0	0	0	0	0	2	2	0.500
34	x Shawn Nadelen	D	2	0	1	1	0	10	0	0	0.000	0	1	0	0	0	0	0	0	0	0.000
14	Dave Cutten (total)	T	4	0	1	1	0	14	0	0	0.000	0	0	0	0	0	0	0	2	3	0.000
	BOS	T	3	0	1	1	0					0	0	0	0	0	0	0		3	0.000
	PHI	T	1	0	0	0	0					0	0	0	0	0	0	0		0	0.000
31	Rob Blasdell	G	1	0	0	0	0	0	0	0	0.000	0	0	0	0	0	0	0	0	0	0.000
	BENCH		16	0			24													0	
TOTA	ILS		16	168	267	435	324	1281	426	312		26	51	7	8	5	1	2	800	1140	0.147

No.	GOALIE	GP	MINS	W	L	EN	GA	GAA	SA	SVS	SV%
31	Rob Blasdell	16	80	0	1	1	10	7.48	58	48	0.828
36	Brandon Miller	16	885	5	10	0	183	12.40	764	581	0.760
	TOTALS	16	965	5	11	1	193	11.99	822	629	0.765





HAVII S

6(59)

Stephen Berger

Washington College



2004	DISPERSAL	DDAET
ZVV14	LUSPERSAL	IJKAFI

Rd (overall)	Player Chosen
1 (7)	Matt Dwane
2 (14)	lan Hawksbee

2003 ENTRY DRAFT

Rd (overall)	Player Chosen	From
1 (3)	Ryan Ward	Butler University
1 (9)	Tom Hajek	Victoria, BC
3 (30)	Michael Howley	University of Maryland
4 (41)	Kevin Brennan	Duke University
5 (51)	Pat Collins	Georgetown University
6 (61)	Michael Springer	Syracuse University
7 (72)	Michael Pape	Cabrini
10 (83)	Kyle Sweeney	Georgetown University

2003 DISPERSAL DRAFT

Rd (overall)	Player Chosen
1 (4)	Kevin Howard
2 (15)	Jake Lawson
3 (26)	DJ Serr

2002 ENTRY DRAFT

Rd (overall)	Player Chosen	From
3 (35)	Ashton McLean	Toronto, ON
4 (44)	Rob Coscia	C.W. Post
5 (56)	Will Driscoll	Penn State University
6 (68)	Drew Cavadias	C.W. Post
7 (80)	Paul Chamoun	Lemoyne College
8 (92)	Mike Lamonica	University of Maryland

2001 EXPANSION DRAFT

Rd (overall)	Player Chosen	From
9 (33)	Dan Martin	Washington

2001 ENTRY DRAFT

2001 211	THE DIGHT	
Rd (overall)	Player Chosen	From
3 (36)	Mike Hominuck	St. Catherines, ON
4 (52)	Matt Striebel	Princeton University
5 (65)	Chris Campbell	Limestone
6 (78)	Andrew Combs	University of Maryland
7 (91)	Rodger Combs	Georgetown University
8 (104)	Greg Patchuk	Duke University
9 (117)	Matt Bailer	Princeton University

All-Time Draft Choices

2000 EN		
Rd (overall)	Player Chosen	From
1 (4)	Jeff Ratcliffe	UMBC
2 (16)	Jay Jalbert	Virginia

Virginia	July Juliber t	2 (10)
Syracuse University	Sam Bassett	3 (24)
University of Delaware	John Ciliberto	4 (33)
University of Maryland	Jeff Shirk	5 (42)
Elmira	Richard Brzeski	7 (60)
Widner	Scott Ward	8 (69)
Peterborough, ON	Doug Hill	9 (78)

1999 ENTRY DRAFT

Rd	Player Chosen	From
1	Greg McCavera	Georgetown University
1	Gewas Schindler	Loyola College
2	Matt Cutia	Syracuse University
3	Jim Bruder	University of Delaware
4	Brody Bush	Rutgers University
5	Tucker Radebaugh	University of Virginia
6	Kurt Lunkenheimer	Princeton University

1998 ENTRY DRAFT

Kd	Player Chosen	From
1	Jamie Hanford	Loyola College
2	Nathan Roost	Hobart College
4	Todd Rassas	University of Notre Dame
5	Andy Lopatin	Washington College
6	Marc Schaffer	St. Joseph's University
7	Steve Hettrich	Denison University
7	Todd Evans	University of Maryland
8	Vince Ferraro	Yale University
8	Todd Snellenburg	Drexel University
9	Steve Phipps	Salisbury State

1997 ENTRY DRAFT

Rd	Player Chosen	From
1	Rusty Kruger	Orangeville, ON
2	Verigin Tutty	Vancouver
3	Brad Downey	Coquitlam, BC
4	David Stilley	Duke University
5	Jake Bergey	Salisbury State
6	George Atterbury	Washington College
7	Jude Collins	North Carolina
8	Werner Krueger	Johns Hopkins University
9	Tim Lucky	Mt. Washington

All-Time Draft Choices

1996 l	Entry Draft	
Rd	Player Chosen	From
1	Greg Traynor	Virginia
2	Mike Busza	Penn State
3	Ryan Traynor	Randolph-Macon
1005 EVERY DRAFT		

1995 Entry Draft

Rd	Player Chosen	From
1	Matt Dwan	Loyola College
1	Peter Jacobs	Johns Hopkins University
2	Scott Conklin	Princeton University
3	Erik Miller	Salisbury State
3	Joe Christie	Drexel

1994 ENTRY DRAFT

Rd	Player Chosen	From
1	Ryan Wade	North Carolina
1	Scott Reinhardt	Princeton University
2	Gabby Roe	Virginia
4	Paul Gilhool	Penn State University
5	Taylor Simmers	Princeton University

1993 ENTRY DRAFT

Rd	Player Chosen	From
1	David Webster	North Carolina
2	Kevin Morrow	Princeton University
3	Kevin Beach	Loyola College

1992 ENTRY DRAFT

Kd	Player Chosen	From
Waived pa	articipation in draft with acquisition	on of Paul and Gary
Gait.		

1991 ENTRY DRAFT

	2	
Rd	Player Chosen	From
1	Rob Shek	Towson State
2	John Dick	Pennsylvania
3	Matt Panetta	Johns Hopkins University
4	Bill Miller	Hobart
5	Brian Voelker	Johns Hopkins University

1990 ENTRY DRAFT

Rd	Player Chosen	From
2	Andy DeCicco	Rutgers University
3	Ted Nichols	Loyola College
4	Tony Pavlik	Loyola College
5	Brian Willard	Maryland

1989 ENTRY DRAFT

Rd	Player Chosen	From
1	Chris Flynn	Pennsylvania
2	Brett Davy	North Carolina
3	Tim Goldstein	Cornell
4	Phill Willard	Maryland
5	John Holghaus	Lovola College

1988 ENTRY DRAFT

Rd	Player Chosen	From
1	Andy Wilson	Loyola College
3	Bill Dirrigl	Syracuse University
4	Ricky Fried	UMBC
5	Chris Dent	Penn State





Single-Season Records

					•			
GOALS			POINTS			PENALTY A	AINUTE	S
Athan lannucci	71	2008	Athan lannucci	100	2008	Geoff Snider	103	2008
Tom Marechek	48	2001	Tom Marechek	98	2002	Thomas Hajek	77	2008
Jeff Ratcliffe	47	2002	Tom Marechek	87	2003	Rob Van Beek	72	2006
Tom Marechek	45	2002	Jake Bergey	86	2001	Tom Hajek	68	2006
Jake Bergey	43	2001	Tom Marechek	80	2005	Geoff Snider	62	2007
Gary Gait	43	1996	Dan Marohl	80	2005	Tom Hajek	55	2004
Tom Marechek	42	2003	Tom Marechek	79	2001	Geoff Snider	53	2009
Tom Marechek	41	2000	Kevin Finneran	79	2002	Tom Hajek	53	2007
Jeff Ratcliffe	41	2004	Dan Marohl	73	2006	Tom Phair	50	2000
			Sean Greenhalgh	73	2006	Tom Hajek	50	2005
ASSISTS								
Dan Marohl	57	2005	LOOSE BALL	LS		FACE-OFFS	WON	
Tom Marechek	53	2002	Geoff Snider	244	2008	Peter Jacobs	318	2005
Dan Marohl	52	2006	Geoff Snider	220	2009	Peter Jacobs	280	2006
Mat Giles	47	2009	Geoff Snider	180	2007	Geoff Snider	260	2009
Tom Marechek	45	2003	Peter Jacobs	180	2005	Geoff Snider	218	2008
Dan Marohl	44	2007	Peter Jacobs	147	2006	Peter Jacobs	215	2002
Keith Cromwell	43	2005	Athan lannucci	138	2008			
Jake Bergey	43	2001	Kyle Sweeney	130	2009	SAVES		
Tom Marechek	43	2004	Dallas Eliuk	128	2003	Dallas Eliuk	608	2003
Sean Greenhalgh	42	2007	Kyle Sweeney	127	2008	Matt Roik	521	2006
Sean Greenhalgh	42	2006				Dallas Eliuk	504	2001
						Dallas Eliuk	474	1999
						Dallas Eliuk	449	2005

ALL-TIME REGULAR SEASON RECORD VS. OTHER TEAMS

	Н	om	e	Away	0verall
	GP	W	L	GPW L	GP W L
Arizona	2	1	1	1 1 0	3 2 1
(as Columbus)	2	1	1	1 1 0	3 2 1
Boston	4	2	2	2 0 2	6 2 4
Buffalo	19	11	8	22 9 13	41 20 21
Calgary	1	1	0	2 1 1	3 2 1
Chicago	2	2	0	2 0 2	4 2 2
Colorado	4	3	1	4 2 2	8 5 3
(as Wash.)	2	2	0	2 0 2	4 2 2
(as Pittsburgh)	1	0	1	1 0 1	2 0 2
(as Baltimore)	13	10	3	13 10 3	26 20 6
Edmonton	0	0	0	2 0 2	2 0 2
Minnesota	7	3	4	7 3 4	14 6 8
Orlando	5	2	3	6 2 4	11 4 7
Portland	2	0	2	2 1 1	4 1 3
Rochester	18	10	8	17 5 12	35 15 20
Washington	3	3	0	2 1 1	5 4 1
(as Albany)	2	2	0	4 2 2	6 4 2
Toronto	14	6	8	12 2 10	26 8 18
(as Ontario)	1	0	1	1 1 0	2 1 1

ALL-TIME PLAYOFF RECORD VS. OTHER TEAMS

	Home		Awa	y	Overall		
	GP	W	L	GP W	L	GP W L	
Colorado	0	0	0	0 0	0	0 0 0	
(as Wash.)	1	0	1	0 0	0	1 0 1	
(as Baltimore)	2	2	0	1 1	0	3 3 0	
Buffalo	2	1	1	5 2	3	7 3 4	
Rochester	3	2	1	0 0	0	3 2 1	
Toronto	0	0	0	3 1	2	3 1 2	
(as Wash.) (as Baltimore) Buffalo Rochester	1 2 2	0 2 1 2	1 0 1	0 0 1 1 5 2 0 0	0 0 3 0	1 0 1 3 3 0 7 3 4 3 2 1	

Career Records

GAMES PLAY	ED	
Dallas Eliuk	168	
Tom Marechek	146	
Peter Jacobs	146	
Jake Bergey	133	
Kevin Finneran	110	
Thomas Hajek	109	
Jeff Ratcliffe	107	
Kyle Sweeney	90	
Keith Cromwell	89	
Scott Gabrielson	88	
Chris Flynn	78	
_		
GOALS		
Tom Marechek	399	
Jake Bergey	256	
Jeff Ratcliffe	228	
Kevin Finneran	192	
Gary Gait	150	
Athan lannucci	124	
Keith Cromwell	94	
Dan Marohl	91	
Inha Tuelina	70	

POINTS	
Tom Marechek	773
Jake Bergey	557
Kevin Finneran	475
Jeff Ratcliffe	380
Dan Marohl	306
Keith Cromwell	275
Gary Gait	252
Athan lannucci	191
John Tucker	174
Mark Millon	145

PENALTY M	INUTES
Thomas Hajek	335
Geoff Snider	218
Rob Van Beek	180
Tom Marechek	178
Jeff Ratcliffe	134
Jake Bergey	122
Bryan Barret	118
Tom Phair	116
Steve Govett	115
Andrew Guindon	115
FACE_OEES	Won

GOALS	
Tom Marechek	399
Jake Bergey	256
Jeff Ratcliffe	228
Kevin Finneran	192
Gary Gait	150
Athan lannucci	124
Keith Cromwell	94
Dan Marohl	91
John Tucker	78
Merrick Thomson	65
Mark Millon	61

LOOSE BALLS	
Peter Jacobs	996
Dallas Eliuk	955
Geoff Snider	889
Tom Marechek	698
Tom Hajek	600
Jake Bergey	577
Kevin Finneran	515
Kyle Sweeney	486
Jeff Ratcliffe	473
Rob Van Beek	449

Andrew Guindon	115
FACE-OFFS	Won
Peter Jacobs	1,774
Geoff Snider	1,074
Scott Gabrielsen	337
Bill Dirrigl	325
Chris Flynn	315
SAVES	
Dallas Eliuk	5,372
Brandon Miller	1,181
Matt Roik	944

738

522

Rob Blasdell

Kevin Bilger

ASSISTS	
Tom Marechek	374
Jake Bergey	301
Kevin Finneran	283
Dan Marohl	215
Keith Cromwell	181
Jeff Ratcliffe	152
Gary Gait	102
John Tucker	96
Dallas Eliuk	91
Sean Greenhalgh	84
Mark Millon	84





Blue Cross Arena at the War Memorial • One War Memorial Square • Rochester, NY 14614 Phone: 585-454-5335 • Fax: 585-454-6125 • www.knighthawks.net

CLUB DIRECTORY







Landon Miller Assistant General Manager



Lewis Staats President



	lanager	Manager	riesident		Trange	
Owner/G	iΜ:					Curt Styres
Presiden	t:					Lewis Staat
Assistant	t General Mana	ger:				Landon Miller
						Jody Gage
Vice Pres	sident of Lacros	se:				Paul Gait
Lacrosse	Operations:					Tracy Johnson, Warren Kosel
						Mike Hasen
Assistant	t Coaches:					Jason Johnson, Paul Day
Vice Pres	ident of Comm	unications:				Craig Rybczynski
						Steve Lobsinger
Equipme	ent Manager:					Christian Shognosh
Home Ar	_	pacity				Blue Cross Arena/11,200
						White, Teal, Purple
		1 SCHEDULE		I		10 RESULTS
Jan. 8	at Minnesota		8:30 p.m.	1	Regular Seaso	n Record: 7-9 • Playoffs: DNQ
Jan. 15	TORONTO		7:35 p.m.	Jan. 9	BUFFALO	W 10 F
Jan. 22	at Boston		7:30 p.m.	Jan. 16	50117120	W, 10-5 W, 13-11
Jan. 29	BOSTON		7:35 p.m.	Jan. 23		•
Feb. 5	PHILADELPHI	A	2 p.m.		at Toronto at Orlando	L, 3-17
Eab 12	MININIESOTA		7.25 n m	Jan. 29	at Utidfido	L, 8-13

2011 3CHEDULE					
Jan. 8	at Minnesota	8:30 p.m.			
Jan. 15	TORONTO	7:35 p.m.			
Jan. 22	at Boston	7:30 p.m.			
Jan. 29	BOSTON	7:35 p.m.			
Feb. 5	PHILADELPHIA	2 p.m.			
Feb. 12	MINNESOTA	7:35 p.m.			
Feb. 18	at Toronto	7:30 p.m.			
Feb. 19	TORONTO	7:35 p.m.			
Feb. 26	EDMONTON	7:35 p.m.			
Mar. 5	at Buffalo	7:30 p.m.			
Mar. 26	PHILADELPHIA	7:35 p.m.			
Apr. 2	at Boston	7:30 p.m.			
Apr. 9	BUFFALO	7:35 p.m.			
Apr. 10	at Philadelphia	2:30 p.m.			
Apr. 16	at Washington	10:30 p.m.			
Apr. 23	at Buffalo	7:30 p.m.			

All Times ET

Jan. 9	BUFFALO	W, 10-5
Jan. 16	at Buffalo	W, 13-11
Jan. 23	at Toronto	L, 3-17
Jan. 29	at Orlando	L, 8-13
Jan. 30	TORONTO	W, 16-8
Feb. 6	at Boston	L, 8-14
Feb. 13	BOSTON	W, 11-9
Feb. 20	at Philadelphia	W, 12-6
Feb. 27	EDMONTON	L, 11-12 (ot)
Mar. 13	ORLANDO	L, 4-9
Mar. 27	BUFFALO	L, 7-14
Apr. 3	CALGARY	L, 9-11
Apr. 9	at Minnesota	W, 12-11
Apr. 10	PHILADELPHIA	W, 15-12
Apr. 16	at Toronto	L, 7-15
Apr. 24	at Washington	L, 9-14



2010 Regular Season Statistics

No.	PLAYER	POS	GP	G	Α	PTS	PIM	LB	FOA	FOW	F0%	PP	PPA	SHG	SHA	GW	ОТ	EN	SOG	SH	SH%
24	John Grant	F	15	39	44	83	17	85	0	0	0.000	11	20	2	1	0	0	1	197	263	0.148
51	Shawn Williams	F	16	23	46	69	4	76	0	0	0.000	6	15	2	0	0	0	0	92	124	0.185
9	Craig Point	F	16	31	15	46	38	95	241	107	0.444	4	5	0	0	1	0	0	112	158	0.196
15	Shawn Evans (sh)	F	15	11	34	45	59	100	0	0	0.000	3	11	0	2	1	0	0	79	121	0.091
22	Gary Gait	F	11	16	16	32	4	47	0	0	0.000	5	5	0	0	4	0	0	52	64	0.250
19	Scott Evans (sc)	F	10	7	13	20	74	43	1	0	0.000	3	2	0	1	0	0	0	67	86	0.081
72	Cory Bomberry	F	8	4	11	15	2	32	39	19	0.487	2	1	0	0	0	0	0	31	42	0.095
17	Steve Toll	D	16	5	8	13	10	153	0	0	0.000	0	0	2	3	0	0	1	18	25	0.200
93	Chris Driscoll (total)	T	15	3	9	12	8	42	1	0	0.000	0	2	0	0	0	0	0	19	29	0.103
	BUF	T	4	2	3	5	2					0	1	0	0	0	0	0		10	0.200
	ROC	T	11	1	6	7	6					0	1	0	0	0	0	0		19	0.053
2	Chris Schiller	T	13	2	10	12	26	70	0	0	0.000	1	0	1	0	0	0	0	5	9	0.222
1	Joe Walters	T	14	1	10	11	4	39	0	0	0.000	0	0	0	0	0	0	0	25	34	0.029
67	Bobby McBride	T	9	4	5	9	2	80	0	0	0.000	0	0	1	0	1	0	0	17	20	0.200
21	Kevin Fines	D	13	6	2	8	16	59	55	16	0.291	0	0	0	0	0	0	0	20	25	0.240
18	Peter Jacobs (akw)	F	5	2	5	7	0	8	0	0	0.000	0	1	0	0	0	0	0	12	18	0.111
10	Joel McCready	T	10	2	2	4	11	33	0	0	0.000	0	0	0	0	0	0	1	9	9	0.222
77	Aaron Bold	G	8	0	3	3	0	5	0	0	0.000	0	0	0	2	0	0	0	0	0	0.000
39	Pat O'Toole	G	16	0	3	3	0	11	0	0	0.000	0	0	0	1	0	0	0	0	0	0.000
43	Marshall Abrams	D	12	0	2	2	23	60	0	0	0.000	0	0	0	0	0	0	0	0	1	0.000
7	Mac Allen	D	14	1	0	1	38	56	16	10	0.625	0	0	0	0	0	0	0	2	3	0.333
36	Jason Henhawk	F	2	0	1	1	15	3	0	0	0.000	0	0	0	0	0	0	0	6	10	0.000
71	Kyle Laverty	D	12	0	1	1	43	38	0	0	0.000	0	1	0	0	0	0	0	2	3	0.000
79	* Sid Smith	D	16	0	1	1	15	62	52	10	0.192	0	0	0	0	0	0	0	1	1	0.000
40	x Matt Danowski	F	1	0	0	0	0	4	0	0	0.000	0	0	0	0	0	0	0	4	4	0.000
12	*x Cody Johnson	T	1	0	0	0	0	5	0	0	0.000	0	0	0	0	0	0	0	0	0	0.000
90	x Jamie Rooney	F	1	0	0	0	0	2	0	0	0.000	0	0	0	0	0	0	0	4	4	0.000
26	x Andrew Potter	F	2	0	0	0	0	7	0	0	0.000	0	0	0	0	0	0	0	3	6	0.000
25	Scott Ditzell	D	13	0	0	0	2	42	0	0	0.000	0	0	0	0	0	0	0	1	3	0.000
	BENCH		16	0			24													0	
	TOTALS		16	155	238	393	433	1247	405	162		35	62	8	10	7	0	3	772	1052	0.147

No.	GOALIE	GP	MINS	W	L	EN	GA	GAA	SA	SVS	SV%
77	Aaron Bold	16	310	2	4	0	58	11.23	257	199	0.774
39	Pat O'Toole	16	650	5	5	1	122	11.26	495	373	0.754
	TOTALS	16	960	7	9	1	180	11.25	752	572	0.761



2010	FNTRY	DDAFT

2010 LIV	THE DIGHT	
Rd (overall)	Player Chosen	From
1 (1)	Cody Jamieson	Syracuse University
1 (5)	Jarret Davis	Bellarmine Univeristy
2 (12)	Josh Ruys	Burlington, ON
3 (24)	Scott Johnson	Burlington, ON
5 (44)	Marty Hill	Six Nations, ON

2010 DISPERSAL DRAFT

Rd (overall)	Player Chosen
1 (3)	Jordan Hall
2 (2)	Dan Hardy
3 (23)	Kenny Nims
4 (33)	Mike Evans
5 (40)	Bobby Horsey
	1 (3) 2 (2) 3 (23) 4 (33)

2009 ENTRY DRAFT

Rd (overall)	Player Chosen	From
1 (1)	Sid Smith	Syracuse University
1 (2)	Ilija Gajic	Denver University
2 (18)	Holdon Vyse	Six Nations, ONT
3 (28)	Brendan Doran	Brampton, ONT
3 (34)	Ryan Hoff	University of Notre Dame
5 (47)	Dan Groot	University of Maryland
6 (57)	Brandon Corp	Colgate University

2009 DISPERSAL DRAFT

Rd (overall)	Player Choser
2 (17)	Dan Stroup
3 (28)	PASS

2008 ENTRY DRAFT

Rd (overall)	Player Chosen	From
2 (18)	Joel McCready	Cornell University
3 (29)	Kyle Guadagnolo	Syracuse University
3 (30)	Brendan Loftus	Syracuse University
4 (41)	Jesse Guerin	Peterborough, ON
5 (54)	Logan Kane Onondaga	Community College
6 (67)	Mitch Nanticoke	Six Nations, ON

2008 DISPERSAL DRAFT (CHICAGO)

Rd (overall)	Player Chosen
1 (4)	Mike Kirk
2 (16)	Bobby McBride
3 (24)	Craig Robertson
4 (25)	Pat Saunders
5 (26)	Brock Boyle
	•

All-Time Draft Choices

2008 DISPERSAL DRAFT (ARIZONA)

Rd (overall)	Player Chosen
1 (5)	Lindsay Plunkett
2 (18)	Matt Brown

2007 ENTRY DRAFT

Rd (overall)	Player Chosen	From
1 (8)	Mat MacLeod	Orangeville, ON
1 (14)	Andrew Potter	St. Catharines, ON
5 (70)	Lucas Miller	Six Nations, ON
6 (83)	Chad Amidon	Nazareth College
6 (84)	Cody Richardson	Orangeville, ON

2007 DISPERSAL DRAFT

Rd (overall)	Player Chosen
1 (12)	Jack Reid
2 (13)	Matt Lyons
3 (36)	Alex Smith

2006 ENTRY DRAFT

Rd (overall)	Player Chosen	From
1 (10)	Jack Reid	University of Massachusetts
2 (22)	Ashton McLean	Elmira College
3 (38)	Matt Currie	Peterborough, ON
4 (48)	Greg Gurenlian	Penn State University
5 (61)	Cory Vitarelli	Peterborough, ON
6 (74)	Kyle Hagel	Oakville, ON
6 (75)	Dave Thering	Rochester Inst. of Tech.

2005 ENTRY DRAFT

Rd (overall)	Player Chosen	From
1 (2)	Shawn Evans	Bellarmine University
2 (12)	Scott Ditzell	Syracuse University
3 (26)	Jonathan Durno	Brooklin, ON
4 (41)	Ryan Dryburgh	Kitchener, ON
5 (52)	Grea McIntvre	Peterborough, ON

2005 DISPERSAL DRAFT

Rd (overall)	Player Chosen
1 (8)	Cam Bergman

2004 ENTRY DRAFT

Rd (overall)	Player Chosen	From
1 (8)	Mike Morrison	Brooklin, ON
3 (26)	Sean Lindsay	Syracuse University
4 (32)	Danny Walters	Brampton, ON
4 (37)	Matt Moulson	Mississauga, ON
5 (49)	T.J. Rogers	Nazareth College
6 (60)	Justin Wahl	Nazareth College



2004 DIS	SPERSAL DRA	AFT	2000 EN	TRY DRAFT	
Rd (overall)	Player Chosen		Rd (overall)	Player Chosen	From
1 (5)	Chris McKay		1 (8)	Lindsay Plunkett	Burnaby, BC
2 (15)	Peter Morgan		2 (11)	Josh Sims	Princeton University
	-		2 (17)	Sean Steinwald	Cornell University
2003 ENT	TRY DRAFT		3 (23)	Marc Landriault	Burlington, ON
Rd (overall)	Player Chosen	From	3 (26)	Scott Urick	Georgetown University
1 (5)	Scott Evans	Peterborough, ON	4 (34)	Jeff Franey	Elmira College
2 (16)	Buck Stobart	Victoria, BC	4 (35)	Kevin Howard	Orangeville, ON
3 (26)	Tim Booth	Hobart College	5 (44)	Craig Whipple	Rochester Inst. of Tech.
3 (32)	Kevin Cassese	Duke University	6 (53)	Chris Corcoran	Nazareth College
4 (37)	Solomon Bliss	Syracuse University	7 (62)	Patrick Sullivan	Elmira College
5 (47)	Jon Sullivan	St. Catharines, ON	8 (71)	Ron Cogan	Six Nations, ON
6 (57)	Chris Rotelli	University of Virginia	9 (80)	Rick Boza	Canisius College
7 (67)	Kevin Eansor	University of Rhode Island			,
8 (78)	Mike Mollot	University of Maryland	1999 EN	TRY DRAFT	
			Rd	Player Chosen	From
2003 DIS	PERSAL DRA	AFT	1	John Grant, Jr.	University of Delaware
Rd (overall)	Player Chosen		1	Ben Hunt	Rochester Inst. of Tech.
1 (10)	Mat Giles		4	Billy Serino	Nazareth College
2 (21)	Shawn Zettel		6	Travis Johnson	Rochester Inst. of Tech.
			7	Joe Tuschong	Rochester Inst. of Tech.
2002 ENT	TRY DRAFT		8	Chris Nadelen	Nazareth College
Rd (overall)	Player Chosen	From	9	Marc Heagney	Rochester Inst. of Tech.
1 (11)	Peter Benedict	Onondaga			
2 (18)	Ryan Avery	Burlington, ON	1998 EN	TRY DRAFT	
2 (22)	Steve Jennings	Orangeville, ON	Rd	Player Chosen	From
2 (23)	Steve Hoar	Whitby, ON	1	Casey Powell	Syracuse University
3 (32)	John Glatzel	Syracuse University	1	Brad MacArthur	Brooklin, ON
4 (47)	Corey Graziano	Toronto, ON	2	Andrew Turner	St. Catharines, ON
5 (59)	Chad DeBolt	University of Notre Dame	3	Anthony Cosmo	Burnaby, BC
6 (71)	Marvin Barr	Clarington, ON	3	Brandon Piccarreto	Nazareth College
7 (83)	Nick Reed	Toronto, ON	4	Mike Ferruci	Harvard University
8 (95)	Brandon Cullen	St. Catharines, ON	5	Peter Morgan	Port Coquitlam, BC
9 (107)	Asher Flaum	Syracuse University	5	Kevin Stewardson	Maple Ridge, BC
. ,		,	6	Tom Hajek*	St. Catharines, ON
2001 ENT	FRY DRAFT		7	Ira Vanterpool	Syracuse University
Rd (overall)	Player Chosen	From	8	David Robinson	Orangeville, ON
1 (11)	Ted Jenner	Mercyhurst College	9	Gary Rosyski	Brooklin, ON
2 (23)	Sean Wilkins	Rochester Inst. of Tech.		, ,	,
3 (37)	Eric Wedin	Johns Hopkins University			
4 (50)	Paul Sallie	Whitby, ON			
5 (63)	Eric Goodberlet	Nazareth College			
7 (00)	Life dooduberiet	mazaretii conege			

Peterborough, ON

LeMoyne College Syracuse University

7 (89)

8 (102)

9 (115)

Joel Cocarell

Dan Stessen

Justin Kohlbrenner



1997 ENTRY DRAFT

1///	LIVINI DIVIII	
Rd	Player Chosen	From
2	Josh Sanderson	Orangeville, ON
3	Kevin Dance	Brampton, ON
4	Bob Fisher St.	Catharines, ON
5	Pat Cougevan	Syracuse University
6	Dan Garrett	Nazareth College
7	Phillip Sanderson	Orangeville, ON
8	Rory Thorpe	Syracuse University
9	Matt Kerwick	Hobart College

,	Matt Kel Wick	riobart conege
1996 E	NTRY DRAFT	
Rd	Player Chosen	From
1	Cory Bomberry	Six Nations, ON
2	Colin Doyle	Kitchener, ON
3	Neal Powless	Nazareth College
4	Terry Goetz	Nazareth College
5	Ben Wineburg	Nazareth College

All-Time Draft Choices

1995 ENTRY DRAFT

Rd	Player Chosen	From
1	Derek Collins	Scarborough, ON
2	Roy Colsey	Syracuse University
3	John Brady	Rochester Inst. of Tech.
4	Mark Fietta	Syracuse University
5	Matt Hunt	Rochester Inst. of Tech.

NIKY DKAFI	
Player Chosen	From
Cam Bomberry	Nazareth College
Dallas Squire	McMaster
Matt Riter	Syracuse University
Jeremy Hollenbeck	Nazareth College
Dom Fin	Syracuse University
	Player Chosen Cam Bomberry Dallas Squire Matt Riter Jeremy Hollenbeck

ALL-TIME REGULAR SEASON RECORD VS. OTHER TEAMS

	Home			Away	Overall
	GP	W	L	GP W L	GPW L
Arizona	3	2	1	1 0 1	4 2 2
(as Columbus)	3	3	0	2 2 0	5 5 0
Boston	2	2	0	2 0 2	4 2 2
Buffalo	22	16	6	17 9 8	39 25 14
Calgary	3	2	1	1 0 1	4 2 2
Chicago	2	1	1	2 2 0	4 3 1
Colorado	2	1	1	5 2 3	7 3 4
(as Wash.)	1	1	0	2 0 2	3 1 2
(as Pittsburgh)	1	1	0	1 1 0	2 2 0
(as Baltimore)	5	3	2	4 2 2	9 5 4
Edmonton	1	0	1	1 0 1	2 0 2
Minnesota	5	3	2	6 4 2	11 7 4
Orlando	5	2	3	4 1 3	9 3 6
Philadelphia	16	11	5	18 8 10	34 19 15
Portland	1	1	0	1 1 0	2 2 0
Washington	2	1	1	4 2 2	6 3 3
(as Albany)	4	3	1	3 3 0	7 6 1
Toronto	16	16	0	15 5 10	31 21 10

ALL-TIME PLAYOFF RECORD VS. OTHER TEAMS

	Н	om	e	Away	Overall				
	GP	W	L	GP W L	GP W L				
Arizona	0	0	0	1 1 0	1 1 0				
Buffalo	3	2	1	5 3 2	8 5 3				
(as Baltimore)	0	0	0	2 1 1	2 1 1				
NY Titans	0	0	0	1 0 1	1 0 1				
Philadelphia	0	0	0	3 1 2	3 1 2				
(as Albany)	0	0	0	1 0 1	1 0 1				
Toronto	3	2	1	3 0 3	6 2 4				

GHTHAWKS Records

Single-Season Records


GOALS			POINTS			PENALTY M	INUTE	S
John Grant	54	2006	John Grant	111	2007	Kyle Laverty	83	2009
John Grant	52	2002	John Grant	105	2005	Scott Evans	79	2010
John Grant	51	2007	John Grant	105	2002	Scott Ditzell	68	2007
John Grant	49	2005	John Grant	99	2003	Shawn Evans	63	2008
John Grant	47	2008	John Grant	97	2006	Casey Zaph	59	2003
John Grant	46	2003	Shawn Williams	93	2009	Shawn Evans	59	2006
Scott Evans	45	2007	John Grant	92	2008	Scott Ditzell	58	2008
Shawn Williams	45	2004	Shawn Williams	91	2007	Casey Zaph	58	2005
Scott Evans	44	2008	John Grant	90	2001	Scott Evans	55	2006
John Grant	42	2001	Scott Evans	87	2007	Casey Zaph	53	2002
						Pat McCready	52	2001
ASSISTS			LOOSE BAL	LS				
Shawn Williams	67	2009	Steve Toll	178	2009	FACE-OFFS	Won	
John Grant	60	2007	Steve Toll	177	2007	Stephen Hoar	240	2007
John Grant	56	2005	Steve Toll	166	2008	Stephen Hoar	221	2006
Shawn Williams	55	2008	Steve Toll	153	2010	Stephen Hoar	204	2008
Shawn Williams	55	2007	Pat O'Toole	151	2003	Brad MacArthur	148	2001
Derek Malawsky	54	2004	Derek Malawsky	125	2004	Cory Bomberry	119	2003
John Grant	53	2003	John Grant	124	2001			
John Grant	52	2002	D'Arcy Sweet	122	2002	SAVES		
Mike Accursi	51	2007	Shawn Evans	121	2007	Pat O'Toole	598	2006
Shawn Williams	50	2005	Steve Toll	119	2006	Pat O'Toole	579	2005
			John Grant	116	2008	Pat O'Toole	570	2002
			Pat O'Toole	116	2002	Pat O'Toole	566	2007
			rat o roore		2002			
WITTIA	MC		Tut o Toole		2002	Pat O'Toole	540	2008





Career Records

GAMES PLAYE	D	ASSISTS		LOOSE BALLS	
Regy Thorpe	193	Shawn Williams	438	Regy Thorpe	966
Pat O'Toole	157	John Grant	417	John Grant	902
Shawn Williams	144	Cory Bomberry	219	Steve Toll	826
John Grant	140	Duane Jacobs	185	Shawn Williams	678
Tim Soudan	125	Scott Evans	179	Tim Soudan	665
Chris Schiller	114	Tim Soudan	161	Pat O'Toole	663
Mike Hasen	114	Shawn Evans	153	Chris Schiller	620
Jeremy Hollenbeck	111	Curt Malawsky	149	Mike Hasen	575
Pat Cougevan	102	Derek Malawsky	148	Jeremy Hollenbeck	483
Duane Jacobs	93	Mike Accursi	135	Cory Bomberry	436
GOALS		Points		PENALTY MIN	IUTES
John Grant	433	John Grant	894	Regy Thorpe	385
Shawn Williams	286	Shawn Williams	724	Casey Zaph	291
Duane Jacobs	169	Duane Jacobs	354	Scott Evans	279
Scott Evans	163	Scott Evans	342	Shawn Evans	261
Tim Soudan	155	Cory Bomberry	323	John Grant	245
Curt Malawsky	134	Tim Soudan	316	Mike Hasen	193
Cory Bomberry	115	Curt Malawsky	283	Andrew Turner	171
Shawn Evans	108	Shawn Evans	245	Scott Ditzell	160
Paul Gait	87	Derek Malawsky	223	Stephen Hoar	132
Mike Accursi	76	Mike Accursi	211	Marshall Abrams	125



FACE-OFFS WON

Stephen Hoar	891
Cory Bomberry	534
Regy Thorpe	344
Tim Soudan	316
Brad MacArthur	154

SAVES

Pat O'Toole	5,754
Steve Dietrich	1,749
Derek General	339
Patrick Campbell	202
Aaron Bold	201

416 North Service Road East, Suite 100 • Oakville, Ont. L6H 5R2 Phone: 416-596-3075 • Fax: 905-339-3473 • www.torontorock.com

CLUB DIRECTORY







Terry Sanderson General Manager



Troy Cordingley Head Coach



President & Owner:	
General Manager:	Terry Sanderson
Head Coach:	
Assistant Coach:	Matt Sawyer
Assistant Coach:	John Lovell
Business Manager:	Terri Giberson
Communications:	Mike Hancock
TEAM INFORMATION	
Home Arena/Seating Capacity	Air Canada Centre/18,800
NLL Team Established	1997
Colors	Nous Dad White

	2011 SCHEDULE	
Jan. 8	EDMONTON	7 p.m.
Jan. 15	at Rochester	7:35 p.m.
Jan. 21	BOSTON	7:30 p.m.
Jan. 22	at Buffalo	7:30 p.m.
Jan. 29	BUFFALO	7 p.m.
Feb. 5	at Boston	7:30 p.m.
Feb. 12	CALGARY	7 p.m.
Feb. 18	ROCHESTER	7:30 p.m.
Feb. 19	at Rochester	7:35 p.m.
Feb. 26	at Philadelphia	8 p.m.
Mar. 4	PHILADELPHIA	7:30 p.m.
Mar. 25	at Calgary	9:30 p.m.
Apr. 1	WASHINGTON	7:30 p.m.
Apr. 2	at Philadelphia	7 p.m.
Apr. 8	BUFFALO	7:30 p.m.
Apr. 16	at Edmonton	9 p.m.

All Times ET

2010 RESULTS

Regular Season Record: 9-7 • Playoffs: 2-1

Jan. 9	at Boston	W, 17-7								
Jan. 15	BOSTON	W, 8-7 (ot)								
Jan. 23	ROCHESTER	W, 17-3								
Jan. 30	at Rochester	L, 8-16								
Feb. 5	at Toronto	W, 19-11								
Feb. 6	at Buffalo	W, 14-10								
Feb. 12	at Toronto	W, 16-7								
Feb. 14	at Calgary	L, 8-10								
Feb. 21	at Edmonton	L, 13-14								
Feb. 27	ORLANDO	L, 12-16								
Mar. 12	BUFFALO	L, 10-11 (ot)								
Mar. 27	at Orlando	L, 8-10								
Apr. 2	CALGARY	W, 9-8								
Apr. 3	at Philadelphia	W, 13-6								
Apr. 10	at Buffalo	L, 10-13								
Apr. 16	ROCHESTER	W, 15-7								
May 1	BUFFALO *	W, 13-11								
May 8	at Orlando *	W, 15-10								
May 15	at Washington *	L, 11-15								
* - Playo	* - Playoff game									



2010 Regular Season Statistics

No.	PLAYER	POS	GP	G	Α	PTS	PIM	LB	FOA	FOW	F0 %	PP	PPA	SHG	SHA	GW	OT	EN	SOG	SH	SH%
7	Colin Doyle	F	16	22	62	84	21	68	0	0	0.000	10	24	0	0	0	0	0	148	184	0.120
13	* Garrett Billings	F	16	33	50	83	2	56	0	0	0.000	11	20	0	0	1	1	0	138	198	0.167
17	* Stephan Leblanc	F	16	36	46	82	12	76	25	13	0.520	8	15	0	0	1	0	1	139	186	0.194
16	Blaine Manning	F	16	35	47	82	21	82	0	0	0.000	11	12	0	0	2	0	0	147	179	0.196
33	Kasey Beirnes	F	12	20	10	30	2	58	0	0	0.000	7	6	0	0	1	0	0	77	89	0.225
90	Mike Hominuck	F	9	11	9	20	22	32	0	0	0.000	1	1	0	0	1	0	1	54	78	0.141
23	Josh Wasson	F	10	8	12	20	2	38	55	33	0.600	2	2	0	0	1	0	0	38	54	0.148
37	Scott Campbell	D	11	5	8	13	11	48	0	0	0.000	0	0	0	0	0	0	0	12	20	0.250
5	Sandy Chapman	D	16	4	6	10	27	86	119	49	0.412	1	1	0	0	0	0	0	8	9	0.444
11	Mike Hobbins	D	16	4	5	9	4	71	0	0	0.000	0	0	0	1	1	0	0	12	15	0.267
10	Pat McCready	D	15	3	6	9	28	84	0	0	0.000	0	0	1	0	0	0	0	12	17	0.176
14	Rob Marshall	D	13	2	6	8	6	79	0	0	0.000	0	1	0	0	1	0	0	11	14	0.143
22	Cam Woods	D	9	3	3	6	4	45	0	0	0.000	0	0	1	1	0	0	0	5	5	0.600
47	* Geoff McNulty	F	3	2	4	6	2	8	0	0	0.000	0	0	0	0	0	0	0	8	13	0.154
93	x Kim Squire	F	3	3	2	5	2	9	0	0	0.000	2	0	0	0	0	0	0	15	16	0.188
44	Stephen Hoar	D	11	1	4	5	12	59	200	91	0.455	0	0	0	0	0	0	0	6	9	0.111
56	* Drew Petkoff	D	12	0	5	5	30	74	0	0	0.000	0	1	0	0	0	0	0	9	11	0.000
18	Phil Sanderson	D	16	0	5	5	21	80	19	10	0.526	0	0	0	0	0	0	0	4	5	0.000
9	* Brendon Doran	D	5	2	2	4	6	28	0	0	0.000	0	0	0	0	0	0	1	2	2	1.000
8	* Creighton Reid	D	10	2	2	4	29	50	0	0	0.000	0	0	1	0	0	0	0	5	5	0.400
29	Bob Watson	G	10	0	2	2	0	10	0	0	0.000	0	0	0	0	0	0	0	0	0	0.000
4	Jeff Gilbert	D	16	1	0	1	29	68	1	0	0.000	0	0	0	0	0	0	0	13	15	0.067
12	* Anthony Lackey	D	5	0	1	1	4	34	0	0	0.000	0	1	0	0	0	0	0	1	1	0.000
30	Steve Dietrich	G	2	0	0	0	0	2	0	0	0.000	0	0	0	0	0	0	0	0	0	0.000
	BENCH		16	0			10													0	
	TOTALS		16	197	297	494	307	1245	419	196		53	84	3	2	9	1	3	864	1125	0.175

No.	GOALIE	GP	MINS	W	L	EN	GA	GAA	SA	SVS	SV%
29	Bob Watson	16	670	7	4	1	104	9.31	494	390	0.789
30	Steve Dietrich	16	297	2	3	3	48	9.70	210	162	0.771
	TOTALS	16	967	9	7	4	152	9.43	704	552	0.784



	All-Tim	e Draft Choices			
2010 EN	TRY DRAFT		2006 EN	TRY DRAFT	
Rd (overall)	Player Chosen	From	Rd (overall)	Player Chosen	From
2 (14)	Glen Bryan	Orangeville, ON	2 (15)	Mike MacLeod	Orangeville, ON
2 (16)	Sean Robinson	Hobart College	2 (19)	Jeff Gilbert	Robert Morris University
3 (30)	Rob Heller	Orangeville, ON	3 (35)	Matt Carroll	Whitby, ON
4 (34)	Kyle O'Brien	Dowling College	4 (45)	Bryan Riddell	Barrie, ON
4 (40)	Michael McNamara	Six Nations, ON	5 (58)	Joe Hall	Ottawa, ON
5 (50)	Chris Seidel	Coquitlam, BC	6 (71)	Brady Campbell	Orangeville, ON
6 (59)	Sean Gillies	R.I.T	6 (73)	Tim Chisolm	University of Hartford
2010 DIS	SPERSAL DRAFT	Γ	2005 EN	TRY DRAFT	
Rd (overall)	Player Chosen		Rd (overall)	Player Chosen	From
1 (9)	Mike McLellan		2 (15)	Tyler Gibbons	Owen Sound, ON
2 (19)	Mat MacLeod		3 (23)	Nathan Gilchrist	Six Nations, ON
3 (29)	Pass		3 (32)	Cam Monroe	Kitchener, ON
			3 (33)	Chet Koneczny	Orangeville, ON
2009 EN	TRY DRAFT		4 (44)	Sean Felstead	Brampton, ON
Rd (overall)	Player Chosen	From	5 (55)	Nick Inch	Kitchener, ON
1 (6)	Garrett Billings	University of Virginia	6 (61)	Travis Gault	Orangeville, ON
1 (7)	Joel Dalgarno	Ohio State University	6 (67)	Ben Powless	Six Nations, ON
1 (11)	Stephen Leblanc	Queens University			
3 (31)	Damon Edwards	Orangeville, ONT	2004 EN	TRY DRAFT	
5 (43)	Anthony Lackey	Orangeville, ONT	Rd (overall)	Player Chosen	From
6 (53)	John Quarrie	Orangeville, ONT	2 (16)	Jeff Summerfield	Brampton, ON
			3 (22)	Andrew Burkholder	Spartan, ON
	SPERSAL DRAFT	Γ	3 (27)	Donevan Ruesen	Spartan, ON
Rd (overall)	Player Chosen		4 (38)	David Campbell	Whitby, ON
1 (2)	Tyler Codron		5 (50)	Kris Bryan	Orangeville, ON
2 (13) 3 (24)	Joel Weber PASS		6 (61)	Jordan Bosomworth	Elora, ON
J (Z T)	1733		2003 EN	TRY DRAFT	
2008 DIS	SPERSAL DRAFT	(CHICAGO)	Rd (overall)	Player Chosen	From
Rd (overall)	Player Chosen		1 (8)	Josh Bergey	Salisbury University
1 (3)	Bill McGlone		2 (13)	Stew Monture	Six Nations, ON
2 (15)	Josh Wasson		2 (17)	Ryan McClay	Cornell University
			4 (38)	Matt Marchildon	Brock, ON
	ΓRY DRAFT		5 (48)	Chad Francis	Barrie, ON
Rd (overall)	Player Chosen	From	6 (58)	Chris McElory	Orangeville, ON
2 (21)	Mark Scherman	Notre Dame de Namur	7 (68)	Cal Smith	Adelphi University
3 (35)	Matt Baker	Orangeville, ON	8 (79)	Joshua Arnold	Milton, ON
4 (49)	Tyler Worden	Whitby, ON	8 (80)	Justin Kennedy	Barrie, ON
4 (54)	Wes McDonald	Hobart College	2222 =	_	
5 (63)	Wes McFarlane	Roanoke College	2003 DI	SPERSAL DRAF	T

2007 DISPERSAL DRAFT (ARIZONA)

Player Chosen

Curtis Ptolemy

Jon Harasym

Rd (overall)

2 (19)

3 (30)

Rd (overall)

1 (11)

2 (22)

3 (33)

Player Chosen

Ryan Painter

Kevin Lunnie

Ryan McNish



All-Time Draft Choices

2002 EN	TRY DRAFT		1998	ENTRY DRAFT	
Rd (overall)	Player Chosen	From	Rd	Player Chosen	From
1 (1)	Patrick Merrill	Mercyhurst College	1	Kaleb Toth	Burnaby, BC
1 (10)	Brian Croswell	Peterborough, ON	1	Rory Graham	Burnaby, BC
1 (13)	John McLellan	Toronto, ON	2	Cam Sedgewick	Burnaby, BC
2 (25)	Bobby McBride	Toronto, ON	3	Brad Dairon	Burnaby, BC
3 (37)	Garret Kikot	Toronto, ON	4	Jason Crosbie	Brooklin, ON
4 (49)	Scott Stapleford	Whitby, ON	5	Ryan Gray	Toronto, ON
5 (61)	Craig Seibel	Kitchener, ON	6	Craig Fotopoulos	Kitchener, ON
6 (73)	Mark Craig	Whitby, ON	7	Jamie Yale	Peterborough, ON
7 (85)	Tom Montour	Six Nations, ON	8	Scott Forbes	Whitby, ON
8 (97)	Matt Marchildon	Orangeville, ON	9	Peter Lough	Brooklin, ON
9 (109)	Brian LaMastro	University of Hartford			
			1997	ENTRY DRAFT	
2001 EN	TRY DRAFT		Rd	Player Chosen	From
Rd (overall)	Player Chosen	From	1	Ken Millin	Six Nations, ON
1 (12)	Sandy Chapman	Brampton, ON	2	Derek Malawsky	New Westminster, BC
2 (21)	Barrett Church	Whitby, ON	3	Chris Langdale	Cornell University
2 (25)	Kevin Fines	Burnaby, BC	4	Glenn Clark	Brooklin, ON
3 (38)	John Preece	Victoria, BC	5	Ryan Phillips	Peterborough, ON
4 (51)	Charles Doxtater	Burlington, ON	6	Steve Toll	Niagara Falls, ON
5 (64)	Chris Durno	Toronto, ON	7	Pat Jones	Whitby, ON
6 (77)	Matt Skinne	St. Catherines, ON	8	Kris Bryde	Coquitlam, BC
7 (90)	Bill Taylor	Wallaceburg, ON	9	Chad Squire	Six Nations, ON
8 (103)	Rich Dommer	Adelphi University			
9 (116)	Russ Davis	Six Nations, ON	1997	WESTERN CANAL	dian Draft
			Rd	Player Chosen	From
2000 EN	TRY DRAFT		1	Chris Gill	Maple Ridge, BC
Rd (overall)	Player Chosen	From	2	Dan Stroup	Burnaby, BC

Rd (overall)	Player Chosen	From
1 (9)	Jamie Taylor	Burlington, ON
2 (18)	Drew Candy	Mississauga, ON
3 (27)	Matt Dwane	Burnaby, BC
4 (36)	Carter Livingston	Toronto, ON
5 (45)	Chris MacKay	Victoria, BC
6 (54)	Nick Schroeder	Soth Fraiser, BC
7 (63)	Wes Suddons	Whitby, ON
8 (72)	Mike McLellan	Toronto, ON
9 (81)	J.J. Dickie	Orangeville, ON

1999 ENTRY DRAFT

Rd	Player Chosen	From
1	John Olson	Burnaby, BC
1	Kevin Langdale	Rochester Inst. of Tech.
2	Adam Bysouth	Burnaby, BC
3	Ryan Okada	South Fraser, BC
5	Brad Reed	Whitby, ON
6	Niall Maynard	Whitby, ON
7	Jayme Bryde	South Fraser, BC
8	Mike Kennedy	New Westminster, BC
9	Matt Roik	St. Catharines, ON

Rd	Player Chosen	From
1	Chris Gill	Maple Ridge, BC
2	Dan Stroup	Burnaby, BC
3	Pat Coyle	Coquitlam, BC

1997 EXPANSION/SUPPLEMENTAL DRAFT

Rd	Player Chosen	From
1	Bill Callan	Buffalo, NY
2	Dallas Squire	Six Nations, ON
3	Jonas Derks	Brooklin, ON

Single-Season Records

GOALS			POINTS			PENALTY N	INUTE	S
Colin Doyle	43	2006	Colin Doyle	111	2005	Cam Woods	78	2008
Colin Doyle	42	2005	Blaine Manning	105	2005	Pat Coyle	65	2001
Aaron Wilson	41	2005	Josh Sanderson	102	2005	Dan Ladouceur	60	2001
Blaine Manning	40	2003	Josh Sanderson	98	2006	Dan Ladouceur	54	2003
Aaron Wilson	39	2006	Colin Doyle	96	2006	Pat Merrill	53	2007
Blaine Manning	39	2005	Colin Doyle	94	2003	Craig Conn	52	2009
Colin Doyle	39	2003	Blaine Manning	90	2004	Craig Gelsvik	51	2001
Aaron Wilson	37	2007	Colin Doyle	88	2004	Pat Coyle	48	1998
Stephan LeBlanc	36	2010	Josh Sanderson	85	2007	Dan Ladouceur	47	1999
Blaine Manning	36	2004	Colin Doyle	84	2010	Patrick Merrill	45	2006
Blaine Manning	35	2010	Garrett Billings	83	2010	Dan Ladouceur	45	2006
Lewis Ratcliff	34	2009	Stephan LeBlanc	82	2010			
Colin Doyle	34	1998	Blaine Manning	82	2010	FACE-OFF V	NINS	
						Stephen Hoar	185	2009
ASSISTS			LOOSE BAL	LS		Patrick Merrill	179	2006
Josh Sanderson	71	2005	Jim Veltman	226	2006	Peter Lough	160	2008
Colin Doyle	69	2005	Jim Veltman	207	2003	Rory Graham	158	2000
Josh Sanderson	69	2006	Jim Veltman	203	2002	Patrick Merrill	145	2005
Blaine Manning	66	2005	Jim Veltman	194	1998			
Colin Doyle	62	2010	Jim Veltman	193	2005	SAVES		
Blaine Manning				470	2004	0.1.147.	F0/	2007
Diamic Maining	56	2007	Jim Veltman	179	2004	Bob Watson	586	2007
Colin Doyle	56 55	2007 2003	Jim Veltman Jim Veltman	1/9	2004 1999	Bob Watson Bob Watson	575	2006
Colin Doyle	55	2003	Jim Veltman	166	1999	Bob Watson	575	2006

ALL-TIME REGULAR SEASON RECORD VS. OTHER TEAMS

ALL-TIME PLAYOFF RECORD **VS. OTHER TEAMS**

	Н	om	e	A	wa	ıy	0	vei	rall		Н	om	ie	A	wa	у	0	ver	all
	GP	W	L	GP	W	L	GP	W	L		GP	W	L	GP	W	L	GP	W	L
Arizona	2	1	1	0	0	0	2	1	1	Arizona	1	1	0	0	0	0	1	1	0
(as Columbus)	1	1	0	1	1	0	2	2	0	Buffalo	1	0	1	0	0	0	1	0	1
Boston	2	1	1	2	2	0	4	3	1	Colorado	1	1	0	0	0	0	1	1	0
Buffalo	13	6	7	17	12	5	30	18	12	(as Wash.)	2	2	0	0	0	0	2	2	0
Calgary	10	7	3	9	5	4	19	12	7	Orlando	0	0	0	1	1	0	1	1	0
Chicago	2	1	1	2	1	1	4	2	2	Philadelphia	3	2	1	0	0	0	3	2	1
Colorado	2	0	2	1	0	1	3	0	3	Rochester	3	3	0	3	1	2	6	4	2
(as Wash.)	2	1	1	2	0	2	4	1	3	Washington	1	0	1	0	0	0	1	0	1
(as Pittsburgh) 1	1	0	1	1	0	2	2	0										
(as Baltimore)	2	2	0	2	0	2	4	2	2										
Edmonton	4	4	0	5	2	3	9	6	3										
Minnesota	5	2	3	4	2	2	9	4	5										
Orlando	4	1	3	3	1	2	7	2	5										
Philadelphia	13	10	3	15	9	6	28	19	9										
Rochester	16	11	5	16	0	16	32	11	21										
Washington	1	1	0	0	0	0	1	1	0										
(as Albany)	3	2	1	3	2	1	6	4	2										



Career Records

SAVES

Bob Watson

Bob Watson

Steve Dietrich

Rob Blasdell

Anthony Cosmo

5,786

687

390

206

177



LOOSE BALLS	
Jim Veltman	1,958
Blaine Manning	726
Pat Coyle	597
Steve Toll	569
Colin Doyle	553
Bob Watson	537
Aaron Wilson	514
Glenn Clark	478
Chris Driscoll	473
Dan Stroup	359

PENALTY MI	NUTES
Dan Ladoucer	428
Pat Coyle	305
Patrick Merrill	217
Colin Doyle	204
Jim Veltman	170
Glenn Clark	162
Blaine Manning	129
Scott Campbell	121
lan Rubel	112
Kim Squire	111
Chris Driscoll	108

FACE-OFFS	Won
Patrick Merrill	435
Steve Toll	317
Ken Millin	306
Rory Graham	302
Peter Lough	190

Colin Doyle 319 Blaine Manning 270 Aaron Wilson 190 Dan Stroup 119 Josh Sanderson 114 Chris Gill 105

102

96

88

82

76

Kim Squire	91
Chris Gill	74
ASSISTS	

Jim Veltman

Chris Driscoll

Kim Squire

Russ Heard

Steve Toll

Colin Doyle	450
Blaine Manning	449
Jim Veltman	380
Josh Sanderson	221
Aaron Wilson	144
Steve Toll	133
Dan Stroup	94

POINTS	
Colin Doyle	769
Blaine Manning	719

Jim Veltman	482
Josh Sanderson	335
Aaron Wilson	334
Steve Toll	229
Dan Stroup	213
Kim Squire	173

Chris Gill 167 Chris Driscoll 146

2000 Hewitt Ave., Suite 300 • Everett, WA 98201 Phone: 877-MY-75-TIX • Fax: 425-460-9895 • www.stealthlax.com

CLUB DIRECTORY



Denise Watkins 0wner



David Takata President and Chief Financial Officer



Doug Locker Vice President and General Manager



Team Owners:	Bill & Denise Watkins
President:	David Takata
General Manager:	Doug Locker
General Manager:	David Wilkinson
Vice President, Lacrosse Operations:	Chris Hall
Director of Communications:	
Director of Community Relations:	Breanna Kernan
Account Executives:	Matt Hastings, Chris Kelley
Executive Assistant:	Robin Claire Gonsalves
Head Coach:	Chris Hall
Assistant Coaches:	Art Webster, Dan Stroup, Rick Lum, Dave Evans
TEAM INFORMATION	
Home Arena/Seating Capacity	Comcast Arena at Everett/8,500
NLL Team Established	

Home Arena/Seating Capacity	Comcast Arena at Everett/8,500
NLL Team Established	
Colors	Black, Red, White

C01013	2011 SCHEDULE	••••••••••
Jan. 8	at Colorado	9 p.m.
Jan. 9	CALGARY	8 p.m.
Jan. 14	MINNESOTA	11 p.m.
Jan. 22	at Calgary	9:30 p.m.
Jan. 29	at Minnesota	8:30 p.m.
Feb. 5	at Colorado	9 p.m.
Feb. 11	at Edmonton	9 p.m.
Feb. 12	EDMONTON	10:30 p.m.
Feb. 18	COLORADO	11 p.m.
Mar. 5	at Edmonton	9 p.m.
Mar. 13	CALGARY	8 p.m.
Mar. 25	BOSTON	11 p.m.
Apr. 1	at Toronto	7:30 p.m.
Apr. 2	at Buffalo	7:30 p.m.
Apr. 9	MINNESOTA	10:30 p.m.
Apr. 16	ROCHESTER	10:30 p.m.

All Times ET

2010 RESULTS

Regular Season Record: 11-5 • Playoffs: 3-0

	-	·
Jan. 9	COLORADO	W, 17-8
Jan. 15	EDMONTON	W, 15-7
Jan. 22	BUFFALO	W, 13-11
Jan. 23	at Calgary	W, 16-15
Jan. 30	at Colorado	W, 12-11
Feb. 5	MINNESOTA	W, 12-9
Feb. 13	at Minnesota	L, 12-16
Feb. 19	CALGARY	L, 9-13
Feb. 27	at Boston	L, 9-11
Mar. 13	at Calgary	W, 12-11
Mar. 26	at Colorado	W, 15-14
Mar. 27	COLORADO	W, 12-9
Apr. 2	at Edmonton	L, 13-14 (ot)
Apr. 10	at Orlando	W, 17-7
Apr. 17	EDMONTON	L, 13-14
Apr. 24	ROCHESTER	W, 14-9
May 1	MINNESOTA *	W, 14-10
May 8	EDMONTON *	W, 12-11 (ot)
May 15	TORONTO *	W, 15-11

- Playoff game



2010 Regular Season Statistics

											9-					-					
No.	PLAYER	POS	GP	G	Α	PTS	PIM	LB	FOA	FOW	F0 %	PP	PPA	SHG	SHA	GW	OT	EN	SOG	SH	SH%
42	Lewis Ratcliff	F	16	46	51	97	4	63	0	0	0.000	13	12	3	1	3	0	0	164	198	0.232
10	Rhys Duch	F	16	33	53	86	4	70	3	2	0.667	6	26	1	0	1	0	0	120	174	0.190
67	Jeff Zywicki	F	13	30	41	71	4	41	0	0	0.000	7	5	1	0	1	0	1	98	140	0.214
29	Cam Sedgwick	F	16	22	36	58	0	60	0	0	0.000	7	13	0	3	1	0	0	77	110	0.200
15	Luke Wiles	F	15	24	25	49	11	41	1	0	0.000	4	5	0	1	2	0	0	93	128	0.188
9	Paul Rabil	T	15	11	26	37	22	84	0	0	0.000	1	0	3	4	0	0	0	75	98	0.112
4	Peter Morgan	T	13	8	14	22	4	58	0	0	0.000	3	6	0	0	0	0	0	34	38	0.211
8	Tom Johnson	F	7	9	8	17	4	18	0	0	0.000	0	0	1	0	0	0	0	30	36	0.250
16	* Joel Dalgarno	F	8	5	11	16	0	20	0	0	0.000	1	0	0	0	0	0	0	25	34	0.147
25	Eric Martin	D	14	3	12	15	53	113	0	0	0.000	0	1	0	3	2	0	0	12	21	0.143
47	Jason Bloom	T	16	2	9	11	20	111	4	1	0.250	0	0	1	2	0	0	0	13	13	0.154
23	Mike Grimes	D	13	4	6	10	30	93	0	0	0.000	0	0	1	0	1	0	0	15	20	0.200
2	* Matt Beers	D	15	2	8	10	67	90	0	0	0.000	0	0	0	0	0	0	0	6	7	0.286
11	Kyle Sorensen	D	11	2	6	8	19	45	0	0	0.000	0	0	0	1	0	0	0	5	6	0.333
19	* Kory Kowalyk	F	9	4	2	6	2	25	0	0	0.000	0	0	0	0	0	0	0	18	23	0.174
6	Curtis Hodgson	D	15	5	0	5	0	52	0	0	0.000	0	0	2	0	0	0	0	8	11	0.455
33	Matt Roik	G	9	0	3	3	4	9	0	0	0.000	0	1	0	0	0	0	0	0	0	0.000
	Tyler Richards	G	10	0	3	3	12	10	0	0	0.000	0	0	0	0	0	0	0	0	0	0.000
18	Kyle Hartzell	T	9	1	1	2	2	49	0	0	0.000	0	1	0	0	0	0	0	1	1	1.000
17	x Steve McKinlay	T	1	0	2	2	0	5	0	0	0.000	0	0	0	0	0	0	0	0	0	0.000
39	Jamison Koesterer	T	16	0	2	2	8	101	446	265	0.594	0	0	0	0	0	0	0	2	3	0.000
77	Tyler Codron (total)	D	1	0	0	0	0	1	0	0	0.000	0	0	0	0	0	0	0	0	0	0.000
	WAS	D	1	0	0	0	0					0	0	0	0	0	0	0		0	0.000
44	x Travis Gillespie	D	1	0	0	0	5	1	0	0	0.000	0	0	0	0	0	0	0	1	1	0.000
24	* Chris O'Dougherty	D	2	0	0	0	2	9	0	0	0.000	0	0	0	0	0	0	0	0	0	0.000
22	*x Wade DeWolff	D	4	0	0	0	14	9	0	0	0.000	0	0	0	0	0	0	0	2	2	0.000
12	*x Ben Hunt	T	4	0	0	0	7	14	0	0	0.000	0	0	0	0	0	0	0	2	3	0.000
13	Brett Manney	D	6	0	0	0	6	8	0	0	0.000	0	0	0	0	0	0	0	0	0	0.000
	BENCH		16	0			22													0	
	TOTALS		16	211	319	530	326	1200	454	268		42	70	13	15	11	0	1	801	1067	0.198
No.	GOALIE	GP	MINS	W	L	EN	GA	GAA	SA	svs	SV%										
33	Matt Roik	16	434	6	1	0	76	10.50	324	248	0.765										

No.	GOALIE	GP	MINS	W	L	EN	GA	GAA	SA	SVS	SV%
33	Matt Roik	16	434	6	1	0	76	10.50	324	248	0.765
0	Tyler Richards	16	532	5	4	2	101	11.40	442	341	0.771
	TOTALS	16	966	11	5	2	177	10.99	766	589	0.769





2006 EN I	KY DKAFI	
Rd (overall)	Player Chosen	From
1 (1)	Ryan Benesch	Kitchener, ON
1 (2)	Kyle Sorensen	Bellarmine University
1 (7)	Paul Dawson	Brampton, ON
2 (16)	Wes Green	Adelphi University
4 (42)	Brad Trottier	Barrie, ON
5 (55)	Joe Vasold	New York Tech
6 (68)	Steve Holmes	University of Virginia

2009 DISPERSAL DRAFT

Rd (overall)	Player Chosen
1 (7)	Peter Morgan
2 (18)	Brad MacDonald
3 (29)	Derek Lowe

2008 ENTRY DRAFT

Rd (overall)	Player Chosen	From
1 (2)	Paul Rabil	Johns Hopkins University
1 (3)	Rhys Duch	University of Stony Brook
1 (5)	Kevin Huntley	Johns Hopkins University
3 (32)	Alex Turner	Simon Fraser University
5 (57)	Trevor Wagar	University of Vermont
6 (70)	Nick O'Hara	Duke University

2008 DISPERSAL DRAFT (CHICAGO)

Rd (overall)	Player Chosen
1 (7)	Steve McKinlay
2 (18)	Jake Byrne

2008 DISPERSAL DRAFT (ARIZONA)

Rd (overall)	Player Chosen
1 (8)	Mike Grimes

2007 ENTRY DRAFT

Rd (overall)	Player Chosen	From
1 (5)	Frank Resetarits	University of Albany
1 (7)	Tom Johnson	Bellarmine University
3 (31)	Steve Panarelli	Syracuse University
4 (46)	Tyler Richards	Coquitlam, BC
5 (64)	Trevor Scott	Victoria, BC
6 (73)	Ray Megill	University of Maryland
6 (78)	Andrew Recchione	Univ. of Massachusetts

2005 ENTRY DRAFT

200/ ENTERN DRAFT

Rd (overall)	Player Chosen	From
1 (6)	Matt Vinc	Canisius College
1 (8)	Jeff Zywicki	University of Massachusetts
1 (11)	Ed Brown	Middlebury College
2 (19)	Jarett Park	Syracuse University
3 (25)	Tony Frick	Brown University
4 (36)	Daryl Seymou	r Bucknell University
5 (47)	Grant Halford	Loyola College
6 (58)	Will Patton	Jniv. of California Santa Barbara

2005 DISPERSAL DRAFT

Rd (overall)	Player Chosen
1 (3)	Matt Roik
2 (14)	Mike Law

2004 ENTRY DRAFT

Rd (overall)	Player Chosen	From
1 (3)	Ryan Boyle	Princeton Universiy
2 (12)	Eric Martin	Salisbury University
2 (17)	Mike Powell	Syracuse University
3 (24)	Matt Alrich	University of Delaware
3 (28)	Andrew Roth	Cortland State
4 (39)	Nenad Gajic	Burnaby, BC
5 (51)	Drew Virk	Univeristy of Maryland
6 (62)	Walid Hajj	Georgetown University
6 (66)	Cory O'Neill	Salisbury University

2004 DISPERSAL DRAFT

Rd (overall)	Player Chosen
1 (4)*	Kevin Olson
2 (17)	Rich Catton

2007 DISPERSAL DRAFT

Rd (overall)	Player Chosen
1 (7)	Peter Veltman
2 (18)	Sean Morris
3 (31)	Keegan Davidson



2003 ENTRY DRAFT

2005 LIVINI DIVALI		
Rd (overall)	Player Chosen	From
1 (7)	Scott Ranger	Victoria, BC
1 (10)	Kelly Hall	Whittier College
2 (15)	Derek Lowe	Port Coquitlam, BC
2 (18)	Andrew Biers	Whittier College
2 (21)	Kyle McEwen	New Westminster, BC
4 (42)	Kitan Gbadebo	Coquitlam, BC
5 (52)	Luke Gilbert	Whittier College
6 (62)	Matt Bontaites	Syracuse University
7 (73)	Kevin Reid	Coquitlam, BC

2003 DISPERSAL DRAFT

Rd (overall)	Player Chosen
1 (5)	Brennan Day
2 (16)	Chris Konopliff
3 (27)	Rick Matthews

2002 ENTRY DRAFT

Rd (overall)	Player Chosen	From
1 (8)	Josh Coffman	Syracuse University
2 (11)	Brock Boyle	Mississauga, ON
3 (11)	Mark Morley	University of Massachusetts
4 (48)	Josh McNaughtor	n Halton Hills, ON
5 (60)	Jamie Dowdell	Orangeville, ON
6 (72)	Michael McKay	Whitby, ON
7 (84)	Tyler Harris	Clarington, ON
8 (96)	Pat Magee	Toronto, ON
9 (108)	Mike Mastriani	Siena College

2001 ENTRY DRAFT

D I (II)	DI CI	-
Rd (overall)	Player Chosen	From
1 (7)	Brian Kazarian	Orangeville, ON
2 (20)	Chris White	Peterborough, ON
3 (32)	Jeff Sonke	University of North Carolina
3 (33)	Doug Shanahan	Hofstra University
4 (46)	Stuart Schwartz	Duke University
5 (59)	Brock Robertson	Orillia, ON
6 (72)	John Madigan	University of Massachusetts
7 (85)	Kyle Szymaczyk	Johns Hopkins University
8 (98)	Bobby Gormsen	University of North Carolina
9 (111)	Steve Field	Marymount College

All-Time Draft Choices

2000 ENTRY DRAFT

Rd (overall)	Player Chosen	From
2 (10)	Mike Regan	Butler University
2 (14)	Aaron Wilson	Kitchener, ON
3 (25)	Mark Steenhuis	St. Catharines, ON
6 (50)	Charlie Parsons	Kitchener, ON
6 (51)	Willy Buckland	Burlington, ON
7 (59)	Greg Tregunno	Burlington, ON
8 (68)	Darryl McDonald	St. Catharines, ON
9 (77)	Jake Henhawk	Six Nations, ON

1999 ENTRY DRAFT

Rd (overall)	Player Chosen	From
1 (6)	Scott Stewart	Burlington, ON
3 (18)	Rob Kirkby	Whitby, ON
4 (26)	Ken Montour	Six Nations, ON
5 (34)	Hamilton Pollard	Penn State University
6 (42)	Kevin Howard	Edmonton, AB
7 (50)	Dennis DeBusschere	University of Delaware
8 (58)	Bruce Murray	New Westminster, BC
9 (66)	Bruce Codd	Orangeville, ON



Single-Season Records

			3011 116401 415					
GOALS			POINTS			PENALTY M	INUTES	
Jeff Zywicki	48	2008	Colin Doyle	111	2009	Eric Martin	89	2009
Lewis Ratcliff	46	2010	Lewis Ratcliff	97	2010	Eric Martin	71	2008
Mike Regan	44	2004	Jeff Zywicki	90	2008	Matt Beers	67	2010
Gary Rosyski	44	2002	Rhys Duch	89	2009	Gary Rosyski	58	2000
Ted Dowling	41	2000	Josh Sanderson	89	2004	Kyle Sorensen	55	2008
Jeff Zywicki	40	2007	Colin Doyle	88	2008	Eric Martin	53	2010
Colin Doyle	38	2009	Rhys Duch	86	2010	Jim Moss	53	2002
Nick Trudeau	38	2002	Gary Rosyski	85	2002	Shaydon Santos	53	2002
Dan Teat	37	2002	Luke Wiles	82	2007	Gary Rosyski	49	2003
Gary Rosyski	36	2003	Colin Doyle	81	2007	Cam Woods	48	2004
			Jeff Zywicki	78	2009	Phil Sanderson	48	2002
ASSISTS			Gary Rosyski	76	2007	Phil Sanderson	48	2003
Colin Doyle	73	2009	Josh Sanderson	76	2003			
Josh Sanderson	68	2002				FACE-OFFS	Won	
Colin Doyle	61	2008	LOOSE BAL	LS		Jamison Koesterer	265	2010
Josh Sanderson	61	2004	Rob Blasdell	158	2002	Steve Fannell	215	2001
Colin Doyle	59	2007	Phil Sanderson	154	2001	Chris Cercy	212	2004
Rhys Duch	54	2009	Cam Wood	154	2001	Tim Booth	191	2008
Rhys Duch	53	2010	Eric Martin	151	2008	Tim Booth	167	2007
Luke Wiles	52	2007	Eric Martin	132	2007	Steve Fannell	157	2000
Lewis Ratcliff	51	2010	Jim Moss	127	2002			
Josh Sanderson	51	2003	John Rosa	127	2000	SAVES		
Jeff Zywicki	46	2009	lan Hawksbee	124	2007	Rob Blasdell	644	2002
Jeff Zywicki	42	2008	Matt Ogelsby	120	2004	Anthony Cosmo	571	2008
Gary Rosyski	42	2007	Cam Woods	119	2003	Anthony Cosmo	524	2007
Ryan Boyle	42	2005				Rob Blasdell	513	2003
						Rob Blasdell	474	2001

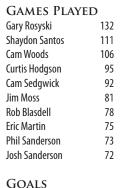
ALL-TIME REGULAR SEASON RECORD VS. OTHER TEAMS

ALL-TIME PLAYOFF RECORD VS. OTHER TEAMS

	Нο	me		Aw	av		n	ve	rall		н	lon	16	ı	lwa	av	0	Vei	rall
	GP V		0	iP V	•		GP					W			W	•	GP		
Arizona	5 2	2 3		5 3	3	2	10	5	5	Arizona	0	0	0	1	0	1	1	0	1
(as Columbus	3) 3 2	2 1		3 1	1	2	6	3	3	Calgary	1	0	1	1	0	1	2	0	2
Boston	0 (0 (1 () ′	1	1	0	1	Colorado	0	0	0	1	1	0	1	1	0
Buffalo	6 2	2 4		5 1	4	4	11	3	8	Edmonton	1	1	0	0	0	0	1	1	0
Calgary	10 4	1 6		8 6	5 2	2	18	10	8	Minnesota	1	1	0	0	0	0	1	1	0
Chicago	2 1	1 1		0 () ()	2	1	1	Portland	1	0	1	1	1	0	2	1	1
Colorado	10 8	3 2	1	10 2	2 8	3	20	10	10	Rochester	1	1	0	0	0	0	1	1	0
(as Wash.)	1 () 1		1 1	()	2	1	1	Toronto	2	1	1	0	0	0	2	1	1
(as Pittsburgl	h) 1 () 1		0 () ()	1	0	1										
Edmonton	7 6	5 1		4 3	3	1	11	9	2										
Minnesota	4 2	2 2		2 () [2	6	2	4										
Orlando	0 (0 (3 2	2	1	3	2	1										
Philadelphia	6 3	3		5 () !	5	11	3	8										
Portland	6 1	1 5		6 4	1 2	2	12	5	7										
Rochester	7 2	2 5		6 2	2	4	13	4	9										
Toronto	2 1	1		4 1	1	3	6	2	4										



Career Records



Gary Rosyski 250 Jeff Zywicki 177 Josh Sanderson 136 Mike Regan 128 Dan Teat 125 Cam Sedgwick 96 87 Luke Wiles Colin Dovle 87

69

64

Nick Trudeau

Ted Dowling

ASSISTS	
Gary Rosyski	280
Colin Doyle	255
Josh Sanderson	246
Cam Sedgwick	155

Josh Janaci Jon	210
Cam Sedgwick	155
Jeff Zywicki	139
Luke Wiles	99
Dan Teat	93
Nick Trudeau	76
Mike Regan	73
Cam Woods	73
Ryan Boyle	70

POINTS	
Gary Rosyski	530
Josh Sanderson	382
Jeff Zywicki	357
Cam Sedgwick	287
Colin Doyle	280
Dan Teat	218
Luke Wiles	211
Mike Regan	201
Nick Trudeau	145

110

Cam Woods

DUCH	TIONS.COM

LOOSE BALLS	
Cam Woods	844
Gary Rosyski	636
Phil Sanderson	604
Eric Martin	577
Rob Blasdell	508
Jim Moss	488
Jeff Zywicki	372
Shaydon Santos	370
Curtis Hodgson	353
Josh Sanderson	312

PENALTY MIN	UTES
Eric Martin	334
Shaydon Santos	254
Gary Rosyski	249
Cam Woods	229
Jim Moss	212
Phil Sanderson	159
Kyle Sorensen	151
Nick Trudeau	73
Scott MacDonell	70

Mike Regan

FACE-OFFS	Won
Steve Fannell	528
Tim Booth	358
Jamison Koesterer	265
Chris Cercy	212
Shaydon Santos	164
Darren Reisig	140

SAVES	
Rob Blasdell	2,493
Anthony Cosmo	1,942
Brandon Miller	514
Matt Roik	606
Tyler Richards	533

70

Pro Indoor Lacrosse Timeline



3-13-86: Chris Fritz and Russ Cline incorporate the Eagle Pro Box Lacrosse League. Fritz is named President and Cline Executive Vice President. The League was to play in 1987 with four teams: Washington Wave at the Capital Centre; Baltimore Thunder at the Baltimore Arena; Philadelphia Wings at the Spectrum; and the New Jersey Saints at the Meadowlands Arena.

-1987-

- 1-9-87: The League makes final preparations to begin its first season with each of the four teams playing a six-game schedule, with three games at home and three on the road.
- 1-10-87: The first game in the League features Philadelphia at New Jersey in which the Saints defeat the Wings by the score of 11-8 before a crowd of 5.976 fans.
- 1-31-87: The Philadelphia Wings defeat the New Jersey Saints 17-11 at the Spectrum before a crowd of 14,903, the largest of 1987.
- 2-26-87: The Baltimore Thunder defeat the New Jersey Saints 14-9 in first round playoff action before a crowd of 8,586 at the Meadowlands. The Thunder advances to the championship game.
- 3-8-87: The Washington Wave advances to the championship game by defeating the Philadelphia Wings, 20-15.
- 3-21-87: The Baltimore Thunder, coached by Bob Griebe, defeat the Washington Wave by a score of 11-10 to capture the first League Championship. A crowd of 7,019 was on hand at the Capital Centre.
- 3-22-87: The League announces a total of 124,536 fans attend Eagle Pro Box Lacrosse League games in its first year.
- 5-13-87: The League announces that Darrell Russell has been named Commissioner of the League.

-1988-

1-2-88: The League begins its second year with each of the four teams playing an eight-game schedule.

- 1-3-88: The New Jersey Saints and the defending champion Baltimore Thunder open the season in New Jersey. The Saints downed the defending champs 16-10 in front of 7,130 fans at the Meadowlands.
- 3-6-88: The New Jersey Saints eliminate the Philadelphia Wings from the playoffs with a 12-10 victory in front of a crowd of 4.118.
- 3-20-88: The New Jersey Saints become the second League champions by defeating the Washington Wave, 17-16 before 8,125 fans at the Capital Centre. For the Wave, it was the second time in as many years they reached the championship game, only to come away on the short end of a one-goal game.
- 5-15-88: The league becomes known as the Major Indoor Lacrosse League (MILL)
- 10-18-88: The League announces that it will award expansion teams to Detroit and Boston. The teams will begin play in the 1989 season. The Detroit team will be named the Turbos and play in the Joe Louis Arena. Their team colors will be purple, silver and black. The Boston entry will be called the New England Blazers and play their home games at the Worcester Centrum. The Blazers will have green, orange, and white as their team colors.
- 10-27-88: The League announces that the Saints will relocate to the Nassau Coliseum on Long Island beginning in the 1989 season. The team name will be changed to the New York Saints to reflect their new home.

-1989-

- 1-6-89: The League prepares to open its third season with six teams Baltimore Thunder, Detroit Turbos, New England Blazers, New York Saints, Philadelphia Wings and Washington Wave. Each of the six teams will play an eight-game schedule, with four home games and four road games.
- 1-7-89: In its first ever regular season game, 12,171 Detroit fans watch the expansion Turbos defeat the Washington Wave, 11-9, in the 1989 League opener.
- 2-4-89: The New York Saints defeat the Baltimore Thunder, 12-11, in the lone overtime game of the 1989 season.



- 3-19-89: Regular season attendance figures for the League total 230,724 for 24 regular season games, an average of 9,614 per game.
- 4-1-89: The New York Saints knock the Detroit Turbos out of the playoffs with a 9-8 win.
- 4-7-89: The Philadelphia Wings became the third different team to capture the League Championship. In front of a record post-season crowd of 16,042 Philadelphia fans at the Spectrum, the Wings defeat the New York Saints, 11-10, to win the title.
- 4-8-89: The League announces its attendance figures for the 1989 regular and post-season games. Attendance reached 255,088 in 1989, an average of 9,811 per game.
- 6-14-89: The League announces a new expansion Pittsburgh Bulls. The Bulls will call the Civic Arena home and sport the traditional Pittsburgh colors of black and gold.

-1990-

- 1-4-90: The League prepares to open its fourth season with six teams Baltimore Thunder, Detroit Turbos, New England Blazers, New York Saints, Philadelphia Wings and Pittsburgh Bulls. Each of the six teams will once again play an eight-game schedule featuring four home and away games.
- 1-5-90: In its first ever-regular season game, 9,213 Pittsburgh fans watch the expansion Bulls defeat the New England Blazers, 14-11, in the Leaque's regular season opener.
- 2-17-90: A crowd of 10,904 witnessed the first regular season double overtime game in League history, as the Philadelphia Wings edge the Baltimore Thunder 13-12.
- 3-24-90: The New York Saints defeat the Philadelphia Wings, 8-5, before the first sellout and largest crowd in League history 17,177 at the Spectrum in Philadelphia. The Saints victory forces a rematch the next week in the playoffs.
- 3-25-90: The League announces that the 1990 regular season attendance figures reached 262,554.

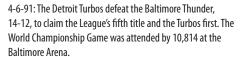
Pro Indoor Lacrosse Timeline

- 3-26-90: The League announces its first All-Pro teams. First team honors go to Rick Sowell of the Baltimore Thunder, Brad Kotz and John Tucker of the Philadelphia Wings, Brian Nikula of the Pittsburgh Bulls, Jay Fay of the New England Blazers and Ted Sawicki of the Detroit Turbos. Second team honors go to Toby Boucher and Dan O'Neill of the New England Blazers, Tim Welsh of the Baltimore Thunder, Don Borges of the New York Saints, Dave Pietramala of the Pittsburgh Bulls and Ron Martinello of the Detroit Turbos.
- 4-7-90: The Philadelphia Wings become the first team to win two League Championship Games, as the defeat the New England Blazers 17-7, in front of 11,479 fans at the Spectrum.
- 4-14-90: The League announces that attendance for the 26 games were 287,585, an average of 11,060 per game.
- 5-27-90: The League announces that identical twins Paul and Gary Gait, who earned three-time All-American status at Syracuse University, were drafted and signed to play with the Detroit Turbos. The Gaits were the leaders on the Syracuse NCAA Championship teams of 1988, 1989, and 1990.
- 12-4-90: The season schedule is increased from eight games to ten, with each team playing five games at home and on the road.
- 12-29-90: The professional debuts of Detroit rookie twin brothers Paul and Gary Gait was successful, as they paced the Turbos to a 20-16 victory over the Baltimore Thunder.

-1991-

- 2-8-91: Rick Nichols is appointed as Vice President and General Manager of the League.
- 2-10-91: The Detroit Turbos outpace the Philadelphia Wings, 14-12, at the Spectrum before 16,642 fans, the largest crowd of the season.
- 3-27-91: 1991 was a record-breaking year, especially in Detroit. Rookies Paul and Gary Gait set new standards in most offensive categories. Paul scored a record 47 goals, while Gary was second in the league with 32. Gary established new records with 36 assists and 68 points. Both Gait brothers are named First Team All-Pro. As a team, the Turbos set records for goals scored with 184, assists with 227 and total points with 411.





4-20-91: The National Division All-Stars defeat the American Division All-Stars, 25-20, in the inaugural League All-Star Game. A crowd of 7,658 witnesses the All-Star gala at the Spectrum in Philadelphia.

10-1-91: The League announces the Buffalo Bandits as an expansion team to join the league for the 1992 season. The Bandits name Bob "Buff" McCready as head coach, Johnny Mouradian as General Manager, and Peter Crawford as assistant coach.

10-15-91: The League announces the New England Blazers will move their home games to the historic Boston Garden, and will be known as the Boston Blazers.

-1992-

1-4-92: The expansion Buffalo Bandits lose to the New York Saints, 21-17, in their debut with 9,052 in attendance at the Memorial Auditorium in Buffalo.

2-28-92: The Buffalo Bandits defeat the Philadelphia Wings, 20-11, in their first ever sellout of 16,325 in Memorial Auditorium. It marks the second sellout in League history.

4-11-92: For the first time since the League's inaugural season, an expansion team wins the League's World Championship, as the Buffalo Bandits defeat the Philadelphia Wings, 11-10, in an exciting overtime game. The game was broadcast live in Buffalo on Empire Sports Network.

-1993-

1-9-93: The League begins its seventh season of indoor lacrosse when the Baltimore Thunder defeats the Boston Blazers, 18-17, before 8,134 fans at the Baltimore Arena.

2-6-93: Paul Gait becomes the first League player to score 100 career goals during a six-goal, two-assist night in helping his new team, the Philadelphia Wings, defeat the arch-rival New York Saints, 13-8, before 16,731 at the Spectrum.

3-13-93: The "Blizzard of the Century" slams the Northeastern United States, forcing the first cancellations in League history, when three venues (Buffalo, Boston and Philadelphia) are closed because of severe weather conditions.

3-20-93: The defending champion Buffalo Bandits become the first team to sell out every regular season home game, defeating the Detroit Turbos, 20-14, before 16,325 fans.

4-10-93: Buffalo wins their second consecutive League Championship with a 13-12 comeback victory over the Philadelphia Wings before 16,325 in sold out Memorial Auditorium. The Bandits keep their 18-game winning streak alive, the longest in league history. Buffalo joins the Wings as the only team to win back-to-back championships.

6-7-93: Bruce Lucker joins the League as its third owner, heading a minority investment consortium.

11-30-93: ESPN signs a six-year agreement, making them the network of the League. Regular season games will be shown on ESPN2, as well as the playoff broadcasts on both ESPN and ESPN2.

12-8-93: The League and the Players Association announce a three-year contract agreement.

-1994-

1-8-94: The League begins its eighth season when the Detroit Turbos defeat the Baltimore Thunder, 15-8, at the Baltimore Arena

1-17-94: ESPN2's first Monday night broadcast features the Detroit Turbos against the Baltimore Thunder.

2-26-94: The record for fewest goals in a game was broken by the Philadelphia Wings when they scored only four goals against the New York Saints, in a 13-4 loss at Nassau Coliseum.

3-26-94: Paul Gait of the Philadelphia Wings breaks his own League record of eight goals in a game by scoring ten against the Boston Blazers at Boston Garden.



4-16-94: The Philadelphia Wings deny the Buffalo Bandits a third consecutive World Championship by defeating the Bandits, 26-15, in front of a sellout crowd of 16,284 at Memorial Auditorium. The win gives the Wings their third League Championship, the most of any team in the league. ESPN broadcasts the game live from Buffalo, marking the first live telecast by ESPN of a League game.

8-1-94: The League announces the Detroit Turbos will discontinue operations for future seasons.

10-4-94: The League announces the an expansion team in Rochester, New York will be named the Knighthawks, wear the colors white, teal, purple, and black and will play at the Rochester War Memorial.

-1995-

- 1-7-95: The expansion Rochester Knighthawks won their inaugural game, 12-8, against the New York Saints in the War Memorial.
- 1-20-95: For the first time in League history, Paul Gait (Rochester) played against his twin brother Gary Gait (Philadelphia).
- 3-11-95: Philadelphia breaks the League's attendance record as 17,380 fans witness the Wings defeat of the Baltimore Thunder in the regular season finale.
- 4-8-95: The Philadelphia Wings win back-to-back championships by defeating the Rochester Knighthawks, 15-14, in a thrilling overtime game. The Wings have won four League titles in their nine-year history.
- 10-3-95: The League announced the addition of the Charlotte Cobras for the 1996 season. The team will play at the Independence Arena and will wear the colors red, bronze and black.
- 10-10-95: The League announced its 1996 schedule with an expanded 10-game regular season. In addition, the Boston Blazers announced they will play at the new Fleet Center in 1996.
- 12-1-95: The 1996 television schedule was announced with the ESPN2 Game of the Week to be broadcast Monday nights from 7:30 p.m.-9:30 p.m. ET during the season.
- 12-30-95: The League kicks off its 10th Anniversary celebration season as the Baltimore Thunder defeat the Boston Blazers 15-11, before 5,122 fans at the Baltimore Arena.

Pro Indoor Lacrosse Timeline

-1996-

- 1-12-96: The expansion Charlotte Cobras open their inaugural season at the Independence Arena with a 17-4 loss to the Boston Blazers.
- 2-24-96: The fourth largest crowd in League history (16,818) watched the Philadelphia Wings defeat the Charlotte Cobras 26-11, at the CoreStates Spectrum in Philadelphia.
- 4-6-96: The Philadelphia Wings advance to their fifth consecutive World Championship Game by defeating the Boston Blazers 10-8, in the CoreStates Spectrum. This game marks the final game to be played in the Spectrum building, as the Wings move to the brand new CoreStates Center in 1997.
- 4-12-96: The Buffalo Bandits deny the Philadelphia Wings a third consecutive League World Championship by defeating the Wings 15-10, in front of a sold-out Memorial Auditorium in Buffalo. The win gives the Bandits their third League Championship in their history. The game also marks the final League game to be played in the historical Aud.
- 8-19-96: The League announces the Charlotte Cobras will discontinue operations for future seasons.
- 9-11-96: The League conducts its annual Entry Draft for the 1997 season vial conference call with each team's head coach selecting players over five rounds. The New York Saints selected forward Tim Langton of Towson State as the number one pick in the draft.

-1997-

- 1-4-97: The eleventh season opens with three games, including Rochester playing Buffalo at the Bandits' new home, Marine Midland Arena, in front of a new League record (sellout) crowd of 18,595.
- 1-18-97: The League plays at another new facility as the Philadelphia Wings defeat the visiting Baltimore Thunder 16-11 at the CoreStates Center.
- 3-15-97: The Bandits match their opening night league attendance record, taking on the rival Wings before another capacity crowd of 18,595.
- 4-5-97: Rochester and Buffalo post semi-final playoff victories, marking the first time since 1991 that the League's World Championship Game will not include the Philadelphia Wings.

Pro Indoor Lacrosse Timeline



7-21-97: A new entity, combining the tradition of the Major Indoor Lacrosse League with two expansion teams and individual team ownership is announced — the National Lacrosse League. Syracuse, New York (nicknamed Smash and playing at the Onondaga County War Memorial) and Hamilton, Ontario (nicknamed Raiders and playing at Copps Coliseum) are the new professional indoor lacrosse entries.

9-11-97: John Livsey, Jr. is named as the first Commissioner of the National Lacrosse League.

9-18-97: A blockbuster trade sees seven-time All-Pro Paul Gait go to the expansion Syracuse Smash in exchange for draft picks and player compensation.

11-8-97: A three-year collective bargaining agreement between the NLL and the Professional Lacrosse Players Association (PLPA) is announced.

11-24-97: The 1998 regular season schedule is announced, with teams now playing 12 games (six at home and six on the road) and facing their six opponents twice each (once at home and once on the road). In addition, the playoff format will see a best-of-three Championship Series with Semifinal playoff action to still take place in a single-game elimination format.

-1998-

1-3-98: The league plays its first ever game in Canada, as the expansion Ontario Raiders make their debut at Copps Coliseum in Hamilton. In the game, Rochester defeated Ontario in overtime. 15-14.

1-9-98: A television schedule providing game coverage over regional sports networks Comcast SportsNet, Empire Sports Network, and Home Team Sports is announced.

1-17-98: The Smash make their debut in Syracuse, defeating Thruway rival Rochester 14-12 at the Onondaga County War Memorial after starting off the season with two road losses.

3-21-98: The largest crowd of the season, 17,077, watch the host Philadelphia Wings drop a 15-14 decision to the New York Saints.

4-19-98: Baltimore plays their first post-season contest since 1993 and defeat Rochester to advance to the Championship Series against Philadelphia, who had defeated Buffalo one night earlier.

4-28-98: The Philadelphia Wings sweep the best-of-three Championship Series with a 17-12 win over the Thunder after having won 16-12 two days earlier. Game Two marks the first title game appearance by Baltimore since 1991 and the win is Philadelphia's fifth in franchise history. Wings goal tender Dallas Eliuk is named Championship Series MVP.

7-7-98: Over 40 players, coaches, and staff members from NLL teams represent their countries at the World Lacrosse Championships in Baltimore.

9-14-98: The League announces that for the first time the annual entry draft will be taken out of the office and held onsite, with Empire Sports Network providing coverage from the proceedings at the ESL Sports Centre in Rochester, New York.

9-22-98: Syracuse University all-time points leader Casey Powell is the first player chosen overall in the draft, selected by Rochester.

9-30-98: The League announces that the Board of Governors have approved the sale of the Ontario Raiders, who will be moved to Toronto where they will play their home games at Maple Leaf Gardens. The 1999 schedule is released; featuring seven teams playing 12 games each (six home, six away).

11–12–98: Ron Wicks, a former National Hockey League referee, is hired as the League's Director of Officials.

12-3-98: Toronto announces that their nickname will be "Rock" and unveils their logo and uniforms.

-1999-

1-9-99: Gary Gait of Baltimore scores ten times to tie the record for most goals in one game set by his twin brother Paul almost five years earlier.

1-22-99: Casey Powell makes his pro debut with one goal and three assists as Rochester wins in Philadelphia.

2-20-99: The All-Star Game is played, with the Canadians defeating the Americans 25-24 in overtime after a dramatic comeback by the Canadians. A crowd of 9,070 at the Blue Cross Arena in Rochester watches the game.



- 4-3-99: The largest crowd of the season, and fifth largest in the almost 13 years of pro indoor lacrosse, 17,573, watch the Philadelphia Wings edge the visiting New York Saints 10-9 at the First Union Center.
- 4-9-99: Three games close out the regular season, with a total of 384,761 fans attending the 42 League games in 1998-99, an average of 9,161 per game, a figure which is 1,400 more than the previous year.
- 4-14-99: Gary Gait is named Most Valuable Player for the fifth straight season.
- 4-16-99: A new record is set for fewest goals in a game by one team as the Philadelphia Wings beat Toronto goaltender Bob Watson just twice in a 13-2 Rock win at Maple Leaf Gardens in a Semifinal Playoff Game. The victory, coupled with Rochester's win in Baltimore the next day, sets the stage for a Championship Game in Toronto.
- 4-23-99: The Toronto Rock finish the season with a perfect home record, going a combined 8-0 (regular season and playoffs) after a 13-10 win over the Rochester Knighthawks in the Championship Game before a sellout crowd of 15,691 in Maple Leaf Gardens. The game is televised throughout Canada by CTV SportsNet, and in the United States on ESPN2
- 7-1-99: A press conference is held at the Pepsi Arena to announce Albany, New York as an expansion team, the Albany Attack, to be owned by Herb Chorbajian.
- 8-2-99: A press conference is held at the Civic Arena in Pittsburgh, Pennsylvania to announce that the Baltimore Thunder have moved there and will be re-named.
- 9-21-99: The Entry Draft is held at Marine Midland Arena in Buffalo, with the Rochester Knighthawks making a trade which enables them to make the first selection overall 1999 NCAA Division I Outstanding Player and Outstanding Attackman of the Year, John Grant, Jr. from the University of Delaware.

-2000-

2-12-00: The Pittsburgh CrosseFire acquire Paul Gait in a mid-season trade with the Syracuse Smash that reunites Paul with his brother Gary Gait for the first time in their pro careers since 1994.

Pro Indoor Lacrosse Timeline

- 2-26-00: 18,911 fans pack the First Union Center in Philadelphia to watch their Philadelphia Wings defeat the Pittsburgh CrosseFire 14-8. This is the largest single-game crowd to ever see a professional indoor lacrosse game.
- 4-19-00: Buffalo Bandits Captain and team leading scorer John Tavares, is named the 2000 Most Valuable Player. This marks the first time since 1994 that Gary Gait does not receive MVP honor. John Grant Jr. caps off his breakout rookie season by capturing the 2000 Rookie of the Year Award.
- 4-21-00: The Rochester Knighthawks defeat the Buffalo Bandits 15-11 in their Semifinal Game to earn their second straight berth in the Championship Game.
- 4-22-00: The Toronto Rock hold off the Philadelphia Wings 14-10 in their Semifinal Game for the right to defend their 1999 title, and set up a rematch of last year's final against Rochester.
- 5-6-00: Kaleb Toth beats Knighthawks goaltender Pat O'Toole with 1.1 seconds remaining in regulation time to give the Toronto Rock a 14-13 victory, and their second straight Championship. Dubbed the "Greatest Professional Indoor Lacrosse Game of All-Time", the 2000 Final is the last sporting event to be held in the historic Maple Leaf Gardens.
- 9-16-00: The city of Columbus, Ohio is granted an Expansion team.
- 9-17-00: At a press conference at the ESPNZone in New York City, Jim Jennings is named the new Commissioner of the National Lacrosse League. Jennings announces that League's Headquarters will be relocated from Buffalo, New York to Lyndhurst, New Jersey.
- 9-20-00: Commissioner Jim Jennings appoints George Daniel to the position of Deputy Commissioner and General Counsel for the NLL
- 1-21-00: The League holds it 2000 Entry Draft at the Air Canada Centre. The Columbus Landsharks drafted Tracey Kelusky from the University of Hartford as the first overall selection.
- 10-16-00: The sale of the Syracuse Smash is complete and the franchise will be relocated to Ottawa, Ontario. The Ottawa Rebel will begin play in the Corel Center in the 2000-2001 season.





- 12-21-00: The season opens up with the Back-to-Back World Champion Toronto Rock hosting the Ottawa Rebel at the Air Canada Centre. The Rock won by a score of 17-7 in front of a crowd of 13.333.
- 12-30-00: The Washington Power mark the League's return to Washington DC. The Power loses to the Buffalo Bandits by a score of 20-19 at the MCI Center in Washington.
- 12-30-00: The expansion Columbus Landsharks play their first ever game on their home floor at the Nationwide Arena. Columbus loses to New York, 17-12, in front of 8,123.

-2001-

- 1-5-01: The League expands its growth in Canada as the Ottawa Rebel play their first-ever home game at the Corel Centre in Kanata, Ontario. The Rebel loses to the Toronto Rock, 16-7 in front of 12,193 fans.
- 3-17-01: Buffalo Bandits forward John Tavares collected his 86th point to break the League's single season scoring record at the HSBC Arena against the Albany Attack.
- 3-28-01: A press conference is held in Calgary, Alberta to announce the Calgary Roughnecks as the tenth League franchise. The Roughnecks are owned by Calgary businessman Brad Banister. The Roughnecks will play their home games at the Penngrowth Saddledome, starting in the 2001-2002 season.
- 3-31-01: The Toronto Rock sells out the Air Canada Centre.
 19,059 fans pack the ACC as the Rock defeat the Columbus
 Landsharks 11-8. The crowd sets a new League single-game
 attendance record.
- 4-9-01: A press conference is held in Vancouver, British Columbia to announce the Vancouver Ravens as the eleventh League franchise. The Ravens will play their home games at General Motors Place, starting in the 2001-2002 season.
- 4-27-01: In front of the League's largest crowd in history, the Philadelphia Wings won their sixth League Championship Title with a 9-8 win over the Toronto Rock at the Air Canada Centre in front of 19,409 fans. Wings goaltender Dallas Eliuk is named Most Valuable Player.

- 5–2–01: A press conference is held in East Rutherford, New Jersey to announce the New Jersey Storm as the twelfth League franchise. The Storm is owned by former New Jersey Nets All-Star Jayson Williams. The Storm will play their home games at the Continental Airlines Arena in East Rutheford, New Jersey, starting in the 2001–2002 season.
- 5-4-01: A press conference is held in Montreal to announce the Montreal Express as the thirteenth League franchise. Randy Gilles and Michael Holliday are the principal owners. The Express will play their home games at the Molson Centre, starting in the 2001-2002 season.
- 8-13-01: The League relocates its office from Lyndhurst, NJ to New York City. The offices are located in the heart of midtown Manhattan.
- 8-20-01: The League announces a two-year agreement with CNN/Sports Illustrated to be the League's national broadcast partner in the United States for the 2001-02 and 2002-03 seasons. CNN/SI will broadcast 23 games throughout each season, including 17 "Game of the Week" broadcasts and all five playoff games, including the Championship Game in April of 2002.
- 8-25-01: The 2001 Entry Draft is held at the HSBC Arena in Buffalo. The New York Saints use the number one pick to draft Gavin Prout, a high-scoring forward from Whitby, Ontario.
- 9-5-01: The League announces a second national television partner in the United States. HDNet, the world's first all high-definition sports and entertainment network, announces it will carry 34 games during the upcoming season.
- 9-11-01: The terrorist attacks on the World Trade Center claim thousands of lives, including a former member of the New York Saints. John Salerno of Port Washington, New York played for the Saints in 1993. Salerno was an employee of Cantor Fitzgerald Securities, one of the hardest hit firms on September 11th.
- 9-20-01: The League announces Rogers Sportsnet to be the league's national broadcast partner in Canada. Sportsnet will broadcast 26 games during the 2001-2002 regular season. Sportsnet will also carry the 2001-2002 Playoffs, including the Championship Game in April of 2002.
- 11-16-01: The 2001-2002 regular season opens with the New Jersey Storm playing their inaugural game. The Storm fall to the Albany Attack by a score of 20-16 at the Pepsi Arena in Albany, New York.



11-24-01: The Calgary Roughnecks host the Montreal Express in the inaugural game for both clubs. History is made at the Penngrowth Saddledome in Calgary as the Express defeat the Roughnecks by a score of 32-17. The game sets new League records for most combined goals scored in one game (49), and most goals scored by one team in a single game (32). A crowd of 9,517 saw the historic game.

11-26-01: Paul Gait announces that his twelfth season in the League will be his last, set to retire following the 2001-2002 season. The Washington Power forward comes into the season as the League's second-leading goal scorer of all time, trailing only his brother Gary. The eight teams hosting home games against the Washington Power this season begin planning events as part of Paul Gait's Farewell Tour.

11-29-01: The Montreal Express hosted their first ever homegame. The Express beat Calgary 23-16 in front of 7,634 at the Molson Centre in Montreal.

11-30-01: The New Jersey Storm play their inaugural home game. The Storm fall to the New York Saints, 14-9 in front of 7,634 at the Continental Airlines Arena in East Rutherford, New Jersey.

12-1-01: The Vancouver Ravens play their inaugural home game at General Motors Place in Vancouver. The Ravens give the crowd of 13,772 much to cheer about, beating the Toronto Rock 13-12. The crowd makes history as the largest ever to attend the first home game of a new League franchise.

-2002-

1-12-02: The league holds its first-ever "Scoop n' Shoot" event. Scoop n' Shoot is a skills competition for children ages 6-14. The first Scoop n' Shoot participants test their skills during halftime of the New York Saints home game against the Philadelphia Wings. The program is an instant success — hundreds of youngsters would take part at Scoop n' Shoot events throughout the season.

1-26-02: The Toronto Rock fans make history again. A crowd of 18,543 fill the Air Canada Centre as the Rock defeat the Rochester Knighthawks, 14-9. The crowd is the sixth-largest in League history, and gives Toronto three of the top six singlegame attendance records of all-time.

Pro Indoor Lacrosse Timeline

2-3-02: In Toronto, fans rally for a young lacrosse player recovering from a tragic accident. 15-year old Dustin Sanderson of Orangeville, Ontario was paralyzed from the waist down after being injured while playing lacrosse. The crowd of 14,515 join the team's corporate sponsors in raising thousands of dollars to assist in paying the medical bills for Dustin's recovery. Dustin conducted the ceremonial opening face-off, and the Toronto Rock defeated the Montreal Express, 17-12.

3-7-02: The Ottawa Rebel play for the first time at their new home, the Ottawa Civic Centre. The Rebel had played their first season and half of their second season at the Corel Centre in Kanata, Ontario. In the game, Ottawa loses to the Washington Power by a score of 18-15.

3-24-02: A new individual player record is set for assists in a single-season. Albany Attack forward Josh Sanderson tallies four assists, giving him a final total of 68 for the season. Sanderson breaks the previous record of 64, set by Buffalo Bandits forward John Tavares during the 2000-2001 season. The Tavares mark is still the highest for all seasons with fourteen regular season games or less.

3-24-02: Washington Power forward Paul Gait wins the League scoring title in his final regular season before retirement. Gait tallied 54 goals and 60 assists for 114 points.

3-24-02: The 2001-2002 regular season is complete. For the first time in League history, the Champions Cup Playoffs will feature six teams. Albany is the top seed, followed by Toronto, Washington, Rochester, Vancouver and Philadelphia.

3-28-02: The League's Board of Governors vote unanimously to raise the price of expansion franchises to three million dollars, U.S. funds. The previous price was one million.

4-5-02: In the first semi-final, the Toronto Rock defeat the Washington Power, 12-11 in double overtime. The loss eliminates Washington, and marks the end of Paul Gait's twelve-year career in the League. Gait retires with 404 regular-season goals (second highest of all time), 299 assists (fourth) for a total of 703 points (third). Gait was awarded with the League MVP Award for the 2001-2002 season.

4-13-02: The Albany Attack host the Toronto Rock in the 2002 Champion's Cup Final. The Rock defeat the Attack by a score of 13-12 to capture their third title, all won in the past four seasons. 9,289 fans watch the game at the Pepsi Arena in Albany. Toronto forward Colin Doyle was voted Championship Game MVP, scoring three goals and one assist.

Pro Indoor Lacrosse Timeline



7-9-02: The League announces the sale and relocation of the Washington Power franchise to the city of Denver, Colorado. The franchise will play its home games at the Pepsi Center. The team is now owned by Kroenke Sports Enterprises, whose holdings include the Colorado Avalanche, Denver Nuggets, Pepsi Center, and the yet-to-be-named Colorado NLL team. The new team marks the League's first United States team west of the Mississippi River.

8-16-02: The League grants a one-year suspension of operations to the Montreal Express franchise. The Express players will be dispersed to the other twelve NLL clubs via Dispersal Draft, to be held on the day of the 2002 Entry Draft.

9-17-02: The 2002 Entry Draft is held at the Air Canada Centre in Toronto. The Toronto Rock use the first selection to draft defenseman Patrick Merrill of Orangeville, Ontario and Mercyhurst College.

9-17-02: A Dispersal Draft of Montreal Express players is held prior to the Entry Draft. The Calgary Roughnecks use the first selection to draft forward Tracey Kelusky, a former number one Entry Draft selection and Rookie of the Year Winner in 2001.

10-16-02: The League introduces Labatt Blue as the official beer sponsor of the NLL.

10-24-02: Kroenke Sports Enterprises introduces the name and logo of the Colorado Mammoth.

12-6-02: New Jersey Storm goaltender Ginny Capicchoni becomes the first woman to play in the NLL. Capicchoni stops ten out of fifteen shots faced in helping the Storm defeat the Buffalo Bandits 14-12 in a preseason contest at HSBC Arena in Buffalo.

-2003-

1-3-03: The Colorado Mammoth play their inaugural home game at the Pepsi Center in Denver. The Mammoth treated the home crowd of 16,121 fans to a thrilling 13-12 win in double overtime against the Toronto Rock. The crowd broke the previous record for an inaugural home game attendance, previously held by the Vancouver Ravens (13,772 in 2001).

1-31-03: In front of a sellout crowd of 18,207 at the Pepsi Center, the Colorado Mammoth defeat the New York Saints by a score of 19-13. The crowd was the first of two sellout crowds the Mammoth would host during their first season.

4-11-03: In front of a season high crowd of 13,869 at the Saddledome, the Calgary Roughnecks defeat the Buffalo Bandits 16-14 in their final regular season game. The win propels the Roughnecks to their first franchise playoff appearance.

5-2-03: Colorado Forward Gary Gait is named the Most Valuable Player for the 2002-03 season while scoring 61 goals and picking up 35 assists for 96 points. Gait's teammate, Mammoth forward Brian Langtry, also earned Rookie of the Year honors.

5-3-03: The Rochester Knighthawks host the Toronto Rock in the 2003 Champion's Cup Final. The Rock defeated the Knighthawks by a score of 8-6 to capture their fourth title, all won in the past five seasons. 11,051 fans attend the game at the Blue Cross Arena in Rochester. Toronto goalie Bob Watson earns Championship Game MVP honors with his 40 saves.

6-9-03: The League announces the sale and relocation of the Albany Attack franchise to the city of San Jose, California. The franchise will play its home games at the HP Pavilion. The team will be owned and operated by a partnership consisting of two entities: Silicon Valley Sports and Entertainment, the marketing and business arm of the San Jose Sharks of the National Hockey League; the second partnership is a group of investors, lead by John Bergsma and Peter Wendell. The new team marks the League's first United States team on the west coast of the United States.

7-24-03: The League announces the sale and relocation of the New Jersey Storm to Anaheim, California. Home games will be played at the Arrowhead Pond of Anaheim. The team will be operated by the management and staff of the Arrowhead Pond. The new Anaheim team gives the league a presence in the second largest population and television market in the United States.



- 7-30-03: The League grants a one-year suspension of operations to the Ottawa Rebel franchise. The Ottawa players are dispersed to the other eleven teams via Dispersal Draft. The Anaheim, California franchise selects veteran goaltender Matt Disher with the first selection in the Dispersal Draft.
- 8-11-03: The League awards the 2004 All-Star Game to the city of Denver. The Colorado Mammoth and Pepsi Center are designated as the host team and arena for the All-Star Game, to be played on February 22nd, 2004.
- 8-22-03: The League grants a one-year suspension of operations to the New York Saints franchise. The Saints players are declared free agents. The team played its games at the Nassau Coliseum on Long Island.
- 8-28-03: The League announces the sale and relocation of the Columbus Landsharks to the city of Phoenix, Arizona. The Arizona team will be partially owned and operated by the Phoenix Coyotes of the National Hockey League. The team will join the Coyotes in playing at the brand new Glendale Arena, located in Suburban Phoenix.
- 9-8-03: A new divisional format is announced for the regular season. The first ever Western Division will consist of Anaheim, Arizona, Calgary, Colorado, San Jose and Vancouver. The East will consist of Buffalo, Philadelphia, Rochester and Toronto. The top three teams in each division shall earn playoff berths, with the division champions receiving byes. The second and third place finishers shall face each other in the opening round with the winners facing their respective division champions in the semi-final round. The semi-final winners shall meet in the 2004 Champion's Cup Final with the higher seed hosting.
- 9-10-03: The Score network becomes the league's new national broadcast partner in Canada. The Score will consist of fifteen live regular season game broadcasts, spread across a "Game of the Week" format. The Score will also carry the 2002-2003 All-Star Game and Playoffs, including the Championship's Cup Game in April of 2003.
- 9-16-03: Bay Area Lacrosse introduces the name and logo of the San Jose Stealth.
- 9-17-03: Anaheim Lacrosse announces that the team will retain the same Storm logo and colors as used in their previous two seasons in New Jersey.

Pro Indoor Lacrosse Timeline

- 10-25-03: The 2003 Entry Draft is held at the Westin Harbour Castle in Toronto. The Vancouver Ravens use the first selection to draft Mark Miyashita from Canisius College.
- 11-15-03: Arizona Lacrosse introduces the name and logo of the Arizona Sting
- 12-17-03: League announces a new partnership with Fox Sports Net to broadcast NLL games to over 50 million homes during the 2003-04 season.
- 12-18-03: Toronto Rock forward Kevin Finneran announced his retirement from the National Lacrosse League after 13 seasons. Coined as the "Iron Man", Finneran holds the record for most consecutive indoor lacrosse games played in league history (138). In his career he accumulated 644 points on 262 goals and 382 assists.
- 12-22-03: The National Lacrosse League announces a return to the YES Network (Yankees Entertainment and Sports Network) for the 2003-04 season. The YES Network will carry eight regular season games with an emphasis on the league's two New York teams, the Buffalo Bandits and the Rochester Knighthawks.
- 12-26-2003: The Arizona Sting play their inaugural game at the Glendale Arena against the Vancouver Ravens. The Sting defeated the Ravens 16-12. The Vancouver-Arizona game was part of the Grand Opening Weekend of the Arena, which also serves as home of the Phoenix Coyotes of the National Hockey League.

-2004-

- 1-10-2004: The Arizona Sting defeated the Anaheim Storm in triple-overtime, 19-18, in front of 6,476 fans at the Arrowhead Pond in the NLL's first ever regular season game in Southern California. The game marked the first time an NLL game was decided in triple overtime.
- 1-10-04: The San Jose Stealth played their inaugural home opener. The Stealth defeated Colorado by score of 13-12 in front of 8,137 fans at HP Pavilion in San Jose. The Stealth went on to post a regular season home record of 7-1 in their inaugural season.
- 1-30-04: The Colorado Mammoth host a sellout crowd of 18,305 at Pepsi Center in a 14-13 loss to the Calgary Roughnecks. The Mammoth went on to record five sellout crowds on the season.

Pro Indoor Lacrosse Timeline



2-29-04: Calgary Roughnecks goaltender Curtis Palidwor ties the goals against record for a single regular season game by holding the Arizona Sting to four goals in a 14-4 win. It was the eight time in league history that a team was held to four goals.

3-6-04: Arizona Sting goaltender Mike Miron ties the goals against record for a single regular season game by holding the Rochester Knighthawks to four goals in a 14-4 win. Miron tied the record only one week after Curtis Palidwor of the Roughnecks tied the same record against the Sting. It is the ninth time in league history that a team was held to four goals.

3-25-04: Gary Gait became the first player in league history to reach 1,000 career points. Gait scored six goals and added two assists for eight points to reach the milestone in an 18-6 victory over the San Jose Stealth in front of a sellout crowd of 18,305 at Pepsi Center in Denver.

5-6-04: Jim Veltman of the Toronto Rock was named the league MVP for the 2003-04 season. The award was Veltman's first league MVP award. Veltman totaled 12 goals and 53 assists for 65 points and led that league in loose balls for the twelfth time with 179. He has led the league in loose balls for each of his twelve seasons played.

5-7-04: The Calgary Roughnecks won their first ever Champion's Cup by defeating the Buffalo Bandits 14-11 at Pengrowth Saddledome in Calgary. The game was played in front of 19,289 fans. The sellout crowd is the largest in Roughnecks history and the second high single game attendance total in NLL history.

8-10-04: The league announces the placement of a franchise in Minnesota. The new team will be owned and operated by Minnesota Sports and Entertainment, owners of the Minnesota Wild of the National Hockey League. The Minnesota team will enter the league for the 2005 season and play its home games at the Xcel Energy Center in St. Paul.

10-01-04: The National Lacrosse League reached a new threeyear Collective Bargaining Agreement with the Professional Lacrosse Player's Association (PLPA). The agreement covers the league's 2005, 2006 and 2007 seasons. 10-25-04: Minnesota Lacrosse introduces the name and logo of the Minnesota Swarm.

12-11-04: A new pre-season attendance record is set as 14,084 fans come to the Xcel Energy Center in St. Paul for the first home exhibition game of the expansion Minnesota Swarm. The game marks the first professional lacrosse game ever played in the state of Minnesota. The Swarm lose to Colorado by a score of 16-6.

-2005-

1-1-05: The Minnesota Swarm defeated the Rochester Knighthawks, 12-11, in front of 8,532 fans at the Blue Cross Arena in Rochester, to open the 2005 season. The expansion Swarm became only the third expansion team to win their inaugural game.

1-30-05: The league announced a historic television agreement with NBC Sports that would bring the game of lacrosse to network television for the first time in history of the sport. The announcement was made by Ken Schanzer, President, NBC Sports and NLL Commissioner Jim Jennings. NBC would provide live broadcasts of the NLL All-Star Game and Champion's Cup Final

2-1-05: The league announced a weekly television broadcast schedule in the United States for the remainder of the 2005 season. The league would broadcast the "NLL Game of the Week" into millions of homes each week through its new broadcast partnerships with the America One Television Network and a host of regional sports networks across the country, including Cox Sports Television and Comcast stations across the country.

2-2-05: The league announced that the 2005 All-Star Game and Champion's Cup Final would each air on the CNBC Europe and CNBC Asia networks. The two networks, members of the NBC Universal family of stations, reach a combined 50 million homes throughout Europe and Asia.

2-11-05: Buffalo Bandits forward John Tavares tallied his 500th career assist in a 20-9 win over the Anaheim Storm as part of an eleven point performance (2G, 9A) that evening. The veteran forward was the first player to ever tally 500 career assists in league history.

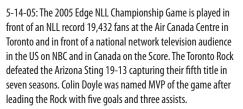


- 2-19-05: Buffalo Bandits forward John Tavares reached another career milestone tallying his 1,000th career point in an 11-7 win over the Rochester Knighthawks. Tavares scored seven points on the evening (3 goals, 4 assists) and became just the second ever player to reach the 1,000 career point milestone. He reached the milestone in his 154th career regular season game, three games quicker than the only other player to reach the milestone, Colorado Mammoth forward Gary Gait. Gait tallied his 1,000th point on March 26, 2004 in his 157th career regular season game.
- 2-23-05 The league announced the television broadcast team for the 2005 All-Star Game, on NBC. Veteran National Hockey League announcer Mike "Doc" Emrick would handle the playby-play, while Brian Shanahan from the Score would serve as the color analyst. NBC's Mark Morgan would be the sideline reporter.
- 2-26-05: The National Lacrosse League All-Star Game aired live on NBC at 2pm Eastern. The game became the first live broadcast of lacrosse on national U.S. network television. The game was also televised in Canada on The Score, and internationally via CNBC International, CNBC Asia and on Armed Forces Network. The East Division (Buffalo, Minnesota, Philadelphia, Rochester, Toronto) defeated the West Division (Anaheim, Arizona, Calgary, Colorado, San Jose) 11-10 in overtime in front of 11,511 fans at Pengrowth Saddledome in Calgary.
- 3-11-05: Buffalo Bandits veteran forward John Tavares scored his 500th career goal and was just the second ever player to reach the milestone. Tavares netted five goals on the evening and added five assists for ten points in a 23-16 victory over the Minnesota Swarm. After reaching the 500 goals mark, Tavares became the first ever player to reach all three major career milestones 500 goals, 500 assists, and 1,000 points.
- 3-14-05: The NLL announced an agreement with Bell Express Vu, Canada's leading direct-to-home satellite television company to broadcast games to out-of-market fans on its payper-view channels to regions of Canada that are outside of the regional broadcast territories.
- 3-24-05: Legendary lacrosse superstars and twin brothers Paul and Gary Gait were reunited when Paul ended his retirement signing with the Colorado Mammoth. Paul Gait would join his brother, Mammoth captain Gary, for the remaining four games of the regular season and the team's playoff run. He would make his Mammoth debut on April 1 at Minnesota and then returned to Denver for the team's final regular-season home game on April 2 against the Anaheim Storm at Pepsi Center.

Pro Indoor Lacrosse Timeline

- 3-31-05: Veteran Philadelphia Wings forward and all-time franchise scoring leader Tom "Hollywood" Marechek announced he would retire at the end of the 2005 season after 12 seasons in the league, all with the Wings.
- 4-11-05: The league awarded its 2006 All-Star Game to the Toronto Rock, at the Air Canada Centre on Saturday, February 25th, 2006 and the 2006 All-Star Game logo was unveiled.
- 4-15-05: NLL greats and twin brothers Gary and Paul Gait played their final regular season game in a 13-12 road loss to the Rochester Knighthawks. Gary scored six points (5g, 1a) and Paul scored two points (1g, 1a) in the game.
- 4-15-05: Veteran Philadelphia Wings forward and all-time franchise scoring leader Tom Marechek played his final NLL game in a 14-12 loss to the Minnesota Swarm and had five points (3g, 2a) in the contest. He retired from the NLL after twelve seasons all with the Wings and as the league's third all-time leading scorer with 773 career points, as the league's fourth all-time goal scorer with 399, and as the league's fourth all-time assists leader with 373.
- 4-25-05: The Arizona Sting defeat the Colorado Mammoth 16-13 in the franchise's first ever playoff game. The Sting would go on to advance to their first ever appearance in the Champion's Cup Final against the Toronto Rock. Colorado Mammoth veteran forwards Gary and Paul Gait played their final NLL game in the loss to the Sting. Gary scored five points (1g, 4a) and Paul scored a goal in the loss.
- 5-6-05: The league awards a franchise to the city of Edmonton, Alberta to begin play in the 2006 season. The Edmonton franchise plays its home games at Rexall Place, also the home arena of the Edmonton Oilers of the National Hockey League.
- 5-11-05: The league awards a franchise to the City of Portland, Oregon to begin play in the 2006 season. Portland will play their home games at the Global Spectrum-managed Rose Garden home of the NBA's Trail Blazers.
- 5-12-05: Colin Doyle of the Toronto Rock was name the league's Most Valuable Player for the 2005 season. The award was Doyle's first league MVP award. Doyle led the league in scoring during the regular season with 111 points on 42 goals and 69 assists.

Pro Indoor Lacrosse Timeline



5-15-05: Legendary coach Les Bartley passes away after an 18 month battle with colon cancer. Bartley served as Head Coach and General Manager of the Toronto Rock between 1999 and 2003. He posted a 51-19 regular season record and 9-1 post-season record in five seasons. He also led the team to a 37-5 regular season home record in the same time. Bartley began his coaching career in 1991 and would go on to lead his teams to eleven Championship games, winning seven League Championships. Four of those seven were with the Rock; back-to-back titles in 1999/2000 and 2002/2003. Prior to coming to Toronto, Bartley coached the Bandits to titles in 1992, 1993 and 1996.

5-23-05: The league announces that the 2005 attendance average was 10,400, a 3% increase over 2004's average of 10,088.

6-3-05: The NLL announces that the league will consist of eleven teams for the 2006 season. The eleven-team league will include expansion teams in Edmonton, Alberta and Portland, Oregon. The league announces that Anaheim Storm lacrosse club has suspended operations.

6-9-05: The expansion Edmonton team announces the team name to be the Edmonton Rush.

6-15-05: The league announces the divisional alignments and an expanded Champion's Cup Playoffs format for the 2006 season. The league continues playing with two divisions, the East (Buffalo, Minnesota, Philadelphia, Rochester, Toronto) and West (Arizona, Calgary, Colorado, Edmonton, Portland, San Jose). The divisional alignments were expanded so the top four teams in each division will advance to the playoffs.

6-16-05: The league announces the establishment of the National Lacrosse League Hall of Fame. The Hall of Fame opens with five charter members who have made immeasurable contributions to the league and the sport of lacrosse. The five charter members are league founders Russ Cline and Chris Fritz; legendary lacrosse stars Gary Gait and Paul Gait, and the late Les Bartley, the winningest coach in league history.

6-21-05: The Colorado Mammoth announce Hall of Fame forward Gary Gait as Head Coach.

7-12-05: The expansion Portland team announces the team name to be the Portland LumberJax and unveils the team logo and colors.

8-29-05: The 2005 NLL Entry Draft is held at Rexall Place in Edmonton, home of the Edmonton Rush. The Portland LumberJax selected Georgetown University graduate Brodie Merrill with the first overall selection.

11-14-05: The NLL unveils a special logo commemorating the league's 20th season.

11-15-05: The NLL and Reebok announce a multi-year exclusive partnership in which all NLL players will use Reebok equipment and will be exclusively outfitted in the brand's footwear and apparel. The partnership makes the brand the official equipment, uniform and footwear provider of the league. The agreement makes Reebok the exclusive licensee of official NLL apparel including authentic and replica jerseys, caps, shirts and additional clothing.

12-30-05: The league's 20th season begins as the Colorado Mammoth host the Philadelphia Wings at Pepsi Center in Denver, Colorado. The Wings went on to defeat the Mammoth 13-11 in the contest. The game also marked Hall of Fame player Gary Gait's first game as a coach in the league, serving as Colorado Mammoth Head Coach. Prior to the game, the Mammoth retired Gait's #22 jersey.

-2006-

1-6-06 The Edmonton Rush play their inaugural game and home opener in front of 11,385 fans at Rexall Place in Edmonton, Alberta. The Rush lost 10-9 in overtime to the San Jose Stealth. The game was only the second time in league history that an expansion team forced overtime in their inaugural game.

1-13-06 The Portland LumberJax play their inaugural game on the road against the Arizona Sting. The LumberJax fell 12-7 to the Sting.

1-21-06 The Portland LumberJax win their inaugural home game 12-11 over the Colorado Mammoth at Rose Garden in Portland, Oregon in front of 9,916 fans.

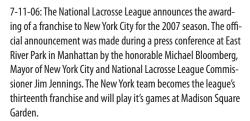


- 2-5-06: Toronto Rock veteran and team captain Jim "Scoop" Veltman collected his 2,000th loose ball in a 14-10 win over the Calgary Roughnecks. Veltman is the first player in league history to reach the milestone.
- 2-16-06: The NLL announces it has awarded a franchise to the city of Chicago for the 2007 season. The Chicago team becomes the league's twelfth franchise, and it will play its home games at the Sears Centre, a brand new, state-of-the-art, indoor arena in Hoffman Estates, a northwest suburb of Chicago.
- 2-18-06: Buffalo Bandits veteran forward John Tavares tied the NLL All-Time Career Points record held by Gary Gait at 1,091 points. Tavares scored the historic point at 8:02 into the third period on an assist to Cory Bomberry in a 14-9 win over the Minnesota Swarm.
- 2-23-06: The Inaugural Class of the National Lacrosse League Hall of Fame was officially inducted into the Hall of Fame. The ceremony was held in Toronto, Ontario as part of the 2006 Hall of Fame and All-Star Game weekend. League founders Russ Cline and Chris Fritz, legendary players Paul and Gary Gait, and the late Les Bartley, the winningest coach in league history, were all enshrined as the first members of the National Lacrosse League Hall of Fame.
- 2-24-06: The Toronto Rock host the Philadelphia Wings in the inaugural Hall of Fame Game, a regular season game played in honor of the first class of the NLL Hall of Fame. The Rock defeated the Wings 12-11 in overtime in front of 16,164 fans at Air Canada Centre.
- 2-25-06: The 2006 National Lacrosse League All-Star Game was held at the Air Canada Centre in Toronto, Ontario, home of the Toronto Rock. The West Division (Arizona Sting, Calgary Roughnecks, Colorado Mammoth, Edmonton Rush, Portland LumberJax, San Jose Stealth) defeated the East Division (Buffalo Bandits, Minnesota Swarm, Philadelphia Wings, Rochester Knighthawks, Toronto Rock) by a score of 14-13 in front of 15,924 fans. Calgary Roughnecks forward Lewis Ratcliff scored the game winning goal with 4.4 seconds remaining. Ratcliff was named the Game MVP.
- 3-4-06: Buffalo Bandits veteran forward John Tavares broke the all-time career points record passing Gary Gait (1,091 points). Tavares scored the record breaking 1,092nd point of his career on an assist to Mark Steenhuis at 11:57 into the second quarter against the Minnesota Swarm. Tavares dished a pass to Steenhuis on the power play, and Steenhuis scored a goal past Minnesota Swarm goaltender Matt Disher.

Pro Indoor Lacrosse Timeline

- 4-15-06: The Portland LumberJax defeated the Minnesota Swarm 13-8 to complete an 11-5 regular season record and winning the West Division regular season title. The LumberJax became the first expansion team in league history to win a regular season title.
- 4-28-06: The National Lacrosse League sets a new attendance record as more than 1 million fans attend NLL games during the 2006 season. The NLL reached the milestone for the first time in the league's 20-year existence hitting the one million mark at the West Division final playoff game between the Colorado Mammoth and Arizona Sting at Pepsi Center.
- 5-8-06: Portland LumberJax Managing Partner Angela Batinovich is named the NLL's Executive of the Year for the 2006 season for successfully introducing the sport of professional lacrosse to Portland and the Pacific Northwest. Batinovich, 25, becomes the leagues first female recipient of the award, and the youngest ever recipient of the award.
- 5-11-06: Buffalo Bandits goaltender Steve Dietrich wins the NLL's 2006 Jet Blue Most Valuable Player award. Dietrich becomes the first goaltender in league history to win season MVP honors. Dietrich led the Bandits to an 11-5 record and to the top overall seed in the 2006 playoffs.
- 5-13-06: The Colorado Mammoth defeat the Buffalo Bandits 16-9 in front of 16,104 fans at HSBC Arena in Buffalo to secure the first championship Colorado Mammoth history. Mammoth forward Gavin Prout is named game MVP scoring four goals and adding three assists for seven points in the win.
- 5-13-06: The National Lacrosse League finishes its 20th season by setting an all-ime single season attendance mark, reaching a total of 1,037,147 fans for the 2006 season, including 88 regular season games, six playoff games, the 2006 All-Star Game in Toronto, and the 2006 RBK NLL Championship Game presented by Edge Active Care. The league season average attendance was 10.804.
- 6-12-06: The National Lacrosse League and OLN announce a historic partnership bringing the NLL to live national television every week throughout the 2007 season. The telecasts will air primarily in primetime on Saturday nights, starting in January and running through mid-April on OLN, which, as of September of 2006 will be known as VERSUS.

Pro Indoor Lacrosse Timeline



7-18-06: The NLL awards the 2007 All-Star Game to the Portland LumberJax, who will host the contest at Rose Garden on Saturday, March 10th at 10PM Eastern/7 PM Pacific. The announcement was made at Portland City Hall, by NLL Commissioner Jim Jennings, LumberJax Managing Partner Angela Batinovich and Portland Mayor Tom Potter. The league also announced a live national telecast of the 2007 All-Star Game on OLN, which will be changing its name to Versus in September 2006. Versus will telecast NLL games weekly throughout the league's 2007 regular season.

9-13-06: The expansion New York franchise announces the team name to be the "New York Titans". The team also unveiled its logo, website and inaugural season schedule. The team will play four home games at Madison Square Garden and four home games at Nassau Coliseum.

9-13-06: The 2006 NLL Entry Draft is held at the Theater Lobby at Madison Square Garden in New York City. Ryan Benesch is taken with the first overall selection by the San Jose Stealth.

-2007-

1-6-07:The expansion Chicago Shamrox and expansion New York Titans each play their inaugural game as the Shamrox hosted the Titans at Sears Centre in Illinois. Chicago defeated New York 15-12.

1-20-07: The expansion New York Titans play their home opener at Madison Square Garden in the first ever professional lacrosse game at the World's Most Famous Arena. The Titans defeated the expansion Chigaco Shamrox 11-9 in front of 13.127 fans.

1-27-07: Rochester Knighthawks veteran forward John Grant sets an NLL single game points record. Grant broke out with 15 points on nine goals and six assists in Rochester's 22-18 win over the New York Titans.

2-1-07: The NLL & SIRIUS Satellite Radio sign a multi-year broadcasting agreement that makes SIRIUS the exclusive Official Satellite Radio Partner of the NLL. SIRIUS also debuted a weekly one-hour show later in the 2007 season featuring highlights, news and analysis.

2-16-07: The NLL inducts the second class into the National Lacrosse League Hall of Fame at a ceremony at the Racquet Club in Philadelphia. Darris Kilgour (Buffalo Bandits), Tom Marechek (Philadelphia Wings) and Mike French (Philadelphia Wings) are officially inducted into the hall. Tom Borrelli (Buffalo News) was officially recognized by the Hall of Fame, becoming the first member of the National Lacrosse League media to be recognized with the honor.

2-17-07: The Buffalo Bandits defeat the Philadelphia Wings 12-8 at Wachovia Center in Philadelphia in the second ever National Lacrosse League Hall of Fame Game.

3-10-07: The Eastern Division defeats the Western Division 20-16 in front of 12,856 fans at Rose Garden in Portland, Oregon, home of the Portland LumberJax, in the 2007 National Lacrosse League All-Star Game. Buffalo Bandits forward Mark Steenhuis was named the game's Most Valuable Player, becoming the first player in NLL history to win two All-Star Game MVP honors. Steenhuis also won the award in 2004.

3-12-07:The National Lacrosse League awards its 2008 All-Star Game to the Edmonton Rush, who will host the contest at Rexall Place on Sunday, March 16, 2008.

3-31-07: The NLL reaches a milestone as the league plays it's 1,000th regular season game. The Minnesota Swarm hosted the Colorado Mammoth at Xcel Energy Center in Minneapolis/ St Paul in the historic game. The Mammoth beat the Swarm 11-9.

5-9-07: The league announced it has awarded a franchise to the city of Boston. The Boston team becomes the league's fourteenth franchise, and will play its home games at TD Banknorth Garden, the home arena of the NHL's Boston Bruins and the NBA's Boston Celtics. The team also announced that former Philadelphia Wings player Tom Ryan will be Head Coach. The expansion Boston team will begin play in January of 2009.



5-12-07: The Rochester Knighthawks defeated the Arizona Sting, 13-11, in the 2007 NLL Championship presented by Edge Active Care at Jobing.com Arena. John Grant was named Championship Game MVP with a three goal, five assist performance. The victory marks the first time Rochester has won the title since 1997.

5-12-07: The Rochester Knighthawks defeated the Arizona Sting, 13-11, in the 2007 NLL Championship presented by Edge Active Care at Jobing.com Arena. John Grant was named Championship Game MVP with a three goal, five assist performance. The victory marks the first time Rochester has won the title since 1997.

9-01-07: The 2007 NLL Entry Draft is held at Pepsi Center in Denver. Jordan Hall is selected first overall by the New York Titans.

10-05-07: The league's new Boston team which will begin play in 2009 unveils their name -- the Blazers -- and logo at a press conference at TD Banknorth Garden.

10-25-07: The NLL reaches a new seven-year agreement with the players' union.

-2008-

1-19-08: John Tavares breaks Gary Gait's all-time goal scoring record. Tavares, who had already captured the all-time points and assists records, notched his record-breaking 597th career goal in the third quarter of Buffalo's 17-13 victory over New York.

2-28-08: The league honors its newest members of the NLL Hall of Fame. The 2008 class consisted of three inductees: Johnny Mouradian, Tony Resch and Sal LoCascio. The league also recognized Neil Stevens, the second member of the media to be recognized by the Hall of Fame.

4-12-08: Despite seeing his team lose 15-14 to Minnesota, Philadelphia Forward Athan lannucci breaks Gary Gait's single season scoring record of 61 goals. His three goals on the night increased his total to 63, and he went on to finish the season with 71 goals.

5-17-08: The Buffalo Bandits defeated the Portland Lumberjax by the score of 14-13 in the 2008 Edge NLL Championship game at HSBC Arena. The event, which aired nationally on ESPN2, drew a sellout crowd of 18,690 fans. Mark Steenhuis captured the game's MVP honors with five goals and one assist.

Pro Indoor Lacrosse Timeline

9-7-08: The expansion Boston Blazers choose Darryl Veltman with the first overall pick in the 2008 entry draft, held in Boston. MA.

10-14-08: All-time great Gary Gait comes out of retirement to play for the Rochester Knighthawks. Gait's rights were acquired in a trade with the Colorado Mammoth.

11-20-08: Tom Borrelli, the first media member recognized by the NLL Hall of Fame, passes away at the age of 51. A reporter for the Buffalo News, Borrelli died from complications suffered in an accident while covering a high school football game in Buffalo on November 8th.

11-25-08: The league announces the addition of instant replay for officials to review disputed goals and crease violations during games.

-2009-

1-10-09: George Daniel is appointed Commissioner of the National Lacrosse League.

1-17-09: The expansion Boston Blazers play their first home game at TD Banknorth Garden. The Blazers fall to the Titans, 13-9, in front of 9,313 fans.

2-14-09: Buffalo Bandits transition player Mark Steenhuis sets two single-game records in Buffalo's 25-10 victory over the Toronto Rock at HSBC Arena. Steenhuis recorded 13 assists to break the previous mark of 11 held by Derek Malawsky and added four goals to finish the contest with 17 points, breaking the previous single-game points record of 15 held by John Grant.

3-5-09: Dallas Eliuk and Jim Veltman are inducted into the NLL Hall of Fame at a ceremony in Denver. Eliuk was a legendary goaltender, while Veltman was a team captain and picked up more loose balls than any player in league history.

5-15-09: Calgary wins its second championship, defeating New York 12-10 in front of 13,042 at Pengrowth Saddledome. Josh Sanderson was named Championship Game MVP, finishing with two goals and three assists.

8-11-09: The Titans relocate from New York to Orlando. The Orlando Titans will play home games at Amway Arena.

Pro Indoor Lacrosse Timeline

-2010-

2-20-10: The Boston Blazers defeated the Orlando Titans 12-11 at Amway Arena in the longest game in league history. Blazers forward Sean Morris scored the game winner 16:06 into overtime.

3-12-10: The Buffalo Bandits defeated the Toronto Rock, 11-10 in overtime. With the win, Buffalo Bandits Head Coach Darris Kilgour passes Les Bartley for most regular season wins all-time with 94. Kilgour finished the season with 98.

4-27-10: The first NLL video game in nearly a decade was released as "NLL Lacrosse 2010 presented by Reebok Lacrosse" became available for the Xbox 360 platform. The game would go on to be named "Best Indie Sports Game of the Year" by a leading video gaming website.

5-15-10: The Washington Stealth defeated the Toronto Rock 15-11 in the NLL Championship game at Comcast Stadium in front of a sellout crowd of 8,609. Lewis Ratcliff was awarded the Reebok Championship game MVP with five goals. Stealth forward Rhys Duch tied the records for most assists (8) and most points (11) in Championship Game history.

9-8-10: The 2010 NLL Entry Draft is held at the Westin Harbour Castle in Toronto. Cody Jamieson is selected first overall by the Rochester Knighthawks.

9-9-10: The NLL inducts Rich Kilgour, Dan Stroup, and John Tucker into the National Lacrosse League Hall of Fame. The ceremony also took place at the Westin Harbour Castle in Toronto.

LONGEST GAMES IN LEAGUE HISTORY

76:06 Feb. 20, 2010 Boston Blazers at Orlando Titans Boston 12, Orlando 11 (20T)

Game-winning goal: Sean Morris

71:42 Jan. 13, 2007 San Jose Stealth at Calgary Roughnecks San Jose 17, Calgary 16 (OT)

Game-winning goal: Luke Wiles

70:45 Jan. 10, 2004 Arizona Sting at Anaheim Storm Arizona 19, Anaheim 18 (30T)

Game-winning goal: Peter Lough

Following the 2004 season, the league changed the length of overtime periods from five to fifteen minutes.





League Award Winners and Honors

		League Air	ara minicipana nonor
LEAG	UE MVP	2004	Taylor Wray, Calgary Roughnecks
2010	Casey Powell, Orlando Titans	2003	Brian Langtry, Colorado Mammoth
2009	Dan Dawson, Boston Blazers	2002	Blaine Manning, Toronto Rock
2008	Athan lannucci, Philadelphia Wings	2001	Tracey Kelusky, Columbus Landsharks
2007	John Grant Jr., Rochester Knighthawks	2000	John Grant Jr., Rochester Knighthawks
2006	Steve Dietrich, Buffalo Bandits	1999	Jesse Hubbard, Baltimore Thunder
2005	Colin Doyle, Toronto Rock	1998	Colin Doyle, Ontario Raiders
2004	Jim Veltman, Toronto Rock	1997	Jeff Wilfong, Boston Blazers
2003	Gary Gait, Colorado Mammoth	1996	Darren Fridge, Boston Blazers
2002	Paul Gait, Washington Power	1995	Charlie Lockwood, New York Saints
2001	John Tavares, Buffalo Bandits	1994	Tom Marechek, Philadelphia Wings
2000	John Tavares, Buffalo Bandits	1992	Derek Keenan, Buffalo Bandits
1999	Gary Gait, Baltimore Thunder	1991	Gary Gait, Detroit Turbos
1998	Gary Gait, Baltimore Thunder		
1997	Gary Gait, Philadelphia Wings	SPOR	TSMANSHIP AWARD
1996	Gary Gait, Philadelphia Wings	2010	Shawn Williams, Rochester Knighthawks
1995	Gary Gait, Philadelphia Wings	2009	Dan Dawson, Boston Blazers
1994	John Tavares, Buffalo Bandits	2008	Dan Carey, Colorado Mammoth
		2007	Tracey Kelusky, Calgary Roughnecks
DEFE	NSEMAN OF THE YEAR	2006	Sean Greenhalgh, Philadelphia Wings
2010	Sandy Chapman, Toronto Rock	2005	Gary Gait, Colorado Mammoth
2009	Billy Dee Smith, Buffalo Bandits	2004	Gary Gait, Colorado Mammoth
2008	Ryan Cousins, Minnesota Swarm		Peter Lough, Arizona Sting
2007	Ryan Cousins, Minnesota Swarm	2003	Chris Driscoll, NY Saints/Toronto Rock
2006	Brodie Merrill, Portland LumberJax	2002	Jim Veltman, Toronto Rock
2005	Andrew Turner, Rochester Knighthawks		
2004	Cam Woods, San Jose Stealth	TRAN	ISITION PLAYER OF THE YEAR

2010	Brodie Merrill, Edmonton Rush
2009	Brodie Merrill, Portland Lumberjax
2008	Mark Steenhuis, Buffalo Bandits
2007	Steve Toll, Rochester Knighthawks

GOALTENDER OF THE YEAR

Jim Moss, Albany Attack Pat Coyle, Toronto Rock

2003

2002

COLLE	LIVE LINE
2010	Matt Vinc, Orlando Titans
2009	Ken Montour, Buffalo Bandits
2008	Bob Watson, Toronto Rock
2007	Anthony Cosmo, Minnesota Swarm
2006	Steve Dietrich, Buffalo Bandits
2005	Steve Dietrich, Buffalo Bandits
2004	Gee Nash, Colorado Mammoth
2003	Pat O'Toole, Rochester Knighthawks
2002	Bob Watson, Toronto Rock

Taylor Wray, Calgary Roughnecks

ROOKIE OF THE YEAR

2010	Stephan LeBlanc, Toronto Rock
2009	Rhys Duch, San Jose Stealth
2008	Craig Point, Minnesota Swarm
2007	Ryan Benesch, Toronto Rock
2006	Brodie Merrill, Portland LumberJa
2005	Ryan Boyle, San Jose Stealth

GENERAL MANAGER OF THE YEAR

2010	Derek Keenan, Edmonton Rush
2009	Ed Comeau, New York Titans
2008	Marty O'Neill, Minnesota Swarm
2007	Marty O'Neill, Minnesota Swarm
2006	Derek Keenan, Portland LumberJax
2005	Bob Hamley, Arizona Sting
2004	Johnny Mouradian, San Jose Stealth
2003	Kurt Silcott, Buffalo Bandits
2002	Dave Evans, Vancouver Ravens

EVECUTIVE OF THE VEAD

EXECU	TIVE OF THE YEAR
2010	David Takata, Washington Stealth
2009	John J. Arlotta, Minnesota Swarm
2008	Tom Garrity, Minnesota Swarm
2007	Dave Zygaj, Buffalo Bandits
2006	Angela Batinovich, Portland LumberJax



2005	Les Bartley, Toronto Rock
2004	Steve Govett, Colorado Mammoth
2003	Brad Banister, Calgary Roughnecks
2002	Tom Mayenknecht, Vancouver Ravens
2001	Russ Cline, Philadelphia Wings

"LES BARTLEY AWARD"

HEAD COACH OF THE YEAR

2010	Derek Keenan, Edmonton Rush
	Chris Hall, Washington Stealth
2009	Troy Cordingley, Calgary Roughnecks
2008	Adam Mueller, New York Titans
2007	Ed Comeau, Rochester Knighthawks
2006	Derek Keenan, Portland LumberJax
2005	Bob Hamley, Arizona Sting
2004	Paul Day, Rochester Knighthawks
2003	Darris Kilgour, Buffalo Bandits
2002	Bob McMahon, Albany Attack
2001	Tony Resch, Philadelphia Wings

"THE TOM BORRELLI AWARD"

WRITER OF THE YEAR

2005

2010	Paul Tutka, NLLInsider.com/Inside Lacrosse
2009	Paul Tutka, NLLInsider.com/Inside Lacrosse
2008	Paul Tutka, NLLInsider.com/Inside Lacrosse
2007	Ty Pilson, Calgary Sun
2006	Sal Maiorana, Rochester D&C

Mike Koreen, Toronto Sun





League All-Pros

-2010- -2008-

First Team			First Team		
Player	Position	Team	Player	Position	Team
Casey Powell	Forward	Orlando	Athan lannucci	Forward	Philadelphia
Josh Sanderson	Forward	Calgary	Casey Powell	Forward	New York
Dan Dawson	Forward	Boston	John Tavares	Forward	Buffalo
Brodie Merrill	Transition	Edmonton	Mark Steenhuis	Transition	Buffalo
Sandy Chapman	Defense	Toronto	Ryan Cousins	Defense	Minnesota
Matt Vinc	Goalie	Orlando	Bob Watson	Goal	Toronto
Second Team			Second Team		
Player	Position	Team	Player	Position	Team
Colin Doyle	Forward	Toronto	Colin Doyle	Forward	San Jose
Lewis Ratcliff	Forward	Washington	Gavin Prout	Forward	Colorado
Rhys Duch	Forward	Washington	Jeff Zywicki	Forward	San Jose
Jordan Hall	Transition	Orlando	Geoff Snider	Transition	Philadelphia
John Orsen	Defense	Orlando	Scott Self	Defense	Chicago
Anthony Cosmo	Goalie	Boston	Matt Vinc	Goal	New York
	-2009	-		-2007	-
First Team			First Team		

-200)-			-2007-		
First Team			First Team		
Player	Position	Team	Player	Position	Team
Dan Dawson	Forward	Boston	John Grant Jr.	Forward	Rochester
Casey Powell	Forward	New York	John Tavares	Forward	Buffalo
Colin Doyle	Forward	San Jose	Dan Dawson	Forward	Arizona
Brodie Merrill	Transition	Portland	Steve Toll	Transition	Rochester
Billy Dee Smith	Defense	Buffalo	Ryan Cousins	Defense	Minnesota
Ken Montour	Goalie	Buffalo	Anthony Cosmo	Goal	San Jose
Second Team			Second Team		

Player	Position	Team	Player	Position	Team	
Josh Sanderson	Forward	Calgary	Gavin Prout	Forward	Colorado	
John Taveres	Forward	Buffalo	Colin Doyle	Forward	San Jose	
Jordan Hall	Forward	New York	Casey Powell	Forward	New York	
Mark Steenhuis	Transition	Buffalo	Lewis Ratcliff	Forward	Calgary	
Mac Allen	Defense	Rochester	Shawn Williams	Forward	Rochester	
Anthony Cosmo	Goalie	Boston	Nick Patterson	Goal	Minnesota	



League All-Pros

Bob Watson

Goal

Toronto

-2006-			-2004-		
First Team			First Team		
Player	Position	Team	Player	Position	Team
Colin Doyle	Forward	Toronto	Jim Veltman	Forward	Toronto
John Grant Jr.	Forward	Rochester	Gary Gait	Forward	Colorado
Gavin Prout	Forward	Colorado	John Tavares	Forward	Buffalo
Josh Sanderson	Forward	Toronto	Shawn Williams	Forward	Rochester
Brodie Merrill	Defense	Portland	Taylor Wray	Defense	Calgary
Steve Dietrich	Goal	Buffalo	Cam Woods	Defense	San Jose
			Gee Nash	Goal	Colorado
Second Team			Second Team		
Player	Position	Team	Player	Position	Team
Craig Conn	Forward	Arizona	Gavin Prout	Forward	Colorado
Dan Dawson	Forward	Arizona	Josh Sanderson	Forward	San Jose
Lewis Ratcliff	Forward	Calgary	Blaine Manning	Forward	Toronto
John Tavares	Forward	Buffalo	Colin Doyle	Forward	Toronto
Jay Jalbert	Defense	Colorado	Tracey Kelusky	Forward	Calgary
Nick Patterson	Goal	Minnesota	Pat O'Toole	Goal	Rochester
	-2005	-		-2003	-
First Team			First Team		
Player	Position	Team	Player	Position	Team
Colin Doyle	Forward	Toronto	Colin Doyle	Forward	Toronto
John Tavares	Forward	Buffalo	Tracey Kelusky	Forward	Calgary
Dan Dawson	Forward	Arizona	John Tavares	Forward	Buffalo
John Grant Jr.	Forward	Rochester	Gary Gait	Forward	Colorado
Andrew Turner	Defense	Rochester	Jim Moss	Defense	Albany
Steve Dietrich	Goal	Buffalo	Pat O'Toole	Goal	Rochester
Second Team			Second Team		
Player	Position	Team	Player	Position	Team
Tracey Kelusky	Forward	Calgary	Blaine Manning	Forward	Toronto
Josh Sanderson	Forward	Toronto	John Grant Jr.	Forward	Rochester
Blaine Manning	Forward	Toronto	Tom Marechek	Forward	Philadelphia
Jim Veltman	Forward	Toronto	Josh Sanderson	Forward	Albany
Gary Gait	Forward	Colorado	Jim Veltman	Defense	Toronto
	- .	_			_

Matt Disher

Goal

Ottawa



Tracey Kelusky

Gee Nash

Forward

Goal

Columbus

New York

HISTORY AND RECORDS

League All-Pros

70	ገብ	^
-21	JU.	<i>اح</i> 2

-2000-

	-2002-			-2000-	
First Team			First Team		
Player	Position	Team	Player	Position	Team
Paul Gait	Forward	Washington	John Tavares	Forward	Buffalo
Pay Coyle	Defense	Toronto	Gary Gait	Forward	Pittsburgh
Josh Sanderson	Forward	Albany	Jim Veltman	Forward	Toronto
Gary Gait	Forward	Washington	John Grant Jr.	Forward	Rochester
Tracey Kelusky	Forward	Montreal	Tom Marechek	Forward	Philadelphia
Rob Blasdell	Goal	Albany	Bob Watson	Goal	Toronto
Second Team			Second Team		
Player	Position	Team	Player	Position	Team
Colin Doyle	Forward	Toronto	Josh Sanderson	Forward	Albany
Chris Gill	Forward	Vancouver	Roy Colsey	Defense	New York
John Grant Jr.	Forward	Rochester	Ted Dowling	Forward	Albany
Gavin Prout	Forward	New York	Paul Gait	Forward	Pittsburgh
John Tavares	Forward	Buffalo	Mike Accursi	Forward	Buffalo
Dwight Maetche	Goal	Vancouver	Dallas Eliuk	Goal	Philadelphia
	-2001-			-1999-	
First Team	2001		First Team	1///	
Player	Position	Team	Player	Position	Team
John Tavares	Forward	Buffalo	Gary Gait	Forward	Baltimore
Gary Gait	Forward	Washington	Jim Veltman	Forward	Toronto
Roy Colsey	Forward	New York	Jake Bergey	Forward	Philadelphia
John Grant Jr	Forward	Rochester	John Tavares	Forward	Buffalo
Tom Marechek	Forward	Philadelphia	Tom Marechek	Forward	Philadelphia
Bob Watson	Goal	Toronto	Dallas Eliuk	Goal	Philadelphia
DOD Watson	doar	Totolito	Dulius Liiuk	doui	rimaucipina
Second Team					
			Second Team		
Player	Position	Team	Second Team Player	Position	Team
Player Jake Bergey	Position Forward	Team Philadelphia		Position Forward	Team Syracuse
,			Player		
Jake Bergey	Forward	Philadelphia	Player Paul Gait	Forward	Syracuse
Jake Bergey Jim Veltman	Forward Defense	Philadelphia Toronto	Player Paul Gait Duane Jacobs	Forward Forward	Syracuse Rochester

Mark Millon

Bob Watson

Forward

Goal

New York

Toronto



-1996-

Forward

Forward

Goal

Charlotte

Rochester Rochester

League All-Pros

Syracuse

Rochester

Ontario

-1998-

Forward

Forward

Goal

Paul Gait

Duane Jacobs

Bob Watson

First Team			First Team		
Player	Position	Team	Player	Position	Team
Gary Gait	Forward	Baltimore	Gary Gait	Forward	Philadelphia
Kevin Finneran	Forward	Philadelphia	John Tavares	Forward	Buffalo
Mark Millon	Forward	New York	Jim Veltman	Forward	Buffalo
Darris Kilgour	Forward	Buffalo	Paul Gait	Forward	Rochester
John Tavares	Forward	Buffalo	Tom Marechek	Forward	Philadelphia
Dallas Eliuk	Goal	Philadelphia	Dallas Eliuk	Goal	Philadelphia
Second Team			Second Team		
Player	Position	Team	Player	Position	Team
Tom Marechek	Forward	Philadelphia	Tom Carmean	Forward	Boston
Jim Veltman	Forward	Ontario	Duane Jacobs	Forward	Rochester
Colin Doyle	Forward	Ontario	Kevin Finneran	Forward	Philadelphia

-1997- -1995-

Chris Bates

Chris Driscoll

Steve Dietrich

-1997-			-1995-		
First Team			First Team		
Player	Position	Team	Player	Position	Team
John Tavares	Forward	Buffalo	Gary Gait	Forward	Philadelphia
Paul Gait	Forward	Rochester	John Tavares	Forward	Buffalo
Gary Gait	Forward	Philadelphia	Paul Gait	Forward	Rochester
Tom Marechek	Forward	Philadelphia	Ted Dowling	Forward	Boston
Mark Millon	Forward	New York	Jim Veltman	Forward	Buffalo
Dallas Eliuk	Goal	Philadelphia	Dallas Eliuk	Goal	Philadelphia
Second Team			Second Team		
Player	Position	Team	Player	Position	Team
Duane Jacobs	Forward	Rochester	Tom Carmean	Forward	Boston
Tom Carmean	Forward	Boston	Tim Hormes	Forward	Baltimore
Bob Martino	Forward	Baltimore	Tom Marechek	Forward	Philadelphia
Darris Kilgour	Forward	Buffalo	Mark Millon	Forward	Baltimore
Jeff Klodzen	Forward	Baltimore	Bob Martino	Forward	Baltimore
Sal LoCascio	Goal	New York	Steve Dietrich	Goal	Rochester



League All-Pros

_	1	9	9	4-

-1992-

			1//2	
		First Team		
Position	Team	Player	Position	Team
Forward	Buffalo	Rick Sowell	Forward	Baltimore
Forward	Philadelphia	Paul Gait	Forward	Detroit
Forward	Philadelphia	Gary Gait	Forward	Detroit
Forward	Buffalo	John Tucker	Forward	Philadelphia
Forward	Boston	Dave Pietramala	Forward	Pittsburgh
Goal	Philadelphia	Sal LoCascio	Goal	New York
Position	Team	•	Position	Team
Forward	Detroit		Forward	Baltimore
Forward	Boston			Buffalo
Forward	Buffalo	Darris Kilgour	Forward	Buffalo
Forward	Philadelphia	Jim Veltman	Forward	Buffalo
Forward	Baltimore	John Nostrant	Forward	Philadelphia
Goal	New York	Dallas Eliuk	Goal	Philadelphia
doui	Hew fork			
			1001	
-1993-			-1991	
-1993-	-	First Team		
-1993-	Team	Player	Position	Team
-1993- Position Forward	Team Philadelphia	Player Rick Sowell	Position Forward	Team Baltimore
-1993- Position Forward Forward	Team Philadelphia Philadelphia	Player Rick Sowell Paul Gait	Position Forward Forward	Team Baltimore Detroit
-1993- Position Forward Forward Forward	Team Philadelphia Philadelphia Buffalo	Player Rick Sowell Paul Gait Gary Gait	Position Forward Forward Forward	Team Baltimore Detroit Detroit
-1993- Position Forward Forward Forward Forward	Team Philadelphia Philadelphia Buffalo Buffalo	Player Rick Sowell Paul Gait Gary Gait John Tucker	Position Forward Forward Forward Forward	Team Baltimore Detroit Detroit Philadelphia
-1993- Position Forward Forward Forward Forward Forward	Team Philadelphia Philadelphia Buffalo Buffalo Pittsburgh	Player Rick Sowell Paul Gait Gary Gait John Tucker John Conley	Position Forward Forward Forward Forward Forward	Team Baltimore Detroit Detroit Philadelphia Philadelphia
-1993- Position Forward Forward Forward Forward	Team Philadelphia Philadelphia Buffalo Buffalo	Player Rick Sowell Paul Gait Gary Gait John Tucker	Position Forward Forward Forward Forward	Team Baltimore Detroit Detroit Philadelphia
-1993- Position Forward Forward Forward Forward Forward	Team Philadelphia Philadelphia Buffalo Buffalo Pittsburgh	Player Rick Sowell Paul Gait Gary Gait John Tucker John Conley Ted Sawicki	Position Forward Forward Forward Forward Forward	Team Baltimore Detroit Detroit Philadelphia Philadelphia
-1993- Position Forward Forward Forward Forward Forward Goal	Team Philadelphia Philadelphia Buffalo Buffalo Pittsburgh Philadelphia	Player Rick Sowell Paul Gait Gary Gait John Tucker John Conley Ted Sawicki Second Team	Position Forward Forward Forward Forward Goal	Team Baltimore Detroit Detroit Philadelphia Philadelphia Detroit
-1993- Position Forward Forward Forward Forward Forward Forward Goal	Team Philadelphia Philadelphia Buffalo Buffalo Pittsburgh Philadelphia	Player Rick Sowell Paul Gait Gary Gait John Tucker John Conley Ted Sawicki Second Team Player	Position Forward Forward Forward Forward Goal	Team Baltimore Detroit Detroit Philadelphia Philadelphia Detroit
-1993- Position Forward Forward Forward Forward Goal Position Forward	Team Philadelphia Philadelphia Buffalo Buffalo Pittsburgh Philadelphia Team Baltimore	Player Rick Sowell Paul Gait Gary Gait John Tucker John Conley Ted Sawicki Second Team Player Butch Marino	Position Forward Forward Forward Forward Goal Position Forward	Team Baltimore Detroit Detroit Philadelphia Philadelphia Detroit Team Pittsburgh
-1993- Position Forward Forward Forward Forward Goal Position Forward Forward	Team Philadelphia Philadelphia Buffalo Buffalo Pittsburgh Philadelphia Team Baltimore Boston	Player Rick Sowell Paul Gait Gary Gait John Tucker John Conley Ted Sawicki Second Team Player Butch Marino Jeff Jackson	Position Forward Forward Forward Forward Goal Position Forward Forward	Team Baltimore Detroit Detroit Philadelphia Philadelphia Detroit Team Pittsburgh Baltimore
-1993- Position Forward Forward Forward Forward Goal Position Forward Forward Forward	Team Philadelphia Philadelphia Buffalo Buffalo Pittsburgh Philadelphia Team Baltimore Boston Philadelphia	Player Rick Sowell Paul Gait Gary Gait John Tucker John Conley Ted Sawicki Second Team Player Butch Marino Jeff Jackson Mike Cummings	Position Forward Forward Forward Goal Position Forward Forward Forward	Team Baltimore Detroit Detroit Philadelphia Philadelphia Detroit Team Pittsburgh Baltimore New York
-1993- Position Forward Forward Forward Goal Position Forward Forward Forward Forward Forward Forward	Team Philadelphia Philadelphia Buffalo Buffalo Pittsburgh Philadelphia Team Baltimore Boston Philadelphia Baltimore	Player Rick Sowell Paul Gait Gary Gait John Tucker John Conley Ted Sawicki Second Team Player Butch Marino Jeff Jackson Mike Cummings John Nostrant	Position Forward Forward Forward Goal Position Forward Forward Forward Forward	Team Baltimore Detroit Philadelphia Philadelphia Detroit Team Pittsburgh Baltimore New York Philadelphia
-1993- Position Forward Forward Forward Forward Goal Position Forward Forward Forward	Team Philadelphia Philadelphia Buffalo Buffalo Pittsburgh Philadelphia Team Baltimore Boston Philadelphia	Player Rick Sowell Paul Gait Gary Gait John Tucker John Conley Ted Sawicki Second Team Player Butch Marino Jeff Jackson Mike Cummings	Position Forward Forward Forward Goal Position Forward Forward Forward	Team Baltimore Detroit Detroit Philadelphia Philadelphia Detroit Team Pittsburgh Baltimore New York
	Forward Forward Forward Goal Position Forward Forward Forward Forward Forward Forward Forward	Forward Buffalo Forward Philadelphia Forward Buffalo Forward Buffalo Forward Boston Goal Philadelphia Position Team Forward Detroit Forward Boston Forward Buffalo Forward Buffalo Forward Philadelphia Forward Baltimore	Position Team Player Forward Buffalo Rick Sowell Forward Philadelphia Paul Gait Forward Philadelphia Gary Gait Forward Buffalo John Tucker Forward Boston Dave Pietramala Goal Philadelphia Sal LoCascio Second Team Position Team Player Forward Detroit Jeff Jackson Forward Boston Derek Keenan Forward Buffalo Darris Kilgour Forward Philadelphia Jim Veltman Forward Baltimore John Nostrant	Position Team Player Position Forward Buffalo Rick Sowell Forward Forward Philadelphia Paul Gait Forward Forward Philadelphia Gary Gait Forward Forward Buffalo John Tucker Forward Forward Boston Dave Pietramala Forward Goal Philadelphia Sal LoCascio Goal Second Team Position Team Player Position Forward Detroit Jeff Jackson Forward Forward Boston Derek Keenan Forward Forward Buffalo Darris Kilgour Forward Forward Philadelphia Jim Veltman Forward Forward Baltimore John Nostrant

League All-Pros

-1990-

First Team **Player** Position Team Forward **Rick Sowell Baltimore** Philadelphia John Tucker Forward **Brad Kotz** Forward Philadelphia Brian Nikula Forward Pittsburgh John Fay Forward **New England** Ryan Painter Forward **Ottawa** Ted Sawicki Goal Detroit

Second Team

Player Position Team **Toby Boucher** Forward **New England** Tim Welsh Forward **Baltimore Don Borges** Forward New York Forward Dave Pietramala Pittsburgh Ron Martinello Forward Detroit Dan O'Neill Goal **New England**





Merrick Thomson

Forward

-2010-

HISTORY AND RECORDS

All-Rookie Teams

-2005-

	-2010-			-2005-	
Player	Position	Team	Player	Position	Team
Stephan Leblanc	Forward	Toronto	Ryan Boyle	Forward	San Jose
Garrett Billings	Forward	Toronto	Delby Powless	Forward	Buffalo
Alex Gajic	Forward	Colorado	Andrew Burkholder	Forward	Philadelphia
Curtis Manning	Defense	Calgary	Rory Glaves	Defense	Anaheim
Matt Beers	Defense	Washington	Ryder Bateman	Forward	Minnesota
Chris Corbeil	Defense	Buffalo	Dan Finck	Forward	Philadelphia
	-2009-			-2004-	
Player	Position	Team	Player	Position	Team
Rhys Duch	Forward	San Jose	Taylor Wray	Defense	Calgary
Kevin Buchanan	Forward	Minnesota	Scott Evans	Forward	Rochester
Daryl Veltman	Forward	Boston	Craig Conn	Forward	Vancouver
Paul Rabil	Transition	San Jose	Ryan Ward	Forward	Philadelphia
Stephen Peyser	Defense	New York	AJ Shannon	Forward	Buffalo
Tyler Richards	Goalie	San Jose	Thomas Hajek	Defense	Philadelphia
	-2008-			-2003-	
Player	Position	Team	Player	Position	Team
Craig Point	Forward	Minnesota	Brian Langtry	Forward	Colorado
Tyler Codron	Transition	Portland	Marc Morley	Forward	New Jersey
Jordan Hall	Transition	New York	Lewis Ratcliff	Forward	Calgary
Bobby McBride	Transition	Chicago	Chris Schiller	Defender	Rochester
Jamie Rooney	Forward	Philadelphia	Cam Sedgwick	Forward	Vancouver

-2007-	-2002-

Aaron Wilson

Forward

Toronto

Player	Position	Team	Player	Position	Team
Ryan Benesch	Forward	Toronto	Mike Miron	Goal	Columbus
Geoff Snider	Transition	Philadelphia	Peter Morgan	Forward	Vancouver
Athan lannucci	Forward	Philadelphia	Gavin Prout	Forward	New York
Jamie Shewchuk	Forward	Colorado	Kasey Beirnes	Forward	Columbus
Bill McGlone	Forward	Chicago	Blaine Manning	Forward	Toronto
Nenad Gajic	Transition	Colorado	Ryan Painter	Forward	Ottawa

Philadelphia

-2006- -2001-

Player	Position	Team	Player	Position	Team
Brodie Merrill	Defense	Portland	Tracey Kelusky	Forward	Columbus
Sean Greenhalgh	Forward	Philadelphia	Kris Bryde	Forward	0ttawa
Dan Carey	Forward	Colorado	Jeff Ratcliffe	Forward	Philadelphia
Jeff Zywicki	Forward	San Jose	Marshall Abrams	Defense	Columbus
Shawn Evans	Forward	Rochester	Mike Regan	Forward	Albany
Luke Wiles	Forward	San Jose	Phil Wetherup	Goal	Buffalo



٠.	

2009

2009

2009



M	O	SΊ	Γ(G	O	Αl	LS	
	\sim	0,		9	<u> </u>			

Game:	10	Gary Gait	Baltimore (v. Toronto)	1-9-99
	10	Paul Gait	Philadelphia (@ Boston)	3-26-94
Season:	71	Athan lannucci	Philadelphia Wings	2008
	61	Gary Gait	Colorado Mammoth	2003
MOST ASSISTS				
Game:	13	Mark Steenhuis	Buffalo (v. Boston)	2-14-09
	11	Derek Malawsky	Rochester (v. Buffalo)	1-5-02

MOST POINTS

Season:

Game:	17	Mark Steenhuis	Buffalo (v. Boston)	2-14-09
	15	John Grant Jr.	Rochester (v. New York)	1-27-07
Season:	115 114	John Tavares	Buffalo Bandits	2001**

Josh Sanderson

Dan Dawson

Colin Doyle

74

74

COACHING RECORDS

Calgary Roughnecks

Boston Blazers

San Jose Stealth

REGULAR SEASON WINS

KEGULAK 31	LASON	VVIINO
Name	W	L
Darris Kilgour	98	60
Les Bartley	93	38
Paul Day	82	69
Chris Hall	61	49
Tony Resch	59	27
Ed Comeau	54	32
Bob Hamley	52	62
Terry Sanderson	51	49
Adam Mueller	45	51
Derek Keenan	45	51

POST SEASON WINS

I OSI SLASON	VVIIVO	
Name	W	L
Les Bartley	18	4
Darris Kilgour	11	9
Tony Resch	10	4
Ed Comeau	7	3
Chris Hall	7	4
Troy Cordingley	6	2
Dave Evans	6	2
Bob Hamley	5	3
Paul Day	5	8



^{*12-}game season **14-game season



Brodie Merrill

Portland

2007

196

HISTORY AND RECORDS

MELLING LEGISTER LEGISTER			A	ll-Time Single	-Season Rec	ords	
GOALS				PENALTY A			
Name	Team	Year	Goals	Name	Team	Year	Minutes
Athan lannucci	Philadelphia	2008	71	Rory Smith	Orlando	2010	104
Gary Gait	Colorado	2003	61	Geoff Snider	Philadelphia	2008	103
Gary Gait	Baltimore	1998	57	Brian Reese	Washington	2002	98
Gary Gait	Colorado	2004	55	Travis Hill	Minnesota	2008	86
Paul Gait	Washington	2002	54	Tony Millon	Syracuse	2000	84
John Grant Jr.	Rochester	2006	54	Scott Evans	Rochester	2010	79
Chris Gill	Vancouver	2002	53	Geoff Snider	Philadelphia	2010	79
John Grant Jr.	Rochester	2002	52	Cam Woods	Toronto	2008	78
Roy Colsey	New York	2001	51	Kyle Laverty	Rochester	2009	78
John Tavares	Buffalo	2001	51	Thomas Hajek	Philadelphia	2008	77
John Grant Jr.	Rochester	2007	51	Troy Bonterre	Arizona	2004	73
John Tavares	Buffalo	2009	51	Ryan Sharp	Minnesota	2008	72
Mark Steenhuis	Buffalo	2009	51	Rob Van Beek	Philadelphia	2006	72
ASSISTS				FACE-OFFS	WON		
Name	Team	Year	Assists	Name	Team	Year	FOW
Josh Sanderson	Calgary	2009	74	Peter Jacobs	Philadelphia	2005	318
Dan Dawson	Boston	2009	74	Geoff Snider	Philadelphia	2008	318
Colin Doyle	San Jose	2009	73	Geoff Snider	Philadelphia	2010	295
Josh Sanderson	Toronto	2005	71	Peter Jacobs	Philadelphia	2006	280
Josh Sanderson	Calgary	2010	70	Jamie Hanford	Colorado	2005	280
Colin Doyle	Toronto	2005	69	Jamie Hanford	Colorado	2007	275
Josh Sanderson	Toronto	2006	69	Jamie Hanford	Colorado	2003	271
Josh Sanderson	Albany	2002	68	Jamie Hanford	Colorado	2006	267
Gavin Prout	Colorado	2008	67	Jamison Koesterer	Washington	2010	265
Shawn Williams	Rochester	2009	67	Jamie Hanford	New York	2008	264
				Geoff Snider	Philadelphia	2009	260
POINTS	_			Stephen Hoar	Rochester	2007	240
Name	Team	Year	Points	CANTE			
John Tavares	Buffalo	2001	115	SAVES	_		
Paul Gait	Washington	2002	114	Name	Team	Year	Saves
Gary Gait	Washington	2002	112	Rob Blasdell	Albany	2002	644
Colin Doyle	Toronto	2005	111	Curtis Palidwor	Montreal	2002	639
Colin Doyle	San Jose	2009	111	Matt Vinc	New York	2009	609
John Grant Jr.	Rochester	2007	111	Matt Vinc	Orlando	2010	609
John Tavares	Buffalo	2003	107	Dallas Eliuk	Philadelphia	2003	608
Dan Dawson	Arizona	2007	107	Matt King	Calgary	2002	603
John Grant Jr. John Grant Jr.	Rochester	2002	105	Brandon Miller	Chicago Colorado	2007	602
John Grant Jr.	Rochester	2005	105	Gord Nash Nick Patterson		2005	601 598
LOOCE DAI	1.0				Minnesota	2008	
LOOSE BAI		V		Pat O'Toole Gord Nash	Rochester New York	2006 2003	598 597
Name	Team	Year	Loose Balls	dolu Nasii	New TOTK	2003	337
Geoff Snider	Philadelphia	2010	245	NOTE:			
Geoff Snider	Philadelphia	2008	244	1991	10-game season		
Jim Veltman	Toronto	2006	222	1992-95	8-game season		
Geoff Snider	Philadelphia	2009	220	1996-97	10-game season		
Brodie Merrill	Portland	2009	216	1998-2000	12-game season		
Brodie Merrill	Portland	2006	214	2000-2001	14-game season		
Brodie Merrill	Portland	2008	211	2000-2001 2001-Present	16-game season		
Jim Veltman	Toronto	2003	207	2001-1103CHU	10 gaine season		
Jim Veltman	Toronto	2002	203				
Bruce Codd	Montreal	2002	197				



Yearly Leaders

			icuity	Leauei	•						
GOAL	.S			POIN	JTS			PENA	ALTY MIN	UTE	S
1987	M. French	Phi	14	1987	J. Tucker	Phi	26	1987	Three tied with		
1988	M. Gold	Wsh	22	1988	J. Gold	Wsh	34	1988	F. Tashman	NJ	12
1989	B. Kotz	Phi	28	1989	B. Kotz	Phi	44	1989	J. Goldberg	NY	28
1990	B. Nikula	Pit	20	1990	T. Martinello	Det	34	1990	K. Forrester	Pit	28
1991	P. Gait	Det	47	1991	G. Gait	Det	68	1991	N. Doddridge	Det	39
1992	P. Gait	Det	33	1992	P. Gait	Det	53	1992	D. Kilgour	Buf	49
1993	J. Tavares	Buf	35	1993	J. Tavares	Buf	58	1993	P. Welsh	Bal	38
1994	P. Gait	Phi	31	1994	J. Tavares	Buf	47	1994	B. Kroneberger		25
1995	G. Gait	Phi	30	1995	G. Gait	Phi	48	1995	S. Govett	Phi	39
1996	G. Gait	Phi	43	1996	J. Tavares	Buf	81	1996	T. Phair	Buf	53
1997	G. Gait	Phi	40	1997	G. Gait	Phi	72	1997	T. Phair	Buf	58
1998	G. Gait	Bal	57	1998	G. Gait	Bal	85	1998	P. Coyle	0nt	48
1999	G. Gait	Bal	50	1999	G. Gait	Bal	82	1999	T. Millon	Syr	59
2000	T. Dowling	Alb	41	2000	G.Gait	Pit	83	2000	T. Millon	Syr	84
	T. Marechek	Phi	41		J. Tavares	Buf	83	2001	B.Reese	Was	98
2001	J. Tavares	Buf	51	2001	J. Tavares	Buf	115	2003	C. Zaph	Roc	59
2002	P. Gait	Was	54	2002	P. Gait	Was	114	2004	T. Bonterre	Arz	73
2003	G. Gait	Col	61	2003	J. Tavares	Buf	107	2005	J. Phillips	Cgy	69
2004	G. Gait	Col	55	2004	G. Gait	Col	93	2006	R. Van Beek	Phi	72
2005	J. Grant Jr.	Roc	49		J. Tavares	Buf	93	2007	S. Ditzell	Rock	68
2006	J. Grant Jr.	Roc	54	2005	C. Doyle	Tor	111	2008	G. Snider	Phi	103
2007	J. Grant Jr.	Roc	51	2006	J. Sanderson	Tor	98	2009	K. Laverty	Roc	78
2008	A. lannucci	Phi	71	2007	J. Grant Jr.	Roc	111	2010	R. Smith	ORL	104
2009	M. Steenhuis	Buf	51	2008	A. lannucci	Phi	100				
	J. Tavares	Buf	51	2009	C. Doyle	SJS	111	FACE	E-OFFS WO	NC	
2010	L. Ratcliff	Was	46	2010	J. Sanderson	CGY	104	1992	P. Talmo	Bos	108
								1993	P. Talmo	Bos	97
ASSIS	TS			LOO	SE BALLS			1994	B. Silcott	Buf	78
1987	J. Tucker	Phi	14	1992	J. Veltman	Buf	111	1995	P. Talmo	Bos	75
	J. Lamon	Wsh	14	1993	J. Veltman	Buf	102	1996	R. Tapp	Bos	121
1988	J. Gold	Wsh	14	1994	J. Veltman	Buf	130	1997	R. Tapp	Bos	141
1989	J. Tucker	Phi	24	1995	J. Veltman	Buf	91	1998	R. Tapp	Syr	209
1990	T. Martinello	Det	20	1996	J. Veltman	Buf	125	1999	R. Graham	Tor	144
1991	G. Gait	Det	36	1997	J. Tavares	Buf	104	2000	R. Klausner	Syr	174
1992	D. Keenan	Buf	23	1998	J. Veltman	0nt	194	2001	S. Fannell	Alb	215
	J. Veltman	Buf	23	1999	J. Veltman	Tor	166	2002	J. Hanford	NJ	232
1993	J. Tavares	Buf	23	2000	J. Veltman	Tor	164	2003	J. Hanford	Col	271
1994	J. Veltman	Buf	24	2001	J. Veltman	Tor	161	2004	C. Cercy	SI	212
1995	T. Carmean	Bos	27	2002	J. Veltman	Tor	203	2005	P. Jacobs	Phi	318
1996	J. Tavares	Buf	40	2003	J. Veltman	Tor	207	2006	P. Jacobs	Phi	280
1997	G. Gait	Phi	32	2004	J. Veltman	Tor	179	2007	J. Hanford	Col	275
1998	J. Veltman	Ont	40	2005	J. Veltman J. Veltman	Tor	193	2008	G. Snider G. Snider	Phi	318
1999 2000	J. Hiltz	Bal Buf	46 49	2006 2007		Tor Por	226 196	2009		Phi Phi	260 295
	J. Tavares	Buf		2007	B. Merrill	Phi	244	2010	G. Snider	riii	293
2001	J. Tavares J Sanderson		64		G. Snider						
2002 2003	J. Tavares	Alb Buf	68 58	2009 2010	G. Snider G. Snider	Phi Phi	220 245				
2003	J. Sanderson	SJ	61	2010	d. Silidei	FIII	243				
2004											
2005	J. Sanderson J. Sanderson	Tor Tor	71 69								
2006	J. Tavares	Buf	61								
2007	G. Prout	Col	67								
2008	D. Dawson	Bos	67 74								
2007	J. Sanderson	CGY	74 74								
2010	J. Salideisoli	CGV	74 70								

2010

J. Sanderson

CGY



Yearly Leaders

SAVES	5			POW	ER PLAY	GOA	LS	SHO	RT HANDI	ED G	OALS
1992	D. Eliuk	Phi	312	1998	D. Kilgour	Buf	16	1998	G. Gait	Bal	6
1993	S. LoCascio	NY	319	1999	J. Hiltz	Bal	15	1999	E. Fay	Syr	7
1994	S. LoCascio	NY	300	2000	R. Colsey	NY	13	2000	C. Gill	Tor	6
1995	S. Dietrich	Roc	322		T. Marechek	Phi	13		T. Dowling	Alb	6
1996	S. Dietrich	Roc	377	2001	J. Tavares	Buf	22	2001	P. Maddalena	Buf	5
1997	S. Dietrich	Roc	396		S. Williams	Buf	22	2002	S. Toll	Tor	7
1998	D. Eliuk	Phi	435	2002	R. Painter	0tt	19	2003	M. Steenhuis	Buf	6
1999	D. Eliuk	Phi	474	2003	B. Manning	Tor	17		B. Prepchuk	Col	6
2000	R. Blasdell	Alb	434	2004	B. Manning	Tor	19	2004	M. Steenhuis	Buf	5
2001	G. Nash	NY	571	2005	K. Hall	Min	19	2005	A. Wilson	Tor	4
2002	R. Blasdell	Alb	644	2006	C. Gill	Col	17		P. Maddalena	Arz	4
2003	D. Eliuk	Phi	608	2007	G. Rosyski	SJ	18	2006	C. Conn	Arz	5
2004	M. Miron	Ari	572	2008	M. McLellan	NY	19		C. Seller	Arz	5
2005	G. Nash	Col	601	2009	J. Zwyicki	SJS	17	2007	J. Grant Jr.	Roc	5
2006	P. O'Toole	Roc	598	2010	L. Ratcliff	Was	13		B. McGlone	Chi	5
2007	B. Miller	Chi	602						J. Moleski	Cal	5
2008	N. Patterson	Min	598					2008	J. Zywicki	SJ	7
2009	M. Vinc	NYT	609					2009	T. Kelusky	CGY	4
2010	M. Vinc	NYT	609						A. Watt	Min	4
								2010	Six tied with		3



2011 NLL Media Guide and Record Book • 96



All-Time Leaders

GOALS		LOOSE BALI	LS	SAVES	
Name	No.	Name	No.	Name	No.
John Tavares	692	Jim Veltman	2417	Pat O'Toole	6,464
Gary Gait	634	John Tavares	1941	Dallas Eliuk	6,356
John Grant	433	Steve Toll	1471	Bob Watson	5,941
Paul Gait	410	Pat McCready	1398	Steve Dietrich	5,514
Colin Doyle	406	Phil Sanderson	1169	Matt Disher	4,363
Tom Marechek	399	Gary Gait	1165	Gee Nash	4,328
Shawn Williams	373	Cam Woods	1121	Rob Blasdell	4,260
Chris Gill	338	Mark Steenhuis	1071	Curtis Palidwor	4,071
Ted Dowling	335	Brodie Merrill	1027	Anthony Cosmo	3,695
Josh Sanderson	326	Peter Jacobs	996	Matt Roik	3,118
2T2122A		PENAITY M	INHTES		

A331313		ILINALII M	INOILS
Name	No.	Name	No.
John Tavares	777	Kyle Laverty	534
Colin Doyle	643	Dan Ladouceur	428
Josh Sanderson	628	Pat McCready	414
Gary Gait	526	Cam Woods	387
Shawn Williams	520	Regy Thorpe	385
Jim Veltman	493	Thomas Hajek	379
Gavin Prout	481	Billy Dee Smith	375
John Grant	461	Pat Coyle	375
Blaine Manning	449	Neil Doddridge	362
Derek Malawsky	438	Patrick Merrill	351
		Andy Ogilvie	340

POINTS

1011115			
Name	No.	FACEOFF W	INS
John Tavares	1469	Name	No.
Gary Gait	1160	Jamie Hanford	2091
Colin Doyle	1049	Peter Jacobs	1774
Josh Sanderson	954	Stephen Hoar	1167
John Grant	894	Pat Jones	1163
Shawn Williams	893	Rodney Tapp	1118
Tom Marececk	773	Geoff Snider	1074
Gavin Prout	738	Paul Cantabene	982
Blaine Manning	719	Cory Bomberry	917
Paul Gait	712	Gordon Purdie	862
		Peter Lough	846



2010 - Toronto Rock (11) @ Washington Stealth (15)

Attendance: 8,609

MVP: Lewis Ratcliff, Washington (5 goals, 1 assist)

2009 - New York Titans (10) @ Calgary Roughnecks (12)

Attendance: 13,042

MVP: Josh Sanderson, Calgary (2 goals, 3 assists)

2008 - Portland LumberJax (13) @ Buffalo Bandits (14)

Attendance: 18,690

MVP: Mark Steenhuis (5 goals, 1 assist)

2007 - Rochester Knighthawks (13) @ Arizona Sting (11)

Attendance: 9,796

MVP: John Grant, Rochester (3 goals, 5 assists)

2006 - Colorado Mammoth (16) @ Buffalo Bandits (9)

Attendance: 16,104

MVP: Gavin Prout, Colorado (4 goals, 3 assists)

2005 - Toronto Rock (19) v. Arizona Sting (13)

Attendance: 19,432

MVP: Colin Doyle, Toronto (5 goals, 3 assists)

2004 - Calgary Roughnecks (14) v. Buffalo Bandits (11)

Attendance: 19,289

MVP: Curtis Palidwor, Calgary (41 saves)

2003 - Toronto Rock (8) @ Rochester Knighthawks (6)

Attendance: 11.051

MVP: Bob Watson, Toronto (40 saves)

2002 - Toronto Rock (13) @ Albany Attack (12)

Attendance: 9,289

MVP: Colin Dovle, Toronto (3 goals, 1 assist)

2001 - Philadelphia Wings (9) @ Toronto Rock (8)

Attendance: 19,409

MVP: Dallas Eliuk, Philadelphia (40 saves)

2000 - Toronto Rock (14) v. Rochester Knighthawks (13)

Attendance: 14,211

MVP: Dan Stroup, Toronto (5 goals)

1999 - Toronto Rock (13) v. Rochester Knighthawks (10)

Attendance: 15,691

MVP: Colin Doyle, Toronto (4 goals, 2 assists)

1998 - Philadelphia Wings (2) def. Baltimore Thunder (0)

(best-of-three series)

Game 1: Philadelphia (16) v. Baltimore (12)

Attendance: 9,860; MVP: Dallas Eliuk, Philadelphia (35 saves)

Game 2: Philadelphia (17) @ Baltimore (12)

Attendance: 3,137; MVP: Bill Miller, Philadelphia (3 goals, 2 assists)

*Dallas Eliuk named Series MVP

Championship Game History

1997 - Rochester Knighthawks (15) @ Buffalo Bandits (12)

Attendance: 18,055

MVP: Steve Dietrich, Rochester (54 saves)

1996 - Buffalo Bandits (15) v. Philadelphia Wings (10)

Attendance: 16,230

MVP: Pat O'Toole, Buffalo (40 saves)

1995 - Philadelphia Wings (15) v. Rochester Knighthawks (14) - OT

Attendance: 14,284

MVP: Gary Gait, Philadelphia (6 goals, 1 assist)

1994 - Philadelphia Wings (26) @ Buffalo Bandits (15)

Attendance: 16,284

MVP: Paul Gait, Philadelphia (8 goals, 3 assists)

1993 - Buffalo Bandits (13) v. Philadelphia Wings (12)

Attendance: 16,325

MVP: John Tavares, Buffalo (4 goals, 3 assists)

1992 - Buffalo Bandits (11) @ Philadelphia Wings (10) - OT

Attendance: 13,572

MVP: John Tavares, Buffalo (4 goals, 1 assist)

1991 - Detroit Turbos (14) @ Baltimore Thunder (12)

Attendance: 10,814

MVP: Gary Gait, Detroit (3 goals, 3 assists)

1990 - Philadelphia Wings (17) @ New England Blazers (7)

Attendance: 11,479

MVP: Brad Kotz, Philadelphia (3 goals, 4 assists)

1989 - Philadelphia Wings (11) v. New York Saints (10)

Attendance: 16,042

MVP: John Tucker, Philadelphia (1 goal, 4 assists)

1988 - New Jersey Saints (17) @ Washington Wave (16)

Attendance: 8,215

MVPs: Larry Quinn, New Jersey (32 saves) & Jeff Goldberg, New Jersey (4 goals)

1987 - Baltimore Thunder (11) @ Washington Wave (10)

Attendance: 7,019

MVP: Buzz Sheain, Baltimore (46 saves)



CHAMPIONSHIP GAME PLAYER RECORDS

 Category
 Player (record)
 Game

 Goals
 Paul Gait (8)
 PHI v. BUF, 1994

 Assists
 Kevin Finneran (8)
 PHI v. BUF, 1994

 Rhys Duch (8)
 TOR v. WAS, 2010

Points Paul Gait (11) PHI v. BUF, 1994
Rhys Duch (11) TOR v. WAS, 2010

Penalty Minutes Billy Dee Smith (19) COL v. BUF, 2006 Games Played Jim Veltman (10)

CHAMPIONSHIP GAME TEAM RECORDS

Category Team(s) - record Year Most Goals (single team) Philadelphia - 26 1994 Fewest Goals (single team) Rochester - 6 2003 Most Goals (combined) Philadelphia/Buffalo - 41 1994 Fewest Goals (combined) Toronto/Rochester - 14 2003 **Greatest Margin of Victory** Philadelphia def. Buffalo – 11 1994

Appearances Philadelphia – 9 1989, 90, 92-96, 98, 2001 Wins Philadelphia – 6 1989, 90, 94, 95, 98, 2001

OVERTIME GAMES

Teams (score) Year Buffalo (11) @ Philadelphia (10) 1992 Philadelphia (15) v. Rochester (14) 1995

CHAMPIONSHIP GAME CAREER RECORDS

Championship Goal	S	Championship Assists			
Player	Goals	Player	Assists		
Paul Gait	23	Kevin Finneran	26		
John Tavares	22	Jim Veltman	23		
Gary Gait	21	John Tavares	22		
Colin Doyle	14	Gary Gait	15		
Jim Veltman	12	Dan Dawson	15		

^{* - 2} games in 1998 NLL (best of 3) Championship Series

LEAGUE ALL-TIME ATTENDANCE RECORDS No. Home Score Visitor Score Venue Date 19,432 Toronto 19 Arizona 13 Air Canada Centre 5-14-05* 19,409 Toronto 8 Philadelphia 9 Air Canada Centre 4-27-01* Calgary 19,289 14 Buffalo 11 Pengrowth Saddledome 5-7-04* Air Canada Centre 19,059 Toronto 11 Columbus 8 3-31-01 First Union Center 18,911 Philadelphia 8 Pittsburah 14 2-26-00 18,821 Toronto 11 Rochester 13 Air Canada Centre 4-9-04 18,809 Toronto 14 Buffalo 11 Air Canada Centre 3-26-04 18,737 Calgary 15 Portland 12 Pengrowth Saddledome 3-8-08 18,690 Buffalo 16 New York 14 HSBC Arena 1-12-07 18,690 Buffalo 9 Rochester 12 HSBC Arena 1-11-08 18,690 Buffalo 14 Portland 13 HSBC Arena 5-17-08* 18,690 Buffalo 15 Philadelphia 11 HSBC Arena 1-03-09 Buffalo 25 Toronto 10 HSBC Arena 18,690 2-14-09 Buffalo 15 18,690 Minnesota 16 HSBC Arena 2-28-09 * - Championship Game



All-Star Game History

March 7, 2009

The Colorado Mammoth became the first team in league history to host an All-Star Game for a second time, having also hosted the event in 2004. The East Division defeated the West Division 27-21 in the second highest goal scoring All-Star Game in league history.

March 16, 2008

The East Division defeated the West Division 17-16 in overtime. It was the league's eighth All-Star Game and the third time the game went into overtime. Shawn Williams of the Rochester Knighthawks scored the game winner, as the game was held at Rexall Place in Edmonton and hosted by the Edmonton Rush.

March 10, 2007

The East Division defeated the West Division 20-16 in front of 12,856 fans at Rose Garden in Portland, Oregon, home of the Portland LumberJax. Buffalo transition player Mark Steenhuis scored five goals and added an assist en route to winning his second career All-Star Game MVP Award (won first in 2004). Gavin Prout led the West with eight points (3 goals, 5 assists) and home team representative Ryan Powell scored four goals in the game. The game marked the first professional sports All-Star Game ever hosted in the city of Portland.

February 25, 2006

The West Division defeated the East Division 14-13 in front of 15,924 fans at the Air Canada Centre, home of the Toronto Rock. The game aired on regional sports networks across the US and Canada. The East held a 13-9 lead in the fourth quarter, but Portland LumberJax goaltender Dallas Eliuk and the West defense held their opposition scoreless for the final 12 minutes of the game, as the rest of the West stars rallied for five consecutive goals to win the game. Calgary Roughnecks forward Lewis Ratcliff was named Game MVP, as he scored four goals, including the game-winner with 4.4 seconds remaining in regulation.

February 26, 2005

The East Division defeated the West Division 11-10 in overtime at Penngrowth Saddledome, home of the Calgary Roughnecks. In front of 11,511 fans at the Saddledome, and a live national television audience on NBC, the East trailed 9-7 heading into the fourth quarter, but scored three straight goals to take a 10-9 lead. Arizona's Dan Dawson fired back for the West scoring with less then three minutes remaining to tie the game and force overtime. In overtime, Buffalo Bandits veteran forward John Tavares scored the game-winning overtime goal at 1:15 into the extra period.

February 22, 2004

The East Division defeated the West Division by a score of 19-15 in front of 16,742 fans at Pepsi Center in Denver, home of the Colorado Mammoth. The Eastern Division All-Stars used a seven-goal run in the fourth quarter to pull away for a 19-15 victory over the Western Division All-Stars in front of a live television audience on Fox Sports Net. Buffalo Bandits forward Mark Steenhuis was named MVP, leading all scorers with six goals.

April 21, 2002

The North Division defeated the South Division by a score of 14-10 at the Mohegan Sun Arena in Uncasville, CT. The North reeled off seven straight goals late in the contest to overcome the South. The Toronto Rock's Steve Toll was named the game MVP. Toll scored three goals and added an assist.

February 20, 1999

Team Canada defeated Team USA, by a score of 25-24 in overtime in front of 9,070 fans at the Blue Cross Arena, in Rochester, NY. The All-Stars were placed into their respective teams by their Nationality.

April 20, 1991

The National Division defeated the American Division, by a score of 25-20, in front of 7,658 fans at the Spectrum in Philadelphia.



5-3

5-3

2-6

4-4

5-3

5-3

3-5

0-8

Year-by-Year Standings

6

6

11

12

10

10

5

2010 REGULAR SEASON								
East								
Team	W	L	GB	PCT	GF	GA	Home	Away
Orlando	11	5		.688	172	154	5-3	6-2
Toronto	9	7	2	.562	197	156	6-2	3-5
Buffalo	8	8	3	.500	169	170	4-4	4-4
Boston	8	8	3	.500	161	162	5-3	3-5
Rochester	7	9	4	.438	155	181	4-4	3-5
Philadelphia	5	11	6	.312	168	194	3-5	2-6
West								
Team	W	L	GB	PCT	GF	GA	Home	Away
Washington	11	5		.688	211	179	6-2	5-3

.625

.625

.312

.250

193

186

189

167

169

201

201

201

PLAYOFFS

Calgary

Edmonton

Minnesota

Colorado

ttendance
,205
,367

1

7

Washington d. Minnesota	14-10	Comcast Arena	3,268
Edmonton d. Calgary	11-7	Pengrowth Saddledome	10,388

Divisional Finals

2010 REGULAR SEASON

Opponents	Score	Arena	Attendance
Toronto d. Orlando	15-10	Amway Arena	4,651
Washington d. Edmonton	12-11 OT	Key Arena	4,242

Opponents	Score	Arena	Attendance
Washington d. Toronto	15-11	Comcast Arena	8,609



Year-by-Year Standings

AR SEAS	SON			•			
W	L	GB	PCT	GF	GA	Home	Away
10	6		.625	223	170	5-3	5-3
10	6		.625	181	168	4-4	6-2
10	6		.625	190	180	5-3	5-3
7	9	3	.438	169	197	6-2	1-7
7	9	3	.438	188	193	4-4	3-5
6	10	4	.375	194	218	3-5	3-5
W	L	GB	PCT	GF	GA	Home	Away
12	4		.750	206	167	5-3	7-1
9	7	3	.563	181	177	4-4	5-3
7	9	5	.438	200	185	5-3	2-6
7	9	5	.438	174	198	4-4	3-5
6	10	6	.375	141	197	2-6	4-4
5	11	7	.313	159	200	4-4	1-7
	W 10 10 7 7 6 W 12 9 7	10 6 10 6 10 6 7 9 7 9 6 10 W L 12 4 9 7 7 9 7 9 6 10	W L GB 10 6 10 6 10 6 10 6 7 9 3 7 9 3 6 10 4 W L GB 12 4 9 7 3 7 9 5 7 9 5 6 10 6	W L GB PCT 10 6625 10 6625 10 6625 7 9 3 .438 7 9 3 .438 6 10 4 .375 W L GB PCT 12 4750 9 7 3 .563 7 9 5 .438 7 9 5 .438 6 10 6 .375	W L GB PCT GF 10 6625 223 10 6625 181 10 6625 190 7 9 3 .438 169 7 9 3 .438 188 6 10 4 .375 194 W L GB PCT GF 12 4750 206 9 7 3 .563 181 7 9 5 .438 200 7 9 5 .438 174 6 10 6 .375 141	W L GB PCT GF GA 10 6 .625 223 170 10 6 .625 181 168 10 6 .625 190 180 7 9 3 .438 169 197 7 9 3 .438 188 193 6 10 4 .375 194 218 W L GB PCT GF GA 12 4 .750 206 167 9 7 3 .563 181 177 7 9 5 .438 200 185 7 9 5 .438 174 198 6 10 6 .375 141 197	W L GB PCT GF GA Home 10 6 .625 223 170 5-3 10 6 .625 181 168 4-4 10 6 .625 190 180 5-3 7 9 3 .438 169 197 6-2 7 9 3 .438 188 193 4-4 6 10 4 .375 194 218 3-5 W L GB PCT GF GA Home 12 4 .750 206 167 5-3 9 7 3 .563 181 177 4-4 7 9 5 .438 200 185 5-3 7 9 5 .438 174 198 4-4 6 10 6 .375 141<

PLAYOFFS Divisional Semifinals

Divisional Schillinas			
Opponents	Score	Arena	Attendance
New York d. Rochester	11-10	Madison Square Garden	4,878
San Jose d. Portland	20-16	Rose Garden	6,053
Buffalo d. Boston	11-8	HSBC Arena	13,343
Calgary d. Colorado	15-8	Pengrowth Saddledome	9,760

Divisional Finals

Opponents	Score	Arena	Attendance
New York d. Buffalo	9-3	Prudential Center	5,644
Calgary d. San Jose	17-5	Pengrowth Saddledome	9 639

Opponents	Score	Arena	Attendance
Calgary d. New York	12-10	Pengrowth Saddledome	13,042



Year-by-Year Standings

East								
Team	W	L	GB	PCT	GF	GA	Home	Away
Buffalo	10	6		.625	203	174	7-2	3-4
Minnesota	10	6		.625	199	196	6-2	4-4
New York	10	6		.625	197	186	5-1	5-5
Philadelphia	10	6		.625	225	220	7-1	3-5
Rochester	8	8	2	.500	197	171	4-4	4-4
Toronto	7	9	3	.438	172	174	4-5	3-4
Chicago	6	10	4	.375	176	212	3-5	3-5
West								
Team	W	L	GB	PCT	GF	GA	Home	Away
San Jose	12	4		.750	185	172	4-4	5-3
Colorado	9	7	3	.563	184	167	6-2	3-5
Calgary	9	7	3	.563	183	178	5-3	2-6
Portland	9	7	3	.563	179	194	3-5	3-5
Edmonton	6	10	6	.375	141	197	3-5	1-7

PLAYOFFS

Divisional	Semifinals

Opponents	Score	Arena	Attendance
Buffalo d. Philadelphia	14-12	HSBC Arena	9,344
New York d. Minnesota	11-8	Xcel Energy Center	11,088
Calgary d. Colorado	15-13	Pepsi Center	15,554
Portland d. San Jose	18-16	San Jose HP Pavilion	2,697

Divisional Finals

Opponents	Score	Arena	Attendance
Buffalo d. New York	19-12	HSBC Arena	11,012
Portland d. Calgary	16-12	Pengrowth Saddledome	9,327

Opponents	Score	Arena	Attendance
Buffalo d. Portland	14-13	HSBC Arena	18,690



Year-by-Year Standings

2007	REGI	ULAR	CFAC	INO
2007	LLU1	ULAN	OLA	

East								
Team	W	L	GB	PCT	GF	GA	Home	Away
Rochester	14	2		.875	249	194	8-0	6-2
Buffalo	10	6	4	.625	207	188	6-2	4-4
Minnesota	9	7	5	.563	200	207	4-4	5-3
Toronto	6	10	8	.375	187	183	3-5	3-5
Chicago	6	10	8	.375	176	191	4-4	2-6
Philadelphia	6	10	8	.375	178	186	4-4	2-6
New York	4	12	10	.250	195	233	3-5	1-7
West								
Team	W	L	GB	PCT	GF	GA	Home	Away
Colorado	12	4		.750	209	179	7-1	5-3
Calgary	9	7	3	.563	219	202	4-4	5-3
Arizona	9	7	3	.563	188	181	6-2	3-5
San Jose	9	7	3	.563	181	170	4-4	5-3
Edmonton	6	10	6	.375	160	189	4-4	2-6
Portland	4	12	8	.250	153	199	3-5	1-7

PLAYOFFS

Divisional Semifinals			
Opponents	Score	Arena	Attendance
Rochester d. Toronto	10-6	Blue Cross Arena	7,003
Buffalo d. Minnesota	14-8	HSBC Arena	9,003
Arizona d. Calgary	13-9	Pengrowth Saddledome	10.057
,		,	.,
San Jose d. Colorado	15-14	Pepsi Center	16,309
			/

Divisional Finals

Opponents	Score	Arena	Attendance
Rochester d. Buffalo	14-13	Blue Cross Arena	8,558
Arizona d. San Jose	9-7	Jobing.com Arena	6.924

Opponents	Score	Arena	Attendance
Rochester d. Arizona	13-11	Jobing.com Arena	9.796



Year-by-Year Standings

East								
Team	W	L	GB	PCT	GF	GA	Home	Away
Buffalo	11	5		.688	193	167	6-2	5-3
Rochester	9	7	2	.563	196	180	6-2	3-5
Toronto	8	8	3	.500	182	179	5-3	3-5
Minnesota	8	8	3	.500	158	171	3-5	5-3
Philadelphia	8	8	3	.500	184	184	5-3	3-5
West								
Team	W	L	GB	PCT	GF	GA	Home	Away
Portland	11	5		.688	188	177	5-3	6-2
Colorado	10	6	1	.625	200	172	6-2	4-4
Calgary	9	7	2	.563	183	178	4-4	5-3
Arizona	8	8	3	.500	198	199	4-4	4-4
San Jose	5	11	6	.313	151	174	3-5	2-6
Edmonton	1	15	10	.063	150	202	0-8	1-7

PLAYOFFS

D: : : 1	
Divisional	Semifinals

Opponents	Score	Arena	Attendance
Buffalo d. Minnesota	11-10	HSBC Arena	8,110
Rochester d. Toronto	16-8	Blue Cross Arena	7,295
A	44.44	D 6 1	40.042

Arizona d. Portland 14-11 Rose Garden 10,843 Colorado d. Calqary 18-17 (OT) Pepsi Center 13,426

Divisional Finals

Opponents	Score	Arena	Attendance
Buffalo d. Rochester	15-10	HSBC Arena	10,897
Colorado d. Arizona	13-12	Pepsi Center	12,537

Opponents	Score	Arena	Attendance
Colorado d. Buffalo	16-9	HSBC Arena	16,109



Year-by-Year Standings

2005	REGU	II A D	CEA	IMOS
2003	NUU	JLAN	SEA	SOIN

East								
Team	W	L	PCT	GB	GF	GA	Home	Away
Toronto	12	4	.750		227	190	6-2	6-2
Buffalo	11	5	.688	1	217	183	5-3	6-2
Rochester	10	6	.625	2	193	179	5-3	5-3
Philadelphia	6	10	.375	6	213	218	3-5	3-5
Minnesota	5	11	.313	7	188	231	2-6	3-5
West								
Team	W	L	PCT	GB	GF	GA	Home	Away
Calgary	10	6	.625		216	208	6-2	4-4
Arizona	9	7	.563	1	209	209	5-3	4-4
Colorado	8	8	.500	2	201	182	5-3	3-5
Anaheim	5	11	.313	5	175	212	2-6	3-5
San Jose	4	12	250	6	170	197	2-6	2-6

PLAYOFFS

Divicional	Semifinal	c
וטוטוטועוע	Sciiiiiiiai	3

Opponents	Score	Arena	Attendance
Arizona d. Colorado	16-13	Glendale Arena	5,549
Rochester d. Buffalo	19-14	HSBC Arena	10,014

Divisional Finals

Opponents	Score	Arena	Attendance
Toronto d. Rochester	12-10	Air Canada Centre	17,289
Arizona d. Calgary	19-15	Pengrowth Saddledome	11,468

CHAMPIONSHIP GAME

Opponents	Score	Arena	Attendance
Toronto d. Arizona	19-13	Air Canada Centre	19.432



Year-by-Year Standings

East								
Team	W	L	PCT	GB	GF	GA	Home	Away
Toronto	10	6	.625		202	176	5-3	5-3
Rochester	8	8	.500	2	173	186	6-2	2-6
Buffalo	8	8	.500	2	205	198	4-4	4-4
Philadelphia	7	9	.438	3	192	198	3-5	4-4
West								
Team	W	L	PCT	GB	GF	GA	Home	Away
Colorado	13	3	.813		223	173	7-1	6-2
San Jose	11	5	.688	2	204	201	7-1	4-4
Calgary	10	6	.667	3	214	187	4-4	6-2
Arizona	7	9	.438	6	200	208	6-2	1-7
Vancouver	5	11	.313	8	183	213	3-5	2-6
Anaheim	1	15	.063	12	171	227	1-7	0-8

PLAYOFFS

Divisional	Semifinals

Opponents	Score	Arena	Attendance
Buffalo d. Rochester	13-9	Blue Cross Arena	7,029
Calgary d. San Jose	15-14	HP Pavilion	4,874

Divisional Finals

Opponents	Score	Arena	Attendance
Calgary d. Colorado	13-11	Pepsi Center	14,283
Buffalo d. Toronto	19-10	Air Canada Centre	14,618

CHAMPIONSHIP GAME

Opponents	Score	Arena	Attendance
Calgary d. Buffalo	14-11	Pengrowth Saddledome	19,289



Year-by-Year Standings

2003 REGUL	AR SEAS	SON						
North								
Team	W	L	PCT	GB	GF	GA	Home	Away
Toronto	11	5	.688		195	164	6-2	5-3
Calgary	9	7	.562	2	209	207	6-2	3-5
Vancouver	9	7	.562	2	208	196	5-3	4-4
Ottawa	4	12	.250	7	174	214	3-5	1-7
Central								
Team	W	L	PCT	GB	GF	GA	Home	Away
Rochester	12	4	.750		214	173	6-2	6-2
Buffalo	12	4	.750		231	188	8-0	4-4
Albany	8	8	.500	4	198	191	4-4	4-4
Columbus	8	8	.500	4	184	203	4-4	4-4
East								
Team	W	L	PCT	GB	GF	GA	Home	Away
Colorado	9	7	.562		226	223	6-2	3-5
Philadelphia	8	8	.500	1	203	209	6-2	2-6
New Jersey	3	13	.188	6	187	220	2-6	1-7

6

198

239

3-5

0-8

PLAYOFFS

New York

Divisional	Camaignala
DIVISIONAL	Semifinals

OpponentsScoreArenaAttendanceBuffalo d.Calgary16-9HSBC Arena6,761Colorado d. Vancouver15-12Pepsi Center17,129

.188

13

3

Divisional Finals

OpponentsScoreArenaAttendanceToronto d. Colorado15-11Air Canada Centre16,733Rochester d. Buffalo16-13Blue Cross Arena8.834

CHAMPIONSHIP GAME

 Opponents
 Score
 Arena
 Attendance

 Toronto d. Rochester
 8-6
 Blue Cross Arena
 11,051



Year-by-Year Standings

2002 REGULA	R SEAS	SON						
North								
Team	W	L	PCT	GB	GF	GA	Home	Away
Toronto	11	5	.688		223	176	8-0	3-5
Vancouver	10	6	.625	1	236	191	6-2	4-4
Calgary	4	12	.250	7	224	264	2-6	2-6
Ottawa	4	12	.250	7	202	245	1-7	3-5
Central								
Team	W	L	PCT	GB	GF	GA	Home	Away
Albany	14	2	.875		250	194	7-1	7-1
Rochester	13	3	.813	1	258	200	8-0	5-3
Buffalo	8	8	.500	6	208	212	4-4	4-4
Montreal	8	8	.500	6	236	225	4-4	4-4
Columbus	5	11	.313	9	198	230	2-6	3-5
East								
Team	W	L	PCT	GB	GF	GA	Home	Away
Washington	9	7	.563		253	233	6-2	3-5
Philadelphia	8	8	.500	1	222	237	6-2	2-6
New Jersey	5	11	.313	4	178	232	2-6	3-5
New York	5	11	.313	4	200	249	3-5	2-6
PLAYOFFS								
Divisional Semifinals								
Opponents		Score		Arena			Attendance	e
Washington d. Philade	lphia	12-11		First Un	ion Center		10,041	
Rochester d. Vancouver		11-10 (0	OT)	Blue Cro	oss Arena		8,266	

Divisional Finals

Opponents	Score	Arena	Attendance
Toronto d. Washington	12-11 (OT)	Air Canada Centre	14,442
Albany d. Rochester	14-10	Pepsi Arena	5,074

Opponents	Score	Arena	Attendance
Toronto d. Albany	13-12	Pepsi Arena	9,289



Year-by-Year Standings

2001 REGUI	AR SEAS	SON						
Team	W	L	PCT	GB	GF	GA	Home	Away
Toronto	11	3	.786		168	125	6-1	5-2
Philadelphia	10	4	.714	1	205	177	6-1	4-3
Rochester	10	4	.714	1	198	159	6-1	4-3
Washington	9	5	.643	2	226	204	4-3	5-2
Buffalo	8	6	.571	3	248	218	4-3	4-3
New York	6	8	.429	5	179	181	3-4	3-4
Albany	5	9	.357	6	152	169	3-4	2-5
Columbus	3	11	.214	8	134	201	1-6	2-5
Ottawa	1	13	.071	10	144	220	0-7	1-6

PLAYOFFS

Opponents	Score	Arena	Attendance
Philadelphia d. Ro	chester 12-11	First Union Center	10,259
Toronto d. Washin	gton 10-9	Air Canada Centre	14,442

CHAMPIONSHIP GAME

Opponents	Score	Arena	Attendance
Philadelphia d. Toronto	9-8	Air Canada Centre	19,409

2000 REGULAR SEASON

Team	W	L	PCT	GB	GF	GA	Home	Away
Toronto	9	3	.750		162	130	5-1	4-2
Buffalo	8	4	.667	1	202	194	5-1	3-3
Rochester	8	4	.667	1	187	149	5-1	3-3
Philadelphia	7	5	.583	2	172	165	4-2	3-3
Albany	6	6	.500	3	169	160	4-2	2-4
Pittsburgh	6	6	.500	3	184	164	4-2	2-4
New York	3	9	.250	6	152	194	2-4	1-5
Syracuse	1	11	083	8	135	207	1-5	0-6

PLAYOFFS

Opponents	Score	Arena	Attendance
Toronto d. Philadelphia	14-10	Maple Leaf Gardens	10,561
Rochester d. Buffalo	15-11	HSBC Arena	7,873

Opponents	Score	Arena	Attendance
Toronto d. Rochester	14-13	Maple Leaf Gardens	14,211



Year-by-Year Standings

1999	REGU	JLAR	SEASON

Team	W	L	PCT	GB	GF	GA	Home	Away
Toronto	9	3	.750		157	139	6-0	3-3
Baltimore	8	4	.667	1	211	175	5-1	3-3
Rochester	8	4	.667	1	169	160	4-2	4-2
Philadelphia	5	7	.417	4	153	153	4-2	1-5
New York	5	7	.417	4	149	156	2-4	3-3
Buffalo	4	8	.333	5	158	177	1-5	3-3
Syracuse	3	9	.250	6	161	198	3-3	0-6

PLAYOFFS

Opponents	Score	Arena	Attendance
Toronto d. Philadelphia	13-2	Maple Leaf Gardens	12,026
Rochester d. Baltimore	14-12	Baltimore Arena	6,325

CHAMPIONSHIP GAME

Opponents	Score	Arena	Attendance
Toronto d. Rochester	13-10	Maple Leaf Gardens	15,691

1998 REGULAR SEASON

Team	W	L	PCT	GB	GF	GA	Home	Away
Philadelphia	9	3	.750		166	148	3-3	6-0
Baltimore	8	4	.667	1	184	160	4-2	4-2
Rochester	6	6	.500	3	168	159	3-3	3-3
Buffalo	6	6	.500	3	166	171	4-2	2-4
Ontario	6	6	.500	3	165	157	4-2	2-4
New York	5	7	.417	4	167	165	3-3	2-4
Syracuse	2	10	.167	7	163	219	2-4	0-6

PLAYOFFS

Opponents	Score	Arena	Attendance
Philadelphia d. Buffalo	17-12	CoreStates Center	9,795
Baltimore d. Rochester	15-14	Baltimore Arena	3,427

CHAMPIONSHIP SERIES (BEST OF 3)

Opponents	Score	Arena	Attendance
Philadelphia d. Baltim	ore 16-12	CoreStates Center	9,860
Philadelphia d. Baltim	ore 17-12	Baltimore Arena	3,137



Year-by-Year Standings

1	997	DEC	111 /	AD '	CE V	SON
1	///	VL O	$\mathbf{U} \mathbf{L} \mathbf{L}$	\mathbf{n}	JLA	SOIN

-,,,								
Team	W	L	PCT	GB	GF	GA	Home	Away
Philadelphia	7	3	.700		137	115	3-2	4-1
New York	6	4	.600	1	134	127	4-1	2-3
Buffalo	6	4	.600	1	158	153	3-2	3-2
Rochester	5	5	.500	2	156	136	2-3	3-2
Boston	4	6	.400	3	120	135	3-2	1-4
Baltimore	2	8	.200	5	125	165	1-4	1-4

PLAYOFFS

Opponents	Score	Arena	Attendance
Rochester d. Philadel	phia 15-13	CoreStates Center	9,372
Buffalo d. New York	19-10	Marine Midland Arena	12,115

CHAMPIONSHIP GAME

Opponents	Score	Arena	Attendance
Rochester d. Buffalo	15-12	Marine Midland Arena	18,055

1996 REGULAR SEASON

1//UILGOL	LIC OLI U	0014						
Team	W	L	PCT	GB	GF	GA	Home	Away
Buffalo	8	2	.800		172	127	3-2	5-0
Philadelphia	8	2	.800		165	114	4-1	4-1
Boston	6	4	.600	2	146	113	4-1	2-3
Rochester	6	4	.600	2	148	137	4-1	2-3
Baltimore	4	6	.400	4	144	163	3-2	1-4
New York	3	7	.300	5	125	144	2-3	1-4
Charlotte	0	10	.000	8	85	186	0-5	0-5

PLAYOFFS

Opponents	Score	Arena	Attendance
Buffalo d. Rochester	18-10	Memorial Auditorium	14,435
Philadelphia d. Boston	10-8	Spectrum	12,092

Opponents	Score	Arena	Attendance
Buffalo d. Philadelphia	15-10	Memorial Auditorium	16,230



Year-by-Year Standings

1//3 KLGUL	AICSLA	JOIN						
Team	W	L	PCT	GB	GF	GA	Home	Away
Philadelphia	7	1	.875		115	94	4-0	3-1
Boston	5	3	.625	2	93	91	2-2	3-1
Rochester	4	4	.500	3	97	94	3-1	1-3
Buffalo	3	5	.375	4	109	108	2-2	1-3
Baltimore	3	5	.375	4	98	117	2-2	1-3
New York	2	6	.250	5	83	93	1-3	1-3

PLAYOFFS

Opponents	Score	Arena	Attendance
Philadelphia d. Buffalo	19-16	Memorial Auditorium	10,557
Rochester d. Boston	10-8	War Memorial	7,024

CHAMPIONSHIP GAME

Opponents	Score	Arena	Attendance
Philadelphia d. Roch	ester 15-14 (OT)	Spectrum	14,824

1994 REGULAR SEASON

National Division

Team	W	L	PCT	GB	GF	GA	Home	Away
Buffalo	6	2	.714		121	99	3-1	3-1
Detroit	5	3	.625	1	94	95	3-1	2-2
Boston	4	4	.500	2	93	91	1-3	3-1
American Division								
Team	W	L	PCT	GB	GF	GA	Home	Away
Philadelphia	6	2	.714		127	89	4-0	2-2
New York	2	6	.250	4	81	102	2-2	0-4
Raltimore	1	7	125	5	93	133	1-3	0-4

PLAYOFFS

Opponents	Score	Arena	Attendance
Buffalo d. Detroit	16-10	Memorial Auditorium	15,836
Philadelphia d. New Yorl	k 17-7	Spectrum	10,794

Opponents	Score	Arena	Attendance
Philadelphia d. Buffalo	26-15	Memorial Auditorium	16,284



Year-by-Year Standings

1993	REGU	II A D	CEA	SONI
1//3	NLOI	JLAIN	$OL\Gamma$	N LOCI

National Division								
Team	W	L	PCT	GB	GF	GA	Home	Away
Buffalo	8	0	1.000		143	108	4-0	4-0
Detroit	3	5	.375	5	109	122	2-2	1-3
Boston	2	6	.250	6	93	108	2-2	0-4
Pittsburgh	1	7	.125	7	97	108	1-3	0-4
American Division								
Team	W	L	PCT	GB	GF	GA	Home	Away
Philadelphia	7	1	.875		121	86	4-0	3-1
New York	5	3	.625	2	88	89	3-1	2-2
Baltimore	2	6	.250	5	122	147	1-3	1-3

PLAYOFFS

Opponents	Score	Arena	Attendance
Boston d. Detroit	18-5	Boston Garden	3,182
New York d. Baltimore	10-9	Nassau Coliseum	5,877

Divisional Finals

Opponents	Score	Arena	Attendance
Buffalo d. Boston	12-10	Memorial Auditorium	16,325
Philadelphia d. New York	< 17-9	Spectrum	13,380

Opponents	Score	Arena	Attendance
Buffalo d. Philadelphia	13-12	Memorial Auditorium	16,325



Year-by-Year Standings

National Division								
Team	W	L	PCT	GB	GF	GA	Home	Away
Detroit	6	2	.750		140	107	2-2	4-0
Buffalo	5	3	.625	1	161	125	2-2	3-1
Boston	3	5	.375	3	101	116	2-2	1-3
Pittsburgh	3	5	.375	3	97	121	2-2	1-3
American Division								
Team	W	L	PCT	GB	GF	GA	Home	Away
New York	5	3	.625		104	101	3-1	2-2
Philadelphia	3	5	.375	2	106	109	1-3	2-2
Baltimore	3	5	.375	2	117	147	2-2	1-3

PLAYOFFS

Divisiona	l Semifinal

Opponents	Score	Arena	Attendance
Buffalo d. Boston	22-16	Memorial Auditorium	15,603
Philadelphia d. Baltim	ore 14-12	Spectrum	10,185

Divisional Final

Opponents	Score	Arena	Attendance
Buffalo d. Detroit	19-16	Joe Louis Arena	4,136
Philadelphia d. New York	8-6	Nassau Coliseum	9,678

CHAMPIONSHIP GAME

Opponents	Score	Arena	Attendance
Buffalo d. Philadelphia	11-10 (OT)	Spectrum	13,572

1991 REGULAR SEASON

National Division								
Team	W	L	PCT	GB	GF	GA	Home	Away
Detroit	8	2	.800		184	136	4-1	4-1
Pittsburgh	3	7	.300	5	125	158	1-4	2-3
New England	3	7	.300	5	109	136	2-3	1-4
American Division								
Team	W	L	PCT	GB	GF	GA	Home	Away
Baltimore	6	4	.600		156	157	3-2	3-2
New York	5	5	.500	1	146	131	3-2	2-3
Philadelphia	5	5	.500	1	129	131	3-2	2-3

Opponents	Score	Arena	Attendance
Detroit d. Baltimore	14-12	Baltimore Arena	10,814



Year-by-Year Standings

1990	REGUI	AR SI	FASON
1//0	\mathcal{L}	_/ \I\ \J	

-,,,,,,,,,,,,,,,,,,,,,,,,,,,,,,,,,,,,,,								
Team	W	L	PCT	GB	GF	GA	Home	Away
New England	6	2	.750		98	80	3-1	3-1
Philadelphia	6	2	.750		89	82	3-1	3-1
New York	4	4	.500	2	77	78	1-3	3-1
Baltimore	4	4	.500	2	96	95	2-2	2-2
Pittsburgh	3	5	.375	3	86	86	2-2	1-3
Detroit	1	7	.125	5	89	111	1-3	0-4

PLAYOFFS

Opponents	Score	Arena	Attendance
Philadelphia d. New York	9-8	Spectrum	13,552

CHAMPIONSHIP GAME

Opponents	Score	Arena	Attendance
Phil. d. New England	17-7	Worcester Centrum	11,479

1989 REGULAR SEASON

Team	W	L	PCT	GB	GF	GA	Home	Away
Philadelphia	6	2	.750		122	96	4-0	2-2
Detroit	6	2	.750		104	87	3-1	3-1
New York	6	2	.750		103	87	2-2	4-0
Baltimore	4	4	.500	2	99	96	1-3	3-1
New England	1	7	.125	5	70	110	0-4	1-3
Washington	1	7	.125	5	80	102	0-4	1-3

PLAYOFFS

Opponents	Score	Arena	Attendance
New York d. Detroit	9-8 (20T)	Joe Louis Arena	8,319
Philadelphia Receives	s Bye		

Opponents	Score	Arena	Attendance
Philadelphia d New York	11-10	Spectrum	16 042



Year-by-Year Standings

- /								
Team	W	L	PCT	GB	GF	GA	Home	Away
Washington	6	2	.750		121	119	4-0	2-2
New Jersey	5	3	.625	1	127	112	3-1	2-2
Philadelphia	3	5	.375	3	97	90	2-2	1-3
Baltimore	2	6	.250	4	98	122	2-2	0-4

PLAYOFFS

Opponents	Score	Arena	Attendance
New Jersey d. Philadelphia	12-10	Meadowlands Arena	4,118
Washington Receives Bye			

CHAMPIONSHIP GAME

Opponents	Score	Arena	Attendance
New Jersey d. Washington	17-16	Capital Centre	8,215

1987 REGULAR SEASON

Team	W	L	PCT	GB	GF	GA	Home	Away
New Jersey	5	1	.833		88	75	3-0	2-1
Philadelphia	3	3	.500	2	86	82	2-1	1-2
Washington	2	4	.333	3	83	97	1-2	1-2
Baltimore	2	4	.333	3	79	82	1-2	1-2

PLAYOFFS

Opponents	Score	Arena	Attendance
Baltimore d. New Jersey	14-9	Meadowlands Arena	9,015
Washington d. Philadelphia	20-15	Spectrum	8,027

Opponents	Score	Arena	Attendance
Baltimore d. Washington	11-10	Capital Center	7,019



2010 FIRST ROUND

	0 1 11 10 1 10 01 11	_	
No.	Team	Player	From
1	Rochester Knighthawks	Cody Jamieson	Syracuse University
2	Boston Blazers	Kyle Rubisch	Dowling College
3	Calgary Roughnecks	Curtis Dickson	Univ. of Delaware
4	Minnesota Swarm	Andrew Suitor	R.I.T.
5	Rochester Knighthawks	Jarrett Davis	Bellarmine Univ.
6	Calgary Roughnecks	Dan MacRae	R.I.T.
7	Boston Blazers	David Brock	Albany
8	Calgary Roughnecks	Brandon Ivey	Orangeville, ON
9	Buffalo Bandits	Travis Irving	New Westminster, BC
10	Rochester Knighthawks	Rvan McClelland	Colgate University

2009 FIRST ROUND

No.	Team	Player	From
1	Rochester Knighthawks	Sid Smith	Syracuse University
2	Rochester Knighthawks	Ilija Gajic	Denver University
3	Minnesota Swarm	Zach Greer	Bryant University
4	Colorado Mammoth	Cliff Smith	Denver University
5	Colorado Mammoth	Alex Gajic	Denver University
6	Toronto Rock	Garrett Billings	Univ. of Virginia
7	Toronto Rock	Joel Dalgarno	Ohio State Univ.
8	Boston Blazers	Max Seibald	Cornell University
9	Edmonton Rush	Corey Small	Univ. of Albany
10	Buffalo Bandits	Kyle Clancy	Peterborough, ON
11	Toronto Rock	Stephen LeBlanc	Queens University
12	Edmonton Rush	Scott Tinning	Brampton, ON

2008 FIRST ROUND

		-	
No.	Team	Player	From
1	Boston Blazers	Daryl Veltman	Hobart College
2	San Jose Stealth	Paul Rabil	Johns Hopkins
3	San Jose Stealth	Rhys Duch	Stony Brook
4	Edmonton Rush	Jamie Floris	Bellarmine
5	San Jose Stealth	Kevin Huntley	Johns Hopkins
6	Calgary Roughnecks	Curtis Manning	Simon Fraser
7	Colorado Mammoth	Matt Danowski	Duke
8	Minnesota Swarm	Andrew Watt	Robert Morris
9	Philadelphia Wings	Sean Thomson	Bellarmine
10	Edmonton Rush	Ryan Campbell	Dowling College
11	Minnesota Swarm	Kevin Buchana	Ohio State
12	Portland Lumberjax	Tim Campeau	N.D. de Namur
13	Minnesota Swarm	Joe Cinosky	Maryland

First Round Draft History

2007 FIRST ROUND

IVO.	lealli	riayei	LIOIII
1	New York Titans	Jordan Hall	Delaware
2	Philadelphia Wings	Merrick Thomson	Albany
3	Boston Blazers	Craig Point	Onondaga C.C.
4	Calgary Roughnecks	Dane Dobbie	Burnaby, BC
5	San Jose Stealth	Frank Resetarits	Albany
6	Portland Lumberjax	Tyler Codron	Port Coquitlam, BC
7	San Jose Stealth	Tom Johnson	Bellarmine
8	Rochester Knighthawks	Matt MacLeod	Orangeville, ON
9	Minnesota Swarm	Justin Norbraten	Bellarmine
10	Calgary Roughnecks	Peter McFeteridge	Burnaby, BC
11	Boston Blazers	Matt Lyons	Orangeville, ON
12	Chicago Shamrox	Kevin Ross	Canisius College
13	New York Titans	Mitch Belisle	Cornell University

Rochester Knighthawks Andrew Potter St. Catharines, ON

2006 FIRST ROUND

No.	leam	Player	From
1	San Jose Stealth	Ryan Benesch	Kitchener, ON
2	San Jose Stealth	Kyle Sorensen	Bellarmine
3	Buffalo Bandits	Brett Bucktooth	Syracuse University
4	Philadelphia Wings	Geoff Snider	Denver
5	PhiladelphiaWings	lan Llord	St. Catharines, ON
6	Arizona Sting	Mike Grimes	Peterborough, ON
7	San Jose Stealth	Paul Dawson	Brampton, ON
8	Philadelphia Wings	Athan lanucci	Hofstra University
9	Calgary Roughnecks	Kyle Wailes	Brown University
10	Rochester Knighthawks	Jack Reid	UMass
11	New York Titans	Brendan Mundorf	UMBC
12	Chicago Shamrox	Josh Wasson	Hartford
13	Colorado Mammoth	Gary Bining	Ohio State

2005 FIRST ROUND

1	PortlandLumberJax	Brodie Merrill	Georgetown
2	Rochester Knighthawks	Shawn Evans	Bellarmine
3	Philadelphia Wings	Sean Greenhalgh	Cornell University
4	Philadelphia Wings	Luke Wiles	Delaware
5	Arizona Sting	Matt Brown	Denver
6	San Jose Stealth	Matt Vinc	Canisius College
7	Colorado Mammoth	Dan Carey	Canisius College
8	San Jose Stealth	Jeff Zywicki	UMass
9	Philadelphia Wings	Chad Thompson	Orillia, ON
10	Buffalo Bandits	Jeff Shattler	Brampton, ON
11	San Jose Stealth	Ed Brown	Middlebury College

Plaver

From





No.	Team	Player	From
1	Buffalo Bandits	Delby Powless	Rutgers University
2	Vancouver Ravens	Rory Glaves	Hartford University
3	San Jose Stealth	Ryan Boyle	Princeton
4	Arizona Sting	Darren Halls	Orangeville, ON
5	Philadelphia Wings	Rob Van Beek	Port Coquitlam, BC
6	Minnesota Swarm	Ryder Bateman	Victoria, BC
7	Vancouver Ravens	Chris McKay	Victoria, BC
8	Rochester Knighthawks	Mike Morrison	Brooklin, ON
9	Calgary Roughnecks	Matt Morehouse	Surrey, BC

2003 NLL FIRST ROUND

JIVLE IIIGI ICC	OIVE	
Team	Player	From
Vancouver Ravens	Mark Miyashita	Canisus College
Calgary Roughnecks	Taylor Wray	Duke University
Philadelphia Wings	Ryan Ward	Butler University
Vancouver Ravens	Craig Conn	St. Catherines, ON
Rochester Knighthawks	Scott Evans	Peterborough, ON
Buffalo Bandits	A.J. Shannon	Virginia
San Jose Stealth	Scott Ranger	Victoria, BC
Toronto Rock	Josh Bergey	Salisbury College
Philadelphia Wings	Tom Hajek	Victoria, BC
San Jose Stealth	Kelly Hall	Whittier College
Arizona Sting	Kyle Nuefield	St. Catherines, ON
Vancouver Ravens	Kevin Olson	Burnaby, BC
	Team Vancouver Ravens Calgary Roughnecks Philadelphia Wings Vancouver Ravens Rochester Knighthawks Buffalo Bandits San Jose Stealth Toronto Rock Philadelphia Wings San Jose Stealth Arizona Sting	Vancouver RavensMark MiyashitaCalgary RoughnecksTaylor WrayPhiladelphia WingsRyan WardVancouver RavensCraig ConnRochester KnighthawksScott EvansBuffalo BanditsA.J. ShannonSan Jose StealthScott RangerToronto RockJosh BergeyPhiladelphia WingsTom HajekSan Jose StealthKelly HallArizona StingKyle Nuefield

2002 NLL FIRST ROUND

200.	2002 NLL FIRST ROUND					
No.	Team	Player	From			
1	Toronto Rock	Patrick Merrill	Merychurst College			
2	Columbus Landsharks	Jon Harasym	UMBC			
3	Buffalo Bandits	Bill Dee Smith	St. Catherines, ON			
4	Columbus Landsharks	Travis Gillespie	Limestone College			
5	New York Saints	Nick Carlson	Limestone College			
6	Ottawa Rebel	Peter Veltman	Orangeville, ON			
7	Columbus Landsharks	Rory Glaves	St. Catherines, ON			
8	Albany Attack	Josh Coffman	Syracuse University			
9	New York Saints	Chad Culp	Orangeville, ON			
10	Toronto Rock	Brian Croswell	Peterborough, ON			
11	Rochester Knighthawks	Peter Benedict	Onondaga			
12	Columbus Landsharks	Steve Dusseau	Georgetown			
13	Toronto Rock	John McLellan	Toronto, ON			

2001 NLL FIRST ROUND

		0112	
No.	Team	Player	From
1	New York Saints	Gavin Prout	Loyola College
2	Calgary Roughnecks	Blaine Manning	Radford University
3	New Jersey Storm	Scott Stewart	Drexel University
4	Columbus Landsharks	Derek Suddons	Hartford
5	Columbus Landsharks	Ryan Cousins	Toronto, ON
6	Columbus Landsharks	Spencer Martin	Coquitlam, BC
7	Albany Attack	Brian Kazarian	Orangeville, ON
8	Vancouver Ravens	Geoff Snider	Burnaby, BC
9	Columbus Landsharks	Bill Greer	Whitby, ON
10	Vancouver Ravens	Kevin Hanson	Burnaby, BC
11	Rochester Knighthawks	Ted Jenner	Mercyhurst
12	Toronto Rock	Sandy Chapman	Brampton, ON
13	Ottawa Rebel	Andrew Guindon	Burnaby, BC

2000 NLL FIRST ROUND

No.	leam	Player	From
1	Columbus Landsharks	Tracey Kelusky	Hartford University
2	Buffalo Bandits	Ryan Powell	Syracuse University
3	New York Saints	Ben Prepchuk	Burnaby, BC
4	Philadelphia Wings	Jeff Ratcliff	UMBC
5	Columbus Landsharks	Marshall Abrams	Syracuse University
6	Ottawa Rebel	Jake Lawson	Maple Ridge, BC
7	New York Saints	A. J. Haugen	Johns Hopkins
8	Rochester Knighthawks	Lindsay Plunkett	Burnaby, ON
9	Toronto Rock	Jamie Taylor	Burlington, ON

1999 NLL FIRST ROUND

No.	leam	Player	From
1	Rochester Knighthawks	John Grant, Jr.	Delaware
2	New York Saints	Gee Nash	Whitby, ON
3	New York Saints	Mark Frye	Loyola College
4	Toronto Rock	John Olson	Burnaby, BC
5	Philadelphia Wings	Greg McCavera	Georgetown
6	Albany Attack	Scott Stewart	Burlington, ON
7	Philadelphia Wings	Gewas Schindler	Loyola College
8	Toronto Rock	Kevin Langdale	RIT
9	Rochester Knighthawks	Ben Hunt	RIT

1998 NLL FIRST ROUND

No.	Team	Player	From
1	Rochester Knighthawks	Casey Powell	Syracuse University
2	Toronto Rock	Kaleb Toth	Burnaby, BC
3	Toronto Rock	Rory Graham	Burnaby, BC
4	Baltimore Thunder	Chris Sanderson	Virginia
5	Rochester Knighthawks	Brad MacArthur	Brooklin, ON
6	Philadelphia Wings	Jamie Hanford	Loyola College
7	Buffalo Bandits	Matt Disher	New Westminster, BC



1997 NLL FIRST ROUND

199	/ NLL FIRST	KOUND	
No.	Team	Player	From
1	Baltimore Thunder	Matt Shearer	Loyola College
2	Boston Blazers	Brendan Glass	UMass
3	Ontario Raiders	Ken Millin	Six Nations, ON
4	Syracuse Smash	Jim Rankin	Orangeville, ON
5	New York Saints	Tom Wreggitt	Peterborough, ON
6	Philadelphia Wings	Rusty Kruger	Orangeville, ON
7	Buffalo Bandits	Casey Zaph	Peterborough, ON
8	Buffalo Bandits	Marty O'Brien	Whitby, ON

1996 MILL FIRST ROUND

No.	Team	Player	From
1	New York Saints	Tim Langton	Towson State
2	Baltimore Thunder	Brian Dougherty	Maryland
3	Rochester Knighthawks	Cory Bomberry	Six Nations
4	Boston Blazers	Chris Panos	Hofstra University
5	Philadelphia Wings	Greg Traynor	Virginia
6	Buffalo Bandits	Mike Murray	Orangeville, ON

1995 MILL FIRST ROUND

1775 MILL THOT ROUND			
No.	Team	Player	From
1	New York Saints	Brian Piccola	Johns Hopkins
2	Philadelphia Wings	Matt Dwan	Loyola College
3	Buffalo Bandits	Jason Luke	St. Catharines, ON
4	Boston Blazers	Keith Flanigan	Springfield College
5	Rochester Knighthawks	Derek Collins	Scarborough, ON
6	Philadelphia Wings	Peter Jacobs	Johns Hopkins

First Round Draft History

1994 MILL FIRST ROUND

No.	Team	Player	From
1	Rochester Knighthawks	Cam Bomberry	Nazareth College
2	Philadelphia Wings	Ryan Wade	North Carolina
3	Boston Blazers	Robert Felt	Springfield College
4	New York Saints	Kevin Lowe	Princeton
5	Buffalo Bandits	Rodd Squire	Six Nations
6	Philadelphia Wings	Scott Reinhardt	Princeton

1993 MILL FIRST ROUND

No.	Team	Player	From
1	Philadelphia Wings	John Webster	North Carolina
2	Boston Blazers	Andy Towers	Brown Universi
3	Detroit Turbos	Greg Van Sickle	N/A
4	New York Saints	Mark Millon	UMass
5	Philadelphia Wings	David Morrow	Princeton
6	Buffalo Bandits	Gil Nieuwendyk	N/A

1992 MILL FIRST ROUND

1992 MILL FIRST ROUND				
No.	Team	Player	From	
1	Pittsburgh Bulls	Jim Buczek	North Carolina	
2	Boston Blazers	Dave Donovan	Duke University	
3	Baltimore Thunder	Jim Blanding	Loyola College	
4	New York Saints	Steve Huff	North Carolina	
5	Detroit Turbos	Bill Callan	N/A	
6	Buffalo Bandits	Tom Marechek	Syracuse University	





Reelax

Cooler heads prevail

Reebok's new Argyle heads. Hydrofusion technology, fusing designs into the head for an incredibly cool look.

Dress up your game!

Available in the 9k Career and 6k III heads.

