# 2013 MEDIA GUIDE





Cincinnati Reds

Southern League

Review

Record Book

General Info



# Pensacola Bayfront Stadium



351 West Cedar Street Pensacola, FL 32502 Phone: (850) 934-8444 www.BlueWahoos.com

**Box Office Hours** Non-gameday: 10a.m. - 5p.m. Weekend gameday: Opens 11a.m. Gameday: Opens 9a.m.

> Stadium Capacity: 5,038 Year Built: 2012

#### **Field Dimensions**

320
400
335

To water in LF: 400'

# 2013 Blue Wahoos Media & Information Guide

STADIUM MAP	
GENERAL TEAM INFORMATION	5-8
Front Office Staff Directory	6
Naming The Team	7
2013 PENSACOLA BLUE WAHOOS	9-30
Coaching Staff Profiles	10
Player Biographies	11-30
CINCINNATI REDS ORGANIZATION	
Major League Front Office	32
Reds Affiliates/Top 30 Prospects	33
2012 Organizational Statistics	
2012 Organizational Leaders	41
2012 Reds Draft Picks	42
SOUTHERN LEAGUE	
Southern League Information	
Playoff Procedures and 2012 Standings	
2012 Season Leaders	
2013 Blue Wahoos Opponents	
Miscellaneous League Items	
Media Policies	
2012 SEASON IN REVIEW	59-68
Season Overview	
2012 Statistics	
2012 Record Breakdown	
2012 Highs/Lows	
2012 Day-By-Day	
2012 Transactions	
The No-Hitter	67
Billy Hamilton & The Steals Record	
BLUE WAHOOS RECORD BOOK	
Single-Game Records	
Single-Season Records	
Team Firsts	
Last Time It Happened	
Game Streaks	
Player and Team Honors	
All-Time Roster	
Blue Wahoos in the Majors	



# General Team Information





Cincinnati Reds

Southern League



# 2013 Blue Wahoos Front Office Staff

#### FRONT OFFICE

1110111 0111102	
Bruce Baldwin	President
Jonathan Griffith	Executive Vice President
Andrew Demsky	Creative Services Manager
Ray Sayre	Director of Sports Turf Management
Willie Lawrence	Assistant Groundskeeper
Ryan Long	Director of Stadium Operations
Mike Crenshaw	
Shelley Yates	Special Events Manager
Carolyn Gadboys	Events Assistant
Kris Norton	Events Assistant
Amber McClure	
Travis Painter	Sales Manager
Charlie Ortiz	Sales Executive
Donna Kirby	Merchandise and Community Relations Manager
Denise Richardson	Merchandise and Community Relations Assistant
Leroy Williams	
Marcheila Riggs	Accounting Assistant
Eric Kroll	
Joey DiChiara	
Tommy Thrall	Media Relations Coordinator/Broadcaster
Dick Baker	Director of Human Resources
Linda Aguado	Receptionist

#### **FOOD & BEVERAGE**

Mark Micallef	Director of Food & Beverage
Chris Voorhees	Executive Chef
Georgia Barrett	Office Manager
Dana Micallef	
	Human Resources
Travis Wilson	

#### **TRAINEES**

Tanner Bowers	Trainee
Kevin Burke	
Sara Chew	
Michelle Heath	Trainee
Leah Kelley	Trainee
Kiki Pinella	Trainee
Ken Richardson	Trainee
Alex Sheffler	
Michael Taylor	
Adam Waldron	Trainee
Daniel Watkins	

# THE HATCHING OF THE NAME

Western Florida's team. That's the idea behind Northwest Professional Baseball before it was even considered that there would need to be a name for the team that was going to play in Pensacola's beautiful bay-front, multi-use stadium. So, ownership and management turned their focus to the community when trying to establish the basis for the new team's long-term identity for the brand new Double-A team that was about to call Pensacola its home.

Along the way, local newspapers and television stations publicized the contest that was opened up to the public. Ownership was adamant that the name be submitted by a member of the community and voted on by future supporters of the team. The organization was flooded with suggestions from fans all over Northwest Florida. After all the names were collected, the list of nearly 1,700 suggestions was narrowed down to the six names that received the most submissions. The

Pensacola News Journal printed Blue Wahoos, Loggerheads, Salty Dogs - and opened voting sponsor sites.

In the end, Blue Wahoos became the name of Pensacola's team. Shelley Yates, who



the top names - Aviators, Mullets, Redbones and online and through various

gained the most votes and new, hometown baseball originally submitted the

winning name explained her reasoning for her suggestion: "I thought (Blue Wahoos) would be really fun because it has great long-term marketability, it's fun to say, you can chant it and it has a bunch of long-term possibilities. Wahoo's delicious. It's fun to catch. It's a ferocious predator of the seas. So I thought it would be a lot of fun and a great name for Pensacola." While there is no such thing as a "Blue Wahoo," the color distinction comes from the iridescent blue of the wahoo fish when it is first taken out of the water, the blue waters of Pensacola and the Naval history represented by the Blue Angels.

Once the team name was set, management began the process to establish a set of logos for the Blue Wahoos. Plan B Branding is one of the top design agencies used in professional baseball and was the obvious choice to design the new logo. Gallery Night on November 18 was the stage for the unveiling of the new logos. Hundreds of fans gathered on Palafox in anticipation to hear addresses from Blue Wahoos management and Pensacola Mayor Ashton Hayward. Staffers unrolled the banners over the balcony railings of Elebash Jewelers to reveal the logos. Merchandise was immediately set out for purchase. Amidst excitement surging through the crowd, the tables of merchandise were nearly wiped clean. A symbol of things to come for the Blue Wahoos.





# 2013 Pensacola Blue Wahoos



**RHP** 

General Info

Blue Wahoos

Cincinnati Reds

Review

Record Book






**RHP** 



# **Delino DeShields**

#### MANAGER

Delino DeShields enters his fifth season in the Reds organization, his fourth as a manager at the professional level and his first in Double-A. In 2010, he was the skipper at Rookie Billings, where he served as the hitting coach in 2009, and in 2011 and 2012 was the manager at Low-A Dayton. DeShields enjoyed a 13-year big league career with the Expos, Dodgers, Cardinals, Orioles and Cubs. He was the first-round draft pick for the Expos in 1987 and made his Major League debut with Montreal in 1990. That year he finished second in the National League Rookie of the Year voting. DeShields finished his big league career with a .268 batting average. His 463 career stolen bases rank him in MLB's top 50 all-time.



# Tom Brown

#### PITCHING COACH

Tom Brown enters his seventh season in the organization, his fourth as pitching coach at Double-A. He spent the 2007-09 seasons as the pitching coach for the Reds' High-A team. Prior to joining the organization, he served as pitching coach in Triple-A for Albuquerque (2006), Fresno (2005), Portland (2003-2044), Las Vegas (1999) and Oklahoma (1995-98). Brown began his professional coaching career in the Baltimore Orioles organization as pitching coach for Double-A Hagerstown (1988-90) and for the GCL Orioles (1981). He was pitching coordinator in the Orioles' minor league organization for 5 years and a pitching coordinator in the Padres' system for 4 years. During his playing days, Brown pitched in both the Kansas City Royals and Seattle Mariners chains, appearing in 6 Major League games with Seattle in 1978. He attended Northeast Louisiana University, where in 1972 he led the nation with a 0.51 ERA. Tom and his wife of 42 years, Sandy, reside in Venice, Florida.



# **Dick Schofield** HITTING COACH

Dick Schofield is in his first season in the organization. He previously worked in the Angels' minor league system as a roving infield coordinator (2012) and hitting coach for High-A Inland Empire (2011). The former shortstop played 14 Major League seasons with the Angels, Mets, Blue Jays and Dodgers and led the American League in fielding percentage 4 times. Schofield played on the Angels' 1986 Western Division championship club, hitting an even .300 in that year's ALCS against the Red Sox, and was a member of Toronto's 1993 World Series championship team. In Game 3 of that '86 ALCS, he belted a home run off Oil Can Boyd. A native of Springfield, Illinois, Schofield was drafted by the Angels in the first round (third overall) of the 1981 draft. He resides in St. Louis with his wife and 4 children.



**Charles Leddon** ATHLETIC TRAINER

Frank Renner STRENGTH COACH



# **Carlos Contreras**

Full Name: Carlos Manuel Contreras Born: 1/8/1991

Birthplace: Santo Domingo, Dominican Republic B/T: R/R Resides: Santo Domingo, Dominican Republic Ht: 6-0 College: None Wt: 200

Drafted: signed as a non-drafted free agent on 3/12/08 Obtained: signed as a non-drafted free agent on 3/12/08

Pro Resume: 6th season overall; 6th with Reds

2012: In 49 apps at Low-A Dayton and High-A Bakersfield combined to finish 1-1, 3.12 and led Reds minor leaguers with 20 saves in 24 chances...at Dayton ranked fifth in the Midwest League in saves (16)...following the season was selected by MiLB.com as one of the organization's All-Stars...following the season made two scoreless relief apps for Toros del Este in the Dominican Winter League (2ip, 1h, 0 bb, 2k)...on 11/19 was added to the 40-man roster

Yr	Team	LG LVL	ORG	W	L	ERA G	GS	CG	SHO	SV	SV0	IP	Н	R	ER	HR	ΗВ	ВВ	IBB	S0	WP	BK	GIDP	AVG	AB	TBF	
2008	DSL Reds	DSL rok	CIN	0	1	8.64 17	0	0	0	0	0	16.2	14	21	16	0	3	30	0	17	8	0	3	.241	58	93	
2009	DSL Reds	DSL rok	CIN	4	4	5.60 14	12	0	0	0	0	72.1	65	49	45	6	12	30	0	58	11	1	6	.242	269	317	
2010	AZL Reds	AZL rok	CIN	2	4	6.45 10	6	0	0	2	2	37.2	44	29	27	8	1	16	0	30	5	0	1	.288	153	173	
2011	Billings Mustangs	PIO rok	CIN	2	1	5.00 18	0	0	0	0	0	36.0	35	20	20	5	5	23	1	38	5	0	2	.259	135	165	
2012	Dayton Dragons	MID afx	CIN	0	1	3.20 40	0	0	0	16	20	50.2	29	22	18	6	3	19	1	51	3	0	2	.158	183	205	
2012	Bakersfield Blaze	CAL afa	CIN	1	0	2.70 9	0	0	0	4	4	10.0	9	5	3	1	0	5	0	12	1	0	0	.225	40	47	
	Minor Loaduo Totale			۵	11	5 20109	10	0	0	22	26	222 1	106	1/6	120	26	24	122	2	206	22	1	1/	224	020	1000	

# **Tim Crabbe**

#### Full Name: Timothy Davis Crabbe Born: 2/20/1988 Birthplace: San Diego, California B/T: R/R Resides: Tucson, Arizona Ht: 6-4 College: Westmont College Wt: 198

Drafted: by Cincinnati -- 2009 (14th Round) Obtained: by Cincinnati -- 2009 (14th Round) Pro Resume: 5th season overall; 5th with Reds

2012: Ranked among all Reds farmhands in strikeouts (153, 2nd) and ERA (4.25, 8th)...following the season played for Peoria in the prestigious Arizona Fall League (5gs, 1-1, 2.81, 16.0ip, 14h, 6r, 5er, 7bb, 10k, 3hr)...

2011: Ranked among all Reds farmhands in ERA (3.45, 4th) and strikeouts (148, 5th)...combined for a 7-7 record and 3.45 ERA between Low-A Dayton and High-A Bakersfield...set single-season career-highs in innings pitched (135.2) and strikeouts (148).

2010: In his second professional season recorded a 3-7 mark and 4.26 ERA in 18 games (16 starts) for Low-A Dayton

Personal: Graduated from Sabino HS (Tuscon, AZ)...played collegiately at Westmont College (Santa Barbara, CA)...

Yr	Team	LG	LVL	ORG	W	L	ERA G	GS	CG	SHO	SV	SV0	IP	Н	R	ER	HR	ΗВ	вв	IBB	S0	WP	BK	GIDP	AVG	AB	TBF	
2009	Billings Mustangs	PIO	rok	CIN	1	7	4.86 14	14	0	0	0	0	50.0	56	39	27	2	2	27	0	53	4	1	1	.275	204	235	
2010	Dayton Dragons	MID	afx	CIN	3	7	4.26 18	16	0	0	0	0	82.1	79	50	39	7	5	55	0	76	7	0	8	.261	303	369	
2011	Dayton Dragons	MID	afx	CIN	2	2	3.65 8	2	0	0	1	2	24.2	22	13	10	2	2	7	0	25	1	0	0	.229	96	105	
2011	Bakersfield Blaze	CAL	afa	CIN	5	5	3.41 21	15	0	0	0	1	111.0	97	48	42	9	5	46	2	123	10	1	10	.235	412	467	
2012	Pensacola Blue Wahoos	SOU	aax	CIN	3	6	4.90 18	18	0	0	0	0	86.1	81	49	47	9	3	66	2	93	6	0	3	.252	321	400	
2012	Bakersfield Blaze	CAL	afa	CIN	5	2	3.28 10	10	0	0	0	0	57.2	46	23	21	5	0	15	0	60	5	0	2	.215	214	233	
	Minor League Totals				19	29	4.06 89	75	0	0	1	3	412.0	381	222	186	34	17	216	4	430	33	2	24	.246	1550	1809	

Cincinnati Reds

Southern League

Record Book

Blue Wahoos

2013 PITCHERS

# Ryan Dennick LHP



Full Name: Ryan Dennick Born: 1/10/1987

Birthplace:North Olmstead, OhioB/T: L/LResides:North Olmstead, OhioHt: 6-0College:Tennessee Tech UniversityWt: 195

Drafted: by Kansas City -- 2009 (22nd Round)

Obtained: selected from Kansas City in the Triple-A phase of the 2012 Rule 5 Draft

**Pro Resume:** 5th season overall; 1st with Reds

**2012:** Split the season between High-A Wilmington and Double-A Northwest Arkansas...went 2-1 with a 4.62 ERA in six appearances before being promoted to Double-A in early May...compiled a 6-5 record with 4 saves and a 4.62 ERA for the Naturals in 74 innings

2011: 1.59 ERA in April...5.06 ERA in June...6.08 ERA in August...5.82 ERA at Home in 17ip...3.63 ERA on Road in 34.2ip.

**2010:** Began the season with Low-A Burlington...went 3-4 with 6S and a 4.33 ERA with Bees...in 43.2ip, 44h, 22r, 41k, 15bb, .260baa, 2hr... opened his season in May and really struggled, going 0-1, 7.53 ERA in 14.1ip and .317baa...bounced back with a strong June, going 2-2 with a 2.50ERA, 18ip, 14k, 4bb and .243baa...Aug. 9: promoted to High-A Wilmington...went 2-0 with 4.97 ERA in 8g...in 12.2ip, 17h, 8r, 7er, 8k, 7bb.

Personal: Graduated from North Olmstead HS (Ohio) in 2005...played collegiately at Tennessee Tech University (Cookeville, TN) where he went 4-2 with a 3.75 ERA for the Golden Eagles in 2009 including 3-0 with a 1.99 ERA in 5 starts...received an A.A. from Lakeland (OH) Community College in 2007...graduated with a B.A. in interdisciplinary studies from Tennessee Tech in 2009

Yr	Team	LG LVL	ORG	W	L	ERA G	GS	CG	SHO	SV	SV0	IP	н	R	ER	HR	ΗВ	ВВ	IBB	S0	WP	BK	GIDP	AVG	AB	TBF
2009	Burlington Royals	APP rok	KC	1	2	2.43 14	1	0	0	1	1	33.1	27	12	9	2	0	11	0	34	8	0	2	.221	122	136
2009	Idaho Falls Chukars	PIO rok	KC	1	1	.3.68 3	0	0	0	0	1	7.1	6	3	3	0	0	7	0	6	1	0	2	.273	22	31
2010	Burlington Bees	MID afx	KC	3	4	4.33 27	0	0	0	6	7	43.2	44	22	21	2	0	15	0	41	4	0	3	.260	169	188
2010	Wilmington Blue Rocks	CAR afa	KC	2	0	4.97 8	0	0	0	0	0	12.2	17	8	7	0	3	7	0	8	1	0	1	.321	53	63
2011	Wilmington Blue Rocks	CAR afa	KC	3	7	4.36 35	0	0	0	4	7	53.2	55	30	26	4	2	14	1	51	2	0	4	.267	206	228
2012	Wilmington Blue Rocks	CAR afa	KC	2	1	4.57 6	1	0	0	0	0	21.2	26	11	11	2	1	6	1	17	0	0	2	.313	83	91
2012	NW Arkansas Naturals	TEX aax	KC	6	5	4.62 30	3	0	0	4	6	74.0	65	45	38	9	5	30	0	72	8	0	6	.230	282	322
	Minor League Totals			18	20	4.20123	5	0	0	15	22	246.1	240	131	115	19	11	90	2	229	24	0	20	.256	937	1059

# Pat Doyle RHP



**Full Name:** Patrick Doyle **Born:** 5/12/1988

Birthplace: St. Louis, Missouri

Resides: St. Louis, Missouri

Ht: 6-2

College: Missouri State

Wt: 228

**Drafted:** by Cincinnati -- 2010 (24th Round) **Obtained:** by Cincinnati -- 2010 (24th Round) **Pro Resume:** 4th season overall; 4th with Reds

**2012:** Ranked t-3rd among all Reds farmhands with 9 wins...spent the season with Low-A Bakersfield...held opponents to a .194 average en route to 7 wins in 24 appearances prior to the All-Star Break.

2010: In his first professional season went 4-0 with a 2.84 ERA and 3 saves in 18 relief appearances...held opponents scoreless in 15 of his 18 appearances...held opponents to a .222 batting average...allowed just 1 of his 9 inherited runners to score.

**Personal:** Graduated from Oakville HS (St. Louis)...in addition to baseball, played football and ice hockey in high school...played collegiately at Missouri State University.

Yr	Team	LG LVL	ORG	W	L	ERA G	GS	CG	SHO	SV	SV0	IP	Н	R	ER	HR	ΗВ	вв	IBB	S0	WP	BK	GIDP	AVG	AB	TBF
2010	Billings Mustangs	PIO rok	CIN	4	0	2.84 18	0	0	0	3	3	31.2	26	11	10	1	3	9	1	39	0	1	2	.222	117	129
2011	Louisville Bats	INT aaa	CIN	0	0	9.00 1	0	0	0	0	0	2.0	3	2	2	0	0	2	0	3	1	0	0	.333	9	11
2011	Carolina Mudcats	SOU aax	CIN	1	0	19.29 2	0	0	0	0	0	2.1	8	5	5	0	0	2	1	1	0	0	0	.571	14	16
2011	Dayton Dragons	MID afx	CIN	6	4	3.68 37	1	0	0	2	6	80.2	86	43	33	6	1	30	1	96	9	0	5	.268	321	357
2012	Bakersfield Blaze	CAL afa	CIN	9	5	5.73 39	5	0	0	1	2	81.2	94	59	52	15	5	23	2	69	7	0	6	.289	325	360
	Minor League Totals			20	9	4.63 97	6	0	0	6	11	198.1	217	120	102	22	9	66	5	208	17	1	13	.276	786	873

# Shaun Ellis RHF

2013 PITCHERS



Full Name: Shaun A. Ellis

Birthplace: Philadelphia, Pennsylvania

Resides: Philadelphia, Pennsylvania

Ht: 6-4

College: Polk Community College

Wt: 210

**Drafted:** by Philadelphia -- 2008 (32nd Round) **Obtained:** signed as a minor league free agent 1/13 **Pro Resume:** 4th season overall; 4th with Reds

2012: Did not play in professional baseball

**2011:** Split the season between New Jersey of the Canadian-American Association and El Paso of the American Association... 5-3, 4.12 ERA in 23 games, 18 starts for New Jersey striking out 61 in 72 innings... transferred to El Paso on June 9... went 0-3, 14.24 ERA in 5 starts striking out 21 in 18.1 innings

2010: Again split the season between New Jersey and El Paso... yielded just one run in seven innings spanning three appearances for New Jersey... compiled a 9-4, 4.61 ERA record with El Paso in 20 games including 2 complete games

2009: Pitched for Gateway in the Frontier League... 1-0, 11.37 ERA in 8 appearances over 6.1 innings

# Drew Hayes RHP



Full Name: Andrew Trent Hayes

Born: 9/3/1987

Birthplace: McKenzie, Tennessee

B/T: R/R

Resides: McKenzie, Tennessee

Ht: 6-1

College: Vanderbilt University

Wt: 182

**Drafted:** by Cincinnati -- 2010 (11th Round) **Obtained:** by Cincinnati -- 2010 (11th Round) **Pro Resume:** 4th season overall; 4th with Reds

Career Highlights: In 2013 was invited to his first Major League spring training camp...in 2011 was a Midwest League All-Star and the recipient of the organization's Community Service Award

2012: At Double-A Pensacola ranked among the Southern League leaders in apps (56, 2nd) and holds (11, t-2nd)...following the season pitched for the Peoria Javelinas in the prestigious Arizona Fall League (11g, 1gs, 2-0, 4.50, 14ip, 13h, 8bb, 11k, 1hb, 0hr).

2011: At Low-A Dayton was a Midwest League All-Star...in 51 relief apps went 2-2, 1.35 ERA and converted 22 saves in 23 chances...in his last 17 apps of the season allowed just 1 run in 19.1ip (9h, 6bb, 26k)...recorded 89 strikeouts in just 60.0 innings.

2010: In his first professional season posted a 2.42 ERA in 14 relief apps for Rookie Billings...opponents hit just .173.

Personal: Graduated from McKenzie HS where he was named Tennessee Baseball Coaches Association Player of the Year in 2006...also was a 3-time All-State football player and 2005 Mr. Football in Tennessee...finished his HS career with the second-most career passing yards in state history...tied a national record by completing 46 passes in one contest...also all-district in basketball...played collegiately at Bethel College and Vanderbilt University... originally drafted in the 29th round by the Diamondbacks in 2006 but did not sign...drafted in 22nd round by the Mariners in 2009 but did not sign... Twitter handle is @DrewHayes13

Yr	Team	LG	LVL	ORG	W	L	ERA G	GS	CG	SHO	SV	SV0	IP	Н	R	ER	HR	HB	BB	IBB	S0	WP	BK	GIDP	AVG	AB	TBF
2010	Billings Mustangs	PIO	rok	CIN	1	3	2.42 14	0	0	0	0	0	22.1	13	10	6	1	0	16	2	25	2	0	3	.173	75	94
2011	Dayton Dragons	MID	afx	CIN	2	2	1.35 51	0	0	0	22	23	60.0	29	9	9	2	2	27	1	89	4	0	2	.141	205	235
2012	Pensacola Blue Wahoos	SOU	aax	CIN	2	3	3.41 56	1	0	0	1	7	63.1	53	24	24	3	2	38	2	64	6	0	6	.235	226	275
	Minor League Totals				5	8	2.41121	1	0	0	23	30	145.2	95	43	39	6	4	81	5	178	12	0	141	106	11	.188

LHP

General Info

Blue Wahoos

Cincinnati Reds

Southern League

Record Book

**Blaine Howell LHP** 

Wt: 207

Full Name: Blaine J. Howell Born: 10/2/1988 Birthplace: Asheville, North Carolina B/T: L/L Resides: Asheville, North Carolina Ht: 5-11

Drafted: by Cincinnati -- 2008 (13th Round) Obtained: by Cincinnati -- 2008 (13th Round) Pro Resume: 6th season overall; 6th with Reds

College: Brigham Young/Pensacola JC

2011: Proposed to his girlfriend, Kelsey Lyman, on the mound before a game with Low-A Dayton.

2013 PITCHERS

2009: Missed the season while serving a Spanish-speaking mission for The Church of Jesus Christ of Latter-day Saints to Santa Rosa, Calif.

Personal: Graduated from A.C. Reynolds HS (Asheville, NC)... attended Brigham Young University and Pensacola Junior College... previously drafted by Tampa Bay Rays in the 25th Round (739th overall) of the 2006 Draft but did not sign...sang in Carnegie Hall under the direction of Craig Jessop of the Mormon Tabernacle Choir ... verbally committed to North Carolina and was also recruited by UNC Wilmington and Elon...his Twitter handle is @vanleemer15

Yr	Team	LG	LVL	ORG	W	L	ERA G	GS	CG	SHO	SV	SV0	IΡ	Н	R	ER	HR	HB	BB	IBB	S0	WP	BK	GIDP	AVG	AB	TBF
2008	Sarasota Reds	FSL	afa	CIN	0	0	0.00 1	0	0	0	0	0	2.0	1	0	0	0	0	1	0	1	1	0	1	.143	7	8
2008	GCL Reds	GCL	rok	CIN	1	0	1.59 8	0	0	0	0	0	11.1	11	5	2	0	0	5	0	16	1	0	0	.244	45	50
2009	reserved			CIN	0	0	0.00 0	0	0	0	0	0	0.0	0	0	0	0	0	0	0	0	0	0	0	.000	0	0
2010	Billings Mustangs	PIO	rok	CIN	0	2	1.53 9	0	0	0	0	0	17.2	13	5	3	0	2	6	0	18	1	0	2	.213	61	71
2010	Dayton Dragons	MID	afx	CIN	0	0	2.08 13	0	0	0	5	5	17.1	13	7	4	1	0	4	0	10	2	0	2	.200	65	69
2011	Dayton Dragons	MID	afx	CIN	3	1	1.91 47	0	0	0	9	10	66.0	50	19	14	1	2	31	3	67	7	0	13	.216	231	268
2012	AZL Reds	AZL	rok	CIN	0	0	18.00 1	0	0	0	0	0	1.0	2	3	2	1	0	1	0	1	0	0	0	.333	6	7
2012	Bakersfield Blaze	CAL	afa	CIN	1	2	4.84 27	0	0	0	0	0	35.1	43	24	19	2	1	19	1	25	5	1	4	.299	144	166
	Minor League Totals				5	5	2.63106	0	0	0	14	15	150.2	133	63	44	5	5	67	4	138	17	1	22	.238	559	639

#### Lee Hyde **LHP**



Full Name: Gary Lee Hyde Born: 2/14/1985

**B/T**: R/L Birthplace: Atlanta, Georgia Resides: Atlanta, Georgia Ht: 6-2 College: Georgia Tech Wt: 205

**Drafted:** by Atlanta -- 2006 (4th Round)

**Obtained:** signed as a minor league free agent on 11/26/12

Pro Resume: 8th season overall; 1st with Reds

2012: Spent the season between Double-A Trenton and Triple-A Scranton/Wilkes-Barre in the Yankees organization...appearing in 49 games

2011: Claimed by the Nationals prior to the season...spent the year with Triple-A Syracuse before being designated for assignment...

2010: Spent the season between Double-A Mississippi and Triple-A Gwinnett... going 4-6 with a 3.41 ERA in 60.2 innings of relief...posted career high 51 appearances, 60.2 innings pitched, 52 strikeouts and eight saves between the two stops

2009: Pitched his first full season since undergoing Tommy John surgery during the 2007 season...Appeared in 13 games (all in relief) for the Peoria Saguaros of the Arizona Fall League (0-0, 3.00 ERA, 12.0 IP, 7 H, 4 ER, 7 BB, 13 K)

Personal: Graduated from Fayette County High School (Fayetteville, GA)...played collegiately at Georgia Tech... pitched to a combined 18-6 record with a 4.28 ERA (227.1 IP, 103 BB, 191 K) over three seasons for the Yellow Jackets...His .750 career winning percentage ranks 14th in Georgia Tech history.

Yr	Team	LG LVL	ORG	W	L	ERA G	GS	CG	SHO	SV	SV0	IP	Н	R	ER	HR	ΗВ	вв	IBB	S0	WP	BK	GIDP	AVG	AB	TBF
2006	Danville Braves	APP rok	ATL	1	0	0.00 3	1	0	0	0	0	5.0	3	0	0	0	0	2	0	6	0	0	1	.176	17	19
2006	Rome Braves	SAL afx	ATL	0	1	3.33 13	0	0	0	1	1	27.0	29	14	10	2	0	8	0	19	1	0	0	.271	107	116
2007	Mississippi Braves	SOU aax	ATL	1	0	1.80 1	1	0	0	0	0	5.0	2	1	1	0	0	1	0	4	0	0	0	.111	18	19
2007	Gwinnett Braves	INT aaa	ATL	0	0	0.00 1	0	0	0	0	0	2.0	2	0	0	0	0	3	0	0	0	0	0	.333	6	9
2007	GCL Braves	GCL rok	ATL	0	1	1.50 3	3	0	0	0	0	6.0	3	1	1	0	0	1	0	6	0	0	0	.158	19	22
2007	Myrtle Beach Pelicans	CAR afa	ATL	0	0	4.50 3	0	0	0	0	0	6.0	6	3	3	0	0	5	1	6	0	0	0	.300	20	26
2008	GCL Braves	GCL rok	ATL	0	1	4.32 6	3	0	0	0	0	8.1	4	5	4	0	0	7	0	11	0	0	0	.138	29	37
2008	Myrtle Beach Pelicans	CAR afa	ATL	1	0	0.00 2	0	0	0	0	0	2.0	1	1	0	0	0	2	1	0	0	0	0	.200	5	10
2009	GCL Braves	GCL rok	ATL	0	0	3.00 2	0	0	0	0	0	3.0	0	1	1	0	0	2	0	4	2	0	0	.000	9	11
2009	Myrtle Beach Pelicans	CAR afa	ATL	3	1	1.21 17	0	0	0	1	1	22.1	13	4	3	0	2	9	0	28	3	0	0	.163	80	92
2009	Mississippi Braves	SOU aax	ATL	2	1	4.35 7	0	0	0	0	1	10.1	9	5	5	1	0	4	0	13	0	0	0	.231	39	43
2010	Mississippi Braves	SOU aax	ATL	2	3	2.95 29	0	0	0	8	13	39.2	42	20	13	2	3	12	0	35	3	0	2	.271	155	174
2010	Gwinnett Braves	INT aaa	ATL	2	3	4.29 22	0	0	0	0	1	21.0	24	12	10	2	4	12	2	17	3	0	3	.308	78	99
2011	Syracuse Chiefs	INT aaa	WSH	2	0	5.68 42	0	0	0	1	2	38.0	40	26	24	5	4	26	0	38	3	0	6	.278	144	176
2012	SWB Yankees	INT aaa	NYY	0	0	4.76 6	0	0	0	0	0	5.2	6	3	3	0	0	5	0	3	0	0	1	.286	21	26
2012	Trenton Thunder	EAS aax	NYY	2	3	3.76 43	0	0	0	0	2	38.1	31	19	16	2	1	19	0	41	4	0	3	.223	139	163
	Minor League Totals	_		16	14	3.53200	8	0	0	11	21	239.2	215	115	94	14	14	118	4	231	19	0	16	.243	886	1042

Kyle Lotzkar

Born: 10/24/1989

Birthplace: Delta, British Columbia, Canada B/T: L/R Resides: Delta, British Columbia, Canada Ht: 6-4 College: None Wt: 203

Drafted: by Cincinnati -- 2007 (Supplemental 1st Round) Obtained: by Cincinnati -- 2007 (Supplemental 1st Round)

Pro Resume: 7th season overall; 7th with Reds

Career Highlights: Participated in the Sirius XM All-Star Futures Games in Kansas City in 2012...was the organization's Co-Pitcher of the Month for August 2010...one of 14 native Canadians to have played for the Reds

2012: Split the season between High-A Bakersfield and Double-A Pensacola where he combined to finish 7-6. 4.55 in 22 starts and 1 relief appearance...promoted to Pensacola on May 5...spent time late in the year on the DL with shoulder irritation.

2011: Spent the season with Low-A Dayton...entered the campaign as the 10th-best prospect in the organization according to Baseball America.. rated as having the best curveball and control in the system...added to the 40-man roster on November 18, 2011

Personal: Graduated from South Delta High School in Delta, British Columbia, Canada

Full Name: Kyle S. Lotzkar

Yr	Team	LG LVL	ORG	W	L	ERA G	GS	CG	SHO	SV	SV0	IP	Н	R	ER	HR	нв	BB	IBB	SO	WP	BK	GIDP	AVG	AB	TBF	
2007	GCL Reds	GCL rok	CIN	0	2	3.86 7	7	0	0	0	0	21.0	21	10	9	2	2	7	0	24	2	0	1	.263	80	91	
2007	Billings Mustangs	PIO rok	CIN	0	0	.1.13 2	2	0	0	0	0	8.0	1	1	1	1	0	3	0	12	0	0	0	.040	25	29	
2008	Dayton Dragons	MID afx	CIN	2	3	3.58 10	10	0	0	0	0	37.2	29	19	15	2	5	24	0	50	2	2	0	.215	135	169	
2009	injured		CIN	0	0	0.00 0	0	0	0	0	0	0.0	0	0	0	0	0	0	0	0	0	0	0	.000	0	0	
2010	AZL Reds	AZL rok	CIN	1	1	3.33 8	6	0	0	0	0	24.1	20	9	9	1	7	12	0	27	0	0	1	.230	87	107	
2010	Billings Mustangs	PIO rok	CIN	2	0	0.45 4	4	0	0	0	0	20.0	8	1	1	1	1	2	0	33	0	1	0	.119	67	70	
2011	Dayton Dragons	MID afx	CIN	3	2	4.32 14	14	0	0	0	0	66.2	51	34	32	8	15	25	0	72	3	2	2	.213	239	283	
2012	Bakersfield Blaze	CAL afa	CIN	3	0	2.39 5	5	0	0	0	0	26.1	22	8	7	2	1	10	0	27	1	0	1	.224	98	110	
2012	Pensacola Blue Wahoos	s SOU aax	CIN	4	6	5.21 18	17	0	0	0	0	86.1	77	56	50	12	10	53	2	96	6	0	2	.238	323	393	
	Minor League Totals			15	14	3 84 68	65	0	0	0	Ω	290 1	229	138	124	29	41	136	2	341	14	5	7	217	1054	1252	

# **Chris Manno Born:** 11/4/1988



Full Name: Christopher Manno

B/T: L/L Birthplace: Brooklyn, New York Resides: Brooklyn, New York Ht: 6-3 College: Duke Wt: 165

**Drafted:** by Washington -- 2010 (26th Round)

Obtained: acquired in a 7/26/2011 trade from Washington with 1B Bill Rhinehart in exchange for OF Jonny Gomes

Pro Resume: 4th season overall; 3rd with Reds

2012: Ranked 3rd on Double-A Pensacola and t-6th among Southern League pitchers with 50 appearances...was on Spain's provisional roster for its 2013 World Baseball Classic qualifier

2011: Began the year at Class-A Hagerstown where he didn't allow an earned run over the first 2 months of the season (19apps, 2r, 7sv/8svo)... named South Atlantic League Mid-Season All-Star...traded to the Reds on 7/26 along with 1B Bill Rhinehart in exchange for OF Jonny Gomes... allowed just 2 runs (1er) in 13apps for High-A Bakersfield...overall fanned 100 batters in 60.1ip...held opponents to a .127ba...following the season named by Baseball America as Low-A All-Star

2010: In his first professional season went 1-1 with a 2.50 ERA in 12 relief appearances for the Rookie GCL Nationals...struck out 29 batters in

PERSONAL: Played collegiately at Duke University...twice drafted by the Nationals (26th round in 2010 and 38th round in 2009)...graduated from Xaverian HS (Brooklyn)...twitter handle is @CManno42

Yr	Team	LG L	VL ORG	W	L	ERA G	GS	CG	SHO	SV	SVO	IP	н	R	ER	HR	нв	вв	IBB	S0	WP	вк	GIDP	AVG	AB	TBF
2010	GCL Nationals	GCL re	k WSH	1	1	2.50 12	0	0	0	1	3	18.0	12	6	5	0	1	10	0	29	1	0	0	.190	63	75
2011	Hagerstown Suns	SAL a	fx WSH	1	3	1.0434	0	0	0	12	13	43.1	20	9	5	1	6	15	2	69	3	0	1	.135	148	172
2011	Bakersfield Blaze	CAL a	fa CIN	0	1	0.53 13	0	0	0	2	4	17.0	6	2	1	0	3	6	0	31	1	0	0	.107	56	66
2012	Pensacola Blue Wahoos	SOU a	ax CIN	1	1	3.78 50	0	0	0	2	3	50.0	51	26	21	5	4	22	2	51	4	0	8	.266	192	220
	Minor League Totals			3	6	2.24109	0	0	0	17	23	128.1	89	43	32	6	14	53	4	180	9	0	9	.194	459	533



Cincinnati Reds

Southern League

Review

**RHP** 

2009 Rochester Red Wings 2009 Columbus Clippers 2010 Columbus Clippers 2011 Akron Aeros 2011 Las Vegas 51s **NH Fisher Cats** 

Team DSL Twins 2005 Elizabethton Twins

Las Vegas 51s NH Fisher Cats

SVO IP H R ER HR HB BB IBB SO WP BK GIDP AVG AB TBF 0 85.2 49 12 5 0 8 5 1 81 5 0 0 .1.61 304 314 0 67.2 68 31 28 3 2 13 0 64 3 0 4 .255 267 283 8 94.0 69 25 20 4 1 20 2 99 1 1 1 1.198 349 376 0 67.2 47 14 13 2 3 17 2 64 2 0 4 .192 245 266 0 47.1 57 28 27 6 2 99 0 40 0 0 2 .302 189 205 1 109.0 115 58 55 16 9 37 0 76 3 0 8 .274 419 471 0 62.0 61 24 22 4 5 16 0 64 2 0 5 .257 237 262 0 51.0 37 18 16 5 1 11 1 44 0 1 2 .199 186 199 0 144.0 12 2 2 0 0 2 0 14 1 0 1 .231 52 54 1452 175 101 93 25 94 70 114 3 0 9 .294 595 656 MID afx MIN FSL afa MIN EAS aax MIN Beloit Snappers Fort Myers Miracle 2007 New Britain Rock Cats 5.13 9 8 7 4.54 26 18 1 3.19 32 4 2 2.82 8 8 0 1.29 2 2 2008 New Britain Rock Cats EAS aax MIN EAS aax MIN INT aaa MIN INT aaa CLE 2009 New Britain Rock Cats 0 14.0 12 2 2 0 0 0 2 0 14 1 0 1 .231 52 0 145 1 0 1 .231 52 0 145 2 0 INT aga CLF 9 57526 26 1 EAS aax CLE PCL aaa TOR 0 0.00 2 0 10.80 1 EAS aax TOR 4 8 4.14 36 10 1
PCL aaa TOR 0 2 22.18 3 3 0
EAS aax TOR 10 8 3.56 25 22 2
79 49 3.68256 141 9 Minor League Totals

LG LVL ORG W L ERA G GS CG SHO SV DSL rok MIN 10 1 0.53 13 12 3 3 0 APP rok MIN 9 2 3.72 12 12 1 0 0

1 91 42

**Curtis Partch RHP** 

> Full Name: Curtis Partch **Born:** 2/13/87 Birthplace: Merced, California B/T: R/R Ht: 6-4 Resides: Merced, California Wt: 238 College: Merced Junior College

Drafted: by Cincinnati -- 2007 (26th Round) Obtained: by Cincinnati -- 2007 (26th Round) Pro Resume: 7th season overall; 7th with Reds

2013 PITCHERS

2012: In 4 starts and 48 relief apps for High-A Bakersfield and Double-A Pensacola combined to finish 7-4, 4.26 with 8 saves (82.1ip, 82h, 36bb, 79k)... following the season pitched for the Arizona Fall League champion Peoria Javelinas (12g, 0-0, 1 save, 3.55 ERA, 12.2ip, 8h, 6bb, 14k, 2 hr)...was 1 of 2 Reds prospects selected to participate in the AFL's Rising Stars Game, joining OF Billy Hamilton...on 11/19 was added to the 40-man roster

2011: Combined to finish 8-13, 5.66 ERA in 28 starts at High-A Bakersfield and Double-A Carolina...was California League Pitcher of the Week for 7/18-7/25 after throwing a 9-inning complete game on 7/22 vs San Jose...was his second complete game of the season

2010: Combined to finish 712, 5.33 ERA in 25 starts and 4 relief apps with High-A Lynchburg and Double-A Carolina

2009: Combined to go 12-9, 4.49 in 27 starts at Low-A Dayton, Double-A Carolina and High-A Sarasota...ranked second among all Reds farmhands with

2008: Went 4-10, 5.57 ERA as a starter and 1-1, 1 save, 3.38 ERA in relief...received the club's Best Pitcher Award during the Florida Instructional League

Personal: Graduated from Merced (CA) High School...attended Merced Junior College...twitter handle is @BigCurt34

Yr	Team	LG LVL	ORG	W	L	ERA G	GS	CG	SHO	SV	SVO	IP	Н	R	ER	HR	HB	BB I	BB :	SO W	P B	GIDE	AVG	AB	TBF	
2007	GCL Reds	GCL rok	CIN	0	0	1.29 5	0	0	0	2	2	7.0	2	4	1	0	0	7	0	4 2	2 0	1	.083	24	31	
2007	Billings Mustangs	PIO rok	CIN	1	0	3.29 12	1	0	0	1	3	27.1	21	11	10	3	0	21	0	22 3	3 0	2	.221	95	121	
2008	Dayton Dragons	MID afx	CIN	5	11	5.00 33	17	0	0	1	1	111.2	118	76	62	6	12	42	2	74 1	3 5	9	.267	442	505	
2009	Carolina Mudcats	SOU aax	CIN	1	0	1.80 1	1	0	0	0	0	5.0	5	1	1	0	0	2	0	2 (	0 (	0	.238	21	23	
2009	Dayton Dragons	MID afx	CIN	8	7	4.67 19	19	0	0	0	0	104.0	107	62	54	11	10	39	0	77 6	6 4	13	.270	397	456	
2009	Sarasota Reds	FSL afa	CIN	3	2	4.35 7	7	0	0	0	0	39.1	38	22	19	0	4	18	0	25 4	1 0	4	.257	148	173	
2010	Carolina Mudcats	SOU aax	CIN	0	1	21.001	1	0	0	0	0	3.0	7	7	7	2	1	2	0	1 (	0	1	.467	15	18	
2010	Lynchburg Hillcats	CAR afa	CIN	7	11	4.98 28	24	0	0	0	0	132.0	165	93	73	11	7	45	2	96 1	4 2	13	.308	536	599	
2011	Bakersfield Blaze	CAL afa	CIN	6	11	5.25 21	21	2	0	0	0	121.2	161	92	71	14	12	28	0	93	7 1	12	.317	508	561	
2011	Carolina Mudcats	SOU aax	CIN	2	2	6.92 7	7	0	0	0	0	39.0	55	32	30	3	3	13	1	33 :	L 0	8	.337	163	183	
2012	Bakersfield Blaze	CAL afa	CIN	0	0	1.50 7	0	0	0	2	2	12.0	7	2	2	1	0	3	1	15 (	0 (	0	.167	42	46	
2012	Pensacola Blue Wahoos	SOU aax	CIN	7	4	4.73 45	4	0	0	6	7	70.1	75	38	37	7	4	33	3	64	7 1	4	.274	274	314	
	Minor League Totals			40	49	4.91186	102	2	0	12	15	672.1	761	440	367	58	53 2	253	9 5	506 5	7 13	67	.286	2665	3030	

#### Yohan Pino **RHP**

Full Name: Yohan Jose Pino Born: 12/26/1983

B/T: R/R Birthplace: Turmero, Venezuela Resides: Turmero, Venezuela Ht: 6-3 College: None Wt: 191

Drafted: signed as a non-drafted free agent by Minnesota on 6/25/04

**Obtained:** signed as a minor league free agent on 1/16/13

Pro Resume: 10th season overall; 1st with Reds

Career Highlights: Signed by the Minnesota Twins on 6/25/04...acquired by the Cleveland Indians on 8/28/09 as the PTBNL in a trade that sent Carl Pavano to Minnesota...traded to the Toronto Blue Javs in exchange for cash on 4/16/11...2012 Eastern League All-Star...named Florida State League Pitcher of the Week on 6/25/07...2006 Baseball America Low-A All-Star...2006 Midwest League All-Star...named Appalachian League Pitcher of the Week on 8/28/05...2004 Dominican Summer League Pitcher of the Year.

# **Josh Ravin**

2013 PITCHERS



Full Name: Joshua J. Ravin **Born:** 1/21/1988 Birthplace: West Hills, California B/T: R/R

Ht: 6-5 Resides: Tarzana, California College: None Wt: 226

Drafted: by Cincinnati -- 2006 (5th Round) Obtained: by Cincinnati -- 2006 (5th Round) Pro Resume: 8th season overall; 8th with Reds

Career Highlights: In 2010 was the Reds' Minor League Co-Pitcher of the Month for August and the Carolina League's Pitcher of the Week for

2012: In 23 relief apps at High-A Bakersfield and Double-A Pensacola went 1-3, 5.33 ERA...following the season played for Peoria in the Arizona Fall League (9g, 0-1, 2 saves, 6.97 ERA, 10.1ip, 10h, 2bb, 10k, 1hr)...on 11/19 was added to the 40-man roster

2011: Went a combined 2-10 with a 5.17 ERA in 25 starts with High-A Bakersfield and Double-A Carolina.

PERSONAL: Graduated from Chatsworth High School (Chatsworth, CA)...twitter handle is @FreshSqueezed22

Yr	Team	LG	LVL	ORG	W	L	ERA G	GS	CG	SHO	SV	SVO	IP	Н	R	ER	HR	ΗВ	ВВ	IBB	SO	WP	BK	GIDP	AVG	AB	TBF	
2006	GCL Reds	GCL	rok	CIN	0	1	4.29 7	6	0	0	0	0	21.0	21	13	10	0	2	10	0	22	6	1	2	.266	79	93	
2006	Billings Mustangs	PIO	rok	CIN	0	0	3.52 4	4	0	0	0	0	15.1	10	7	6	1	1	13	0	18	2	0	2	.189	53	68	
2007	Billings Mustangs	PIO	rok	CIN	1	5	8.55 13	13	0	0	0	0	40.0	44	46	38	7	4	41	0	39	12	1	2	.284	155	208	
2008	Dayton Dragons	MID	afx	CIN	2	8	7.19 14	14	0	0	0	0	56.1	55	49	45	9	5	50	0	47	9	3	5	.261	211	270	
2008	Billings Mustangs	PIO	rok	CIN	0	1	10.504	1	0	0	0	0	12.0	13	14	14	4	0	9	0	12	3	0	0	.271	48	57	
2009	Dayton Dragons	MID	afx	CIN	3	8	3.67 15	15	0	0	0	0	81.0	65	42	33	4	5	40	0	66	15	1	6	.220	295	344	
2010	Dayton Dragons	MID	afx	CIN	2	6	4.79 12	12	0	0	0	0	56.1	68	39	30	4	6	28	0	43	5	2	6	.308	221	260	
2010	AZL Reds	AZL	rok	CIN	1	0	3.38 2	2	0	0	0	0	8.0	5	3	3	0	1	4	0	7	0	0	0	.179	28	33	
2010	Lynchburg Hillcats	CAR	afa	CIN	2	1	2.08 5	5	0	0	0	0	26.0	19	9	6	2	2	12	0	25	3	0	3	.198	96	110	
2011	Bakersfield Blaze	CAL	afa	CIN	2	8	4.61 19	19	0	0	0	0	95.2	79	56	49	13	15	59	0	93	11	1	8	.223	355	432	
2011	Carolina Mudcats	SOU	aax	CIN	0	2	7.07 6	6	0	0	0	0	28.0	30	25	22	2	1	23	1	21	3	0	4	.288	104	131	
2012	Bakersfield Blaze	CAL	afa	CIN	0	0	6.00 3	0	0	0	0	0	3.0	4	3	2	1	0	2	0	4	0	0	0	.267	15	17	
2012	Pensacola Blue Wahoo	s SOU	aax	CIN	1	3	5.25 20	0	0	0	0	1	24.0	23	16	14	3	1	20	0	22	5	0	1	.256	90	113	
	Minor League Totals				14	43	5.25124	97	0	0	0	1	466.2	436	322	272	50	43	311	1	419	74	9	39	.249	1750	2136	

# **Daniel Renken**



Full Name: Daniel Renken Born: 7/5/1989 **B/T**: R/R Birthplace: Long Beach, California Ht: 6-3

Resides: Cypress, California College: Cal State Fullerton Wt: 198

**Drafted:** by Cincinnati -- 2010 (25th Round) Obtained: by Cincinnati -- 2010 (25th Round) Pro Resume: 4th season overall; 4th with Reds

2012: Ranked fifth in the organization with 125 strikeouts...ranked among the California League in games started (28, t-1st) and strikeouts (10th)...compiled a 1.80 postseason ERA, which was tied for ninth-best in the California League...for the second straight season, his changeup is rated best in the organization.

2011: Went a combined 8-8 with a 3.52 ERA in 26 starts with Low-A Dayton and High-A Bakersfield...named Reds Minor League Pitcher of the Month for July...on 6/20 vs Lansing, tied a Midwest League record by striking out 10 consecutive batters...ranked among organizational leaders in strikeouts (165, 2nd) and ERA (5th)...named Midwest League Pitcher of the Week for 6/27-7/4...following the season Baseball America selected his changeup as the best in the Reds organization.

Personal: Graduated from Orange Lutheran HS (Orange, CA)...played collegiately at Cal State Fullerton...Twitter handle is @RenkenOne

Team	LG LVL	ORG	w	L	ERA G	GS	CG	SHO	SV	SVO	IP	н	R	ER	HR	нв	вв	IBB	50	WP E	sn c	JIDP	AVG	AB	TBF	
Dayton Dragons	MID afx	CIN	0	0	3.00 5	0	0	0	0	0	6.0	4	2	2	0	1	8	0	4	1	0	0	.200	20	30	
Dayton Dragons	MID afx	CIN	6	8	3.18 20	20	0	0	0	0	113.1	99	49	40	10	6	39	1	141	12	2	9	.234	423	469	
Bakersfield Blaze	CAL afa	CIN	2	0	4.80 6	6	0	0	0	0	30.0	36	24	16	4	4	13	0	24	2	0	1	.300	120	141	
Bakersfield Blaze	CAL afa	CIN	6	9	5.93 28	28	0	0	0	0	142.2	167	106	94	22	5	57	1	125	13	1	6	.293	570	645	
Minor League Totals			14	17	4.69 59	54	0	0	0	0	292.0	306	181	152	36	16	117	2	294	28	3	16	.270	1133	1285	
	Dayton Dragons Dayton Dragons Bakersfield Blaze Bakersfield Blaze	Dayton Dragons MID afx Dayton Dragons MID afx Bakersfield Blaze CAL afa Bakersfield Blaze CAL afa	Dayton Dragons MID afx CIN Dayton Dragons MID afx CIN Bakersfield Blaze CAL afa CIN Bakersfield Blaze CAL afa CIN	Dayton Dragons MID afx CIN 0 Dayton Dragons MID afx CIN 6 Bakersfield Blaze CAL afa CIN 2 Bakersfield Blaze CAL afa CIN 6	Dayton Dragons	Dayton Dragons	Dayton Dragons	Dayton Dragons   MID afx CIN 0 0 3.00 5 0 0	Dayton Dragons   MID afx CIN 0 0 3.00 5 0 0 0	Dayton Dragons   MID afx CIN 0 0 3.00 5 0 0 0 0 0	Dayton Dragons   MID afx CIN   0   0   3.00   5   0   0   0   0   0   0   0   0	Dayton Dragons   MID afx CIN 0 0 3.00 5 0 0 0 0 0 6.0	Dayton Dragons   MID afx CIN 0 0 3.00 5 0 0 0 0 0 6.0 4	Dayton Dragons   MID afx CIN 0 0 3.00 5 0 0 0 0 0 0.6.0 4 2	Dayton Dragons   MID afx CIN 0 0 3.00 5 0 0 0 0 0 0.60 4 2 2	Dayton Dragons   MID afx CIN 0 0 3.00 5 0 0 0 0 0 6.0 4 2 2 0 Dayton Dragons   MID afx CIN 6 8 3.18 20 20 0 0 0 0 113.1 99 49 40 10 Bakersfield Blaze   CAL afa CIN 2 0 4.80 6 6 0 0 0 0 0 142.2 167 106 94 24 Bakersfield Blaze   CAL afa CIN 6 9 5.93 28 28 0 0 0 0 0 142.2 167 106 94 24 16 4 16 4 16 16 16 16 16 16 16 16 16 16 16 16 16	Dayton Dragons   MID afx CIN 0 0 0 3.00 5 0 0 0 0 0 0.0 4 2 2 0 1	Dayton Dragons   MID afx CIN 0 0 3.00 5 0 0 0 0 0 0.0 6.0 4 2 2 0 1 8	Dayton Dragons   MID afx CIN 0 0 0 3.00 5 0 0 0 0 0 6.0 4 2 2 0 1 8 0 0 0 0 0 0 0 0 0 0 0 0 0 0 0 0 0	Dayton Dragons MID afx CIN 0 0 3.00 5 0 0 0 0 0 6.0 4 2 2 0 1 8 0 4 Dayton Dragons MID afx CIN 6 8 3.18 20 20 0 0 0 0 0.113.1 99 49 40 10 6 39 1 141 Bakersfield Blaze CAL afa CIN 2 0 4.80 6 6 0 0 0 0 0 0 0 3.13.1 99 49 40 10 6 39 1 141 Bakersfield Blaze CAL afa CIN 6 9 5.93 28 28 0 0 0 0 0 142.2 167 106 94 22 5 57 1 125	Dayton Dragons MID afx CIN 0 0 3.00 5 0 0 0 0 0 6.0 4 2 2 0 1 8 0 4 1 Dayton Dragons MID afx CIN 6 8 3.18 20 20 0 0 0 0 113.1 99 49 40 10 6 39 1 141 12 Bakersfield Blaze CAL afa CIN 2 0 4.80 6 6 0 0 0 0 0 0 0 3.00 36 24 16 4 4 13 0 24 2 Bakersfield Blaze CAL afa CIN 6 9 5.93 28 28 0 0 0 0 0 142.2 167 106 94 22 5 57 1 125 13	Dayton Dragons MID afx CIN 0 0 3.00 5 0 0 0 0 0 6.0 4 2 2 0 1 8 0 4 1 0 Dayton Dragons MID afx CIN 6 8 3.18 20 20 0 0 0 0 113.1 99 49 40 10 6 39 1 141 12 2 Bakersfield Blaze CAL afa CIN 2 0 4.80 6 6 0 0 0 0 0 142.2 167 106 94 22 5 57 1 125 13 1	Dayton Dragons MID afx CIN 0 0 3.00 5 0 0 0 0 0 6.0 4 2 2 0 1 8 0 4 1 0 0 Dayton Dragons MID afx CIN 6 8 3.18 20 20 0 0 0 0 0 113.1 99 49 40 10 6 39 1 141 12 2 9 Bakersfield Blaze CAL afa CIN 2 0 4.80 6 6 0 0 0 0 0 142.2 167 106 94 22 5 57 1 125 13 1 6	Dayton Dragons MID afx CIN 0 0 3.00 5 0 0 0 0 0 6.0 4 2 2 0 1 8 0 4 1 0 0 200 Dayton Dragons MID afx CIN 6 8 3.18 20 20 0 0 0 0 0 113.1 99 49 40 10 6 39 1 14.1 12 2 9 .234 Bakersfield Blaze CAL afa CIN 2 0 4.80 6 6 0 0 0 0 3.00 36 24 16 4 1 13 0 24 2 0 1 3.00 Bakersfield Blaze CAL afa CIN 6 9 5.93 28 28 0 0 0 0 14.2 2 167 106 94 22 5 57 1 125 13 1 6 .293	Dayton Dragons MID afx CIN 0 0 3.00 5 0 0 0 0 0 0 6.0 4 2 2 0 1 8 0 4 1 0 0 20 Dayton Dragons MID afx CIN 6 8 3.18 20 20 0 0 0 0 0 113.1 99 49 40 10 6 39 1 141.12 2 9 .234 423 Bakersfield Blaze CAL afa CIN 2 0 4.80 6 6 0 0 0 0 142.2 16 2 4 16 4 13 0 24 2 0 1 .300 120 Bakersfield Blaze CAL afa CIN 6 9 5.93 28 28 0 0 0 0 142.2 16 7 106 94 22 5 57 1 125 13 1 6 .293 570	Dayton Dragons MID afx CIN 0 0 3.00 5 0 0 0 0 0 6.0 4 2 2 0 1 8 0 4 1 0 0 .200 20 30 Dayton Dragons MID afx CIN 6 8 3.18 20 20 0 0 0 0 0 113.1 99 49 40 10 6 39 1 141 12 2 9 .234 423 469 Eakersfield Blaze CAL afa CIN 2 0 4.80 6 6 0 0 0 0 0 0 142.2 167 106 94 22 5 57 1 125 13 1 6 .293 570 645

Blue Wahoos

Cincinnati Reds

Southern League

Record Book

2013 PITCHERS

#### **Chad Rogers RHP**

Full Name: Chad Austin Rogers Born: 8/3/1989 Birthplace: Houston, Texas B/T: R/R Resides: Galveston, Texas Ht: 5-11 Wt: 201 College: Galveston Junior College

Drafted: by Cincinnati -- 2010 (28th Round) Obtained: by Cincinnati -- 2010 (28th Round) Pro Resume: 3rd season overall; 3rd with Reds

Career Highlights: In 2012 was an MiLB.com Organizational All-Star, a mid-season California League All-Star and California League Pitcher of the Week for 5/7-5/13...in 2013, after just two professional seasons was invited to his first Major League spring training camp.

2012: Was an MiLB.com Organizational All-Star and a mid-season California All-Star...in 27 starts at High-A Bakersfield and Double-A Pensacola ranked among all Reds farmhands in ERA (2.90, 2nd) and wins (9, t-3rd)...was named California League Pitcher of the Week for 5/7-5/13.

2011: In his first professional season posted a 2.99 ERA in 1 start and 35 relief apps for Low-A Dayton...allowed just 57 hits in 69.1 innings while recording 72 strikeouts and just 24 walks.

Personal: Graduated from Ball High School in Galveston, TX...played at Galveston Junior College...his professional debut was delayed a season after he was bitten on the foot by a shark on 6/27/10 while surfing on the Gulf Coast requiring 60 stitches...twitter handle is @SharkRogers

Yr	Team	LG	LVL	ORG	W	L	ERA G	GS	CG	SHO	SV	SV0	IP	Н	R	ER	HR	ΗВ	ВВ	IBB	S0	WP	BK	GIDP	AVG	AB	TBF	
2011	Dayton Dragons	MID	afx	CIN	6	4	2.99 37	1	0	0	1	2	69.1	57	25	23	3	4	24	0	72	5	0	7	.227	251	283	
2012	Bakersfield Blaze	CAL	afa	CIN	6	4	3.15 21	21	0	0	0	0	111.1	113	48	39	11	2	29	1	88	3	0	7	.263	429	463	
2012	Pensacola Blue Wahoos	SOU	aax	CIN	3	1	1.99 6	6	0	0	0	0	31.2	27	7	7	3	0	6	0	23	0	0	3	.241	112	121	
	Minor League Totals				15	9	2 93 64	28	0	0	1	2	2121	197	80	69	17	6	59	1	183	8	Ω	17	249	792	867	

#### **Josh Smith RHP**



Full Name: Joshua Smith Born: 8/7/1987 Birthplace: Margate, Florida B/T: R/R Resides: Margate, Florida Ht: 6-2 College: Lipscomb University Wt: 219

Drafted: by Cincinnati -- 2010 (21st Round) Obtained: by Cincinnati -- 2010 (21st Round) Pro Resume: 4th season overall; 4th with Reds

2012: Finished 4th in the organization in ERA (3.80), t-3rd in wins (9) and 3rd in strikeouts (140)...ranked 5th in the California League in ERA, 4th in strikeouts, 5th in WHIP (1.29) and 4th among all starters in opponents batting average (.254)...named California League Pitcher of the Week for 5/29-6/5

2011: Named Reds Minor League Pitcher of the Year...went 14-7 with a 2.97 ERA in 26 starts for Low-A Dayton...named Reds Minor League Pitcher of the Month for April...was the starting pitcher for the East team in the Midwest League All-Star Game (1ip, 0h, 2k)...led all Reds minor leaguers in ERA, wins and strikeouts (166)...following the season was selected by MiLB.com as an "Organizational All-Star."

Personal: Graduated from Grandview Prep Academy (Margate, FL)...pitched collegiately at Lipscomb University where in 2010 was named to the Atlantic Sun All-Conference First Team...ranked fourth nationally with 124 strikeouts in '10...set school record on 3/26/10 with 15 strikeouts in a game...tied that record a week later...twitter handle is @J\_A\_Smitty

Yr	Team	LG	LVL	ORG	W	L	ERA G	GS	CG	SHO	SV	SV0	IP	Н	R	ER	HR	ΗВ	ВВ	IBB	S0	WP	BK	GIDP	AVG	AB	TBF	
2010	Billings Mustangs	PIO	rok	CIN	1	2	2.14 12	0	0	0	0	2	21.0	16	5	5	1	4	10	1	28	0	0	1	.216	74	91	
2010	Dayton Dragons	MID	afx	CIN	1	1	2.13 7	0	0	0	1	1	12.2	8	4	3	1	1	6	0	15	0	0	0	.174	46	54	
2011	Dayton Dragons	MID	afx	CIN	14	7	2.97 26	26	0	0	0	0	142.1	122	57	47	10	8	33	0	166	5	0	4	.228	534	579	
2012	Bakersfield Blaze	CAL	afa	CIN	9	8	3.80 27	27	1	0	0	0	147.0	143	71	62	15	9	46	0	140	8	0	9	.254	564	626	
	Minor League Totals				25	18	3.26 72	53	1	0	1	3	323.0	289	137	117	27	22	95	1	349	13	0	14	.237	1218	1350	

# **Robert Stephenson**



Full Name: Robert William Stephenson Born: 2/24/1993 Birthplace: Martinez, California **B/T**: R/R

Ht: 6-2 Resides: Goodyear, Arizona College: None Wt: 193

Drafted: by Cincinnati -- 2011 (1st Round) Obtained: by Cincinnati -- 2011 (1st Round) Pro Resume: 2nd season overall; 2nd with Reds

2012: Following the season was tabbed by Baseball America as the second-best prospect in the Reds organization...also recognized by the publication as having the system's best fastball and best curveball...in his first professional season went a combined 3-4 with a 3.19 ERA in 15 starts for Rookie Billings and Low-A Dyaton holding opponents to a .222 avg striking out 72 batters in 65 innings...made his professional debut on 6/19 vs Missoula (5ip, 3h, 1r, 1bb, 8k)...named the Reds' No. 3 prospect by MLB.com during the season

Personal: Graduated from Alhambra HS (Martinez, CA) where in 2011 threw consecutive no-hitters to open the baseball season...held a 4.2 grade point average in high school...tabbed the California Gatorade Player of the year in 2011...ranked as the 25th-best prospect and 12th-best right handed pitcher available in the 2011 draft by Baseball America...named by Baseball America in December 2011 as the Reds' seventh-best prospect...selected 27th overall in the 2011 First-Year Player Draft...was committed to the University of Washington

Yr	Team	LG	LVL	ORG	W	L	ERA G	GS	CG	SHO	SV	SV0	IP	Н	R	ER	HR	ΗВ	вв	IBB	SO	WP	BK	GIDP	AVG	AB	TBF
2012	Billings Mustangs	PIO	rok	CIN	1	0	2.05 7	7	0	0	0	0	30.2	22	11	7	2	1	8	0	37	7	0	0	.195	113	123
2012	Dayton Dragons	MID	afx	CIN	2	4	4.19 8	8	0	0	0	0	34.1	32	23	16	4	3	15	0	35	5	2	3	.246	130	150
	Minor League Totals				3	4	3.19 15	15	0	0	0	0	65.0	54	34	23	6	4	23	0	72	12	2	3	.222	243	273

#### Loek van Mil **RHP**



Full Name: Ludovicus Jacobus Maria van Mil Born: 9/15/1984

Birthplace: Oss, Netherlands B/T: R/R Resides: Utrecht, Netherlands Ht: 7-1 College: None Wt: 250

Drafted: signed as a non-drafted free agent by Minnesota on 7/7/05

Obtained: signed as a minor league free agent on 12/14/12

Pro Resume: 8th season overall; 1st with Reds

Career Highlights: Signed by the Minnesota Twins as a non-drafted free agent on 7/7/05... represented the Netherlands in the Baseball World Cup in 2007...selected to the Dutch National Team for the 2008 Olympics, but did not play due to injury...traded to the Angels organization as the PTBNL in exchange for LHP Brian Fuentes on 8/27/10...acquired by the Indians organization for future considerations on 5/5/12...member of Team Netherlands in the 2013 World Baseball Classic.

Personal: First name is pronounced "Luke"...Graduated from Erasmus HS in the Netherlands...At 7-1, is the tallest player in pro baseball...twitter handle is @loekvm

Yr	Team	LG LV	L ORG	w	L	ERA G	GS	CG	SHO	SV	SVO	IP	Н	R	ER	HR	нв	вв	IBB	SO	WP	вк	GIDP	AVG	AB	TBF
2006	GCL Twins	GCL ro	k MIN	1	2	3.30 10	8	0	0	0	0	43.2	51	31	16	3	4	17	1	24	4	1	0	.290	176	203
2007	Elizabethton Twins	APP ro	k MIN	2	2	2.63 13	0	0	0	0	0	24.0	14	10	7	0	0	17	0	23	7	1	2	.171	82	101
2008	Beloit Snappers	MID af	x MIN	2	2	3.22 28	0	0	0	3	6	44.2	36	21	16	5	3	25	1	42	8	0	3	.221	163	198
2009	Fort Myers Miracle	FSL af	a MIN	0	0	2.86 25	0	0	0	5	8	34.2	29	11	11	3	3	17	0	23	2	0	6	.236	123	146
2009	New Britain Rock Cats	EAS aa	x MIN	1	1	2.45 8	0	0	0	1	1	7.1	7	2	2	0	0	6	1	5	0	0	2	.269	26	33
2010	Fort Myers Miracle	FSL af	a MIN	0	1	4.50 3	0	0	0	0	0	4.0	4	2	2	0	2	0	0	6	0	0	2	.267	15	17
2010	New Britain Rock Cats	EAS aa	x MIN	1	2	6.37 23	0	0	0	0	1	29.2	40	24	21	1	2	22	2	21	3	0	2	.315	127	154
2010	Arkansas Travelers	TEX aa	x LAA	0	0	0.00 1	0	0	0	0	0	1.0	0	0	0	0	0	1	0	0	0	0	0	.000	3	4
2011	Arkansas Travelers	TEX aa	x LAA	3	5	2.04 30	1	0	0	0	1	66.1	53	22	15	4	7	23	2	46	3	0	3	.220	241	278
2012	Salt Lake Bees	PCL aa	a LAA	1	0	6.30 8	0	0	0	0	0	10.0	12	10	7	1	0	5	0	5	2	0	0	.286	42	47
2012	Akron Aeros	EAS aa	x CLE	1	1	1.94 27	0	0	0	0	3	46.1	34	11	10	2	0	11	1	40	5	0	2	.204	167	181
2012	Columbus Clippers	INT aa	a CLE	0	0	6.48 6	0	0	0	0	0	8.1	12	6	6	1	0	7	0	4	0	0	1	.343	35	42
	Minor League Totals			12	16	3.18182	9	0	0	9	20	320.0	292	150	113	20	21	151	8	239	34	2	23	.243	1200	1404

Cincinnati Reds

Southern League

Review

Record Book

# 2013 Position Players

# Nevin Ashley



Full Name: Nevin Robert Ashley

Birthplace: Vincennes, Indiana

B/T: R/R

Resides:Evansville, INHt: 6-1College:Indiana State UniversityWt: 225

Drafted: by Tampa Bay -- 2006 (6th Round)

Obtained: signed as a minor league free agent on 11/19/12

Pro Resume: 8th season overall; 1st with Reds

Career Highlights: In 2009 and 2010 was voted the best defensive catcher in the Rays' organization...in 2009 was a mid-season Florida State League All-Star...in 2006 was an Appalachian League All-Star, Topps Rookie All-Star and Baseball America Rookie All-Star

2012: Made 50 apps for TB's GCL and Triple-A Durham clubs...following the season became a minor league free agents and on 11/19 was signed by the Reds to a minor league contract with an invitation to 2013 Major League spring training camp.

2011: In 112 apps at Double-A Montgomery and Triple-A Durham combined to hit .263 with a career-high 16 doubles...overall threw out 33/83 baserunners attempting to steal (40%)...following the season played in the Dominican Winter League...was outrighted off the roster to make room for Luke Scott

2010: Spent most of the season with Double-A Montgomery...led Southern League catchers in fielding percentage (.992) and threw out 34/83 baserunners (41%)... was not on the Rays' ALDS roster but traveled with the club as a backup catcher.

2009: Threw out 48/101 baserunners (48%)...following the season played in the Arizona Fall League where he was named to the All-Prospect team (.366, 2hr, 14rbi)...during the AFL season, was the catcher in Stephen Strasburg's professional debut.

2007: Led all Southern League catchers in fielding percentage (.992) and led all minor league catchers by stealing 20 bases

Personal: Played baseball and football at North Know High School in Bicknell, Indiana, where he was an honor roll student and 3-time class president...in baseball at Indiana State University was first-team All-Missouri Valley Conference and ESPN The Magazine Academic All-District.

Year	Team L	.G	LVL	ORG	AVG	G	AB	R	н	2B	3В	HR	RBI	ВВ	IBB	so	SB	cs	OBP	SLG	OPS	SF	SAC	нвр	GIDP	TPA	
2006	Princeton Devil Rays Al	PP	rok	TB	.333	47	153	25	51	8	1	4	28	21	0	40	7	3	.440	.477	.917	1	1	9	3	185	
2007	Columbus Catfish Sa	AL	afx	TB	.280	119	429	76	120	13	8	12	60	49	1	92	20	8	.354	.431	.785	7	1	4	9	490	
2008	Vero Beach Devil Rays F	SL	afa	TB	.235	102	327	37	77	12	1	4	26	49	0	79	5	6	.348	.315	.663	1	1	8	8	386	
2009	Montgomery Biscuits St	OU	aax	TB	.212	35	118	10	25	7	1	1	15	18	0	31	0	0	.331	.314	.645	0	0	3	9	139	
2009	Charlotte Stone Crabs FS	SL	afa	TB	.240	62	200	22	48	7	3	2	21	22	0	47	7	4	.343	.335	.678	3	0	11	6	236	
2010	Montgomery Biscuits St	OU	aax	TB	.255	92	341	49	87	14	3	7	45	34	2	76	4	2	.333	.375	.708	6	1	9	7	391	
2010	Durham Bulls IN	NT .	aaa	TB	.167	7	24	2	4	0	0	1	2	1	0	7	1	0	.200	.292	.492	0	1	0	0	26	
2011	Montgomery Biscuits St	OU	aax	TB	.280	80	279	35	78	15	2	6	33	36	2	66	2	3	.387	.412	.799	2	1	14	6	332	
2011	Durham Bulls IN	NT .	aaa	TB	.218	32	101	9	22	1	1	2	15	5	0	29	0	1	.273	.307	.580	1	2	3	3	112	
2012	GCL Rays G	CL	rok	TB	.333	15	45	6	15	3	0	1	5	7	0	6	2	0	.434	.467	.901	0	0	1	0	53	
2012	Durham Bulls IN	NT .	aaa	TB	.245	35	110	18	27	6	1	5	13	15	1	25	1	1	.357	.455	.812	0	1	4	3	130	
	Minor League Totals				.260	626	2127	289	554	86	21	45	263	257	6	498	49	28	.355	.384	.739	21	9	66	54	2480	

# Tucker Barnhart





Full Name: Tucker J. Barnhart

Born: 1/7/1991

Birthplace: Indianapolis, Indiana

B/T: S/R

Resides: Brownsburg, Indiana

Ht: 5-8

College: None

Wt: 188

**Drafted:** by Cincinnati -- 2009 (10th Round) **Obtained:** by Cincinnati -- 2009 (10th Round) **Pro Resume:** 5th season overall; 5th with Reds

Career Highlights: For the second straight season is rated by Baseball America the best defensive catcher in the organization...in 2012 was rated by California League managers the best defensive catcher in the circuit...following the 2011 season received Minor League Baseball's prestigious Rawlings Gold Glove Award for catchers...was the organization's Minor League Player of the Month for June 2012...was invited to Major League spring training camp in both 2011 and 2012.

2012: Made 59 apps at High-A Bakersfield and played in 41 games for Double-A Pensacola...Reds' Minor League Player of the Month for June (19g, .382, 3hr, 12rbi, 1.057ops)

2011: Spent the season at Low-A Dayton...committed just two errors...recorded a 13-game hitting streak from 5/13-5/31

Personal: Graduated from Brownsburg (IN) High School...attended 2011 and 2012 Redsfests...twitter handle is @Tucker\_Barnhart

Year	Team	LG	LVL	ORG	AVG	G	AB	R	Н	2B	3B	HR	RBI	BB	IBB	SO	SB	CS	OBP	SLG	OPS	SF	SAC	HBP	GIDP	TPA
2009	GCL Reds	GCL	rok	CIN	.208	14	48	5	10	2	0	0	6	6	1	9	0	0	.291	.250	.541	1	0	0	1	55
2010	Billings Mustangs	PIO	rok	CIN	.306	35	111	17	34	9	0	0	12	18	0	25	4	1	.412	.387	.799	0	0	2	2	131
2011	Dayton Dragons	MID	afx	CIN	.273	97	326	47	89	24	2	3	43	37	0	59	2	1	.344	.387	.731	5	3	1	9	372
2012	Bakersfield Blaze	CAL	afa	CIN	.278	59	198	26	55	12	1	4	22	29	0	45	0	2	.371	.409	.780	1	2	1	4	231
2012 P	ensacola Blue Waho	osS0U	aax	CIN	.200	41	130	10	26	4	1	2	12	11	0	22	1	1	.262	.292	.554	0	1	0	5	142
	Minor League Totals	•			.263	246	813	105	214	51	4	9	95	101	1	160	7	5	.345	.369	.714	7	6	4	21	931

# **Chris Berset**

# **Born:** 1/27/1988

2013 Position Players

Birthplace: Vienna, VirginiaB/T: S/RResides: Vienna, VirginiaHt: 5-11College: University of MichiganWt: 201

**Drafted:** by Cincinnati -- 2010 (20th Round) **Obtained:** by Cincinnati -- 2010 (20th Round) **Pro Resume:** 4th season overall; 4th with Reds

Full Name: Chris Berset

2012: Batted a combined .219 with 5 HR and 20 RBI in 56g with High-A Bakersfield and Double-A Pensacola...following the season, played for Great Britain in the World Baseball Classic Qualifiers from 9/20-9/23 and hit .125 with 1 RBI in 3g

Personal: Graduated from The Heights School (Potomac, MD)...played collegiately for four years at the University of Michigan where he was an All-Big Ten Second Team Catcher ('10)...earned Big Ten Sportsmanship Award ('10) and the U-M Athletic Academic Achievement Award ('10)... was the Wolverines team co-captain in 2010 and named to the 2010 Coleman Company Johnny Bench Award watch list...Twitter handle is @ CBerset10

Year	Team	LG	LVL	ORG	AVG	G	AB	R	Н	2B	3B	HR	RBI	BB	IBB	S0	SB	CS	OBP	SLG	OPS	SF	SAC	HBP	GIDP	TPA
2010	Billings Mustangs	PIO	rok	CIN	.244	31	86	9	21	5	0	1	9	15	0	16	2	3	.381	.337	.718	0	1	4	1	106
2011	Dayton Dragons	MID	afx	CIN	.215	58	177	27	38	9	1	2	23	33	0	36	3	3	.359	.311	.670	2	1	8	2	221
2012P	ensacola Blue Waho	osS0L	J aax	CIN	.227	7	22	3	5	0	0	0	1	3	0	3	0	0	.346	.227	.573	0	0	1	3	26
2012	Bakersfield Blaze	CAL	afa	CIN	.217	49	161	22	35	8	0	5	19	22	0	27	1	2	.319	.360	.679	2	0	3	9	188
	Minor League Totals	5			.222	145	446	61	99	22	1	8	52	73	0	82	6	8	.349	.330	.678	4	2	16	15	541

# **Theo Bowe**



Full Name: Theodis Bowe Born: 8/5/1990
Birthplace: Milford, Delaware B/T: R/R
Resides: Ellendale, Delaware Ht: 5-9

**Drafted:** by Cincinnati -- 2008 (21st Round) **Obtained:** by Cincinnati -- 2008 (21st Round) **Pro Resume:** 6th season overall; 6th with Reds

2012: Batted a combined .290 with 3 HR and 41 RBI in 120g with Low-A Dayton and High-A Bakersfield...his 70 stolen bases ranked second-most among Reds farmhands and fourth-most among all Minor Leaguers...with Bakersfield, ranked among the California League leaders in hitting (.314, 7th) and stolen bases (58, 3rd)...had a 16 game hitting streak with Bakersfield from 6/22-7/9, which was tied for the fourth longest streak in the organization (.381, 1 HR, 18 RBI)...following the season was selected by MiLB.com as an "Organizational All-Star."

Wt: 167

Personal: Graduated from Milford Senior High School (DE)...Twitter handle is @TBtooez

College: None

Year	Team	LG	LVL	ORG	AVG	G	AB	R	Н	2B	3B	HR	RBI	BB	IBB	S0	SB	CS	OBP	SLG	OPS	SF	SAC	HBP	GIDP	TPA
2008	GCL Reds	GCL	rok	CIN	.200	31	105	16	21	2	1	0	6	12	0	29	6	0	.288	.238	.526	0	1	1	3	119
2009	GCL Reds	GCL	rok	CIN	.287	31	101	15	29	5	1	0	9	14	0	21	15	4	.375	.356	.731	3	1	2	0	121
2010	Billings Mustangs	PIO	rok	CIN	.300	44	130	21	39	3	1	1	9	17	0	24	12	9	.384	.362	.746	2	1	2	1	152
2011	Dayton Dragons	MID	afx	CIN	.244	85	266	45	65	7	5	1	24	31	1	62	20	9	.328	.320	.648	2	3	3	1	305
2012	Dayton Dragons	MID	afx	CIN	.186	24	86	8	16	1	2	0	2	12	0	19	12	1	.286	.244	.530	0	2	0	1	100
2012	Bakersfield Blaze	CAL	afa	CIN	.314	96	373	65	117	13	2	3	39	45	0	72	58	28	.391	.383	.774	4	6	5	2	433
	Minor League Totals				.270	311	1061	170	287	31	12	5	89	131	1	227	123	51	.354	.336	.691	11	14	13	8	1230

Review

Record Book

# 2013 Position Players

# Ray Chang INF

**B** 

Full Name: Raymond Bo-Shue Chang

Born: 8/24/1983

Birthplace: Kansas City, Missouri

B/T: R/R

Resides: Leawood, Kansas Ht: 6-1
College: Rockhurst University Wt: 215

**Drafted:** signed as a non-drafted FA by San Diego on 7/4/2005 **Obtained:** signed as a minor league free agent in January 2013

Pro Resume: 9th season overall; 1st with Reds

2012: Once again invited to Minnesota's big league camp as a non-roster player...played in 89 games with Triple-A Rochester primarily as a third baseman...also appeared at first base, second base and shortstop...was on Team China's provisional roster for the 2013 World Baseball Classic.

2011: Was a Twins non-roster invitee to big league camp...split the season with Double-A New Britain and Triple-A Rochester...was placed on the disabled list when he suffered a broken left fibula in a May 30 game (collision in the field while playing SS).

2010: Spent the season with Double-A Portland after signing with the Red Sox as a minor league free agent...on August 30 was placed on the disabled list with a fracture finger on his right hand...named Best Defensive Third Baseman in the Eastern League by Baseball America.

2009: Batted .297 in 77 games split between High-A Lynchburg and Double-A Altoona...batted .455 (5-for-11) in 3 games for China in the WBC

2008: Spent time with Double-A San Antonio and Triple-A Portland before being released by the Padres organization on June 4...signed with Pittsburgh on June 16 and reported to Double-A Altoona...played in five games before two trips to the DL with bone spurs in his right elbow

Personal: Graduated from Rockhurst HS (KS) in 2001...is a 2005 graduate of Rockhurst University with a degree in international business

# Juan Duran OF



Full Name: Juan Albert Duran Born: 9/2/1991

Birthplace:Santo Domingo, Dominican RepublicB/T: R/RResides:Santo Domingo, Dominican RepublicHt: 6-7College:Cal State FullertonWt: 228

**Drafted:** signed as a non-drafted free agent on 2/27/08 **Obtained:** signed as a non-drafted free agent on 2/27/08 **Pro Resume:** 6th season overall; 6th with Reds

2012: Moved up to High-A Bakersfield...ranked 5th on the team with home runs (12) and 3rd in RBI (57)

2011: Transitioned to full-season ball with Low-A Dayton...ranked 2nd on the team in home runs (16) and RBI (71)

2008: Following the 2008 season was named by Baseball America as the ninth-best prospect in the Reds organization.

Personal: Has advanced a level each season in the Reds organization...signed out of the Dominican Republic in 2008

rear	ieam	LG	LVL	ORG AVG	G	AB	R	н	28	3B	нк	RBI	BB	IBB	50	SB	US	OBP	SLG	UPS	SF	SAC	нвы	GIDP	IPA	
2008	DSL Reds	DSL	rok	CIN .215	41	135	15	29	3	4	1	14	24	0	47	8	5	.340	.319	.659	1	1	2	2	163	
2009	GCL Reds	GCL	rok	CIN .177	45	164	15	29	7	4	0	17	8	0	52	0	0	.218	.268	.486	1	0	1	2	174	
2010	Billings Mustangs	PI0	rok	CIN .244	54	201	23	49	10	1	6	25	19	0	71	2	3	.309	.393	.702	0	1	0	7	221	
2011	Dayton Dragons	MID	afx	CIN .264	104	367	48	97	21	2	16	71	34	1	152	1	4	.329	.463	.792	1	0	2	5	404	
2012	Bakersfield Blaze	CAL	afa	CIN .237	106	422	47	100	16	2	12	57	26	0	151	3	2	.286	.370	.656	5	0	5	10	458	
	Minor League Totals			.236	350	1289	148	304	57	13	35	184	111	1	473	14	14	.300	.382	.681	8	2	10	26	1420	

# Josh Fellhauer C

2013 Position Players

Full Name: Joshua Nicholas Fellhauer Born: 3/24/1988

Birthplace:Pomona, CAB/T:L/LResides:Rancho Cucamonga, CAHt:5-9College:Cal State FullertonWt:192

Drafted: by Cincinnati -- 2009 (7th Round)
Obtained: by Cincinnati -- 2009 (7th Round)
Pro Resume: 5th season overall; 5th with Reds

2012: Tabbed by Baseball America as having the system's best strike zone discipline...ranked second in the Southern League and third in the organization in batting (.314)...ranked second in the Southern League with a .409 OBP...named a Southern League Mid-Season and Postseason All-Start...was the Topps Southern League Player of the Month for August (.372, 6 2b, 1 hr, 14 rbi, 3 sb, .505 obp, .476 slg)...following the season played for Leones del Caracas in Venezuelan Winter League

2011: Batted a combined .280 with 5 HR, 53 RBI and 10 stolen bases in 127 games with High-A Bakersfield and Double-A Carolina...named California League Mid-Season All-Star

2010: Batted .240 with 6 HR and 42 RBI in 129 games with High-A Lynchburg...hit safely in 11 straight games from 4/19-4/30 (14-43, .326)

2009: In his first professional season batted .280 with 7 HR and 23 RBI in 57 games with Low-A Dayton...recorded a 14-game hitting streak from 7/8-7/23 (22-57, .386, 3hr, 7rbi)...homered in 3 straight games from 7/19-7/22...collected a season-high 4 hits on 7/11 at Cedar Rapids.

PERSONAL: Graduated from Rancho Cucamonga HS...played collegiately at Cat State Fullerton... in 2008 was a member of the US National Team that went 24-0 en route to the FISU World Championship gold medal in the Czech Republic...grandfather, Richard, pitched for the St. Louis Browns...father, Robert, was a former 6th

Year	Team	LG	LVL	ORG	AVG	G	AB	R	Н	2B	3B	HR	RBI	BB	IBB	S0	SB	CS	OBP	SLG	OPS	SF	SAC	HBP	GIDP	TPA	
2009	Dayton Dragons	MID	afx	CIN	.280	57	236	31	66	16	2	7	23	19	0	34	7	4	.351	.453	.804	0	2	7	6	264	
2010	Lynchburg Hillcats	CAR	afa	CIN	.240	129	496	50	119	25	1	6	42	36	0	82	8	7	.297	.331	.628	4	9	6	11	552	
2011	Bakersfield Blaze	CAL	afa	CIN	.281	99	388	56	109	24	1	5	44	46	1	68	9	10	.362	.387	.749	0	5	3	9	442	
2011	Carolina Mudcats	SOU	aax	CIN	.278	28	72	12	20	3	0	0	9	10	0	18	1	2	.366	.319	.685	0	0	0	0	82	
2012 P	ensacola Blue Waho	osS0U	aax	CIN	.314	117	338	50	106	20	2	4	41	54	1	54	6	4	.409	.420	.829	2	3	2	6	399	
	Minor League Totals				.275	430	1530	199	420	88	6	22	159	165	2	256	31	27	.351	.383	.734	6	19	18	32	1739	

# **Michael Gilmartin**





Full Name: Michael Gilmartin

Born: 7/14/87

Birthplace: Thousand Oaks, California

B/T: S/R

Resides: Moorpark, California

Ht: 6-0

College: Wofford College

Wt: 190

**Drafted:** by Oakland -- 2009 (27th Round)

Obtained: selected from Oakland in the Triple-A phase of the 2012 Rule 5 Draft

Pro Resume: 5th season overall; 1st with Reds

2011: Ranked second among A's minor leaguers in triples (9), sixth in RBI (75), seventh in extra-base hits (48) and total bases (215) and eighth in hits (13)...named a California League Mid-Season All-Star

2010: Ranked ninth among A's organizational leaders in stolen bases (15) and tied for sixth in doubles (30)

**PERSONAL:** Graduated from Crespi Carmelite HS (Encino, CA)...played collegiately at Wofford College (Spartansburg, SC)...originally selected by Oakland in the 27th round of the 2009 First-Year Player Draft

Year	Team	LG	LVL	ORG	AVG	G	AB	R	Н	2B	3B	HR	RBI	BB	IBB	S0	SB	CS	OBP	SLG	OPS	SF	SAC	HBP	GIDP	TPA
2009	Vancouver Canadians	NOR	asx	OAK	.232	60	228	34	53	10	1	3	22	25	0	51	5	2	.320	.325	.645	1	6	5	7	265
2010	Kane County Cougars	MID	afx	OAK	.245	119	421	41	103	30	4	5	53	46	0	118	15	5	.326	.371	.697	4	7	7	8	485
2011	Stockton Ports	CAL	afa	OAK	.264	124	492	71	130	25	9	14	75	51	2	124	4	6	.338	.437	.775	5	1	6	8	555
2012	Stockton Ports	CAL	afa	OAK	.256	118	430	58	110	18	0	9	52	47	0	98	4	3	.339	.360	.699	0	2	7	9	486
	Minor League Totals				.252	421	1571	204	396	83	14	31	202	169	2	391	28	16	.332	.382	.714	10	16	25	32	1791

Cincinnati Reds

Southern League

Record Book

# Brodie Greene INF



**Full Name:** Brodie William Greene **Born:** 9/25/1987

Birthplace: Tyler, TexasB/T: R/RResides: Nacogdoches, TexasHt: 6-0College: Texas A&MWt: 202

**Drafted:** by Cincinnati -- 2010 (4th Round) **Obtained:** by Cincinnati -- 2010 (4th Round) **Pro Resume:** 4th season overall; 4th with Reds

2013 Position Players

**2011:** Named California League Player of the Week for 7/18-7/25...following the season played for the Phoenix Desert Dogs in the prestigious Arizona Fall League..ranked among organizational leaders in RBI (81, T3rd) and steals (38, 4th).

**2010:** In his first professional season batted .269 with 1 HR, 20 RBI and 8 stolen bases in 70 games for High-A Lynchburg...appeared in 46g at SS, 8g at 2B, 6g in LF, 6g in RF and 1g in CF...on 6/25 at Kinston, in his fourth pro game went 4-for-5...belted his first professional home run on 6/28 vs Myrtle Beach.

**PERSONAL:** Graduated from Bullard HS (Bullard, TX)...played collegiately for four years at Texas A&M where as a senior belted a 10th inning 2-run homer to beat Baylor and win the Big 12 championship....second team All-Big 12 in 2010...first team All-Big 12 in 2009...originally drafted by the Philadelphia Phillies in 2009 (37th round)...Twitter handle is @BWGreene4

Year	Team	LG	LVL	ORG	AVG	G	AB	R	Н	2B	3B	HR	RBI	BB	IBB	SO	SB	CS	OBP	SLG	OPS	SF	SAC	HBP	GIDP	TPA	
2010	Lynchburg Hillcats	CAR	afa	CIN	.269	70	264	38	71	11	1	1	20	22	0	50	8	3	.327	.330	.657	5	3	3	5	297	
2011	Bakersfield Blaze	CAL	afa	CIN	.287	126	502	79	144	21	6	14	79	41	1	75	36	9	.344	.436	.780	3	6	4	5	556	
2011	Carolina Mudcats	SOU	aax	CIN	.278	5	18	3	5	1	0	0	2	1	0	0	2	0	.316	.333	.649	0	0	0	0	19	
2012 P	ensacola Blue Waho	osS0U	aax	CIN	.244	124	435	46	106	22	3	3	46	43	0	70	12	4	.319	.329	.648	4	7	7	7	496	
	Minor League Totals				.267	325	1219	166	326	55	10	18	147	107	1	195	58	16	.331	.373	.704	12	16	14	17	1368	

# **Stephen Hunt**





Full Name: Stephen Hunt Born: 1/11/1989

Birthplace: Tampa, FloridaB/T: L/LResides: Tampa, FloridaHt: 5-11College: University of South FloridaWt: 192

**Drafted:** by Cincinnati -- 2010 (15th Round) **Obtained:** by Cincinnati -- 2010 (15th Round) **Pro Resume:** 4th season overall; 4th with Reds

2012: Batted a combined .206 with 2 HR and 24 RBI in 78 games with High-A Bakersfield and Double-A Pensacola

2011: Ranked 10th among all Reds farmhands with a .291 average...named California League Player of the Week for 4/18-4/25...hit safely in 20 straight games from 4/20-5/16 (35-78, .449)

**PERSONAL:** Graduated from Jesuit HS (Tampa, FL)...played collegiately at the University of South Florida where in 2010 led the Bulls in nearly every offensive category...while with USF earned Louisville Slugger Freshman All-American honors, Big East All-Tournament Team honors (2008) and appeared on the Big East Weekly Honor Roll...also pitched in college...originally drafted in the 17th round by Oakland in the 2007 First-Year Player Draft...his Twitter handle is @huntpiece89

rear .	Team	LG	LVL	ORG	AVG	G	AB	R	Н	2B	3B	HR	RBI	BB	IBB	S0	SB	CS	OBP	SLG	OPS	SF	SAC	HBP	GIDP	TPA	
2010	AZL Reds	AZL	rok	CIN	.338	22	77	12	26	6	0	0	10	10	0	22	0	2	.409	.416	.825	1	0	0	3	88	
2010	Billings Mustangs	PIO	rok	CIN	.170	14	47	6	8	3	0	2	5	7	0	16	2	0	.273	.362	.635	1	0	0	1	55	
2011	Bakersfield Blaze	CAL	afa	CIN	.291	104	378	44	110	27	3	8	59	36	3	96	3	3	.353	.442	.795	1	3	1	6	419	
2012 P	ensacola Blue Wahoos	sS0U	aax	CIN	.213	28	47	4	10	1	0	0	4	8	0	14	0	0	.321	.234	.555	1	1	0	0	57	
2012	Bakersfield Blaze	CAL	afa	CIN	.205	50	176	12	36	8	1	2	20	18	1	28	0	1	.286	.295	.581	2	1	3	1	200	
	Minor Loaduo Totale				262	210	725	70	100	45	4	12	90	70	4	176	5	6	335	205	720	6	5	4	11	910	

# Ryan LaMarre

OF



Full Name: Ryan M. LaMarre Born: 11/21/1988

Birthplace:Royal Oak, MichiganB/T:R/LResides:Jackson, MichiganHt:6-1College:University of MichiganWt:204

**Drafted:** by Cincinnati -- 2010 (2nd Round) **Obtained:** by Cincinnati -- 2010 (2nd Round) **Pro Resume:** 4th season overall; 4th with Reds

Career Highlights: Following each of the last 3 seasons was rated by Baseball America the best defensive outfielder in the organization...in 2012 was a mid-season Southern League All-Star...in 2013 was invited to Major League spring training camp for the first time...while in minor league camp made 5 apps for the Reds during spring training in 2011 and 8 apps with the Major League club in 2012.

2012: Completed his first full season at Double-A...with 30 stolen bases ranked t-4th among all Reds farmhands and fifth in the Southern League

2011: Batted a combined .278 with 6 HR, 47 RBI and 55 steals in 122 games with High-A Bakersfield and Double-A Carolina...ranked second in the organization, third in the California League and T7th among all minor leaguers with 55 stolen bases...for the second consecutive season, Baseball America named him the organization's Best Defensive Outfielder...entered the season as the Reds' 11th-best prospect as named by BA...named a MiLB.com Organization All-Star at the conclusion of the year.

2010: In his first professional season batted a combined .276 with 6 HR, 32 RBI and 19 stolen bases for Low-A Dayton and High-A Lynchburg... following the season Baseball America named him the Reds organization's best defensive outfielder.

**Personal:** Graduated from Lumen Christi High School in Jackson, MI, where he earned varsity letters in baseball, football, and hockey...played baseball at the University of Michigan, where he was All-Big 10 first team in 2010 and second team in 2009...was named to the All-Big 10 tournament team in 2010...in 2009 earned the Bill Freehan Award as UM's top hitter...he owns the sixth-highest single-season batting average in Michigan history (.419, 2010)...was the Win, Lose or Draw champion at Redsfest 2011 and 2012...his Twitter handle is @RyanLaMarre4

Year	Team	LG	LVL	ORG	AVG	G	AB	R	Н	2B	3B	HR	RBI	BB	IBB	S0	SB	CS	OBP	SLG	OPS	SF	SAC	HBP	GIDP	TPA	
2010	Dayton Dragons	MID	afx	CIN	.282	60	227	44	64	11	0	5	29	21	0	53	18	7	.370	.396	.766	2	1	12	6	263	
2010	Lynchburg Hillcats	CAR	afa	CIN	.222	8	27	2	6	2	0	1	3	2	0	4	1	1	.276	.407	.683	0	0	0	0	29	
2011	Bakersfield Blaze	CAL	afa	CIN	.279	117	445	78	124	17	3	6	47	42	1	97	52	14	.347	.371	.718	6	2	8	8	504	
2011	Carolina Mudcats	SOU	aax	CIN	.267	5	15	3	4	1	0	0	0	3	0	3	3	0	.421	.333	.754	0	0	1	0	19	
2012 Pe	ensacola Blue Wahoo	os <b>S</b> OU	aax	CIN	.263	133	482	68	127	22	3	5	32	60	0	119	30	10	.356	.353	.709	2	4	10	5	558	
	Minor League Totals				.272	323	1196	195	325	53	6	17	111	128	1	276	104	32	.355	.369	.723	10	7	31	19	1373	

# **Devin Lohman**





Full Name: Devin Lohman

Born: 4/14/1989

Birthplace: Santa Maria, California

Resides: Pismo Beach, California

College: Long Beach State

Born: 4/14/1989

B/T: R/R

Ht: 6-1

Wt: 185

**Drafted:** by Cincinnati -- 2010 (3rd Round) **Obtained:** by Cincinnati -- 2010 (3rd Round) **Pro Resume:** 4th season overall; 4th with Reds

**2012:** Ranked among the organization leaders in stolen bases (34, 3rd) and RBI (70, 4th)...ranked 6th in the California League in stolen bases... was hit by a pitch 15 times, tied for the most in the California League...following the season was named by Baseball America as the system's best defensive infielder...selected by MiLB.com as an "Organizational All-Star"

Personal: Graduated from Righetti HS (Santa Maria, CA)...played collegiately at Long Beach State...originally drafted by the Rockies in the 42nd round of the 2007 draft... cousin, Wes Chisnel, played in the Expos organization for five years...twitter handle is @D\_lohest

Year	Team	LG	LVL	ORG	AVG	G	AB	R	н	2B	3B	HR	RBI	ВВ	IBB	SO	SB	CS	OBP	SLG	OPS	SF	SAC	НВР	GIDP	TPA
2010	Billings Mustangs	PIO	rok	CIN	.239	64	230	33	55	12	2	1	31	24	0	47	2	5	.324	.322	.646	2	8	6	5	270
2011	Dayton Dragons	MID	afx	CIN	.208	62	207	14	43	5	1	1	31	17	0	47	9	2	.269	.256	.525	2	8	1	1	235
2011	Billings Mustangs	PIO	rok	CIN	.322	29	115	23	37	4	0	4	21	16	0	22	6	2	.420	.461	.881	2	0	5	3	138
2011	Bakersfield Blaze	CAL	afa	CIN	.331	39	130	25	43	10	2	5	17	13	0	23	4	2	.400	.554	.954	0	2	2	3	147
2012	Bakersfield Blaze	CAL	afa	CIN	.257	130	494	80	127	23	3	14	70	60	1	108	34	9	.353	.401	.754	3	3	15	6	575
	Minor League Totals				.259	324	1176	175	305	54	8	25	170	130	1	247	55	20	.345	.383	.728	9	21	29	18	1365

Cincinnati Reds

Southern League

Record Book

**Donald Lutz INF** 

Full Name: Donald Thomas Lutz Born: 2/6/1989 Birthplace: Watertown, New York B/T: L/R Resides: Friedberg, Germany Ht: 6-2 Wt: 251 College: None

**Drafted:** signed as a non-drafted free agent on 7/17/07 Obtained: signed as a non-drafted free agent on 7/17/07 Pro Resume: 6th season overall; 6th with Reds

2013 Position Players

Career Highlights: Is rated by Baseball America as the best power hitter in the organization...in 2012 was a mid-season California League All-Star...in September 2012 hit .308 for Germany in the 2013 World Baseball Classic qualifying round...was Arizona Fall League Player of the Week for 10/15-10/21, 2012...twice in his career has hit for the cycle, on 7/10/09 at GCL Twins and on 7/21/11 vs Peoria

2012: In 103 apps at High-A Bakersfield and Double-A Pensacola combined to hit .256 (23 2b, 22 hr, 68 rbi)...led all Reds minor leaguers in home runs (22) and ranked third in RBI (71)...following the minor league season played for Germany in the 2013 WBC qualifying round in Regensburg, Germany and hit safely in 3 of his 4 apps...played for the Arizona Fall League champion Peoria Javelinas (11g, .395, 3 2b, 1 3b, 1 hr, 4 rbi, 2 sb).

2011: At Low-A Dayton ranked among Midwest League leaders in runs scored (85, t-3rd), total bases (229, t-4th) and batting average (.301, 7th)...was the Reds' Minor League Player of the Month for August (29g, .374, 3 hr, 29 rib, 2 sb, .932 ops)...became first player in Dayton history to hit for cycle on 7/21...on 11/18 was added to the 40-man roster

2010: Following the season played for Canberra in the Australian Baseball League.

Personal: Was born in Watertown, NY but moved to Germany at age 1...Twitter handle is @braunerhulk

Year	Team	LG	LVL	ORG	AVG	G	AB	R	Н	2B	3B	HR	RBI	BB	IBB	SO	SB	CS	OBP	SLG	OPS	SF	SAC	HBP	GIDP	TPA
2008	GCL Reds	GCL	rok	CIN	.250	34	108	22	27	9	0	1	19	9	0	21	4	1	.317	.361	.678	1	0	2	2	120
2009	GCL Reds	GCL	rok	CIN	.169	16	59	9	10	1	2	1	10	5	0	14	2	1	.246	.305	.551	0	0	1	3	65
2010	Billings Mustangs	PI0	rok	CIN	.286	55	203	36	58	10	4	7	28	21	1	45	6	2	.356	.478	.834	5	0	4	4	233
2011	Dayton Dragons	MID	afx	CIN	.301	123	465	85	140	23	3	20	75	34	4	125	5	4	.358	.492	.850	0	0	7	8	506
2012	AZL Reds	AZL	rok	CIN	.643	4	14	3	9	2	2	0	5	3	0	4	0	0	.706	1.071	1.777	0	0	0	0	17
2012	Bakersfield Blaze	CAL	afa	CIN	.265	63	253	42	67	18	3	17	51	19	5	71	7	2	.325	.561	.886	1	0	4	4	277
2012 P	ensacola Blue Wahoo	sS0U	aax	CIN	.242	40	149	17	36	5	1	5	15	13	0	32	1	3	.315	.389	.704	0	0	3	2	165
	Minor Loaduo Totale				277	225	1251	21/	247	60	15	51	202	104	10	212	25	12	2/11	479	910	7	0	21	22	1202

#### **Travis Mattair INF**



Full Name: Travis Mattair Born: 12/21/1988

Birthplace: Kennewick, Washington B/T: R/R Resides: Kennewick, Washington Ht: 6-4 College: None Wt: 227

Drafted: by Philadelphia -- 2007 (3rd round)

**Obtained:** selected from Philadelphia in the Triple-A Phase of the 2011 Rule 5 Draft

Pro Resume: 7th season overall; 2nd with Reds

2012: Ranked first among all Reds farmhands in RBI (82) and second in home runs (19)...in the postseason for High-A Bakersfield, led the California League with 3 HR and an .850 slugging percentage...following the season played for the Peoria Javelinas in the Arizona Fall League and was selected by MiLB.com as an "Organizational All-Star."

2011: Split the season with Low-A Lakewood and High-A Clearwater in the Phillies organization before being selected by the Reds in the Triple-A Phase of the Rule 5 Draft

2010: Did not play as he stepped away from baseball to play college basketball at Boise State

Personal: Graduated from Southridge HS (WA)...Twitter handle is @mooser3226

Year	Team L	G	LVL	ORG A	AVG	G	AB	R	Н	2B	3B	HR	RBI	BB	IBB	S0	SB	CS	OBP	SLG	OPS	SF	SAC	HBP	GIDP	TPA
2007	GCL Phillies G	CL	rok	PHI .2	235	54	200	19	47	10	1	3	21	12	1	58	3	1	.297	.340	.637	1	0	6	6	219
2008	Lakewood BlueClaws S.	AL :	afx	PHI .2	254	129	460	59	117	20	1	4	52	36	1	108	9	5	.321	.328	.649	0	2	9	10	507
2009	Lakewood BlueClaws S.	AL :	afx	PHI .2	236	126	450	55	106	27	4	3	39	54	3	131	12	2	.326	.333	.659	6	2	9	16	521
2010	Restricted List			PHI	-	-	-	-	-	-	-	-	-	-	-	-	-	-	-	-	-	-	-	-	-	-
2011	Lakewood BlueClaws S.	AL :	afx	PHI .2	266	33	124	15	33	8	1	2	18	7	0	35	0	1	.308	.395	.703	1	1	1	1	134
2011	Clearwater Threshers F	SL :	afa	PHI .2	207	57	188	19	39	10	0	6	26	16	0	48	4	0	.279	.356	.635	1	3	3	10	211
2012	Bakersfield Blaze C	AL :	afa	CIN .2	274	126	492	73	135	31	3	19	82	50	0	119	3	6	.344	.465	.809	4	0	4	12	550
	Minor League Totals			.2	249	525	1914	240	477	106	10	37	238	175	5	499	31	15	.321	.373	.694	13	8	32	55	2142

# **Juan Perez**

Full Name: Juan Perez Born: 11/1/1991 Birthplace: Winnetka, California B/T: L/R

2013 Position Players

Resides: Reseda, California Ht: 5-11 College: College of the Canyons/Mission Coll. Wt: 182

Drafted: by Cincinnati -- 2011 (26th round) Obtained: by Cincinnati -- 2011 (26th round) Pro Resume: 3rd season overall; 3rd with Reds

2012: Spent the majority of the season with Low-A Dayton where he ranked among team leaders in runs (64, 1st), doubles (27, 2nd), triples (8, 1st), home runs (9, 2nd), hit by pitch (11, 1st), and stolen bases (24, 3rd)

2011: In his first pro season hit .316 with 4 HR, 32 RBI and 15 steals in 52 games with the Rookie AZL Reds and Billings...selected as an AZL All-Star...led the Rookie Reds with a .346 batting average

Personal: Graduated from Cleveland HS (Reseda, CA)...played collegiately at College of the Canyons where in 2011 was named Western State South Division Conference Player of the Year...also played at Mission College

Year	Team	LG	LVL	ORG	AVG	G	AB	R	Н	2B	3B	HR	RBI	ВВ	IBB	S0	SB	CS	OBP	SLG	OPS	SF	SAC	HBP	GIDP	TPA
2011	AZL Reds	AZL	rok	CIN	.346	33	133	28	46	4	5	2	21	16	0	18	12	1	.424	.496	.920	0	3	2	0	156
2011	Billings Mustangs	PI0	rok	CIN	.268	19	82	14	22	7	2	2	11	9	0	20	3	3	.344	.476	.820	1	0	1	0	93
2012	Dayton Dragons	MID	afx	CIN	.253	125	482	64	122	27	8	9	51	51	1	88	24	14	.336	.398	.734	4	7	11	9	555
2012F	Pensacola Blue Waho	osS0U	l aax	CIN	.000	3	3	0	0	0	0	0	0	1	0	2	0	0	.250	.000	.250	0	0	0	0	4
	Minor League Totals	5			.271	180	700	106	190	38	15	13	83	77	1	128	39	18	.353	.424	.777	5	10	14	9	808

# Yorman Rodriguez



Ht: 6-2

Wt: 197

Birthplace: Ocumare de la Costa, Venezuela Resides: Ocumare de la Costa, Venezuela College: None

Full Name: Yorman Jose Rodriguez

**Drafted:** signed as a non-drafted free agent on 8/15/2008 Obtained: signed as a non-drafted free agent on 8/15/2008

Pro Resume: 5th season overall; 5th with Reds

Career Highlights: At just 20 years old already is in his fifth season in the organization...on his 16th birthday was signed by Tony Arias...for the third straight season, his throwing arm is rated by Baseball America the best in the organization

2012: In 85 appearances for Low-A Dayton and High-A Bakersfield combined to hit .241 (6hr, 51rbi, 11sb)...turned 20 years old on 8/15...on 11/19 was added to the 40-man roster

2011: Entered the season as the fifth-best prospect in the Reds organization, according to Baseball America...for the second straight year his throwing arm was rated the best in the organization

Year	Team	LG	LVL	ORG	AVG	G	AB	R	н	2B	3B	HR	RBI	BB	IBB	SO	SB	CS	OBP	SLG	OPS	SF	SAC	HBP	GIDP	TPA
2009	GCL Reds																		.347							95
2009	Billings Mustangs	PIO	rok	CIN	.219	46	183	21	40	10	2	3	17	9	0	61	5	2	.259	.344	.603	0	0	1	5	193
2010	Billings Mustangs	PIO	rok	CIN	.339	43	171	25	58	8	3	2	39	8	1	30	12	2	.361	.456	.817	4	1	0	1	184
2011	Dayton Dragons	MID	afx	CIN	.254	79	280	38	71	10	4	7	40	25	0	84	20	8	.318	.393	.711	1	2	2	7	311
2012	Bakersfield Blaze	CAL	afa	CIN	.156	23	90	7	14	4	0	0	7	3	0	39	4	0	.181	.200	.381	1	0	0	1	94
2012	Dayton Dragons	MID	afx	CIN	.271	65	258	35	70	17	3	6	44	12	0	61	7	5	.307	.430	.737	2	2	2	3	277
	Minor League Totals				.259	278	1066	135	276	51	13	18	149	67	1	298	53	17	.303	.382	.685	9	5	5	17	1154

OF

OF

Blue Wahoos

**INF** 

General Info

Blue Wahoos

Cincinnati Reds

Southern League

Record Book

#### 2013 Position Players

# 2013 Position Players

**Steve Selsky** 

Full Name: Steven Garth Selsky Born: 7/20/1989 Birthplace: Manhattan Beach, California B/T: R/R

Resides: Manhattan Beach, California Ht: 6-1 College: University of Arizona Wt: 203

Drafted: by Cincinnati -- 2011 (33rd Round) Obtained: by Cincinnati -- 2011 (33rd Round) Pro Resume: 3rd season overall; 3rd with Reds

2012: In 128 games combined between Low-A Dayton and High-A Bakersfield ranked among the organization leaders in batting (.317, 2nd), home runs (18, t-3rd), and RBI (74, 2nd)...named Reds Minor League Player of the Month for August...following the season, was selected by MiLB.com as an "Organizational All-Star"

Personal: Graduated from Loyola HS (Manhattan Beach)...played at the University of Arizona where he was enrolled in the College of Medicine as a pre-physiology major with a minor in business...father (Steve) played in the minors for he Dodgers and White Sox...mother (Lou Ann) played Olympic volleyball and earned All-America honors at Long Beach State...Twitter handle is @SteveSelsky

Year	Team	LG	LVL	ORG	AVG	G	AB	R	Н	2B	3B	HR	RBI	BB	IBB	S0	SB	CS	OBP	SLG	OPS	SF	SAC	HBP	GIDP	TPA
2011	AZL Reds	AZL	rok	CIN	.338	20	74	17	25	6	0	6	18	12	0	13	3	1	.432	.662	1.094	1	1	1	1	89
2011	Billings Mustangs	PIO	rok	CIN	.250	8	32	6	8	2	0	1	2	5	0	11	0	0	.368	.406	.774	0	0	1	0	38
2012	Dayton Dragons	MID	afx	CIN	.281	59	228	27	64	11	3	3	26	12	0	49	5	1	.322	.395	.717	2	1	3	2	246
2012	Bakersfield Blaze	CAL	afa	CIN	.348	69	267	52	93	21	3	15	48	26	2	62	13	2	.420	.618	1.038	4	0	10	3	307
	Minor League Totals				.316	156	601	102	190	40	6	25	94	55	2	135	21	4	.383	.527	.911	7	2	15	6	680

# **Bryson Smith**

**Born:** 12/17/1988 Full Name: Bryson Smith

B/T: R/R Birthplace: Athens, Georgia Resides: Watkinsville, Georgia Ht: 6-1 College: Young Harris JC/University of Florida Wt: 195

Drafted: by Cincinnati -- 2011 (34th Round) Obtained: by Cincinnati -- 2011 (34th Round) Pro Resume: 3rd season overall; 3rd with Reds

2012: In 107 games combined between High-A Bakersfield and Double-A Pensacola ranked sixth among all Reds farmhands in batting (.310) and fifth in RBI (69)...named Reds Minor League Player of the Month for May...following the season, was selected by MiLB.com as an "Organizational All-Star"

Personal: Graduated from North Oconee HS (Bogart, GA)...played collegiately at Young Harris Junior College and the University of Florida... originally drafted by Cleveland in the 30th round of the 2009 draft...his Twitter handle is @Bryson\_Smith1

Year	Team	LG	LVL	ORG	AVG	G	AB	R	Н	2B	3B	HR	RBI	ВВ	IBB	SO	SB	CS	OBP	SLG	OPS	SF	SAC	НВР	GIDP	TPA
2011	AZL Reds	AZL	rok	CIN	.385	6	26	4	10	0	1	0	2	1	0	6	2	1	.429	.462	.891	0	0	1	0	28
2011	Billings Mustangs	PIO	rok	CIN	.362	19	69	16	25	4	1	5	18	9	0	9	1	1	.483	.667	1.150	1	0	8	3	87
2012	Bakersfield Blaze	CAL	afa	CIN	.313	57	211	35	66	8	1	5	38	13	1	33	8	7	.376	.431	.807	3	1	10	5	238
2012 Pe	ensacola Blue Wahoo	os <b>S</b> OU	aax	CIN	.307	50	153	16	47	5	5	1	31	3	0	23	4	1	.333	.425	.758	4	1	5	3	166
	Minor League Totals				.322	132	459	71	148	17	8	11	89	26	1	71	15	10	.383	.466	.849	8	2	24	11	519

# **Danny Vicioso**



Full Name: Danny Javier Vicioso Born: 10/27/88 **B/T**: R/R

Resides: Cotuy, Dominican Republic **Ht**: 6-0 Wt: 226

Drafted: signed as a non-drafted free agent on 8/1/07 Obtained: signed a a non-drafted free agent on 8/1/07 Pro Resume: 6th season overall; 6th with Reds

2012: Batted a combined .267 with 3 HR and 20 RBI in 62 games for Low-A Dayton and High-A Bakersfield...following the season played for Augilas Cibaenas in the Dominican Winter League

Year	Team	LG	LVL	ORG	AVG	G	AB	R	Н	2B	3B	HR	RBI	BB	IBB	S0	SB	CS	OBP	SLG	OPS	SF	SAC	HBP	GIDP	TPA
2008	DSL Reds	DSL	rok	CIN	.204	32	98	9	20	1	0	1	11	4	0	18	2	0	.257	.245	.502	0	0	3	3	105
2009	GCL Reds	GCL	rok	CIN	.288	23	52	5	15	4	0	2	8	2	0	6	0	0	.327	.481	.808	0	0	1	3	55
2010	AZL Reds	AZL	rok	CIN	.292	27	89	11	26	3	0	1	10	1	0	13	0	1	.308	.360	.668	0	0	1	5	91
2011	Billings Mustangs	PIO	rok	CIN	.341	28	91	13	31	7	0	3	19	4	0	17	0	1	.367	.516	.883	2	0	1	1	98
2012	Dayton Dragons	MID	afx	CIN	.234	29	94	6	22	6	0	0	4	7	1	24	1	1	.291	.298	.589	1	0	1	3	103
2012	Bakersfield Blaze	CAL	afa	CIN	.290	33	131	11	38	9	1	3	16	3	0	30	1	1	.306	.443	.749	0	0	0	5	134
	Minor League Totals				274	172	555	55	152	30	1	10	68	21	1	108	4	4	307	386	693	3	Λ	7	20	586

# **David Vidal**



**Born:** 10/23/1989 Full Name: David Javier Vidal

**B/T**: R/R Birthplace: San Juan, Puerto Rico Resides: Hialeah Gardens, FL Ht: 5-8 College: Miami Dade Wt: 194

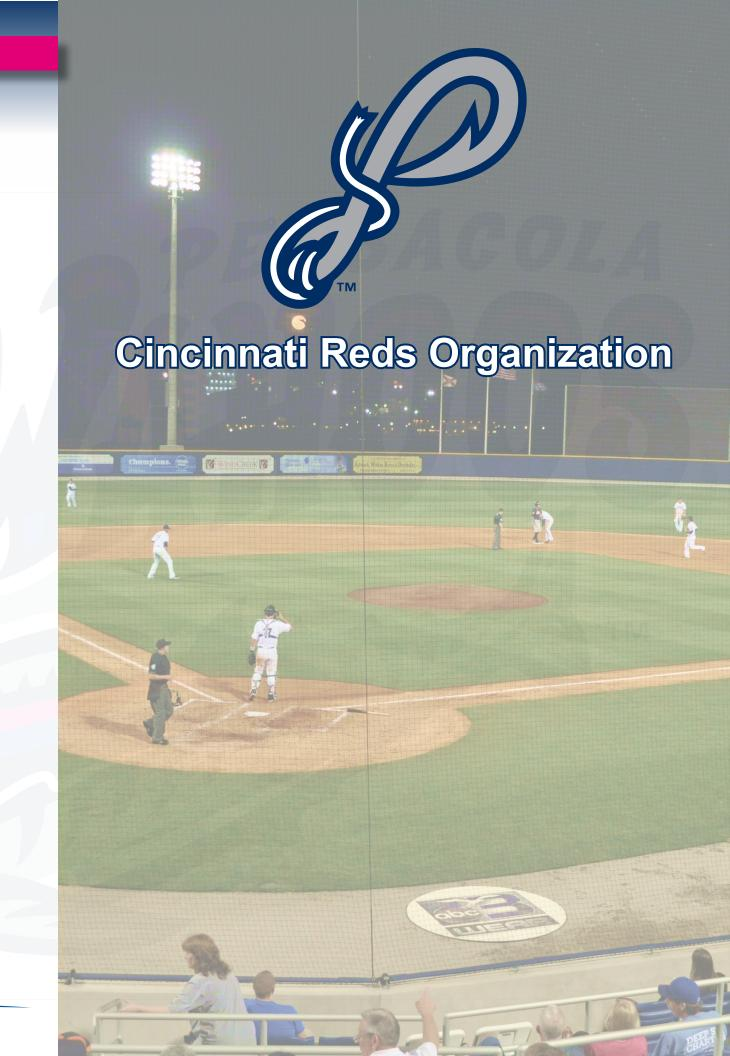
**Drafted:** by Cincinnati -- 2010 (8th Round) Obtained: by Cincinnati -- 2010 (8th Round) Pro Resume: 4th season overall; 4th with Reds

2012: Finished t-3rd in the organization with 18 home runs...following the season played for Indios de Mayaguez in the Puerto Rico Winter

2011: Ranked among all Reds minor leaguers with 85 RBI (1st) and 20 HR (t-2nd)

Personal: Graduated from Brito Miami Private School (Miami, FL)...played collegiately at Miami Dade

Year	Team	LG	LVL	ORG	AVG	G	AB	R	Н	2B	3B	HR	RBI	BB	IBB	S0	SB	CS	OBP	SLG	OPS	SF	SAC	HBP	GIDP	TPA
2010	Billings Mustangs	PIO	rok	CIN	.172	8	29	2	5	0	0	0	0	2	0	3	0	1	.273	.172	.445	0	2	2	1	35
2010	AZL Reds	AZL	rok	CIN	.297	36	145	30	43	13	2	6	34	14	0	30	0	0	.354	.538	.892	2	1	0	2	162
2010	Dayton Dragons	MID	afx	CIN	.154	4	13	2	2	1	0	0	2	2	0	4	0	0	.313	.231	.544	0	0	1	0	16
2011	Dayton Dragons	MID	afx	CIN	.280	127	454	85	127	37	1	20	85	44	2	111	3	2	.350	.498	.848	6	2	8	6	514
2012	Bakersfield Blaze	CAL	afa	CIN	.281	35	121	20	34	7	0	7	21	13	1	26	3	0	.358	.512	.870	1	0	2	4	137
2012 Pe	ensacola Blue Wahoo	os <b>S</b> OU	aax	CIN	.230	97	335	42	77	21	1	11	39	28	0	90	0	2	.294	.397	.691	4	6	4	11	377
	Minor I eague Totals				263	307	1097	191	288	79	4	44	181	103	3	264	6	5	333	462	794	13	11	17	24	1241



Cincinnati Reds



#### CINCINNATI REDS FRONT OFFICE

#### **Executive Office**

Robert H. Castellini W. Joseph Williams Jr. Thomas L. Williams Walt Jocketty Melissa Hill Phillip J. Castellini Diana Busam Christopher L. Fister

President and Chief Executive Officer Chairman Vice Chairman and Treasurer President of Baseball Operations and GM Executive Assistant to the GM Chief Operating Officer Executive Assistant to the COO Secretary

#### **Baseball Operations Baseball Operations Front Office**

**Bob Miller** Bill Bayasi Jerry Walker Dick Williams Joe Morgan

Vice President and Assistant General Manager VP of Scouting, Player Dev. and International Ops Vice President and Special Assistant to the GM Vice President of Baseball Operations Senior Advisor to President of Baseball Operations

#### **Major League Operations Staff**

Eric Davis Mario Soto Nick Krall Sam Grossman Brett Elkins Rob Coughlin Stephanie Ben Reed MacPhail

Special Assistant to the General Manager Special Assistant to the General Manager Director of Baseball Operations Director of Baseball Research/Analysis Manager of Baseball Systems Development Manager of Video Scouting **Baseball Operations Assistant** Baseball Operations Assistant

#### **Pro Scouting**

Terry Reynolds Cam Bonifay "J" Harrison Marty Maier John Morris Mike Squires Jeff Taylor

Senior Director of Professional and Global Scouting Special Assistant to the GM. Player Personnel Special Assistant to the General Manager Special Assistant to the General Manager

#### **Amateur Scouting**

Chris Buckley Paul Pierson Tony Arias Jim Stoeckel

Senior Director of Amateur Scouting Assistant Director of Amateur Scouting Director of Latin American Scouting Director of Global Scouting

## **Player Development**

Jeff Graupe Lois Hudson

Director of Player Development Director of Minor League Administration

#### Arizona Operations/Goodyear Ballpark

Mike Saverino Charlie Rodriguez Jon Snyder

Arizona Operations Manager Arizona Operations Assistant Minor League Equipment Manager

#### Major League Team Travel

Gary Wahoff

32

Record Book

Traveling Secretary

#### **Media Relations**

Director of Media Relations Assistant Director of Media Relations Asst. Dir. of Media Relations, Digital Content

#### **Medical Staff**

Dr. Timothy Kremchek Paul Lessard Steve Baumann Matthew Krause Tomas Vera

Rob Butcher

Larry Herms

Jamie Ramsey

Medical Director Head Athletic Trainer, A.T.C. Assistant Athletic Trainer, A.T.C./C.S.C.S. Strength/Cond. Coordinator, A.T.C./RSCC'D Assistant Athletic Trainer

#### Clubhouse

Bernie Stowe Rick Stowe Mark Stowe Josh Stewart

Senior Clubhouse and Equipment Manager Reds Clubhouse and Equipment Manager Visiting Clubhouse Manager Reds Clubhouse Assistant

#### **Communications and Marketing**

Ralph Mitchell

Vice President of Communications and Marketing

#### **Communications and Advertising**

Lisa Braun Michael Anderson Jarrod Rollins Audra Sordyl Lori Watt

Director of Digital Media Public Relations Manager Communications Manager Advertising and Media Promotions Manager Promotional Purchasing/Broadcasting Administrator

#### **Creative Services**

Jansen Dell Amy Calo Michael King Kristen Snyder Design and Production Manager Graphic Designer Graphic Designer Production Assistant

#### **Entertainment and Productions**

Adam Lane Brent Vinson Jami Itiavkase Nick Prince Daniel Randolph Billy Johnson

Director of Entertainment and Productions Video Engineer - Technical Manager **Entertainment and Productions Manager** Features Editor/Producer Motion Graphics Designer/Video Editor Production Coordinator/Scoreboard

#### **Promotional Events**

Zach Bonkowski Kathryn Braun Corey Hawthorne Patrick McGrath Nick St. Pierre

Director of Promotional Events Promotional Events Manager Consumer Clubs & Player Rel. Manager Promotional Events Coordinator **Events Coordinator/Mascots** 

#### Reds Hall of Fame and Museum

Rick Walls Chris Eckes Ken Freeman Mark Harlow Colin Ethier Ellie Fairbanks

**Executive Director** Operations Manager/Chief Curator Education Manager Visitor Services Manager Special Projects Coordinator Membership Coordinator

#### CINCINNATI REDS AFFILIATE INFORMATION





**Louisville Bats** Louisville Slugger Field

401 East Main St.

(502) 212-2287

Louisville, KY 40202

- Triple-A Affiliate of the Cincinnati Reds -

**Bakersfield Blaze** 

Bakersfield, CA 93389

- Single-A Advanced Affiliate of the Cincinnati Reds -

**Billings Mustangs** 

Manager: Ken Griffey Sr.

Sam Lynn Ballpark

P.O. Box 10031

(661) 322-6199

Dehler Park

P.O. Box 1553

(406) 252-1241

Billings, MT 59103

Manager: Pat Kelly

- Short Season Single-A Affiliate of the Cincinnati Reds

Manager: Jim Riggleman

# Cincinnati Reds

Great American Ball Park 100 Joe Nuxhall Wav Cincinnati, OH 45202 (513) 765-7000

General Manager: Walt Jocketty Manager: Dusty Baker

Coaches: Brook Jacoby, Bryan Price, Chris Speier, Mark Berry, Billy Hatcher, Juan Lopez, Mack Jenkins, Ronnie Ortegon



### Pensacola Blue Wahoos

Pensacola Bayfront Stadium 351 West Cedar Street Pensacola, FL 32502 (850) 934-8444 Manager: Delino DeShields

- Double-A Affiliate of the Cincinnati Reds -



## **Dayton Dragons**

Fifth Third Field P.O. Box 2107 Dayton, OH 45401 (937) 228-2287 Manager: Jose Miguel Nieves

Affiliate of the Cincinnati Reds -- Single-A



#### AZL Reds Goodyear Ballpark 2125 S. Wood Blvd

Goodyear, AZ 85338 (623) 932-6590 Manager: Eli Marrero

- Rookie Affiliate of the Cincinnati Reds

# Top 30 Reds Prospects According To Baseball America

RANK	NAME	POS	HGT	WGT	B/T	HS/COL	SIGNED	DRAFT (RD)	School/Country	2012 Highest Lev
1	Billy Hamilton	OF/SS	6-1	159	S/R	HS	2009	2nd	Taylorsville HS (MS)	AA
2	Robert Stephenson	RHP	6-2	185	R/R	HS	2011	1st	Martinez HS (CA)	A-
3	Tony Cingrani	LHP	6-5	205	L/L	COL	2011	3rd	Rice	MLB
4	Daniel Corcino	RHP	5-11	205	R/R	INT	2008	FA	Dominican Republic	AA
5	Didi Gregorius*	SS	6-1	175	L/R	INT	2007	FA	Curacao	AA
6	Nick Travieso	RHP	6-2	215	R/R	HS	2012	1st	Southwest Ranches HS (FL)	R
7	Jesse Winker	OF	6-3	195	L/L	HS	2012	1st (S)	Orlando HS (FL)	R
8	J.J. Hoover	RHP	6-3	230	R/R	JC	2008	10th	Calhoun CC (AL)	MLB
9	Ismael Guillon	LHP	6-1	200	L/L	INT	2009	FA	Venezuela	A-
10	Jonathan Reynoso	OF	6-3	177	R/R	INT	2010	FA	Dominican Republic	R
11	Dan Langfield	RHP	6-2	196	R/R	COL	2012	3rd	Memphis	R
12	Kyle Lotzkar	RHP	6-4	205	L/R	HS	2007	1st (S)	Delta HS (B.C., CA)	AA
13	Carlos Contreras	RHP	6-0	165	R/R	INT	2008	FA	Dominican Republic	A+
14	Jeff Gelalich	OF	6-1	180	L/R	COL	2012	1st (S)	UCLA	R
15	Amir Garrett	LHP	6-5	210	L/L	HS	2011	22nd	Henderson HS (NV)	R
16	Yorman Rodriguez	OF	6-2	185	R/R	INT	2008	FA	Venezuela	A+
17	Pedro Diaz	RHP	6-0	180	R/R	INT	2010	FA	Dominican Republic	R
18	Donald Lutz	OF/1B	6-3	235	L/R	INT	2007	FA	Germany	AA
19	Seth Mejias-Brean	3B	6-2	210	R/R	COL	2012	8th	Arizona	R
20	Tanner Rahier	3B	6-2	205	R/R	HS	2012	2nd	Palm Desert HS (CA)	R
21	Ryan LaMarre	OF	6-1	209	R/L	COL	2010	2nd	Michigan	AA
22	Kyle Waldrop	OF	6-3	190	L/L	HS	2010	12th	Fort Myers HS (FL)	A-
23	Tucker Barnhart	C	5-10	185	S/R	HS	2009	10th	Brownsburg HS (IN)	AA
24	Henry Rodriguez	3B/2B	5-10	150	S/R	INT	2007	FA	Venezuela	MLB
25	Devin Lohman	2B/SS	6-1	185	R/R	COL	2010	3rd	Long Beach State	A+
26	Neftali Soto	1B	6-2	200	R/R	HS	2007	3rd	Manati HS (PR)	AAA
27	Curtis Partch	RHP	6-4	230	R/R	JC	2007	26th	Merced JC (CA)	AA
28	Chad Rogers	RHP	5-11	175	R/R	JC	2010	28th	Galveston CC (TX)	AA
29	Gabriel Rosa	3B	6-4	185	R/R	HS	2011	2nd	Rio Grande HS (PR)	R
30	Sal Romano	RHP	6-5	220	L/R	HS	2011	23rd	Southington HS (CT)	R
*Gregor	rius was traded to Arizon	a as part	of a thr	ee-team	deal o	on 12/11/1	2 that also i	involved Clevelar	nd and brought Shin-Soo Choo t	o Cincinnati.



## 2012 CINCINNATI REDS STATS

# 2012 LOUISVILLE BATS STATS



## 2012 Cincinnati Reds Team Stats Overall Record: 97-65



Costanzo, Mike Cozart, Zack Frazier, Todd Gregorius, Didi Hanigan, Ryan Harris, Willie Heisey, Chris Ludwick, Ryan Mesoraco Devin Navarro, Dioner Negron, Kristopher Paul, Xavier Phillips, Brandon Phipps, Denis Rodriguez, Henry Rolen, Scott

Blue Wahoos

Cincinnati Reds

**BATTERS** AVG G AB R H 2B 3B HR RBI TB BB IBB SO SB CS OBP SLG OPS SF SAC Bruce, Jay 155 560 89 141 35 5 34 99 288 62 11 155 9 3 .327 .514 .841 0 70 150 .187 9 28 13 42 4 20 0 .212 .280 .492 Cairo, Miguel 2 0 4 17 18 0 1 0 0 0 2 1 1 0 10 0 0 .095 .056 .151 138 561 72 33 4 15 35 224 31 0 113 4 0 .288 .399 .273 128 422 55 115 26 67 210 36 103 .331 .498 829 6 19 3 2 8 20 6 0 0 0 2 6 0 0 5 0 0 .300 .300 .274 112 317 25 87 14 0 2 24 107 44 13 37 0 0 .365 .338 .703 .114 25 44 5 2 9 3 .170 .205 5 4 0 0 0 8 31 139 18 120 347 44 5 0 81 3 .275 125 422 53 116 224 42 3 28 26 80 97 .346 .531 14 .212 54 165 17 35 8 5 58 17 33 .288 .352 0 .290 24 69 20 3 2 12 31 2 12 0 .306 .449 .755 0 4 2 .250 .650 .250 4 0 0 0 .400 2 0 0 0 0 .314 55 86 8 27 5 2 40 9 1 18 4 2 .379 .465 .844 .750 .281 147 580 86 77 249 28 2 79 15 2 .321 .429 .700 1.064 8 10 3 2 7 .364 0 0 0 0 12 .214 14 0 3 0 0 2 4 2 0 2 0 0 .313 .286 598 .245 92 294 26 72 17 2 8 39 117 30 0 62 2 .318 .398 716 166 30 .213 136 493 75 105 13 2 14 40 164 42 0 .277 .333 610 Stubbs, Drew 77 194 15 40 4 0 0 15 44 8 0 36 .236 .227 Valdez, Wilson 3 .337 111 374 59 126 44 0 14 56 212 94 18 85 5 .474 .567 1.041 0 Votto, Joey 3 2 5 Team Total .251 162 5477 669 1377 296 30 172 636 2249 481 54 1266 87 27 .315 .411 .726 37 73 47

**PITCHERS** W L ERA G GS CG SHO SV SVO IP H R ER HR HB BB IBB SO BK WP DP WHIP AVG AB TBF SF HLD 6 2 2.95 66 0 0 0 1 2 61.0 50 26 20 7 1 34 62 2 0 3 1.38 .225 222 Arredondo, Jose 2 Arroyo, Bronson 12 10 3.74 32 32 0 0 202.0 209 86 84 26 5 35 129 0 3 12 1.21 .267 52 0 208.0 206 97 85 26 .256 804 13 10 3.68 33 33 2 0 8 3 168 0 3 13 1.24 Bailey, Homer Bray, Bill 0 0 5.19 14 0 0 0 0 2 8.2 6 5 5 2 0 14 0 7 0 0 1 2.31 .222 27 6 22.1 20 20 Chapman, Aroldis 5 5 1.51 68 0 0 38 43 71.2 35 0 122 0 4 2 0 13 12 4 23 4 0 0 1.80 3 0 0 0 0 5.0 4 0 2 Cingrani, Tony 0 1 0 9 0 0 0 1.20 .200 20 19 9 2.78 33 33 2 0 0 0 217.0 205 73 67 12 49 5 170 3 1.17 Cueto, Johnny 2 30.2 17 7 7 2 0 13 1 31 0 0 2 0.98 1 0 2.05 28 0 0 0 Hoover J.J. 14 4 3.48 33 33 2 0 209.1 179 87 81 25 4 64 Latos, Mat 0 0 9 185 1 3 16 1.16 8 9 4.58 30 30 2 0 179.0 201 97 91 26 3 41 Leake, Mike 0 0 3 116 0 3 3 3 3.14 48 0 0 57.1 46 22 20 3 23 61 LeCure, Sam 0 0 1.20 2 0 2 5 5 2.51 73 0 0 0 9 13 61.0 55 18 17 3 3 16 2 74 2 4 54.2 51 23 21 8 39 Ondrusek, Logan 5 2 3.46 63 0 0 0 3 31 4 0 5 1.50 .246 207 7 4 .412 17 0 1 10.80 1 1 0 0 0 0 3.1 4 1 0 5 0 2 0 0 0 3.60 22 0 0 Redmond, Todd 0 1 1 61.0 65 22 18 2 6 22 1 52 0 9 0 0 0.00 1 0 0 0 0 0 1.0 0 0 0 0 0 0 0 1 0 0 0.00 Villarreal, Pedro .000 3 3 0 0 97 65 3.34 162 162 9 12 56 74 1453.0 1356 588 540 152 51 427 33 1248 7 34 101 1.23 .247 5492 6056 41 73

### 2012 Louisville Bats (AAA) Team Stats Overall Record: 51-93

TB BB IBB SO SB CS OBP SLG **BATTERS** G 2B 3B HR RBI Н SF 96 313 41 38 129 43 4 79 4 .355 .767 0 .262 82 18 9 0 .412 0 Costanzo, Mike 24 Dorn, Danny .230 69 226 26 52 14 89 28 0 65 1 2 .321 .394 Frazier, Todd .231 10 39 9 2 11 .268 3 .299 40 147 51 .346 .693 Gathright, Joey 9 44 0 16 7 0 29 4 2 .347 0 .243 48 185 25 45 10 6 23 12 2 31 0 2 .288 Gregorius, Didi 3 79 .427 .715 .224 74 250 22 56 20 23 52 .295 Harris, Willie 13 3 78 3 4 3 .312 .607 49 169 40 12 11 66 20 26 .332 .391 .237 27 0 .722 Janish, Paul 4 0 27 17 3 11 1 31 Jones, Daryl .187 91 9 33 .282 .363 18 433 .167 5 0 2 .222 Mesoraco, Devin 0 3 0 0 4 1 0 0 0 .211 235 89 243 20 57 29 86 46 386 354 740 Miller, Corky 8 Λ 57 3 2 Navarro, Dioner .319 62 207 24 66 12 0 5 32 93 23 2 24 0 0 .382 .449 13 77 .218 74 284 34 62 20 97 22 17 6 3 .287 .342 Negron, Kristopher 2 0 5 Paul, Xavier .480 6 25 4 12 2 0 17 0 3 0 .500 .680 Peacock, Brian .203 32 69 24 5 19 0 .253 .301 116 392 118 25 35 157 23 0 63 5 .348 .401 Perez. Felix .000 8 0 4 .111 Perez, Yordanys 3 0 0 0 .000 .143 Phillips, P.J. 4 14 0 0 0 0 3 0 .133 .143 79 15 33 .293 .401 .693 Phipps, Denis .221 92 357 48 19 45 143 0 103 2 91 310 38 9 45 109 25 Puckett, Cody 0 81 8 .278 26 Rhinehart, Bill .233 92 292 32 68 8 108 31 2 64 .310 .370 .244 51 213 23 52 10 3 20 71 6 35 .264 .333 .597 Rodriguez, Henry Ω 4 0 5 .186 44 129 9 24 3 30 16 0 .226 .233 Rojas, Miguel 2 .333 2 6 0 2 .333 Rolen, Scott 0 3 5 0 0 0 0 .833 Soto. Neftali .245 122 465 55 114 30 0 14 59 186 41 3 116 2 .313 .400 Valaika, Chris 29 101 15 0 63 2 .268 4 0 0 4 0 .167 .833 .167 0 1 0 .667 0 Votto, Joey 2 6 1 1 0 1 0 144 4837 552 1167 249 14 116 516 1792 443 20 1092 68 40 .310 .370 Team Total .681 51

**PITCHERS** W L ERA G GS CG SHO SV SVO IP 0 0 12.00 1 0 3.0 0 0 0 15 Allen, James 0 0 0 8 0 3 0 0 1 15.43 0 0 0 0 2.1 5 4 4 0 0 0 0 0 0 3.00 .500 10 Atilano, Luis 0 17.1 18 16 Brackman, Andrew 1 3 9.87 5 0 0 19 19 3 3 0 13 1 5 1.96 .269 67 5 0 12 10 17 14 12 Bray, Bill 0 9.00 14 0 0 0 0 0 12.0 0 0 0 0 1 2.42 .327 52 26 34 26 27 0 0 39.2 51 16 27 Carroll, Scott 2 3 5.90 25 0 0 1.69 2 5 3.34 54 7 72.2 84 29 35 13 Christiani, Nick 0 0 0 2 1.56 .299 281 17 45 29 26 11 Feierabend, Ryan 1 4 6.75 7 0 0 0 0 34.2 2 0 25 2 1.79 .321 140 2 66.1 57 36 34 2 57 64 Fisher, Carlos 0 2 4.61 52 0 0 0 0 6 3 0 7 6 1.72 .237 241 306 77.1 84 33 139.0 134 78 18 3 6 3.72 12 12 1 0 77.1 32 65 11 1.32 Francis, Jeff 0 6 0 0 4 Gallagher, Sean 10 9 4.92 26 26 0 0 0 0 76 18 8 75 2 84 19 1.50 0 87.1 101 59 54 13 42 58 Gustafson, Tim 5 7 5.56 18 18 0 0 0 2 0 0 1 14 1.64 .294 55 22 15 22 12 0 13 14 37.0 9 5 0 124 Hoover, J.J. 4 0 1.22 30 0 0 0 0 3 0.73 4 1 2.86 18 0 0 0 5 7 22.0 8 0 0 9 0 0 Joseph, Donnie 2 56.2 68 30 10 56 2 2 6.99 40 0 0 44 44 6 2 0 2 1.73 .302 225 0 3 Judy, Josh 16 10 Mahay, Ron 1 0 4.50 14 1 0 0 0 0 18.0 21 9 0 0 0 0 0 1.72 .284 74 0 6.2 3 9 Masset, Nick 0 1 8.10 6 2 0 6 0 0 0 0 1.50 1.0 0 0.00 .000 0 0 0 0 0 0 0 0 0 0 0 Miller, Corky 0 0 0.00 0 0 0 0 19.1 19 14 15 14 Obispo, Wirfin 0 1 6.05 10 3 0 0 0 0 13 0 0 0 0 1.76 .271 87 17 10 17 Ohman, Will 0 1 4.09 15 0 0 0 0 0 11.0 5 5 0 1 3 2.45 .354 0 Ondrusek, Logan 0 1 9.00 3 0 0 0 0 0 4.0 8 0 4 0 5 0 0 0 3.00 21 2 5 3.77 7 0 0 0 0 43.0 43 18 11 0 40 0 0 1.26 Redmond, Todd 0 151.2 174 86 77 16 3 108 5 11 4.57 27 26 0 0 0 45 9 1.44 .293 594 Reineke Chad 5 Smith, Jordan 3 3 4.76 51 0 0 0 13 15 56.2 67 31 30 2 3 16 5 36 0 4 1.46 .295 227 248 0 1 3 56.1 47 19 17 2 27 4 35 1.31 .232 203 Texeira, Kanekoa 0 3 2.72 34 3 0 0 0 4 6 0 6 3.78 12 12 0 0 66.2 66 28 28 4 2 33 48 5 1.49 Ω 0 0 3 .261 253 Tomko, Brett 0 113.1 129 70 58 9 3 32 0 81 1 3 Villarreal, Pedro 3 12 4.61 20 20 0 0 0 6 1.42 .285 452 499 5 0 47 34 31 7 4 34 3 67 0 10 2 Webb, Travis 2 6 4.81 54 1 0 0 0 1 58.0 1.40 .221 213 257 4 8 34 52 1273.0 1354 725 666 121 44 578 35 991 7 63 120 1.52 3 .276 4899 5622 47 35



Record Book

Cincinnati Reds

Blue Wahoos

## 2012 Pensacola Blue Wahoos (AA) Team Stats Overall Record: 68-70

2012 PENSACOLA BLUE WAHOOS STATS

							U	V CI C	III IX	CCO	ıu.	UU	-10									
BATTERS	AVG	G	AB	R	Н	2B	3B	HR	RBI	TB	ВВ	IBB	SO	SB	CS	OBP	SLG	OPS	SF	SAC	HBP	DP
Barnhart, Tucker	.200	41	130	10	26	4	1	2	12	38	11	0	22	1	1	.262	.292	.555	0	1	0	5
Berset, Chris	.227	7	22	3	5	0	0	0	1	5	3	0	3	0	0	.346	.227	.573	0	0	1	3
Costanzo, Mike	.333	11	30	8	10	2	0	3	13	21	10	0	11	0	1	.500	.700	1.200	0	0	0	0
Ewing, James	.000	5	6	0	0	0	0	0	0	0	1	0	1	0	0	.143	.000	.143	0	0	0	0
Fellhauer, Josh	.314	117	338	50	106	20	2	4	41	142	54	1	54	6	4	.409	.420	.829	2	3	2	6
Fleury, Mark	.160	68	187	25	30	10	0	1	17	43	36	1	72	1	1	.300	.230	.530	4	6	3	3
Greene, Brodie	.244	124	435	46	106	22	3	3	46	143	43	0	70	12	4	.319	.329	.648	4	7	7	7
Gregorius, Didi	.278	81	316	45	88	11	8	1	31	118	29	0	49	3	4	.344	.373	.717	3	7	4	4
Guzman, Joel	.263	65	236	26	62	10	0	7	35	93	24	2	44	1	2	.328	.394	.722	2	1	0	12
Hamilton, Billy	.286	50	175	33	50	4	5	1	15	67	36	1	43	51	16	.406	.383	.789	1	1	0	0
Hill, Koyie	.195	14	41	5	8	3	0	1	5	14	3	0	10	0	0	.250	.341	.591	0	0	0	1
Hunt, Stephen	.213	28	47	4	10	1	0	0	4	11	8	0	14	0	0	.321	.234	.555	1	1	0	0
LaMarre, Ryan	.263	133	482	68	127	22	3	5	32	170	60	0	119	30	10	.356	.353	.708	2	4	10	5
Lutz, Donald	.242	40	149	17	36	5	1	5	15	58	13	0	32	1	3	.315	.389	.704	0	0	3	2
Means, Andrew	.244	76	156	18	38	4	1	3	10	53	17	0	29	4	1	.330	.340	.669	0	1	3	5
Mills, Beau	.272	60	206	21	56	14	1	10	31	102	20	1	38	2	1	.343	.495	.839	1	2	3	4
Peacock, Brian	.304	25	79	7	24	3	0	0	8	27	5	0	25	0	1	.345	.342	.687	0	1	0	3
Perez, Juan	.000	3	3	0	0	0	0	0	0	0	1	0	2	0	0	.250	.000	.250	0	0	0	0
Perez, Yordanys	.225	68	187	13	42	7	1	4	29	63	7	1	36	0	3	.258	.337	.594	2	3	2	2
Phillips, P.J.	.198	68	172	12	34	8	0	2	15	48	11	0	47	5	1	.246	.279	.525	0	2	0	10
Puckett, Cody	.268	37	123	18	33	4	1	7	21	60	21	2	38	1	0	.372	.488	.860	1	1	0	0
Rhinehart, Bill	.150	6	20	2	3	3	0	0	2	6	1	0	9	0	0	.190	.300	.490	0	0	0	0
Rodriguez, Henry	.348	33	132	19	46	6	0	2	15	58	9	2	18	3	0	.385	.439	.824	2	1	0	5
Rojas, Miguel	.210	58	143	14	30	1	0	0	10	31	16	0	17	2	3	.294	.217	.511	0	0	1	7
Smith, Bryson	.307	50	153	16	47	5	5	1	31	65	3	0	23	4	1	.333	.425	.758	4	1	5	3
Vidal, David	.230	97	335	42	77	21	1	11	39	133	28	0	90	0	2	.294	.397	.691	4	6	4	11
Team Total	.249	138	4478	529	1117	192	35	73	485	1598	478	11	986	129	59	.326	.357	.683	33	80	48	100

PITCHERS	W	L	ERA	G	GS	CG	SHO	SV	SVC	) IP	Н	R	ER	HR	ΗВ	BB	IBB	SO	BK	WP	DP	WHIP	AVG	AB	TBF	SF	HLD	
Atilano, Luis	0	1	3.00	1	0	0	0	0	0	3.0	2	1	1	0	0	3	0	3	0	2	0	1.67	.200	10	13	0	0	
Cingrani, Tony	5	3	2.12	16	15	1	0	0	0	89.1	59	24	21	7	1	39	0	101	0	1	2	1.10	.192	307	350	0	0	
Corcino, Daniel	8	8	3.01	26	26	0	0	0	0	143.1	111	61	48	9	6	65	0	126	1	11	10	1.23	.216	514	592	3	0	
Crabbe, Tim	3	6	4.90	18	18	0	0	0	0	86.1	81	49	47	9	3	66	2	93	0	6	3	1.70	.252	321	400	4	0	
De La Rosa, Wilkin	1	1	2.49	46	0	0	0	1	2	43.1	36	14	12	3	2	27	0	41	0	4	1	1.45	.224	161	194	2	7	
Freeman, Justin	4	7	2.91	57	0	0	0	16	21	68.0	49	22	22	7	1	16	3	68	0	3	3	0.96	.198	247	266	0	5	
Griffin, Michael	1	1	7.94	4	0	0	0	0	0	5.2	7	5	5	1	0	5	2	4	0	1	0	2.12	.318	22	28	0	0	
Gustafson, Tim	2	2	5.04	14	7	0	0	0	1	44.2	47	29	25	4	1	16	0	34	0	2	3	1.41	.275	171	190	1	0	
Hayes, Drew	2	3	3.41	56	1	0	0	1	7	63.1	53	24	24	3	2	38	2	64	0	6	6	1.44	.235	226	275	4	11	
Hunt, Stephen	0	0	36.00	1	0	0	0	0	0	1.0	2	4	4	1	0	3	0	1	0	0	0	5.00	.400	5	8	0	0	
Joseph, Donnie	4	2	0.89	26	0	0	0	13	14	30.1	13	4	3	1	1	8	2	46	0	2	2	0.69	.129	101	112	1	0	
Lotzkar, Kyle	4	6	5.21	18	17	0	0	0	0	86.1	77	56	50	12	10	53	2	96	0	6	2	1.51	.238	323	393	1	0	
Manno, Chris	1	1	3.78	50	0	0	0	2	3	50.0	51	26	21	5	4	22	2	51	0	4	8	1.46	.266	192	220	2	4	
Miller, Erik	0	0	0.00	3	0	0	0	0	0	1.2	1	0	0	0	0	2	0	1	0	0	0	1.80	.200	5	8	1	0	
Obispo, Wirfin	5	2	2.23	25	10	0	0	0	1	76.2	42	20	19	8	8	28	0	77	0	4	2	0.91	.163	258	301	2	0	
Partch, Curtis	7	4	4.73	45	4	0	0	6	7	70.1	75	38	37	7	4	33	3	64	1	7	4	1.54	.274	274	314	0	8	
Pearl, Brian	1	3	7.01	23	0	0	0	0	1	25.2	35	21	20	3	0	13	3	21	0	0	5	1.87	.347	101	117	0	3	
Ravin, Josh	1	3	5.25	20	0	0	0	0	1	24.0	23	16	14	3	1	20	0	22	0	5	1	1.79	.256	90	113	1	6	
Rogers, Chad	3	1	1.99	6	6	0	0	0	0	31.2	27	7	7	3	0	6	0	23	0	0	3	1.04	.241	112	121	1	0	
Serrano, Mark	7	4	3.95	41	9	0	0	0	1	93.1	90	43	41	11	9	30	3	95	0	5	3	1.29	.251	358	400	2	2	
Sulbaran, J.C.	7	7	4.04	19	19	0	0	0	0	104.2	101	49	47	17	6	54	1	111	2	5	7	1.48	.261	387	454	6	0	
Tanner, Clayton	1	3	4.08	30	0	0	0	1	1	28.2	22	13	13	0	3	14	2	22	0	4	2	1.26	.210	105	123	0	7	
Villarreal, Pedro	1	_	3.57	6	6	0	0	0	0	35.1	31	16	14	2	1	6	0	26	0	2	2	1.05	.240	129	138	1	0	
Team Total	68	70	3.69	138	138	1	11	40	60	1206.2	1035	542	495	116	63	567	27	1190	4	80	69	1.33	.234	4419	5130	32	53	



### 2012 Bakersfield Blaze (A) Team Stats Overall Record: 72-68

AB R H 2B 3B HR RBI TB BB IBB SO SB CS OBP SLG OPS **BATTERS** SF 59 198 26 55 12 81 29 0 45 0 .409 .780 2 Barnhart, Tucker 22 2 .371 49 161 22 35 8 5 19 58 22 0 27 Berset, Chris 0 2 .319 .360 .679 Bowe, Theo .314 96 373 65 117 13 2 3 39 143 45 0 72 58 28 .391 .383 .250 12 2 4 4 0 .438 5 3 0 0 0 3 0 0 .250 Christian Jason 83 19 7 45 129 52 2 77 3 .386 D'Anna, Dominic 106 422 47 100 16 12 57 156 26 0 151 3 .286 .237 2 2 .370 Duran, Juan .177 30 96 8 17 3 0 0 16 20 13 0 25 0 0 .301 .208 Ewing, James 30 Hamilton, Billy .323 82 337 109 18 9 1 148 50 70 104 21 .413 .439 20 18 1 28 50 176 12 36 2 52 .286 .295 .205 8 0 .582 Hunt, Stephen 127 70 198 60 1 108 34 Lohman, Devin 130 494 80 23 3 14 9 .353 Lutz, Donald 67 17 51 142 19 71 .325 Mattair, Travis 126 492 73 135 31 19 82 229 50 .344 .465 3 0 119 6 20 1 11 29 4 23 .260 Matthews, Jaren 25 91 6 6 0 0 3 2 .319 37 10 3 12 Means, Andrew 11 5 1 8 16 0 2 .325 .432 Muller, Kurtis .262 55 183 31 48 16 2 2 24 74 17 0 25 15 .327 8 14 18 3 39 .181 Rodriguez, Yorman 69 267 52 15 Selsky, Steve 93 21 3 48 165 26 2 62 13 2 .420 .313 5 38 13 Smith, Bryson 57 211 35 66 91 33 8 .376 .431 .807 Terry, Joe .333 6 21 3 0 2 0 5 0 .364 .381 22 90 30 1 40 .323 .702 .235 66 238 56 18 2 4 0 .378 Vasquez, Niko 35 Vicioso, Danny .290 33 131 11 38 9 1 3 16 58 3 0 30 1 .306 Vidal, David 34 0 21 62 13 1 26 3 0 .358 17 26 16 50 2 0 17 3 Wright, Ryan 5 2 5 .284 .521 .805 1 Team Total .270 140 4801 734 1296 265 39 127 665 2020 503 15 1109 266 95 .346 .421 .767

R ER HR HB BB IBB SO BK WP DP WHIP AVG AB TBF SF HLD Brackman, Andrew 1 3 5.52 29 3 0 3 45.2 47 32 28 5 26 32 0 6 0 0 56.2 39 13 13 5 1 1.11 10 10 0 0 0 71 0 1 4 0.92 .189 206 Cingrani, Tony 0 Contreras, Carlos 1 0 2.70 9 0 0 0 4 4 10.0 9 5 3 0 5 12 0 1 0 1.40 .225 40 46 23 5 2 3.28 10 10 0 0 0 57.2 21 5 15 60 Crabbe, Tim 0 0 0 0 5 2 1.06 .215 214 233 2 0 De La Rosa, Wilkin 0 0 1.04 7 0 0 0 2 2 8.2 11 3 2 0 1.50 De Los Santos, Abel 0 0 81.00 1 0 0 0 0.1 Dennhardt, Michael 0 0 4.05 5 0 0 6.2 6 3 3 2 30 2 81.2 59 52 15 5 Doyle, Pat 9 5 5.73 39 5 0 0 94 23 2 69 0 7 6 1.43 .289 325 29 68 French, Justice 1 2 3.94 22 6 0 0 0 59.1 26 5 2 23 30 1.53 25 14 17 Gerson, Stalin 4 4 0 0 0 0 20.0 14 6 2 0 0 0 1 1.25 0 42.1 48 27 26 3 Griffin, Michael 2 4 5.53 37 0 0 0 0 37 50 0 6 Holdzkom, John 8.2 6 9 13 19 Howell, Blaine 0 35.1 43 24 19 2 25 1 5 1.75 0 1.0 0 0 0 0 0 Hunt, Stephen 0 0 0 0 0 0.00 34 Joyce, Chris 4 4 6.10 31 0 0 0 6 38.1 49 26 6 2 22 33 1 6 3 1.85 0 0 3.38 2 0 1 2.2 2 2 0 1.50 Kiel. Rvan Lotzkar, Kyle 0 26.1 22 1.1 2 0 0 2 2 3.00 Martinez, Porfirio 0 2 2 0 McMyne, Kyle 2 3 7.02 35 0 0 0 6 13 41.0 47 36 32 8 28 31 0 6 1.83 .287 0 0 0 1.0 0 0 0 0 0 1.1 Muller, Kurtis 0 0 0 0 0 0 0 0 0 0 2 12.0 Partch, Curtis 0 0 1.50 7 0 0 2 7 2 3 15 Pearl, Brian 13 14 34.1 25 8 5 1 5 7.20 34 0 0 2 5 45.0 47 37 36 9 39 33 Pinckard, Brooks 0 6 0 9 9 1.91 0 0 6.00 3 0 0 0 0 3.0 4 3 2 0 2 Ravin, Josh 0 0 0 0 2.00 .267 Renken, Daniel 6 9 5.93 28 28 0 0 0 0 142.2 167 106 94 22 5 57 125 1 13 6 1.57 33 11 10 3 1 13 0 35 0 7 1 1.28 Robles, Tanner 3 3 2.50 7 7 0 0 0 36.0 0 6 4 3.15 21 21 0 0 111.1 113 48 39 11 2 29 1 Rogers, Chad 88 0 3 7 1.28 9 8 3.80 27 27 1 0 0 0 147.0 143 71 62 15 9 46 0 140 0 8 9 1.29 Smith, Josh .254 564 626 5 0 4 5 5.65 39 13 0 0 2 3 100.1 110 70 63 17 0 46 1 120 0 17 7 1.55 .275 400 452 2 2 Walczak Jamie 6 5 6.19 48 0 0 0 2 7 68.1 73 48 47 12 4 37 1 66 0 4 2 1.61 72 68 4.59 140 140 1 5 37 63 1246.0 1290 731 636 158 54 525 13 1151 3 122 87 1.46 .267 4831 5496 45 51



Record Book

Cincinnati Reds

Southern League

Record Book

#### 2012 DAYTON DRAGONS STATS

## 2012 BILLINGS MUSTANGS STATS



### 2012 Dayton Dragons (A) Team Stats Overall Record: 60-78

							U	V C I C	all IX	CCO	ıu.	UU	-10										Į
BATTERS	AVG	G	AB	R	Н	2B	3B	HR	RBI	TB	ВВ	IBB	SO	SB	CS	OBP	SLG	OPS	SF	SAC	HBP	DP	
Arias, Junior	.208	97	361	52	75	11	3	7	35	113	20	0	96	28	7	.255	.313	.568	1	3	3	6	
Bowe, Theo	.186	24	86	8	16	1	2	0	2	21	12	0	19	12	1	.286	.244	.530	0	2	0	1	
Buckley, Sean	.244	116	426	46	104	28	1	14	68	176	33	1	139	1	2	.307	.413	.720	3	0	7	5	
Cairo, Miguel	.000	3	10	0	0	0	0	0	0	0	0	0	2	0	0	.000	.000	.000	0	1	0	0	
Dailey, Brandon	.191	26	94	10	18	6	0	1	7	27	6	0	22	2	1	.240	.287	.527	0	2	0	1	
Diaz, Sammy	.266	27	94	16	25	3	1	1	16	33	13	0	18	6	0	.352	.351	.703	1	2	0	1	
Dickinson, Spencer	.143	16	49	4	7	0	0	0	3	7	10	0	12	1	1	.288	.143	.431	0	0	0	2	
Ewing, James	.182	9	33	1	6	2	0	0	1	8	5	0	4	1	1	.289	.242	.532	0	0	0	1	
Gonzalez, Yovan	.230	92	317	37	73	12	0	5	42	100	19	0	55	2	3	.272	.315	.587	5	5	1	10	
Maddox, Robert	.143	3	14	1	2	0	0	0	1	2	0	0	5	0	0	.143	.143	.286	0	0	0	0	
Muller, Kurtis	.329	19	76	17	25	3	0	4	10	40	4	0	10	7	2	.414	.526	.940	0	0	7	2	
O'Shea, Nick	.208	74	265	24	55	12	0	4	28	79	7	0	68	0	0	.231	.298	.529	0	2	1	8	
Perez, Juan	.253	125		64	122	27	8	9	51	192	51	1	88	24	14	.336	.398	.734	4	7	11	9	
Rodriguez, Yorman	.271	65	258	35	70	17	3	6	44	111	12	0	61	7	5	.307	.430	.737	2	2	2	3	
Selsky, Steve	.281	59	228	27	64	11	3	3	26	90	12	0	49	5	1	.322	.395	.717	2	1	3	2	
Sierra, Jefry	.241	71	257	33	62	7	2	0	27	73	6	0	62	16	7	.257	.284	.541	2	1	0	4	
Silva, Juan	.271	118	380	58	103	24	3	8	42	157	69	3	109	25	12	.380	.413	.794	8	5	3	5	
Stubbs, Drew	.100	3	10	0	1	0	0	0	1	1	1	0	2	0	0	.182	.100	.282	0	0	0	0	
Terry, Joe	.255	83	321	44	82	15	4	6	36	123	23	1	51	22	7	.310	.383	.693	6	2	5	5	
Vicioso, Danny	.234	29	94	6	22	6	0	0	4	28	7	1	24	1	1	.291	.298	.589	1	0	1	3	
Votto, Joey	.200	3	5	1	1	0	0	0	1	1	3	0	1	0	0	.444	.200	.644	1	0	0	0	
Waldrop, Kyle	.284	117	416	59	118	21	6	8	50	175	38	5	77	10	6	.346	.421	.767	4	7	4	14	
Wrenn, Taylor	.400	3	10	2	4	1	0	0	3	5	0	0	1	0	0	.400	.500	.900	0	0	0	0	
Wright, Ryan	.285	102	389	53	111	27	6	5	50	165	32	1	51	14	1	.343	.424	.767	2	2	3	4	
Team Total	.249	138	4675	598	1166	234	42	81	548	1727	383	13	1026	184	72	.311	.369	.680	42	44	51	86	

PITCHERS	W	L	ERA	G	GS	CG :	SHO	SV	SVC	) IP	Н	R	ER	HR	ΗВ	BB	IBB	SO	BK	WP	DP	WHIP	AVG	AB	TBF	SF	HLD
Allen, James	8	4	3.72	33	11	0	0	0	2	113.2	99	51	47	6	2	32	1	95	0	11	8	1.15	.231	429	467	3	2
Bray, Bill	1	0	0.00	2	0	0	0	0	0	2.2	0	0	0	0	0	1	0	4	0	0	0	0.37	.000	9	10	0	0
Contreras, Carlos	0	1	3.20	40	0	0	0	16	20	50.2	29	22	18	6	3	19	1	51	0	3	2	0.95	.158	183	205	0	4
Dennhardt, Michae	12	3	2.27	29	0	0	0	1	3	47.2	40	16	12	3	1	6	1	28	0	6	1	0.97	.215	186	196	2	6
French, Justice	3	2	3.31	6	6	0	0	0	0	32.2	33	14	12	3	1	9	0	31	0	3	1	1.29	.264	125	137	1	0
Gerson, Stalin	6	8	3.76	24	24	0	0	0	0	131.2	142	68	55	21	4	28	0	100	1	5	4	1.29	.267	531	571	4	0
Gonzalez, Carlos	3	3	3.14	20	6	0	0	1	2	51.2	46	24	18	4	2	19	2	47	0	6	6	1.26	.238	193	217	1	3
Green, Cole	1	0	8.68	19	0	0	0	0	0	28.0	30	30	27	3	11	22	0	17	0	3	2	1.86	.270	111	146	2	0
Guillon, Ismael	2	0	2.55	4	4	0	0	0	0	24.2	22	8	7	2	0	7	0	27	1	2	1	1.18	.247	89	98	2	0
Jensen, Dan	7	10	5.00	37	8	0	0	1	3	90.0	102	64	50	8	5	37	0	49	1	5	5	1.54	.273	373	421	2	2
Johnson, Jacob	2	5	5.36	18	18	0	0	0	0	89.0	111	68	53	12	7	21	0	60	1	10	6	1.48	.293	379	415	4	0
Kemp, Ryan	3	5	3.99	46	0	0	0	5	9	65.1	76	34	29	4	3	24	4	49	2	8	6	1.53	.290	262	294	2	6
Kiel, Ryan	0	0	0.00	2	0	0	0	0	0	5.0	3	0	0	0	0	0	0	4	0	0	0	0.60	.167	18	19	0	0
Lucas, Sean	0	0	2.35	5	0	0	0	0	0	7.2	10	4	2	1	0	2	1	5	0	3	0	1.57	.286	35	37	0	0
Masset, Nick	0	0	0.00	1	1	0	0	0	0	1.0	1	0	0	0	0	0	0	0	0	0	0	1.00	.250	4	4	0	0
McMyne, Kyle	3	2	2.59	18	0	0	0	2	4	24.1	20	7	7	1	0	8	0	22	0	2	1	1.15	.215	93	104	0	1
Miller, Erik	0	3	14.18	9	0	0	0	0	0	13.1	26	24	21	0	4	13	1	10	0	4	2	2.93	.433	60	79	0	2
Moran, Jimmy	2	3	4.81	24	0	0	0	0	0	39.1	46	28	21	2	2	19	2	31	1	3	5	1.65	.288	160	186	5	1
Mugarian, Wes	3	3	5.55	12	6	0	0	0	0	48.2	59	38	30	7	2	16	0	43	0	14	2	1.54	.296	199	221	2	0
Muhammad, El'Haj	j 0	3	3.23	38	0	0	0	2	3	53.0	47	20	19	6	0	27	1	48	0	3	9	1.40	.246	191	222	1	7
O'Rear, Lucas	1	2	5.54	30	0	0	0	0	0	50.1	57	40	31	5	3	33	1	41	0	10	6	1.79	.288	198	237	3	2
Pinckard, Brooks	0	0	0.00	6	0	0	0	2	2	10.0	4	0	0	0	0	0	0	11	0	2	0	0.40	.114	35	35	0	0
Quezada, Radhames	5	9	3.35	22	22	0	0	0	0	99.1	88	48	37	10	1	56	0	74	1	3	9	1.45	.244	361	425	5	0
Robles, Tanner	5	5	4.45	16	16	0	0	0	0	85.0	87	50	42	5	6	33	0	57	0	9	7	1.41	.266	327	379	8	0
Stephenson, Rober	rt2	4	4.19	8	8	0	0	0	0	34.1	32	23	16	4	3	15	0	35	2	5	3	1.37	.246	130	150	1	0
Tuttle, Daniel	1	-	5.03	8	8	0	0	0	0	34.0	35	23	19	3	6	12	0	20	0	1	4	1.38	.273	128	147	0	0
Team Total	60	78	4.14	138	138	0	2	30	48	1233.0	1245	704	567	116	66	459	15	959	10	121	90	1.38	.259	4809	5422	48	36



# 2012 Billings Mustangs (R) Team Stats Overall Record: 42-34

BATTERS	AVG	G	AB	R	Н	2B	3B	HR	RBI	TB	ВВ	IBB	SO	SB	CS	OBP	SLG	OPS	SF	SAC	HBP	DP	
Amaral, Beau	.295	57	234	55	69	10	3	1	24	88	17	0	27	20	2	.355	.376	.731	2	0	6	1	
Dailey, Brandon	.308	46	159	29	49	10	5	5	24	84	9	0	48	5	1	.355	.528	.883	1	3	3	1	
Diaz, Sammy	.219	17	64	10	14	3	0	0	6	17	7	0	7	0	1	.315	.266	.581	0	1	2	2	
Dickinson, Spencer	.365	15	52	13	19	4	0	1	9	26	9	0	8	1	2	.452	.500	.952	1	1	0	3	
Gelalich, Jeff	.244	35	127	27	31	7	2	2	9	48	14	1	42	4	1	.336	.378	.714	1	0	4	4	
Gomez, Wagner	.201	48	134	19	27	6	1	3	21	44	21	0	40	1	1	.323	.328	.651	0	2	3	1	
Lentz, Matt	.240	29	96	11	23	7	2	1	12	37	5	0	37	2	1	.292	.385	.678	2	0	3	1	
Maddox, Robert	.251	53	187	32	47	5	1	13	37	93	20	4	42	3	0	.327	.497	.824	2	0	2	2	
Matthews, Jon	.179	37	112	18	20	2	2	1	12	29	11	0	31	18	4	.262	.259	.521	1	0	2	3	
May, Brennan	.323	8	31	3	10	5	1	0	3	17	1	0	16	0	1	.344	.548	.892	0	0	0	0	
Mejias-Brean, Seth	.313	46	179	35	56	12	2	8	40	96	21	0	29	6	0	.389	.536	.925	1	0	2	1	
Morillo, Julio	.167	16	48	5	8	2	0	0	2	10	3	0	9	0	0	.231	.208	.439	0	1	1	1	
Pigott, Daniel	.308	38	146	22	45	8	2	3	31	66	6	0	28	2	1	.348	.452	.800	2	0	4	2	
Ramirez, Robert	.232	50	181	23	42	6	3	2	28	60	11	0	47	11	4	.281	.331	.612	2	0	2	5	
Rosa, Gabriel	.179	21	78	8	14	6	0	0	5	20	1	0	25	2	0	.188	.256	.444	1	0	0	0	
Sanchez, Carlos	.308	61	237	37	73	15	12	8	55	136	13	0	41	2	0	.346	.574	.920	4	2	3	3	
Sosa, Fray	.253	25	79	15	20	8	0	0	14	28	6	0	11	1	0	.344	.354	.699	0	1	5	1	
Vincej, Zachary	.336	38	143	27	48	11	0	1	17	62	9	0	23	4	4	.393	.434	.826	4	0	7	2	
Winker, Jesse	.338	62	228	42	77	16	3	5	35	114	40	2	50	1	3	.443	.500	.943	1	2	4	6	
Wrenn, Taylor	.274	35	113	17	31	5	1	0	12	38	12	0	14	3	4	.359	.336	.696	0	1	3	2	
Team Total	.275	76	2628	448	723	148	40	54	396	1113	236	7	575	86	30	.345	.424	.768	25	14	56	41	

**PITCHERS** R ER HR HB BB IBB SO BK WP DP WHIP AVG AB TBF SF HLD W L ERA G GS CG SHO SV SVO IP Н 16 13 4 25 0 4 5 1.46 Adames, Jesus 2 26.2 25 14 0 2 50.1 46 38 26 5 48 1 13 4 1.39 .231 199 24 0 Amezcua, Jose 0 5 Becker, Nolan 0 1 8.44 13 0 0 0 0 0 16.0 27 22 15 0 14 0 20 0 9 2 2.56 0 0 0 52.0 71 46 39 3 2 25 0 3 4 6.75 15 5 0 42 1.85 Bender, Joel 1 10 4 2 3.41 20 0 0 0 1 5 29.0 28 16 11 2 2 15 29 Chacin, Alejandro Cisco, Andrew 4 1 3.39 15 15 0 0 0 0 58.1 60 27 22 4 0 0 19.29 2 1 0 0 0 0 2.1 5 Fennell, Ryan 5 Garrett, Amir 0 0 0.00 2 2 0 0 0 0 6.0 4 0 0 0 0 0 0.83 Gonzalez, Carlos 0 2.0 0 0 Guillon, Ismael 4 1 2.29 11 10 0 0 0 51.0 39 16 13 2 24 63 1.2 Housey, Joseph 0 2 27.00 2 0 0 Klimesh, Bennett 6 28.1 38 27 22 0 37.0 27 12 Langfield, Dan 3 0 2.68 15 5 0 17 0 54 0 8 0 Lucas, Sean 3 1 2.25 20 0 0 6 9 24.0 20 0 24 0 3 0 2.1 5 1 0 McCaffrey, Richard 0 0 3.86 1 0 0 0 2 0 0 0 2 2.57 Miller, Erik 3 14.2 15 16 15 1 10 16 1 1 9.20 16 0 0 0 18 3 19.0 19 0 25.0 19 11 Moscot, Jonathan 0 1 2.88 10 10 0 0 0 8 2 2 Mugarian, Wes 1 1 3.21 3 3 0 0 0 0 14.0 16 6 2 0 2 0 2 1.29 O'Rear, Lucas 0 0 0 5.1 6 2 2 0 1 1 7.12 18 0 0 0 0 1 30.1 43 29 24 0 12 0 1.81 Ramos, Carlos 6 30 0 12 2 0 0 5.50 21 0 0 0 0 18.0 14 11 11 0 3 19 0 19 Remer, Jordan 1 6 5 6 5.32 15 15 0 0 0 0 64.1 74 45 38 23 0 Romano, Sal 1 22.2 22 16 12 0 Routt, Nick 2 17 0 22 0 6 1 1 4.76 18 0 0 0 0 1.72 .253 87 Salter, Michael 1 0 7.11 3 0 0 0 0 0 6.1 8 5 5 1 0 0 0 0 0 7.59 5 0 0 0 0 0 10.2 17 9 9 1 Saunders, Mike 0 3 0 8 0 3 0 1.88 Stephenson, Robert 1 0 2.05 7 7 0 0 0 0 30.2 22 11 7 2 1 8 0 37 0 7 0 0.98 .195 113 123 0 0 Wiley, Matt 3 2 2.45 17 0 0 0 9 12 18.1 13 6 5 3 2 6 0 26 0 6 1 1.04 .200 65 74 0 2 42 34 4.52 76 76 0 5 22 45 666.1 687 413 335 40 57 285 2 676 7 146 50 1.46 .265 2596 2981 18 43

Cincinnati Reds

Southern League

Review

Record Book

Villarreal, Pedro LOU 4-14 4.36 148.2160 38 107

Wins

PNS 7-6 4.55 112.2 99 63 123

9

# 2012 AZL REDS STATS

## 2012 AZL Reds (R) Team Stats Overall Record: 18-38

							U	VEIC	אוו ווג	CCO	ıu.	10	-30									TM
BATTERS	AVG	G	AB	R	Н	2B	3B	HR	RBI	TB	BB	IBB	SO	SB	CS	OBP	SLG	OPS	SF	SAC	HBP	DP
Aldazoro, Argenis	.213	43	160	20	34	7	4	5	17	64	6	0	38	3	3	.246	.400	.646	0	0	1	4
Bueno, Ronald	.417	5	12	3	5	1	1	0	3	8	4	1	0	1	1	.563	.667	1.229	0	1	0	0
Flores, Ponciano	.273	8	22	7	6	0	1	0	0	8	1	0	6	1	1	.360	.364	.724	0	0	2	0
Guzman, Aldi	.100	7	20	0	2	0	0	0	0	2	1	0	14	1	0	.143	.100	.243	0	0	0	0
Hargreaves, Elliott	.220	12	41	5	9	2	1	0	3	13	4	0	7	3	2	.283	.317	.600	1	0	0	2
Kennelly, Josh	.243	14	37	7	9	3	0	1	5	15	8	0	11	0	0	.391	.405	.797	0	0	1	0
Lopez, Jhimmy	.227	30	110	11	25	10	0	2	18	41	9	0	27	0	1	.286	.373	.658	0	0	0	7
Lutz, Donald	.643	4	14	3	9	2	2	0	5	15	3	0	4	0	0	.706	1.071	1.777	0	0	0	0
Matthews, Adam	.325	32	117	21	38	7	2	2	19	55	16	0	24	2	2	.407	.470	.877	1	1	1	3
Morillo, Julio	.157	15	51	3	8	1	0	0	4	9	1	0	3	0	0	.173	.176	.350	0	0	0	2
Ortiz, Jose	.359	13	39	10	14	5	1	0	6	21	8	0	10	3	0	.469	.538	1.008	1	0	1	2
Paula, Daniel	.341	25	85	13	29	6	1	0	16	37	7	0	8	4	3	.391	.435	.827	0	0	0	5
Peterson, Brent	.291	38	141	28	41	4	3	1	15	54	15	0	29	15	5	.377	.383	.760	1	0	5	3
Phipps, Denis	.400	5	20	6	8	0	1	2	5	16	0	0	5	0	0	.429	.800	1.229	0	0	1	0
Rachal, Avain	.297	33	118	27	35	6	4	0	9	49	12	0	24	5	1	.364	.415	.779	1	0	1	7
Rahier, Tanner	.192	51	193	21	37	9	1	4	30	60	21	0	43	5	2	.266	.311	.577	4	1	0	5
Reynoso, Jonathan	.311	50	190	37	59	7	3	2	16	78	6	0	23	30	9	.328	.411	.739	4	4	1	1
Rodriguez, Henry	.235	5	17	1	4	1	0	0	1	5	1	0	2	0	0	.278	.294	.572	0	0	0	0
Valaika, Chris	.100	3	10	1	1	0	0	1	1	4	1	0	0	0	0	.182	.400	.582	0	0	0	1
Valdelamar, Jose	.161	19	62	8	10	3	0	2	10	19	4	0	25	1	0	.212	.306	.519	0	0	0	2
Valor, Humberto	.263	44	156	20	41	6	1	0	16	49	8	0	24	13	5	.320	.314	.634	0	4	5	2
Washington, Ty	.270	17	63	9	17	0	2	2	9	27	9	0	12	6	2	.351	.429	.780	2	2	0	2
Team Total	.265	56	1902	292	504	93	29	27	245	736	153	1	381	100	40	.324	.387	.711	18	14	23	53

PITCHERS	W	L	ERA	G	GS	CG	SHO	SV	SVC	) IP	Н	R	ER	HR	ΗВ	BB	IBB	SO	ВК	WP	DP	WHIP	AVG	AB	TBF	SF I	HLD
Clarke, Mitch	0	0	4.50	1	1	0	0	0	0	2.0	1	1	1	0	1	0	0	3	0	1	0	0.50	.143	7	8	0	0
Covington, Vaughn	0	2	7.88	15	3	0	0	0	0	24.0	31	31	21	2	3	22	1	21	1	7	1	2.21	.292	106	134	2	2
De Los Santos, Abel	1	1	2.86	17	0	0	0	4	5	22.0	20	10	7	1	0	12	0	36	0	1	0	1.45	.233	86	99	1	0
Diaz, Pedro	1	6	5.72	14	12	0	0	0	0	45.2	60	34	29	3	1	14	0	43	0	4	2	1.62	.303	198	214	1	0
Fennell, Ryan	0	0	0.00	5	0	0	0	0	0	6.0	3	1	0	0	0	3	0	3	0	2	0	1.00	.143	21	25	1	1
Garrett, Amir	0	2	5.79	7	5	0	0	0	0	14.0	14	14	9	1	2	12	0	13	0	4	0	1.86	.255	55	72	1	0
Guzman, Jose	0	2	5.71	11	1	0	0	0	0	17.1	11	11	11	3	3	9	0	17	0	6	2	1.15	.180	61	74	1	3
Housey, Joseph	0	0	3.09	11	0	0	0	0	0	11.2	10	6	4	1	1	3	0	15	0	2	0	1.11	.227	44	50	2	3
Howell, Blaine	0	0	18.00	1	0	0	0	0	0	1.0	2	3	2	1	0	1	0	1	0	0	0	3.00	.333	6	7	0	0
Joyce, Chris	1	0	0.00	4	0	0	0	1	1	6.2	3	0	0	0	1	1	0	11	0	1	0	0.60	.125	24	26	0	1
Lewis-Walker, Rober	t0	2	5.30	16	0	0	0	0	1	18.2	28	17	11	2	1	5	0	18	0	0	3	1.77	.350	80	87	1	1
Masset, Nick	0	0	0.00	2	2	0	0	0	0	2.0	0	0	0	0	0	0	0	5	0	0	0	0.00	.000	7	7	0	0
McCaffrey, Richard	1	0	4.44	11	0	0	0	0	1	24.1	31	14	12	0	0	4	0	25	2	1	2	1.44	.304	102	106	0	1
Moran, Luke	2	3	4.75	14	5	0	0	0	0	36.0	41	24	19	4	1	9	0	42	1	1	3	1.39	.279	147	158	0	0
Moscot, Jonathan	0	1	0.00	2	1	0	0	0	0	2.1	3	1	0	0	0	5	0	1	0	0	0	3.43	.273	11	16	0	0
Muehring, Austin	0	1	7.53	15	0	0	0	0	0	14.1	20	15	12	3	1	14	1	10	0	2	2	2.37	.333	60	79	3	1
Peralta, Wandy	3	6	6.55	14	4	0	0	0	2	45.1	62	47	33	3	2	22	0	40	0	7	4	1.85	.307	202	227	0	1
Perez, Jonahan	1	2	14.21	9	1	0	0	0	0	12.2	15	20	20	1	4	18	0	10	0	9	0	2.61	.294	51	75	2	0
Pineda, Lorgi	0	1	9.31	4	0	0	0	0	0	9.2	14	15	10	1	1	9	0	12	0	1	0	2.38	.341	41	53	2	0
Redan, Ibrahin	0	0	10.80	5	0	0	0	0	0	5.0	7	8	6	1	0	5	0	3	0	1	1	2.40	.304	23	28	0	3
Salter, Michael	3	1	2.15	15	3	0	0	0	0	37.2	32	17	9	2	0	11	0	38	0	0	3	1.14	.218	147	159	1	1
Saunders, Mike	3	0	1.47	13	2	0	0	1	1	30.2	32	10	5	0	1	16	0	23	0	1	2	1.57	.267	120	137	0	0
Stephens, Jackson	1	1	4.64	20	0	0	0	2	5	21.1	23	12	11	2	0	3	2	22	0	1	0	1.22	.274	84	89	0	0
Taveras, Werleen	0	0	9.00	3	0	0	0	0	0	4.0	4	4	4	0	0	4	0	4	0	0	0	2.00	.267	15	19	0	0
Tomko, Brett	0	1	47.25	1	1	0	0	0	0	1.1	9	8	7	0	0	0	0	1	0	0	0	6.75	.692	13	13	0	0
Travieso, Nicholas	0	2	4.71	8	8	0	0	0	0	21.0	20	11	11	3	2	5	0	14	2	1	1	1.19	.250	80	87	0	0
Williams, Jose	1	4		13	7	0	0	0	0	45.0	48	32	28	2	2	20	0	22	0	8	5	1.51	.274	175	199	2	0
Team Total	18	38	5.23	56	56	0	1	8	16	481.2	544	366	280	36	27	227	4	453	6	61	31	1.60	.277	1966	2248	20	18

# 2012 ORGANIZATIONAL LEADERS

	Top	10 Hit	tters	(Avg	)					Top 10	) Pite	chers	(ERA	<b>A</b> )		
BATTER	CLUB	AVG	G	AB	R	Н	HR	RBI	PITCHER	CLUB	W-L	ERA	ΙP	Н	ВВ	SO
Winker, Jesse	BIL	.338	62	228	42	77	5	35	Cingrani, Tony	PNS	10-4	1.73	146.0	98	52	172
Selsky, Steve	BAK	.317	128	495	79	157	18	74	Rogers, Chad	PNS	9-5	2.90	143.0	140	35	111
Fellhauer, Josh	PNS	.314	117	338	50	106	4	41	Corcino, Daniel	PNS	8-8	3.01	143.1	111	65	126
Hamilton, Billy	PNS	.311	132	512	112	159	2	45	Smith, Josh	BAK	9-8	3.80	147.0	143	46	140
Reynoso, Jonatha	n RED	.311	50	190	37	59	2	16	Robles, Tanner	BAK	8-8	3.87	121.0	120	46	92
Smith, Bryson	PNS	.310	107	364	51	113	6	69	Allen, James	BAK	8-4	3.93	116.2	107	35	96
Sanchez, Carlos	BIL	.308	61	237	37	73	8	55	Gerson, Stalin	BAK	8-9	4.09	151.2	167	28	117
Perez, Felix	LOU	.301	116	392	46	118	4	35	Crabbe, Tim	BAK	8-8	4.25	144.0	127	81	153

Lotzkar, Kyle

	vvins	3
22	Cingrani, Tony	PNS
19	Gallagher, Sean	LOU
18	Doyle, Pat	BAK
18	Rogers, Chad	PNS
17	Smith, Josh	BAK
	19 18	Cingrani, Tony Gallagher, Sean Doyle, Pat Rogers, Chad

1 24

BIL .295 57 234 55 69

Peterson, Brent RED .291 38 141 28 41 1 15

Amaral, Beau

RB	I		Saves	
Mattair, Travis	BAK	82	Contreras, Carlos BAK	20
Selsky, Steve	BAK	74	Joseph, Donnie LOU	J 18
Lutz, Donald	PNS	71	Freeman, Justin PNS	16
Lohman, Devin	BAK	70	3 others tied at 1	3.
Smith, Bryson	PNS	69		

Stolen E	sases		Striked	outs		
Hamilton, Billy	PNS	155	Cingrani, Tony	PNS	172	
Bowe, Theo	BAK	70	Crabbe, Tim	BAK	153	
Lohman, Devin	BAK	34	Smith, Josh	BAK	140	
LaMarre, Ryan	PNS	30	Corcino, Daniel	PNS	126	
Reynoso, Jonath	anRED	30	Renken, Daniel	BAK	125	

		Team Pitching																
TEAM BATTING	AVG	AB	R	Н	HR	BB	SO	SB	CS	TEAM PITCHING	W-L	<b>ERA</b>	Н	CG	SHO	SV	HR	BB SO
Billings	.275	2628	448	723	54	236	575	86	30	Pensacola	68-70	3.69	1035	1	11	40	116	5671190
Bakersfield	.270	4801	734	1296	127	503	1109	266	95	Dayton	60-78	4.14	1245	0	2	30	116	459 959
AZL Reds	.265	1902	292	504	27	153	381	100	40	Billings	42-34	4.52	687	0	5	22	40	285 676
Dayton	.249	4675	598	1166	81	383	1026	184	72	Bakersfield	72-68	4.59	1290	1	5	37	158	5251151
Pensacola	.249	4478	529	1117	73	478	986	129	59	Louisville	51-93	4.71	1354	1	3	34	121	578 991
Louisville	.241	4837	552	1167	116	443	1092	68	40	AZL Reds	18-38	5.23	544	0	1	8	36	227 453
										ļ.								



# REDS 2012 DRAFT PICKS

# **2012 First-Year Player Draft Selections**

Rd	Player	Pos.	B-T	Age	Ht.	Wt.	DOB	School (Hometown)
1	Nick Travieso	RHP	R-R	18	6-3	220	1/31/94	Archbishop McCarthy High School (Pembroke Pines, FL)
Α	Jesse Winker	RF	L-L	18	6-3	205	8/17/93	Olympia High School (Windermire, FL)
Α	Jeffrey Gelalich	RF	L-R	21	6-0	190	3/16/91	UCLA (LaVerne, CA)
2	Tanner Rahier	SS	R-R	18	6-2	205	10/12/93	Palm Desert High School (Indian Wells, CA)
3	Daniel Langfield	RHP	R-R	21	6-1	210	1/21/91	University of Memphis (Somerset, MA)
4	Jonathan Moscot	RHP	R-R	20	6-3	205	8/15/91	Pepperdine University (Pacific Palisades, CA)
5	Mason Felt	LHP	R-L	18	6-3	185	3/16/94	Hebron Christian Academy (Hoschton, GA)
6	Joseph Hudson	C	R-R	21	6-0	205	5/21/91	University of Notre Dame (Odessa, FL)
7	Beau Amaral	CF	L-L	20	5-10	180	2/11/92	UCLA (Huntington Beach, CA)
8	Seth Mejias-Brean	3B	R-R	21	6-2	210	4/5/91	University of Arizona (Sahurita, AZ)
9	Daniel Pigott	LF	R-R	22	6-2	180	10/4/89	University of Florida (Ormand Beach, FL)
10	Jeremy Kivel	RHP	R-R	18	6-2	205	10/16/93	Spring High School (Spring, TX)
11	Nolan Becker	LHP	R-L	20	6-6	225	6/13/91	Yale University (New York, NY)
12	Brent Peterson	SS	R-R	19	6-0	180	10/20/92	Bakersfield Junior College (Bakersfield, CA)
13*	Matthew Boyd	LHP	L-L	21	6-3	225	2/2/91	Oregon State University (Mercer Island, WA)
14	Luke Moran	RHP	R-R	20	6-1	200	3/6/92	Grayson County Junior College (Cypress, TX)
15	Bennett Klimesh	RHP	R-R	21	6-4	220	10/20/90	Trinity University (Wilmette, IL)
16	Nick Routt	LHP	L-L	21	6-4	200	8/28/90	Mississippi State University (Silver Spring, MD)
17	Jose Ortiz	C	R-R	17	5-11	205	6/11/94	Juana Colon High School (Comerio, PR)
18	Jackson Stephens	RHP	R-R	18	6-2	190	5/11/94	Oxford High School (Oxford, AL)
19	Austin Muehring	RHP	R-R	21	6-3	185	5/18/91	Palomar Junior College (San Diego, CA)
20*	Brock Dykxhoorn	RHP	R-R	17	6-7	225	7/2/94	St. Anne's Catholic Secondary School (Goderich, Ontario)
21	Jordan Remer	LHP	L-L	22	6-2	210	3/19/90	University of San Francisco (Oakland, CA)
22	Avain Rachal	SS	R-R	18	5-11	180	2/11/94	Cypress-Fairbanks High School (Cypress, TX)
23*	Daniel Sweet	CF	S-R	18	6-1	195	12/28/93	Northwest Rankin High School (Brandon, MS)
24	Michael Saunders	RHP	R-R	21	6-2	210	3/7/91	Saginaw Valley State University (Mt. Morris, MI)
25	Sean Lucas	LHP	R-L	23	6-2	189	4/6/89	University of Albany (Fishkill, NY)
26*	Chase Rezac	RHP	R-R	21	6-2	200	9/21/90	Southern Utah University (Murray, UT)
27	Joseph Housey	RHP	R-R	22	6-3	195		University of Oregon (Hollywood, FL)
28	Matthew Wiley	RHP	R-R	22	6-4	240		University of Houston (Houston, TX)
29	Adam Matthews	LF	R-R	22	6-1	195	4/10/90	University of South Carolina (Lexington, SC)
30*	Kyle Wren	CF	L-L	21	5-10	160	4/23/91	Georgia Tech University (Peachtree City, GA)
31	Michael Salter	RHP	R-R	20	6-4	205	1/22/92	Cisco Junior College (Kingwood, TX)
32*	Christian McElroy	RHP	R-R	21	6-4	215		University of Cincinnati (Middletown, OH)
33*	Justin Topa	RHP	R-R	21	6-4	200	3/7/91	Long Island University (Binghamton, NY)
34	Richard McCaffrey	LHP	L-L	21	6-1	205		Santa Barbara City College (Los Altos, CA)
35*	Michael Sheppard	RHP	R-R	18	6-1	180		Seton Hall Preparatory School (Florham Park, NJ)
36*	Jarvis Flowers	2B	L-R	17	5-11	145	7/19/94	Cypress Ranch High School (Cypress, TX)
37	Zachary Vincej	SS	R-R	21	6-0	170	5/1/91	Pepperdine University (Saugus, CA)
38*	Daniel Poncedeleon		R-R	20	6-3	190	1/16/92	Cypress Junior College (La Mirada, CA)
39*	Jacob Stone	RHP	R-R	19	6-0	185	4/20/93	Weatherford Junior College (Ft. Worth, TX)
40*	Rafael Pineda	RHP	R-R	21	6-6	215	2/3/91	Texas A&M University (Ft. Worth, TX)
* Indica	tes players who did r				of draft			


<sup>\*</sup> Indicates players who did not sign, Listed ages are as of draft date



# RHP Nick Travieso 2012 First-Round Draft Pick

The Reds selected RHP Nick Travieso from Archbishop McCarthy High School (Southwest Ranches, Florida) with the team's first pick(14th overall) of the 2012 first-year player draft.

Travieso in 7 regular season starts compiled a 0.76 ERA with 70 strikeouts and just 21 hits, 11 walks and 5 earned runs allowed in 46.1 innings. He produced 2 complete games, 1 shutout and a 0.69 WHIP in 2012. According to MLB.com, Travieso can touch the mid-90s with his fastball, sitting comfortably in the 92-93 mph range. He was rated by Baseball America as the 40th-best prospect in the 2012 draft.



Cincinnati Reds

Southern League

Record Book

#### Southern League Members

# **Southern League**

2551 Roswell Road Suite 330 Marietta, GA 30062

President, Operations: Lori Webb Vice President: Steve DeSalvo

Media Relations Director: PJ Webb

Directors: Peter Bragan Jr. (Jacksonville), Steve DeSalvo (Mississippi), Tom Dickson (Montgomery), Doug Kirchhofer (Tennessee), Rich Mozingo(Chattanooga), Jonathan Nelson (Birmingham), Miles Prentice (Huntsville), Bill Shanahan

# NORTH



#### **Birmingham Barons**

Regions Field P.O. Box 877 Birmingham, AL 35201 (205) 988-3200 Manager: Julio Vinas

- Parent Club: Chicago White Sox -



#### Chattanooga Lookouts

AT&T Field 201 Power Alley Chattanooga, TN 37402 (423) 267-2208 Manager: Jody Reed

- Parent Club: Los Angeles Dodgers -



#### **Huntsville Stars**

Joe Davis Stadium 3125 Leeman Ferry Rd. Huntsville, AL 35801 (256) 882-2562 Manager: Darnell Coles

- Parent Club: Milwaukee Brewers -



#### Jackson Generals

The Ballpark at Jackson 4 Fun Place Jackson, TN 38305 (731) 988-5299 Manager: Jim Pankovits

- Parent Club: Seattle Mariners -



#### Tennessee Smokies

Smokies Park 3540 Line Drive Kodak, TN 37764 (865) 286-2300

Manager: Buddy Bailey

- Parent Club: Chicago Cubs -

# SOUTH



#### Jacksonville Suns

Baseball Grounds of Jacksonville 301 A. Phillip Randolph Blvd. Jacksonville, FL 32202 (904) 358-2846 Manager: Andy Barkett

Parent Club: Miami Marlins -



#### Mississippi Braves

Trustmark Park Braves Way Pearl, MS 39208 (601) 932-8788 Manager: Aaron Holbert

- Parent Club: Atlanta Braves -



#### Mobile BayBears

Hank Aaron Stadium 755 Bolling Bros. Blvd. Mobile, AL 36606 (251) 479-2327 Manager: Andy Green

- Parent Club: Arizona Diamondbacks -

#### **Montgomery Biscuits**

Riverwalk Stadium 200 Coosa St. Montgomery, AL 36104 (334) 323-2255 Manager: Billy Gardner Jr.

- Parent Club: Tampa Bay Rays -



#### Pensacola Blue Wahoos

Pensacola Bayfront Stadium 351 West Cedar Street Pensacola, FL 32502 (850) 934-8444 Manager: Delino DeShields

- Parent Club: Cincinnati Reds -

## Rule 1.8 -- Division Champions

#### (a) First Half - Second Half Winners

The club which wins a greater percentage of overall games at the end of the first half of the split season of the adopted schedule shall be declared the first half division winner. The club which wins a greater percentage of overall games from the second half of the split season of the adopted schedule shall be declared the second half division winner.

PLAYOFF PROCEDURES & 2012 STANDINGS

#### (b) Ties for Division Winner

In case of a tie for division winner in the first half, the first time the two teams meet in the second half, the winner of Game 1 of that series will be declared the first half division winner. Although the home team may advertise this game as the first half division play-off game, this game will be counted in the second half standings and all statistics will be included for that championship season, making it unnecessary to play a doubleheader on the second day of the series.

In case of a tie for division winner in the second half, a one game play-off shall be played the day following the end of the regular season. The winner of this play-off game shall be declared the second half division winner. The site of this game shall be determined by a flip of a coin by the League President; or if mileage constraints must be considered, the League President shall have the discretion to decide where the one game play-off shall be held. In the event of a one game play-off for the second half divisional crown, the home club shall pay the visiting club ... and the home club shall be entitled to all revenue from such game. In case of rain, the game shall be played the following day. Any games played to break a divisional tie shall be included in the statistics for that championship season, except that the game result shall not be included as part of the winning and losing

#### (c) Three-way Tie

In case of a three-way tie, in head-to-head competition, the combined record (at the end of the half in question) for each team against the other two opponents will be the most important consideration. The team with the best winning percentage will automatically be designated as one of the competitors. Whoever has the lowest percentage of win/lose will be eliminated.

If both remaining teams are tied, in head-to-head competition, the combined record for each team against the other divisional opponents will be considered. Whoever has the lowest percentage of win/lose will be eliminated.

If both teams remain tied, best record for last 35 games of half, if needed, is first considered; then the best record for the last 20 games of half is considered; and if still needed, best record for last 10 games of half is considered. After one of the two teams is eliminated, we follow the existing rule to determine the champion in which the two remaining clubs will have a one game play-off game to determine that half's winner.

The first and second half winners in each division shall meet in a best 3 out of 5 series on the day following the determination of both first and second The first and second half winners in each division shall meet in a best 3 out of 5 series on the day following the determination of both first and second half winners or as otherwise established by the League President. The first half winners shall host the first two games of the series while the second half winners shall host Game 3 and Games 4 and 5, if necessary. Unless otherwise agreed to by the participating clubs and League President, a team winning both halves of the split season shall play the first two games of the division play-offs in its home park, the third game in the park of the runner-up club, and the remaining two games, if necessary, in its home park. The runner-up club, which shall be the opponent if a club wins both halves, shall be defined as the divisional club with the second best overall record for the entire season. For each divisional play-off game, the home club, at the conclusion of each home series, shall submit to the League Office a report form giving a full statement of attendance for all play-off games. ... In case of rain, the games shall be played the day following the scheduled game date. Winners of the division play-offs shall be declared division charmings. division champions

All the above-mentioned divisional play-off games shall be scheduled for nine innings, shall not count in the official standings, and individual records of these games shall not be included in the official statistics of the League.

#### Rule 1.9 -- League Champions

The division champions shall compete in a best 3 out of 5 Championship Series, the winner of which shall be declared League champion. The North division champion will host the first two games in even years, the South division champion in odd years, with the next three games, if necessary, to be played on the home ground of the other division winner unless otherwise mutually agreed to by the competing clubs and the League President. In case of a conflict, sites of the games shall be decided by mutual consent of the competing clubs, with approval of the League President.

	2012 First Half Standings												2012 Second Half Standings						
	NOR'	ſΗ				SOU	ĪΗ			1	NOR	TH			5	SOU <sup>*</sup>	<u>TH</u>		
CLUB	W	L	PCT	GB	CLUB	W	L	PCT	GB	CLUB	W	L	PCT	GB	CLUB	W	L	PCT	GB
Jackson*	42	28	.600		Mobile*	40	30	.571		Chattanooga#	41	29	.586		Montgomery#	38	31	.551	
Huntsville	35	35	.500	7.0	Montgomery	36	32	.529	3.0	Jackson*	37	33	.529	4.0	Jacksonville	37	33	.529	1.5
Tennessee	35	35	.500	7.0	Pensacola	34	35	.493	5.5	Tennessee	37	33	.529	4.0	Pensacola	34	35	.493	4.0
Chattanooga	32	36	.471	9.0	Jacksonville	33	37	.471	7.0	Birmingham	33	37	.471	8.0	Mississippi	32	37	.464	6.0
Birmingham	30	39	.435	11.5	Mississippi	30	40	.429	10.0	Huntsville	30	39	.435	10.5	Mobile*	29	41	.414	9.5

#### 2012 Overall Standings

1	NOR"	<u>ΓΗ</u>			SOUTH	
CLUB	W	L	PCT	GB	CLUB W L PCT GB	
Jackson*	79	61	.564		Montgomery# 74 63 .540	
Chattanooga#	73	65	.529	5.0	Jacksonville 70 70 .500 5.5	
Tennessee	72	68	.514	7.0	Mobile* 69 71 .493 6.5	
Huntsville	65	74	.468	13.5	Pensacola 68 70 .493 6.5	
Birmingham	63	76	.453	15.5	Mississippi 62 77 .446 13.0	

\* first-half division winner # clinched division

#### 2012 Postseason

#### First Round

Jackson def. Chattanooga 3-1 Mobile def. Montgomery 3-1

Championship Round Mobile def. Jackson 3-1





Cincinnati Reds

Southern League

Review

Record Book



# 2012 SOUTHERN LEAGUE HITTING LEADERS 2012 SOUTHERN LEAGUE PITCHING LEADERS



<b>5</b> m																		_						<b>3</b> m
	Hits						Batting 1						Wins						m Pitchi	•				
	Hunter Morris	HVL	158	Team	AVG AE	B R	Н	2B	BB H	R BB	s so	SB	Nick Struck	TNS	14	Team	W-L	PCT	ERA H	CG	SHO	SV I	HR BE	B SO
	Scooter Gennett	HVL	156	Montgomery	. <b>261</b> 461	5 <b>636</b>	1204	227	<b>53</b> 8	4 518	8 935	140	Matt Magill	CHA	11	Jackson	<b>79</b> -61 .	564	3.37 11°	7 3	10	42	76 51	4 1068
	Omar Luna	MTG	148	Jackson	.261 464	<b>15</b> 601	1211	235	39 <b>1</b>	18 47	3 112	134	Josh Stinson	HVL	11	Chattanooga	73-65 .	529	3.57 110	0 0	6	45	61 55	4 1177
	Todd Cunningham	MIS	144	Huntsville	.260 456	57 558	1188	225	22 9	0 49	1 100	2 112	6 others tied	at 9		Mississippi	62 <b>-77</b> .	446	3.65 11	16 <b>7</b>	9	27	77 49	8 1031
	Justin Bour	TNS	143	Birmingham	.254 464	1 629	1181	234	38 8	4 56	<b>1</b> 103	3 118				Pensacola	68-70 .	493	3.69 103	35 1	11	40 <b>1</b>	1 <b>16</b> 56	7 1190
				Tennessee	.253 455	2 595	1152	237	36 9	9 55	2 101	5 97				Tennessee	72-68 .	514	3.92 118	38 3	7	<b>48</b> 1	109 50	7 898
				Chattanooga	.251 459	1 621	1153	262	42 9	1 55	7 102	127				Jacksonville	70-70 .	500	3.92 123	36 5	14	41 1	101 38	975
	Runs			Pensacola	.249 447	'8 <b>5</b> 29	1117	192	35 7	3 478	8 986	129	Losses			Montgomery	74-63 .	540	3.98 11	51 2	6	34	92 56	8 1004
	Logan Watkins	TNS	93	Mississippi	.247 458	81 555	1131	225	30 5	3 47!	5 941	124	Jacob Thompson	MTG	12	Huntsville	65-74 .	468	3.99 117	73 3	2	39	85 55	7 962
	Matt Davidson	MOB	81	Mobile	.244 446	57 583	1092	210	20 10	01 520	950	101	Derek Eitel	MOB	11	Mobile	69-71 .	493	4.13 <b>12</b> 3	<b>38</b> 0	9	36 1	105 43	7 997
	Todd Cunningham	MIS	77	Jacksonville	.237 452	7 606	1073	223	26 10	08 548	8 <b>118</b>	1 59	Kyle Heckathorn	HVL	11	Birmingham	63-76 .	453	4.22 114	17 2	6	32	79 <b>59</b>	0 886
	Hunter Morris	HVL	77										Zeke Spruill	MIS	11									
	Marc Krauss	MOB	75										Graham Taylor	JAX	11									
						To	p Ten H	itters											Top Ter	Pitch	ers			
	Double	s		BATTER	CLUI	B AVG	G	AB	R	Н	HR	RBI	Strikeout	s		BATTER	C	LUB	W-L	ERA	IP	Н	ВВ	so
	J.T. Wise	CHA	41	Luna, Omar	MTG	.315	122	470	63	148	3	57	Matt Magill	CHA	168	Moran, Gary	ı	MIS	5-10	2.91	160.2	153	42	117
	Hunter Morris	HVL	40	Fellhauer, Josh	PNS	.314	117	338	50	106	4	41	Kyle Lobstein	MTG	129	Corcino, Daniel	F	PNS	8-8	3.01	143.1	111	65	126
	Justin Bour	TNS	36	Cunningham, Tode	d MIS	.309	120	466	77	144	3	51	Daniel Corcino	PNS	126	Stinson, Josh	ŀ	HVL	11-9	3.16	145.1	167	71	91
	Scooter Gennett	HVL		Morris, Hunter	HVL	303	136	522	77	158	28	113	David Hale	MIS	124	Struck, Nick	1	ΓNS	14-10	3.18	155.2	140	44	123
	Three others tied at		29	Marte, Alfredo	МОЕ	3 .294	113	398	68	117	20	75	Nick Struck	TNS	123	Maurer, Brandon	J	IXN	9-2	3.20	137.2	133	48	117
	/			Gennett, Scooter	HVL	293	133	533	66	156	5	44				Gilmartin, Sean		MIS	5-8	3.54	119.1	111	26	86
				Krauss, Marc	MOE			346	75	98	15	61				Webster, Allen		НА	6-8	3.55	121.2	120	57	117
	Triples			Bour, Justin	TNS			506	64	143	17	110	Walks			Martin, Ethan		CHA	8-6	3.58	118.0	89	61	112
	Jared Mitchell	BIR	12	Watkins, Logan	TNS			488	93	137	9	52	Aaron Miller	CHA	71	Spruill, Zeke		MIS	9-11	3.67	161.2	158	46	106
	Logan Watkins	TNS	11	Lake, Junior	TNS			405	56	113	10	50	Josh Stinson	HVL	71	Magill, Matt		CHA	11-8	3.75	146.1	127	61	168
	Nick Buss	CHA	10	<del>,</del>									Kyle Lobstein	MTG	69	, <b></b> ,								
	Hak-Ju Lee	MTG	10										David Hale	MIS	67									
	4 tied at 8 (inc. Did		ıs)										Tim Crabbe	PNS	66									
	(1111		-,										\											
	Home Ru	ns		Total I	Bases				Stol	en Bas	es		Games			Innings	Pitche	d			HI	R Allow	ved	
	Hunter Morris	HVL	28	Hunter Morris	HV	L 294	В	illy Ham	ilton		PNS	51	Justin Freeman	PNS	57	Zeke Spruill		MIS	161.2	Dae-	Eun Rhee		TNS	5 18
	Joseph Dunigan	JXN	25	Justin Bour	TN	S 230	) Jo	sh Prin	ce		HVL	41	Drew Hayes	PNS	56	Gary Moran		MIS	160.2	Grah	am Taylor		JAX	18
	Kyle Jensen	JAX	24	Matt Davidson	МО	B 228	3 T	yler Sala	idino		BIR	38	A.J. Ramos	JAX	55	Nick Struck	1	ΓNS	155.2	Dere	k Eitel		MOB	3 17
	Matt Davidson	MOB	23	Joseph Dunigan	JXI	N 214	i H	ak-Ju Le	ee		MTG	37	Steve Ames	CHA	54	Derek Eitel	1	ΓNS	150.1	J.C. S	ulbaran		PNS	5 17
	Kyle Skipworth	JAX	21	Alfredo Marte	МО	B 208	3 R	yan LaM	larre		PNS	30	Eury De La Rosa	МОВ	53	Graham Taylor		JAX	147.1	Nick	Struck		TNS	14
	,							,																
	RBI			On-Base P	ercentag	e		S	uggin	g Perce	entage		Saves			Complet	te Game	es			5	Shutou	ts	
	Hunter Morris	HVL	113	Marc Krauss	МО	B .41	6 H	unter M	orris		HVL	.563	Frank Batista	TNS	24	Jose Alvarez		JAX	3	Jose	Alvarez		JAX	1
	Justin Bour	TNS	110	Josh Fellhauer	PN	S .40	9 A	Ifredo M	larte		MOB	.523	A.J. Ramos	JAX	21	Sean Gilmartin		MIS	3	Evan	Anundsen	ı	HVL	. 1
	Kyle Jensen	JAX	84	Jake Smolinski	JAX			larc Krai	ISS		МОВ		Logan Bawcom	JXN	19	Anthony Fernandez		JXN	2	Anth	ony Fernar	ıdez	JXN	1
	Matt Davidson	МОВ		Logan Watkins		S .38:		seph D				.502	Carter Capps	JXN	19	Gary Moran		MIS	2		am Taylor		JAX	
				<b>J</b>					J 1						•	,					.,			

CHA 377

Matt Davidson

MOB

.469

Steve Ames

CHA

18

**Graham Taylor** 

JAX

2

Alfredo Marte

MOB

75

J.T. Wise

264 others tied at 0



Blue Wahoos

Cincinnati Reds

Southern League

Review

Record Book







P.O. Box 877 Birmingham, AL 35201 PHONE: (205) 988-3200 FAX: (205) 988-9698 www.Barons.com

Parent Club (Since)	Chicago White Sox (1986)
Years In Southern League	1964-65, 67-75, 81-Present
Last Southern League Title	2002
Division	North
2012 First Half Record	30-39 (5th, SOU North)
2012 Second Half Record	33-37 (4th, SOU North)
2012 Overall Record	63-76 (5th, SOU North)
All-Time League Record	3007-3029 (.498)
Owner	Birmingham Barons, LLC
General Manager	Jonathan Nelson
Director of Broadcasting	Curt Bloom
Director of Media Relations	Nick Dobreff
Manager	Julio Vinas
Pitching Coach	Britt Burns
Hitting Coach	Gary Ward
Trainer	Scott Johnson
Stadium (Capacity)	Regions Field (8,500)
Opened	2013
Dimensions	TBD
2012 Wahoos vs. Birmingham	9-3
2012 Wahoos vs. Birmingham (Series)	3-0-0
2012 Wahoos vs. Birmingham (Home)	5-3
2012 Wahoos @ Birmingham (Road)	4-0
Wahoos vs. Birmingham All-Time	9-3
Wahoos vs. Birmingham All-Time (Series)	3-0-0
Wahoos vs. Birmingham All-Time (Series)	5-0-0
Wahoos @ Birmingham All-Time (Road)	5-3 4-0
manoos & Diriningham An-Time (Noau)	4-0
Longest Wahoos Winning Streak	6 (5/15-7/4/12)
Longest Barons Winning Streak	1 (3x: MR - 7/5/12)
-	

#### **Chicago White Sox Affiliates**

Charlotte Knights -- International League (Triple-A) Birmingham Barons -- Southern League (Double-A) Winston-Salem Dash -- Carolina League (Advanced-A) Kannapolis Intimidators -- South Atlantic League (Low-A) Great Falls Voyagers -- Pioneer League (Rookie) Bristol White Sox -- Appalachian League (Rookie)

	CHICAGO WHITE SOX	TOP 30 PROSPECTS
RANK	NAME	Baseball America Grade
1.	Courtney Hawkins, OF	60, High Risk
2.	Trayce Thompson, OF	55, High Risk
3.	Carlos Sanchez, 2B	50, Medium Risk
4.	Erik Johnson, RHP	50, High Risk
5.	Keenyn Walker, OF	50, High Risk
6.	Scott Snodgress, LHP	50, High Risk
7.	Andre Rienzo, RHP	50, High Risk
8.	Keon Barnum, 1B	55, Extreme Risk
9.	Jared Mitchell, OF	50, High Risk
10.	Chris Beck, RHP	50, High Risk
11.	Charlie Leesman, LHP	45, Medium Risk
12.	Andy Wilkins, 1B	45, Medium Risk
13.	Jhan Martinez, RHP	45, Medium Risk
14.	Marcus Semien, SS/2B	45, Medium Risk
15.	Blake Tekotte, OF	45, Medium Risk
16.	Jake Petricka, RHP	50, High Risk
17.	Brian Omogrosso, RHP	45, Medium Risk
18.	Josh Phegley, C	45, Medium Risk
19.	Kevin Vance, RHP	45, Medium Risk
20.	Simon Castro, RHP	45, Medium Risk
21.	Santos Rodriguez, LHP	45, Medium Risk
22.	Sammy Ayala, C	45, High Risk
23.	Brandon Brennan, RHP	45, High Risk
24.	Joey DeMichele, 2B	45, High Risk
25.	Micah Johnson, 2B	45, High Risk
26.	Tyler Saladino, SS/2B	45, High Risk
27.	Kevan Smith, C	45, High Risk
28.	Nestor Molina, RHP	45, High Risk
29.	Jeff Soptic, RHP	50, Extreme Risk
30.	Jefferson Olacio, LHP	50, Extreme Risk

## Wahoos/Barons 2013 Series

<u>At Pensacola</u>	
Friday, August 23	7:00 pm
Saturday, August 24	6:30 pm
Sunday, August 25	4:00 pm
Monday, August 26	7:00 pm
Tuesday, August 27	7:00 pm
<u>At Birmingham</u>	
Friday, August 2	7:05 pm
Saturday, August 3	6:30 pm
Sunday, August 4	3:00 pm
Monday, August 5	7:05 pm

7:05 pm



Parent Club (Since)	Los Angeles Dodgers (2009)	RANK
Years In Southern League	1964-65, 76-Present	1.
Last Southern League Title	1988	2.
Division		3.
		4. 5.
2012 First Half Record	32-36 (4th, SOU North)	6.
2012 Second Half Record	41-29 (1st, SOU North)	7. 8.
2012 Overall Record	73-65 (2nd, SOU North)	o. 9.
All-Time League Record	2701-2783 (.493)	10.
		11.
Owner/President/General Manager	Frank Burke	12. 13.
Director of Broadcasting	Larry Ward	14.
		15.
Manager	Jody Reed	16. 17.
Pitching Coach	Hector Berrios	18.
Hitting Coach	Orv Franchuk	19.
Trainer	Peter Houdek	20.
		22.
Stadium (Capacity)	AT&T Field (6,400)	23.
Opened	2000	24. 25.
Dimensions	325' - 400' - 330'	26.
		27.
2012 Wahoos vs. Chattanooga	8-5	28. 29.
2012 Wahoos vs. Chattanooga (Series)	3-0-0	30.
2012 Wahoos vs. Chattanooga (Home)	3-2	
2012 Wahoos @ Chattanooga (Road)	5-3	
Wahoos vs. Chattanooga All-Time	8-5	
Wahoos vs. Chattanooga All-Time (Series)	3-0-0	
Wahoos vs. Chattanooga All-Time (Home)	3-2	
Wahoos @ Chattanooga All-Time (Road)	5-3	
Longest Wahoos Winning Streak	3 (6/22-24/12)	
Longest Lookouts Winning Streak	2 (2x: MR - 8/10-11/12)	
-	,	

#### **Los Angeles Dodgers Affiliates**

Albuquerque Isotopes -- Pacific Coast League (Triple-A) Chattanooga Lookouts -- Southern League (Double-A) Rancho Cucamonga Quakes -- California League (Advanced-A) Great Lakes Loons -- Midwest League (Low-A) Ogden Raptors -- Pioneer League (Rookie)

201 Power Alley - Chattanooga, TN 37401 PHONE: (423) 267-2208 FAX: (423) 267-4258 www.Lookouts.com

#### **LOS ANGELES DODGERS TOP 30 PROSPECTS**

K	NAME	Baseball America Grade
	Hyun-Jin Ryu, LHP	55, Low Risk
	Yasiel Puig, OF	65, Extreme Risk
	Corey Seager, SS	55, High Risk
	Joc Pederson, OF	55, High Risk
	Zach Lee, RHP	55, High Risk
	Chris Reed, LHP	55, High Risk
	Onelki Garcia, LHP	55, Extreme Risk
	Paco Rodriguez, LHP	45, Safe
	Matt Magill, RHP	50, Medium Risk
	Ross Stripling, RHP	50, High Risk
	Alex Castellanos, 2B/3B/OF	45, Low Risk
	Chris Withrow, RHP	50, High Risk
	Tim Federowicz, C	45, Low Risk
	Jesmuel Valentin, SS	50, High Risk
	Bobby Coyle, OF	45, Medium Risk
	Scott Van Slyke, OF/1B	45, Medium Risk
	Garrett Gould, RHP	50, High Risk
	Scott Griggs, RHP	50, Extreme Risk
	Zach Bird, RHP	50, Extreme Risk
	Josh Wall, RHP	45, Medium Risk
	Steve Ames, RHP	45, Medium Risk
	James Baldwin III, OF	50, Extreme Risk
	Alex Santana, 3B	50, Extreme Risk
	Scott Barlow, RHP	50, Extreme Risk
	Ange <mark>l Sanche</mark> z, RHP	50, Extreme Risk
	Brian Cavazos-Galvez, OF	45, Medium Risk
	Aaron Miller, LHP	45, Medium Risk
	Blake Smith, OF	45, Medium Risk
	Jeremy Rathjen, OF	45, High Risk
	Joey Curletta, OF	50, Extreme Risk

## Wahoos/Lookouts 2013 Series

:00 pm
:00 pm
:00 pm
:00 pm
:00 pm
15 pm



Tuesday, August 6



Blue Wahoos

Cincinnati Reds

Review

Record Book





2013 Opponents

RANK

2.

10.

11. 12.

13.

15.

16. 17. 18.

19.

20.

21. 22.

23. 24.

25. 26.

27.

28. 29. 30.

3125 Leeman Ferry Road - Huntsville, AL 35801 PHONE: (256) 882-2562 FAX: (256) 880-0801 www.HuntsvilleStars.com

Parent Club (Since)	Milwaukee Brewers (1999)
Years In Southern League	1985-Present
Last Southern League Title	2001 (Co-Champions with JAX)
Division	North
2012 First Half Record	35-35 (2nd, SOU North)
2012 Second Half Record	30-39 (5th, SOU North)
2012 Overall Record	65-74 (4th, SOU North)
All-Time League Record	1976-1957 (.502)
President	Miles Prentice
General Manager	Buck Rogers
Director of Broadcasting	Alex Cohen
Manager	Darnell Coles
Pitching Coach	Chris Hook
Hitting Coach	Kenny Dominguez
Trainer	Steve Patera
Stadium (Capacity)	Joe W. Davis Stadium (10,200)
Opened	1985
Dimensions	345' - 405' - 330'
2012 Wahoos vs. Huntsville (Overall)	4-6
2012 Wahoos vs. Huntsville (Series)	0-2-0
2012 Wahoos vs. Huntsville (Home)	2-3
2012 Wahoos @ Huntsville (Road)	2-3
Wahoos vs. Huntsville All-Time	4-6
Wahoos vs. Huntsville All-Time (Series)	0-2-0
Wahoos vs. Huntsville All-Time (Home)	2-3
Wahoos @ Huntsville All-Time (Road)	2-3
Longest Wahoos Winning Streak	3 (7/27-8/3/12)
Longest Stars Winning Streak	3 (2x: MR - 8/4-6/12)

#### **Milwaukee Brewers Affiliates**

Nashville Sounds -- Pacific Coast League (Triple-A) Huntsville Stars -- Southern League (Double-A) Brevard County Manatees -- Florida State League (Advanced-A) Wisconsin Timber Rattlers -- Midwest League (Low-A) Helena Brewers -- Pioneer League (Rookie)

MILWAUKEE BREWERS TOP 30 PROSPECTS		
NAME	<b>Baseball America Grade</b>	
Wily Peralta, RHP	60, High Risk	
Tyler Thornburg, RHP	55, Medium Risk	
Taylor Jungmann, RHP	50, Medium Risk	
Hunter Morris, 1B	50, Medium Risk	
Jimmy Nelson, RHP	55, High Risk	
Johnny Hellweg, RHP	55, High Risk	
Victor Roache, OF	55, Extreme Risk	
Scooter Gennett, 2B	50, Medium Risk	
Clint Coulter, C	50, High Risk	
Mitch Haniger, OF	50, High Risk	
Mark Rogers, RHP	50, High Risk	
Jed Bradley, LHP	50, High Risk	
Logan Schafer, OF	45, Medium Risk	
Hiram Burgos, RHP	45, Medium Risk	
Tyrone Taylor, OF	50, High Risk	
Khris Davis, OF	50, High Risk	
Orlando Arcia, SS	55, Extreme Risk	
Drew Gagnon, RHP	45, Medium Risk	
David Goforth, RHP	50, High Risk	
Nick Bucci, RHP	50, High Risk	
Jesus Sanchez, RHP	45, Medium Risk	
Ariel Pena, RHP	50, High Risk	
Jorge Lopez, RHP	50, High Risk	
Cody Scarpetta, RHP	45, High Risk	
Yadiel Rivera, SS	50, Extreme Risk	
Santo Manzanillo, RHP	50, Extreme Risk	
Caleb Gindl, OF	40, Low Risk	
Kentrail Davis, OF	45, High Risk	
Kyle Heckathorn, RHP	45, High Risk	
Josh Prince, OF	45, High Risk	

# Wahoos/Stars 2013 Series

<u>At P</u>	<u>ensacola</u>
Thursday, July 18	7:00 pm
Friday, July 19	7:00 pm
Saturday, July 20	6:30 pm
Sunday, July 21	4:00 pm
Monday, July 22	7:00 pm
<u>At H</u>	<u>luntsville</u>
Sunday, August 18	4:03 pm
Monday, August 19	6:43 pm
Tuesday, August 20	6:43 pm

1:03 pm

6:43 pm



Parent Club (Since)

Division

President

Manager

Trainer

Opened

Pitching Coach

Hitting Coach

Stadium (Capacity)

2012 Wahoos vs. Jackson (Overall) 2012 Wahoos vs. Jackson (Series)

2012 Wahoos vs. Jackson (Home)

2012 Wahoos @ Jackson (Road)

Wahoos vs. Jackson All-Time (Series)

Wahoos vs. Jackson All-Time (Home)

Wahoos @ Jackson All-Time (Road)

Longest Wahoos Winning Streak Longest Generals Winning Streak

Wahoos vs. Jackson All-Time

General Manager

Years In Southern League

Last Southern League Title

2012 First Half Record

2012 Overall Record

All-Time League Record

Director of Broadcasting/Media

2012 Second Half Record

4 Fun Place - Jackson, TN 38305 PHONE: (731) 988-5299 FAX: (731) 988-5246 www.JacksonGeneralsBaseball.com

Seattle Mariners (2007)	SEATTLE MARINERS TOP 30 PROSPECTS
-------------------------	-----------------------------------

Seattle mariners (2007)	RANK	NAME	Baseball America Grade
1998-Present	1.	Mike Zunino, C	60, Low Risk
2000	2.	Taijuan Walker, RHP	70, High Risk
North	3.	Danny Hultzen, LHP	65, Medium Risk
North	4.	Jamex Paxton, LHP	55, Medium Risk
	5.	Nick Franklin, SS/2B	55, Medium Risk
42-28 (1st, SOU North)	6.	Brandon Maurer, RHP	55, Medium Risk
37-33 (2nd, SOU North)	7.	Carter Capps, RHP	55, Medium Risk
, ,	8.	Stefen Romero, 2B	50, Medium Risk
79-61 (1st, SOU North)	9.	Brad Miller, SS	50, Medium Risk
1067-1022 (.511)	10.	Victor Sanchez, RHP	55, High Risk
	11.	Stephen Pryor, RHP	45, Low Risk
	12.	Luiz Gohara, LHP	60, Extreme Risk
Reese L. Smith III	13.	Joe DeCarlo, 3B	50, High Risk
Jason Compton	14.	Tyler Pike, LHP	50, High Risk
Chris Harris	15.	Gabriel Guerrero, OF	55, Extreme Risk
Cillis Hairis	16.	Carson Smith, RHP	45, Medium Risk
	17.	Leon Landry, OF	50, High Risk
Jim Pankovits	18.	Patrick Kivlehan, 3B	50, High Risk
Terry Clark	19.	Edwin Diaz, RHP	50, High Risk
	20.	Jack Marder, 2B/C/OF	45, Medium Risk
Cory Snyder	21.	John Hicks, C	45, Medium Risk
Eduardo Tamez	22.	Francisco Martinez, 3B/OF	50, High Risk
	23.	Julio Morban, OF	50, High Risk
	24.	Jabari Blash, OF	TM 50, High Risk
The Ballpark at Jackson (6,000)	25.	Timmy Lopes, 2B	50, High Risk
1998	26.	Vinnie Catricala, 3B/OF	45, Medium Risk
310' - 395' - 320'	27.	Chance Ruffin, RHP	45, Medium Risk
310 - 333 - 320	28.	Chris Taylor, SS	45, Medium Risk
	29.	Ramon Morla, 3B	50, High Risk
7-8	30.	Anthony Fernandez, LHP	45, Medium Risk
1-2-0			

# Wahoos/Generals 2013 Series

<u>At Pensacola</u>	
Thursday, July 4	4:00 pm
Friday, July 5	7:00 pm
Saturday, July 6	6:30 pm
Sunday, July 7	4:00 pm
Monday, July 8	7:00 pm
<u>At Jackson</u>	
Saturday, April 20	6:05 pm
Sunday, April 21	6:05 pm
Monday, April 22	7:05 pm
Tuesday, April 23	7:05 pm
Wednesday, April 24	11:05 am

#### **Seattle Mariners Affiliates**

Tacoma Rainiers -- Pacific Coast League (Triple-A) Jackson Generals -- Southern League (Double-A) High Desert Mavericks -- California League (Advanced-A) Clinton LumberKings -- Midwest League (Low-A) Everett Aquasox -- Northwest League (Short-A) Pulaski Mariners -- Appalachian League (Rookie)

BLUEWAHOOS

Wednesday, August 21

Thursday, August 22

6-4

1-4

7-8

6-4

1-4

2 (6/29-30/12)

3 (6/1-26/12)

1-2-0

Blue Wahoos

Cincinnati Reds

Southern League

Review

Record Book







301 A. Phillip Randolph Dr. - Jacksonville, FL 32202 PHONE: (904) 358-2846 FAX: (904) 358-2845 www.JaxSuns.com

Parent Club (Since)	Miami Marlins (2009)
Years In Southern League	1970-Present
Last Southern League Title	2010
Division	South
2012 First Half Record	33-37 (4th, SOU South)
2012 Second Half Record	37-33 (2nd, SOU South)
2012 Overall Record	70-70 (2nd, SOU South)
All-Time League Record	3120-2896 (.519)
Owner/President	Peter D. Bragan Jr.
General Manager	Chris Peters
Director of Broadcasting	Roger Hoover
Director of Media Relations	Brian DeLettre
Manager	Andy Barkett
Pitching Coach	John Duffy
Hitting Coach	Kevin Randel
Trainer	Masanao Fujimoto
Stadium (Capacity)	Baseball Grounds of Jacksonville (11,000)
Opened	2003
Dimensions	321' - 420' - 317'
2012 Wahoos vs. Jacksonville (Overal	•
2012 Wahoos vs. Jacksonville (Series	3) 2-4-0
2012 Wahoos vs. Jacksonville (Home	•
2012 Wahoos @ Jacksonville (Road	7-6
Wahoos vs. Jacksonville All-Time	11-16
Wahoos vs. Jacksonville All-Time (Series	•
Wahoos vs. Jacksonville All-Time (Home	•
Wahoos @ Jacksonville All-Time (Road	i) 7-6
Longest Wahoos Winning Streak	2 (4x: MR - 7/2-3/12)

#### **Miami Marlins Affiliates**

New Orleans Zephyrs -- Pacific Coast League (Triple-A) Jacksonville Suns -- Southern League (Double-A) Jupiter Hammerheads -- Florida State League (Advanced-A) Greensboro Grasshoppers -- South Atlantic League (Low-A) Batavia Muckdogs -- New York-Penn League (Short-A)

MIAMI MARLINS TOP 30 PROSPECTS			
RANK	NAME	<b>Baseball America Grade</b>	
1.	Jose Fernandez, RHP	70, Medium Risk	
2.	Christian Yelich, OF	65, Medium Risk	
3.	Andrew Heaney, LHP	60, Medium Risk	
4.	Jake Marisnick, OF	60, High Risk	
5.	Marcell Ozuna, OF	60, Hlgh Risk	
6.	Justin Nicolino, LHP	55, Medium Risk	
7.	Adeiny Hechavarria, INF	50, Medium Risk	
8.	Jose Urena, RHP	55, High Risk	
9.	J.T. Realmuto, C	50, High Risk	
10.	Adam Conley, LHP	50, High Risk	
11.	Rob Brantly, C	45, Medium Risk	
12.	Derek Dietrich, SS/2B	50, High Risk	
13.	Alfredo Silverio, OF	55, Extreme Risk	
14.	A.J. Ramos, RHP	45, Low Risk	
15.	Zack Cox, 3B	50, High Risk	
16.	Austin Brice, RHP	50, High Risk	
17.	Avery Romano, 3B/2B	50, High Risk	
18.	Kolby Copeland, OF	50, High Risk	
19.	Austin Dean, OF	50, High Risk	
20.	Jesus Solorzano, OF	50, Extreme Risk	
21.	Chris Hatcher, RHP	45, Medium Risk	
22.	Raudel Lazo, LHP	45, Medium Risk	
23.	Jake Esch, RHP	50, Extreme Risk	
24.	Brian Flynn, LHP	45, Medium Risk	
25.	Grant Dayton, LHP	45, Medium Risk	
26.	Chad James, LHP	50, Extreme Risk	
27.	Jose Ceda, RHP	45, High Risk	
28.	Danny Black, SS	45, High Risk	
29.	Austin Barnes, 2B/C	45, High Risk	
30.	Brent Keys, OF	45, High Risk	

## Wahoos/Suns 2013 Series

	<u>At Pensacola</u>	
April 15 7 pm	May 28 7 pm	Aug. 7 7 pm
April 16 7 pm	May 29 7 pm	Aug. 8 7 pm
April 17 7 pm	May 30 7 pm	Aug. 9 7 pm
April 18 7 pm	May 31 7 pm	Aug. 10 6:30 pm
April 19 7 pm	June 1 6:30 pm	Aug. 11 4 pm
<u>At Jacksonville</u>		

May 7 6:05 pm June 29 6:05 pm May 8 12:05 pm June 30 2:05 pm May 9 6:05 pm July 1 11:05 am May 10 6:05 pm July 2 6:05 pm May 11 6:05 pm July 3 6:05 pm



7-7

2-3

5-4

7-7

2-3 5-4

1-2-0

3 (5/27-8/26/12)

3 (5/7-9/12)

1-2-0

Parent Club (Since) Years In Southern League

Division

Owner

Last Southern League Title

2012 First Half Record

2012 Overall Record

General Manager

Broadcaster

Manager

Trainer

Pitching Coach

Hitting Coach

**Dimensions** 

Stadium (Capacity)

2012 Wahoos vs. Mississippi (Overall) 2012 Wahoos vs. Mississippi (Series)

2012 Wahoos vs. Mississippi (Home)

2012 Wahoos @ Mississippi (Road)

Wahoos vs. Mississippi All-Time (Series)

Wahoos vs. Mississippi All-Time (Home)

Wahoos @ Mississippi All-Time (Road)

Longest Wahoos Winning Streak

Longest Braves Winning Streak

Wahoos vs. Mississippi All-Time

All-Time League Record

Media Relations Contact

2012 Second Half Record

One Braves Way - Pearl, MS 39208 PHONE: (601) 932-8788 FAX: (601) 936-3567 www.MississippiBraves.com

#### **ATLANTA BRAVES TOP 30 PROSPECTS**

Atlanta Braves (2005)	RANK	NAME	Baseball America Grade
2005-Present	1.	Julio Teheran, RHP	60, Medium Risk
Never	2.	J.R. Graham, RHP	50, Medium Risk
South	3.	Christian Bethancourt, C	55, High Risk
Journ	4.	Sean Gilmartin, LHP	50, Medium Risk
	5.	Lucas Sims, RHP	55, High Risk
30-40 (5th, SOU South)	6.	Mauricio Cabrera, RHP	55, Extreme Risk
32-37 (4th, SOU South)	7.	Alex Wood, LHP	50, High Risk
,	8.	Evan Gattis, OF/C	50, High Risk
62-77 (5th, SOU South)	9.	Zeke Spruill, RHP	45, Medium Risk
513-589 (.466)	10.	Jose Peraza, SS	55, Extreme Risk
	11.	Nick Ahmed, SS	50, High Risk
	12.	Todd Cunningham, OF	45, Medium Risk
Liberty Media	13.	Cody Martin, RHP	50, High Risk
Steve DeSalvo	14.	Matt Lipka, OF	50, High Risk
Kyle Tait	15.	Navery Moore, RHP	50, High Risk
	16.	David Hale, RHP	45, Medium Risk
Miranda Black	17.	Edward Salcedo, 3B	50, High Risk
	18.	Joey Terdoslavich, 1B/3B	50, High Risk
Aaron Holbert	19.	Josh Elander, C	50, High Risk
	20.	Juan Jaime, RHP	50, Extreme Risk
Dennis Lewallyn	21.	Carols Franco, 3B	50, Extreme Risk
Garey Ingram	22.	Luis Merejo, RHP	50, Extreme Risk
Ricky Alcantara	23.	Bryan de la Rosa, C	50, Extreme Risk
nicky Aicantara	24.	Billy Bullock, RHP	45, High Risk
	25.	Kyle Kubitza, 3B	45, High Risk
Trustmark Park (8,480)	26.	Nathan Hyatt, RHP	45, High Risk
2005	27.	Brandon Drury, 1B/3B	45, High Risk
	28.	Carlos Perez, LHP	45, High Risk
330' - 402' - 332'	29.	Robby Hefflinger, OF	45, High Risk
	30.	Aaron Northcraft, RHP	45, High Risk
	1		

### Wahoos/Braves 2013 Series

#### At Pensacola

June 24 7:00	pm Aug.	13 7:00 pm
June 25 7:00	pm Aug.	14 7:00 pm
June 26 7:00	pm Aug.	15 7:00 pm
June 27 7:00	pm Aug.	16 7:00 pm
June 28 7:00	pm Aug.	17 6:30 pm

#### At Mississippi

June 7 7:00 pm	July 23 7:00 pm
June 8 6:00 pm	July 24 7:00 pm
June 9 5:00 pm	July 25 7:00 pm
June 10 7:00 pm	July 26 7:00 pm
June 11 7:00 pm	July 27 6:00 pm

## **Atlanta Braves Affiliates**

Gwinnett Braves -- International League (Triple-A) Mississippi Braves -- Southern League (Double-A) Lynchburg Hillcats -- Carolina League (Advanced-A) Rome Braves -- South Atlantic League (Low-A) Danville Braves -- Appalachian League (Rookie)

5 (4/16-25/12)

Longest Suns Winning Streak



Blue Wahoos

Cincinnati Reds

Southern League

Record Book

# 2013 OPPONENTS





2013 Opponents

755 Bolling Brothers Blvd. - Mobile, AL 36606 PHONE: (251) 479-2327 FAX: (251) 476-1147 www.MobileBayBears.com

**ARIZONA DIAMONDBACKS TOP 30 PROSPECTS** 

Parent Club (Since)	Arizona Diamondbacks (2007)
Years In Southern League	1966, 1970, 1997-Present
Last Southern League Title	2011
Division	South 3
2012 First Half Record	40-30 (1st, SOU South)
2012 Second Half Record	29-41 (5th, SOU South)
2012 Overall Record	69-71 (3rd, SOU South)
All-Time League Record	1252-1242 (.502)
Owner	Fred Mayerson
President & Chief Operating Officer	Bill Shanahan
Director of Broadcast Ops.	Craig Durham
Director of PR and Baseball Comm.	Ari Rosenbaum
Manager	Andy Green
Pitching Coach	Dan Carlson
Hitting Coach	Jacob Cruz
Stadium (Capacity)	Hank Aaron Stadium (6,000)
Opened	1997
Dimensions	325' - 400' - 310'
2012 Wahoos vs. Mobile (Overall)	12-10
2012 Wahoos vs. Mobile (Series)	3-1-0
2012 Wahoos vs. Mobile (Home)	5-3
2012 Wahoos @ Mobile (Road)	7-7
Wahoos vs. Mobile All-Time	12-10
Wahoos vs. Mobile All-Time (Series	3-2-0
Wahoos vs. Mobile All-Time (Home)	5-3
Wahoos @ Mobile All-Time (Road)	7-7
Longest Wahoos Winning Streak	3 (2x: MR - 7/21-8/14/12)
Longest BayBears Winning Streak	2 (4/10-11/12)

#### **Arizona Diamondbacks Affiliates**

Reno Aces -- Pacific Coast League (Triple-A) Mobile BayBears -- Southern League (Double-A) Visalia Rawhide -- California League (Advanced-A) South Bed Silver Hawks -- Midwest League (Low-A) Hillsboro Hops -- Northwest League (Short-A) Missoula Osprey -- Pioneer League (Rookie)

	ARIZONA DIAMONDACKS FOR SO PROSPECTS		
RANK	NAME	Baseball America Grade	
1.	Tyler Skaggs, LHP	65, Low Risk	
2.	Trevor Bauer, RHP*	65, Medium Risk	
3.	Archie Bradley, RHP	70, High Risk	
4.	Adam Eaton, RHP	55, Low Risk	
5.	Matt Davidson, 3B	55, Medium Risk	
6.	David Holmberg, LHP	50, Medium Risk	
7.	Chris Owings, SS	50, High Risk	
8.	Stryker Trahan, C	50, High Risk	
9.	Andrew Chafin, LHP	50, High Risk	
10.	A.J. Pollock, OF	45, Low Risk	
11.	Chase Anderson, RHP	45, Medium Risk	
12.	Michael Perez, C	50, High Risk	
13.	Anthony Meo, RHP	50, High Risk	
14.	Evan Marshall, RHP	45, Medium Risk	
15.	Keon Broxton, OF	50, High Risk	
16.	Jake Lamb, 3B	50, High Risk	
17.	Jon Griffin, 1B	50, High Risk	
18.	Alfredo Marte, OF	50, High Risk	
19.	Jake Barrett, RHP	50, High Risk	
20.	Felipe Perez, RHP	50, High Risk	
21.	Joe Munoz, SS	50, High Risk	
22.	Ben Eckels, RHP	45, High Risk	
23.	Kyle Winkler, RHP	45, High Risk	
24.	Andrew Velazquez, 2B/SS	45, High Risk	
25.	Jose Martinez, RHP	50, Extreme Risk	
26.	Starling Peralta, RHP	50, Extreme Risk	
27.	Tyler Green, RHP	45, High Risk	
28.	Kevin Munson, RHP	45, High Risk	
29.	Socrate Brito, OF	50, Extreme Risk	
30.	Evan Marzilli, OF	45, High Risk	
*Bauer w	vas traded to Cleveland as part of 12/	'11/12 three-team deal.	

# Wahoos/BayBears 2013 Series

<u>At Pensacola</u>			
May 17 7 pm	June 13 7 pm	July 28 4 pm	
May 18 6:30 pm	June 14 7 pm	July 29 7 pm	
May 19 4 pm	June 15 6:30 pm	July 30 7 pm	
May 20 7 pm	June 16 4 pm	July 31 7 pm	
May 21 7 pm	June 17 7 pm	Aug. 1 7 pm	
<u>At Mobile</u>			

April 10 7:05 pm Aug. 29 7:05 pm April 11 7:05 pm Aug. 30 7:05 pm April 12 7:05 pm Aug. 31 7:05 pm April 13 7:05 pm Sep. 1 5:05 pm April 14 2:05 pm Sep. 2 5:05 pm



Tampa Bay Rays (1999) 1973-Present

36-32 (2nd, SOU South)

36-31 (1st, SOU South)

74-63 (1st, SOU South) 1786-1681 (.515)

Tom Dicksen & Sherrie Myers

**Greg Rauch** Aaron Vargas

Billy Gardner, Jr.

R.C. Lichtenstein Ozzie Timmons

Riverwalk Stadium (7,000)

314' - 401' - 332'

8-7

4-1

4-6

8-7

1-2-0

4-1

4-6

4 (4/7-20/12)

3 (8/21-22/12)

1-2-0

Kris Russell

2007

South

Parent Club (Since)

Division

Years In Southern League Last Southern League Title

2012 First Half Record

2012 Overall Record

Co-Owners

President

Manager

Trainer

**Opened** 

Broadcaster

Pitching Coach

Hitting Coach

Stadium (Capacity)

2012 Wahoos vs. Montgomery (Overall)

2012 Wahoos vs. Montgomery (Series)

2012 Wahoos vs. Montgomery (Home)

2012 Wahoos @ Montgomery (Road)

Wahoos vs. Montgomery All-Time

Wahoos vs. Montgomery All-Time (Series)

Wahoos vs. Montgomery All-Time (Home)

Wahoos @ Montgomery All-Time (Road)

Longest Wahoos Winning Streak

Longest Biscuits Winning Streak

All-Time League Record

2012 Second Half Record

200 Coosa Street - Montgomery, AL 36104 PHONE: (334) 323-2255 FAX: (334) 323-2225 www.BiscuitsBaseball.com

TAMPA	BAY	RAYS	TOP	30	<b>PROSPECTS</b>
AME					Racahal

ANK	NAME	<b>Baseball America Grade</b>
	Wil Myers, OF/3B	70, Low Risk
	Chris Archer, RHP	60, Medium Risk
	Taylor Guerrieri, RHP	60, High Risk
	Hak-Ju Lee, SS	55, Medium Risk
	Jake Odorizzi, RHP	55, Medium Risk
	Alex Colome, RHP	55, Medium Risk
	Richie Shaffer, 3B	55, High Risk
	Enny Romero, LHP	55, High Risk
	Blake Snell, LHP	55, High Risk
0.	Tim Beckham, SS/2B	50, Medium Risk
1.	Drew Vettleson, OF	55, High Risk
2.	Miki Mahtook, OF	50, Medium Risk
3.	Jeff Ames, RHP	55, High Risk
4.	Jesse Hahn, RHP	55, High Risk
5.	Mike Montgomery, LHP	50, High Risk
6.	Tyler Goeddel, 3B	50, High Risk
7.	Brandon Martin, SS	50, High Risk
8.	Jake Hager, SS	50, High Risk
9.	Andrew Toles, OF	55, Extreme Risk
0.	Felipe Rivero, LHP	50, High Risk
1.	Todd Glaesmann, OF	50, High Risk
2.	Ryan Brett, 2B	50, High Risk
3.	Jose Mujica, RHP	55, Extreme Risk
4.	Josh Sale, OF	50, High Risk
5.	Parker Markel, RHP	50, High Risk
6.	Patrick Leonard, 3B	50, High Risk
7.	Bralin Jackson, OF	50, High Risk
8.	Ty Morrison, OF	45, Medium Risk
9.	Spencer Edwards, SS	50, High Risk
0.	Nick Sawyer, RHP	50, Extreme Risk

## Wahoos/Biscuits 2013 Series

	<u>At Pensacola</u>	
Wednesday, May 1		7:00 pm
Thursday, May 2		7:00 pm
Friday, May 3		7:00 pm
Saturday, May 4		6:30 pm
Sunday, May 5		4:00 pm
	At Montgomery	
June 2 6:05 pm	June 19 7:05 pm	July 10 7:05 pm
June 3 7:05 pm	June 20 7:05 pm	July 11 7:05 pm
June 4 7:05 pm	June 21 7:05 pm	July 12 7:05 pm
June 5 7:05 pm	June 22 6:35 pm	July 13 6:35 pm

June 23 6:05 pm July 14 6:05 pm

# Tampa Bay Rays Affiliates

Durham Bulls -- International League (Triple-A) Montgomery Biscuits -- Southern League (Double-A) Charlotte Stone Crabs -- Florida State League (Advanced-A) Bowling Green Hot Rods -- South Atlantic League (Low-A) Hudson Valley Renegades -- New York-Penn League (Rookie) Princeton Rays -- Appalachian League (Rookie)

June 6 7:05 pm

Cincinnati Reds

Southern League

Record Book



2013 Opponents

3540 Line Dr. - Kodak, TN 37764 PHONE: (865) 286-2300 FAX: (865) 523-9913 www.SmokiesBaseball.com

**CHICAGO CUBS TOP 30 PROSPECTS** 

Parent Club (Since)	Chicago Cubs (2007)
Years In Southern League	1964-67, 1972-Present
Last Southern League Title	2004 (Co-Champions with MOB)
Division	North
2012 First Half Record	35-35 (3rd, SOU North)
2012 Second Half Record	37-33 (3rd, SOU North)
2012 Overall Record	72-68 (3rd, SOU North)
All-Time League Record	3099-3239 (.489)
Owner	SPBC
President	Doug Kirchhofer
General Manager	Brian Cox
Director of Broadcasting	Mick Gillespie
Manager	Buddy Bailey
Pitching Coach	Jeff Fassero
Hitting Coach	Desi Wilson
Trainer	Scott Barringer
Stadium (Capacity)	Smokies Park (6,412)
Opened	2000
Dimensions	314' - 401' - 332'
2012 Wahoos vs. Tennessee (Overall)	2-8
2012 Wahoos vs. Tennessee (Series)	0-2-0
2012 Wahoos vs. Tennessee (Home)	1-4
2012 Wahoos @ Tennessee (Road)	1-4
Wahoos vs. Tennessee All-Time	2-8
Wahoos vs. Tennessee All-Time (Series)	0-2-0
Wahoos vs. Tennessee All-Time (Home)	1-4
Wahoos @ Tennessee All-Time (Road)	1-4
Longest Wahoos Winning Streak	1 (2x: MR - 9/1/12)
	. /=/22 2/// (2)

#### **Chicago Cubs Affiliates**

Longest Smokies Winning Streak

Iowa Cubs -- Pacific Coast League (Triple-A)
Tennessee Smokies -- Southern League (Double-A)
Daytona Cubs -- Florida State League (Advanced-A)
Kane County Cougars -- Midwest League (Low-A)
Boise Hawks -- Northwest League (Short-A)

	RANK	NAME	Baseball America Grade
t	1.	Javier Baez, SS	65, High Risk
	2.	Albert Almora, OF	60, Medium Risk
	3.	Jorge Soler, OF	65, High Risk
	4.	Arodys Vizcaino, RHP	60, High Risk
	5.	Brett Jackson, OF	55, High Risk
	6	Peirce Johnson, RHP	50, High Risk
	7.	Dan Vogelbach, 1B	50, High Risk
	8.	Jeimer Candelario, 3B	50, High Risk
	9.	Kyuji Fujikawa, RHP	45, Low Risk
	10.	Arismendy Alcantara, SS	50, High Risk
	11.	Juan Carlos Paniagua, RHP	55, Extreme Risk
	12.	Christian Villanueva, 3B	50, High Risk
	13.	Alberto Cabrera, RHP	45, Medium Risk
r	14.	Matt Szczur, OF	50, High Risk
,	15.	Junior Lake, SS/3B	50, High Risk
`	16.	Paul Blackburn, RHP	50, High Risk
,	17.	Duane Underwood, RHP	50, High Risk
	18.	Dillon Maples, RHP	50, High Risk
,	19.	Logan Watkins, 2B/SS/OR	45, Medium Risk
	20.	Marco Hernandez, SS	50, High Risk
)	21.	Gioskar Amaya, 2B	50, High Risk
ı	22.	Tony Zych, RHP	45, Medium Risk
	23.	Robert Whitenack, RHP	50, High Risk
	24.	Trey McNutt, RHP	50, High Risk
	25.	Josh Vitters, 3B	45, Medium Risk
	26.	Barret Loux, RHP	45, Medium Risk
)	27.	Matt Loosen, RHP	45, Medium Risk
	28.	Lendy Castillo, RHP	45, Medium Risk
'	29.	Marcus Hatley, RHP	45, Medium Risk
	30.	Trey Martin, OF	50, High Risk

At Pensaco	o <u>la</u>
Thursday, April 4	7:00 pm
Friday, April 5	7:00 pm
Saturday, April 6	6:30 pm
Sunday, April 7	4:00 pm
Monday, April 8	7:00 pm
At Tenness	<u>ee</u>
Thursday, April 25	6:15 pm
Friday April 26	6:1E nm

5:15 pm

1:00 pm

11:00 am

Wahoos/Smokies 2013 Series

#### **2012 SOUTHERN LEAGUE ATTENDANCE**

Team	Openings	Openings Lost	Total	Average
Pensacola	68	2	328,147	4,826
Jacksonville	68	2	293,013	4,309
Montgomery	65	5	244,976	3,769
Tennessee	67	2	251,112	3,748
Chattanooga	69	1	243,051	3,522
Birmingham	68	2	204,269	3,004
Mississippi	66	3	191,639	2,904
Mobile	63	7	133,062	2,112
Jackson	65	4	133,352	2,052
Huntsville	66	4	130,231	1,973

#### SOUTHERN LEAGUE RULES OF NOTE

PLAYER LIMIT: Each team is allowed an active roster of 25 players. Before last season, the previous mark was 24.

**QUALIFYING MARKS:** In order to be eligible for the batting title, a player must have recorded a minimum of 378 plate appearances. Should a player with fewer than the required number of appearances have an average that would lead if charge with the required number of at-bats, that player is awarded the batting title. To qualify for the ERA title, a pitcher must have accrued at least 112.0 innings pitched. For fielder's highest fielding percentage: (1) a catcher must have played in at least 70 games; (2) an infielder or outfielder must have played in 93 games; or (3) pitchers with a 1.000 percentage with the most total chances among those tied at 1.000.

**SOUTHERN LEAGUE CURFEW:** No inning may begin after 12:50 a.m. Any inning in progress at 12:50 a.m. may be played to its completion. This rule is suspended for the final game of the season between two clubs at their series site.

#### **SOUTHERN LEAGUE MILEAGE CHART**

CLUB	BIR	CHA	HVL	JXN	JAX	MIS	MOB	MTG	PNS	TNS
Birmingham	X	147	101	237	491	267	258	93	250	284
Chattanooga	147	Χ	103	262	463	409	400	235	397	140
Huntsville	101	103	X	238	592	360	357	192	355	240
Jackson	237	262	238	X	721	319	387	327	445	336
Jacksonville	491	463	592	721	Х	587	404	179	360	523
Mississippi	267	409	360	319	587	Х	179	277	251	538
Mobile	258	400	357	387	404	179	X	170	66	537
Montgomery	93	235	192	327	378	277	170	Х	166	397
Pensacola	250	397	355	445	360	251	66	166	Х	526
Tennessee	284	140	240	336	523	538	537	397	526	Χ



Saturday, April 27

Sunday, April 28

Monday, April 29

4 (7/30-8/1/12)




#### MEDIA POLICIES



#### TERMS AND CONDITIONS OF CREDENTIALS FOR MINOR LEAGUE BASEBALL EVENTS

The term "Event" as used herein includes, but is not limited to, any exhibition, regular season or post season game. Each individual or entity signing for or using a credential, and his/her/its employers (each signer, user and employer, a "Bearer"), agrees to the following:

- 1. Each Bearer represents that he or she is acting on specific assignment for a newspaper, press, news or photographic service and that Bearer is authorized to bind himself or herself and any entity or entities with which he or she is affiliated to these terms and conditions.
- 2. The use of any account, description, picture, photograph, video, audio, reproduction, or other information concerning an Event (the "Event Information") other than for news coverage of, or magazines, books or stories about the Events, or for First Amendment-protected purposes, is prohibited, except (a) by prior written consent of the President of the NAPBL or (b) as specifically licensed by Paragraph 6 below. Nothing in these terms and conditions authorizes Bearer to violate the Baseball Entities trademark, copyright and other proprietary rights. The Baseball Entities are the exclusive owners of, and expressly reserve all rights in, their trademarks, copyrights and other proprietary rights in their names, logos, mascots and uniform designs.
- 3. While an Event is in progress, Bearer shall not transmit or aid in transmitting any Event Information on a play-by-play or pitch-by-pitch basis more frequently than once every half-inning of play except to report on a significantly historic and newsworthy event. This limitation shall not apply to internal transmissions between the Bearer and Bearer's employer.
- 4. While an Event is in progress Bearer shall not transmit, display, or aid in displaying any video, audio, pictures, photographs or other non-text based accounts or descriptions of the Event that Bearer obtains at that Event in any media, except this limitation shall not apply to internal transmissions between the Bearer attending the Events and such Bearer's employer. The foregoing limitation shall not preclude the on-line transmission or display of up to seven still pictures or photographs of any Event during its progress; provided, however, that under no circumstances may Bearer display any more than seven still pictures or photographs of any Event during its progress.
- 5. Bearer assumes all risks incidental to the performance by the Bearer of Bearer's services in connection with an Event and assumes all risks incidental to an Event, whether occurring prior to, during or subsequent to the actual playing of the Event, including, but not limited to, the risk of being injured by bats or fragments thereof, and thrown or batted balls, and agrees that the National Association of Professional Baseball Leagues, Inc., Professional Baseball Promotion Corp., all member Leagues and Clubs of the NAPBL, Major League Baseball, the Baseball Office of the Commissioner, and all of their constituent clubs, and all of their respective owners, shareholders, affiliated entities, stadium owners and managers, partners, agents, officers, directors, players and other employees (collectively, the "Baseball Entities") shall not be liable for damages including, without limitation, damages for injuries or loss of or damage to personal property or equipment.
- PICTURES AND PHOTOGRAPHS: The credential confers on Bearer a limited, non-exclusive and non-transferable license to take pictures and photographs of an Event, and to allow the entity that engaged the Bearer to use them only for news coverage of, or magazines, books or stories about the Event, other editorial purposes, and reprints of news pages from such entity's publications, provided that such use is not likely to create, or does not actually create, confusion in the minds of the trade or public that reprints or elements therein, or the items on which they are reprinted, are sponsored or endorsed by, or affiliated with, any of the Baseball Entities, or that any of the Baseball Entities licensed Bearer to use their trademark or copyrights. In exchange for the access granted by the credential, the Baseball Entities shall have the right to purchase prints of any published pictures or photographs taken by the Bearer in connection with the credential at the best financial terms offered to third parties, and such Baseball Entities shall be licensed at no additional charge to use the pictures or photographs for news coverage and promotional purposes. Except as specifically licensed herein, the Baseball Entities maintain that separate consent is required to transmit, offer to sell, or sell, any pictures or photographs featuring their respective trademarks, names, logos, uniform designs, copyrights or other proprietary rights for commercial purposes, including in third party advertisements or promotions, or on posters, T-shirts or other consumer products.
- 7. AUTOGRAPHS: The use of the credential for the purpose of obtaining autographs is strictly prohibited. Seeking or obtaining autographs from any player, personnel, public figure, or other individual within or adjacent to the ballpark shall subject Bearer to the immediate and permanent revocation of Bearer's credential.
- B. THE CREDENTIAL IS NOT TRANSFERABLE AND MAY BE REVOKED AT ANY TIME WITHOUT CAUSE.
- 9. While within the ballpark, Bearer shall at all times be subject to the direction and/or supervision of the Club and its designated agents or employees.
- 10. Bearer shall obtain all necessary licenses, consents or releases permitting the use of any party's proprietary material, including, but not limited to any party's copyrights, trademarks, rights of publicity, rights of privacy or other proprietary or personal rights, however denominated, included in any photograph taken or other material obtained in connection with the credential. The Bearer is solely responsible for determining which licenses, consents and releases shall be obtained. Bearer shall indemnify, defend (if requested) and hold harmless the Baseball Entities against and from any and all claims, liability, loss, damage or expense (including reasonable attorneys' fees and expenses) against third party claims arising out of or relating to: (a) Bearer's use of any Event Information taken or obtained in connection with the credential, including, without limitation, any claim that use of such Information infringes any third party's copyrights, trademarks, rights of publicity, rights of privacy, or other proprietary rights, however denominated; (b) Bearer's acts or omissions; (c) the presence on the premises of any cameras, wires, cable or other equipment brought thereon by Bearer; and (d) Bearer's breach of any term of the credential.
- 11. In the event that the name or the likeness of any individual using this credential is included in any broadcast, telecast, photograph, film, video or other media taken in connection with an Event, such individual grants the Baseball Entities the non-exclusive, transferable, perpetual right and license to use (and to sub-license the use of) such name and likeness in any media worldwide whether now known or hereafter devised.



Cincinnati Reds

#### 2012 SEASON IN REVIEW

**WE'RE NUMBER ONE!:** Following their inaugural season, Pensacola received several accolades from various publications...The club was honored by Ballpark Digest as their Organization of the Year for 2012, while Pensacola Bayfront Stadium was named Ballpark of the Year for 2012 by Ballparks.com...The bayfront stadium topped all stadiums in baseball, including the new Marlins Park in Miami.

**LEAGUE LEADERS:** The Blue Wahoos finished the 2012 campaign leading the Southern League in attendance, welcoming 328,147 fans in their 68 home openings this season...The club also led the circuit by averaging 4,826 fans per contest...In addition, the team sold out 40 of their 68 openings in their inaugural season...No other team in the Southern League totaled over 300,000 in total attendance during the 2012 season.

**KING OF THIEVES:** INF Billy Hamilton stole his way into the record books, combining for 155 thefts between Pensacola and High-A Bakersfield...The speedster swiped 104 bases for the Blaze before his promotion to Pensacola on July 11...Hamilton broke Vince Coleman's record of 145 in the first game of a double header on August 12 with a four-steal game, his first at the Double-A level...The Mississippi native was featured in many national publications during his chase and subsequent record-breaking performance...The 22-year-old led both the California (104) and Southern League (51) in steals in 2012.

**A NIGHT TO REMEMBER:** Wahoos RHP Daniel Corcino and LHP Wilkin De La Rosa combined for the first no-hitter in team history on June 16 vs. Mobile...Corcino fired the first eight innings and yielded just three walks, while De La Rosa finished it off by pitching the ninth...De La Rosa struck out BayBears INF Marc Krauss looking for the final out to cue the celebration...The final out was featured that week on Sportscenter's Top Ten Plays.

**SCORCHING IN AUGUST:** Pensacola OF Josh Fellhauer was red-hot in the month of August, batting .372 (29-78), adding 14 runs, six doubles, a homer, 14 RBI and 21 walks in his 25 contests...Fellhauer was named the Southern League's Player of the Month for August, becoming the first Blue Wahoos player to be receive the monthly honors...Fellhauer's .372 average ranked second in the Southern League in that span, while his .505 on-base percentage was second among all Minor Leaguers in August.

**HEY NOW, YOU'RE AN ALL-STAR:** OF Josh Fellhauer and INF Billy Hamilton were both named to the Southern League's Postseason All-Star team...Fellhauer was recognized as an outfielder on the squad, while Hamilton was named the league's "Best Hustler"...Fellhauer was one of eight Blue Wahoos players to be recognized as All-Stars at the midpoint of the season, along with pitchers Daniel Corcino, Donnie Joseph and J.C. Sulbaran, as well as infielders Joel Guzman, Didi Gregorius and Henry Rodriguez and outfielder Ryan LaMarre.

**WELCOME TO THE SHOW:** A total of six Blue Wahoos alums were promoted to the Major Leagues in 2012, with five of those making their MLB debuts with the Reds...INF Mike Costanzo became the first Wahoos Big Leaguer after being promoted by Cincinnati on May 12 and made his debut the next day, recording a sacrifice fly to drive in a run...C Koyie Hill, along with infielders Didi Gregorius and Henry Rodriguez, as well as pitchers Pedro Villarreal and Tony Cingrani also saw action in The Bigs.

**RACKING UP THE K'S:** Pensacola pitchers combined to strike out 1,190 batters in 2012, which set a new Southern League record, breaking the previous mark of 1,188...The team also ranked second among all Minor League clubs, trailing only High-A Visalia, who combined to fan 1,291 opposing hitters...RHP Daniel Corcino finished third in the league with 126 punchouts, while LHP Tony Cingrani ranked second in the circuit since joining Pensacola on June 1 with 101 K's.

**BY THE NUMBERS:** A total of 47 different players wore a Blue Wahoos uniform in the club's inaugural season...That includes 21 pitchers, five catchers, 11 infielders and 11 outfielders...14 of those players went on to play for Triple-A Louisville at some point during the season...C Koyie Hill was the oldest during the season at 32, while RHP Daniel Corcino and infielders Billy Hamilton and Juan Perez were the youngest at 21 years old.

#### 2012 BLUE WAHOOS STATISTICS



Smith Bryson

Vidal, David

Team Leaders (Minimum 200 plate appearances)

129 59 326 357 683 33

						_	_									_			_										. :
PITCHERS	w	L	ERA	G	GS	CG	sно	sv	svo	IP	н	R	ER	HR	нв	вв	IBB	so	вк	WP	DP	WHIP	AVG	АВ	TBF	SF	GF	HLD	
Atilano, Luis	0	1	3.00	1	0	0	0	0	0	3.0	2	1	1	0	0	3	0	3	0	2	0	1.67	.200	10	13	0	1	0	ۆ
Cingrani, Tony	5	3	2.12	16	15	1	0	0	0	89.1	59	24	21	7	1	39	0	101	0	1	2	1.10	.192	307	350	0	0	0	Ę
Corcino, Daniel	8	8	3.01	26	26	0	0	0	0	143.1	111	61	48	9	6	65	0	126	1	11	10	1.23	.216	514	592	3	0	0	٩
Crabbe, Tim	3	6	4.90	18	18	0	0	0	0	86.1	81	49	47	9	3	66	2	93	0	6	3	1.70	.252	321	400	4	0	0	7
De La Rosa, Wilkin	1	1	2.49	46	0	0	0	1	2	43.1	36	14	12	3	2	27	0	41	0	4	1	1.45	.224	161	194	2	9	7	5
Freeman, Justin	4	7	2.91	57	0	0	0	16	21	68.0	49	22	22	7	1	16	3	68	0	3	3	0.96	.198	247	266	0	29	5	
Griffin, Michael	1	1	7.94	4	0	0	0	0	0	5.2	7	5	5	1	0	5	2	4	0	1	0	2.12	.318	22	28	0	2	0	
Gustafson, Tim	2	2	5.04	14	7	0	0	0	1	44.2	47	29	25	4	1	16	0	34	0	2	3	1.41	.275	171	190	1	0	0	
Hayes, Drew	2	3	3.41	56	1	0	0	1	7	63.1	53	24	24	3	2	38	2	64	0	6	6	1.44	.235	226	275	4	8	11	
Hunt, Stephen	0	0	36.00	1	0	0	0	0	0	1.0	2	4	4	1	0	3	0	1	0	0	0	5.00	.400	5	8	0	1	0	747
Joseph, Donnie	4	2	0.89	26	0	0	0	13	14	30.1	13	4	3	1	1	8	2	46	0	2	2	0.69	.129	101	112	1	20	0	71.0
Lotzkar, Kyle	4	6	5.21	18	17	0	0	0	0	86.1	77	56	50	12	10	53	2	96	0	6	2	1.51	.238	323	393	1	0	0	D D
Manno, Chris	1	1	3.78	50	0	0	0	2	3	50.0	51	26	21	5	4	22	2	51	0	4	8	1.46	.266	192	220	2	19	4	
Miller, Erik	0	0	0.00	3	0	0	0	0	0	1.2	1	0	0	0	0	2	0	1	0	0	0	1.80	.200	5	8	1	2	0	
Obispo, Wirfin	5	2	2.23	25	10	0	0	0	1	76.2	42	20	19	8	8	28	0	77	0	4	2	0.91	.163	258	301	2	7	0	
Partch, Curtis	7	4	4.73	45	4	0	0	6	7	70.1	75	38	37	7	4	33	3	64	1	7	4	1.54	.274	274	314	0	17	8	
Pearl, Brian	1	3	7.01	23	0	0	0	0	1	25.2	35	21	20	3	0	13	3	21	0	0	5	1.87	.347	101	117	0	2	3	
Ravin, Josh	1	3	5.25	20	0	0	0	0	1	24.0	23	16	14	3	1	20	0	22	0	5	1	1.79	.256	90	113	1	3	6	
Rogers, Chad	3	1	1.99	6	6	0	0	0	0	31.2	27	7	7	3	0	6	0	23	0	0	3	1.04	.241	112	121	1	0	0	7
Serrano, Mark	7	4	3.95	41	9	0	0	0	1	93.1	90	43	41	11	9	30	3	95	0	5	3	1.29	.251	358	400	2	11	2	7
Sulbaran, J.C.	7	7	4.04	19	19	0	0	0	0	104.2	101	49	47	17	6	54	1	111	2	5	7	1.48	.261	387	454	6	0	0	Š
Tanner, Clayton	1	3	4.08	30	0	0	0	1	1	28.2	22	13	13	0	3	14	2	22	0	4	2	1.26	.210	105	123	0	6	7	D &
Villarreal, Pedro	1	2	3.57	6	6	0	0	0	0	35.1	31	16	14	2	1	6	0	26	0	2	2	1.05	.240	129	138	1	0	0	
Team Total	68	70	3.69	138	138	1	11	40	60	1206.2	1035	542	495	116	63	567	27	1190	4	80	69	1.33	.234	4419	5130	32	137	53	



Record Book

Cincinnati Reds

Southern League

Record Book



Blue Wahoos Score First

# 2012 BLUE WAHOOS BREAKDOWN

53-26

#### 2012 BLUE WAHOOS RECORD SPLITS

1-Run Games

20-23

2.00	00 =0		
Opponent Scores First	15-44	2-Run Games	17-14
Games Won In Last AB	7-8	5+ Run Games	16-14
Facing RH Starters	47-42	April	11-14
Facing LH Starters	21-28	May	14-14
Wahoos starter goes 6+ IP	28-19	June	15-11
Wahoos starter goes 7+ IP	7-1	July	14-14
Wahoos starter goes 8+ IP	3-0	August	13-15
When Hitting a HR	34-20	September	1-2
When Not Hitting A HR	34-50	Monday	7-10
Outhit Opponents	52-20	Tuesday	7-11
Equal # of Hits	6-7	Wednesday	5-11
Outhit By Opponent	10-43	Thursday	10-9
Extra-Inning Games	8-7	Friday	13-11
Doubleheaders	4-9	Saturday	14-7
Series Record	15-15-0	Sunday	11-11
Shutout Record	11-7		
Longest Winning Streak: 5 (6/7-13) Longest Losing Streak: 4 (3 times)	Longest Home Winn Longest Home Losin	ing Streak: 4 (twice) ig Streak: 4 (twice)	Longest Road Winning Streak: 4 (6/7-10) Longest Road Losing Streak: 4 (7/30-8/1)

#### 2012 BLUE WAHOOS VS. SOUTHERN LEAGUE

TEAM	OVERALL	HOME	ROAD	1st HALF	2nd HALF
Birmingham	9-3	5-3	4-0	7-2	2-1
Chattanooga	8-5	3-2	5-3		8-5
Huntsville	4-6	2-3	2-3		4-6
Jackson	7-8	6-4	1-4	4-6	3-2
Tennessee	2-8	1-4	1-4		2-8
SOU North	30-30	17-16	13-14	11-8	19-22
Jacksonville	11-16	4-10	7-6	8-12	3-4
Mississippi	7-7	2-3	5-4	4-6	3-1
Mobile	12-10	5-3	7-7	5-5	7-5
Montgomery	8-7	6-4	2-3	6-4	2-3
SOU South	38-40	17-20	21-20	23-27	15-13
TOTALS	68-70	34-36	34-34	34-35	34-35

# 2012 BLUE WAHOOS HIGH/LOW CHART

		<b>4</b> 74
BLUE WAHOOS	INDIVIDUAL HITTING	OPPONENTS
7 (1x: Beau Mills - 9/2/12 vs. TNS)	Most AB	7 (4x: MR - Matt Cerda & Rubi Silva - 9/2/12 vs. TNS)
3 (8x: MR - Miguel Rojas - 8/19/12 vs. MTG)	Most Runs	4 (1x: Marc Krauss - 7/8/12 vs. MOB)
4 (11x: MR - Donald Lutz - 8/14/12 @ MOB)	Most Hits	5 (1x: Paul Gran - 4/16/12 vs. JAX)
2 (14x: MR - Beau Mills - 9/2/12 vs. TNS)	Most Doubles	3 (1x: Shawn Bowman - 6/2/12 @ JAX)
1 (33x: MR - Bryson Smith - 9/2/12 vs. TNS)	Most Triples	2 (3x: MR - Nick Franklin - 5/28/12 @ JXN)
2 (2x: MR - David Vidal - 8/17/12-2 @ MOB	Most Home Runs	2 (7x: MR - Alfredo Marte - 8/17/12 @ MOB)
5 (1x: Beau Mills - 6/24/12 @ CHA)	Most RBI	6 (1x: Marc Krauss - 7/8/12 vs. MOB)
4 (1x: Ryan LaMarre - 7/28/12 vs. HVL)	Most Walks	3 (13x: MR - T.J. Mittelstaedt - 8/5/12)
4 (2x: MR - Ryan LaMarre - 5/21/12 @ JAX)	Most Strikeouts	5 (1x: Shawn Bowman - 4/16/12 vs. JAX)
4 (2x: MR - Billy Hamilton - 8/27/12 @ MIS)	Most SB	3 (1x: Omar Luna - MR - 4/22/12 @ MTG)
16 (1x: Henry Rodriguez - 4/22-Present)	Longest Hitting Streak	
30 (1x: Beau Mills - 6/23-7/29)	Longest On-Base Streak	
	INDIVIDUAL PITCHING	
8.0 (3x: MR - Daniel Corcino - 6/29/12 vs. JXN)	Most Innings Pitched	9.0 (2x: MR - Hiram Burgos - 7/24/12 vs. HVL)
10 (2x: MR - Mark Serrano - 7/30/12 @ TNS)	Most Hits Allowed	12 (1x: MR - Brett Lorin - 8/17/12 @ MOB)
7 (2: MR - J.C. Sulbaran - 4/24/12 @ MTG)	Most Runs Allowed	9 (1x: MR - Brett Lorin - 8/17/12 @ MOB)
7 (2: MR - J.C. Sulbaran - 4/24/12 @ MTG)	Most Earned Runs Allowed	8 (1x: MR - Brett Lorin - 8/17/12 @ MOB)
3 (4x: MR - Kyle Lotzkar - 7/25/12 vs. HVL)	Most Home Runs Allowed	2 (9x: MR - Chris Rearick - 8/19/12 vs. MTG)
8 (1x: J.C. Sulbaran 6/25/12 @ CHA)	Most Walks	8 (1x: MR - Edgar Olmos - 4/15/12 vs. JAX)
3 (1x: Kyle Lotzkar - 7/14/12 vs. JAX)	Most HBP's	2 (1x: MR - Allen Webster - 8/10/12 vs. CHA)
15 (1x: Tony Cingrani (6/27/12 vs. JXN)	Most Strikeouts	11 (1x: MR - Trevor Bauer - 4/10/12 @ MOB)
2 (10x: MR - Josh Ravin - 9/3/12 vs. TNS)	Most Wild Pitches	3 (1x: MR - Danny Hultzen - 5/5/12 vs. JXN)
26.1 (Justin Freeman - 6/22-8/20)	Longest Scoreless Streak	
	TEAM HITTING	
10 (2x: MR - 8/17/12 @ MOB)	Most Runs / Game	20 (7/08/12 vs. MOB)
15 (8/14/12 @ MOB)	Most Hits / Game	18 (7/08/12 vs. MOB)
- /- 14B - /- //- BNA		

10 (2x. Mr - 6/17/12 (@ 1906)	Plost nulls / daille	20 (7/00/12 VS. 190b)
15 (8/14/12 @ MOB)	Most Hits / Game	18 (7/08/12 vs. MOB)
0 (8x: MR - 8/31/12 vs. TNS)	Fewest Runs / Game	0 (11x: MR - 8/23/12 vs. MTG)
2 (3x: MR - 8/31/12 vs. TNS)	Fewest Hits / Game	0 (1x: 6/16/12 vs. MOB)
6 (1x: MR - 5th, 6/2/12 vs. JAX)	Most Runs / Inning	7 (1x: MR - 1st, 4/21/12 @ MTG)
5 (3x: MR - 7/27/12 vs. HVL)	Most Doubles	7 (1x: MR - 6/2/12 vs. JAX)
2 (1x: 7/28/12 vs. HVL)	Most Triples	2 (5x: MR - 8/14 @ MOB)
3 (4x: MR - 8/17/12 @ MOB)	Most Home Runs	4 (2x: MR - 7/25/12)
10 (1x: 8/17/12 @ MOB)	Most RBI	20 (1x: 7/8/12 vs. MOB)
9 (3x: 8/19/12 vs. MTG)	Most Walks	11 (1x: MR - 7/8/12 vs. MOB)
3 (2x: MR - 8/12/12 vs. CHA)	Most HBP's	3 (2x: MR - 8/11/12 vs. CHA)
15 (3x: MR - 5/14 vs. BIR)	Most Strikeouts	16 (2x: MR - 6/27/12 vs. JXN)
6 (1x: 8/27/12 @ MIS)	Most Stolen Bases	5 (1x: 8/5/12 @ HVL)
16 (1x: 9/2/12 vs. TNS)	Most Runners LOB	16 (1x: 6/13/12 vs. MOB)
	TEAM PITCHING	
15.0 (1x: 9/3/12 vs. TNS)	Most Innings Pitched	15.0 (1x: 9/3/12 vs. TNS)
20 (7/08/12 vs. MOB)	Most Runs Allowed	10 (2x: MR - 8/17/12 @ MOB)
18 (7/08/12 vs. MOB)	Most Hits Allowed	15 (8/14/12 @ MOB)
0 (11x: MR - 8/23/12 vs. MTG)	Fewest Runs Allowed	0 (8x: MR - 8/31/12 vs. TNS)
0 (1x: 6/16/12 vs. MOB)	Fewest Hits Allowed	2 (3x: MR - 8/31/12 vs. TNS)
7 (1x: MR - 1st, 4/21/12 @ MTG)	Most Runs / Inning	6 (1x: MR - 5th, 6/2/12 vs. JAX)
4 (2x: MR - 7/25/12)	Most Home Runs Allowed	3 (4x: MR - 8/17/12 @ MOB)
11 (1x: MR - 7/8/12 vs. MOB)	Most Walks	9 (3x: 8/19/12 vs. MTG)
3 (2x: MR - 8/11/12 vs. CHA)	Most HBP's	3 (2x: MR - 8/12/12 vs. CHA)
16 (2x: MR - 6/27/12 vs. JXN)	Most Strikeouts	15 (3x: MR - 5/14 vs. BIR)

Largest Margin of Victory: 8 (2x: MR - 8/17/12 @ MOB) Walk Off Wins - Pensacola: 7 (MR - 9/1/12 vs. TNS) Largest Home Crowd: 5,038 (40x: MR - 9/3/12) vs. TNS) 3,882 (8/22/12 vs. MTG) Smallest Home Crowd:

5 (1x: MR - 4/16/12 vs. JAX)

MISCELLANEOUS Largest Road Crowd:

Largest Margin of Defeat: 17 (7/8/12 vs. MOB) Walk-off Wins - Opponents: 8 (MR - 8/4/12 @ HVL) 11,392 (7/3/12 @ JAX) 559 (8/6/12 @ HVL) Smallest Road Crowd:

3 (2x: MR- 8/22/12 @ CHA)



Most Wild Pitches

Cincinnati Reds

Southern League

Review

Record Book



# 2012 BLUE WAHOOS DAY-BY-DAY

# 2012 BLUE WAHOOS DAY-BY-DAY

<b>U</b> TM					E	Bold =	Sellouts (5,038)												Bold = Sellouts (5,03	8)		M.	
DATE	OPPONENT	W/L	SCORE	REC			WINNER '	LOSER	SAVE	TIME	ATT	DATE	OPPONENT	W/L	SCORE	REC	PLACE	GB	WINNER	LOSER	SAVE	TIME ATT	
Apr 5	Montgomery	W	3-1	1-0	T-1st		Freeman (1-0)	De Los Santos (0-1	1)	Joseph (1	1) 2:32	Jun 21	@ Chattanooga	L	3-2	0-1	T-3rd	1.0	Webster (2-7)	Crabbe (3-3)	Bawcom (7)	2:53 3,169	
<b>5,038</b> Apr 6	Montgomery		9-1	1-1	T-2nd	1.0	Colome (1-0)	Partch (0-1)		2:52	5,038	Jun 22 Jun 23	@ Chattanooga @ Chattanooga	W	4-2 6-4	1-1 2-1	T-1st T-1st		Serrano (5-1) Lotzkar (4-2)	Aguasviva (2-5) Magill (5-4)	Freeman (3) Partch (3)	3:25 6,372 2:52 5,146	
Apr 7	Montgomery	W	5-4	2-1	2nd	1.0	Joseph (1-0)	Liberatore (0-1)		2:40	5,038	Jun 24	@ Chattanooga	w	8-7	3-1	1st		Manno (1-1)	Bawcom (2-3)	Freeman (4)	3:01 2,001	
Apr 8	Montgomery	W	7-5	3-1	2nd	1.0	Gustafson (1-0)	Cruz (0-1)	Joseph (2)	3:12	5,038	Jun 25	@ Chattanooga	L	3-2	3-2	T-1st		Roemer (1-1)	Sulbaran (5-5)	Ames (5)	2:57 2,285	7
Apr 9	Montgomery	W	6-5	4-1	T-1st		Freeman (1-0	Paduch (0-1)	Tanner (1)	2:58	5,038	Jun 26	Jackson	L	4-2	3-3	T-2nd	1.0	Garrison (5-3)	Crabbe (3-4)	Capps (12)	3:14 4,570	
Apr 10	@ Mobile	L	3-2	4-2	2nd	1.0	Bauer (2-0)	Villarreal (0-1)		2:50	4,221	Jun 27	Jackson	W	5-0	4-3	T-1st		Cingrani (2-1)	Snow (0-2)		2:24 4.625	
Apr 11	@ Mobile	L	3-2	4-3	2nd	2.0	Gorgen (1-0)	Hayes (0-1)		3:06	1,125	Jun 28	Jackson	L	6-0	4-4	T-2nd	1.0	Fernandez (2-0)	Lotzkar (4-3)		2:17 5,038	
Apr 12	_	W	6-3	5-3 E 4	2nd	1.0	Serrano (1-0)	Henry (0-1)	Joseph (3)	2:55	1,409	Jun 29 Jun 30	Jackson Jackson	W	6-1 4-2	5-4 6-4	2nd 2nd		Corcino (4-4) Sulbaran (6-5)	Maurer (5-2)	Partch (4)	2:10 <b>5,038</b> 2:50 <b>5,038</b>	
Apr 13 Apr 14	T	W	6-5 6-1	5-4 6-4	2nd 2nd	2.0 1.0	Marshall (1-0) Sulbaran (1-0)	Freeman (2-1) Skaggs (0-1)		3:09 2:54	2,708 4,469	Jul 1	@ Jacksonville	, w	10-4	6-5	2nd	1.0	Kaminska (6-3)	Walker (4-4) Crabbe (3-5)	Schmidt (1)	3:14 2,196	
Apr 15	-	W	2-1	7-4	2nd	1.0	Joseph (1-0)	Korpi (0-1)		2:54	5,038	Jul 2	@ Jacksonville	w	2-0	7-5	T-1st		Cingrani (3-1)	Oaks (1-1)	Freeman (5)	2:28 2,104	
Apr 16		L	5-4(13)	7-5	2nd	1.0	Korpi (1-0)	Atilano (0-1)	Squires (1)		4,457	Jul 3	@ Jacksonville	W	7-5	8-5	T-1st		Serrano (5-1)	Ojala (0-1)	Partch (5)	3:19 11,392	
Apr 17	Jacksonville	L	7-0(8)	7-6	2nd	1.5	Neal (1-1)	Corcino (0-1)		2:40	3,970	Jul 4	Birmingham	W	7-3	9-5	T-1st		Corcino (5-4)	Wickswat (1-6)	Freeman (6)	3:03 <b>5,038</b>	
Apr 18		L	8-7	7-7	2nd	2.0	Schmidt (1-0)	Hayes (0-2)	Reed (4)	3:10	4,533	Jul 5	Birmingham	L	6-2	9-6	T-1st		Heidenreich (1-0)	Sulbaran (6-6)		2:46 5,038	9
Apr 19		v W	4-3	7-8	T-3rd	2.0	Poveda (2-0)	Sulbaran (1-1)	Ramos (1)		5,038	Jul 6	Birmingham Mobile	W	5-3 8-2	10-6	T-1st T-1st		Partch (4-3)	Hunt (0-3)	Freeman (7)	3:19 <b>5,038</b>	
Apr 20 Apr 21	@ Montgomery @ Montgomery	,	5-3 7-1	8-8 8-9	2nd T-3rd	1.0 2.0	Villarreal (1-1) Dyer (2-1)	Paduch (0-2) Partch (0-2)	Joseph (4)	3:00 2:47	5,871 5,812	Jul 7 Jul 8	Mobile	I	20-3	11-6 11-7	T-1st		Cingrani (4-1) Holmberg (2-1)	Anderson (2-2) Pearl (0-1)		2:53 <b>5,038</b> 3:43 3,939	7.7
Apr 22			7-3	8-10	4th	2.0	Liberatore (2-1)	Tanner (0-1)	Yates (1)	3:20	3,937	Jul 9	Mobile	w	6-3	12-7	1st		Corcino (6-4)	Eitel (6-7)	Freeman (8)	2:31 4,664	F
Apr 23	- ,	•	10-4	9-10	T-3rd	2.0	Crabbe (1-0)	Lobstein (1-2)		3:01	1,533	Jul 11	@ Chattanooga	L	5-1	12-8	T-1st		Magill (7-4)	Crabbe (3-6)		2:55 1,960	
Apr 24	@ Montgomery	y L	7-4	9-11	4th	2.0	Cruz (2-2)	Sulbaran (1-2)	Paduch (2)	2:57	6,177	Jul 13	@ Chattanooga	W	2-1 (7)	13-8	T-1st		Cingrani (5-1)	Miller (4-6)		2:16	0
Apr 25	•		6-5		T-4th	3.0	Reed (1-1)	Freeman (2-2)		2:57	2,345	Jul 13	@ Chattanooga	W	` '	14-8	1st		Serrano (6-1)	Reed (0-1)		2:07 4,126	
Apr 26	-		9-3	10-12	T-3rd	2.0	Serrano (2-0)	Evans (0-2)		2:50	4,378	Jul 14	Jacksonville	W	6-1	14-9	T-1st		Evans (3-6)	Lotzkar (4-4)		2:51 <b>5,038</b>	
Apr 27 Apr 28	_			11-12 11-13	3rd 3rd	2.0 3.0	Corcino (1-1) Taylor (2-1)	Neal (2-2) Crabbe (1-1)	Reed (6)	3:06 2:54	6,723 6,421	Jul 15 Jul 16	Jacksonville Jacksonville	I	6-2 2-1	15-9 15-10	1st 1st		Corcino (7-4) Taylor (5-8)	Alvarez (2-5) Sulbaran (6-7)		2:38 4,753 2:56 4,530	
Apr 29	@ Jacksonville			11-14	3rd	3.0	Kaminska (3-1)	Sulbaran (1-3)		2:36	3,529	Jul 17	Jacksonville	Ī		15-11	T-1st		Schmidt (4-3)	Serrano (6-2)	Ramos (12)	3:27 4,659	
May 1	Jackson	W		12-14	3rd	3.0	Joseph (3-0)	Moran (0-1)		3:14	4,338	Jul 19	@ Mobile	W	8-6	16-11	T-1st		Ravin (1-0)	Ortega (2-2)	Freeman (9)	3:35 1,866	7
May 3-1	Jackson	L	3-1 (7)	12-15			Paxton (3-0)	Villarreal (1-2)	Pryor (7)	2:09		Jul 20	@ Mobile	L	6-2	16-12	T-1st		Anderson (3-2)	Corcino (7-5)	<b>/-</b>	2:47 3,163	
	2 Jackson	W	1-0(7)			3.0	Corcino (2-1)	Walker (3-1)	Joseph (5)		5,038	Jul 21	@ Mobile	W		17-12		\	Hayes (2-2)	Holmberg (2-3)	Freeman (10)	2:47 3,123	4
May 4	Jackson	L		13-16	T-3rd	3.0	Maurer (2-0)	Crabbe (1-2)		3:16	5,038	Jul 22	@ Mobile	W	1-0	18-12			Pearl (1-1)	De La Rosa (4-3)	Partch (6)	2:31 1,342	
May 5 May 6	Jackson @ Mississippi	W	4-0 4-3(12)	14-16	3rd 3rd	3.0	Sulbaran (2-3) Obispo (1-0)	Hultzen (2-3) Russell (2-1)	Freeman (	2:32 1) 4:13	<b>5,038</b> 1,838	Jul 24 Jul 25	Huntsville Huntsville	L L	6-1 6-2	18-13 18-14	2nd 2nd	1.0 2.0	Burgos (6-1) Lowe (1-1)	Cingrani (5-2) Lotzkar (4-5)		2:30 <b>5,038</b> 2:59 4,631	
May 7	@ Mississippi	L	(		3rd	4.0	Masters (1-1)	Manno (0-1)		3:50	1,395	Jul 27	Huntsville	<u> </u>	3-2	18-15	2nd		Stinson (11-5)	De La Rosa (0-1)	Kintzler (5)	2:54 <b>5,038</b>	Ċ
May 8	@ Mississippi	L	``'	15-18		5.0	Gilmartin (1-4)	Lotzkar (0-1)		2:45	1,402	Jul 28	Huntsville	W	7-5	19-15	2nd	1.0	Sulbaran (7-7)	Anundsen (5-7)	Freeman (11)	3:26 4,972	
May 9	@ Mississippi	L	5-3	15-19	4th	6.0	Rasmus (1-0)	Tanner (0-2)	Lamm (4)	2:51	2,088	Jul 29	Huntsville	W	6-4	20-15	2nd	1.0	Obispo (2-0)	Nelson (1-1)	De La Rosa (1)	2:55 <b>5,038</b>	
May 10		W	4-3(10)			6.0	Joseph (4-0)	Bullock (0-2)		3:29	7,015	Jul 30-1	@ Tennessee	L		20-16			Jokisch (7-2)	Serrano (6-3)		1:49	
May 11	•	L	6-4	16-20	4th	7.0	Mabee (3-0)	Freeman (2-3)	Kussmaul (	. ,	5,038	Jul 30-2	@ Tennessee	L		20-17	2nd	2.0	Weathers (4-1)	Cingrani (5-3)	Batista (19)	2:15	
May 12 May 13	Birmingham Birmingham	W	8-0 4-2	17-20 18-20	T-2nd	6.0 6.0	Lotzkar (1-1) Partch (1-2)	Molina (3-2) Rodriguez (0-2)	Joseph (6)	2:53 1:54	5,038 5,038	Jul 31 Aug 1	@ Tennessee @ Tennessee	Ė		20-18	T-2nd	3.0	McNutt (6-8) Schlitter (2-2)	Pearl (1-2) Partch (4-4)	Rhoderick (8)	2:40 3,128 1:43 2,482	
May 14		ľ	8-4	18-21	T-3rd	6.0	Hernandez (5-1)	Corcino (2-2)	103epii (0)	2:50	4,764	Aug 2	@ Tennessee	W	` '	21-19	2nd	3.0	Obispo (3-0)	Brigham (0-1)	Freeman (12)	2:51 2,989	, , , , , , , , , , , , , , , , , , ,
	Birmingham	W			T-2nd	5.0	Partch (2-2)	Mabee (3-1)	Joseph (7)		4,867	Aug 3	@ Huntsville	W		22-19	2nd	2.0	Rogers (1-0)	Lowe (1-2)	Manno (1)	3:12 1,837	
May 17	@ Jacksonville	L	8-5	19-22	4th	5.0	Reed (2-1)	Partch (2-3)		3:32	3,781	Aug 4	@ Huntsville	L	6-5	22-20	2nd	2.0	Heckathorn (4-10)	Serrano (6-4)	- \'	4:06 2,203	
	@ Jacksonville		2-1	20-22	T-3rd	4.0	Gustafson (2-0)	Evans (0-3)	Joseph (8)		5,639	Aug 5	@ Huntsville	L		22-21	3rd		Garman (1-0)	Ravin (1-1)	Kintzler (8)	3:10 693	
	@ Jacksonville			21-22	3rd	3.0	Serrano (3-0)	Taylor (2-4)	Joseph (9)		6,343	Aug 6	@ Huntsville @ Huntsville	L W		22-22			Hellweg (2-0) Obispo (4-0)	Corcino (7-6)	Byrd (4)	2:43 559 2:43 1,698	ď
	@ Jacksonville @ Jacksonville		4-3	22-23	3rd	3.5 3.0	Reed (3-1) Crabbe (2-2)	Tanner (0-3) Poveda (3-2)	Joseph (10	2:36	3,885 7,836	Aug 7 Aug 8	Chattanooga	W		24-22			Rogers (2-0)	Nelson (1-2) Magill (9-6)		2:44 4,453	
	Mississippi	Ľ	5-2	22-24	3rd	4.5	Spruill (4-4)	Gustafson (2-1)	Lamm (5)	•	5,038	Aug 9	Chattanooga		3-2(10)				Partch (5-4)	Withrow (3-3)		3:18 4,584	
	Mississippi	W		23-24	3rd	4.5	Sulbaran (3-3)	Moran (1-2)	Joseph (11		5,038	_	Chattanooga	L	` ,	25-23	3rd		Roemer (3-2)	Ravin (1-2)	Rodriguez (1)	3:11 <b>5,038</b>	
May 25	Mississippi	L	6-5	23-25	3rd	4.5	Buchter (2-1)	Joseph (4-1)	Lamm (6)	3:23	5,038	Aug 11	Chattanooga	L	6-4	25-24	3rd	2.0	Lee (1-3)	Hayes (2-3)	Ames (15)	3:12 <b>5,038</b>	
	Mississippi	L	7-3	23-26	3rd	5.5	Russell (3-1)	Serrano (3-1)		2:56	5,038	Aug 12	Chattanooga	W		26-24			Obispo (5-0)	Reed (0-3)	Freeman (13)	3:05 4,468	,
	Mississippi	W		24-26	3rd	5.0	Serrano (4-1)	Rasmus (1-1)	Joseph (12	•	5,038	Aug 14		W			T-2nd		Rogers (3-0)	Eitel (7-10)	Freeman (14)	3:03 1,023	
	@ Jackson @ Jackson	ŀ	5-0 4-2	24-27 24-28	3rd 3rd	5.5 7.0	Hultzen (5-3) Garrison (3-1)	Gustafson (2-2) Sulbaran (3-4)	Hensley (2	2:50 ) 2:32	1,576 979	_	@ Mobile 1 @ Mobile	i.		27-25 27-26		3.0 4.0	Smith (3-1) Tomko (1-0)	Pearl (1-3) Lotzkar (4-6)	De La Rosa (5) De La Rosa (6)	2:54 1,309 1:57	
	@ Jackson	W		25-28	3rd	6.0	Lotzkar (2-1)	Stanton (0-1)		2:59	795	-	2 @ Mobile	w		28-26			Serrano (7-4)	Lorin (3-9)		2:13 2,108	٩
	@ Jackson	L	6-1 (7)				Maurer (3-1)	Corcino (2-3)		1:56		-	@ Mobile	L		27-27			Anderson (4-3)	Corcino (7-7)		3:22 2,442	
Jun 1-2	@ Jackson	L	2-1(10)	25-30	T-3rd	7.0	Hensley (2-2)	Freeman (2-4)		3:12	3,733	Aug 19	Montgomery	W		29-26		2.0	De La Rosa (1-1)	Fleming (3-5)		3:30 4,443	
Jun 2	Jacksonville	L	9-6	25-31	4th	7.0	Schmidt (2-3)	Freeman (2-5)	Reed (11)	3:20	5,038	Aug 21	Montgomery			29-28			Yates (4-2)	Freeman (3-6)		2:21 4,154	ı
Jun 3	Jacksonville	L		25-32	4th	7.0	Ramos (3-0)	Joseph (4-2)		3:05	4,448	Aug 21	Montgomery	L	3-1 (7)				Buschmann (6-7)	Ravin (1-3)	 Dagwiele	2:03	
Jun 4 Jun 5	Jacksonville Jacksonville	W	3-2(11) 9-2	26-32 27-32	4th T-3rd	6.0	Freeman (3-5) Sulbaran (4-4)	Madden (1-1) Taylor (3-5)		3:07 2:32	4,851 4,434	Aug 22 Aug 23	Montgomery Montgomery	W		29-30 30-30		5.0 4.0	Riefenhauser (1-1) Corcino (8-7)	Freeman (3-7) Thompson (7-11)	Rearick	3:22 3,882 3:07 <b>5,038</b>	
Jun 6	Jacksonville	Ľ	2-1	27-33	4th	6.0	Neil (1-0)	Corcino (2-4)	Reed (12)	3:00	4,601		@ Mississippi	W		31-30			Partch (6-4)	Lamm (1-7)	Freeman (15)	2:47 7,227	_
Jun 7	@ Birmingham	w		28-33	4th	5.5	Crabbe (3-2)	Castro (5-3)	Joseph (13		3,648	Aug 26	@ Mississippi	W	5-2 (7)				Griffin (1-0)	Cordier (0-2)	Freeman (16)	2:57	
Jun 8	@ Birmingham			29-33	4th	5.5	Cingrani (1-0)	Bayne (5-5)	Hayes (1)	2:36	3,949	Aug 26	@ Mississippi		1-0 (7)				Graham (3-1)	Rogers (3-1)	Rasmus (5)	1:45 2,551	0
Jun 9	@ Birmingham			30-33	3rd	6.0	Lotzkar (3-1)	Molina (4-5)	Partch (1)		5,269	-	@ Mississippi		3-2(10)		3rd	1.5	Partch (7-4)	Rasmus (3-5)	Manno (2)	3:23 2,326	
Jun 10	@ Birmingham		4-3 (10)		T-3rd	5.5	Hayes (1-2)	Bellamy (0-1)	Freeman (2	2) 3:23	1,489	-	@ Mississippi	C/	ANCELLED		21	2 5	Paulas (C. 7)	Ohiona (F. 1)	Cablitta: (C)	3.67 4.366	Ġ
Jun 11	@ Birmingham		CANCELLED		2 rd	5 5	Partch (2 2)	De La Rosa (2.2)		2.50	1710	-	Tennessee	L	4-2 5-0	33-32 33-33			Beeler (6-7) Struck (14-10)	Obispo (5-1)	Schlitter (6)	2:57 4,366 3:08 <b>5,038</b>	C
Jun 13 Jun 14	Mobile Mobile	I	4-3 (11) 4-1	32-33	SIU	5.5	Partch (3-3) Woodall (2-0)	De La Rosa (2-2) Cingrani (1-1)	Marshall (1	3:58 4) 2:36	4,748 <b>5,038</b>	Sept 1	Tennessee Tennessee	W		34-33	3rd 3rd		Freeman (4-7)	Corcino (8-8) Rhoderick (2-8)		3:36 <b>5,038</b>	
	Mobile	W	3-2(7)		3rd	5.5	Sulbaran (5-4)	Lorin (2-5)	Partch (2)	,	5,038	Sept 2	Tennessee		7-3 (15)				Harman (1-4)	Griffin (1-1)		4:48 4,923	
	Mobile	W	6-0				Corcino (3-4)	Holmberg (0-1)			5,038		Tennessee		8-1				Kirk (2-0)	Obispo 5-2)		2:52 5,038	
	7																						_

# Review

# 2012 Blue Wahoos Transactions

April 10:	RHP Josh Ravin placed on the disabled list retroactive to 4/8 [24]; OF Yordanys Perez activated from Goodyear Reds [25].
April 15	OF Josh Fellhauer placed on the disabled list [24]: RHP Luis Atilano transferred from Louisville to Pensacola [25]

April 18: INF Mike Costanzo promoted to Triple-A Louisville [24]. April 19: RHP Luis Atilano placed on the disabled list [23].

April 20: OF Josh Fellhauer activated from the disabled list [24].

April 22: RHP Wirfin Obispo transferred from Billings [25].

RHP Curtis Partch transferred to High-A Bakersfield; LHP Wilkin De La Rosa transferred from High-A Bakersfield [25] April 23: April 28: LHP Chris Manno placed on the disabled list [24]; C Koyie Hill signed as a Minor League Free Agent and activated with

General Info

Blue Wahoos

Cincinnati Reds

Southern League

Review

Record Book

June 1:

April 30: INF Miguel Rojas transferred to Triple-A Louisville [24]; INF James Ewing transferred from High-A Bakersfield [25].

C Brian Peacock transferred to Triple-A Louisville [24]. May 1:

RHP Pedro Villarreal transferred to Triple-A Louisville [23]; RHP Kyle Lotzkar transferred to Pensacola from High-A Bakers-May 5:

May 5: LHP Chris Manno activated from the Disabled List [25].

INF Henry Rodriguez placed on DL (retroactive to 5/9) [24]; INF Miguel Rojas transferred from Triple-A Louisville [25]. May 10:

May 12: RHP Wirfin Obispo transferred to Triple-A Louisville [24]; INF James Ewing transferred to High-A Bakersfield [23]; RHP

Curtis Partch and OF Andrew Means transferred from High-A Bakersfield [25].

May 13: INF Miguel Rojas promoted to Triple-A Louisville [24]; INF David Vidal promoted from High-A Bakersfield [25].

May 16: OF Cody Puckett promoted to Triple-A Louisville [24]; OF Stephen Hunt transferred from High-A Bakersfield [25].

May 19: C Kovie Hill traded to the Chicago Cubs [24]: C Brian Peacock transferred from Triple-A Louisville to Pensacola [25] May 27:

C Brian Peacock transferred to Triple-A Louisville [24]; C Chris Berset transferred from High-A Bakersfield to Pensacola [25]. RHP Tim Gustafson promoted to Triple-A Louisville [24]; LHP Tony Cingrani transferred from High-A Bakersfield to

Pensacola [25]. RHP Mark Serrano placed on DL (retroactive to 6/2); RHP Erik Miller transferred from Billings to Pensacola [25]. June 3:

LHP Donnie Joseph promoted to AAA Louisville [24]; RHP Mark Serrano activated from the disabled list [25]. June 9:

June 14: RHP Josh Ravin activated from Disabled List and assigned to High-A Bakersfield.

C Chris Berset transferred to High-A Bakersfield [24]; C Brian Peacock transferred from Triple-A Louisville [25]; RHP Erik Miller June 20: transferred to Low-A Dayton [24]; RHP Brian Pearl transferred from High-A Bakersfield [25].

1B Joel Guzman unconditionally released [24]; 1B Beau Mills acquired in a trade with Cleveland for cash considerations [25].

June 22: June 23: LHP Clayton Tanner unconditionally released [24]; RHP Wirfin Obispo transferred from Triple-A Louisville [25].

June 25: LHP Wilkin De La Rosa placed on the disabled list (retroactive to 6/23) [24]; RHP Josh Ravin transferred from High-A Bakersfield [25].

June 26: INF/OF P.J. Phillips placed on the disabled list (retroactive to 6/24) [24]: INF Miguel Roias transferred from Triple-A Louisville [25].

June 27: RHP Josh Ravin placed on the disabled list [24]; OF Bryson Smith transferred from High-A Bakersfield [25]. July 4: C Brian Peacock promoted to Triple-A Louisville [24]; C Tucker Barnhart transferred from High-A Bakersfield [25];

July 4: INF Henry Rodriguez activated from the Disabled List and transferred to Triple-A Louisville.

July 7: RHP Kyle Lotzkar placed on temporary inactive list [24]; LHP Wilkin De La Rosa activated from the Disabled List [25].

INF Didi Gregorius transferred to Triple-A Louisville [24]; INF Billy Hamilton transferred from High-A Bakersfield [25]. July 10:

July 11: OF Yordanys Perez placed on Disabled List [24]: OF Bill Rhinehart transferred from Triple-A Louisville [25].

July 12: RHP Tim Crabbe transferred to High-A Bakersfield [24]; RHP Kyle Lotzkar activated from the temporary inactive list [25]. OF Stephen Hunt transferred to High-A Bakersfield [24]; OF Donald Lutz transferred from High-A Bakersfield [25]. July 17:

July 19: OF Bill Rhinehart transferred to Triple-A Louisville [24]; RHP Josh Ravin activated from the Disabled List [25].

July 31: RHP J.C. Sulbaran acquired by the Kansas City Royals [24]. RHP Chad Rogers transferred from High-A Bakersfield [25]. August 1:

August 19: INF Brodie Greene placed on Disabled List [24]: INF/OF P.J. Phillips activated from the Disabled List [25]: RHP Brian Pearl placed on

Disabled List (retroactive to 8/15) [24]; OF Yordanys Perez activated from the Disabled List [25]

RHP Kyle Lotzkar placed on Disabled List [24]; RHP Michael Griffin promoted from High-A Bakersfield [25]. August 21: INF/OF P.J. Phillips promoted to Triple-A Louisville [24]; INF Brodie Greene activated from the Disabled List [25]. August 29:

INF Miguel Rojas and OF Yordanys Perez promoted to Triple-A Louisville; INF Juan Perez transferred from Low-A Dayton

June 16, 2012

1 2 3 4 5 6 7 8 9 R H E

Mobile		D	0	0	0	0	0	0	0	0	0	0	2
Pensacola	-	D	0	0	0	1	0	2	3	Х	6	11	0
Mobile			ΑE	3 F	ì	н	RB	BB	80	LC	в	AV	ĸ
Frey, CF			4	0	)	0	0	0	2	- 0	)	.18	Ö٥
Nick, 2B			3	0	)	0	0	1	0	0	)	.29	Đŧ
Davidson, 3B			3	0	)	Ō	0	1	2			.23	Ж
Krauss, LF			4	0	)	0	0	0	2	2	2	.23	N
Marte, A, RF			3	0	)	0	0	0	2	1		.21	a!
Arbelo, 1B			- 2	- 0	)	o	0	1	1			.2	43
Easley, C			2	0	)	Ö	0	1	-1	4		.2	48
Kaczrowski, SS			3	0	)	٥	0	0	0	1		.2	17
Holmberg, P			-1	0	)	0	0	0	0	- 0	)	.00	O(
a-Greene, K, PH			1	- 0	)	Ö	0	0	-1	- 0	)	.21	09
Henry, P			0	(	)	Ō	0	0	0	- (	)	.00	ΟÚ
b-Sutil, PH			-1	Ó	)	ö	0	0	1	- 0	,	2	27
Orlege, P			0	- 0	)	ō	0	0	0	- (	)	.00	٥١
Totals			27	0	)	0	0	4	12	7	,		

a-Struck out for Holmberg in the 6th. b-Struck out for Henry in the 8th

BATTING Team LOB: 4

FIELDING

E: Holmberg (1, fielding), Kaczrowski (4, throw), Ortega

Pensacola	AB	R	н	RBI	BB	so	LOB	AVG
LaMarre, CF	5	0	1	0	0	1	5	.278
Gregorius, SS	4	2	2	0	1	1	2	.286
Greene, 2B	4	0	0	0	0	0	6	.239
Guzman, J. 1B	4	0	1	2	-1	-1	4	.262
Vidal, D, 3B	4	1	-1	2	1	2	4	.248
Philips, P, LF	5	0	2	0	0	2	3	.199
Means, RF	4	1	1	0	0	1	2	.338
Berset, C	3	1	-1	0	0	0	2	.227
Cordino, P	3	0	-1	0	0	0	2	.143
a-Felhauer, PH	1	1	1	- 1	0	0	0	.303
De La Rosa, P	0	0	0	0	0	0	0	.000
Totals	37	6	11	5	3	8	30	

a-Singled for Corcino in the 8th

BATTING

2B: LaMarre (13, Holmberg).

3B: Gregorius (4, Holmberg) HR: Vidal, D (1, 7th inning off Henry, 1 on, 2 out)

TB: Gregorius 4; Phillips, P 2; Feilhauer, Means; Coroino; Berset, Guzman, J; LaMarre 2; Vidal, D 4. RBI: Guzman, J 2 (35), Vidal, D 2 (9), Fellhauer (15). 2-out RBI: Guzman, J 2; Vidal, D 2

Runners left in scoring position, 2 out: Guzman, J 2: Vidal, D 2: Corcino; LaMarre; Phillips, P 2.

Team RISP: 3-for-16. Team LOB: 12.

BASERUNNING

88: Phillips, P (4, 2nd base off Henry/Easley).

Mobile	IP.	н	R	ER	BB	80	HR	ER/
Holmberg (L, 0-1)	5.0	6	1	-1	1	6	0	4.9
Henry	2.0	3	2	2	0	1	1	5.19
Ortega	1.0	2	3	3	2	1	0	6.6
Pensacola	IP	н	R	ER	BB	80	HR	ER/
Corcino (W, 3-4)	8.0	0	0	0	3	9	0	3.34
De La Rosa	1.0	0	0	0	1	3	0	1.2

WP: Holmberg, Ortega. HBP: Berset (by Ortega).

Pitches-strikes: Holmberg 89-63, Henry 45-30, Orlega 32-18, Corcino 110-68, De La Rosa 26-15. Groundouts-flyouts: Halmberg 5-2, Henry 2-2, Orlege 1-1. Corcino 9-5. De La Rosa 0-0.

Batters faced: Holmberg 23, Henry 10, Ortoga 9, Corcino 27. De La Rosa 4.

Umpires: HP: Matt Jones. 1B: Brent Rice. 3B: Jay Weather: 84 degrees, clear Wind: 9 mph, In from CF

On Saturday, June 16, 2012 in front of a sellout crowd of 5,038 at Pensacola Bayfront Stadium, Blue Wahoos pitchers Daniel Corcino and Wilkin De La Rosa combined for the first no-hitter in Blue Wahoos history in just the 68th game of their inaugural season.

THE NO-HITTER

Corcino fired the first eight innings and was then replaced by pinch hitter Josh Fellhauer. De La Rosa then came on for the final frame and struck out LF Marc Krauss looking to cue the celebration. Both pitchers combined to yield just four walks in the no-no.

The right-handed Corcino struck out nine batters in his outing, including five of the final six he would face, striking out the side in the seventh frame. Corcino and De La Rosa combined to allow nine groundouts, six flyouts and punch out 11 batters for the 27 outs needed.

As is the case in seemingly every no-hitter, defense played a key role, with Pensacola 3B David Vidal making a slick play in the fifth to preserve the no-hitter. Mobile RF Alfredo Marte hit a slow roller towards Vidal, who charged in and fielded the grounder barehanded before firing a strike across the diamond to retire Marte. Vidal would also launch his first career homer at the Double-A level two innings later to extend the Wahoos' advantage at the time to three.

The game would gain national attention, including an appearance on Sportscenter's Top Ten Plays from that weekend. For the 21-year-old Corcino, it was the longest outing of his career at that point, and the first time he had taken a no-hitter that deep into a game.

Behind the dish calling pitches for Corcino was Chris Berset, who only played in seven games for Pensacola during the 2012 season. It would also be the last time Berset would catch at the Double-A level that year, as he was transferred to High-A Bakersfield six days later.

Daniel Corcino (left) & Wilkin De La Rosa (right) celebrate after combining for the first no-hitter in Blue Wahoos history. (Gary McCracken)





Daniel Corcino acknowledges the sellout crowd of 5,038 after firing the first eight innings of the club's first no-hitter on June 16, 2012. (Gary McCracken)





# BILLY HAMILTON & THE STEALS RECORD

After Billy Hamilton stole 105 bases for Low-A Dayton in 2011, some wondered what the shortstop would do for an encore in 2012. The Mississippi native certainly did not disappoint, stealing a record-breaking 155 bases during the 2012 campaign, including his final 51 for the Pensacola Blue Wahoos.

Hamilton set the California League on fire and swiped 104 bases in his 82 contests with High-A Bakersfield, and then brought his record chase to Pensacola on July 11, when he was officially promoted to the Double-A level. The switch-hitter would start right where he left off, taking a base in his Blue Wahoos debut.

Sitting at 117 after the month of July, Hamilton blazed his trail into the record books, committing an astonishing 37 thefts in August, more than any other Southern League team's total in that span. Following a postponement, Hamilton and the Blue Wahoos were scheduled for a double header on Tuesday, August 21 against Montgomery with the speedster just two shy of breaking Vince Coleman's top mark of 145, set in 1983. Hamilton did not need the second game, swiping a base in the first inning to put him one away matching Coleman.

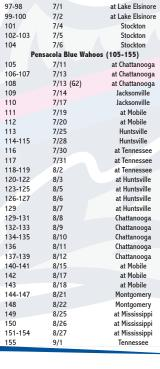
After reaching base on a single to right in the third inning, Hamilton proceeded to steal second and then third, tying and breaking Coleman's record 29 years to the day Coleman broke Ricky Henderson's record of 130. The infielder would later add to his total with his fourth theft of the contest.

Billy Hamilton's record drew a large amount of national attention, appearing in many top publications, including ESPN, Sports Illustrated, The New York Times, The Wall Street Journal and USA TODAY among many others.

The cleats Hamilton wore to steal the bases were sent to the Baseball Hall of Fame in Cooperstown, along with the record tying and breaking bases he stole and the helmet he used to do so.

In total, the speedster led both the California (104) and Southern Leagues (51) in steals and took 54 more bags than Lexington/Lancaster infielder Delino De Shields Jr., who swiped 101 bases. The 155 bases Hamilton stole during the 2012 campaign equates to approximately 13,950 feet, or 2.64 miles of basepaths.

Ct 1 44	Dakerstield blaz	
Steal #	Date	Opponent
1	4/5	Visalia
2	4/7	Visalia
3	4/8	Stockton
4-5	4/10	Stockton
6	4/12	at San Jose
7	4/14	at San Jose
8-9	4/15	at San Jose
10	4/16	at Visalia
11	4/17	at Visalia
12	4/19	at Visalia
13-14	4/20	San Jose
15-16	4/22	San Jose
17-18	4/23	at Stockton
19	4/24	at Stockton
20-23	4/26	at Stockton
24-26	4/27	at Modesto
27-28	4/28	at Modesto
29	4/29	at Modesto
30	5/2	Lancaster
31	5/3	Lancaster
32	5/9	at Lancaster
33	5/10	at Inland Empire
34-35	5/12	at Inland Empire
36-38	5/16	Stockton
39	5/17	at Lake Elsinore
40	5/19	at Lake Elsinore
41-42	5/22	at Visalia
43-44	5/24	San Jose
45-46	5/25	San Jose
47	5/26	San Jose
48-49	5/27	Inland Empire
50-52	5/28	Inland Empire
53-54	5/29	Inland Empire
55	5/30	at San Jose
56-57	5/31	at San Jose
58-60	6/1	at San Jose
61	6/2	Modesto
62	6/3	Modesto
63	6/4	Modesto
64-67	6/6	Visalia
68-69	6/7	Visalia
70	6/9	Modesto
71	6/10	Modesto
72	6/11	at Stockton
73	6/12 (G2)	at Stockton
74	6/13	at Stockton
75	6/14	Lake Elsinore
76-80	6/16	Lake Elsinore
81-82	6/21	at RC
83	6/22	at RC
84-87	6/23	at RC
88-90	6/24	at RC
91	6/25	at Visalia
92	6/26	at Visalia
93-94	6/27	at Visalia
95-96	6/29	Modesto
97-98	7/1	at Lake Elsinore
99-100	7/2	at Lake Elsinore
101	7/4	Stockton
102-103	7/5	Stockton
104	7/6	Stockton
	nsacola Blue Waho	
105	7/11	at Chattanooga
106-107	7/13	at Chattanooga
108	7/13 (G2)	at Chattanooga
109	7/14	Jacksonville
110	7/17	Jacksonville
111	7/19	at Mobile
112	7/20	at Mobile







# Blue Wahoos Record Book





Blue Wahoos

Cincinnati Reds

Southern League

Review

Record Book

# WAHOOS SINGLE-GAME HITTING RECORDS

# WAHOOS SINGLE-GAME PITCHING RECORDS

TM										
	Player	AB	Date	Player	3B	Date	Player	ВВ	Date	
	Beau Mills	7	9/02/12 vs TNS	Bryson Smith	1	9/02/12 vs. TNS	Ryan LaMarre	4	7/28/12 vs. HVL	
	Donald Lutz	6	9/02/12 vs. TNS	Beau Mills	1	8/31/12 vs. TNS	Mark Fleury	3	9/02/12 vs. TNS	
	Brodie Greene	6	9/02/12 vs. TNS	Yordanys Perez	1	8/23/12 vs. MTG	Miguel Rojas	3	8/19/12 vs. MTG	
	Joel Guzman	6	5/07/12 @ MIS	Bryson Smith	1	8/22/12 vs. MTG	Andrew Means	3	8/09/12 vs. CHA	
	Henry Rodriguez	6	5/07/12 @ MIS	Billy Hamilton	1	8/19/12 vs. MTG	Josh Fellhauer	3	8/08/12 vs. CHA	
	Didi Gregorius	6	5/06/12 vs. MIS	Billy Hamilton	1	8/12/12 vs. CHA	Billy Hamilton	3	8/06/12 @ HVL	
	Josh Fellhauer	6	5/06/12 @ MIS	Billy Hamilton	1	8/09/12 vs. CHA	Billy Hamilton	3	7/20/12 @ MOB	
	Brodie Greene	6	5/06/12 @ MIS	Brodie Greene	1	8/05/12 @ HVL	Josh Fellhauer	3	4/26/12 @ JAX	
	Ryan LaMarre	6	4/16/12 vs. JAX	Josh Fellhauer	1	7/31/12 @ TNS				
	Brodie Greene	6	4/16/12 vs. JAX	Bryson Smith	1	7/30/12 @ TNS				
	Yordanys Perez	6	4/16/12 vs. JAX	Donald Lutz	1	7/28/12 vs. HVL				
				Bryson Smith	1	7/28/12 vs. HVL	Player	SB	Date	
	Player	Runs	Date	Billy Hamilton	1	7/27/12 vs. HVL	Billy Hamilton	4	8/27/12 @ MIS	
	Miguel Rojas	3	8/19/12 vs. MTG	Bryson Smith	1	7/13/12-2 @ CHA	Billy Hamilton	4	8/21/12 vs. MTG	
	Beau Mills	3	8/17/12 @ MOB	Tucker Barnhart	1	7/13/12 @ CHA	Billy Hamilton	3	8/12/12 vs. CHA	
	Donald Lutz	3	8/14/12 @ MOB	Billy Hamilton	1	7/11/12 @ CHA	•	3	8/08/12 vs. CHA	
	David Vidal	3	8/03/12 @ HVL	Didi Gregorius	1	7/07/12 vs. MOB	Billy Hamilton Billy Hamilton	3		
	Brodie Greene	3	6/24/12 @ CHA	Didi Gregorius	1	7/06/12 vs. BIR	,		8/05/12 @ HVL	
	Koyie Hill	3	5/12/12 vs. BIR	Andrew Means	1	7/04/12 vs. BIR	Billy Hamilton	3 2	8/03/12 @ HVL	
	Ryan LaMarre	3	4/23/12 @ MTG	Didi Gregorius	1	7/03/12 @ JAX	Billy Hamilton		8/15/12 @ MOB	
	Didi Gregorius	3	4/18/12 vs. JAX	Didi Gregorius	1	7/01/12 @ JAX	Billy Hamilton	2	8/10/12 vs. CHA	
	Player	Hits	Date	Ryan LaMarre	1	6/27/12 vs. JXN	Billy Hamilton	2	8/09/12 vs. CHA	
	Donald Lutz	4	8/14/12 @ MOB	Didi Gregorius	1	6/16/12 vs. MOB	Billy Hamilton	2	8/06/12 @ HVL	
	Bryson Smith	4	7/01/12 @ JAX	Brodie Greene	1	6/05/12 vs. JAX	Billy Hamilton	2	8/02/12 @ TNS	
	Josh Fellhauer	4	6/25/12 @ CHA	Didi Gregorius	1	5/27/12 vs. MIS	Billy Hamilton Billy Hamilton	2	7/28/12 s. HVL	
	Josh Fellhauer	4	6/04/12 vs. JAX	David Vidal	1	5/23/12 vs. MIS	Ryan LaMarre	2	7/13/12 @ CHA 7/06/12 vs. BIR	
	Brodie Greene	4	5/07/12 @ MIS	Josh Fellhauer	1	5/21/12 @ JAX	Ryan LaMarre	2	5/10/12 <b>WIS</b>	
	Henry Rodriguez	4	5/06/12 @ MIS	Didi Gregorius	1	5/14/12 vs. BIR	nyan Lanane	_	3/10/12 @ 1413	
	Joel Guzman	4	4/26/12 @ JAX	Didi Gregorius	1	5/12/12 vs. BIR				
	Henry Rodriguez	4	4/26/12 @ JAX	Ryan LaMarre	1	4/21/12 @ MTG				
	Brodie Greene	4	4/22/12 @ MTG	Ryan LaMarre	1	4/18/12 vs. JAX	Player	CS	Date	
	Didi Gregorius	4	4/18/12 vs. JAX	Cody Puckett	1	4/12/12 @ MOB	Billy Hamilton	2	8/23/12 vs. MTG	
	Didi Gregorius	4	4/12/12 @ MOB	Brodie Greene	1	4/06/12 vs. MTG				
	3									
	Player	2B	Date							
	Beau Mills	2	9/2/12 vs TNS	Player	HR	Date	Player	GDP	Date	
	Brodie Greene	2	8/30/12 vs. TNS	David Vidal	2	8/17/12-2 @ MOB	David Vidal	2	8/01/12 @ TNS	
	Brodie Greene	2	8/07/12 @ HVL	Donald Lutz	2	8/14/12 @ MOB	Chris Berset	2	6/05/12 vs. JAX	
	Josh Fellhauer	2	8/04/12 @ HVL				Ryan LaMarre	2	5/24/12 vs. MIS	
	Beau Mills	2	7/27/12 vs HVL	Player	RBI	Date	Joel Guzman	2	5/01/12 vs. JAX	
	Didi Gregorius	2	7/13/12 vs. MOB	Beau Mills	5	6/24/12 @ CHA	Brodie Greene	2	4/26/12 @ JAX	
	Brodie Greene	2	6/24/12 @ CHA	David Vidal						
	Mark Fleury	2	5/30/12 @ JXN		4	8/22/12 vs. MTG				
	Ryan LaMarre	2	5/19/12 @ JAX	David Vidal	4	8/17/12-2 @ MOB		_		
	Ryan LaMarre	2	4/27/12 @ JAX	Josh Fellhauer	4	7/19/12 @ MOB	Player	E	Date	
	Ryan LaMarre	2	4/23/12 @ MTG	Brodie Greene	4	7/04/12 vs. BIR	Brodie Greene	2	8/10/12 vs. CHA	
	Brodie Greene	2	4/22/12 @ MTG	Didi Gregorius	4	7/03/12 @ JAX	Mark Fleury	2	6/17/12 vs. MOB	
	Henry Rodriguez	2	4/16/12 vs. JAX	Beau Mills	4	6/24/12 @ CHA	Didi Gregorius	2	5/01/12 vs. JXN	
	Cody Puckett	2	4/08/12 vs. MTG	Mike Costanzo	4	4/09/12 vs. MTG	Didi Gregorius	2	4/22/12 @ MTG	

								<b>3</b> ***
Player	IP	Date	Player	HR	Date	Player	BK	Date
Daniel Corcino	8.0	6/29/12 vs. JXN	Kyle Lotzkar	3	7/25/12 vs. HVL	Daniel Corcino	1	7/26/12 vs. HVL
Tony Cingrani	8.0	6/27/12 vs. JXN	J.C. Sulbaran	3	7/05/2012 vs. BIR	Curtis Partch	1	7/26/12 vs. HVL
Daniel Corcino	8.0	6/16/12 vs. MOB	Tim Crabbe	3	7/01/12 @ JAX	J.C. Sulbaran	1	5/17/12 @ JAX
Tony Cingrani	7.0	8/21/12 vs. MTG	Tony Cingrani	3	6/14/12 vs. MOB	J.C. Sulbaran	1	4/29/12 @ JAX
Wirfin Obispo	7.0	8/07/12 @ HVL	Wirfin Obispo	2	8/30/12 vs. TNS			
Tony Cingrani	7.0	7/13/12 @ CHA	Justin Freeman	2	8/22/12 vs. MTG			
Kyle Lotzkar	7.0	6/04/12 vs. JAX	Chad Rogers	2	8/14/12 @ MOB			
Tim Crabbe	7.0	5/15/12 vs. BIR	Tony Cingrani	2	7/24/12 vs. HVL			
J.C. Sulbaran	7.0	5/05/12 vs. JXN	Wirfin Obispo	2	7/17/12 vs. JAX			
J.C. Sulbaran	6.2	6/30/12 vs. JXN	Tim Crabbe	2	7/06/12 vs. BIR			
			Daniel Corcino	2	7/04/12 vs. BIR			
			J.C. Sulbaran	2	6/30/12 vs. JXN			
Player	Hits	Date	Kyle Lotzkar	2	6/28/12 vs. JXN			
Mark Serrano	10	7/30/12 @ TNS	J.C. Sulbaran	2	6/10/12 @ BIR			
Curtis Partch	10	4/11/12 @ MOB	J.C. Sulbaran	2	5/29/12 @ JXN			
J.C. Sulbaran	9	5/29/12 @ JXN	Daniel Corcino	2	5/14/12 vs. BIR			
J.C. Sulbaran	9	4/24/12 @ MTG	J.C. Sulbaran	2	4/19/12 vs. JAX			
Tim Crabbe	8	7/11/12 @ CHA	Tim Crabbe	2	4/18/12 vs. JAX	Player	WP	Date
Tim Crabbe	8	6/26/12 vs. JXN	J.C. Sulbaran	2	4/09/12 vs. MTG	Josh Ravin	2	9/03/12 vs. TNS
J.C. Sulbaran	8	6/10/12 @ BIR	Player	НВР	Date	Josh Ravin	2	8/05/12 @ HVL
Tim Gustafson	8	5/23/12 vs. MIS	Kyle Lotzkar	3	7/14/12 vs. JAX	Curtis Partch	2	7/26/12 vs. HVL
Tim Gustafson	8	5/01/12 vs. JXN	J.C. Sulbaran	2	4/19/12 vs. JAX	Kyle Lotzkar	2	7/14/12 vs. JAX
Curtis Partch	8	4/16/12 vs. JAX	Kyle Lotzkar	2	6/04/12 vs. JAX	Tim Crabbe	2	7/11/12 @ CHA
			•	2		Tim Crabbe	2	6/21/12 @ CHA
			Wirfin Obispo Tim Crabbe	2	5.10/12 @ MIS 4/13/12 @ MOB	Drew Hayes	2	5/09/12 @ MIS
	_	_	Tilli Clabbe	۷	4/13/12 @ MOB	Tim Gustafson	2	5/06/12 @ MIS
Player	Runs	Date	Player	ВВ	Date	Curtis Partch	2	4/16/12 vs. JAX
J.C. Sulbaran	7	4/24/12 @ MTG	J.C. Sulbaran	8	6/25/12 @ CHA	Luis Atilano	2	4/16/12 vs. JAX
Curtis Partch	7	4/21/12 @MTG	Kyle Lotzkar	6	7/19/12 @ MOB			
Mark Serrano	6	7/30/12 @ TNS	Tim Crabbe	6	7/01/12 @ JAX			
Tony Cingrani	6	7/24/12 vs. HVL	Daniel Corcino	6	6/24/12 @ CHA			
Daniel Corcino	6	7/20/12 @ MOB	Tim Crabbe	6	6/07/12 @ BIR			
Tim Crabbe	6	7/01/12 @ JAX	Kyle Lotzkar	6	5/25/12 vs. MIS			
Kyle Lotzkar	6	6/28/12 vs. JXN	J.C. Sulbaran	6	5/11/12 vs. BIR			
Daniel Corcino	6	6/01/12 @ JXN	Curtis Partch	6	4/21/12 @ MTG			
Daniel Corcino	6	5/14/12 vs. BIR	Player	so	Date			
Tim Crabbe	6	5/04/12 vs. JXN	Tony Cingrani	15	6/27/12 vs. JXN			
Curtis Partch	6	4/06/12 vs. MTG	J.C. Sulbaran	11	4/19/12 vs. JAX			
			Tony Cingrani	10	8/15/12 @ MOB			
Player	ER	Date	Wirfin Obispo	10	8/02/12 @ TNS			
J.C. Sulbaran	7	4/24/12 @ MTG	J.C. Sulbaran	10	6/05/12 vs. JAX			
Curtis Partch	7	4/21/12 @ MTG	Kyle Lotzkar	10	6/04/12 vs. JAX	Player	GIDP	Date
Mark Serrano	6	7/30/12 @ TNS	Tony Cingrani	9	7/02/12 @ JAX	Chad Rogers	2	8/26/12-2 @ MIS
Tony Cingrani	6	7/24/12 vs. HVL	Daniel Corcino	9	6/16/12 vs. MOB	Daniel Corcino	2	6/29/12 vs. JXN
Tim Crabbe	6	7/01/12 @ JAX	Tony Cingrani	9	6/08/12 @ BIR	Brian Pearl	2	6/26/12 vs. JXN
Kyle Lotzkar	6	6/28/12 vs. JXN	Tim Crabbe	9	6/02/12 vs. JAX	Tim Gustafson	2	5/23/12 vs. MIS
Daniel Corcino	6	5/14/12 vs. BIR	Daniel Corcino	9	5/20/12 @ JAX	Daniel Corcino	2	5/03/12-2 vs. JXN
Tim Crabbe	6	5/04/12 vs. JXN	J.C. Sulbaran	9	5/05/12 vs. JXN	Donnie Joseph	2	5/01/12 vs. JXN
	-	. ,		-		'		



Blue Wahoos

Cincinnati Reds

Southern League

Review

Record Book

# WAHOOS SINGLE-SEASON HITTING RECORDS

WAHOOS	SINGLE-SEASON	PITCHING	RECORDS

Player												
· · · · <b>,</b> - ·	Games	Year	Player	Triples	Year	Player	so	Year	Player	SF	Year	
Ryan LaMarre	133	2012	Didi Gregorius	8	2012	Ryan LaMarre	119	2012	David Vidal	4	2012	
Brodie Greene	124	2012	Bryson Smith	5	2012	David Vidal	90	2012	Bryson Smith	4	2012	
Josh Fellhauer	117	2012	Billy Hamilton	5	2012	Mark Fleury	72	2012	Brodie Greene	4	2012	
David Vidal	97	2012	Ryan LaMarre	3	2012	Brodie Greene	70	2012	Mark Fleury	4	2012	
Didi Gregorius	81	2012	Brodie Greene	3	2012	Josh Fellhauer	54	2012	Didi Gregorius	3	2012	
Andrew Means	76	2012	Josh Fellhauer	2	2012	Didi Gregorius	49	2012	Henry Rodriguez	2	2012	
P.J. Phillips	68	2012	David Vidal	1	2012	P.J. Phillips	47	2012	Yordanys Perez	2	2012	
Yordanys Perez	68	2012	Cody Puckett	1	2012	Joel Guzman	44	2012	Ryan LaMarre	2	2012	
Mark Fleury	68	2012	Yordanys Perez	1	2012	Billy Hamilton	43	2012	Joel Guzman	2	2012	
Joel Guzman	65	2012	Beau Mills	1	2012	Cody Puckett	38	2012	Josh Fellhauer	2	2012	
			Andrew Means	1	2012							
Player	At-Bats	Year	Donald Lutz	1	2012	Player	SB	Year				
Ryan LaMarre	482	2012	Tucker Barnhart	1	2012	Billy Hamilton	51	2012	DI	***	V	
Brodie Greene	435	2012				Ryan LaMarre	30	2012	Player	SAC	Year	
Josh Fellhauer	338	2012				Brodie Greene	12	2012	Didi Gregorius	7	2012	
David Vidal	335	2012	Player	HR	Year	Josh Fellhauer	6	2012	Brodie Greene	7	2012	
Didi Gregorius	316	2012	David Vidal	11	2012	P.J. Phillips	5	2012	David Vidal	6	2012	
Joel Guzman	236	2012	Beau Mills	10	2012	Bryson Smith	4	2012	Mark Fleury	6	2012	
Beau Mills	206	2012	Cody Puckett	7	2012	Andrew Means	4	2012	Ryan LaMarre	4	2012	
Yordanys Perez	187	2012	Joel Guzman	7	2012	Henry Rodriguez	3	2012	Yordanys Perez	3	2012	
Mark Fleury	187	2012	Donald Lutz	5	2012	Didi Gregorius	3	2012	Josh Fellhauer	3	2012	
Billy Hamilton	175	2012	Ryan LaMarre	5	2012	Miguel Rojas	2	2012	P.J. Phillips	2	2012	
			Yordanys Perez	4	2012	Beau Mills	2	2012	Beau Mills	2	2012	
Player (min 150 Al	3) Average	Year	Josh Fellhauer	4	2012				Nine Others At	1	2012	
Josh Fellhauer	.314	2012	Andrew Means	3	2012	Player	cs	Year				
Bryson Smith	.307	2012	Brodie Greene	3	2012	Billy Hamilton	16	2012				
Billy Hamilton	.286	2012	Mike Costanzo	3	2012	Ryan LaMarre	10	2012	Player	НВР	Year	
Didi Gregorius	.278	2012	Plike Costalizo	3	2012	Didi Gregorius	4	2012	Ryan LaMarre	10	2012	
Beau Mills	.272	2012				Brodie Greene	4	2012	Brodie Greene	7	2012	
Ryan LaMarre	.263	2012				Josh Fellhauer	4	2012	Bryson Smith	5	2012	
Joel Guzman	.263	2012	Player	RBI	Year	Miguel Rojas	3	2012	David Vidal	4	2012	
Andrew Means	.244	2012	Brodie Greene	46	2012	Yordanys Perez	3	2012	Didi Gregorius	4	2012	
Brodie Greene	.244	2012	Josh Fellhauer	41	2012	Donald Lutz	3	2012	Beau Mills	3	2012	
David Vidal	.230	2012	David Vidal	39	2012	David Vidal	2	2012	Andrew Means	3	2012	
			Joel Guzman	35	2012	Joel Guzman	2	2012	Donald Lutz	3	2012	
Player	Runs	Year	Ryan LaMarre	32	2012	Player (min 150 AB)	OBP	V	Mark Fleury	3	2012	
Ryan LaMarre	68	2012	Bryson Smith	31	2012	Josh Fellhauer	.409	<b>Year</b> 2012	Yordanys Perez	2	2012	
Josh Fellhauer	50	2012	Beau Mills	31	2012		.406	2012	Josh Fellhauer	2	2012	
Brodie Greene	46	2012	Didi Gregorius	31	2012	Billy Hamilton		2012				
Didi Gregorius	45	2012	Yordanys Perez	29	2012	Ryan LaMarre	.356	2012				
David Vidal	43	2012	Cody Puckett	21	2012	Didi Gregorius	.344	2012				
Billy Hamilton	33					Beau Mills	.343					
		2012				Durran Cmith	222		Diaman	D.D.	Vaar	
Joel Guzman	26	2012 2012				Bryson Smith	.333	2012	Player	DP	Year	
Joel Guzman Mark Fleury						Andrew Means	.330	2012 2012	Joel Guzman	12	2012	
	26	2012				Andrew Means Joel Guzman	.330 .328	2012 2012 2012	Joel Guzman David Vidal	12 11	2012 2012	
Mark Fleury	26 25	2012 2012	Player	ТВ	Year	Andrew Means Joel Guzman Brodie Greene	.330 .328 .319	2012 2012 2012 2012	Joel Guzman David Vidal P.J. Phillips	12 11 10	2012 2012 2012	
Mark Fleury Beau Mills	26 25 21	2012 2012 2012	<b>Player</b> Ryan LaMarre	<b>TB</b> 170	<b>Year</b> 2012	Andrew Means Joel Guzman	.330 .328	2012 2012 2012	Joel Guzman David Vidal P.J. Phillips Miguel Rojas	12 11 10 7	2012 2012 2012 2012	
Mark Fleury Beau Mills Henry Rodriguez Player	26 25 21	2012 2012 2012				Andrew Means Joel Guzman Brodie Greene Mark Fleury	.330 .328 .319 .300	2012 2012 2012 2012 2012	Joel Guzman David Vidal P.J. Phillips Miguel Rojas Brodie Greene	12 11 10 7 7	2012 2012 2012 2012 2012	
Mark Fleury Beau Mills Henry Rodriguez <b>Player</b> Ryan LaMarre	26 25 21 19 <b>Hits</b> 127	2012 2012 2012 2012 <b>Year</b> 2012	Ryan LaMarre	170	2012	Andrew Means Joel Guzman Brodie Greene	.330 .328 .319	2012 2012 2012 2012	Joel Guzman David Vidal P.J. Phillips Miguel Rojas Brodie Greene Josh Fellhauer	12 11 10 7 7 6	2012 2012 2012 2012 2012 2012 2012	
Mark Fleury Beau Mills Henry Rodriguez Player	26 25 21 19	2012 2012 2012 2012 Year	Ryan LaMarre Brodie Greene	170 143	2012 2012	Andrew Means Joel Guzman Brodie Greene Mark Fleury Player (min 150 AB) Beau Mills	.330 .328 .319 .300 <b>SLG</b> .495	2012 2012 2012 2012 2012 2012 <b>Year</b> 2012	Joel Guzman David Vidal P.J. Phillips Miguel Rojas Brodie Greene Josh Fellhauer Henry Rodriguez	12 11 10 7 7 6 5	2012 2012 2012 2012 2012 2012 2012 2012	
Mark Fleury Beau Mills Henry Rodriguez <b>Player</b> Ryan LaMarre	26 25 21 19 <b>Hits</b> 127	2012 2012 2012 2012 <b>Year</b> 2012	Ryan LaMarre Brodie Greene Josh Fellhauer	170 143 142	2012 2012 2012	Andrew Means Joel Guzman Brodie Greene Mark Fleury  Player (min 150 AB) Beau Mills Bryson Smith	.330 .328 .319 .300 <b>SLG</b> .495	2012 2012 2012 2012 2012 2012 <b>Year</b> 2012 2012	Joel Guzman David Vidal P.J. Phillips Miguel Rojas Brodie Greene Josh Fellhauer Henry Rodriguez Andrew Means	12 11 10 7 7 6 5	2012 2012 2012 2012 2012 2012 2012 2012	
Mark Fleury Beau Mills Henry Rodriguez Player Ryan LaMarre Brodie Greene	26 25 21 19 <b>Hits</b> 127 106	2012 2012 2012 2012 <b>Year</b> 2012 2012	Ryan LaMarre Brodie Greene Josh Fellhauer David Vidal	170 143 142 133	2012 2012 2012 2012	Andrew Means Joel Guzman Brodie Greene Mark Fleury  Player (min 150 AB) Beau Mills Bryson Smith Josh Fellhauer	.330 .328 .319 .300 <b>SLG</b> .495 .425	2012 2012 2012 2012 2012 2012 <b>Year</b> 2012 2012 2012	Joel Guzman David Vidal P.J. Phillips Miguel Rojas Brodie Greene Josh Fellhauer Henry Rodriguez Andrew Means Ryan LaMarre	12 11 10 7 7 6 5 5	2012 2012 2012 2012 2012 2012 2012 2012	
Mark Fleury Beau Mills Henry Rodriguez Player Ryan LaMarre Brodie Greene Josh Fellhauer	26 25 21 19 <b>Hits</b> 127 106 106	2012 2012 2012 2012 2012 <b>Year</b> 2012 2012	Ryan LaMarre Brodie Greene Josh Fellhauer David Vidal Didi Gregorius	170 143 142 133 118	2012 2012 2012 2012 2012	Andrew Means Joel Guzman Brodie Greene Mark Fleury  Player (min 150 AB) Beau Mills Bryson Smith Josh Fellhauer David Vidal	.330 .328 .319 .300 <b>SLG</b> .495 .425 .420 .397	2012 2012 2012 2012 2012 <b>Year</b> 2012 2012 2012 2012	Joel Guzman David Vidal P.J. Phillips Miguel Rojas Brodie Greene Josh Fellhauer Henry Rodriguez Andrew Means Ryan LaMarre Tucker Barnhart	12 11 10 7 7 6 5 5 5	2012 2012 2012 2012 2012 2012 2012 2012	
Mark Fleury Beau Mills Henry Rodriguez  Player Ryan LaMarre Brodie Greene Josh Fellhauer Didi Gregorius	26 25 21 19 <b>Hits</b> 127 106 106	2012 2012 2012 2012 <b>Year</b> 2012 2012 2012	Ryan LaMarre Brodie Greene Josh Fellhauer David Vidal Didi Gregorius Beau Mills	170 143 142 133 118 102	2012 2012 2012 2012 2012 2012	Andrew Means Joel Guzman Brodie Greene Mark Fleury  Player (min 150 AB) Beau Mills Bryson Smith Josh Fellhauer David Vidal Joel Guzman	.330 .328 .319 .300 <b>SLG</b> .495 .425 .420 .397 .394	2012 2012 2012 2012 2012 2012 <b>Year</b> 2012 2012 2012 2012 2012	Joel Guzman David Vidal PJ. Phillips Miguel Rojas Brodie Greene Josh Fellhauer Henry Rodriguez Andrew Means Ryan LaMarre Tucker Barnhart Beau Mills	12 11 10 7 7 6 5 5 5 5	2012 2012 2012 2012 2012 2012 2012 2012	
Mark Fleury Beau Mills Henry Rodriguez  Player Ryan LaMarre Brodie Greene Josh Fellhauer Didi Gregorius David Vidal	26 25 21 19 <b>Hits</b> 127 106 106 88 77	2012 2012 2012 2012 <b>Year</b> 2012 2012 2012 2012 2012	Ryan LaMarre Brodie Greene Josh Fellhauer David Vidal Didi Gregorius Beau Mills Joel Guzman	170 143 142 133 118 102 93	2012 2012 2012 2012 2012 2012 2012 2012	Andrew Means Joel Guzman Brodie Greene Mark Fleury  Player (min 150 AB) Beau Mills Bryson Smith Josh Fellhauer David Vidal Joel Guzman Billy Hamilton	.330 .328 .319 .300 <b>SLG</b> .495 .425 .420 .397 .394 .406	2012 2012 2012 2012 2012 2012 2012 2012	Joel Guzman David Vidal P.J. Phillips Miguel Rojas Brodie Greene Josh Fellhauer Henry Rodriguez Andrew Means Ryan LaMarre Tucker Barnhart	12 11 10 7 7 6 5 5 5	2012 2012 2012 2012 2012 2012 2012 2012	
Mark Fleury Beau Mills Henry Rodriguez  Player Ryan LaMarre Brodie Greene Josh Fellhauer Didi Gregorius David Vidal Joel Guzman	26 25 21 19 <b>Hits</b> 127 106 106 88 77	2012 2012 2012 2012 <b>Year</b> 2012 2012 2012 2012 2012 2012	Ryan LaMarre Brodie Greene Josh Fellhauer David Vidal Didi Gregorius Beau Mills Joel Guzman Billy Hamilton	170 143 142 133 118 102 93 67	2012 2012 2012 2012 2012 2012 2012 2012	Andrew Means Joel Guzman Brodie Greene Mark Fleury  Player (min 150 AB) Beau Mills Bryson Smith Josh Fellhauer David Vidal Joel Guzman Billy Hamilton Didi Gregorius	.330 .328 .319 .300 <b>SLG</b> .495 .425 .420 .397 .394 .406	2012 2012 2012 2012 2012 2012 2012 2012	Joel Guzman David Vidal PJ. Phillips Miguel Rojas Brodie Greene Josh Fellhauer Henry Rodriguez Andrew Means Ryan LaMarre Tucker Barnhart Beau Mills	12 11 10 7 7 6 5 5 5 5	2012 2012 2012 2012 2012 2012 2012 2012	
Mark Fleury Beau Mills Henry Rodriguez  Player Ryan LaMarre Brodie Greene Josh Fellhauer Didi Gregorius David Vidal Joel Guzman Beau Mills	26 25 21 19 <b>Hits</b> 127 106 106 88 77 62 56	2012 2012 2012 2012 2012 <b>Year</b> 2012 2012 2012 2012 2012 2012 2012	Ryan LaMarre Brodie Greene Josh Fellhauer David Vidal Didi Gregorius Beau Mills Joel Guzman Billy Hamilton Bryson Smith	170 143 142 133 118 102 93 67 65	2012 2012 2012 2012 2012 2012 2012 2012	Andrew Means Joel Guzman Brodie Greene Mark Fleury  Player (min 150 AB) Beau Mills Bryson Smith Josh Fellhauer David Vidal Joel Guzman Billy Hamilton Didi Gregorius Ryan LaMarre	.330 .328 .319 .300 <b>SLG</b> .495 .425 .420 .397 .394 .406 .373 .353	2012 2012 2012 2012 2012 2012 2012 2012	Joel Guzman David Vidal PJ. Phillips Miguel Rojas Brodie Greene Josh Fellhauer Henry Rodriguez Andrew Means Ryan LaMarre Tucker Barnhart Beau Mills	12 11 10 7 7 6 5 5 5 5	2012 2012 2012 2012 2012 2012 2012 2012	
Mark Fleury Beau Mills Henry Rodriguez  Player Ryan LaMarre Brodie Greene Josh Fellhauer Didi Gregorius David Vidal Joel Guzman Beau Mills Billy Hamilton	26 25 21 19 <b>Hits</b> 127 106 106 88 77 62 56	2012 2012 2012 2012 2012 <b>Year</b> 2012 2012 2012 2012 2012 2012 2012 201	Ryan LaMarre Brodie Greene Josh Fellhauer David Vidal Didi Gregorius Beau Mills Joel Guzman Billy Hamilton Bryson Smith	170 143 142 133 118 102 93 67 65	2012 2012 2012 2012 2012 2012 2012 2012	Andrew Means Joel Guzman Brodie Greene Mark Fleury  Player (min 150 AB) Beau Mills Bryson Smith Josh Fellhauer David Vidal Joel Guzman Billy Hamilton Didi Gregorius Ryan LaMarre Andrew Means	.330 .328 .319 .300 <b>SLG</b> .495 .425 .420 .397 .394 .406 .373 .353 .340	2012 2012 2012 2012 2012 2012 2012 2012	Joel Guzman David Vidal PJ. Phillips Miguel Rojas Brodie Greene Josh Fellhauer Henry Rodriguez Andrew Means Ryan LaMarre Tucker Barnhart Beau Mills	12 11 10 7 7 6 5 5 5 5	2012 2012 2012 2012 2012 2012 2012 2012	
Mark Fleury Beau Mills Henry Rodriguez  Player Ryan LaMarre Brodie Greene Josh Fellhauer Didi Gregorius David Vidal Joel Guzman Beau Mills Billy Hamilton Bryson Smith	26 25 21 19 <b>Hits</b> 127 106 106 88 77 62 56 50	2012 2012 2012 2012 2012 2012 2012 2012	Ryan LaMarre Brodie Greene Josh Fellhauer David Vidal Didi Gregorius Beau Mills Joel Guzman Billy Hamilton Bryson Smith	170 143 142 133 118 102 93 67 65	2012 2012 2012 2012 2012 2012 2012 2012	Andrew Means Joel Guzman Brodie Greene Mark Fleury  Player (min 150 AB) Beau Mills Bryson Smith Josh Fellhauer David Vidal Joel Guzman Billy Hamilton Didi Gregorius Ryan LaMarre	.330 .328 .319 .300 <b>SLG</b> .495 .425 .420 .397 .394 .406 .373 .353	2012 2012 2012 2012 2012 2012 2012 2012	Joel Guzman David Vidal PJ. Phillips Miguel Rojas Brodie Greene Josh Fellhauer Henry Rodriguez Andrew Means Ryan LaMarre Tucker Barnhart Beau Mills	12 11 10 7 7 6 5 5 5 5	2012 2012 2012 2012 2012 2012 2012 2012	
Mark Fleury Beau Mills Henry Rodriguez  Player Ryan LaMarre Brodie Greene Josh Fellhauer Didi Gregorius David Vidal Joel Guzman Beau Mills Billy Hamilton Bryson Smith	26 25 21 19 <b>Hits</b> 127 106 106 88 77 62 56 50	2012 2012 2012 2012 2012 2012 2012 2012	Ryan LaMarre Brodie Greene Josh Fellhauer David Vidal Didi Gregorius Beau Mills Joel Guzman Billy Hamilton Bryson Smith	170 143 142 133 118 102 93 67 65	2012 2012 2012 2012 2012 2012 2012 2012	Andrew Means Joel Guzman Brodie Greene Mark Fleury  Player (min 150 AB) Beau Mills Bryson Smith Josh Fellhauer David Vidal Joel Guzman Billy Hamilton Didi Gregorius Ryan LaMarre Andrew Means	.330 .328 .319 .300 <b>SLG</b> .495 .425 .420 .397 .394 .406 .373 .353 .340	2012 2012 2012 2012 2012 2012 2012 2012	Joel Guzman David Vidal P.J. Phillips Miguel Rojas Brodie Greene Josh Fellhauer Henry Rodriguez Andrew Means Ryan LaMarre Tucker Barnhart Beau Mills Didi Gregorius	12 11 10 7 7 6 5 5 5 5 5 4 4	2012 2012 2012 2012 2012 2012 2012 2012	
Mark Fleury Beau Mills Henry Rodriguez  Player Ryan LaMarre Brodie Greene Josh Fellhauer Didi Gregorius David Vidal Joel Guzman Beau Mills Billy Hamilton Bryson Smith Henry Rodriguez	26 25 21 19 <b>Hits</b> 127 106 106 88 77 62 56 50 47	2012 2012 2012 2012 2012 2012 2012 2012	Ryan LaMarre Brodie Greene Josh Fellhauer David Vidal Didi Gregorius Beau Mills Joel Guzman Billy Hamilton Bryson Smith Yordanys Perez	170 143 142 133 118 102 93 67 65 63	2012 2012 2012 2012 2012 2012 2012 2012	Andrew Means Joel Guzman Brodie Greene Mark Fleury  Player (min 150 AB) Beau Mills Bryson Smith Josh Fellhauer David Vidal Joel Guzman Billy Hamilton Didi Gregorius Ryan LaMarre Andrew Means Yordanys Perez	.330 .328 .319 .300 <b>SLG</b> .495 .425 .420 .397 .394 .406 .373 .353 .340 .337	2012 2012 2012 2012 2012 2012 2012 2012	Joel Guzman David Vidal P.J. Phillips Miguel Rojas Brodie Greene Josh Fellhauer Henry Rodriguez Andrew Means Ryane LMarre Tucker Barnhart Beau Mills Didi Gregorius	12 11 10 7 7 6 5 5 5 5 5 4 4	2012 2012 2012 2012 2012 2012 2012 2012	
Mark Fleury Beau Mills Henry Rodriguez  Player Ryan LaMarre Brodie Greene Josh Fellhauer Didi Gregorius David Vidal Joel Guzman Beau Mills Billy Hamilton Bryson Smith Henry Rodriguez	26 25 21 19  Hits 127 106 106 88 77 62 56 50 47 46	2012 2012 2012 2012 2012 2012 2012 2012	Ryan LaMarre Brodie Greene Josh Fellhauer David Vidal Didi Gregorius Beau Mills Joel Guzman Billy Hamilton Bryson Smith Yordanys Perez	170 143 142 133 118 102 93 67 65 63	2012 2012 2012 2012 2012 2012 2012 2012	Andrew Means Joel Guzman Brodie Greene Mark Fleury  Player (min 150 AB) Beau Mills Bryson Smith Josh Fellhauer David Vidal Joel Guzman Billy Hamilton Didi Gregorius Ryan LaMarre Andrew Means Yordanys Perez	.330 .328 .319 .300 <b>SLG</b> .495 .425 .420 .397 .394 .406 .373 .353 .340 .337	2012 2012 2012 2012 2012 2012 2012 2012	Joel Guzman David Vidal P.J. Phillips Miguel Rojas Brodie Greene Josh Fellhauer Henry Rodriguez Andrew Means Ryan LaMarre Tucker Barnhart Beau Mills Didi Gregorius	12 11 10 7 7 6 5 5 5 5 5 4 4	2012 2012 2012 2012 2012 2012 2012 2012	
Mark Fleury Beau Mills Henry Rodriguez  Player Ryan LaMarre Brodie Greene Josh Fellhauer Didi Gregorius David Vidal Joel Guzman Beau Mills Billy Hamilton Bryson Smith Henry Rodriguez  Player Ryan LaMarre	26 25 21 19  Hits 127 106 106 88 77 62 56 50 47 46  Doubles	2012 2012 2012 2012 2012 2012 2012 2012	Ryan LaMarre Brodie Greene Josh Fellhauer David Vidal Didi Gregorius Beau Mills Joel Guzman Billy Hamilton Bryson Smith Yordanys Perez	170 143 142 133 118 102 93 67 65 63	2012 2012 2012 2012 2012 2012 2012 2012	Andrew Means Joel Guzman Brodie Greene Mark Fleury  Player (min 150 AB) Beau Mills Bryson Smith Josh Fellhauer David Vidal Joel Guzman Billy Hamilton Didi Gregorius Ryan LaMarre Andrew Means Yordanys Perez  Player (min 150 AB) Beau Mills	.330 .328 .319 .300 <b>SLG</b> .495 .425 .420 .397 .394 .406 .373 .353 .340 .337 <b>OPS</b>	2012 2012 2012 2012 2012 2012 2012 2012	Joel Guzman David Vidal P.J. Phillips Miguel Rojas Brodie Greene Josh Fellhauer Henry Rodriguez Andrew Means Ryan LaMarre Tucker Barnhart Beau Mills Didi Gregorius Player Didi Gregorius Brodie Greene	12 11 10 7 7 6 5 5 5 5 5 4 4 4	2012 2012 2012 2012 2012 2012 2012 2012	
Mark Fleury Beau Mills Henry Rodriguez  Player Ryan LaMarre Brodie Greene Josh Fellhauer Didi Gregorius David Vidal Joel Guzman Beau Mills Billy Hamilton Bryson Smith Henry Rodriguez  Player Ryan LaMarre Brodie Greene	26 25 21 19 Hits 127 106 106 88 77 62 56 50 47 46  Doubles 22	2012 2012 2012 2012 2012 2012 2012 2012	Ryan LaMarre Brodie Greene Josh Fellhauer David Vidal Didi Gregorius Beau Mills Joel Guzman Billy Hamilton Bryson Smith Yordanys Perez	170 143 142 133 118 102 93 67 65 63 Walks 60 54	2012 2012 2012 2012 2012 2012 2012 2012	Andrew Means Joel Guzman Brodie Greene Mark Fleury  Player (min 150 AB) Beau Mills Bryson Smith Josh Fellhauer David Vidal Joel Guzman Billy Hamilton Didi Gregorius Ryan LaMarre Andrew Means Yordanys Perez  Player (min 150 AB) Beau Mills Josh Fellhauer	.330 .328 .319 .300 <b>SLG</b> .495 .425 .420 .397 .394 .406 .373 .353 .340 .337 <b>OPS</b> .839 .829	2012 2012 2012 2012 2012 2012 2012 2012	Joel Guzman David Vidal P.J. Phillips Miguel Rojas Brodie Greene Josh Fellhauer Henry Rodriguez Andrew Means Ryan LaMarre Tucker Barnhart Beau Mills Didi Gregorius  Player Didi Gregorius Brodie Greene Mark Fleury	12 11 10 7 7 6 5 5 5 5 5 4 4 4	2012 2012 2012 2012 2012 2012 2012 2012	
Mark Fleury Beau Mills Henry Rodriguez  Player Ryan LaMarre Brodie Greene Josh Fellhauer Didi Gregorius David Vidal Joel Guzman Beau Mills Billy Hamilton Bryson Smith Henry Rodriguez  Player Ryan LaMarre Brodie Greene David Vidal	26 25 21 19  Hits 127 106 106 88 77 62 56 50 47 46  Doubles 22 22 21	2012 2012 2012 2012 2012 2012 2012 2012	Ryan LaMarre Brodie Greene Josh Fellhauer David Vidal Didi Gregorius Beau Mills Joel Guzman Billy Hamilton Bryson Smith Yordanys Perez  Player Ryan LaMarre Josh Fellhauer Brodie Greene	170 143 142 133 118 102 93 67 65 63  Walks 60 54 43	2012 2012 2012 2012 2012 2012 2012 2012	Andrew Means Joel Guzman Brodie Greene Mark Fleury  Player (min 150 AB) Beau Mills Bryson Smith Josh Fellhauer David Vidal Joel Guzman Billy Hamilton Didi Gregorius Ryan LaMarre Andrew Means Yordanys Perez  Player (min 150 AB) Beau Mills Josh Fellhauer Billy Hamilton	.330 .328 .319 .300 <b>SLG</b> .495 .425 .420 .397 .394 .406 .373 .353 .340 .337 <b>OPS</b> .839 .829	2012 2012 2012 2012 2012 2012 2012 2012	Joel Guzman David Vidal P.J. Phillips Miguel Rojas Brodie Greene Josh Fellhauer Henry Rodriguez Andrew Means Ryan LaMarre Tucker Barnhart Beau Mills Didi Gregorius  Player Didi Gregorius Brodie Greene Mark Fleury Billy Hamilton	12 11 10 7 7 6 5 5 5 5 5 4 4 4	2012 2012 2012 2012 2012 2012 2012 2012	
Mark Fleury Beau Mills Henry Rodriguez  Player Ryan LaMarre Brodie Greene Josh Fellhauer Didi Gregorius David Vidal Joel Guzman Beau Mills Billy Hamilton Bryson Smith Henry Rodriguez  Player Ryan LaMarre Brodie Greene David Vidal Josh Fellhauer	26 25 21 19  Hits 127 106 106 88 77 62 56 50 47 46  Doubles 22 22 21 20	2012 2012 2012 2012 2012 2012 2012 2012	Ryan LaMarre Brodie Greene Josh Fellhauer David Vidal Didi Gregorius Beau Mills Joel Guzman Billy Hamilton Bryson Smith Yordanys Perez  Player Ryan LaMarre Josh Fellhauer Brodie Greene Billy Hamilton	170 143 142 133 118 102 93 67 65 63  Walks 60 54 43 36	2012 2012 2012 2012 2012 2012 2012 2012	Andrew Means Joel Guzman Brodie Greene Mark Fleury  Player (min 150 AB) Beau Mills Bryson Smith Josh Fellhauer David Vidal Joel Guzman Billy Hamilton Didi Gregorius Ryan LalMarre Andrew Means Yordanys Perez  Player (min 150 AB) Beau Mills Josh Fellhauer Billy Hamilton Bryson Smith	.330 .328 .319 .300 <b>SLG</b> .495 .425 .420 .397 .394 .406 .373 .353 .340 .337 <b>OPS</b> .839 .829 .789	2012 2012 2012 2012 2012 2012 2012 2012	Joel Guzman David Vidal P.J. Phillips Miguel Rojas Brodie Greene Josh Fellhauer Henry Rodriguez Andrew Means Ryan LaMarre Tucker Barnhart Beau Mills Didi Gregorius  Player Didi Gregorius Brodie Greene Mark Fleury Billy Hamilton Ryan LaMarre	12 11 10 7 7 6 5 5 5 5 5 4 4 4 <b>Errors</b> 14 12 6 5	2012 2012 2012 2012 2012 2012 2012 2012	
Mark Fleury Beau Mills Henry Rodriguez  Player Ryan LaMarre Brodie Greene Josh Fellhauer Didi Gregorius David Vidal Joel Guzman Beau Mills Billy Hamilton Bryson Smith Henry Rodriguez  Player Ryan LaMarre Brodie Greene David Vidal Josh Fellhauer Beau Mills	26 25 21 19  Hits 127 106 106 88 77 62 56 50 47 46  Doubles 22 21 20 14	2012 2012 2012 2012 2012 2012 2012 2012	Ryan LaMarre Brodie Greene Josh Fellhauer David Vidal Didi Gregorius Beau Mills Joel Guzman Billy Hamilton Bryson Smith Yordanys Perez  Player Ryan LaMarre Josh Fellhauer Brodie Greene Billy Hamilton Mark Fleury	170 143 142 133 118 102 93 67 65 63  Walks 60 54 43 36 36	2012 2012 2012 2012 2012 2012 2012 2012	Andrew Means Joel Guzman Brodie Greene Mark Fleury  Player (min 150 AB) Beau Mills Bryson Smith Josh Fellhauer David Vidal Joel Guzman Billy Hamilton Didi Gregorius Ryan LaMarre Andrew Means Yordanys Perez  Player (min 150 AB) Beau Mills Josh Fellhauer Billy Hamilton Bryson Smith Joel Guzman	.330 .328 .319 .300 <b>SLG</b> .495 .425 .420 .397 .394 .406 .373 .353 .340 .337 <b>OPS</b> .839 .829 .789	2012 2012 2012 2012 2012 2012 2012 2012	Joel Guzman David Vidal P.J. Phillips Miguel Rojas Brodie Greene Josh Fellhauer Henry Rodriguez Andrew Means Ryan LaMarre Tucker Barnhart Beau Mills Didi Gregorius  Player Didi Gregorius Brodie Greene Mark Fleury Billy Hamilton Ryan LaMarre Miguel Rojas	12 11 10 7 7 6 5 5 5 5 4 4 4 <b>Errors</b> 14 12 12 6 5 4	2012 2012 2012 2012 2012 2012 2012 2012	
Mark Fleury Beau Mills Henry Rodriguez  Player Ryan LaMarre Brodie Greene Josh Fellhauer Didi Gregorius David Vidal Joel Guzman Beau Mills Billy Hamilton Bryson Smith Henry Rodriguez  Player Ryan LaMarre Brodie Greene David Vidal Josh Fellhauer Beau Mills Didi Gregorius	26 25 21 19  Hits 127 106 106 88 77 62 56 50 47 46  Doubles 22 21 20 14 11	2012 2012 2012 2012 2012 2012 2012 2012	Ryan LaMarre Brodie Greene Josh Fellhauer David Vidal Didi Gregorius Beau Mills Joel Guzman Billy Hamilton Bryson Smith Yordanys Perez  Player Ryan LaMarre Josh Fellhauer Brodie Greene Billy Hamilton Mark Fleury Didi Gregorius	170 143 142 133 118 102 93 67 65 63  Walks 60 54 43 36 36 29	2012 2012 2012 2012 2012 2012 2012 2012	Andrew Means Joel Guzman Brodie Greene Mark Fleury  Player (min 150 AB) Beau Mills Bryson Smith Josh Fellhauer David Vidal Joel Guzman Billy Hamilton Didi Gregorius Ryan LaMarre Andrew Means Yordanys Perez  Player (min 150 AB) Beau Mills Josh Fellhauer Billy Hamilton Bryson Smith Joel Guzman Didi Gregorius	.330 .328 .319 .300 <b>SLG</b> .495 .425 .420 .397 .394 .406 .373 .353 .340 .337 <b>OPS</b> .839 .829 .789 .758	2012 2012 2012 2012 2012 2012 2012 2012	Joel Guzman David Vidal P.J. Phillips Miguel Rojas Brodie Greene Josh Fellhauer Henry Rodriguez Andrew Means Ryan LaMarre Tucker Barnhart Beau Mills Didi Gregorius  Player Didi Gregorius Brodie Greene Mark Fleury Billy Hamilton Ryan LaMarre Miguel Rojas Joel Guzman	12 11 10 7 7 6 5 5 5 5 4 4 4 <b>Errors</b> 14 12 6 5 4 4	2012 2012 2012 2012 2012 2012 2012 2012	
Mark Fleury Beau Mills Henry Rodriguez  Player Ryan LaMarre Brodie Greene Josh Fellhauer Didi Gregorius David Vidal Joel Guzman Beau Mills Billy Hamilton Bryson Smith Henry Rodriguez  Player Ryan LaMarre Brodie Greene David Vidal Josh Fellhauer Beau Mills Didi Gregorius Joel Guzman	26 25 21 19  Hits 127 106 106 88 77 62 56 50 47 46  Doubles 22 21 20 14 11 10	2012 2012 2012 2012 2012 2012 2012 2012	Ryan LaMarre Brodie Greene Josh Fellhauer David Vidal Didi Gregorius Beau Mills Joel Guzman Billy Hamilton Bryson Smith Yordanys Perez  Player Ryan LaMarre Josh Fellhauer Brodie Greene Billy Hamilton Mark Fleury Didi Gregorius David Vidal	170 143 142 133 118 102 93 67 65 63  Walks 60 54 43 36 36 29 28	2012 2012 2012 2012 2012 2012 2012 2012	Andrew Means Joel Guzman Brodie Greene Mark Fleury  Player (min 150 AB) Beau Mills Bryson Smith Josh Fellhauer David Vidal Joel Guzman Billy Hamilton Didi Gregorius Ryan LaMarre Andrew Means Yordanys Perez  Player (min 150 AB) Beau Mills Josh Fellhauer Billy Hamilton Bryson Smith Joel Guzman Didi Gregorius Ryan LaMarre	.330 .328 .319 .300 <b>SLG</b> .495 .425 .420 .397 .394 .406 .373 .353 .340 .337 <b>OPS</b> .839 .789 .758 .722 .717	2012 2012 2012 2012 2012 2012 2012 2012	Joel Guzman David Vidal P.J. Phillips Miguel Rojas Brodie Greene Josh Fellhauer Henry Rodriguez Andrew Means Ryan LaMarre Tucker Barnhart Beau Mills Didi Gregorius Brodie Greene Mark Fleury Billy Hamilton Ryan LaMarre Miguel Rojas Joel Guzman Tucker Barnhart	12 11 10 7 7 6 5 5 5 5 4 4 4 <b>Errors</b> 14 12 12 6 5 4 4	2012 2012 2012 2012 2012 2012 2012 2012	
Mark Fleury Beau Mills Henry Rodriguez  Player Ryan LaMarre Brodie Greene Josh Fellhauer Didi Gregorius David Vidal Joel Guzman Beau Mills Billy Hamilton Bryson Smith Henry Rodriguez  Player Ryan LaMarre Brodie Greene David Vidal Josh Fellhauer Beau Mills Didi Gregorius Joel Guzman Mark Fleury	26 25 21 19  Hits 127 106 106 88 77 62 56 50 47 46  Doubles 22 21 20 14 11 10 10	2012 2012 2012 2012 2012 2012 2012 2012	Ryan LaMarre Brodie Greene Josh Fellhauer David Vidal Didi Gregorius Beau Mills Joel Guzman Billy Hamilton Bryson Smith Yordanys Perez  Player Ryan LaMarre Josh Fellhauer Brodie Greene Billy Hamilton Mark Fleury Didi Gregorius David Vidal Joel Guzman	170 143 142 133 118 102 93 67 65 63  Walks 60 54 43 36 29 28 24	2012 2012 2012 2012 2012 2012 2012 2012	Andrew Means Joel Guzman Brodie Greene Mark Fleury  Player (min 150 AB) Beau Mills Bryson Smith Josh Fellhauer David Vidal Joel Guzman Billy Hamilton Didi Gregorius Ryan LaMarre Andrew Means Yordanys Perez  Player (min 150 AB) Beau Mills Josh Fellhauer Billy Hamilton Bryson Smith Joel Guzman Didi Gregorius Ryan LaMarre David Vidal	.330 .328 .319 .300 <b>SLG</b> .495 .425 .420 .397 .394 .406 .373 .353 .340 .337 <b>OPS</b> .839 .829 .789 .758 .722 .717	2012 2012 2012 2012 2012 2012 2012 2012	Joel Guzman David Vidal P.J. Phillips Miguel Rojas Brodie Greene Josh Fellhauer Henry Rodriguez Andrew Means Ryan LaMarre Tucker Barnhart Beau Mills Didi Gregorius  Player Didi Gregorius Brodie Greene Mark Fleury Billy Hamilton Ryan LaMarre Miguel Rojas Joel Guzman Tucker Barnhart David Vidal	12 11 10 7 6 5 5 5 5 5 4 4 4 <b>Errors</b> 14 12 6 5 4 4 4	2012 2012 2012 2012 2012 2012 2012 2012	

											<b>1</b> 1 1 1 1 1 1 1 1 1 1 1 1 1 1 1 1 1 1
Player	Wins	Year	Player	CG	Year	Player	HR	Year	Player	WP	Year
Daniel Corcino	8	2012	Tony Cingrani	1	2012	J.C. Sulbaran	17	2012	Daniel Corcino	11	2012
Curtis Partch	7	2012				Kyle Lotzkar	12	2012	Curtis Partch	7	2012
Mark Serrano	7	2012	Player	SHO	Year	Mark Serrano	11	2012	Kyle Lotzkar	6	2012
J.C. Sulbaran	7	2012	None			Daniel Corcino	9	2012	Tim Crabbe	6	2012
Tony Cingrani	5	2012				Tim Crabbe	9	2012	Drew Hayes	6	2012
Wirfin Obispo	5	2012	Player	Saves	Year	Wirfin Obispo	8	2012	J.C. Sulbaran	5	2012
Justin Freeman	4	2012	Justin Freeman	16	2012	Curtis Partch	7	2012	Mark Serrano	5	2012
Donnie Joseph	4	2012	Donnie Joseph	13	2012	Justin Freeman	7	2012	Josh Ravin	5	2012
Kyle Lotzkar	4	2012	Curtis Partch	6	2012	Tony Cingrani	7	2012	Wirfin Obispo	4	2012
Tim Crabbe	3	2012	Chris Manno	2	2012	Chris Manno	5	2012	Chris Manno	4	2012
Chad Rogers	3	2012	Drew Hayes	1	2012				Wilkin De La Rosa	4	2012
Player	Loses	Year	Wilkin De La Rosa	1	2012				Clayton Tanner	4	2012
Daniel Corcino	8	2012	Clayton Tanner	1	2012						
J.C. Sulbaran	7	2012				Player	НВ	Year			
Justin Freeman	7	2012	Player	Innings	Year	Kyle Lotzkar	10	2012	Player (min 50 IP)	WHIP	Year
Kyle Lotzkar	6	2012	Daniel Corcino	143.1	2012	Mark Serrano	9	2012	Wirfin Obispo	0.91	2012
Tim Crabbe	6	2012	J.C. Sulbaran	104.2	2012	Wirfin Obispo	8	2012	Justin Freeman	0.96	2012
Curtis Partch	4	2012	Mark Serrano	93.1	2012	J.C. Sulbaran	6	2012	Tony Cingrani	1.10	2012
Mark Serrano	4	2012	Tony Cingrani	89.1	2012	Daniel Corcino	6	2012	Daniel Corcino	1.23	2012
Tony Cingrani	3	2012	Tim Crabbe	86.1	2012	Curtis Partch	4	2012	Mark Serrano	1.29	2012
Drew Hayes	3	2012	Kyle Lotzkar	86.1	2012	Chris Manno	4	2012	Drew Hayes Chris Manno	1.44 1.46	2012
Brian Pearl	3	2012	Wirfin Obispo	76.2	2012	Tim Crabbe	3	2012	J.C. Sulbaran	1.48	2012
Josh Ravin	3	2012	Curtis Partch	70.1	2012	Clayton Tanner	3	2012	Kyle Lotzkar	1.51	2012
Clayton Tanner	3	2012	Justin Freeman	68	2012	Drew Hayes	2	2012	Curtis Partch	1.54	2012
Player (min 15 GS)	ERA	Year	Drew Hayes	63.1	2012	Wilkin De La Rosa	2	2012	curtis rurtar	1.51	LUIL
Tony Cingrani	2.12	2012									
Daniel Corcino	3.01	2012	Player	Hits	Year				Player (min 50 IP)	Avg	Year
J.C. Sulbaran	4.04	2012	Daniel Corcino	111	2012				Wirfin Obispo	.163	2012
Tim Crabbe	4.90	2012	J.C. Sulbaran	101	2012	Player	Walks	Year	Tony Cingrani	.192	2012
Kyle Lotzkar	5.21	2012	Mark Serrano	90	2012	Tim Crabbe	66	2012	Justin Freeman	.198	2012
			Tim Crabbe	81	2012	Daniel Corcino	65	2012	Daniel Corcino	.216	2012
Player (min 30 app)	ERA	Year	Kyle Lotzkar Curtis Partch	77 75	2012	J.C. Sulbaran	54	2012	Drew Hayes	.235	2012
Wilkin De La Rosa	2.49	2012	Tony Cingrani	59	2012	Kyle Lotzkar	53	2012	Kyle Lotzkar	.238	2012
Justin Freeman	2.91	2012	Drew Hayes	53	2012	Tony Cingrani	39	2012	Mark Serrano	.251	2012
Drew Hayes	3.41	2012	Chris Manno	51	2012	Drew Hayes	38	2012	Tim Crabbe	.252	2012
Chris Manno	3.78	2012	Justin Freeman	49	2012	Curtis Partch	33	2012	J.C. Sulbaran	.261	2012
Mark Serrano	3.95	2012 2012				Mark Serrano	30	2012	Chris Manno	.266	2012
Clayton Tanner Curtis Partch	4.08 4.73	2012		_		Wirfin Obispo	28	2012			
curus Faricii	4./3	2012	Player	Runs	Year	Wilkin De La Rosa	27	2012			
Player	Games	Year	Daniel Corcino	61	2012				Player	GF	Year
Justin Freeman	57	2012	Kyle Lotzkar	56	2012				Justin Freeman	29	2012
Drew Hayes	56	2012	J.C. Sulbaran	49	2012				Donnie Joseph	20	2012
Chris Manno	50	2012	Tim Crabbe	49 43	2012				Chris Manno	19	2012
Wilkin De La Rosa	46	2012	Mark Serrano Curtis Partch	38	2012	Player	SO	Year	Curtis Partch	17	2012
Curtis Partch	45	2012	Tim Gustafson	29	2012	Daniel Corcino	126	2012	Mark Serrano	11	2012
Mark Serrano	41	2012	Chris Manno	26	2012	J.C. Sulbaran	111	2012	Wilkin De La Rosa	9	2012
Clayton Tanner	30	2012	Tony Cingrani	24	2012	Tony Cingrani	101	2012	Drew Hayes	8 7	2012
Donnie Joseph	26	2012	Drew Hayes	24	2012	Kyle Lotzkar	96	2012	Wirfin Obispo Clayton Tanner	6	2012 2012
Daniel Corcino	26	2012	,			Mark Serrano	95	2012	Josh Ravin	3	2012
Wirfin Obispo	25	2012				Tim Crabbe	93	2012	JOSH NAVIII	,	LUIL
Player	Starts	Year	Player	ER	Year	Wirfin Obispo	77	2012			
Daniel Corcino	26	2012	Kyle Lotzkar	50	2012	Justin Freeman	68	2012	Player	HLD	Year
J.C. Sulbaran	19	2012	Daniel Corcino	48	2012	Drew Hayes	64	2012	Drew Hayes	11	2012
Tim Crabbe	18	2012	J.C. Sulbaran	47	2012	Curtis Partch	64	2012	Curtis Partch	8	2012
Kyle Lotzkar	17	2012	Tim Crabbe	41	2012				Wilkin De La Rosa	7	2012
Tony Cingrani	15	2012	Mark Serrano	37	2012				Clayton Tanner	7	2012
Wirfin Obispo	10	2012	Curtis Partch	37	2012				Josh Ravin	6	2012
Mark Serrano	9	2012	Tim Gustafson	25	2012	Player	BK	Year	Justin Freeman	5	2012
Tim Gustafson	7	2012	Drew Hayes	24	2012	J.C. Sulbaran	2	2012	Chris Manno	4	2012
Chad Rogers	6	2012	Justin Freeman	22	2012	Daniel Corcino	1	2012	Brian Pearl	3	2012
Pedro Villarreal	6	2012	Chris Manno	21	2012	Curtis Partch	1	2012	Mark Serrano	2	2012
					Bold = Lea	gue Leader					

Blue Wahoos

Bold = League Leader



Blue Wahoos

Cincinnati Reds

Southern League

Review

Record Book

**Grand Slam** 

# **BLUE WAHOOS FIRSTS**

# LAST TIME IT HAPPENED

FEAT	BLUE WAHOOS
First Game	April 5, 2012 vs. Montgomery Biscuits, 3-1 win (5,038
First Pitch	From Pedro Villarreal at approximately 7:02 p.m., foul bal
First Batter	CF Ryan LaMarre
Winning Pitcher	RHP Justin Freeman (1.2 IP, 1 SO)
Losing Pitcher	
•	

Losing i itchei	
Save	LHP Donnie Joseph on April 5, 2012 (0.2 IP, 2 SO
Hit	1B, Didi Gregorius, 1st inning, 4/5/12,
	off MTG Shane Dyer

Run	Ryan LaMarre, 1st inning, 4/5/12 on a SAC fly
Double	Brodie Greene, 7th inning, 4/5/12 off
	MTC Frank Dallas Cantas

	MIGH	ranı	k be ro	os Sa	antos	5			
Triple	Brodie	Gr	eene, 2	2nd	Innin	ig, 4/6	/12 off	MTG Alex	Colome
		_			-			_	

p.c	Broate arcone, Lina mining, 17 of 12 on 1110
Home Run	Henry Rodriguez (2-R), 8th Inn, 4/5/12,
	off MTG Frank De Los Santos

off Mild Frank De Los Santos
Mike Costanzo, 3rd inning 4/9/12,
off MTG Jacob Thompson

RBI	Henry Rodriguez, 1st Inn, SAC fly off MTG Shane Dyer
Putout	Groundout by Hak-lu Lee from Henry Rodriguez

		-	
to	Mike	Costanzo	(5-3)

Error	
Stolen Base	Ryan LaMarre, 4/5/12, 1st inning off

Kyan LaMa	rre, 4/5/12,	1st inning off
MTG Shane	Dver/Mark T	homas

Mike Costanzo, 4/5/12, 2nd inning by Shane Dyer Strikeout

Walk Joel Guzman, 4/5/12, 4th inning off Shane Dyer

Walk-Off Hit Brian Peacock, 4/7/12, RBI 1B, 9th inning vs MTG Series Sweep (Four Games) at Birmingham, 6/7-10 No-Hitter 6/16/12 vs. MOB, Daniel Corcino/Wilkin De La Rosa

#### **OPPONENTS**

Montgomery INF Hak-Ju Lee

Montgomery P Frank De Los Santos, 4/5/12

MTG Cole Figueroa, 1st inning, 4/5/12, off Pedro Villarreal

Cole Figueroa, 1st inning, 4/5/12, off Pedro Villarreal

Cole Figueroa, 3rd inning, 4/6/12, off Curtis Partch

MTG Hak-Ju Lee, 1st inning, 4/5/12

MTG Tyler Bortnick by Pedro Villarreal, 1st inning,

4/5/12	
MTG Mark Thomas, 2nd inning, 4/5/12,	
off Pedro Villarreal	

FEAT	BLUE WAHOOS
INDIVIDUAL	
2 HR Game	David Vidal - 8/17/12 @ MOB (GAME 2) (2)
3 HR Game	
Grand Slam	Mike Costanzo - 4/09/12 vs. MTG
Lead-off Game With a HR	
Back-to-Back HR	Cody Puckett & David VIdal - 5/13 vs. BIR
Inside-The-Park HR	Billy Hamilton - 7/15/12 vs. JAX
4-Hit Game	Donald Lutz - 8/14/12 @ MOB (4)
5-Hit Game	
Walk-Off Hit	Bryson Smith RBI 1B, 9th Inn 9/01/12 vs. TNS
Walk-Off HR	
3-Doubles, Game	
5 RBI, Game	Beau Mills - 6/25/12 @ CHA
6 RBI, Game	
4+ Stolen Bases, Game	Billy Hamilton - 8/27/12 @ MIS (4)
10+ Strikeouts, Game	Tony Cingrani - 8/15/12 @ MOB (10)
TEAM	
No-Hitter	6/16/12 vs. MOB (Corcino/De La Rosa)
1-Hitter	
15+ Strikeouts, Game	6/27/12 vs. JXN (15)
Shutout (Home), 9 Inn.	8/23/12 vs. MTG (6-0)
Shutout (Away), 9 Inn.	7/22/12 @ MOB (1-0)
Shutout (Home), 7 Inn.	5/03/12 vs. JXN (1-0), GAME 2
Shutout (Away), 7 Inn.	
10+ Runs	8/17/12 @ MOB (10)
15+ Runs	
15+ Hits	8/14/12 @ MOB (15)
20+ Hits	
15+ Innings	9/02/12 vs. Tennessee (15)

9/02/12 vs. Tennessee (4:48)

4+ Hours

v	Г	v	N	5	V	9	

Alfredo Marte - 8/17/12 @ MOB

Dan Kaczrowski & Bobby Borchering - 7/08/12 vs. MOB

Nate Tenbrink - 6/26/12 vs. JXN Derek Dietrich/Ryan Garko - 08/22/12 vs. MTG, 9th Inn.

Nate Tenbrink - 6/26/12 vs. JXN Paul Gran - 4/16/12 vs. JAX

Hunter Morris 3-R HR, 11th Inn. - 8/04/12 @ HVL Hunter Morris 3-R HR, 11th Inn. - 8/04/12 @ HVL

Shawn Bowman - 6/2/12 @ JAX) Cole Figueroa - 4/06/12 vs. MTG Marc Krauss - 7/08/12 vs. MOB

Trevor Bauer - 4/10/12 @ MOB (11)

5/14/12 vs. BIR (15) 8/31/12 vs. TNS (5-0) 6/28/12 @ JXN (6-0)

8/26/12 @ MIS (1-0) GAME 2 7/08/12 vs. MOB (20) 7/08/12 vs. MOB (20) 7/08/12 vs. MOB (18)

Pensacola Blue Wahoos' Ope	ening Day Lineup	Montgomery Biscuits' Ope	ning Day Lineup
Ryan LaMarre	CF	Hak-Ju Lee	SS
Didi Gregorius	SS	Tyler Bortnick	2B
Henry Rodriguez	3B	Cole Figueroa	3B
Joel Guzman	DH	Henry Wrigley	LF
Mike Costanzo	1B	Brad Coon	CF
Brodie Greene	2B	Mark Thomas	C
Mark Fleury	C	Kyeong Kang	DH
Cody Puckett	LF	Michael Sheridan	1B
Josh Fellhauer	RF	Hector Velasquez	RF
Pedro Villarreal	SP	Shane Dyer	SP

Manager: Jim Riggleman Manager: Billy Gardner, Jr. Pitching Coach: Tom Brown Pitching Coach: R.C. Lichtenstein Hitting Coach: Tony Jaramillo Hitting Coach: Ozzie Timmons

BLUEWAHOOS



74

Cincinnati Reds

Southern League

Review

Record Book

#### Hitting Streaks (Overall)

GAME STREAKS

Henry Rodriguez	16	4/22-Pres
Ryan LaMarre	11	4/18-28
Brian Peacock	10	4/25-6/26
Didi Gregorius	10	4/12-23
Didi Gregorius	9	5/27-6/6
Beau Mills	8	7/14-24
David VIdal	8	7/4-13
Didi Gregorius	8	6/30-7/7
Beau Mills	7	8/17-23
Beau Mills	7	8/1-7
Josh Fellhauer	7	7/31-8/6
Ryan LaMarre	7	7/17-25
Ryan LaMarre	7	6/3-6/9
Mike Costanzo	7	4/9-Pres
Josh Fellhauer	7	4/8-21

# On-Base Streaks (Overall)

	•	•
Beau Mills	30	6/23-7/27
Henry Rodriguez	18	4/20-Pres
Billy Hamilton	17	8/8-8/26
Billy Hamilton	17	7/11-30
Cody Puckett	15	4/7-28
Ryan LaMarre	14	6/1-16
Didi Gregorius	14	5/21-6/6
Ryan LaMarre	14	5/1-15
Ryan LaMarre	12	8/3-17
David Vidal	12	8/2-14

#### **Runs Scored Streaks**

Ryan LaMarre	8	6/2-9
Josh Fellhauer	7	8/2-8
Mark Fleury	6	7/1-15
Henry Rodriguez	6	4/23-28
Mike Costanzo	6	4/8-13
Billy Hamilton	5	8/8-12
David Vidal	5	7/7-13
Billy Hamilton	4	8/2-5
David Vidal	4	7/25-28
Ryan LaMarre	4	7/4-7
Didi Gregorius	4	6/30-7/3
Cody Puckett	4	5/11-14
Josh Fellhauer	4	5/10-15
Ryan LaMarre	4	4/21-24
Didi Gregorius	4	4/18-23

#### Hitting Streaks (Home)

Billy Hamilton	10	7/26-8/21
David Vidal	9	5/26-6/14
Ryan LaMarre	8	6/29-7/9
Ryan LaMarre	8	6/3-16
Didi Gregorius	8	4/8-5/1
Beau Mills	7	8/11-23
David Vidal	7	6/30-7/9
Didi Gregorius	7	5/27-6/13
Beau Mills	6	8/11-22
Beau Mills	6	7/9-24
Ryan LaMarre	6	4/18-5/4

#### On-Base Streaks (Home)

Billy Hamilton	19	7/14-8/23
Beau Mills	19	6/26-7/27
David Vidal	17	5/23-6/27
Didi Gregorius	15	5/12-6/13
Ryan LaMarre	12	7/17-8/21
Ryan LaMarre	12	4/18-5/15
David Vidal	11	7/25-8/21
David Vidal	11	6/29-7/17
Ryan LaMarre	11	5/25-6/16
Beau Mills	10	8/11-Pres

#### **Home Run Streaks**

Deau Mills	3	0/17-192
David VIdal	2	8/2-3
Beau Mills	2	7/15-16
David Vidal	2	7/8-9
Beau Mills	2	6/23-24
Andrew Means	2	5/26-27
Josh Fellhauer	2	5/13-15
Cody Puckett	2	5/13-14
Cody Puckett	2	5/5-6
Mike Costanzo	2	4/11-12

#### Scoreless Innings Streaks

Curtis Partch	27.2	5/26-7/6
ustin Freeman	26.1	6/17-8/19
ony Cingrani	25.0	6/22-7/13
Mark Serrano	16.2	5/27-7/1
im Crabbe	14.2	5/10-27
Oonnie Joseph	13.2	4/5-5/6
Chris Manno	13.1	7/24-8/31
Daniel Corcino	13.1	4/22-5/9
íyle Lotzkar	12.0	5/12-19
lavton Tanner	10.0	4/5/22

#### Hitting Streaks (Away)

Henry Rodriguez	11	4/22-Pres
Joel Guzman	9	4/29-Pres
Ryan LaMarre	9	4/20-28
Brian Peacock	8	4/25-7/2
Beau Mills	7	8/1-7
Josh Fellhauer	7	7/31-8/6
Beau Mills	7	6/23-7/11
Brodie Greene	6	8/4-15
Ryan LaMarre	6	7/13-22
Josh Fellhauer	6	6/25-7/19

#### On-Base Streaks (Away)

	,	,,,,,
lenry Rodriguez	14	4/14-Pres
eau Mills	11	7/30-8/15
eau Mills	11	6/23-7/22
idi Gregorius	11	6/8-7/3
oel Guzman	11	5/7-29
lyan LaMarre	9	4/20-28
lyan LaMarre	8	8/3-17
osh Fellhauer	8	7/31-8/7
illy Hamilton	8	7/11-30
osh Fellhauer	8	6/25-7/22
lyan LaMarre	8	6/8-23
rodie Greene	8	6/7-25
J. Phillips	8	4/18-5/13
osh Fellhauer	8	4/10-24

#### RBI Streaks

Henry Rodriguez	5	4/23-27
Beau Mills	3	8/17-19
Josh Fellhauer	3	8/11-15
Didi Gregorius	3	7/1-3
Didi Gregorius	3	6/9-13
Yordanys Perez	3	6/7-9
Josh Fellhauer	3	5/12-15
Ryan LaMarre	3	4/25-27
Didi Gregorius	3	4/24-26
Brodie Greene	3	4/22-24

#### Consecutive Saves Streaks

Justin Freeman	13	6/10-8/14
Donnie Joseph	8	5/13-6/7
Curtis Partch	6	6/9-7/22
Donnie Joseph	5	4/5-5/3
Justin Freeman	2	8/25-26
Chris Manno	2	8/3-27

## Minor League All-Stars (Baseball America)

INF Billy Hamilton (DH) LHP Tony Cingrani (P)

#### **Team Honors**

2012 Don Mincher Organization of the Year Ballpark Digest Organization of the Year

#### **SOU League Mid-Season All-Star Team**

RHP Daniel Corcino LHP Donnie Joseph\* RHP J.C. Sulbaran INF Joel Guzman\* INF Henry Rodriguez\* INF DIDI GREGORIUS OF Josh Fellhauer OF RYAN LAMARRE

NAME = Starter

\* = tabbed but did not participate

#### **SOU League Pitcher of the Week**

RHP J.C. Sulbaran (4/30-5/7) RHP Daniel Corcino (6/11-18) LHP Tony Cingrani (6/25-7/2)

#### **Pitcher of the Week**

RHP J.C. Sulbaran (4/30-5/7) RHP Daniel Corcino (6/11-18) LHP Tony Cingrani (6/25-7/2)

## **SOU League Postseason All-Star Team**

OF Josh Fellhauer INF Billy Hamilton ("Best Hustler")

## **SOU League Player of the Month**

OF Josh Fellhauer (August)

## **Player of the Month**

OF Josh Fellhauer (August)



Blue Wahoos

Cincinnati Reds

Southern League

Review

78

# BLUE WAHOOS ALL-TIME ROSTER

**Bold** indicates players who appeared in the Major Leagues

×		o playoro ililo
	-A-	
Atilano, Luis	RHP	2012
,	-B-	
D. L. J. T. J.		2042
Barnhart, Tucker	С	2012
Berset, Chris	С	2012
	-C-	
Cingrani, Tony	LHP	2012
Corcino, Daniel	RHP	2012
Costanzo, Mike	1B/3B	2012
Crabbe, Tim	RHP	2012
crabbe, riiii		LOTE
	-D-	
De La Rosa, Wilkin	LHP	2012
	-E-	
Ewing, James	2B	2012
9,	-F-	
5 III		2012
Fellhauer, Josh	LF/RF	2012
Fleury, Mark	С	2012
Freeman, Justin	RHP	2012
	-G-	
Greene, Brodie	2B/SS	2012
Gregorius, Didi	SS	2012
Griffin, Michael	RHP	2012
Gustafson, Tim	RHP	2012
Guzman, Joel	1B/LF	2012
duzman, joer		LOIL
	-H-	
Hamilton, Billy	SS	2012
Hayes, Drew	RHP	2012
Hill, Koyie	C	2012
Hunt, Stephen	LHP/1B/LF	2012
	-J-	
Joseph, Donnie	LHP	2012
Joseph, Donnie		2012
	-L-	
LaMarre, Ryan	CF	2012
Lotzkar, Kyle	RHP	2012
Lutz, Donald	1B/LF	2012
	-M-	
Manno, Chris	LHP	2012
Means, Andrew	OF	2012
Miller, Erik	RHP	2012
·		
Mills, Beau	1B/RF	2012
	-0-	
Obispo, Wirfin	RHP	2012

		_
	-P-	
Partch, Curtis	RHP	2012
Peacock, Brian	C	2012
Pearl, Brian	RHP	2012
Perez, Juan	SS	2012
Perez, Yordanys	1B/LF/RF	2012
Phillips, P.J.	2B/3B/0F	2012
Puckett, Cody	3B/LF	2012
	-R-	
Ravin, Josh	RHP	2012
Rhinehart, Bill	1B/RF	2012
Rodriguez, Henry	2B/3B	2012
Rogers, Chad	RHP	2012
Rojas, Miguel	INF	2012
	-S-	
Serrano, Mark	RHP	2012
Smith, Bryson	OF	2012
Sulbaran, J.C.	RHP	2012
	-T-	
Tanner, Clayton	LHP	2012
	-V-	
Vidal, David	3B	2012
Villarreal, Pedro	RHP	2012



Mike Costanzo (pictured) was the first Blue Wahoo to make the Majors when he was promoted on May 12, 2012.

# BLUE WAHOOS IN THE MAJORS

NAME	YEARS	MLB DEBUT	TEAMS
Cingrani, Tony	2012	9/9/2012	Cincinnati Reds
Costanzo, Mike	2012	5/13/2012	Cincinnati Reds
Gregorius, Didi	2012	9/5/2012	Cincinnati Reds
Guzman, Joel	2012	6/1/2006	Los Angeles Dodgers, Tampa Bay Rays
Hill, Koyie	2012	9/5/2003	Los Angeles Dodgers, Arizona Diamondbacks,
			Chicago Cubs
Rodriguez, Henry	2012	9/2/2012	Cincinnati Reds
Villarreal, Pedro	2012	9/5/2012	Cincinnati Reds



INF Mike Costanzo (promoted 5/12/2012)



INF Didi Gregorius (promoted 9/1/2012)



INF Henry Rodriguez (promoted 9/1/2012)



C Koyie Hill (acquired by the Cubs & started on 5/19/2012)



RHP Pedro Villarreal (promoted 9/4/2012)



LHP Tony Cingrani (promoted 9/4/2012)





BLUEWAHOOS.COM