



















Monumental Sports & Entertainment, located in Washington, D.C., is one of the largest integrated sports and entertainment companies in the country with one of the most diverse partnership groups in all of sports. MSE owns and operates five professional sports teams: the NBA's Washington Wizards, NBA G League's Capital City Go-Go, NBA 2K League's Wizards District Gaming, the 2018 NHL Stanley Cup Champion Washington Capitals and the 2019 WNBA Champion Washington Mystics. The company is also co-owner of aXiomatic, which has controlling interest in global esports franchise Team Liquid, and owns and operates Capital One Arena in Washington, D.C. Monumental Sports & Entertainment also manages MedStar Capitals Iceplex, the state-of-the-art training facility for the Capitals and EagleBank Arena on George Mason University's campus. In conjunction with the District of Columbia and Events DC, MSE is a partner in a new sports and entertainment facility in Southeast DC on the St. Elizabeth's East campus that opened in September 2018. Facility highlights include MedStar Wizards Performance Center, the brand-new training facility for the Wizards, Go-Go and Mystics, and a 4,200-seat arena which will serve as the new home of the Mystics and Go-Go. Monumental Sports & Entertainment also co-owns and operates Monumental Sports Network (MSN) with the NBC Sports Group. MSN is the mid-Atlantic region's top destination for exclusive fan experiences and original sports content across desktop, tablet, mobile and OTT streaming devices. Visit www.monumentalsports. com.


WASHINGTON MYSTICS



#### TABLE OF CONTENTS

Monumental Sports & Entertainment1	Mystics Team Records	70
'20 Schedule3	Team Offense	70
Team Directory4	Team Defense	73
OWNERSHIP AND BASKETBALL OPERATIONS	Team Miscellaneous	7
Ted Leonsis6	Mystics Individual Records	74
Sheila C. Johnson7	Mystics All-Time Coaches	8
MSE Partners8	Mystics All-Time Top Games	82
Mike Thibault13	Mystics All-Time Team Statistics	84
Basketball Operations14	All-Time Playoff Results	86
MYSTICS PLAYERS	Mystics All-Stars	8
2020 Roster19	Mystics Year-By-Year Statistics ('98-'18)	8
Ariel Atkins #720	All-Time Transactions	
Essence Carson #1722	Mystics All-Time Draft History	. 136
Alaina Coates #8124	All-Time Roster	
Elena Delle Donne #1126	Mystics Timeline	
Tianna Hawkins #2128	OPPONENT TEAM STATISTICS	
Myisha Hines-Allen #230	Atlanta Dream	160
Kiara Leslie #132		
Emma Meesseman #3334	Chicago Sky	
Leilani Mitchell #536	Connecticut Sun	
Shey Peddy #1038	Dallas Wings	
Aerial Powers #2340	Indiana Fever	
MYSTICS SEASON IN REVIEW	Los Angeles Sparks	
'19 Season In Review48	Las Vegas Aces	
'19 Game-By-Game49	Minnesota Lynx	. 17
'19 Final Statistics50	New York Liberty	. 176
'19 Team Highs & Lows51	Phoenix Mercury	.17
'19 Individual Highs & Lows52	Seattle Storm	. 178
'19 Team Statistics53	LEAGUE	
'19 Team Notes	WNBA Timeline	180
'19 WNBA League Awards60	WNBA Cares	20
'19 Playoff Statistics	MYSTICS COMMUNITY RELATIONS	
Mystics Playoff Highs & Lows	Monumental Foundation	.204
'19 WNBA Playoff Results63	Community Relations	
MYSTICS HISTORY/RECORDS	FACILITY	
Mystics All-Time Results	Entertainment and Sports Arena	200
Mystics Year-By-Year Leaders	Media Guide Information	.209
IVIVALUA CUETUUG TUUGA CUUTUVA	INICUICI CIUICE IIIIUIIIIIUII.	112





	S	M	Т	W	Τ	F	S
ER			1	2 SEA 10:00	3	4 CHI 7:00	5
MB	6 DAL 4:00	7	8 MIN 8:00	9	10 LA 10:00	11	12 NY 4:00
囯	13	14	15	16	17	18	19
Й	20	21	22	23	24	25	26
S	27	28	29	30			





**AWAY** 





7/30 vs. SEA 6:00 P.M.



8/7 vs. NY 7:00 P.M. 8/13 vs. LA 7:00 P.M.



7/25 vs. IND 5:00 P.M. 8/19 vs. ATL 7:00 P.M. 8/28 at PHX 10:00 P.M. 9/2 at SEA 10:00 P.M. 9/10 at LA 10:00 P.M.





The entire schedule of Mystics games will be available on Monumental Sports Network (MSN), which is presented by WGL, and NBC Sports Washington (NBCSW), except for three nationally televised games on ESPN and ESPN2. This is the first season NBCSW, in partnership with MSN, is scheduled to simulcast all non-nationally exclusive Mystics games. CBS Sports Network (CBSSN) will also present national coverage of five Mystics games on a non-exclusive basis.

MSN will stream games above its regular paywall, ensuring all fans have access to Mystics games. MSN is the mid-Atlantic region's top destination for exclusive fan experiences and original sports content across desktop, tablet, mobile and OTT streaming devices. MSN will also give fans behind-the-scenes exclusive programming such as "Run It Back," a documentary which chronicled the Mystics' record-setting season and culminated in their first-ever WNBA Championship.

ALL TIMES EDT. DATES AND TIMES ARE SUBJECT TO CHANGE WITHOUT NOTICE.

WASHINGTON MYSTICS



#### TEAM DIRECTORY

#### MONUMENTAL SPORTS AND ENTERTAINMENT

Ted Leonsis Founder, Majority Owner, Chairman and Chief

**Executive Officer** 

Dick Patrick Vice Chairman and Chief Operating Officer

Raul Fernandez Vice Chairman

Sheila C. Johnson Vice Chairman, President and Managing

Partner, Washington Mystics

David, Blair, Scott Brickman, Albert H. Cohen, Neil D. Cohen, Jack Davies, Richard D. Fairbank, Michelle DiFebo Freeman, Richard Kay, Jeong H. Kim, Mark D. Lerner, Roger Mody, Anthony P. Nader, Earl W. Stafford, George P. Stamas, Frederick D. Schaufeld, Clifford

A. White, MSE Partners

#### **GENERAL INFORMATION**

Address: 1100 Oak Drive SE, Washington, DC 20032

Website: WashingtonMystics.com

Contact Information:

Business Phone: 202-628-3200 Ticket Information: 1-877-DC-HOOP1

Team Physicians: Howard G. Osterman, Dr. Anne Rettig, Dr. Melita

Moore, Dr. Lisa Yadao Chiropractor: Ray Infanti Osteopath: Tom Heckman

Team Dentist: Dr. Howard Salob, DDS

Broadcast Information: www.washingtonmystics.com,

monumentalsportsnetwork.com

TV: Monumental Network, Broadcasters: Meghan McPeak and

Christy Winters-Scott

Arena: Entertainment and Sports Arena Team Colors: Red, White, Navy and Silver

#### **BASKETBALL OPERATIONS**

Mike Thibault General Manager & Head Coach
Maria Giovannetti Assistant General Manager
Eric Thibault Associate Head Coach

Asjha Jones Assistant Coach

Sefu Bernard Director Player Development

Chalisa Fonza Head Athletic Trainer

Sarah Walls Strength and Conditioning Coach
Daniel Villareal Director of Video Operations
Stu Singer Mental Performance Coach
Emma Skinker Basketball Operations Coordinator

Ami Bracey Equipment Manager Andrew Wade Analytics Assistant

#### MONUMENTAL BASKETBALL

Sashi Brown Senior Vice President, Chief Planning and Ops

Dani Medina Chief of Athletic Care & Performance John Thompson III Vice President, Player Programs

Sashia Jones Vice President, Player Dev. and Social Eng. Kevin Cullen Senior Director, Operations & Technology

Emily Nader Manager, Player Development

#### FRANCHISE OPERATIONS

Jim Van Stone President, Business Operations
Keith Burrows Senior Vice President of Finance
Alycen McAuley Senior Vice President of Team services

#### **COMMUNICATIONS**

Ketsia Colimon Vice President, Communications Kara Swirsky Coordinator, Communications

#### **DIGITAL MEDIA**

Jennifer Prine Manager, Marketing Lori Meyers Manager, Digital Content

#### **GAME OPERATIONS**

Cassidy Lien Vice President, Game Operations
Chris Murray Director, Game Presentation
Nicholas Raines Manager, Game Presentation

#### **GRAPHIC DESIGN**

Grace Rudder Art Director
Andrew Mattice Graphic Designer

#### MARKETING AND COMMUNITY RELATIONS

Dana Campbell Director, Marketing
Jack Rehm Coordinator, Marketing

Shelan Baynes Director, Fan Development & Community

#### **TICKET OPERATIONS**

Chris Sheap Senior Vice President, Ticket Operations

Philip Haynes Director Tickets Operations

#### TICKET SALES AND SERVICE


Jerry Gigante Director, Ticket Sales & Service
Erica D'Angelo Coordinator, Ticket Sales & Service


Brady Beck Franchise Sales Specialist Terrill Dorsey Franchise Sales Specialist Brandon Filler Franchise Sales Specialist Dylan French Franchise Sales Specialist **Sumter Groves** Franchise Sales Specialist Joseph Lavoie Franchise Sales Specialist Anna Woolley Franchise Sales Specialist Ashley Porter Membership Activation Specialist Harrison Williams Membership Activation Specialist





# OWNERSHIP & BASKETBALL OPERATIONS







## MONUMENTAL SPORTS AND ENTERTAINMENT



Ted Leonsis

Founder, Majority Owner, Chairman and Chief Executive Officer Monumental Sports & Entertainment

#### **Monumental Sports & Entertainment**

Ted Leonsis is founder, chairman, majority owner and CEO of Monumental Sports & Entertainment, which owns the NHL's 2018 Stanley Cup Champion Washington Capitals, NBA's Washington Wizards, 2019 WNBA Champion Washington Mystics, the NBA G League's Capital City Go-Go and the NBA2K League's Wizards District Gaming. Leonsis is a co-owner of aXiomatic, which has controlling interest in global esports franchise Team Liquid. Monumental also owns the 20,000-seat Capital One Arena and operates MedStar Capitals Iceplex, the Capitals' training facility, and George Mason University's EagleBank Arena.

An integrated media, technology, sports and entertainment company, Monumental also runs Monumental Sports Network, a first-of-its-kind regional sports network for digital, mobile and over-the-top (OTT) platforms. Monumental and NBC Sports Washington, part of the NBC Sports Group, have developed an advanced media partnership that includes NBCSW's exclusive media rights to the Capitals and Wizards, and saw Monumental become an equity partner in NBCSW. NBC Sports Group has also invested in Monumental Sports Network, creating a cross-equity leadership structure.

As part of a joint venture with the D.C. mayor's office and Events DC, Monumental unveiled a brandnew sports and entertainment facility in Southeast DC on the St. Elizabeth's East campus, which opened in the Fall of 2018. The facility features a cutting-edge 4,200-seat arena for the Mystics and the Go-Go, as well as a top-of-the-line practice facility for the Wizards, the MedStar Wizards Performance Center.

As cofounder and partner at Revolution Growth, a \$1 billion set of investment funds, Mr. Leonsis and his partners make a select group of speed-up capital investments in businesses each year, typically investing \$25-50 million per deal.

Mr. Leonsis is a nationally recognized entrepreneur, investor, philanthropist and award-winning filmmaker, who has won Peabody and Emmy awards. He sits on a variety of boards, including American Express and Groupon, and is the former vice chairman and president of AOL.



Sheila C. Johnson

Vice Chairman Monumental Sports & Entertainment, President & Managing Partner Washington Mystics Sheila C. Johnson is founder and CEO of Salamander Hotels & Resorts (SHR), a collection of luxury properties with over \$200 million in revenue in 2018. It is ranked #4 in Minority-Owned Companies in the Washington DC Metro area.

SHR includes the equestrian-inspired Salamander Resort & Spa in Middleburg, Virginia, opened in 2013 and has been awarded the esteemed Forbes Five Star rating. The collection features two of the top golf resorts in Florida: Hammock Beach in Palm Coast and Innisbrook in Tampa Bay (home of the annual PGA Valspar Championship at the acclaimed Copperhead course), as well as the Henderson Beach Resort in Destin, Florida, and the new Hotel Bennett in Charleston, South Carolina, which opened in January 2019. Until recently, SHR managed Reunion, a golf resort in Orlando, Florida. SHR orchestrated a successful turnaround of Reunion, helping position the property for its eventual sale.

As Vice Chairman of Monumental Sports & Entertainment, Ms. Johnson is the only African-American woman to have ownership in three professional sports teams: the NBA's Washington Wizards, the NHL's Washington Capitals (2018 Stanley Cup Champions), and the WNBA's Washington Mystics, for which she serves as President and Managing Partner. She also served on the Executive Committee of the United States Golf Association where she spearheaded efforts in increasing diversity in the game of golf.

In 2017, Ms. Johnson was named on Forbes Magazine's Top 50 America's Richest Self-Made Women. And in 2016, she co-founded WE Capital, a venture capital consortium to support and empower female-led enterprises that can advance transformational social change. She also serves on the board of the Greater Washington Partnership, which seeks to strengthen the region's global position as a center for commerce and innovation.

A fervent supporter of education and the arts, Ms. Johnson serves on the Board of Governors of Parsons The New School for Design in New York, and is a member of the Leadership Council at Harvard Kennedy School's Center for Public Leadership. She is also a board member of the Jackie Robinson Foundation.

A strong believer in the value of athletics as a vehicle for women's empowerment, she also helped found Street Soccer USA's Lady Salamanders program, which helps low-income and homeless young women find their inner strength through sport. Ms. Johnson served as global ambassador for CARE, a leading humanitarian organization that combats global poverty by empowering women. She also served as a member of Accordia Global Health Foundation's International Council, rallying support for the foundation's efforts to overcome the burden of infectious diseases in Africa. In recognition of her humanitarian efforts, she was honored with the Eleanor Roosevelt Val-Kill Medal in 2012. She is a 2018 recipient of the Lincoln Medal Award alongside Jack Nicholson given to individuals for their accomplishments and personal attributes.

An accomplished violinist, Ms. Johnson received a Bachelor of Arts in music from the University of Illinois, as well as honorary degrees from numerous other institutions. She lives in Middelburg, VA, is married to the Honorable William T. Newman, Jr. and has two children.

WASHINGTON MYSTICS



# MONUMENTAL SPORTS AND ENTERTAINMENT PARTNERS

#### Dick Patrick, Vice Chairman and Chief Operating Officer, President, Washington Capitals

Dick Patrick has been part of the Washington Capitals organization since 1982 and is one of Ted Leonsis's original partners when Monumental Sports & Entertainment was formed in 2010. Mr. Patrick is president of the Capitals and vice chairman of Monumental Sports & Entertainment. For the first five years of MSE's existence, Mr. Patrick also assumed initial responsibility as chief operating officer and was involved in all facets of operating not only the Capitals but also the Washington Wizards, Washington Mystics and Capital One Arena. He has served as president of the Capitals' franchise for more than two decades.

For three generations the family name of Patrick has been synonymous with the sport of hockey and the National Hockey League. Patrick's grandfather, Lester Patrick, was the longtime coach and general manager of the New York Rangers. In his honor, the Lester Patrick Trophy is awarded annually for "outstanding service to hockey in the United States." Patrick's father, Muzz, and uncle, Lynn, both played on the 1940 New York Rangers team that captured the Stanley Cup. In 2012 Dick Patrick was awarded the Lester Patrick Trophy for his contributions to hockey in the United States.

Before Patrick's arrival, the Capitals never had advanced to postseason play. In his 30-plus seasons with the club, Washington has qualified for the playoffs 26 times – including the team's run to the Stanley Cup finals in 1998 and the Presidents' Trophy-winning club in 2009-10.

Born in 1946 in Victoria, B.C., Patrick grew up in the United States. He earned his undergraduate degree from Dartmouth College and a law degree from the Washington College of Law at American University. He has developed commercial real estate in the Washington, D.C., area for more than 20 years and, while raising children who have skated within local youth hockey programs, he has been instrumental in increasing the Capitals' involvement in youth programs throughout the area.

Mr. Patrick was a leader in the conception and development of Medstar Capitals Iceplex, the team's state-of-the-art training center and office building that opened in 2006 in Arlington, Va.

#### Raul Fernandez, Vice Chairman

Raul Fernandez is Vice Chairman and Owner of Monumental Sports & Entertainment, a private partnership which owns the NBA's Washington Wizards, the NHL's Washington Capitals, the WNBA's Washington Mystics, the AFL's Washington Valor and Baltimore Brigade, and owns and operates the Capital One Arena in Washington, DC. Mr. Fernandez also serves as a special advisor to General Atlantic Partners, a growth equity firm with more than \$8 billion under management. He previously served as Chairman and CEO for ObjectVideo, a leading developer of intelligent video surveillance software, which he recently sold to Alarm.com. Mr. Fernandez brings more than two decades of executive experience scaling innovative and rapidly growing technology companies.

Mr. Fernandez is well known in the technology industry and the Washington, DC area as the founder of Proxicom, which under his leadership evolved into a leading global provider of e-commerce solutions for Fortune 500 companies. Founded in 1991, he grew the company to over 2,000 consultants and \$200 million in revenue before taking Proxicom public in 1999. He later sold the company to Dimension Data in a deal worth nearly \$450 million. Mr. Fernandez has been profiled by The Wall Street Journal, Fortune, Forbes, CNBC, The Industry Standard, The Washington Post, and CNN.

Mr. Fernandez, a native Washingtonian, is an active philanthropist in D.C. regional nonprofits, focusing his energy primarily on educational reform. In 2000 he co-founded Venture Philanthropy Partners (VPP), a philanthropic investment organization based in Washington, DC. Mr. Fernandez is also the Chairman of Fight for Children, and a board member of DC College Access Program (DC-CAP), the DC Public Education Fund, and the Fernandez Foundation.

Mr. Fernandez is an active technology investor in disruptive companies, including Undercover Colors, SyncThink, Radius Networks, Cloud9 eSports, Professional Fighters League (MMA), and Snap+Style Business, a mobile SaaS styling platform that empowers brands and their associates to engage customers using curation, personalization and conversion features that deliver proven results. He also serves on the board of Kate Spade & Company (formerly Liz Claiborne), AtSite Inc., a technology company that reduces risk and increases productivity in client facilities and real estate across North America, and Perfect Sense Digital, a company that drives innovations in web and mobile development for corporations worldwide.

Mr. Fernandez holds a bachelor's degree in economics from the University of Maryland.

2020 MEDIA GUIDE

washingtonmystics.com 8

David T. Blair is chairman of Accountable Health Solutions Inc., which is based in Rockville, Md. Accountable Health Solutions is a healthcare services company that develops technology-enabled solutions to improve quality, increase efficiency and reduce costs in the delivery of healthcare. From its founding in 1998 through 2012, Mr. Blair served as chairman and chief executive officer of Catalyst Health Solutions Inc., a Fortune 500 company. Catalyst was acquired by SXC Health Solutions in 2012 for \$4.8 billion.

Through their family foundation, Mr. Blair and his wife, Mikel, support a number of local and national philanthropic organizations. He also serves as a board member and acts in an advisory capacity to several corporations. The Blairs reside in Potomac, Md., with their six children.

**Scott Brickman** is CEO of The Brickman Group, the largest commercial landscape maintenance firm in the U.S. The company, which has more than 10,000 employees and more than 170 company-owned and operated branches serving 30 states, provides quality commercial landscape services to thousands of office parks, hotels, cemeteries, healthcare facilities, retail centers, homeowners associations and schools around the country. Joining the company in 1986 Mr. Brickman progressively advanced to oversee operations in their Northeast, Mid-Atlantic and Southeast division before being named CEO in 1998 at the age of 35.

Outside the company, Mr. Brickman has served as a board member and in an advisory capacity to many organizations, including Kellermeyer Building Services, ICON, Sequel Health Services and Kratos Global Strategies. He and his company have been the recipient of numerous awards, including Ernst and Young's Entrepreneur of the Year Award. The Brickman Group was recognized with the Society of Financial Professionals' National Capital Business Ethics Award. Mr. Brickman and his wife, Patrice, are involved in many philanthropic causes, including Neediest Kids and Visible Men, where Mr. Brickman sits on the Board, the National Center for Women and Children, Stepping Stones Shelter, the Barbara Bush Foundation Celebration of Reading and the Cystic Fibrosis Foundation.

**Neil D. Cohen** is the CEO of Snapfish.com and president and chief executive officer of District Photo Inc., which is the largest direct-to-consumer digital print, variable data printer and gift fulfillment service in the world. Mr. Cohen started with the company in 1976 and has been president and CEO since 1989. The company, which has facilities in Beltsville, Md.,

Chambersburg, Pa., Phoenix and Newton Abbott in the United Kingdom, provides services to most major online providers, major retailers and to its company-owned brands. Prior to the digital revolution, District Photo was the largest independent mail order and wholesale photo film processor in the United States and the United Kingdom.

Mr. Cohen, a native of Washington, D.C., is the past president of the Photo Marketing Association International. He is also involved in numerous business groups, including the World Presidents' Organization, and a wide range of philanthropic organizations serving children's needs, education, faith-based organizations and health-related causes, frequently holding committee or chair responsibilities in these groups.

Jack Davies was the founder and president of AOL International and now serves on the board of directors of Scholastic, the global children's publishing and media company. Prior to joining AOL in 1993, Mr. Davies was managing director of Citicorp's London-based consumer mortgage business after serving as vice president, Europe, for RCA Records. He began his career at General Electric where he held numerous senior consumer marketing positions. Mr. Davies earned an MBA in marketing (1973) and a bachelor's degree in political science (1972) from the University of Rochester.

Active in philanthropy in the D.C. area, Mr. Davies serves on a number of boards, including the Board and Executive Committee of Venture Philanthropy Partners. In addition he is on the board of See Forever Foundation, CharityWorks, Teach For America - DC Region and The Economic Club of Washington, D.C.

Richard D. Fairbank is founder, chairman and chief executive officer of Capital One Financial Corporation, a broadly diversified financial services company ranked 124th on the Fortune 500. Mr. Fairbank founded Capital One in 1988 based on his belief that the power of information, technology and testing could be harnessed to bring highly customized financial products directly to consumers. Headquartered in McLean, Va., Capital One is the eighth largest bank in the United States, offering a broad spectrum of financial products and services to consumers, small businesses and commercial clients. Additionally, Capital One has international businesses in the United Kingdom and Canada.

Capital One has been widely recognized for its entrepreneurial culture, progressive work place and community engagement. Capital One has been named to: Fortune's 100 Best Companies

WASHINGTON MYSTICS



# MONUMENTAL SPORTS AND ENTERTAINMENT PARTNERS

to Work For, Working Mother's 100 Best Companies, Forbes Best Employers in the United States and named a Top Companies for Leaders by AON Hewitt Associates.

Mr. Fairbank has been recognized for his community and industry leadership, including his 2008 appointment to the President's Council on Service and Civic Participation. He also was honored as a 2008 Washington Business Hall of Fame Laureate and was named 2006 Banker of the Year by the American Banker. Mr. Fairbank has also been recognized as one of the top "100 CEO Leaders In STEM" by STEMconnector in partnership with US News and World Report, the Business-Higher Education Forum and Fortune magazine. Mr. Fairbank holds an MBA from the Stanford Graduate School of Business and a bachelor's degree in economics from Stanford University.

Michelle DiFebo Freeman is the owner and CEO of the Carl M. Freeman Companies, a 69-year-old Real Estate company, which specializes in land acquisition, land planning, development and redevelopment and the management of award-winning, amenity-rich residential communities, neighborhood shopping centers and commercial properties. Freeman Companies also owns and operates three golf courses including, Bayside, an 18-hole, award-winning Jack Nicklaus Signature Course in Fenwick Island, Del.

Ms. Freeman is president and chairman of the Carl M. Freeman Foundation, which has been giving grants to organizations where her employees live, work and play since 1947. She is the founding chairman of the Joshua M. Freeman Foundation, which honors her late husband Joshua Freeman. She was the visionary of the Foundation's first program: The Freeman Stage at Bayside. A founding member of Venture Philanthropy Partners, Ms. Freeman serves on the board of CharityWorks and the Landon School in Bethesda. She has also chaired AfterDark@THEARC in Southeast D.C. for several years and annually participates in Covenant's House Executive Sleep-Out. Ms. Freeman received the 2014 Irene and Abe Pollin Humanitarian Award on behalf of the Carl M. Freeman Foundation, Coastal Style Magazines Business Woman of the Year for 2015 as well as numerous other awards for her business and philanthropic leadership.

Ms. Freeman is active in YPO, the Urban Land Institute and the ICSC organization. In 2013 Elle Magazine named Ms. Freeman as one of the 10 Most Influential Women in Washington, D.C. She will continue to work with Elle Magazine in 2015 as part of their "#ELLEAGENDA" Forum to communicate current women's issues and initiatives. Ms. Freeman has three children: Nicholas,

Benjamin and Juliana Freeman.

Richard Kay is currently chairman of Sentrillion Inc., a border security, cyber-security, information assurance and healthcare managed services company. He is the former founder, chairman and CEO of OTG Software, a data storage software company that he founded in 1992. OTG became the leader in online data storage solutions. OTG was acquired by Legato Systems in 2002, and Mr. Kay remained on the board of directors until the acquisition of Legato Systems by EMC in 2003.

Mr. Kay currently serves on the board of directors of the University of Maryland School of Engineering. He is a special partner with ABS Capital, a multibillion dollar equity investment firm focused on healthcare, IT and media companies. Mr. Kay is also an honorary member of the board of directors of Venture Philanthropy Partners.

Jeong H. Kim is chairman of Kiswe Mobile Inc., a startup focusing on interactive mobile video. Prior to that, he was the 11th president of Bell Labs, the communication industry's most heralded research organization. His background ranges from being a CEO of a high technology startup to senior executive of a Fortune 500 corporation. Dr. Kim's early career encompassed computer design, satellite systems design and data communications, including seven years as a nuclear submarine officer in the U.S. Navy.

Dr. Kim holds a Ph.D. in reliability engineering from the University of Maryland, a master's degree in technical management and bachelor degrees in electrical engineering and computer science from Johns Hopkins University. He received an Honorary Doctor of Engineering from Stevens Institute of Technology, and a Doctor of Science, Honoris Causa, from Postech University in South Korea. Dr. Kim has sat on numerous corporate, university and nonprofit boards and currently serves on the boards of Schneider Electric SA, ARRIS Group Inc. and the Nuclear Threat Initiative. He is a member of the National Academy of Engineering and was named one of the 10 most influential Asian Americans in business for 2005 by the U.S. Pan Asian American Chamber. In January 2014 the government of France awarded him membership in the Legion of Honor for his services in global technology.

Mark D. Lerner, representing members of the Lerner, Cohen, Tanenbaum family, is a principal owner of the Washington Nationals Baseball Club and a principal of Lerner Enterprises, a Rockville, Md.-based real estate development, management and

2020 MEDIA GUIDE

washingtonmystics.com 10

investment company founded in 1952 by his father, Ted Lerner. Lerner Enterprises' development activity is mainly concentrated in the Washington, D.C., metropolitan area.

Some of the company's major projects include White Flint, White Flint North, Washington Square at 1050 Connecticut Avenue NW, 20 M Street SE, 2000 Tower Oaks Boulevard, The Corporate Office Centre at Tysons II, Dulles Town Center, Fallsgrove Village Center and the Greenbelt Marriott Hotel, among many others. Mr. Lerner also has developed and manages many residential communities in the Washington, D.C., area. In addition, Lerner Enterprises is a partner in Chelsea Piers, a 30-acre sports and entertainment complex located on the Hudson River in New York City.

Mr. Lerner and his family have been involved in many worthwhile causes including the Charles E. Smith Jewish Day School, Hebrew University of Jerusalem, The George Washington University, Georgetown Day School, The Scleroderma Foundation of Greater Washington, Jewish Community Centers of Greater Washington and the District of Columbia, JCC Maccabi Games, The United States Holocaust Memorial Museum, Imagination Stage, ADL In Concert against Hate, YouthAids, Juvenile Diabetes, Junior Achievement, Food and Friends and the Washington Nationals Dream Foundation, among many others. He currently serves as a trustee of the Jewish Community Center of Greater Washington, a member of the board of Hillel at The George Washington University and on the advisory board of Israel Bonds.

Roger Mody is the founder and chairman of The Mody Foundation, whose goal is to provide higher education, health-based and athletics funding for economically disadvantaged inner-city children. Mr. Mody also is an associate publisher of Inc. Magazine and has been featured on CNN. He is the former chairman and CEO of SIGNAL Corporation, an information technology services company supporting the Federal Government. SIGNAL Corporation was subsequently sold to General Dynamics. Mr. Mody and SIGNAL were the recipients of multiple industry and growth awards, including Ernst & Young High Technology Entrepreneur of the Year, KPMG Peat Marwick High Technology Entrepreneur of the Year, Small Business Administration (SBA) Entrepreneur and Business of the Year, Washington Technology Fast 50 Growth Award, Arthur Andersen's Best Practices Award for Exceeding Customer Expectations, Deloitte & Touches Fast 500 and Inc. 500, among others.

The Mody Foundation has been actively involved in the Washington-area philanthropic community, participating with

the St. Jude's Children's Research Hospital, Juvenile Diabetes Research Foundation, The Orphan Network, National Multiple Sclerosis Society and the Easter Seals. The Mody Foundation also has supported Cardinals AAU Basketball, Alexandria Rising Stars Basketball, Joe Gibbs' Youth For Tomorrow and The Good Samaritan Foundation. Mr. Mody was a charter member of the Redskins Leadership Council and served as chairman of Washington's 2003 Fight Night, which raised a then record \$2 million for the Fight for Children organization. Mr. Mody is also a director of the MSE Foundation.

Anthony Nader is managing director of SWaN & Legend Venture Partners. SWaN & Legend is a portfolio of widely diversified investments, including growth oriented companies, startup ventures, domestic and international real estate holdings and the Washington Nationals Baseball Club.

Mr. Nader is vice chairman at Asurion, a company that he successfully merged with his company, NEW, in 2008. He joined the upstart NEW in 1990 as chief operating officer, was named president in 1999 and chief executive officer in 2006. Under his leadership, NEW grew to be the largest global provider of extended service plans for the consumer electronics and appliance industry.

Mr. Nader serves on a number of volunteer and for-profit boards. He currently serves as secretary of the Inova Health System Board of Trustees. He is the past chairman of the Inova Health System Foundation Board where he has served since 2001. He serves on the Board of The Cranemere Group Limited, Optoro Inc., BigTeams, Arlington Asset Investment Corp. and is an active advisor for KIND Healthy Snacks. He is a member of Venture Philanthropy Partners, The Economic Club of Washington, D.C., is a past member of the Young Presidents' Organization and is a current member of the World Presidents' Organization. Mr. Nader is a graduate of John Carroll University and holds an MBA from the Weatherhead School of Management at Case Western Reserve University. He resides in Northern Virginia with his wife, Annette, and their three children.

George P. Stamas is a senior partner in the Washington and New York offices of the international law firm Kirkland & Ellis LLP. A graduate of the Wharton School of the University of Pennsylvania (1973) and the University of Maryland Law School (1976), Mr. Stamas began his career as a special counsel in the Enforcement Division of the Securities and Exchange Commission.

He has been listed in Chambers USA: America's Leading

WASHINGTON MYSTICS



# MONUMENTAL SPORTS AND ENTERTAINMENT PARTNERS

Lawyers and Best Lawyers in America for many years and was previously named by The American Lawyer as one of the leading 45 lawyers in America under the age of 45.

Mr. Stamas was the former vice chairman of the board of Deutsche Banc Alex Brown Inc., a founding board member of FTI Consulting (NYSE) and also serves on the boards of NexCen Brands Inc., Gridpoint Technologies, Medicity Inc. and MidOcean Partners. He is also a venture partner of New Enterprise Associates and is active in numerous local and national civic affairs. In addition to being a member of the Council on Foreign Relations, he is on the board of the Shakespeare Theatre Company, Leadership 100, Caves Valley Golf Club, the Baltimore Orioles and is an Archon of the International Order of St. Andrew.

Earl Stafford is the chairman and CEO of The Stafford Foundation, which is a faith-based, nonprofit organization that supports more than 30 nonprofits that provide services to the disadvantaged and underserved and helps them to improve their lives and become self-reliant. The foundation created and funded The People's Inaugural Project, which brought hundreds of disadvantaged Americans from across the country to witness and participate in the inauguration of President Obama. The foundation then launched its nationwide Doing Good campaign, created to inspire and encourage people across all socioeconomic levels to get involved and volunteer their efforts to help make their communities and the world better. Mr. Stafford is the former chairman and CEO of UNITECH, a technology solutions company that developed advance distributed training programs, training simulation systems and homeland security solutions for the federal government.

Mr. Stafford enjoyed a distinguished career in the U.S. military, including serving as the assistant Air Force liaison officer to the Federal Aviation Administration where he was responsible for ensuring Department of Defense initiatives and programs that were integrated into the FAA's National Airspace System modernization effort. He currently serves on the boards of the Joint Center for Political and Economic Studies, Drexel University, Wesley Theological Seminary, Venture Philanthropy Partners and Business Executives for National Security.

**Cliff White** was a founding partner and the financial architect of NEW Customer Service Companies Inc. (NEW), the nation's leading provider of extended service plans and buyer protection programs for consumer products. Founded in 1983

with headquarters in Sterling, Va., the award-winning post-sale consumer care company through a merger in 2008 became a unit of Asurion Corporation.

Mr. White is a graduate of Lehigh University, where he currently serves on the advisory board for the Dean of the College of Business and Economics. He started his career as a CPA with Deloitte Haskins & Sells in New York City. Currently he and two other founding members of NEW are partners in SWaN Investors, a diversified private investment fund with more than two dozen investments, including the Washington Nationals Baseball Club.

Mr. White is an active philanthropist and sits on the Board of the Community Foundation of Montgomery County, where he and his wife, Debbie, have their family foundation. In addition to his board duties, Mr. White is also on the foundation's Sharing Montgomery Grants Committee and the founder and chair of the foundation's Neighbors in Need Montgomery Fund, which assists vulnerable county residents with safety net services (food, housing and employment), workforce development and educational opportunities. Mr. White and his wife are also donors in Venture Philanthropy Partners, an innovative philanthropic organization that makes investments in high-performing nonprofit organizations that serve children and youth of low-income families in the National Capital region, where Mr. White currently serves on its board. In addition, Mr. White is the treasurer of St. Dunstan's Episcopal Church in Bethesda, Md.



#### Mike Thibault

Head Coach & General Manager Mike Thibault was named the head coach/general manager of the team on December 18, 2012. Under his tutelage, Washington is coming off winning the organizations first WNBA championship.

During the 2019 season, the team displayed one of the greatest offenses in WNBA history, posting the WNBA's highest offensive rating ever at 112.9. The Mystics made their second consecutive WNBA Finals appearance (2018-2019) and is coming off their best two-year stretch in franchise history, with the team going 48-20 over the past two seasons, and a franchise-best 26-8 record during the 2019 season.

Numerous players have continued to see growth under Thibault's direction, with forward Elena Delle Donne earning her second Most Valuable Player honor last season and forward Emma Meesseman became the first reserve player in WNBA history to be named Finals Most Valuable Player.

Following the 2013 season, his first season with Washington, Thibault earned his third WNBA Coach of the Year recognition.

The winningest coach in WNBA history, Thibault has led Washington to the playoffs the past three consecutive seasons and to six total postseason appearances (2013-2015, 2017-2019. During the 2017 playoffs, Washington made it past the first round of the playoffs for the first time in 15 years.

Prior to joining the Mystics, Thibault was the head coach of the Connecticut Sun where he was twice named WNBA Coach of the Year (2006, 2008) and led the team to eight playoff appearances and two WNBA Finals. He set numerous milestones during his time with the Sun, including becoming the second coach in WNBA history to reach 200 wins, the third-fastest coach in league history to reach 100 wins (doing so in 159 games) and the fourth WNBA head coach to work at least 300 regular season games. From 2003 through 2008, Thibault and the Connecticut Sun won 127 regular season games, tying with the Detroit Shock for the most victories during that six-year span. The Sun were one of two teams to have six consecutive winning seasons.

Connecticut posted consecutive 26-8 records in 2005 and 2006, which are still the best regular season results for an Eastern Conference team. Thibault assisted in the blockbuster trade that sent Lindsay Whalen and the No. 2 pick in the 2010 WNBA Draft to Minnesota in exchange for second-year guard Renee Montgomery and

the No. 1 pick in 2010, which the team used to select Tina Charles. Under Thibault's tutelage, Charles was named the league's MVP in 2012.

Thibault joined the professional coaching ranks in 1978 as a scout for the Los Angeles Lakers and was quickly promoted to Director of Scouting and assistant coach in 1980.

During his tenure with the Lakers, the team won two NBA Championships. From 1982-1986, he served as the Director of Player Personnel and assistant coach for the Chicago Bulls when the organization selected Michael Jordan, Charles Oakley and traded for John Paxson.

Thibault served as the general manager and head coach of the Omaha Racers of the Continental Basketball Association (CBA) where his team captured the league's title in 1993. During his tenure with the Racers, the team made eight consecutive playoff appearances, and Thibault was named the 1993 Sportsman of the Year by Omaha broadcasters. He ranks sixth on the CBA all-time coaching victory list (236). Thibault also coached the Calgary 88's of the World Basketball League (WBL) where he received Coach of the Year honors in 1988. Following his time in Omaha, Thibault was a scout for the Seattle Sonics and immediately prior to joining the Sun in 2003, he was an assistant coach with the Milwaukee Bucks for four seasons. Thibault has had an extensive collaboration with USA Basketball. He most recently served as an assistant coach to the women's National Team that won gold during the 2008 Beijing Olympics. He was on the coaching staff of the 2006 National Team that captured bronze during the World Championships, was the head coach of the men's team that won the gold medal at the 1993 FIBA World Championship qualifying tournament and was also at the helm of the men's team that won the silver medal at the 1995 Pan American Games.

Mike and his wife Nanci have been staunch supporters of the Cystic Fibrosis Foundation since Mike's days with the Omaha Racers. In 2007, the Thibaults were co-chairs of GREAT STRIDES, the primary fundraiser of the CF Foundation's Connecticut Chapter.

The Thibaults have carried their support of the local community where they live and play by donating tickets to every Washington Mystics game to community organizations.

Mike and Nanci have two children. Eric is an assistant head coach with the Mystics while Carly is an assistant coach at the University of Minnesota.

WASHINGTON MYSTICS





Maria Giovannetti Assistant General Manager

Maria Giovannetti returns for her ninth season with the Mystics, her third as Assistant General Manager. Prior to her current role, Giovannetti served as Director of Basketball Operations for the Mystics, where she oversaw all day-to-day functions for the team including player contracts, budget management, team travel, and player development. Giovannetti has been instrumental in assisting Coach Thibault build a team that has made six postseason appearances, including Washington's back-to-back trips to the WNBA Finals in 2018 and 2019, and the first title in franchise history in 2019.

Maria graduated Magna Cum Laude from Virginia Commonwealth University where she was a four-year varsity basketball player and the Colonial Athletic Association's Scholar Athlete of the Year in 2005. Maria continued her studies at the George Washington University where she received her Master's in Tourism Administration with a focus in Sport Management.



Eric Thibault
Associate Head Coach

Eric Thibault is in his eighth season as an assistant coach with the Washington Mystics and hist second as associate head coach. Thibault has helped lead the team to six postseason appearances, including Washington's back-to-back trips to the WNBA Finals in 2018 and 2019, and the first title in franchise history in 2019. As part of his responsibilities the past seven years, Thibault has directed much of the player development, with an emphasis on coaching the guards, including Natasha Cloud, who was a candidate for Most Improved Player of the Year in 2018, and Ariel Atkins, a member of the 2018 All-Rookie team.

He has had stints with Virginia Commonwealth University and the Connecticut Sun. During the 2012-13 season, Thibault assisted with the recruiting process and player development for VCU and played an integral role in the team's transition to the Atlantic-10 conference. As a member of the Sun's coaching staff, Thibault was responsible for preparing reports on opponent personnel, conducting individual workouts with players, managing season statistics, constructing opponent film edits, and scouting opponents. He has also worked on the floor with WNBA All-Star point guards Kara Lawson, Lindsay Whalen, Ivory Latta and Kristi Toliver. Thibault was also a key member of the coaching staff that assisted the Sun during their playoff run in 2012.



Asjha Jones enters her third season with the Washington Mystics, and her first as assistant coach. Jones has played a prominent role in developing the team's post players in past years. Jones attended the University of Connecticut from 1998-2002, where she reached three Final Fours and won two NCAA championships (2000,2002). Jones was selected in the first round (4th overall pick) by the Washington Mystics in the 2002 WNBA Draft, where she spent two seasons prior to being traded to the Connecticut Sun, where she played from 2004-2012. Jones reached two Finals with the Sun and was selected to the All-Star team in 2007 and 2009. After missing a season due to injury, Jones came back to play for the Minnesota Lynx where they won the WNBA Championship in 2015.

Jones was also selected to play for the USA basketball team, winning a Gold Medal at the 2010 World Championships in the Czech Republic and the Olympic Gold in 2012 in London. Jones is one of just 11 women to win a WNBA title, Olympic Gold Medal and NCAA Championship.

Jones also spent several years overseas during her professional career, where she played seven years in Russia and in a variety of other countries. In 2012, she took her Spanish team to the EuroLeague Finals and was named the MVP.





Sefu Bernard
Director of Player
Development

Sefu Bernard begins his sixth season as the Mystics Player Development Coach. As the team's Player Development Coach, Bernard is responsible for working closely with the coaching staff to implement a skill development plan for each team player.

Prior to joining the Mystics, he served as the Senior Director of Basketball Operations for NBA Asia where he was responsible for overseeing the NBA's regional basketball development initiatives, helped conduct clinics for players and coaches throughout the region, and designed, delivered and supported the execution of NBA regional initiatives through programs such as Jr. NBA and Basketball Without Borders. Bernard also spent seven seasons with the Toronto Raptors serving in their Community Relations, Basketball Development and Player Development departments. He also severed as the Player Development Coach for the WNBA's Connecticut Sun from 2011-2012.

Bernard worked with Canada Basketball from 2001-2009, as an assistant (2001-2005) and then head coach (2005-2007) of the Women's Centre for Performance, as well as being named the National Development Coach from 2007-2009.

Bernard earned his B.S. in Human Kinetics from the University of Windsor and his master's certificate in communications from Michigan State. He has also earned multiple certifications in coaching, including the Canadian National Coaching Certification Program, Level III, and the FIBA/International Olympic Committee (IOC) Coach Certification.



Stu Singer
Director of Performance
Psychology

Stu Singer enters his sixth season as the Director of Performance Psychology for the Mystics. Coach Singer emphasizes the development of a healthy and effective psychological performance environment for the players and staff. With a specific focus on Peak Performance, Singer teaches skills related to player motivation, confidence, attention-management, emotion-control, stress-management, leadership, and team culture.

Singer has his master's degree in Counseling Psychology, and his doctorate (ABD) in Sports Performance Psychology from the University of the Rockies in Colorado Springs. Singer has served in similar roles with the Connecticut Sun, as a consultant to the Washington Mystics, and with the University of Maryland Women's basketball program where he played an integral role in helping the team reach back-to-back Final Fours in 2014 and 2015. His work includes coaching and developing collegiate all-Americans, professionals, and Olympians.

WASHINGTON MYSTICS





Daniel Villarreal enters his third season as the Washington's Analytics and Video Coordinator. He joined the team after spending two seasons interning in the Mystics' Analytics and Video Departments. As Analytics and Video Coordinator, Villarreal's responsibilities include breaking down, tagging and cutting practice and game footage, tracking and charting relevant advanced statistics and metrics, and helping coaches with the creation of opponent player personnel scouting edits.

Following the 2018 WNBA season, he served as video coordinator for the Florida State University Women's Basketball team. Prior to joining the Mystics, Villarreal also interned for the Washington Wizards as a Basketball Operations Intern where his responsibilities included assisting the Basketball Operations staff with game-day and non game-day administrative duties, updating and maintaining the scouting database and free agent lists throughout the season as well as researching potential draft prospects. Villarreal also served as the UCLA Women's Basketball Assistant Video Coordinator for the 2017-2018 season, where he prepared advanced scouting reports for the coaching staff and charted and tracked key individual player statistics.

Villarreal earned his bachelor's degree in economics from the University of Southern California and a Master in Sports Industry Management from Georgetown University. He also holds Dean-O-Lytics and Basketball GM and Scouting Certificates.



Chalisa Fonza
Head Athletic Trainer

Chalisa Fonza, touting almost two decades of experience at both the professional and collegiate levels, enters her third season as head trainer for the Washington Mystics.

A 1995 graduate of the Ohio State master's degree program, Fonza spent the past 16 years as head trainer for the Ohio State women's basketball team. She managed individualized treatment and conditioning programs for each player on a year-round basis. Additionally, Fonza served as the medical liaison between student-athletes and an all-inclusive sports medicine staff consisting of a team physician, internists, surgeons, dentists, ophthalmologists and a sports psychologist. She also provided classroom instruction.

Prior to coming to Columbus, Fonza was an assistant trainer at Oklahoma State covering football, men's and women's basketball and golf. She also supervised the student-training staff.

Fonza enjoyed similar duties at Cleveland State in 1999 in addition to organizing trainers for the NCAA Volleyball and Wrestling Championships. Her career also includes a stint with the WNBA Cleveland Rockers during their inaugural season in 1997.

A native of Quincy, Ill., Fonza earned her bachelor's degree from Western Illinois in 1992. She is a member of the National Athletic Trainers' Association and an alumna of Phi Kappa Phi Fraternity.





Ami Bracey has worked with MSE for 20 years, and currently serves as the equipment manager for both the Mystics and Go-Go, where she is responsible for all team equipment both at home and on the road for the team.

Bracey and her husband, Jordan, have three kids, Jaylen, Jayson and Aubrey. She graduated from Bowie State University with a BS in Psychology, where she played volleyball and softball.



Sarah is starting her fourth season with the Mystics and can help with most things that have to do with improving performance, staying healthy, and career longevity. Owner of Strength & Performance Training, Inc in Fairfax, VA. Spent 8-years as a S&C coach at the NCAA D1 level. Sarah is married to Ryan and they have two children: Arabella (8) and Duke (6).




Emma Skinker begins her third season with the Washington Mystics. Skinker originally joined the team as the Video Coordinator Assistant. She served as a Basketball Operation Intern for the Washington Wizards in the 2018-19 NBA season. As part of her role with the Mystics, Skinker is responsible for assisting with team housing, travel, and team services. Before joining the Mystics, Skinker was the first female men's basketball student manager at the University of Maryland.


WASHINGTON MYSTICS





# TEAM





# mystics 2020 ROSTER



NUM	PLAYER	POS	HT	WT	DOB	FROM	YRS
7	Ariel Atkins	G	5-11	160	07/30/96	Texas	2
17	Essence Carson	G/F	6-0	163	07/28/86	Rutgers	12
81	Alaina Coates	С	6-4	225	04/07/95	South Carolina	2
11	Elena Delle Donne	F/G	6-5	187	09/05/89	Delaware	7
21	Tianna Hawkins	F	6-3	193	03/02/91	Maryland	6
2	Myisha Hines-Allen	F	6-2	200	05/30/96	Louisville	2
1	Kiara Leslie	G	6-0	175	12/06/95	NC State	1
33	Emma Meesseman	F	6-4	182	05/13/93	Belgium	6
5	Leilani Mitchell	G	5-5	138	06/15/85	Utah	11
10	Shey Peddy	G	5-7	147	10/28/88	Temple	1
23	Aerial Powers	F	6-0	157	01/17/94	Michigan State	4

**Head Coach & General Manager:** Mike Thibault (St. Martin's)

Assistant General Manager: Maria Giovannetti (VCU)

Associate Head Coach: Eric Thbault (Missouri)

Assistant Coach: Asjha Jones (Connecticut)

**Director of Player Development:** Sefu Bernard (University of Windsor)

Head Athletic Trainer: Chalisa Fonza (Ohio State)

Strength and Conditioning Coach: Sarah Walls

**Director of Video Operations:** Daniel Villareal (USC)

Mental Performance Coach: Stu Singer (University of the Rockies)

**Basketball Operations Coordinator:** Emma Skinker (University of Maryland)

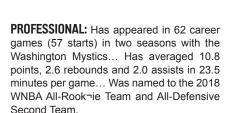
**Equipment Manager:** Ami Bracey (Bowie State)

WASHINGTON MYSTICS

## mystics

#### **2020 ROSTER**





**2019:** Saw action in 33 games (all starts)... Aver¬aged 10.3 points, 2.8 rebounds and 1.9 assists in 24.3 minutes per game... Shot .416 from the field and .811 from the free-throw line... Scored a season-high 23 points on 9/3 vs. New York... Scored 10+ points on 19 occasions...Tied a career-high 5 assists on 8/16 vs. Minnesota...Led the team In steals per game with 1.5... totaled five-plus steals three times...Averaged three or more assists 12 times.

**2018:** Saw action in 29 games (24 starts)... Averaged 11.3 points, 2.4 rebounds and 2.1 assists in 22.5 minutes per game... Shot .432 from the field and .824 from the free-throw line... Scored a career-high 26 points on 8/12 vs. Dallas... Scored 10+ points on 17 occasions...Went a perfect 5-5 from three-point territory on 8/12...Grabbed a season-high seven rebounds on 7/13.

**PLAYOFFS:** Totaled 18 career playoff games (all starts) averaging 11.3 points, 3.2 rebounds and 2.1 assists... 2019: Averaged a career-best 2.3 assists in nine games...2018: Averaged 15.2 points, 3.7 rebounds, 1.9 assists and 1.1 steals in nine playoff games. Shot .424 from three-point territory and .480



percent from the field.

COLLEGE HIGHLIGHTS: Played in 121 career games with 100 starts in four years at Texas...Scored in double figures 81 times in her career and her 1.497 points ranks 20th all-time at Texas...AP Honorable Mention All-America for the 2017-2018 season...Voted to: All-Big 12 (2016 Second Team, 2017 First Team, 2018 First Team), Big 12 All-Defensive Team (2017, 2018), Big 12 All-Tournament Team (2018), Big 12 All-Freshman Team (2015), NCAA Bridgeport All-Regional Team (2016)... Career three-point percentage of 37.3 ranks sixth all-time in Texas history... Was the only player in the Big 12 Conference to rank among the league's top-20 in the eight statistical categories of points per game, rebounds per game, assists per game, steals per game, assist-to-turnover ratio, field-goal percentage, three-point fieldgoal percentage and free-throw percentage in 2017-18... Shot 53.4 percent (197-of-369) from the field, 42 percent (50-of-119) from three-point range and 85.9 percent (79-of-92) from the free-throw line in her senior year.

**PERSONAL:** Born in Dallas, Texas...Daughter of LaShonda and Byron Atkins...Has an older sister, Jessica and a younger brother, Byron Jr...Majored in Sport Management... Participated in the U.S. Olympic Committee's Finding Leaders Among Minorities Everywhere (FLAME) program during the summer of 2016...Played four varsity seasons at Duncanville High School, where she earned consensus All-American honors and

#7

Position: Guard Height/Weight: 5-11/160 Birth Date: 07/30/1996

College: Texas

**Hometown**: Houston, TX

WNBA Experience: 2

led her team to a pair of Texas UIL Class 5A state titles (2012, 2013), a 105-game winning streak, and a combined record of 148-10...Played in the McDonald's All American Game in Chicago (April 2, 2014).

**CAREER TRANSACTIONS:** Drafted by the Mystics with the seventh overall pick in the 2018 WNBA draft...Signed with the Mystics on April 16, 2018.



#### **CAREER STATS**

#### **CAREER REGULAR SEASON TOTALS**

YEAR-TEAN	1 G	GS	MIN	FG	FGA	FG%	3P	3PA	3P%	FT	FTA	FT%	OREB	DREB	TRB	AST	STL	BLK	TO	PF	PTS	RPG	APG	PPG
2018-WAS	29	24	652	120	278	.432	45	126	.357	42	51	.824	28	41	69	60	39	10	38	73	327	2.4	2.1	11.3
2019-WAS	33	33	804	123	296	.416	51	143	.357	43	53	.811	24	69	93	64	48	18	34	73	340	2.8	1.9	10.3
TOTALS	62	57	1456	243	574	.423	96	269	.357	85	104	.817	52	110	162	124	87	28	72	146	667	2.6	2.0	10.8

#### **CAREER PLAYOFF TOTALS**

YEAR-TEAN	/I G	GS	MIN	FG	FGA	FG%	3P	3PA	3P%	FT	FTA	FT%	OREB	DREB	TRB	AST	STL	BLK	TO	PF	PTS	RPG	APG	PPG
2018-WAS	9	9	251	47	98	.480	14	33	.424	29	33	.879	14	19	33	17	10	1	8	24	137	3.7	1.9	15.2
2019-WAS	9	9	179	22	59	.373	9	27	.333	13	14	.929	8	16	24	21	8	0	11	22	66	2.7	2.3	7.3
TOTALS	18	18	429	69	157	.439	23	60	.383	42	47	.894	22	35	57	38	18	1	19	46	203	3.2	2.1	11.3

#### **CAREER HIGHS**

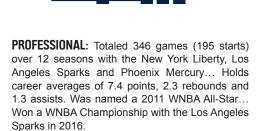
Minutes         33, 09/03/2019         WAS         @ NYL         Minutes           Field Goals         8, 06/01/2019         WAS         vs. ATL (2 times)         Field Goals           Field Goal Attempts         16, 06/26/2019         WAS         @ CHI (2 times)         Field Goal Attempt           Three-Point Field Goals         5, 08/02/2019         WAS         @ SEA (3 times)         Three-Point Field           Three-Point Attempts         10, 05/27/2018         WAS         vs. MIN         Three-Point Attempts           Offensive Rebounds         5, 07/13/2018         WAS         vs. CHI         Offensive Rebounds           Defensive Rebounds         5, 08/16/2019         WAS         @ MIN         Defensive Rebounds           Total Rebounds         7, 09/03/2019         WAS         @ NY (2 times)         Total Rebounds	3:	3, 09/09/2018	WAS	@ OF A
Field Goal Attempts Three-Point Field Goals Three-Point Attempts Three-Point Attempts Offensive Rebounds Total Rebounds Total Rebounds Total Rebounds Tele Goal Attempts Three-Point Attempts Three-Point Attempts Three-Point Attempts Three-Point Attempts Total Rebounds	11		VVAS	@ SEA
Three-Point Field Goals Three-Point Attempts Three-Point Attempts Offensive Rebounds Total Rebounds Three-Point Field WAS		0, 09/07/2018	WAS	@ SEA
Three-Point Attempts         10,         05/27/2018         WAS         vs. MIN         Three-Point Attent           Offensive Rebounds         5,         07/13/2018         WAS         vs. CHI         Offensive Rebound           Defensive Rebounds         5,         08/16/2019         WAS         @ MIN         Defensive Rebounds           Total Rebounds         7,         09/03/2019         WAS         @ NY (2 times)         Total Rebounds	ots 1	5, 09/09/2018	WAS	@ SEA
Offensive Rebounds 5, 07/13/2018 WAS vs. CHI Offensive Rebound Defensive Rebounds 5, 08/16/2019 WAS @ MIN Defensive Rebounds 7, 09/03/2019 WAS @ NY (2 times) Total Rebounds	Goals 3	, 10/08/2019	WAS	@ CON (4 times)
Defensive Rebounds 5, 08/16/2019 WAS @ MIN Defensive Rebounds 7, 09/03/2019 WAS @ NY (2 times) Total Rebounds	mpts 6	, 10/08/2019	WAS	@ CON (2 times)
Total Rebounds 7, 09/03/2019 WAS @ NY (2 times) Total Rebounds	nds 6,	, 09/04/2018	WAS	@ ATL
., ., ., ., ., ., ., ., ., ., ., ., ., .	nds 6	, 08/31/2018	WAS	vs. ATL
5 00/00/0040 NAA DAL/E/L 1	8,	, 08/31/2018	WAS	vs. ATL
Assists 5, 09/06/2019 WAS vs. DAL (5 times) Assists	4	, 09/19/2019	WAS	vs. LAV
Steals 5, 08/16/2019 WAS @ MIN (3 times) Steals	3,	, 09/29/2019	WAS	vs. CON (3 times)
Blocks 3, 07/07/2019 WAS @ LA (2 times) Blocks	1	, 08/28/2018	WAS	@ ATL
Points 26, 08/12/2018 WAS vs. DAL Points	2	3, 09/07/2018	WAS	@ SEA

WASHINGTON MYSTICS



#### 2020 **ROSTER**

## ESSENCE CARSON



**2019:** Saw action in 23 game (13 starts)... Averaged 5.8 points, 2.2 rebounds and 1.5 assists... Scored 20 points on 7-of-14 shooting including a go-ahead three-pointer with 45.8 seconds left in the win against Las Vegas on May 31, marked the most points in a game since 2013...Scored in double figures five times in 23 games... Missed 11 games with a calf injury.

2018: Appeared in 34 games (15 starts) for Los Angeles...Averaged 7.5 points and 2.6 rebounds per game on the season...Knocked down a career-best 39 three-pointers on the season, while attempting a career-high 108...Shot .361 percent from three-point range, the second highest percentage from beyond the arc in her career (.387 percent in 2011)...Had five games in which she made a season-best three three-pointers...Missed only one free throw on the season, shooting .938 percent from the line (15-of-16)...Grabbed 90 total rebounds on the year, the most she's pulled down since 2012 when she recorded 117 on the season...matched her 2011 rebound total for the second most she's had in a season...Scored a season-high 18 points on July 10 at Seattle in 31 minutes of play...Scored in double figures nine times on the season, including four games of 15+ points.

**2017:** Played 24 games (14 starts)... Averaged 19.3 minutes, 4.8 points, 1.7 rebounds, 1.2 assists and 0.63 steals... Had three games in which she scored 10- plus points... Tallied a season high 33 minutes, 15 points and 5 rebounds @ Indiana on 5/24... Missed seven games with right elbow strain



and two games with groin pull.

**2016:** Played and started in all 34 games for the Sparks... Averaged 8.1 points, 2.0 rebounds, 1.5 assists and 1.0 steals per game in her first season with Los Angeles... Led the team in free throw percentage (.891), but didn't have enough attempts to qualify for the WNBA leader board.

**2015:** Saw action in 33 games (12 starts) with the Liberty... Averaged 6.1 points, 2.3 rebounds and 1.3 assists in 19.5 minutes per game...Scored a season-high 16 points on 7/15 vs. San Antonio Stars...Scored seven-plus points in 14 games... Grabbed a season-high eight rebounds on 9/3 vs. Chicago.

**2014:** Played in 26 games (11 starts)... Averaged 3.3 points and 1.7 rebounds in 14.0 points per game...Scored in double-digits in two games ...At the time had the third highest free throw percentage of her career (83.3%).. Had a season-high of 14 points at Minnesota on 5/24.

**2013:** Appeared in four games (all starts)... Averaged 14.3 points, 5.5 rebounds and 1.8 assists through four games ... Missed remainder of 2013 season due to torn left anterior cruciate ligament during game at Atlanta on 6/7... Underwent successful surgery on June 26 to repair torn left ACL.

**2012:** Appeared in 34 games (23 starts)... Averaged 11.6 points, 3.4 rebounds and 1.7 assists ... Scored in double figures in 20 games, including three 20-point games... Had one double-double with 14 points and 11 rebounds at Chicago on 7/6, the 11 rebounds established a career high...Set a career-high six assists vs. Washington on 9/1.

**2011:** Appeared in 32 games (five starts), averaging 11.3 points, 2.8 rebounds and 1.7 assists ... Scored in double figures in 19 games, including two 20-point contests...Tied her career-highs for

2020 MEDIA GUIDE

#17

**Position**: Guard/Forward **Height/Weight**: 6-0/163

**Birth Date**: 07/28/1986

College: Rutgers

Hometown: Paterson, NJ

**WNBA Experience**: 12

rebounds and assists, registering eight rebounds (ATL, 6/14 and CON, 8/18) and five assists (at CHI, 6/17 and ATL, 7/13)... Selected to represent the Eastern Conference in the 2011 WNBA All-Star Game.

**2010:** Appeared in 34 games off the bench...Averaged 3.7 points and 1.6 rebounds...Reached double figures in the season opener with 11 points against Chicago on 5/16...Registered 5-plus points in 13 games.

**2009:** Appeared in 34 games (all starts)... Averaged 10.0 points and 2.1 assists in25.3 minutes per game...Scored 10-plus points 17 times and 20-plus points twice... Grabbed five or more rebounds three times... Led the team in scoring six times and rebounds three times.

**2008:** Appeared in 34 games (30 starts)... Averaged 6.6 points and 2.2 rebounds in 19.0 minutes per game... Scored 10-plus points in eight games... Led the team in scoring twice and rebounding

Continued on Page 42



.333 8 31

2016-LA

2017-LA

2019-PHX

TOTALS

#### **CAREER STATS**

CAREER RI	EGUL	AR SE	ASON	TOTA	LS																			
YEAR-TEAN	1 G	GS	MIN	FG	FGA	FG%	3P	3PA	3P%	FT	FTA	FT%	OREB	DREB	TRB	AST	STL	BLK	T0	PF	PTS	RPG	APG	PPG
2008-NY	34	30	646	92	245	.376	8	29	.276	31	46	.674	25	51	76	31	32	8	35	49	223	2.2	0.9	6.6
2009-NY	34	34	859	131	321	.408	34	102	.333	44	48	.917	24	48	72	46	37	10	54	76	340	2.1	1.4	10.0
2010-NY	34	0	325	50	123	.407	4	25	.160	22	32	.688	14	40	54	25	14	8	26	23	126	1.6	0.7	3.7
2011-NY	32	5	725	139	318	.437	24	62	.387	59	80	.738	31	59	90	53	38	20	46	60	361	2.8	1.7	11.3
2012-NY	34	23	927	158	395	.400	36	105	.343	42	54	.778	29	88	117	58	37	25	59	52	394	3.4	1.7	11.6
2013-NY	4	4	118	22	40	.550	1	3	.333	12	14	.857	4	18	22	7	2	2	10	6	57	5.5	1.8	14.3
2014-NY	26	11	365	35	99	.354	7	24	.292	10	12	.833	9	34	43	23	9	4	26	23	87	1.7	0.9	3.3
2015-NY	33	12	642	78	205	.380	12	49	.245	34	44	.773	18	57	75	43	14	6	35	38	202	2.3	1.3	6.1
2016-LA	34	34	791	102	227	.449	23	64	.359	49	55	.891	12	56	68	52	37	8	42	46	276	2.0	1.5	8.1
2017-LA	24	14	464	42	104	.404	9	36	.250	21	24	.875	11	29	40	29	15	8	18	29	114	1.7	1.2	4.8
2018-LA	34	15	786	101	232	.435	39	108	.361	15	16	.938	10	80	90	31	29	12	21	51	256	2.6	0.9	7.5
2019-PHX	23	13	425	45	128	.352	14	41	.341	29	37	.784	11	40	51	35	12	8	17	23	133	2.2	1.5	5.8
TOTALS	346	195	7073	995	2437	.408	211	648	.326	368	462	.797	198	600	798	433	276	119	389	476	2569	2.3	1.3	7.4
CADEED DI	AVO	CE TO	TALC																					
CAREER PI				=0	=0.1	<b>30</b> 00/			272/									B11/	=-					770
YEAR-TEAN		GS	MIN	FG	FGA	FG%	3P	3PA	3P%	FT	FTA	FT%	OREB	DREB	TRB	AST	STL	BLK	TO	PF	PTS	RPG	APG	PPG
2008-NY	6	6	101	16	33	.485	1	6	.167	1	2	.500	1	8	9	5	1	2	4	11	34	1.5	0.8	5.7
2010-NY	5	0	125	30	56	.536	4	9	.444	4	5	.800	6	10	16	3	4	3	9	17	68	3.2	0.6	13.6
2011-NY	3	0	66	10	28	.357	1	5	.200	6	9	.667	4	6	10	4	6	1	6	5	27	3.3	1.3	9.0
2012-NY	2	2	57	6	24	.250	1	6	.167	0	0		1	7	8	2	1	1	4	2	13	4.0	1.0	6.5
2015-NY	6	0	85	11	26	.423	2	6	.333	1	1	1.000	2	4	6	4	1	0	3	4	25	1.0	0.7	4.2

#### **CAREER HIGHS**

.500 7

.000 5 7 .714 3

REGULAR SEASON	GAN	1ES			POSTSEASON GAN	IES			
Minutes	46,	06/26/2008	NY	vs. IND	Minutes	34,	10/14/2016	LA	vs. MIN
Field Goals	11,	07/08/2012	NY	vs. SAN (2 times)	Field Goals	9,	09/07/2010	NY	@ ATL (2 times)
Field Goal Attempts	21,	06/26/2008	NY	vs. IND	Field Goal Attempts	19,	08/29/2010	NY	@ IND
Three-Point Field Goals	4,	07/23/2009	NY	vs. SAC	Three-Point Field Goals	4,	10/14/2016	LA	vs. MIN
Three-Point Attempts	8,	07/24/2018	LA	vs. ATL (2 times)	Three-Point Attempts	6,	09/30/2016	LA	vs. CHI
Offensive Rebounds	5,	06/14/2011	NY	vs. ATL	Offensive Rebounds	3,	09/19/2011	NY	@ IND (2 times)
Defensive Rebounds	8,	09/03/2015	NY	vs. CHI (2 times)	Defensive Rebounds	4,	09/11/2019	PHX	@ CHI (3 times)
Total Rebounds	11,	07/06/2012	NY	@ CHI	Total Rebounds	5,	09/11/2019	PHX	@ CHI (4 times)
Assists	7,	06/30/2015	NY	@ CHI	Assists	3,	08/23/2018	LA	@ WAS (3 times)
Steals	5,	08/18/2011	NY	vs. CON	Steals	3,	10/09/2016	LA	@ MIN
Blocks	3,	07/10/2012	NY	@ IND (3 times)	Blocks	1,	08/21/2018	LA	vs. MIN (11 times)
Points	28,	09/10/2009	NY	@ DET	Points	20,	09/07/2010	NY	@ ATL (2 times)

WASHINGTON MYSTICS

#TOGETHERDC 2

6.7

3.1

4.0

6.3

1.2

## mystics

#### **2020 ROSTER**

# ALAINA COATES



**PROFESSIONAL:** Holds career averages of 3.1 points and 2.9 rebounds in 55 career games with Chicago, Minnesota and Atlanta.

**2019:** Appeared in 23 games with the Lynx (14 games) and Dream (nine games)...Averaged 2.6 points and 2.6 rebounds in 7.3 minutes per game...Scored a season-high and matched a career-high 10 points on 7/2 vs. Atlanta... Tied a career-high 10 rebounds on 7/5 vs. Las Vegas.

**2018:** Appeared in 32 games as a rookie for the Sky in 2018, averaging 3.4 points (on 56.8% shooting) and 3.2 rebounds in 11.4 minutes per contest. She scored a season-high 10 points on two occasions (July 3 at Dallas, July 10 vs. Las Vegas) and produced a pair of 10 rebound games (Aug. 10 vs. Connecticut, Aug. 18 at Indiana). The Irmo, South Carolina native missed the 2017 season due to ankle surgery.

COLLEGE HIGHLIGHTS: 2016-17: First-Team All-SEC and SEC All-Defensive Team...Team captain...Three time SEC Player of the Week... Led the SEC and was fourth in the nation in field goal percentage ... was 13th nationally and second in the conference in rebounds... Led the league with 11.1 rebounds in conference play ... averaged a double-double in SEC play -- 12.7 ppg, 11.1 rpg... Finished with 15 double-doubles. 2015-16: First-Team All-SEC selection by both the league's coaches and the Associated Press...Ranked ninth in the nation in double-doubles (20) and 19th in rebounding average (10.3); leading the SEC in both... Averaged a double-double in overall and in SEC play... Became the 31st player in program history to net 1,000 career points and

the fifth to do it with 900 rebounds... Recorded a double-double in each of South Carolina's NCAA Tournament games and was named to the Sioux Falls Regional All-Tournament Team.

**INTERNATIONAL:** During the 2019-20 WNBA offseason, Coates played for Hatay BSB (Turkey-KBSL), where she averaged 10.0 points and 6.2 rebounds per game... Spent the 2018-19 offseason playing for Zhejiang Far East of the Chinese League.

**PERSONAL:** Daughter of Pamela and Gary Coates, has an older brother, Gary...Uncle Ben Coates played in the NFL in the 1990s for the New England Patriots and one season for the Baltimore Ravens...Majored in sociology.

**CAREER TRANSACTIONS:** Selected in the 1st round (2nd overall) of the 2017 WNBA Draft by Chicago... Acquired by Minnesota on May 21, 2019 in exchange for a 3rd-round pick in the 2020 WNBA Draft... Signed by Atlanta on July 18 after being waived by Minnesota on July 14... Signed with Washington on June 29.

#81

Position: Center Height/Weight: 6-4/225 Birth Date: 04/07/1995 College: South Carolina

Hometown: Irmo, SC WNBA Experience: 2

#### **CAREER STATS**

#### **CAREER REGULAR SEASON TOTALS**

YEAR-TEAN	/I G	GS	MIN	FG	FGA	FG%	3P	3PA	3P%	FT	FTA	FT%	OREB	DREB	TRB	AST	STL	BLK	TO	PF	PTS	RPG	APG	PPG
2018-CHI	32	0	364	42	74	.568	0	0		25	40	.625	39	63	102	13	6	7	17	58	109	3.2	0.4	3.4
2019-TOT	23	0	167	24	45	.533	0	0		12	21	.571	21	39	60	2	5	11	9	37	60	2.6	0.1	2.6
TOTALS	55	0	531	66	119	.555	0	0		37	61	.607	60	102	162	15	11	18	26	95	169	2.9	0.3	3.1

#### **CAREER HIGHS**

#### **REGULAR SEASON GAMES**

AA:	00	00/40/0040	0111	@ INID
Minutes	30,	08/18/2018	CHI	@ IND
Field Goals	5,	07/03/2018	CHI	@ DAL
Field Goal Attempts	7,	07/03/2018	CHI	@ DAL
Three-Point Field Goals	-			
Three-Point Attempts	-			
Offensive Rebounds	4,	08/18/2018	CHI	@ IND
Defensive Rebounds	8,	09/05/2019	ATL	vs. LAV (2 times)
Total Rebounds	10,	09/05/2019	ATL	vs. LAV (3 times)
Assists	3,	08/14/2018	CHI	@ MIN
Steals	1,	09/05/2019	ATL	vs. LAV (11 times)
Blocks	3,	08/20/2019	ATL	vs. CHI
Points	10,	07/02/2019	MIN	vs. ATL

WASHINGTON MYSTICS

#### **2020 ROSTER**



## ELENA **DELLE DONNE**



PROFESSIONAL: Has appeared in 190 career games (183 starts) with Chicago and Washington... Named the 2015, 2019 WNBA MVP... Led the Mystics to the franchise's first WNBA Championship... Became the first WNBA player to join the exclusive 50/40/90 club... All-WNBA First Team for the second consecutive season (2018, 2019)... Received the Dawn Staley Community Leadership Award two years in a row (2014, 2015)...Four-time WNBA All-Star starter (2013, 2014, 2015, 2018, 2019)...Averaged career-bests 23.4 ppg, 8.4 rpg and 2.0 bpg in 2015...Received the WNBA Cares Community Assist Award in July 2015...Recorded career-high 45 points, including a career-best 19-19 from the free throw line, and career-high six blocks against Atlanta on June 24...Voted All-WN-BA Second Team (2014) and All-WNBA First Team (2015, 2018)... Scored a season-high 32 points in an overtime win vs. Minnesota on August 11th, setting the Sky franchise record for most points by a rookie in a single game...Set a Sky franchise record for most free throws made in a season by a rookie (97)...Awarded the WNBA Rookie of the Month four times in 2013 (June, July, August and September) and was named the 2013 WNBA Rookie of the Year... Was named East Player of the Month in June and August (2018)... Received East Player of the Week recognition four times, the most by any Eastern Conference player (2018)... Was named Eastern Conference Player of the Week seven times (2019), the most of any WNBA player...Was named Eastern Conference Player of the Month during the 2019 season all three consecutive months (June-August).

**2019:** Averaged 19.5 points, 8.3 rebounds and 2.2 assists in 31 games (all starts), tying the most games she has played in a season since 2015... Shot a career-best .515 from the field, .430 from three-point range and .974 from the charity stripe... Led the team in points and rebounds... Totaled nine double-doubles on the season... Score 20+points on 15 occasions...Scored a season-high 30

points at New York on 9/3...Became the first WNBA player to join the exclusive 50/40/90 club. Ranked top 10 during the 2019 season in points (second), rebounds (fifth), three-point percentage (fourth), field goal percentage (seventh) and free throw percentage (first)... Was named Eastern Conference Player of the Week seven times (2019), the most of any WNBA player...Was named Eastern Conference Player of the Month during the 2019 season all three consecutive months (June-August).

2018: Started in 29 games... Led the team in points (20.7), rebounds (7.2) and blocks (1.4) per game... Shot .488 from the field and .405 from three-point territory, one of two Mystics to post shooting averages of .400 in FG% and 3P%... Shot .475 or better from the field for the third consecutive season... Averaged a career-best 2.3 assists per game... Scored 15+ points on 21 occasions, 20+ points on 18 occasions and 30+ points five times... Scored a season-high 36 points on 6/13 at Connecticut... Recorded a double-double on eight occasions... Was named East Player of the Month in June and August... Received East Player of the Week recognition four times, the most by any Eastern Conference player.

2017: Started in 25 out of 25 games played...led team in minutes per game (30.3)...Also led team in points per game (19.7)...Scored 10+ points in 10 games and 20+ points in 13 games...Scored a season high 37 points against Seattle on 9/1, including setting a career high in three-pointers made (6)...Second on team in rebounds per game (6.8), including a career high 16 boards against Connecticut on 8/29...Recorded five double-doubles...Averaged 1.4 blocks per game...Averaged careers highs in free throw percentage (.953) and field goal percentage (.494).

**2016:** Started in 28 out of 28 games played...Led team in points per game (21.5), tied with Tina Charles for first in the league...Led team in minutes

2020 MEDIA GUIDE

#11

Position: Forward/Guard Height/Weight: 6-5/187

Birth Date: 09/05/1989 College: Delaware

Hometown: Wilmington, DE

WNBA Experience: 7

per game (33.1), fourth in the league...Scored 10+ points in 26 games and 20+ points in 14 games... Recorded three double-doubles...Led team in points in 19 contests...Led the team in rebounds per game (7.0), ranked 11th in the league...Ranked fifth in the league for blocks per game (1.5)...Averaged career highs in field goal percentage (48.5) and assists per

game (1.9)...Recorded a career in field goals made (14) against Seattle on 7/17...Averaged .485 in field goals, .426 from three-point range (third in the league) and .935 from the free throw line (second in the league)...scored 601 total points this season, ranking sixth among the league.

2015: Was named the 2015 WNBA Most Valuable Player...Started in all 31 games played...Averaged a league-best 23.4 points per game and 8.4 rebounds per game...Led the WNBA in free throw percentage (.950)...Recorded the highest player efficiency rating in the WNBA (35.750)...Tallied 31 points, eight rebounds and four blocks in first game of the season...Scored 40 points and grabbed nine rebounds versus Tulsa (6/6)...Logged careerhighs 45 points and six blocks against Atlanta

Continued on Page 42



2019-WAS

TOTALS

#### **CAREER STATS**

CAREER R	EGUL	AR SE	ASON	TOTA	LS																			
YEAR-TEAN	/I G	GS	MIN	FG	FGA	FG%	3P	3PA	3P%	FT	FTA	FT%	OREB	DREB	TRB	AST	STL	BLK	T0	PF	PTS	RPG	APG	PPG
2013-CHI	30	30	941	172	404	.426	42	96	.438	157	169	.929	42	125	167	53	20	54	39	47	543	5.6	1.8	18.1
2014-CHI	16	9	408	91	212	.429	20	55	.364	84	90	.933	22	42	64	18	9	23	12	22	286	4.0	1.1	17.9
2015-CHI	31	31	1032	238	517	.460	42	134	.313	207	218	.950	60	200	260	42	33	63	36	52	725	8.4	1.4	23.4
2016-CHI	28	28	927	214	441	.485	43	101	.426	130	139	.935	48	149	197	53	16	43	35	64	601	7.0	1.9	21.5
2017-WAS	25	25	758	159	322	.494	33	85	.388	142	149	.953	39	130	169	41	21	36	38	49	493	6.8	1.6	19.7
2018-WAS	29	29	934	220	451	.488	49	121	.405	110	124	.887	43	167	210	67	26	40	26	49	599	7.2	2.3	20.7
2019-WAS	31	31	901	220	427	.515	52	121	.430	114	117	.974	48	208	256	68	18	40	30	32	606	8.3	2.2	19.5
TOTALS	190	183	5900	1314	2774	.474	281	713	.394	944	1006	.938	302	1021	1323	342	143	301	216	315	3853	7.0	1.8	20.3
CAREER D	I AVO	CC TO	TALC																					
CAREER P																								
YEAR-TEAN	/I G	GS	MIN	FG	FGA	FG%	3P	3PA	3 <b>P</b> %	FT	FTA	FT%	OREB	DREB	TRB	AST	STL	BLK	TO	PF	PTS	RPG	APG	PPG
2013-CHI	2	2	64	8	21	.381	0	3	.000	14	14	1.000	3	4	7	4	1	4	2	5	30	3.5	2.0	15.0
2014-CHI	9	9	279	53	110	.482	11	29	.379	34	37	.919	6	24	30	14	3	14	7	15	151	3.3	1.6	16.8
2015-CHI	3	3	109	23	46	.500	7	16	.438	12	12	1.000	6	13	19	6	2	3	6	7	65	6.3	2.0	21.7
2017-WAS	5	5	174	35	78	.467	8	18	.444	22	23	.957	20	20	40	10	0	4	8	10	100	8.0	2.0	20.0
2018-WAS	8	8	276	58	128	.453	9	26	.346	32	32	1.000	20	56	76	23	5	7	14	15	157	9.5	2.9	196

#### **CAREER HIGHS**

Three-Point Field Goals         6, 09/01/2017         WAS vs. SEA         Three-Point Field Goals         5, 09/24/2019         WAS @ LAV (2 times)           Three-Point Attempts         10, 05/27/2016         CHI @ SAS (3 times)         Three-Point Attempts         10, 09/21/2015         CHI vs. IND           Offensive Rebounds         6, 06/06/2014         CHI vs. LA         Offensive Rebounds         7, 08/26/2018         WAS @ ATL (2 times)           Defensive Rebounds         14, 06/04/2017         WAS vs. ATL         Defensive Rebounds         12, 08/28/2018         WAS @ ATL (2 times)           Total Rebounds         16, 07/31/2018         WAS @ ATL (2 times)         Total Rebounds         14 08/28/2018         WAS @ ATL           Assists         7, 05/20/2018         WAS vs. IND         Assists         6, 09/17/2019         WAS vs. LAV (2 times)           Steals         4, 07/31/2018         WAS vs. CHI (3 times)         Steals         2, 09/24/2019         WAS @ LAV (3 times)           Blocks         6, 06/24/2015         CHI vs. ATL         Blocks         4, 09/22/2019         WAS @ LAV (2 times)	REGULAR SEASON	GAN	IES			POSTSEASON GAN	IES			
Field Goal Attempts         27, 07/01/2016         CHI         vs. WAS         Field Goal Attempts         22, 09/17/2019         WAS         vs. LAV (3 times)           Three-Point Field Goals         6, 09/01/2017         WAS         vs. SEA         Three-Point Field Goals         5, 09/24/2019         WAS         @ LAV (2 times)           Three-Point Attempts         10, 05/27/2016         CHI         @ SAS (3 times)         Three-Point Attempts         10, 09/21/2015         CHI         vs. IND           Offensive Rebounds         6, 06/06/2014         CHI         vs. LA         Offensive Rebounds         7, 08/26/2018         WAS         @ ATL (2 times)           Defensive Rebounds         14, 06/04/2017         WAS         vs. ATL         Defensive Rebounds         12, 08/28/2018         WAS         @ ATL (2 times)           Total Rebounds         16, 07/31/2018         WAS         @ ATL (2 times)         Total Rebounds         14 08/28/2018         WAS         @ ATL           Assists         7, 05/20/2018         WAS         vs. IND         Assists         6, 09/17/2019         WAS         vs. LAV (2 times)           Steals         4, 07/31/2018         WAS         vs. CHI (3 times)         Steals         2, 09/24/2019         WAS         @ LAV (3 times)           Blocks	Minutes	44,	06/24/2015	CHI	vs. ATL	Minutes	40,	09/12/2014	CHI	vs. PHX
Three-Point Field Goals         6, 09/01/2017         WAS         vs. SEA         Three-Point Field Goals         5, 09/24/2019         WAS         @ LAV (2 times)           Three-Point Attempts         10, 05/27/2016         CHI         @ SAS (3 times)         Three-Point Attempts         10, 09/21/2015         CHI         vs. IND           Offensive Rebounds         6, 06/06/2014         CHI         vs. LA         Offensive Rebounds         7, 08/26/2018         WAS         @ ATL (2 times)           Defensive Rebounds         14, 06/04/2017         WAS         vs. ATL         Defensive Rebounds         12, 08/28/2018         WAS         @ ATL (2 times)           Total Rebounds         16, 07/31/2018         WAS         @ ATL (2 times)         Total Rebounds         14 08/28/2018         WAS         @ ATL           Assists         7, 05/20/2018         WAS         vs. IND         Assists         6, 09/17/2019         WAS         vs. LAV (2 times)           Steals         4, 07/31/2018         WAS         vs. CHI (3 times)         Steals         2, 09/24/2019         WAS         @ LAV (3 times)           Blocks         6, 06/24/2015         CHI         vs. ATL         Blocks         4, 09/22/2019         WAS         @ LAV (2 times)	Field Goals	14,	07/30/2019	WAS	vs. PHX (2 times)	Field Goals	15,	09/21/2015	CHI	vs. IND
Three-Point Attempts         10, 05/27/2016         CHI         @ SAS (3 times)         Three-Point Attempts         10, 09/21/2015         CHI         vs. IND           Offensive Rebounds         6, 06/06/2014         CHI         vs. LA         Offensive Rebounds         7, 08/26/2018         WAS         @ ATL (2 times)           Defensive Rebounds         14, 06/04/2017         WAS         vs. ATL         Defensive Rebounds         12, 08/28/2018         WAS         @ ATL (2 times)           Total Rebounds         16, 07/31/2018         WAS         @ ATL (2 times)         Total Rebounds         14 08/28/2018         WAS         @ ATL           Assists         7, 05/20/2018         WAS         vs. IND         Assists         6, 09/17/2019         WAS         vs. LAV (2 times)           Steals         4, 07/31/2018         WAS         vs. CHI (3 times)         Steals         2, 09/24/2019         WAS         @ LAV (3 times)           Blocks         6, 06/24/2015         CHI         vs. ATL         Blocks         4, 09/22/2019         WAS         @ LAV (2 times)	Field Goal Attempts	27,	07/01/2016	CHI	vs. WAS	Field Goal Attempts	22,	09/17/2019	WAS	vs. LAV (3 times)
Offensive Rebounds         6, 06/06/2014         CHI         vs. LA         Offensive Rebounds         7, 08/26/2018         WAS         @ ATL (2 times)           Defensive Rebounds         14, 06/04/2017         WAS         vs. ATL         Defensive Rebounds         12, 08/28/2018         WAS         @ ATL (2 times)           Total Rebounds         16, 07/31/2018         WAS         @ ATL (2 times)         Total Rebounds         14 08/28/2018         WAS         @ ATL           Assists         7, 05/20/2018         WAS         vs. IND         Assists         6, 09/17/2019         WAS         vs. LAV (2 times)           Steals         4, 07/31/2018         WAS         vs. CHI (3 times)         Steals         2, 09/24/2019         WAS         @ LAV (3 times)           Blocks         6, 06/24/2015         CHI         vs. ATL         Blocks         4, 09/22/2019         WAS         @ LAV (2 times)	Three-Point Field Goals	6,	09/01/2017	WAS	vs. SEA	Three-Point Field Goals	5,	09/24/2019	WAS	@ LAV (2 times)
Defensive Rebounds         14, 06/04/2017         WAS vs. ATL         Defensive Rebounds         12, 08/28/2018         WAS @ ATL (2 times)           Total Rebounds         16, 07/31/2018         WAS @ ATL (2 times)         Total Rebounds         14 08/28/2018         WAS @ ATL           Assists         7, 05/20/2018         WAS vs. IND         Assists         6, 09/17/2019         WAS vs. LAV (2 times)           Steals         4, 07/31/2018         WAS vs. CHI (3 times)         Steals         2, 09/24/2019         WAS @ LAV (3 times)           Blocks         6, 06/24/2015         CHI vs. ATL         Blocks         4, 09/22/2019         WAS @ LAV (2 times)	Three-Point Attempts	10,	05/27/2016	CHI	@ SAS (3 times)	Three-Point Attempts	10,	09/21/2015	CHI	vs. IND
Total Rebounds         16, 07/31/2018         WAS         @ ATL (2 times)         Total Rebounds         14 08/28/2018         WAS         @ ATL           Assists         7, 05/20/2018         WAS         vs. IND         Assists         6, 09/17/2019         WAS         vs. LAV (2 times)           Steals         4, 07/31/2018         WAS         vs. CHI (3 times)         Steals         2, 09/24/2019         WAS         @ LAV (3 times)           Blocks         6, 06/24/2015         CHI         vs. ATL         Blocks         4, 09/22/2019         WAS         @ LAV (2 times)	Offensive Rebounds	6,	06/06/2014	CHI	vs. LA	Offensive Rebounds	7,	08/26/2018	WAS	@ ATL (2 times)
Assists       7, 05/20/2018       WAS vs. IND       Assists       6, 09/17/2019       WAS vs. LAV (2 times)         Steals       4, 07/31/2018       WAS vs. CHI (3 times)       Steals       2, 09/24/2019       WAS @ LAV (3 times)         Blocks       6, 06/24/2015       CHI vs. ATL       Blocks       4, 09/22/2019       WAS @ LAV (2 times)	Defensive Rebounds	14,	06/04/2017	WAS	vs. ATL	Defensive Rebounds	12,	08/28/2018	WAS	@ ATL (2 times)
Steals         4, 07/31/2018         WAS vs. CHI (3 times)         Steals         2, 09/24/2019         WAS @ LAV (3 times)           Blocks         6, 06/24/2015         CHI vs. ATL         Blocks         4, 09/22/2019         WAS @ LAV (2 times)	Total Rebounds	16,	07/31/2018	WAS	@ ATL (2 times)	Total Rebounds	14	08/28/2018	WAS	@ ATL
Blocks 6, 06/24/2015 CHI vs. ATL Blocks 4, 09/22/2019 WAS @ LAV (2 times	Assists	7,	05/20/2018	WAS	vs. IND	Assists	6,	09/17/2019	WAS	vs. LAV (2 times)
, , , , , , , , , , , , , , , , , , , ,	Steals	4,	07/31/2018	WAS	vs. CHI (3 times)	Steals	2,	09/24/2019	WAS	@ LAV (3 times)
D :	Blocks	6,	06/24/2015	CHI	vs. ATL	Blocks	4,	09/22/2019	WAS	@ LAV (2 times)
Points 45, 06/24/2015 CHI vs. ATL Points 40, 09/21/2015 CHI vs. IND	Points	45,	06/24/2015	CHI	vs. ATL	Points	40,	09/21/2015	CHI	vs. IND

WASHINGTON MYSTICS

#TOGETHERDC 2

16.9

18.2

#### **2020 ROSTER**



# TIANNA HAWKINS



**PROFESSIONAL:** Has appeared in 187 career games (six start) with Seattle and Washington... Owns career averages of 5.8 points and 3.2 re¬bounds in 13.3 minutes per game...Has shot .485 percent from the field in her career.

**2019:** Averaged a career-best 9.5 points per game on .514 shooting...Shot a career-best .363 percent from three-point range...Tied a career-best 4.2 rebounds per game...Totaled 130 rebounds, the third consecutive season she has totaled at least 100+ rebounds per game... Grabbed a season high nine rebounds on 9/8 vs. Chicago... Scored a career-high 24 points on 7/10 vs. Phoenix and tied it on 9/8 vs. Chicago... Totaled 10+ points on 12 occasions.... Grabbed five-plus rebounds on 14 occasions.

**2018:** Appeared in 32 games (four starts)... Averaged 6.3 points and 3.5 rebounds in 16.6 minutes per game... Shot .443 from the field and .357 from the three-point line...Totaled 100+ rebounds for the second consecutive season...Scored seven or more points 13 times... Recorded a season-high 17 points (6-10 FG) on 5/22 vs. Las Vegas... Recorded 5+ rebounds on 12 occasions... Posted a season-high 12 rebounds on 5/30.

**2017:** Started in one out of 33 games played... Posted career high averages in four categories (16.6 minutes per game, 6.9 points per game, 4.2 rebounds per game, and .953 free throw percentage)...Played a career high 33 minutes against Minnesota on 6/9...Posted a career high 7-of-8 shooting from the free throw line against Indiana on 7/14... Grabbed a career high 11 rebounds against Indiana on 6/11...Collected a career high four steals against New York on 6/29...Scored a season high 15 points against Chicago on 6/25...Scored in double figures in nine games.

**2016:** Played in 24 games...Averaged 10.5 minutes per game...Shot a .494 average from the field...shot an average of .857 from the free throw line...Aver-

aged 4.7 points per game...Averaged 2.5 rebounds per game.

**2014:** Played in all 34 games...Averaged 10.6 minutes per game...Averaged 4.2 points per game... Shot .719 from the free throw line...Pulled down an average of 3.0 rebounds per game, including a career high nine boards in a victory over New York on May 30...Scored 10+ points in three games...Led team in rebounds in one contest.

**2013:** Scored a career and game-high 17 points and played a career high 24 minutes in Seattle's loss to Tulsa on June 22, 2013...Recorded a career-high 6 rebounds vs. Phoenix on Aug. 1, 2013...Played 23 minutes in her first WNBA game at Los Angeles on May 26, 2013, recording 6 points and 3 rebounds... Recorded her first WNBA assist against New York on June 28, 2013...Connected on her first WNBA three-pointer on June 22, 2013 vs. Tulsa...averaged 3.4 points per game and 9.7 minutes per game.

PLAYOFFS: Has appeared in 26 career playoff games (one start) with Seattle and Washington... Appeared in all nine games during the 2019 playoffs... Averaged 4.2 points and 2.3 rebounds per game... Shot a team-best .682 from the field and .600 from threepoint range... Scored 16 points (6-8 FG) on 10/1 vs. Connecticut... Appeared in nine postseason games (one start) during the 2018 playoffs for the Washington Mystics... Averaged 5.8 points and 2.9 rebounds in 23.6 minutes per game... Shot .444 from the field... Scored in double figures in three games... Recorded a playoff-best 17 points on 6-8 shooting at Atlanta (9/4)....In 2017 with Washington, made at least two field goals in four of her five postseason appearances... Scored playoff-high nine points on 4-5 from the field in Washington's opening-round matchup with Dallas...In 2014 with Washington, registered a career playoff-high 13 points on 6-9 from the field and 1-1 from 3-point range in 17 minutes in Game 2 of the first round against Indiana... In 2013 with Seattle, played six minutes in her only appear

#21

**Position**: Forward

Height/Weight: 6-3/193

**Birth Date**: 03/02/1991

College: Maryland

Hometown: Washington, DC

WNBA Experience: 6

ance...Grabbed two rebounds.

COLLEGE HIGHLIGHTS: No. 1 in NCAA with FG percentage of 62.3 (2012)... All-ACC Team (First Team, 2013...Second Team, 2012)...All-ACC Tournament Team (2012, 2013)... ACC Player of the Week (2/13/12; 2/20/12, 11/12/12)... Set school record for most rebounds in a game with 24 (vs. Wake Forest, Jan. 19, 2012)... ACC All-Academic Team (2010); ACC Rookie of the Week (2/21/10)... Averaged 18.0 points per game and 9.7 rebounds per game for Maryland in her senior season... Led Maryland to the Sweet Sixteen...All-ACC Team (First Team, 2013; Second Team, 2012).

**PERSONAL:** Full name is Tianna Marie Hawkins... Daughter of Latanya Hawkins...Born in Washington D.C....Majored in criminology and criminal justice at Maryland.

**CAREER TRANSACTIONS:** Acquired by the Mystics on April 14, 2014...Drafted No. 6 overall by the Seattle Storm in the 2013 WNBA Draft.



#### **CAREER STATS**

CAREER REGULAR	SEASON TOTALS
----------------	---------------

YEAR-TEAN	/I G	GS	MIN	FG	FGA	FG%	3P	3PA	3P%	FT	FTA	FT%	OREB	DREB	TRB	AST	STL	BLK	TO	PF	PTS	RPG	APG	PPG
2013-SEA	33	0	321	48	91	.527	5	21	.238	11	13	.846	17	35	52	6	9	4	22	59	112	1.6	0.2	3.4
2014-WAS	34	0	360	57	119	.479	5	17	.294	23	32	.719	49	54	103	17	14	7	33	69	142	3.0	0.5	4.2
2016-WAS	24	0	252	42	85	.494	11	22	.500	18	21	.857	24	35	59	10	5	4	23	52	113	2.5	0.4	4.7
2017-WAS	33	1	547	88	187	.471	12	46	.261	41	43	.953	43	95	138	11	18	8	25	78	229	4.2	0.3	6.9
2018-WAS	32	4	532	81	183	.443	25	70	.357	14	17	.824	36	77	113	24	16	12	36	79	201	3.5	0.8	6.3
2019-WAS	31	1	477	113	220	.514	33	91	.363	37	40	.925	47	83	130	23	14	4	35	77	296	4.2	0.7	9.5
TOTALS	187	6	2490	429	885	.485	91	267	.341	144	166	.867	216	379	595	91	76	39	174	414	1093	3.2	0.5	5.8

#### **CAREER PLAYOFF TOTALS**

YEAR-TEAN	/I G	GS	MIN	FG	FGA	FG%	3P	3PA	3P%	FT	FTA	FT%	OREB	DREB	TRB	AST	STL	BLK	TO	PF	PTS	RPG	APG	PPG
2013-SEA	1	0	6	0	2	.000	0	0		0	0		1	1	2	0	0	0	1	0	0	2.0	0.0	0.0
2014-WAS	2	0	26	7	10	.700	1	1	1.000	1	1	1.000	3	3	6	1	0	0	0	8	16	3.0	0.5	8.0
2017-WAS	5	0	69	11	23	.478	2	7	.286	2	2	1.000	5	5	10	2	0	1	1	16	26	2.0	0.4	5.2
2018-WAS	9	1	114	16	36	.444	7	21	.333	13	15	.867	8	18	26	5	2	2	5	11	52	2.9	0.6	5.8
2019-WAS	9	0	86	15	22	.682	6	10	.600	2	3	.667	5	16	21	5	2	0	8	16	38	2.3	0.6	4.2
TOTALS	26	1	299	49	93	.527	16	39	.410	18	21	.857	22	43	65	13	4	3	15	51	132	2.5	0.5	5.1

#### **CAREER HIGHS**

<b>REGULAR SEASON</b>	GAN	IES			POSTSEASON GAN	IES			
Minutes	35,	05/29/2018	WAS	@ SEA	Minutes	24,	09/07/2018	WAS	@ SEA
Field Goals	11,	07/10/2019	WAS	vs. PHX	Field Goals	6,	10/01/2019	WAS	vs. CON (3 times)
Field Goal Attempts	17,	07/10/2019	WAS	vs. PHX	Field Goal Attempts	9,	08/23/2014	WAS	vs. IND
Three-Point Field Goals	4,	09/08/2019	WAS	vs. CHI	Three-Point Field Goals	3,	10/01/2019	WAS	vs. CON (2 times)
Three-Point Attempts	7,	09/08/2019	WAS	vs. CHI (3 times)	Three-Point Attempts	5,	08/23/2018	WAS	vs. LAS
Offensive Rebounds	4,	08/06/2017	WAS	vs. PHX (4 times)	Offensive Rebounds	2,	09/22/2019	WAS	@ LAV (6 times)
Defensive Rebounds	9,	05/30/2018	WAS	@ PHX (2 times)	Defensive Rebounds	7,	08/31/2018	WAS	vs. ATL
Total Rebounds	12,	05/30/2018	WAS	@ PHX	Total Rebounds	9,	08/31/2018	WAS	vs. ATL
Assists	5,	08/25/2019	WAS	vs. NY	Assists	2,	10/08/2019	WAS	@ CON (2 ties)
Steals	4,	06/29/2017	WAS	vs. NY	Steals	1,	10/08/2019	WAS	@ CON (4 times)
Blocks	3,	06/13/2018	WAS	@ CON	Blocks	1,	09/07/2018	WAS	@ SEA (3 times)
Points	24,	09/08/2019	WAS	vs. CHI	Points	17,	09/04/2018	WAS	@ ATL

WASHINGTON MYSTICS



#### **2020 ROSTER**

## MYISHA **HINES-ALLEN**



**PROFESSIONAL:** Played in 51 career games (one start)...Has career averages of 3.0 points and 2.5 re-bounds in 9.1 minutes per game.

**2019:** Appeared in 27 games for the Mystics, averaging 2.3 points and 2.1 rebounds per game... Shot a career-best .375 percent from three-point range... Scored a season-high 13 points on 8/11/19 vs. Minnesota...Grabbed three-plus rebounds nine times.

**2018:** Appeared in 24 games (one start)... Averaged 3.8 points and 2.9 rebounds in 10.5 minutes per game...Shot .450 from the field and .333 from three-point territory...Scored a career-high 15 points while shooting .875 from the floor on (5/27)... Recorded two double-doubles.

COLLEGE HIGHLIGHTS: Played in 140 (130 starts) career games at Louisville, averaging 14.3 points and 8.2 rebounds per game...Second player in program history to have 1,000 pts and 1,000 rebs (joining Angel McCoughtry)....Three-time All-ACC...Was an All-American in 2017-18....Was a finalist for K. McClain Award as nation's top power forward in 2017-18... Finished the 2017-18 season second in the ACC for total rebounds and defensive rebounds per game... Made All-ACC First Team in 2016-17...Led the ACC in double-doubles (17) in the 16-17 season...Wade Trophy finalist in 2015-16...Was the only player in top five in scoring and rebounds in ACC play (15-16)... Made Third Team Freshman All-American (Full Court) and was an All-ACC Freshman in 2014-15.

**PLAYOFFS:** Totaled seven career playoff games with Washington, averaging 4.4 points and 2.4 rebounds per game... Appeared in one game off the bench during the 2019 playoffs...Played in six 2018 playoff games for the Washington Mystics...Averaged 5.2 points and 2.7 rebounds in 11.4 minutes per game... Shot .883 from the field (15-18 FG)...Totaled 5+ points in four games.

**PERSONAL:** Received her Bachelor's Degree in Sports Administration...Daughter of Robert Allen and Kim Allen...Has three sisters and two brothers... Grew up going to NY Liberty games...Modeled her game after LeBron James, Candace Parker, and Essence Carson.

**CAREER TRANSACTIONS:** 19th overall pick by Washington in 2018.

#2

Position: Forward Height/Weight: 6-2/200 Birth Date: 05/30/1996

College: Louisville

Hometown: Montclair, NJ

**WNBA Experience**: 2



#### **CAREER STATS**

<b>CAREER RI</b>	EGUL	AR SE	ASON	TOTAI	LS																			
YEAR-TEAN	1 G	GS	MIN	FG	FGA	FG%	3P	3PA	3P%	FT	FTA	FT%	OREB	DREB	TRB	AST	STL	BLK	TO	PF	PTS	RPG	APG	PPG
2018-WAS	24	0	252	36	80	.450	1	3	.333	17	26	.654	29	40	69	10	9	4	9	37	90	2.9	0.4	3.8
2019-WAS	27	0	211	25	69	.362	6	16	.375	7	12	.583	25	33	58	24	9	11	21	32	63	2.1	0.9	2.3
TOTALS	51	1	463	61	149	.409	7	19	.368	24	38	.632	54	73	127	34	18	15	30	69	153	2.1	0.9	2.3
CAREER PI	LAYO	FF TO	TALS																					
YEAR-TEAN	1 G	GS	MIN	FG	FGA	FG%	3P	3PA	3P%	FT	FTA	FT%	OREB	DREB	TRB	AST	STL	BLK	TO	PF	PTS	RPG	APG	PPG
2018-WAS	6	0	68	15	18	.833	1	1	1.000	0	0		4	12	16	3	1	0	0	11	31	2.7	0.5	5.2
2019-WAS	1	0	3	0	1	.000	0	1	.000	0	0		0	1	1	2	0	1	0	0	0	1.0	2.0	0.0
ZIATOT	7	n	72	15	10	790	1	2	500	n	n		Λ	12	17	5	1	1	n	11	21	2.4	0.7	44

#### **CAREER HIGHS**

<b>REGULAR SEASON</b>	GAN	IES			POSTSEASON GAI	<b>IES</b>			
Minutes	34,	05/29/2018	WAS	@ SEA	Minutes	21,	09/12/2018	WAS	vs. SEA
Field Goals	7,	05/27/2018	WAS	vs. MIN	Field Goals	4,	09/07/2018	WAS	@ SEA
Field Goal Attempts	12,	05/25/2019	WAS	@ CON	Field Goal Attempts	4,	09/12/2018	WAS	vs. SEA (2 times)
Three-Point Field Goals	1,	09/08/2019	WAS	vs. CHI (7 times)	Three-Point Field Goals	1,	08/23/2018	WAS	vs. LAS
Three-Point Attempts	3,	08/27/2019	WAS	vs. LA (2 times)	Three-Point Attempts	1,	09/22/2019	WAS	@ LAV (2 times)
Offensive Rebounds	7,	05/27/2018	WAS	vs. MIN	Offensive Rebounds	2,	09/02/2018	WAS	vs. ATL
Defensive Rebounds	9,	05/29/2018	WAS	@ SEA	Defensive Rebounds	4,	09/09/2018	WAS	@ SEA
Total Rebounds	13,	05/17/2018	WAS	vs. MIN	Total Rebounds	5,	09/02/2018	WAS	vs. ATL
Assists	4,	07/10/2019	WAS	vs. PHX	Assists	2,	09/22/2019	WAS	@ LAV (2 times)
Steals	2,	06/01/2018	WAS	@ LAV (2 times)	Steals	1,	09/07/2018	WAS	@ SEA
Blocks	2,	07/10/2019	WAS	vs. PHX (4 times)	Blocks	1,	09/22/2019	WAS	@ LAV
Points	15,	05/27/2018	WAS	vs. MIN	Points	8,	09/07/2018	WAS	@ SEA
		<u> </u>							

WASHINGTON MYSTICS



#### 2020 **ROSTER**





**COLLEGE HIGHLIGHTS:** Appeared in 67 games (seven starts) at the University of Maryland...Averaged 4.0 points and 2.8 rebounds in 10.9 minutes per game... Sat out the 2016-17 season at Maryland due to injury...Played two seasons as a graduate student at NC State (69 games, 61 starts), averaging 14.3 points, 6.6 rebounds and 2.2 assists per game...2014-15: Averaged 3.6 points, 2.7 rebounds, and 10.4 minutes per game...2015-16: Academic All-B1G...Averaged 4.4 points, 3.0 rebounds, and 11.3 minutes per game...2016-17: Did not play due to injury...Joined NC State after graduating from Maryland in the summer of 2017... Played two seasons as a graduate at North Carolina State...2017-18: ACC Academic Honor Roll...All-ACC Academic Team...Played in all 35 games for the Wolfpack, starting 27...Averaged 30.3 minutes, 12.7 points, 5.9 rebounds, 1.7 assists, and 1.0 steals per game... Shot 164-396 (.414) from the field and 39-120 (.325) from three-point range ...Scored 10+ points in a game on 26 occasions... Led the team in scoring or tied for the team lead 12 times...2018-19: AP All-American Honorable Mention...WBCA Coaches All-American Honorable Mention...WBCA All-American Regional Finalist... First Team All-ACC...All-ACC Defensive Team... Started all 34 games, averaging 33.4 minutes, 15.9 points, 7.2 rebounds, and 2.8 assists per game...Scored 10+



points 31 times and 20+ points nine times...Recorded 10 double-doubles ... Shot 197-of-474 (.416) from the field and 69-of-181 (.381) from three-point range... Went 78-of-109 (.716) at the free-throw line... Scored a season-high 31 points in a Jan. 6 win at Boston College ...Surpassed 1,000 career points (including her time at Maryland) in a win at Georgia Tech on Jan. 27.

**PERSONAL:** Daughter of Lisa and Calvin Leslie...Has four brothers: Michael, Janmar, Kevin, and C.J...Older brother C.J. Leslie played on the men's basketball team at NC State from 2010-13.

**CAREER TRANSACTIONS:** Was selected 10th overall by the Washington Mystics in 2019.

#1

Position: Guard Height/Weight: 6-0/175 Birth Date: 12/06/1995

College: NC State

**Hometown**: Holly Springs, NC

WNBA Experience: 1



#### 2020 **ROSTER**



## EMMA **MEESSEMAN**



**PROFESSIONAL:** Has appeared in 182 career games (130 starts) over six seasons with Washington...Has career averages of 11.2 points and 5.3 rebounds in 25.0 minutes per game...Was named to the 2015 All-Star as a re¬serve... Scored her 1,000th career point against the Atlanta Dream on June 5, 2016... Named Eastern Conference Player of the Week for games played June 6-12, 2016... Was named the 2019 WNBA Finals MVP, becoming the first reserve player in WNBA history to be named Finals MVP.

**2019:** Posted averages of 13.1 points, 4.2 rebounds and a career-high 3.2 assists per game last season while shooting .552 from the field and .422 from three-point range in 23 games (six starts)... Reached double-figures in all but five games for the Mystics... Was second on the team in field goal percentage (55.2%) and points per game (13.1)... Ranked third on the team in three-point percentage (42.2%)... defensive rebounds (3.0), assists (3.2) and blocks (0.7)... Grabbed a season-best 10 rebounds on 9/6 vs. Dallas... Totaled one double-double on the season (9/6 vs. Dallas)... Missed 11 games during the season to play for the Belgium National Team.

**2018:** Appeared in 34 games (17 Euroleague) for UMMC, averaging 12.8 points, 4.2 rebounds and 2.3 assists in 21.6 minutes per game...Shot .625 from the field and .714 from three-point territory...Scored 10+ points on 13 occasions...Scored a season-high 21 points on 4/22...In Euroleague play averaged 11.2 points and 5.7 rebounds in 25.5 minutes per game... Shot .548 from the field and .400 from the three-point line in 17 games...Scored 10+ points nine times...Totaled five or more rebounds on 12 occasions...Was awarded the Final Four Euroleague Women MVP.

2017: Started in 21 of 23 games played...was third on the team in minutes per game (28.4)... was second on the team in points per game (14.1)...scored 10+ points in 11 games and 20+ points in four games...scored a career high 30 points against Atlanta on 7/30 which also resulted in her only double-double of the season (10 rebounds)...was third on the team in rebounds per game (5.7)...dished out 2.8 assists per game, including a career high seven assists in two games...was first on the team in blocks per game (1.5)...averaged .482 from the field and .870 from the free throw line.

2016: Started in all 34 games for the third consecutive season...Second on team in both minutes per game (29.3) and points per game (15.2), career high averages...Led team in rebounds per game (5.6)...Led team in points in 17 games...led team in rebounds in 11 games...Posted five double-doubles this season...Scored in double figures in all but four games...Scored 10+ points in 23 games and 20+ points in seven games...Tied her career high in points with 24 against Los Angeles on 7/10...Scored in double figures for 25 consecutive games...Averaged .533 shooting from the field

**2015:** Was the only player for the second consecutive season to start in all 34 games... ranked second on the team in scoring with 11.6 points per game...First on team in rebounds, averaging 6.3 per game...blocked 1.4 shots per game...Posted three double-doubles... shot .556 from the field...Posted 17 10+ point games and five 20+ point games, including a career high 24-point performance against Tulsa on 6/19...Led team in scoring in 10 games... led team in rebounds in 14 games.

2014: The only Mystics player to start in all

2020 MEDIA GUIDE

#33

Position: Forward Height/Weight: 6-4/182 Birth Date: 05/13/1993 Hometown: Belgium

**WNBA Experience**: 6

34 games...Second on the team and fourth amongst sophomores in scoring, averaging 10.1 points per game...Played 27.4 minutes per game, third amongst sophomores...Pulled down 6.4 rebounds per game, first on the team and second amongst sophomores...Dished out a career high six assists in a victory over the Stars on June 24... Collected a career high five steals in a win over the Chicago Sky on June 13...Posted her second consecutive doubledouble of the season in a win over Connecticut on June 27, scoring a career high 22 points and tying her career high with 13 rebounds in backto-back contests...Posted five double-doubles, second amongst sophomores...Led team in scoring and in rebounds in eight contests... scored 10+ points in 15 games.

**2013:** Played in all 34 games for the Mystics this season, starting in one...averaged 14.7 minutes per game...Grabbed 3.1 rebounds per game, including a career-high of six boards on three occasions...scored 4.4 points per game...Scored in double figures in three games...Posted a career high 12 points on two occasions.

Continued on Page 43



#### **CAREER STATS**

CAREER R	EGUL	AR SE	ASON	TOTA	LS																			
YEAR-TEAN	1 G	GS	MIN	FG	FGA	FG%	3P	3PA	3P%	FT	FTA	FT%	OREB	DREB	TRB	AST	STL	BLK	TO	PF	PTS	RPG	APG	PPG
2013-WAS	34	1	498	66	148	.446	0	2	.000	17	21	.810	40	66	106	42	19	24	29	54	149	3.1	1.2	4.4
2014-WAS	34	34	931	146	281	.520	0	2	.000	50	55	.909	80	138	218	86	48	34	61	84	342	6.4	2.5	10.1
2015-WAS	34	34	924	178	320	.556	6	13	.462	34	41	.829	60	153	213	58	31	46	44	96	396	6.3	1.7	11.6
2016-WAS	34	34	996	210	394	.533	30	67	.448	68	85	.800	67	124	191	77	41	25	44	88	518	5.6	2.3	15.2
2017-WAS	23	21	653	135	280	.482	14	44	.318	40	46	.870	40	92	132	64	22	35	40	71	324	5.7	2.8	14.1
2019-WAS	23	6	543	122	221	.552	19	45	.422	38	42	.905	27	70	97	73	20	15	22	41	301	4.2	3.2	13.1
TOTALS	182	130	4545	857	1644	.521	69	173	.399	247	290	.852	314	643	957	400	181	179	240	434	2030	5.3	2.2	11.2
CAREER PI	LAYO	FF TO	TALS																					
YEAR-TEAN	1 G	GS	MIN	FG	FGA	FG%	3P	3PA	3P%	FT	FTA	FT%	OREB	DREB	TRB	AST	STL	BLK	TO	PF	PTS	RPG	APG	PPG
2013-WAS	3	0	38	5	11	.455	0	0		2	3	.667	3	1	4	3	0	3	4	2	12	1.3	1.0	4.0
2014-WAS	2	2	67	10	19	.526	0	0		5	5	1.000	4	12	16	0	3	2	8	6	25	8.0	0.0	12.5
2015-WAS	3	3	99	11	29	.379	1	4	.250	4	6	.667	7	13	29	4	0	4	5	7	27	6.7	1.3	9.0
2017-WAS	5	5	156	19	63	.302	3	13	.231	7	10	.700	12	15	27	13	7	8	3	10	48	5.4	2.6	9.6
2019-WAS	9	3	254	71	122	.582	18	31	.581	14	17	.824	12	38	50	22	10	8	8	24	174	5.6	2.4	19.3
TOTALS																								

#### **CAREER HIGHS**

<b>REGULAR SEASON</b>	GAN	IES			POSTSEASON GAM	IES			
Minutes	46,	06/14/2016	WAS	@ CON	Minutes	38,	09/19/2019 V	NAS	vs. LAV
Field Goals	14,	07/30/2017	WAS	@ ATL	Field Goals	12,	09/17/2019 V	NAS	vs. LAV
Field Goal Attempts	22,	07/30/2017	WAS	@ ATL	Field Goal Attempts	19,	09/19/2019 V	NAS	vs. LAV
Three-Point Field Goals	4,	08/31/2019	WAS	@ DAL (2 times)	Three-Point Field Goals	5,	09/19/2019 V	NAS	vs. LAV
Three-Point Attempts	5,	09/06/2019	WAS	vs. DAL (6 times)	Three-Point Attempts	7,	09/19/2019 V	NAS	vs. LAV
Offensive Rebounds	7,	08/16/2014	WAS	vs. NY	Offensive Rebounds	5,	09/06/2017 V	NAS	vs. DAL
Defensive Rebounds	9,	07/31/2015	WAS	@ SAN (2 times)	Defensive Rebounds	7,	09/17/2019 V	NAS	vs. LAV (2 times)
Total Rebounds	13,	05/26/2016	WAS	@ SEA (4 times)	Total Rebounds	10,	09/17/2019 V	NAS	vs. LAV (3 times)
Assists	8,	08/16/2019	WAS	@ MIN	Assists	5,	09/06/2017 V	NAS	vs. DAL
Steals	6,	06/22/2016	WAS	vs. IND	Steals	2,	10/10/2019 V	NAS	vs. CON (4 times)
Blocks	6,	06/19/2015	WAS	vs. TUL	Blocks	3,	10/08/2019 V	NAS	@ CON (3 times)
Points	30,	07/30/2017	WAS	@ ATL	Points	30,	09/19/2019 V	NAS	vs. LAV

WASHINGTON MYSTICS

# **2020 ROSTER**



# LEILANI **MITCHELL**



**PROFESSIONAL:** Totaled 345 career games (165 starts) over 11 WNBA season with the New York Liberty, Washington Mystics and Phoenix Mercury...Holds career averages of 6.4, 2.1 rebounds and 2.9 assists...Played the first six seasons of her career with the Liberty (2008-2013)...did not play in the WNBA in 2014 and only appeared in 10 games in 2016 with Washington after missing majority of season due to Olympics...Named WNBA Most Improved Player for the 2010 and 2019 seasons.

**2019:** Averaged a career-high in points (12.8), rebounds (3.0), field goal percentage (44.1) and minutes (30.3)...Ranked second in threepoint makes per game (2.3) this season and made at least three in 13 of the 32 games (27 starts) she played in...Ranked fourth in the league in three-point makes (74) and third in percentage (43.0%) while attempting the eighth-most in the league (172)...Matched the WNBA regular season record for most three pointers in a game (eight) on July 30 at Washington in a career-high (28) performance... Her seven threes in the second half matched the WNBA regular season record for most threes in a half... Her .667 percent from three-point range on July 30 is the best three-point percentage in a regular season game in WNBA history with a minimum of 12 attempts...Scored 10 or more points 21 times after doing so two times in 2018...Notched 11-consecutive double-digit scoring performances, a career high from July 20 to August 20...Notched her 1,000th-career assist on Sept. 8 against Las Vegas ... Notched her first-career double-double, scoring 18 points and dishing a season-high 11 assists on June 28 against Indiana. She shot a perfect 4-for-4 from three which is the second-most consecutive threes by a player in franchise history behind Briann January's five on May 31 ...

Became the 12th player in franchise history to score 1,000 points in Mercury uniform on August 27 at New York.

2018: Appeared in 31 games in 2018, missing two games in July following the birth of her son in Australia...missed third game on August 7 (coach's decision)...Scored a season-high 10 points twice (May 18 vs. Dallas and July 8 at Atlanta)...Dished a season-high eight assists on July 10 at Dallas...recorded five or more assists in five games on the season...Led all Mercury players off the bench in scoring (4.4 points per game) and assists (2.3 assists per game) on the season...Passed Anna DeForge this season for 10th place on the Mercury's alltime assists chart this season and now has 282 in her Mercury career...Shot .851 percent from the free throw line, her highest shooting percentage from the charity strip since 2015 when she shot .889 percent...Ranked fourth on the team in assists (70)...Has recorded 70 or more assists in all but one season (19 in 2016 after playing in only 10 games)...Knocked down a season-high three three-pointers twice (6/26 at New York and 8/20 against Indiana)...Played in her 300th-career game on 7/5 against Connecticut.

2017: One-of-five Mercury players to appear in all 34 games (seven starts), including the final three of the regular season...Scored in double-figures in 14 games this season, including eight of the first 10 games to begin the year...Finished in double-figures in a careerbest seven-straight games from 5/17-6/7... Scored a season-high 19 points off the bench on 5/27 against Dallas...Finished four-of-six (66.7%) from three-point range...Added four assists, three rebounds and three steals in the game...Finished the season with averages of 8.0 points and 3.6 assists per game, both were her highest averages since 2017 when

2020 MEDIA GUIDE



Position: Guard Height/Weight: 5-5/138 Birth Date: 06/15/85

College: Utah

Hometown: Richland, WA

WNBA Experience: 11

she averaged 9.3 points and 3.8 assists per game...Finished 14th in the WNBA in assists per game (3.6) and 12th in total assists (121)... Dished five or more assists in 14 games on the season...Recorded four or more assists in 19 games...Recorded a season-high eight assists on 8/4 at Connecticut... Finished with 80 rebounds in 2017, the third-most rebounds she's collected in a season (88 in 2010, 84 in 2012)...Grabbed a career-high five offensive rebounds on 6/18 at Los Angeles...Recorded a career-best 10 blocks on the season (previous high was six in 2010).

**2016:** Missed the first 24 games of the WNBA season to train with the Australian National Team and to compete for the Opals in the 2016 Rio Olympics...Signed with the Washington Mystics following the Olympics and appeared in 10 games... Finished the season with averages of 5.9 ppg and 1.9 apg in 10 games...Scored in all but two of the 10 games she appeared in...Scored a seasonhigh 20 points on 9/7 vs. Chicago...Shot

Continued on Page 44



# **CAREER STATS**

<b>CAREER RI</b>	EGUL	AR SE	ASON	TOTA	LS																			
YEAR-TEAN	1 G	GS	MIN	FG	FGA	FG%	3P	3PA	3P%	FT	FTA	FT%	OREB	DREB	TRB	AST	STL	BLK	T0	PF	PTS	RPG	APG	PPG
2008-NY	34	5	518	39	105	.371	19	47	.404	34	42	.810	14	43	57	97	17	3	39	43	131	1.7	2.9	3.9
2009-NY	34	2	436	30	100	.300	14	52	.269	6	6	100	8	33	41	76	9	2	26	46	80	1.2	2.2	2.4
2010-NY	34	34	978	105	238	.441	72	148	.486	35	43	.814	25	63	88	130	55	6	51	79	317	2.6	3.8	9.3
2011-NY	34	30	864	69	184	.375	43	118	.364	8	10	.800	17	56	73	100	44	3	43	77	189	2.1	2.9	5.6
2012-NY	34	25	908	79	193	.409	53	129	.411	9	12	.750	21	63	84	103	35	5	53	72	220	2.5	3.0	6.5
2013-NY	34	9	633	54	133	.406	32	85	.376	30	35	.857	18	53	71	66	26	4	34	37	170	2.1	1.9	5.0
2015-PHX	34	26	782	80	214	.374	44	111	.396	24	27	.889	12	60	72	91	35	4	48	57	228	2.1	2.7	6.7
2016-WAS	10	0	161	20	46	.435	11	31	.355	8	10	.800	3	14	17	19	1	0	13	17	59	1.7	1.9	5.9
2017-PHX	34	7	726	81	208	.389	36	100	.360	75	91	.824	13	67	80	121	32	10	53	46	273	2.4	3.6	8.0
2018-PHX	31	0	461	46	131	.351	31	91	.341	12	14	.857	10	33	43	70	14	6	36	40	135	1.4	2.3	4.4
2019-PHX	32	27	971	134	304	.441	74	172	.430	68	82	.829	16	80	96	128	30	10	57	78	410	3.0	4.0	12.8
TOTALS	345	165	7438	737	1856	.397	429	1084	.396	309	372	.831	157	565	722	1001	298	53	453	592	2212	2.1	2.9	6.4
OADEED DI		o	T.1.0																					
CAREER PI																								
YEAR-TEAN	1 G	GS	MIN	FG	FGA	FG%	3P	3PA	3 <b>P</b> %	FT	FTA	FT%	OREB	DREB	TRB	AST	STL	BLK	TO	PF	PTS	RPG	APG	PPG
2008-NY	6	0	62	9	21	.429	5	10	.500	6	6	100	0	2	2	8	0	0	6	5	29	0.3	1.3	4.8
2010-NY	5	5	145	5	22	.227	4	16	.250	2	2	100	4	12	16	18	4	0	10	11	16	3.2	3.6	3.2
2011-NY	3	3	78	6	17	.353	5	14	.357	0	0		3	2	5	5	1	1	3	9	17	1.7	1.7	5.7
2012-NY	2	0	31	2	8	.250	1	5	.200	0	0		2	1	3	1	0	0	3	5	5	1.5	0.5	2.5
2015-PHX	4	0	59	6	14	.429	3	6	.500	1	2	.500	0	7	7	14	6	1	1	4	16	1.8	3.5	4.0
2017-PHX	5	5	165	21	45	.467	12	25	.480	21	22	.955	1	13	14	19	6	2	16	15	75	2.8	3.8	15.0
2018-PHX	7	0	49	6	14	.429	0	5	0.0	0	0		1	1	2	6	1	1	3	1	12	0.3	0.9	1.7
2019-PHX	1	1	27	1	7	.143	1	4	.250	2	2	100	1	1	2	3	0	0	3	3	5	2.0	3.0	5.0
TOTALS	33	14	616	56	148	.378	31	85	.365	32	34	.941	12	39	51	74	18	5	45	53	175	1.5	2.2	5.3

# **CAREER HIGHS**

<b>REGULAR SEASON</b>	GAN	1ES			POSTSEASON GAM	ES			
Minutes	41,	08/20/2019	PHX	@ LAV	Minutes	36,	09/14/2017	PHX	@ LA
Field Goals	10,	08/27/2019	PHX	@ NY (2 times)	Field Goals	5,	09/14/2017	PHX	@ LA (2 times)
Field Goal Attempts	15,	07/30/2019	PHX	@ WAS (2 times)	Field Goal Attempts	10,	09/14/2017	PHX	@ LA (2 times)
Three-Point Field Goals	8,	07/30/2019	PHX	@ WAS	Three-Point Field Goals	5,	09/12/2017	PHX	@ LA
Three-Point Attempts	12,	07/30/2019	PHX	@ WAS	Three-Point Attempts	7,	09/12/2017	PHX	@ LA
Offensive Rebounds	5,	06/18/2017	PHX	@ LA	Offensive Rebounds	2,	09/27/2012	NY	@ CON (3 times)
Defensive Rebounds	7,	07/20/2010	NY	@ CON	Defensive Rebounds	6,	09/14/2017	PHX	@ LA
Total Rebounds	9,	06/14/2013	NY	vs. CON	Total Rebounds	6,	09/14/2017	PHX	@ LA (2 times)
Assists	11,	06/28/2019	PHX	vs. IND	Assists	6,	09/17/2015	PHX	vs. TUL (2 times
Steals	7,	07/15/2010	NY	vs. WAS	Steals	2,	09/17/2017	PHX	vs. LA (4 times)
Blocks	2,	08/25/2019	PHX	vs. CHI (5 times)	Blocks	1,	08/31/2018	PHX	vs. SEA (5 times
Points	29,	08/27/2019	PHX	at NY	Points	19,	09/12/2017	PHX	@LA

WASHINGTON MYSTICS

# mystics

# **2020 ROSTER**





**2019:** Appeared in 15 games for the Mystics...Averaged 1.7 points in 4.7 minutes of action...Scored a career-high nine points on 8/25 vs. Chicago.

**COLLEGE HIGHLIGHTS:** Played two years at Wright State (59 games, 56 starts) before transferring to Temple University (66 games, 65 starts) ... Averaged a career 15.2 points and 4.4 rebounds per game in 125 (121 starts) games...Averaged 15.8 points and 5.0 rebounds on .464 shooting at Temple (2010-11, 2011-12)...2007-08: Averaged 16.7 points, 3.8 rebounds and 3.7 assists in 30 games (29 starts)...Selected as the Horizon League Newcomer of the Year as well as being named to the First Team and All-Defensive Team...2008-09: Averaged 12.1 points, 3.7 rebounds and 4.0 assists in 33.4 minutes per game...Named to the Horizon League Second Team as well as to the All-Defensive Team for the second straight year...2010-11: Led the Owls with 14.1 points per game (eighth in the A-10)...Set Temple's all-time record for single-season steals with 104 to lead the team and rank second in the A-10... Atlantic 10 First Team selection...Also named to A-10 All-Defensive Team...2011-12: Averaged 17.6 points and 4.8 rebounds in 33.3 minutes per game... Started all 33 games... Ranked first in the A-10 in scoring (17.6 ppg) and second in steals (3.1 spg), which also ranked 17th in NCAA Division I...Named both the Atlantic 10 Player of the Year and Atlantic 10 Defensive Player of the Year, also earning first team honors in both for a second straight

**INTERNATIONAL:** During the 2019-20 season played for Botas SK (Turkey-KBSL) and Lattes Montpellier (France- LFB)...Averaged

10.3 points and 2.5 assists in Euroleague play...Played two seasons with TTT Riga (2018-19, 2017-18), two seasons for TSV 1880 Wasserburg (2016-17, 2015-16, 2014-15), the Flying Foxes Post SV Wien (2013-14), and Hapoel Rishon Le-Zion (2012-13)... 2018-19: Posted averages of 10.3 points, 5.3 assists and 4.3 rebounds on .571 shooting in 12 games for TTT Riga...Averaged 15.2 points, 4.6 rebounds and 5.3 assists in 18 games during Euroleague play for the TTT Riga... 2017-18: Averaged 9.3 points, 4.8 rebounds, 4.2 assists and 3.4 steals in 16 games for TTT Riga... In Euroleague play (seven games), posted averages of 17.3 points and 5.7 assists in 35.0 minutes per game...2016-17: Played in 37 total games (eight Eurocup), averaging 15.3 points, 4.6 rebounds, and 4.9 assists per game in league play... in Eurocup averaged 11.3 points, 7.1 rebounds and 4.6 assists on .451 shooting in eight games for TSV 1880 Wasserburg...2015-16: Played in 35 total games (six Eurocup) for TSV 18880 Wasserberg... Averaged 14.0 points, 5.7 rebounds and 5.7 assists in 29 games played...2014-15: Averaged 15.2 points, 4.7 rebounds, 2.9 assists and 3.2 steals per game... Appeared in 29 games for TSV 19990 Wasserburg...Shot .642 from the floor and .408 from three-point territory... In Eurocup play (six games) averaged 11.7 points and 3.3 rebounds per game...2013-14: Was named Eurbasket.com All-Austrian-Slovakian guard of the year... 2012-13: Played in 19 games for Hapoel Rishon Le-Zion... Averaged 16.5 points, 6.2 rebounds and 3.8 assists per game on .517 shooting.

**PERSONAL:** Majored in Psychology...If she wasn't playing professional basketball would

#10

**Position**: Guard

Height/Weight: 5-7/147

**Birth Date**: 10/28/1988

College: Temple

Hometown: Roxbury, MA

**WNBA Experience: 1** 

want to be a judge on the Food Network... Favorite foods are seafood, breakfast food, soul food and fruit.

**TRANSACTIONS:** Was drafted with the 23rd pick in the 2012 draft by the Indiana Fever (traded to Chicago Sky)...Signed by Washington on June 8, 2019... Was waived by the Mystics on July 11, 2019... Signed by the Mystics on June 29, 2020.



# **CAREER STATS**

# **CAREER REGULAR SEASON TOTALS**

YEAR-TEAN	/I G	GS	MIN	FG	FGA	FG%	3P	3PA	3P%	FT	FTA	FT%	OREB	DREB	TRB	AST	STL	BLK	TO	PF	PTS	RPG	APG	PPG
2019-WAS	15	0	71	8	13	.615	4	8	.500	6	6	100	1	8	9	8	4	0	3	8	26	0.6	0.5	1.7

# **CAREER HIGHS**

# **REGULAR SEASON GAMES**

Minutes	14,	08/25/2019	WAS	vs. NY
Field Goals	4,	08/25/2019	WAS	vs. NY
Field Goal Attempts	4,	08/25/2019	WAS	vs. NY
Three-Point Field Goals	1,	09/08/2019	WAS	vs. CHI (4 times)
Three-Point Attempts	2,	09/08/2019	WAS	vs. CHI
Offensive Rebounds	1,	06/23/2019	WAS	@ ATL
Defensive Rebounds	2,	09/03/2019	WAS	@ NY (2 times)
Total Rebounds	2,	09/03/2019	WAS	@ NY (2 times)
Assists	2,	09/08/2019	WAS	vs. CHI (3 times)
Steals	1,	08/27/2019	WAS	vs. LA (4 times)
Blocks	-			
Points	9,	08/25/2019	WAS	vs. NY

WASHINGTON MYSTICS

# stics 2020 ROSTER



# AERIAL POWERS

**PROFESSIONAL:** Has appeared in 98 career games (10 starts) in four seasons with Dallas and Washington...Owns career averages of 9.7 points and 3.1 rebounds in 18.3 minutes per game...Was named to the WNBA All-Rookie Teams in 2016.

**2019:** Saw action in 30 games (seven starts) for Washington... Averaged a career-best 11.4 points and 3.2 rebounds per game... Shot a career-best .434 from the floor... Reached double-figures on 17 occasions...Scored a career-high 24 points on 7/7 vs. Los Angeles and grabbed a season-best eight rebounds on 7/30 vs. Phoenix... Shot .800 from the charity stripe for the fourth consecutive season.

**2018:** Appeared in 24 games (15 Dallas, nine Washington)...Averaged 6.2 points and 2.8 rebounds in 14.4 minutes per game...Scored seven or more points in 12 games...Grabbed a season-high 10 rebounds on 8/17/18.

**2017:** Played in 12 of 34 games with one start... Averaged 10.8 points per game, 4.2 rebounds per game with 20.3 minutes played per game... Made her sophomore debut on 7/25 after being out with a hip injury since the end of the 2016 season... Made her first start for the season in Los Angeles on 7/30, breaking a career high in points with 23... Also broke a career high in steals recording three and in minutes with 30... Tied a career high in 3-point field goals made and a season high in attempts.

**2016:** Started in her first WNBA game in Minnesota on 7/9....Was one of two players to lead the team four times in scoring off the bench (5/27, 6/4, 6/8 and 6/30)... Set a career high of 21 points against Washington on 9/4... Scored double digits 15 times, including two streaks of three games straight.

COLLEGE HIGHLIGHTS: Declared for the draft af-

ter her redshirt junior year and was eligible as she was 22 years of age...First three-time All-Big Ten First Team honoree in MSU history...All-America Third Team (AP, espnW) and one of 15 finalists for Wooden Award as national player of the year in her junior season... Ranked 4th in Big Ten in both scoring and rebounding, averaging a near doubledouble... Scored career-high 45 points in 114-106 win over Minnesota on Feb. 22... First-Team All-Big Ten... First Spartan freshman to claim First-Team All-Big Ten honors...Had 47 career double-doubles making her the all-time MSU career double-double record holder...During her junior season, became MSU's all-time career and single-season scorer with 1,803 points over her career and 683 points for the season.

INTERNATIONAL: Was drafted by KEB Hanabank Bucheon of the Women's Korean Basketball League in the first round in 2016... Saw preseason action before returning back to the states to undergo hip surgery and recovery... Joined team Fenerbahce of Turkey of the KBSL for the 2017-18 season... Missed the first six games of the season due to an ankle injury... Returned strong, scoring double figures in eight consecutive games... Scored a season high of 31 points on Jan. 3... Ended her season averaging 12.4 points per game with 6.3 total rebounds per game... Shot over 80 percent behind the free throw line, and was amongst the top 10 best in the KBSL.

**PLAYOFFS:** Has appeared in 19 career playoff games with the Dallas Wings and Washington Mystics...Holds career averages of 7.1 points and 3.0 rebounds per game...Appeared in all nine 2019 postseason games for the Mystics... Averaged 7.6 points and 3.3 rebounds in 16.3 minutes per game... Reached double figures four times... Scored a 2019 playoff-high 15 points on 10/6 at Connecitcut... In

2020 MEDIA GUIDE



#23

Position: Guard/Forward Height/Weight: 6-0/157 Birth Date: 01/17/1994

College: Michigan State

Hometown: Detroit, MI WNBA Experience: 4

2018 with Washington, averaged 5.1 points and 2.3 rebounds in 10.0 minutes per game...In 2017 appeared in one playoff game for the Wings, recording 21 points and six rebounds.

**PERSONAL:** Daughter of Juan and Cecelia Powers... Majored in hospitality business... In high school, she was named to the Detroit Free Press and Detriot News All-State Dream Team as a senior... Led Country Day to four regional championships, the 2009 Class B state championship and 2010 Class B runner-up finish...Before taking up basketball, Aerial first took part in boxing at a young age with her father

**CAREER TRANSACTIONS:** Selected by the Dallas Wings as the fifth pick overall in the 2016 WNBA Draft... Was acquired by the Washington Mystics from the Dallas Wings on July 23, 2018 in exchange for Tayler Hill.



# **CAREER STATS**

CAREER RE	GUL	AR SE	ASON	TOTAI	S																			
YEAR-TEAM	l G	GS	MIN	FG	FGA	FG%	3P	3PA	3P%	FT	FTA	FT%	OREB	DREB	TRB	AST	STL	BLK	TO	PF	PTS	RPG	APG	PPG
2016-DAL	32	2	614	100	254	.394	32	87	.368	101	121	.835	27	60	87	35	33	7	51	74	333	2.7	1.1	10.4
2017-DAL	12	1	244	40	118	.229	13	42	.310	36	44	.818	17	33	50	18	5	6	18	20	129	4.2	1.5	10.8
2018-WAS/DAL	_ 24	0	345	48	122	.393	12	44	.273	40	46	.870	16	50	66	21	13	6	31	20	148	2.8	0.9	6.2
2019-WAS	30	7	593	108	249	.434	42	116	.362	85	98	.867	34	62	96	45	25	6	44	48	343	3.2	1.5	11.4
TOTALS	98	10	1796	296	743	.398	99	289	.343	262	309	.848	94	205	299	119	76	25	144	172	953	3.1	1.2	9.7
1017120			1700				••				-	.0 10	٠.				. •					•		
CAREER PL					7.10	.000						.010	0.	250								•		•
	.AYO			FG	FGA	FG%	3P	3PA	3P%	FT	FTA	FT%	OREB	DREB	TRB	AST	STL	BLK	TO	PF	PTS	RPG	APG	PPG
CAREER PL	.AYO	FF TO	TALS																					
CAREER PL YEAR-TEAM	.AYO	FF TO	TALS MIN	FG	FGA	FG%		3PA	3P%	FT	FTA	FT%			TRB	AST	STL			PF	PTS	RPG	APG	PPG
CAREER PL YEAR-TEAM 2017-DAL	AYO I G	FF TO	TALS MIN 24	<b>FG</b> 6	<b>FGA</b> 15	<b>FG%</b>	<b>3P</b>	<b>3PA</b> 3	<b>3P%</b> .333	<b>FT</b> 8	<b>FTA</b> 9	<b>FT%</b> .889	OREB 2	DREB 4	<b>TRB</b> 6	AST 3	STL 2	<b>BLK</b> 0		PF	<b>PTS</b> 21	<b>RPG</b> 4.0	<b>APG</b> 6.0	<b>PPG</b> 21.0

# **CAREER HIGHS**

REGULAR SEASON	GAN	IES			POSTSEASON GAM	IES			
Minutes	36,	08/11/2019	WAS	vs. MIN	Minutes	24,	09/06/2017	DAL	@ WAS
Field Goals	7,	07/07/2019	WAS	@ LA (3 times)	Field Goals	6,	09/06/2017	DAL	@ WAS
Field Goal Attempts	19,	06/04/2016	DAL	@ MIN	Field Goal Attempts	15,	08/31/2018	WAS	vs. ATL (2 times)
Three-Point Field Goals	4,	08/18/2019	WAS	vs. IND	Three-Point Field Goals	1,	09/29/2019	WAS	vs. CON (6 times
Three-Point Attempts	9,	06/04/2016	DAL	@ MIN	Three-Point Attempts	6,	09/22/2019	WAS	@ LAV
Offensive Rebounds	3,	08/11/2019	WAS	vs. MIN (9 times)	Offensive Rebounds	6,	08/31/2018	WAS	vs. ATL
Defensive Rebounds	9,	09/04/2016	DAL	vs. WAS	Defensive Rebounds	6,	10/06/2019	WAS	@ CON
Total Rebounds	10,	08/17/2018	WAS	vs. LA (2 times)	Total Rebounds	8,	10/06/2019	WAS	@ CON (2 times)
Assists	5,	08/23/2019	WAS	@ CHI	Assists	3,	10/08/2019	WAS	@ CON (3 times)
Steals	4,	07/29/2019	WAS	vs. CON	Steals	2,	09/09/2018	WAS	@ SEA (2 times)
Blocks	3,	07/30/2017	DAL	@ LA	Blocks	2,	08/23/2018	WAS	vs. LA
Points	24,	07/07/2019	WAS	@ LA	Points	21,	09/06/2017	DAL	@ WAS

WASHINGTON MYSTICS

# **2020 ROSTER**



# CARSON CONTINUED

**PLAYOFFS:** Has totaled 42 games (17 starts) with the New York Liberty, Los Angeles Sparks and Phoenix Mercury...Has appeared in the playoffs in nine of her 12 WNBA seasons, including five straight (2015-19)... Has two appearances in the WNBA Finals (2016, 2017)...Holds career averages of 6.3 points and 2.1 rebounds...Appeared in one game during the 2019 postseason for the Mercury averaging 4.0 points and 5.0 rebounds on .667 percent shooting...Has totaled 19 playoff games with the Los Angeles Sparks (2016-2018)...Appeared in two games during the 2018 postseason...Averaged 4.0 points and 2.0 rebounds...Saw action in eight games with the Sparks during the 2017 playoffs...Averaged 3.1 points and 1.1 assist...Started all nine playoff games for the Sparks in 2016...Averaged 6.7 points and 2.3 rebounds in 25.2 minutes per game...Competed in 22 playoff games with the New York Liberty (2008-2015)...Saw action in six games off the bench for the Liberty in 2015...Averaged 4.2 points...Started in two playoff games for the Liberty during the 2012 playoffs...Averaged 6.5 points, 4.0 rebounds and 1.0 assists per game... Averaged 9.0 points and 3.3 rebounds in three games for the Liberty in 2011... In five games off the bench, averaged a career-best 13.6 points and 3.2 rebounds... Shot .536 percent from the floor and .444 percent from three-point range...Started all six playoff games for the Liberty in 2008... Averaged 5.7 points and 1.5 rebounds per game...Scored 15 points on 9/22 at Connecticut.

**COLLEGE HIGHLIGHTS:** Graduated 17th on Rutgers' all-time scoring chart and 12th on all-time rebounding list... Averaged 9.5 ppg and 5.3 rpg for career... Named BIG EAST Defensive Player of the Year for three straight seasons... Earned All-BIG EAST Second Team in 2008; All-BIG EAST First Team, BIG EAST All-Tournament team honoree, Greensboro Regional All-Tournament Team, Kodak/WBCA Region I All-American, first team Metropolitan Basketball Writers Association selection and preseason Wade Watch list in 2007...Achieved a spot on the All-BIG EAST Second Team and the Metropolitan Basketball Writers Association (MBWA) All-Second Team in 2006...Named to the Metropolitan Basketball Writers Association (MBWA) All-Second Team and a BIG EAST Academic All-Star in 2005.

**INTERNATIONAL:** Has played overseas in Turkey, Spain, France, Hungary and Italy during WNBA off seasons...Played for Yakin Dogu in Turkey in 2017, winning the Turkish Cup, Turkish League Championship and EuroCup...Won the Queen's Cup in 2013 while playing for Rivas Ecopolis in the Spanish League in 2013... Member of the EuroLeague runner-ups, Bourges Basket, while playing in France in 2012...won the French League Championship that season...French Cup Runner up in 2010 while played for Bourges Basket.

**TRANSACTIONS:** Signed with the Mystics on June 26, 2020... Signed with the Mercury as a free agent on February 6, 2019... Signed by the Los Angeles Sparks on March 31, 2016 as a free agent... Selected 7th overall by the New York Liberty in the 2008 WNBA Draft.

**PERSONAL:** Born in Paterson, New Jersey ...Nickname is E ...Daughter of Stacey Robinson and the late Joseph Carson ...Second of three children ...Plays the piano, bass guitar, drums and saxophone, and produces music off the court ...Favorite singer is Mariah Carey ...Majored in psychology and minored in music while at Rutgers ...Graduated from Rosa Parks School for Fine and Performing Arts in here hometown, but competed athletically at Paterson Eastside High School ... Was an all-state volleyball player and ran track for the first time in the spring of 2004, winning the state 400-meter title...Has a pug named Champ

# DELLE DONNE **CONTINUED**

(6/24)...Broke a WNBA record she set in 2014 for most free throws made in a game without a miss with 19 (6/24)...Named Eastern Conference Player of the Week five times...Earned Eastern Conference Player of the Month Award in June...Recorded 10 double-doubles...Scored more than 30 points in four games... Ranked third in blocks per game (2.06) and in rebounds per game...Scored 33 points and grabbed eight rebounds versus Phoenix (8/9)...Scored her 1500th career point against Seattle (9/6)...Broke franchise records in most consecutive free throws made without a miss (54) and most free throws attempted in a single season (218)...Finished the season as the Sky's all-time single season scoring leader with 725 points..Became the sixth player in WNBA history to make 200 free throws in a season...Top player in the league to make more than 200 free throws (207) with the least amount of misses (11)...Became only the fifth player in WNBA history to score 40+ points in two or more games in her career...Is the fourth player in WNBA history with two games of 40 or more points in the same season...Shattered the WNBA

mark for most points through the first seven games of a season with a total of 221 points...Received the most All-Star votes in the Eastern Conference for the second consecutive season and the most of all players for the second time in three years...Was named to the All-WNBA First Team...Awarded the WNBA Cares Community Assist Award in July.

**2014**: Averaged 17.9 points and 4.0 rebounds per game while posting a .933 free throw percentage...Played in 16 regular season games due to the effects of Lyme Disease, but returned to play in all nine playoff games...2014 WNBA All-Star selection, second of career...Scored 20-plus points in four straight games to open the 2014 season...Named the WNBA's Eastern Conference Player of the Week for May 16 through May 25...Named WNBA Eastern Conference Player of the Month in May...Set career-high 16 rebounds against Los Angeles (6/6)...Set the WNBA record for the most free throws made without a miss in a single game with 16 (6/6)...Finished second in WNBA in FT percentage at .933 (minimum two free throws attempted per game).

2013: Named 2013 Rookie of the Year...Started in 31 games...Had the best debut for a Sky rookie in franchise history recording 22 points, eight rebounds and

# DELLE DONNE CONTINUED

four blocks, putting her third in WNBA history in points scored in a rookie debut...Recorded her first career double-double against Seattle with 12 points and 12 rebounds (7/2)...She was named WNBA Eastern Conference Player of the Week for June 24 through June 30 and July 1 through July 7...Was named WNBA Rookie of the Month in June, July, August and September...Became the first rookie in WNBA history to win the All-Star vote...Set a franchise record with 97 free throws made as a rookie...She set a franchise record for most blocks in a rookie season (54)...Scored 20+ points 13 times, which tied her for sixth all-time WNBA rookies...Finished the season with the second-highest free throw percentage (.929).

**PLAYOFFS:** Has played in 36 career playoff games with Chicago and Washington... Holds playoff averages of 18.2 points, 6.4 rebounds and 2.1 assists... Started all nine 2019 playoff games... Posted averages of 16.9 points, 6.6 rebounds and 2.0 assists... Shot a playoff-best .504 percent from the field and .394 from three-point range... Started eight 2018 postseason games for the Washington Mystics... Missed one playoff game due to a left knee injury... Led the team in minutes (34.5), points (19.6) and rebounds (9.5)... Shot .453 from the floor, second best on the team... Recorded 15+ points in all but two playoff games... Totaled double-digit rebounds in five games... Went a perfect 32-32 from the free-throw line... Totaled a postseasons career-best 76 rebounds (9.5 rebounds per game)... Averaged a career-best 2.9 assists per game... Started in all five playoff contests for Washington in 2017, averaging 20 points per game... Scored in double digits in all five games... Posted two double-doubles, scoring 25 points along with 11 rebounds in their first round single elimination victory over Dallas on 9/6 and 19 points along with 10 rebounds in their second round single elimination victory over New York on 9/10... Averaged 8.0 rebounds per game...In 2015, Recorded a double-double 14 points and 11 rebounds in Game 1 of the Eastern Conference Semifinals (9/17) with Chicago... Set the franchise record for most points scored 21.7 points and 6.3 rebounds during the postseason...In 2014, averaged 16.8 points in the playoffs with Chicago... Made 9-of-16 field goals and scored 21 points against Atlanta in Game 1 (8/22)... Went a perfect 22-for-22 from the free throw line in Games 2 and 3 of the Eastern Conference Semi Finals against Atlanta... Scored 34 points at Atlanta, including 17 in the 4th quarter, to lead the Sky to a Game 3 win in the Eastern Conference Semifinals (8/26)... Recorded 22 points in 28 minutes versus Phoenix in Game 2 of the WNBA Finals (9/9)... ln 2013, averaged 15.0 points in two games with Chicago..

**COLLEGE HIGHLIGHTS:** Attended University of Delaware...Consensus First Team All-American and National Player of the Year candidate in her junior and senior seasons...First UD player to be named an All-American...2013 recipient of Senior CLASS Award and Honda Award...Four-time All-CAA First Team selection... Three-time CAA Player of the Year...UD's all-time leading scorer for men's and women's basketball...Also, school leader in field goals made, three point field goal percentage, and blocks...Averaged 26 points (2nd in nation) and 8.5 rebounds per game as a senior...Led the nation in scoring with 28.1 points per game as a junior...Scored 54 points against James Madison on February 18, 2010 the highest point total of any player in women's college basketball that season...In the 2013 NCAA tournament, she became ninth player in women's NCAA history to score over 3,000 career points...Second fastest to reach 1,000 points in NCAA history (38 games)...3,039 career points are fifth most in women's NCAA history.

**PERSONAL:** Born September 5, 1989 in Wilmington, Delaware...Daughter of Ernest and Joan Delle Donne...Has an older brother, Gene, and sister, Lizzie...Attended high school at Ursuline Academy where she was three-time Gatorade Player of Year in state of Delaware.

**CAREER TRANSACTIONS:** Traded from the Chicago Sky to the Washington Mystics in exchange for Kahleah Copper, Stefanie Dolson and the Mystics' 2017 first round draft pick (#2 overall)...Selected in the first round (2nd overall) in the 2013 WNBA Draft by Chicago.

# MEESSEMAN CONTINUED

**PLAYOFFS**: Has appeared in 22 career playoff games (13 starts) with Washington... Holds career playoff averages of 13.0 points and 5.3 rebounds in 27.9 minutes per game... Appeared in all nine playoff games for the Mystics (three starts) during the 2019 postseason... Averaged 19.3 points, 5.6 rebounds and 2.4 assists during the playoffs while shooting .582 from the field and .581 from three-point range... Scored 20-plus points in six of the nine playoff games and ranked in the top 10 in points (fifth), field goal percentage (seventh) and three-point percentage (sixth) during the playoffs... Was named WNBA Finals MVP after posting averages of 17.8 points and 4.6 rebounds per game on .571 shooting from the field and .500 from three-point range off the bench in the finals.

**INTERNATIONAL:** Has appeared in international play for the Blue Cats leper (2009-2012), Villeneuve D'Ascq (2012-2014), Spartak Moskou (2014-2016) and Ekaterinburg (2016-2018)... Played for the Belgium National team in 2017 and 2018...Belgium finished in fourth place...Averaged 18.5 points, 10.7 rebounds and 2.5 assists in 30.0 minutes per game during the 2018 FIBA Women's Basketball World Cup.

PERSONAL: Meesseman is a 6-4 center from Belgium...In 2011, she was named FIBA's Europe Young Women's Player of the Year.

CAREER TRANSACTIONS: Selected by the Washington Mystics with the 19th pick in the second round of the 2013 WNBA Draft.

WASHINGTON MYSTICS

# **2020 ROSTER**



# MITCHELL CONTINUED

.700 percent from the field, including converting on five of her seven three-point attempts... Recorded three or more assists in five of the 10 games played in.

**2015:** Appeared in 34 games (26 starts) for the Phoenix Mercury... Averaged 6.7 points, 2.7 assists and 2.1 rebounds in 23.0 minutes per game...Shot .396 from three-point territory, the third consecutive season she shot .375 percent or better...Shot a career-best .889 percent from the charity stripe...Scored a season high-high 25 points on 6/12 at Indiana... Totaled 10-plus points nine times...Dished a season-high seven assists on 6/14 vs. Minnesota.

2014: Took the 2014 WNBA season off to spend time with her family in Australia.

**2013:** Averaged 5.0 points, 2.1 rebounds and 1.9 assists in 34 games (nine starts) for the Liberty... Shot a career-best .857 from the free-throw line... Reached double figures on seven occasions... Scored a season-high 16 points on 6/14 vs. Connecticut... Totaled 70+ rebounds for the fourth consecutive season.

**2012:** Appeared in 34 games (25 starts)... Averaged 6.5 points and 3.0 assists per game.. Scored in double-figures in nine games...Led the Liberty shooting .411 percent from three-point range (53-129)... Tied for first on the time with 53 made three-pointers and second with 103 assists.

**2011:** Averaged 5.6 points and 2.1 rebounds in 30 games (all starts)... Registered a career-high, scoring 24 points on 9/2 at Minnesota... Led the Liberty with most three-point field goals made in a game with six (9/2 at Minnesota).

**2010:** Started in all 24 games that she played... Averaged 9.3 points and 3.8 assists per game... Scored 10-plus points 14 times... Led the team in three-point field-goal percentage (48.6%) and was second in three-point field goals made (72)... Recipient of Most Improved Player of the Year award.

**2009:** Appeared in 34 games (two starts)...Averaged 2.4 points and 2.2 rebounds per game... Led the team in assists six times and rebounds once... Finished sophomore campaign, leading the WNBA in assists per turnover ratio (2.92).

**2008:** Appeared in 34 games with five starts...Ranked second in the WNBA for assists per turnover (2.49)... Scored in double figures twice and led the team in assists nine times.

**PLAYOFFS:** Has made eight playoff appearances in her career (2008, 2010, 2011, 2012, 2015, 2017, 2018, 2019)... Has appeared in 33 playoff games (14 starts), 17 with the Mercury... Has a playoff career average of 5.3 points and 2.2 assists... Started in the Mercury's only playoff game in 2019, averaging 5.0 points and 3.0 assists...Made appearances in seven playoff games for Phoenix in 2018... Averaged 1.7 points in 7.0 minutes of action... Started in all five of the Mercury's playoff games in 2017, averaging 15.0 points, 2.6 rebounds and 3.8 assists... Averaged playoff career highs in points per game (15.0) and assists per game (3.8)... Scored a playoff career-high 19 points at Los Angeles on September 12 in Game 1 of the WNBA Semifinals... Came off the bench in four playoff games for Phoenix in 2015, averaging 4.0 points and 3.5 assists while shooting .500 from three-point territory... Made a total of 16 playoff appearances with the New York Liberty (2008, 2010, 2011, 2012)... Averaged 2.5 points and 1.5 rebounds per game in two games during the 2012 WNBA playoffs... In three games (all starts) averaged 5.7 points and 1.7 assists for the Liberty during the 2011 playoffs... In five 2010 playoff games (all starts) averaged 3.2 points, 3.6 assists and 3.2 rebounds in 29.1 minutes per game... As a rookie, appeared in six games for the Liberty... Averaged 4.8 points and 1.3 assists per game... Shot .500 from three-point range and .429 percent from the floor.

**COLLEGE HIGHLIGHTS:** Averaged 16.8 points, 7.5 assists and 4.1 rebounds at Utah in senior season en route to a 2008 NCAA Tournament bid...Sat out 2006-07 season after transferring from Idaho to Utah...While at Idaho, named honorable mention All-American by the Associated Press and the WBCA, and was one of 11 finalists for the Nancy Lieberman Award, given to the nation's top point guard...Left Idaho as the school's career record for steals (323) and also a single-game record for three-pointers (seven).

INTERNATIONAL: Played for the UC Capitals of the WNBL in Australia during the 2018-19 WNBA offseason...averaged 12.4 points, 3.3 rebounds and 5.5 assists in 24 games...shot 41.7 percent (60-of-144) from three-point range on the season...Played for Hatay BSB in Turkey during the 2017-18 WNBA offseason...averaged 11.8 points and 4.1 assists in 22 Turkish Legaue games...averaged 12.1 points and 5.6 assists in EuroCup action...Spent the 2016-17 WNBA offseason with Sydney of the WNBL in Australia...Led Sydney to the WNBL title after leading the league in assists per game (6.0) and ranked seventh in scoring (16.0 ppg)...Member of the 2016 Australian national team that competed in the Rio Olympics• Spent the 2015-16 with the Adelaide Lightning of the WNBL in Australia...Averaged team highs in points per game (17.4) and assists per game (5.2)...Spent the 2014-15 season with Sydney of the WNBL in Australia... Led the league in assists per game with 5.6...averaged a team-high 12.5 points and 4.1 rebounds...Played with Australia in the 2014 FIBA World Championships for women which was her first stint on the national team and won a bronze medal...Played the 2013-14 season with Dandenong of the WNBL in Australia... Averaged 11.9 points and a team-high 5.4 assists while shooting .453 percent from the field and .411 percent from three-point range...Also has played professionally in Croatia and France.

# MITCHELL CONTINUED

**PERSONAL:** Leilani Stamah Mitchell was born in Richland, Wash. to Dennis Mitchell and the late Ellie Majid...Sister to Travis, Reggie, Tyler, Troy and Robbie ... Born in the United States, but holds dual citizenship with Australia, which is the native country of her mother ...Family consumer studies major at Utah ...Enjoys swimming and mountain biking ...Following her playing days, hopes to coach or teach ...Favorite singer is Usher...Guiltiest pleasure is candy.

**TRANSACTIONS:** Selected in the second round (25th overall) of the 2008 WNBA Draft by the Phoenix Mercury... Acquired by New York via trade with Phoenix in exchange for the Liberty's 2009 third round draft pick on May 7, 2008...Later signed as a free agent by the Mercury as a free agent on February 4, 2015...Re-signed with the Phoenix Mercury on June 5, 2019...Signed with the Washington Mystics on February 13, 2020.




WASHINGTON MYSTICS








# SEASON IN REVIEW







# 2019 **SEASON IN REVIEW**

INCLUDES GAMES OF SUNDAY, SEPTEMBER 8, 2019 WASHINGTON MYSTICS / MISCELLANEOUS STATISTICS

```
RECORD HOME
                 ROAD
                         OT
Overall 26-8 14-3 12-5
                       1- 0
EASTERN 13-3 8-0 5-3 1-0
WESTERN 13-5 6-3 7-2
TEAM WINNING & LOSING STREAKS:
    OVERALL
                          HOME
                                                ROAD
                          Win - 10
                                                Win - 2
    Win - 6
Long:Win - 6
                                                Win -
                          Win - 10
                                                      5
    Loss- 3
                          Loss- 2
                                                Loss- 1
Last:Win -09/08 vsCHI 100-86 Win -09/08 vsCHI 100-86 Win -09/03 @ NY
                                                                93 - 77
    Loss-08/23 @ CHI 78-85 Loss-07/13 vsLV 81-85 Loss-08/23 @ CHI 78-85
                                                     HOME ATTENDANCE
      WON LOST
                       OFFENSE
                                    VsOPP
                     70+ 26- 6 .500+ 15- 7
      0 1
                                                     17 Games
May
                     70< 0-2 .500< 11-0
June
           2
                                                     77,288
                                                             Total
July
      5 3
                       DEFENSE
                                                     4,546 Average
      9 2
                     70+ 19- 8
                                                     15,377
Aug.
                                                              High
      3 0
                     70< 7- 0
Sep.
MARGINS
        1 2 3
                   5
                     6
                       7 8 9 10 11 12 13 14 15 16 17 18 19 20 21 22 23
                        3
                     2
                          1
                             1
                                        2 1
                                               2
                                                     1
Won By:
Lost By:
             1 1
                        1 1
                                             1
       24 25 26 27 28 29 30 31 32 33 34 35 36 37 38 39 40 41 42 43 44 45 46+
Won By:
                   1
                    5
                                               1
                                                          1
Lost By:
At Start Of: OVERALL HOME
                          ROAD
                                        FG% OVERALL
                                                     HOME
                                                            ROAD
2nd- Ahead: 21-4 12-3 9-1
                                           5-8 1-3
                                                        4 - 5
                                   -44%
  -Behind: 5-4 2-0
                      3 - 4
                                                  5 - 0
                                45-49%
                                           9- 0
                                50-54%
55-59%
  - Tied: 0-0 0-0 0-0
                                          11- 0 7- 0
                                                        4 - 0
3rd- Ahead: 24-4 14-2 10-2
                                           1- 0 1- 0
                                           0-00-0
  -Behind: 2-4 0-1 2-3
                                  +60%
                                                        0 - 0
  - Tied: 0-0 0-0 0-0
4th- Ahead: 25-1 14-1 11-0
  -Behind: 1-6 0-1 1-5
  - Tied: 0-1 0-1
                        0 - 0
```



# 2019 GAME-BY-GAME

WASHINGTON MYSTICS								
Date Opponent	Team/Opp	Home R	Road Total	High Scoring	High Rebounds	High Assists	Opponent Scoring	Atten.
May 25 @Connecticut	L 69- 84	0 - 0	0-1 0-1	Meesseman-14	Sanders-9	Cloud-8	A. Thomas-23	7,913
Jun 1 ATLANTA	W 96- 75	1-0	0-1 1-1	Atkins-21	Hines-Allen-8	Toliver-5	Bentley-11	4,200
							Hayes-11	
Jun 5 CHICAGO	W103- 85	2-0	0-1 2-1	Toliver-19	Delle Donne-7	Toliver-6	DeShields-24	2,347
Jun 7 @New York	W 94- 85	2-0	1-1 3-1	Cloud-26	Delle Donne-8	Cloud-8	Charles-27	1,567
Jun 9 DALLAS	W 86- 62	3 - 0	1-1 4-1	Hawkins-21	Delle Donne-9	Toliver-6	Johnson-15	3,564
Jun 11 @Connecticut	L 75- 83	3 - 0	1-2 4-2	Atkins-18	Sanders-8	Cloud-8	J. Jones-24	5,224
Jun 14 SEATTLE	L 71- 74	3-1	1-2 4-3	Delle Donne-19	Sanders-8	Cloud-5	N. Howard-19	3,654
					Delle Donne-8			
Jun 18 @Los Angeles	W 81- 52	3-1	2-2 5-3	Atkins-22	Delle Donne-15	Toliver-9	Wiese-12	9,537
							N. Ogwumike-12	
Jun 20 @Las Vegas	W 95- 72	3-1	3-2 6-3	Delle Donne-29	Delle Donne-11	Cloud-7	Wilson-28	4,416
Jun 23 @Atlanta	W 89- 73	3-1	4-2 7-3	Delle Donne-21	Delle Donne-10	Cloud-6	Hayes-18	4,136
Jun 26 @Chicago	W 81- 74	3-1	5-2 8-3	Delle Donne-22	Delle Donne-7	Cloud-5	Quigley-21	8,914
Jun 29 CONNECTICUT	W102- 59	4-1	5-2 9-3	Delle Donne-19	Delle Donne-10	Cloud-6	J. Jones-15	4,200
Jul 5 @Las Vegas	W 99- 70	4-1	6-2 10-	B Delle Donne-21	Sanders-7	Cloud-9	Plum-17	5,024
Jul 7 @Los Angeles	L 81- 98	4-1	6-3 10-	Powers-24	Toliver-8	Toliver-9	N. Ogwumike-31	10,336
					Hawkins-8			
Jul 10 PHOENIX	L 68- 91	4-2	6-3 10-	Hawkins-24	Hawkins-7	Toliver-6	Griner-25	15,377
Jul 13 LAS VEGAS	L 81- 85	4-3	6-3 10-	Cloud-18	Sanders-10	Toliver-7	Wilson-17 Colson-17	4,200
Jul 19 @Indiana	W 95- 88(OT)	4-3	7-3 11-	Delle Donne-28	Delle Donne-15	Cloud-7	Wheeler-18	6,726
Jul 21 ATLANTA	W 93- 65		7-3 12-		Delle Donne-8	Toliver-7	Williams-14	4,200
Jul 24 @Minnesota	W 79- 71		8-3 13-		Meesseman-6	Toliver-6	Brown-19	17,934
Jul 30 PHOENIX	W 99- 93		8-3 14-		Powers-8	Cloud-6	Griner-30	3,819
Aug 2 @Seattle	W 99- 79	6-3	9-3 15-		Delle Donne-13	Toliver-6	N. Howard-26	7,488
Aug 4 @Phoenix	L 82-103	6-3	9-4 15-	7 Meesseman-18	Powers-7	Cloud-7	Griner-26	9,025
				Delle Donne-18	Hawkins-7			, ,
Aug 8 INDIANA	W 91- 78	7-3	9-4 16-	7 Delle Donne-22	Delle Donne-8	Toliver-11	K. Mitchell-18	3,013
Aug 11 MINNESOTA	W101- 78	8-3	9-4 17-	7 Meesseman-25	Delle Donne-10	Cloud-4	Sims-20	4,200
Aug 14 SEATTLE	W 88- 59	9-3	9-4 18-	7 Powers-16	Sanders-8	Tied with-3	N. Howard-24	3,917
Aug 16 @Minnesota	W 86- 79	9-3	10-4 19-	7 Atkins-18	Delle Donne-8	Meesseman-8	Fowles-16	8,803
3						Cloud-8		·
Aug 18 INDIANA	W107- 68	10-3	10-4 20-	7 Delle Donne-25	Delle Donne-9	Cloud-8	T. Mitchell-17	4,034
Aug 23 @Chicago	L 78- 85	10-3	10-5 20-	B Delle Donne-16	Delle Donne-7	Powers-5	DeShields-22	6,131
Aug 25 NEW YORK	W101- 72	11-3	10-5 21-	B Delle Donne-22	Delle Donne-10	Cloud-5	Nurse-24	4,200
						Hawkins-5		
Aug 27 LOS ANGELES	W 95- 66	12-3	10-5 22-	B Powers-20	Sanders-9	Cloud-6	Parker-12	4,200
3							Gray-12	
Aug 31 @Dallas	W 91- 85	12-3	11-5 23-	B Delle Donne-28	Sanders-11	Meesseman-7	Ogunbowale-30	5,205
Sep 3 @New York	W 93- 77	12-3	12-5 24-	B Delle Donne-30	Sanders-10	Cloud-9	Johannes-22	1,558
-					Delle Donne-10			•
Sep 6 DALLAS	W 86- 73	13-3	12-5 25-	Meesseman-25	Meesseman-10	Atkins-5	Oqunbowale-30	3,963
-						Cloud-5	<b>J</b>	
						Delle Donne-5		
Sep 8 CHICAGO	W100- 86	14-3	12-5 26-	B Delle Donne-25	Delle Donne-12	Cloud-6	DeShields-16	4,200
-								

WASHINGTON MYSTICS

49



# 2019 FINAL STATS

Through Septembe	r 8 (2	26-8)								WASHI	NGTO	N MYS	TICS					2	019	REGUL	AR SE	EASON	STATIS	STICS
				-FI	ELD	GOI	ALS-	-3-1	POINT	FG	- F	REE T	HROWS-	R	EBOUN	IDS								
PLAYER	G GS	S MI	N	FG	FC	ξA	PCT	FG	FGA	PCT	FT	FTA	PCT	OFF	DEF	TOT	AST	PF	DQ	STL	TO	BLK	PTS	AVG
Delle Donne	31 33	1 90	1 2	20	42	27	.515	52	121	.430	114	117	.974	48	208	256	68	32	0	18	30	40	606	19.5
Meesseman	23 6	5 54	3 1	22	22	21	.552	19	45	.422	38	42	.905	27	70	97	73	41	0	20	22	15	301	13.1
Toliver	23 23	3 67	8 1	16	23	5	.494	36	100	.360	30	35	.857	11	56	67	137	31	0	27	47	2	298	13.0
Powers	30	7 59	3 1	.08	24	9	.434	42	116	.362	85	98	.867	34	62	96	45	48	1	25	44	6	343	11.4
Atkins	33 33	80	4 1	23	29	96	.416	51	143	.357	43	53	.811	24	69	93	64	73	0	48	34	18	340	10.3
Hawkins	31	L 47	7 1	13	22	0.5	.514	33	91	.363	37	40	.925	47	83	130	23	77	0	14	35	4	296	9.5
Cloud	34 34	1 109	3 1	10	27	79	.394	45	138	.326	41	60	.683	6	78	84	190	69	0	35	65	7	306	9.0
Walker-Kimbrough	34	1 58	0	76	17	76	.432	22	71	.310	53	57	.930	17	36	53	42	41	0	28	34	8	227	6.7
Sanders	34 34	1 80	4	87	17	72	.506	0	0		33	37	.892	44	142	186	66	71	0	30	29	47	207	6.1
Hines-Allen	27 (	21	1	25	6	9	.362	6	16	.375	7	12	.583	25	33	58	24	32	0	9	21	11	63	2.3
Peddy	15 (	7	1	8	1	.3	.615	4	8	.500	6	6	1.000	1	8	9	8	8	0	4	3	0	26	1.7
Mestdagh	15 (	7	1	7	1	.8	.389	6	15	.400	2	2	1.000	1	3	4	6	5	0	2	6	0	22	1.5
MYSTICS	34 -	682	5 11	15	237	75	.469	316	864	.366	489	559	.875	285	848	1133	746	528	1	260	401	158	3035	89.3
OPPONENTS	34 -	682	5 9	95	231	2	.430	224	659	.340	413	508	.813	292	816	1108	620	583	0	197	494	100	2627	77.3
		SING	LE-G	AME	HIC	HS				AV	ERAG	E PER	GAME -			(	CAREE	RHIGH	ıs (c	=SET,	T=TI	ED TH	HIS SEA	ASON) -
PLAYER	MIN	REB .	AST	ST	TO E	BL E	PTS	MIN	REE	AS	T	STL	TO	BLK	. P1	rs.	FG	FGA	FT	FT	'A F	REB	AST	PTS
Delle Donne	38	15	5	2	3	4	33	29.1	8.3	2.	2	0.58	1.0	1.29	19.	. 5	14T	27	19	1	9	16	7	45
Meesseman	35	10	8	2	3	4	25	23.6	4.2	3.	2	0.87	1.0	0.65	13.	. 1	14	22	6	T	9	13	8C	30
Toliver	39	8	11	4	5	1	32	29.5	2.9	6.	0	1.17	2.0	0.09	13.	. 0	15	24	14	1	4	9	11C	43
Powers	36	8	5	4	4	2	24	19.8	3.2	1.	5	0.83	1.5	0.20	11.	4	7T	19	10	1	2	10	5C	24C
Atkins	33	7	5	5	3	3	23	24.3	2.8	1.	9	1.45	1.0	0.55	10.	. 3	8T	16T	7		8	7T	5T	26
Hawkins	34	9	5	3	5	1	24	15.4	4.2	0.	7	0.45	1.1	0.13	9.	. 5	11C	17C	7		8	12	5C	24C
Cloud	39	5	9	3	8	2	26	32.2	2.5	5.	6	1.03	1.9	0.21	. 9.	. 0	9C	18	5	T	7	8	11	26C
Walker-Kimbrough	28	8	4	4	5	2	17	17.1	1.6	1.	2	0.82	1.0	0.24	6.	. 7	7	12	7	T	8T	8C	4C	17C
Sanders	32	11	5	6	3	4	18	23.6	5.5	1.	9	0.88	0.9	1.38	6.	1	10	13	10	1	0	13	5T	25
Hines-Allen	19	8	4	1	3	2	13	7.8	2.1	. 0.	9	0.33	0.8	0.41	2.	. 3	7	12C	4		6	13	4C	15
Peddy	14	2	2	1	1	0	9	4.7	0.6	0.	5	0.27	0.2	0.00	1.	. 7	4 C	4 C	2	C	2C	2C	2C	9C
Mestdagh	11	2	3	1	1	0	3	4.7	0.3	0.	4	0.13	0.4	0.00	1.	. 5	1C	4 C	2	C	2C	2C	3C	3C
MYSTICS	225	42	30	20	20	8 1	107	200.7	33.3	21.	9	7.65	11.8	4.65	89.	. 3	45	89	42	5	5	52	33	118
OPPONENTS	225	43	29	10	27	8 1	103	200.7	32.6	18.	2	5.79	14.5	2.94	77.	. 3	41	97	40	5	1	50	31	110

	MYSTIC	S/OPPONENT SEASON	N HIGHS	
Mystics Highs	Mystics Lows		Opponents Highs	Opponents Lows
107 vs. IND (8/18)	68 vs. PHX (7/10)	Points	103 at PHX (8/4)	52 at LA (6/18)
33 (twice) at DAL (8/31)	15 vs. DAL (6/9)	Points (First Quarter)	29 at LA (7/7)	10 (twice) vs. IND (8/18)
31 at CHI (8/23)	13 at CON (6/11)	Points (Second Quarter)	32 at PHX (8/4)	12 vs. SEA (8/14)
58 at NY (9/3)	37 at CON (6/11)	Points (First Haif)	60 at PHX (8/4)	27 at LA (6/18)
36 vs. IND (8/18)	11 at LA (7/7)	Points (Third Quarter)	27 at CON (6/11)	7 at ATL (6/23)
30 (twice) at MIN (8/16)	8 (twice) at DAL (8/31)	Points (Fourth Quarter)	27 vs. CHI (6/5)	8 vs. SEA (8/14)
64 vs. IND (8/18)	24 vs. PHX (7/10)	Points (Second Haif)	55 vs. PHX (7/30)	24 vs. SEA (8/14)
50 vs. NY (8/25)	7 at NY (9/3)	Bench Points	53 at NY (9/3)	10 (twice) at PHX (8/4)
.567 vs. ATL (6/1)	.348 vs. SEA (6/14)	Field Goal %	.582 at PHX (8/4)	.288 at LA (6/18)
27 (twice) vs. MIN (8/11)	4 vs. CHI (6/5)	Free Throws Made	21 vs. LAV (7/13)	3 vs. DAL (6/9)
29 vs. MIN (8/11)	7 vs. PHX (7/10)	Free Throws Attempted	26 vs. LAV (7/13)	4 at MIN (7/24)
18 vs. IND (8/18)	2 at CHI (6/26)	Three Pointers Made	16 at LA (7/7)	3 (5 times) vs. LA (8/27)
39 vs. IND (8/18)	15 at CHI (6/26)	Three Pointers Attempted	27 at NY (6/7)	13 at LAV (7/5)
.591 at SEA (8/2)	.133 at CHI (6/26)	Three Point %	.533 vs. IND (8/9)	.136 at SEA (8/2)
16 vs. CHI (6/5)	3 at MIN (8/16)	Offensive Rebounds	14 at ATL (6/23)	3 vs. PHX (7/30)
42 (twice) vs. CHI (9/8)	23 (twice) at MIN (8/16)	Total Rebounds	43 at IND (7/19)	22 vs. MIN (8/11)
30 (twice) vs. NY (8/25)	16 (twice) vs. MIN (8/11)	Assists	29 vs. PHX (7/30)	9 vs. ATL (6/1)
20 at LA (6/18)	2 (3 times) at DAL (8/31)	Steals	10 at NY (9/3)	2 (3 times) vs. IND (8/18)
20 at NY (9/3)	6 vs. IND (8/18)	Turnovers	27 at LA (6/18)	6 at DAL (8/31)
8 at LAV (6/20)	2 (3 times) at NY (9/3)	Blocks	8 at CHI (6/26)	0 vs. LA (8/27)
+17 vs. NY (8/25)	-8 at LA (7/7)	Margin after 1st Quarter	+8 at LA (7/7)	-17 vs. NY (8/25)
+26 vs. CON (6/29)	-17 at PHX (8/4)	Margin after 2nd Quarter	+17 at PHX (8/4)	-26 vs. CON (6/29)
+34 vs. LA (8/27)	-20 at PHX (8/4)	Margin after 3rd Quarter	+20 at PHX (8/4)	-34 vs. LA (8/27)
+43 vs. CON (6/29)	-23 vs. PHX (7/10)	Final Margin	+23 vs. PHX (7/10)	-43 vs. CON (6/29)

WASHINGTON MYSTICS



# 2019 INDIVIDUAL HIGHS & LOWS

	MYSTICS/OPPONENT IN	DIVIDUAL SEA	SON HIGHS
	MYSTICS		OPPONENT
POINTS	33-Elena Delle Donne vs. PHX (7/30) 32-Kristi Toliver at MIN (7/24) 30-Elena Delle Donne at NY (9/3) 29-Elena Delle Donne at LAV (6/20) 29-Elena Delle Donne at SEA (8/2)	POINTS	31-Nneka Ogwumike at LA (7/7) 30-Brittney Griner vs. PHX (7/30) 30-Arike Ogunbowale at DAL (8/31) 30-Arike Ogunbowale vs. DAL (9/6) 28-A'ja Wilson at LAV (6/20)
POINTS IN A QUARTER	17-Elena Delle Donne at NY (9/3), second quarter 15-Natasha Cloud at NY (6/7), second quarter 15-Elena Delle Donne vs. PHX (7/30), third quarter	POINTS IN A QUARTER	17-Brittney Griner at PHX (8/4), first quarter 16-Tiffany Hayes at ATL (6/23), first quarter 14-Nneka Ogwumike at LA (7/7), first quarter 14-Kia Nurse vs. NY (8/25), fourth quarter
POINTS IN A HALF	25-Elena Delle Donne at NY (9/3), first half 23-Emma Meesseman vs. DAL (9/6), first half 20-Kristi Toliver at MIN (7/24), first half 20-Elena Delle Donne at SEA (8/2), second half 20-Elena Delle Donne vs. CHI (9/8)	POINTS IN A HALF	25-Leilani Mitchell vs. PHX (7/30), second half 23-Brittney Griner at PHX (8/4), first half 17-Tina Charles at NY (6/7), first half 17-Nneka Ogwumike at LA (7/7), first half
REBOUNDS	15-Elena Delle Donne at LA (6/18) 15-Elena Delle Donne at IND (7/19) 12-Elena Delle Donne at SEA (8/2) 12-Elena Delle Donne vs. CHI (9/8)	REBOUNDS	14-Jonquel Jones at CON (5/25) 14-Monique Billings at ATL (6/23) 12-Sylvia Fowles at MIN (7/24)
OFFENSIVE REBOUNDS	5-Elena Delle Donne vs. CHI (6/5) 5-LaToya Sanders at ATL (6/23) 5-Elena Delle Donne vs. CHI (9/8) 4-Five players	OFFENSIVE REBOUNDS	7-Monique Billings at ATL (6/23) 5-Sylvia Fowles at MIN (7/24) 5-Isabelle Harrison
ASSISTS	11-Kristi Toliver vs. IND (8/9) 9-Kristi Toliver (twice) at LA (7/7) 9-Natasha Cloud at LAV (7/5) 9-Natasha Cloud at NY (9/3)	ASSISTS	13-Chelsea Gray at LA (7/7) 9-Courtney Vandersloot at CHI (8/23) 8-Five players
BLOCKS	4-LaToya Sanders vs. SEA (6/14) 4-Elena Delle Donne at IND (7/19) 4-Emma Meessemanat DAL (8/31)	BLOCKS	4-Brittney Griner at PHX (8/4) 3-Six players
STEALS	6-LaToya Sanders at LA (6/18) 5-Ariel Atkins at CON (6/11) 5-Ariel Atkins at CHI (6/26) 5-Ariel Atkins at MIN (8/16) 4-Three players	STEALS	4-Multiple players
FIELD GOALS MADE	14-Elena Delle Donne vs. PHX (7/30) 11-Kristi Toliver at MIN (7/24) 11-Elena Delle Donne at LAV (6/20) 11-Tianna Hawkins vs. PHX (7/11) 11-Elena Delle Donne at NY (9/3) 11-Emma Meesseman vs. DAL (9/6)	FIELD GOALS MADE	14-Brittney Griner vs. PHX (7/30) 11-Six players
FIELD GOALS ATTEMPTED	22-Elena Delle Donne vs. SEA (6/14) 22-Elena Delle Donne at IND (7/19) 21-Elena Delle Donne at NY (9/3) 20-Elena Delle Donne vs. PHX (7/30)	FIELD GOALS ATTEMPTED	24-Arike Ogunbowale at DAL (8/31) 21-Arike Ogunbowale vs. DAL (9/6) 20-Tina Charles at NY (6/7) 20-Kia Nurse vs. NY (8/25)
3-POINT FIELD GOALS	5-Ariel Atkins at LA (6/18) 5-Kristi Toliver at MIN (7/24) 5-Elena Delle Donne vs. PHX (7/30) 5-Ariel Atkins at SEA (8/2)	3-POINT FIELD GOALS	8-Leilani Mitchell vs. PHX (7/30) 6-Kia Nurse vs. NY (8/25) 6-Glory Johnson at DAL (8/31)
FREE THROWS MADE	8-Elena Delle Donne at SEA (8/2) 8-Elena Delle Donne vs. IND (8/18) 7-Shatori Walker-Kimbrough at NY (6/7) 7-Elena Delle Donne vs. MIN (8/11)	FREE THROWS MADE	12-DeWanna Bonner vs. PHX (7/30) 9-Arike Ogunbowale vs. DAL (9/6) 8-Arike Ogunbowale at DAL (8/31)
FREE THROWS ATTEMPTED	8-Shatori Walker-Kimbrough at NY (6/7) 8-Elena Delle Donne at SEA (8/2) 8-Elena Delle Donne vs. IND (8/18)	FREE THROWS ATTEMPTED	13-DeWanna Bonner vs. PHX (7/30) 10-Arike Ogunbowale at DAL (8/31)
TURNOVERS	8-Natasha Cloud vs. MIN (8/11) 5-Five players	TURNOVERS	6-Brittany Boyd at NY (6/7) 6-Candace Parker at LA (6/18) 6-A'ja Wilson at LAV (6/20)

		GAMES LOST TO INJURY
PLAYER	G	INJURY
Leslie	34	Right Knee Surgery
Meesseman	11	International
Mestdagh	11	International
Toliver	11	Right Knee
Powers	4	Left Gluteal Muscle
Delle Donne	3	Nasal Fracture (2), Left Knee Soreness (1)
Atkins	1	Left Achilles Tendinitis

GAMES I	NACTIVE
PLAYER	INACTIVE

	REGULAR SEASON OFFENSIVE LEADERS											
PLAYER	10+ PTS	20+ PTS	30+ PTS	40+ PTS	10+ REB	15+ REB	10+ AST	DOUBLE- DOUBLE	TRIPLE- DOUBLE	HIGH PTS	HIGH REBS	HIGH ASTS
Ariel Atkins	19	3								4		3
Natasha Cloud	13	1								2		21
Elena Delle Donne	29	15	2		9	2		9		19	20	2
Tianna Hawkins	12	3								2	3	1
Myisha Hines-Allen	1										1	
Kiara Leslie												
Emma Meesseman	18	2			1			1		4	2	3
Kim Mestdagh												
Shey Peddy												
Aerial Powers	17	3			1			1		3	3	1
LaToya Sanders	6				2			2			8	
Kristi Toliver	18	2	1				1			2	1	11
Shatori Walker-Kimbrough	8											1

# **TRANSACTIONS**

- Feb. 1 ......Matched New York's offer sheet to Natasha Cloud August 27...... Signed Shey Peddy to a third seven-day contract
- Feb. 4 ......Re-signed LaToya Sanders and signed Kim Mestdagh to a contract
- Mar. 11 ......Signed Shey Peddy to a contract
- Apr. 10 .......Selected Kiara Leslie and Sam Fuehring in the 2019 WNBA Draft
- Apr. 17-23 ....Signed AJ Alix, G'Mrice Davis, Kiara Leslie and Maci Morris to contracts
- May 13-23 .... Waived Maci Morris, Sam Fuehring, AJ Alix, G'Mrice Davis and Shey Peddy
- June 8 .....Signed Shey Peddy
- July 11 .....Waived Shey Peddy
- August 13...... Signed Shey Peddy to a seven-day contract
- August 20......Signed Shey Peddy to a second seven-day contract

WASHINGTON MYSTICS



# 2019 **STATISTICS**

	REGULAR SEASON STARTING LINEUP COMBINATIONS (MOST RECENT LINEUP BOLD AND HIGHLIGHTED)										
PG	SG	SF	PF	С	W-L	PCT.					
Toliver	Cloud	Atkins	Meesseman	Sanders	0-2	.000					
Toliver	Cloud	Atkins	Delle Donne	Sanders	15-4	.789					
Toliver	Cloud	Atkins	Hawkins	Sanders	0-1	.000					
Toliver	Cloud	Powers	Delle Donne	Sanders	1-0	1.000					
Cloud	Powers	Atkins	Delle Donne	Sanders	5-1	.833					
Cloud	Walker-Kimbrough	Atkins	Delle Donne	Sanders	1-0	1.000					
Cloud	Atkins	Meesseman	Delle Donne	Sanders	4-0	1.000					

	RECORD WHEN IN STARTING LINEUP									
PLAYER	RECORD	PCT.	PLAYER	RECORD	PCT.					
Atkins	25-8	.758	Meesseman	4-2	.667					
Cloud	26-8	.765	Mestdagh							
Delle Donne	26-5	.839	Powers	6-1	.857					
Hawkins	0-1	.000	Sanders	26-8	.765					
Hines-Allen			Toliver	16-7	.696					
Leslie			Walker-Kimbrough	1-0	1.000					

	RECORD BY TEAM											
TEAM	HOME	AWAY	OVR (PCT.)	TEAM	HOME	AWAY	OVR (PCT.)					
Atlanta	2-0	1-0	3-0 (1.000)	Los Angeles	1-0	1-1	2-1 (.667)					
Chicago	2-0	1-1	3-1 (.750)	Minnesota	1-0	2-0	3-0 (1.000)					
Connecticut	1-0	0-2	1-2 (.333)	New York	1-0	2-0	3-0 (1.000)					
Dallas	2-0	1-0	3-0 (1.000)	Phoenix	1-1	0-1	1-2 (.333)					
Indiana	2-0	1-0	3-0 (1.000)	Seattle	1-1	1-0	2-1 (.667)					
Las Vegas	0-1	2-0	2-1 (.667)									

WIN-LOSS MARGIN																				
MARGIN	1	2	3	4	5	6	7	8	9	10	11	12	13	14	15	16	17	18	19	20+
Games Won By						2	3	1	1				2	1		2		1		13
Games Lost By			1	1			1	1							1		1			2

RECORD BY DAY									
DAY	HOME	AWAY	OVR (PCT.)						
Tuesday	2-0	2-1	4-1 (.800)						
Wednesday	2-1	2-0	4-1 (.800)						
Thursday	1-0	1-0	2-0 (1.000)						
Friday	1-1	5-2	6-3 (.667)						
Saturday	1-1	1-1	2-2 (.500)						
Sunday	6-0	1-2	7-2 (.778)						

RECORD BY MONTH									
DAY	HOME	AWAY	OVR (PCT.)						
May	0-0	0-1	0-1 (.000)						
June	4-1	5-1	9-2 (.818)						
July	2-2	3-1	5-3 (.625)						
August	6-0	3-2	9-2 (.818)						
September	1-0	1-0	2-0 (1.000)						

	Home	Road	Overall		Home	Road	Overall
Mystics have more rebounds than opponent	11-0	5-0	16-0	Mystics commit more turnovers than opp.	1-1	3-2	4-3
Fewer rebounds than opponent	0-3	7-5	7-8	Fewer turnovers than opponent	12-2	9-3	21-5
Equal rebounds as opponent	3-0		3-0	Equal turnovers as opponent	1-0		1-0
Mystics have more assists than opponent	11-1	9-1	20-2	Make more 3's than opponent	12-2	9-1	21-3
Fewer assists than opponent	2-1	3-4	5-5	Make fewer 3's than opponent	1-1	3-4	4-5
Equal assists as opponent	1-1		1-1	Make equal 3's as opponent	1-0		1-0
Mystics have more pts in paint than opponent	6-0	7-0	13-0	Mystics have more 2nd chance than opp.	8-0	5-3	13-3
Have fewer pts in paint than opponent	7-3	5-4	12-7	Have fewer 2nd chance than opp.	5-3	7-2	12-5
Equal pts in paint than opponent	1-0	0-1	1-1	Equal 2nd chance than opp.	1-0		1-0
Mystics have more FB pts than opponent	9-1	4-2	13-3	Have more bench pts than opponent	13-1	7-5	20-6
Have fewer FB pts than opponent	4-2	5-3	9-5	Have fewer bench pts than opponent	1-2	5-0	6-2
Equal FB pts than opponent	1-0	3-0	4-0	Equal bench pts than opponent			
Mystics shoot higher FG% than opponent	11-0	11-0	22-0	Mystics attempt more FTs than opponent	6-2	5-3	11-5
Lower FG% than opponent	2-2	1-5	3-8	Fewer FTs than opponent	8-1	7-0	15-1
Same FG% as opponent	1-0		1-0	Same FTs as opponent		0-2	0-2
Mystics score less than 70 points	0-1	0-1	0-2	Mystics allow less than 70 points	6-0	1-0	7-0
Between 70-79 points	0-1	1-2	1-3	Between 70-79	5-1	8-0	13-1
Between 80-89 points	3-1	4-2	7-3	Between 80-89	2-1	3-3	5-4
90 or more points	11-0	7-0	18-0	90 or more	1-1	0-2	1-3
Lead after 1Q	12-2	9-1	21-3	Score 30+ points in 1Q	2-0	4-0	6-0
Trail after 1Q	2-1	3-4	5-5	Score 20-29 points in 1Q	10-3	8-3	18-6
Tied after 1Q				Score fewer than 20 points in 1Q	2-0	0-2	2-2
Lead after 2Q	14-1	10-2	24-3	Score 30+ points in 2Q	1-0	1-1	2-1
Trail after 2Q	0-2	2-3	2-5	Score 20-29 points in 2Q	10-1	8-3	18-4
Tied after 2Q				Score fewer than 20 points in 2Q	3-2	3-1	6-3
Lead after 3Q	14-1	11-0	25-1	Score 30+ points in 3Q	2-0	1-0	3-0
Trail after 3Q	0-1	1-5	1-6	Score 20-29 points in 3Q	10-1	6-0	16-1
Tied after 3Q	0-1		0-1	Score fewer than 20 points in 3Q	2-2	5-5	7-7
Lead with five minutes remaining	14-1	10-0	24-1	Score 30+ points in 4Q	1-0	1-0	2-0
Trail with five minutes remaining	0-2	1-5	1-7	Score 20-29 points in 4Q	8-2	4-3	12-5
Tied with five minutes remaining		1-0	1-0	Score fewer than 20 points in 4Q	5-1	7-2	12-3

WASHINGTON MYSTICS



# TEAM NOTES

#### **PLAYOFF NOTES:**

#### Semifinals Game 1 Notes

LaToya Sanders tied a Mystics playoff record with five steals in Game 1, previously set by Chamique Holdsclaw vs. Charlotte on 8/15/02. Sanders recorded six steals in a regular season game against the Sparks (6/18) this season, now joining teammate Ariel Atkins as one of seven players with multiple 5+ steal games in 2019.

Emma Meesseman set a new playoff career high with 27 points on 12-18 (.667) shooting. Meesseman added 10 rebounds for her third career playoff double-double.

Elena Delle Donne scored 24 points and added six rebounds and six assists.

#### Game 2 Notes

The Mystics set a playoff franchise high with 103 points scored on 38-73 (.521) shooting from the field.

Emma Meesseman once again set a playoff career high with 30 points on 11-19 (.579) shooting from the field and 5-7 (.714) from three.

Natasha Cloud tallied her first career playoff double-double with 18 points and a career-high-tying 11 assists, marking Cloud's first double-double of the 2019 season.

On the night she was crowned the 2019 WNBA MVP, Elena Delle Donne contributed 14 points and 10 rebounds for her ninth career playoff double-double and her eighth as a member of the Mystics.

#### Game 3 Notes

Washington had its eight-game overall winning streak snapped by the Aces in Game 3, losing 92-75.

Elena Delle Donne accounted for 22 points and six rebounds, her second game this postseason with at least 20 points.

#### Game 4 Notes

Washington clinched its second-consecutive trip to the WNBA Finals with a 94-90 win over Las Vegas.

# Finals Game 1 Notes

After scoring 18 total points in the Semifinals vs. Las Vegas, Ariel Atkins returned to form with 21 points on 6-7 shooting from the field and 3-4 shooting from three. Atkins now has three 20+ point playoff outings in her two-year career.

Elena Delle Donne led the Mystics with 22 points and 10 rebounds, her fourth 20-point outing and second double-double in the 2019 postseason. Delle Donne has scored 20+ points in 10 playoff games since 2017, the most in the league in that span.

Elena Delle Donne	10
Breanna Stewart	8
DeWanna Bonner	7
Diana Taurasi	7

#### Finals Game 2 Notes

Elena Delle Donne's streak of 23-consecutive playoff games with 10+ points dating back to 2014 was snapped due to a herniated disc in the first quarter.

Washington's bench put up 52 points in the game, its most this season and the most in WNBA history. Emma Meesseman led the bench with 23 points on 10-17 shooting, with Tianna Hawkins (16) and Aerial Powers (11) also contributing.

#### **Finals Game 3 Notes**

Kristi Toliver went 7-9 from the field and 4-4 from three, scoring 20 points and dishing 10 assists in the contest. It marked Toliver's first career playoff game with 20 and 10 and just the third instance in WNBA Finals history.

Washington tied a 12-year old WNBA Finals record with 16 made threes, finishing 16-27 (.593) from deep. The Mystics now have 23 games this season (18 regular season, five postseason) with 10+ made threes in a game — going 22-1 in those games (lone loss in Game 3 of Semifinals at LVA).

The Mystics have now scored at least 90 points in 11 of their last 16 games dating back to the regular season. Washington is now 26-2 when scoring 85-or-more points this season (25-0 regular season, 5-2 playoffs) and 23-0 (18-0 regular season, 5-0 playoffs) when scoring 90+.

#### Finals Game 4 Notes

Emma Meesseman scored 12 points off the bench. Playoff Emma is now averaging 19.0 points per game in eight games this postseason. Meesseman holds shooting percentages of .569 from the field and .586 from three in the playoffs.

### Finals Game 5 Notes

Washington defeated Connecticut 89-78 at ESA to clinch its first title in team history.

The Mystics were led by Finals MVP Emma Meesseman's 22

points and three rebounds on 9-13 shooting from the field. Meesseman averaged 19.3 points and 5.6 rebounds per game on .582 shooting from the field and .581 shooting from three.

# **REGULAR SEASON NOTES:**

#### Run it Back

With its 19th win of the season at Minnesota on 8/16, Washington clinched its third-consecutive playoff appearance, tying the franchise record for consecutive playoff appearances, set from 2013-2015. The Mystics also set their franchise record for most road victories in a season (12).

The Mystics have also clinched back-to-back 20+ win seasons for the first time in team history and have set the franchise record with their 26 victories this year.

Most Win	<u>s, Season</u>
2019	26
2018	22
2010	22

# Come Through DC

Washington locked up the number one overall seed for the 2019 WNBA Playoffs with a win over the Dallas Wings combined with a Connecticut Sun loss on 9/6, meaning it will hold home court advantage throughout the playoffs. The Mystics are 14-3 at home this season and have not lost at ESA since July 13 - 10 games in a row overall.

	Home Statistics, Since July 14									
	W-L	PPG	APG	FG%	3P%	+/-				
Los Angeles	11-0	82.5	19.8	.475	.323	12.9				
Washington	10-0	96.1	23.7	.501	.389	22.3				
Connecticut	8-1	87.6	22.7	.447	.380	9.8				
Las Vegas	7-2	84.1	22.2	.422	.429	5.0				

Washington opened its new home on June 1, defeating the Atlanta Dream 96-75 in front of a sold out crowd of 4,200. The Mystics now have 25 home wins over the last two seasons (14-3 this season) Washington has also averaged a league-high 92.2 points per game at home this year.

Most Home Wins,	Since	2018
Connecticut	28	
Washington	25	
Los Angeles	25	
Seattle	24	
Las Vegas	21	

#### Milestone Alert

With her fifth 8+ assist game of the season against the Minnesota Lynx on 8/16, Natasha Cloud became the Mystics

all-time assists leader, now with 617 career assists.

Career Assists,	Mystics
Natasha Cloud	617
Alana Beard	563
Ivory Latta	449

Cloud also set the Mystics record for most assists in a season with her fifth assist of the game on 9/6 vs. Dallas.

Assists in a Season, Mys	tics
Natasha Cloud (2019)	190
Nikki Teasley (2006)	183
Temeka Johnson (2005)	177

#### 50/40/90 EDD

Elena Delle Donne finished the regular season with shooting splits of 51.5% from the field, 43.0% from three and 97.4% from the field — becoming the first player in WNBA history to finish a season with a 50/40/90 split. Delle Donne is the ninth player in professional basketball history to accomplish the feat, joining: Larry Bird, Malcolm Brogdon, Stephen Curry, Kevin Durant, Reggie Miller, Steve Nash, Dirk Nowitzki and Mark Price.

Delle Donne's 97.4 free throw percentage (114-117) is the highest in league history (min. 100 attempts) and the second-highest in a professional basketball season. Delle Donne has not missed a free throw since August 8, converting her last 61 attempts.

Highest FT%,	Professional Basketball Sea	<u>ason (min.</u>	100 F	TA)
	Jose Calderon (2008-09)	.981		
	Elena Delle Donne (2019)	.974		
	Becky Hammon (2010)	.960		

#### Win Margins

In 26 wins this season, the Mystics averaged a league-best win margin of 19.5 points per game. Washington averaged 93.5 points per game in victories this season, and 20 of their 26 wins were by 10-or-more points, including 13 by 20 points or more and eight by 25 or more — the most 20+ and 25+ point wins in a season in league history.

In their victory against the Connecticut Sun, Washington won by 43 points, the largest margin in franchise history and fourth largest in WNBA history.

Average Win Margin,	2019
Washington	19.5
Las Vegas	12.2
Minnesota	11.8

# Finishing Strong

Washington finished the season by winning 17 of its last 19

WASHINGTON MYSTICS



# TEAM NOTES

games dating back to July 19 — a stretch in which they averaged 92.8 points per game with an average margin of victory of 18.6 points. The Mystics had an incredible shooting stretch during the streak, holding shooting percentages of 48.7 from the field, 39.3 from deep and 88.3 from the free throw line.

The Mystics had four separate five-plus-game winning streaks this season, the first coming from June 18-29, the second from July 19-August 2, the third from August 5-18 and the fourth from August 25-September 8.

# Leading the Way

The Mystics finished the season leading the league in points per game (89.3), field goal percentage (.469), total threes made (316) and assists per game (21.9).

Most Made Three-Point	ers, WNBA Seasor
2019 Mystics	316
2018 Storm	307
2018 Mercury	288

# Points, Points, Points

The Mystics have topped the 95-point plateau 13 times this season, and surpassed the century mark for the 14th time since the 2017 season, the most in the league in that span.

#### Most 100+ Point Games, Since 2017

Washington	14
Connecticut	9
Seattle	8
Dallas	8

Washington's points per game average of 89.3 is a franchise record and the highest in the league since the 2009 Mercury averaged 92.8 per game. The Mystics are 23-0 this season when scoring 85+ points.

Highest Points Per Game Average, WNBA Season			
2010 Mercury	93.88		
2009 Mercury	92.82		
2019 Mystics	89.26		
2011 Mercury	88.97		
2007 Mercury	88.97		

#### **Stealing Your Ball**

On June 18th at Los Angeles, Washington nearly set a franchise high with 20 steals. Nine different Mystics recorded a steal in the game, and LaToya Sanders set a career high with six total.

# Most Steals in a Game, Franchise History

7/20/07 at Minnesota	21
6/18/19 at Los Angeles	20
7/20/08 vs. Seattle	19
8/9/00 vs. Cleveland	19

Washington committed the fewest turnovers in the league with 11.8 per game which results in a league-low 11.9 opponent points per game.

# Opponent Points off Turnovers Per Game Leaders

Washington	11.9
Phoenix	14.1
Connecticut	14.3

The Mystics' assist-to-turnover rate was also a league high and the highest in league history.

Highest Assist to Turnover	Ratio, Season
Washington (2019)	1.86
Minnesota (2013)	1.69
Minnesota (2014)	1.65

#### Sharing the Rock

Washington led the WNBA with its 21.9 assists per game — another league record.

Highest Assists Per Game	Average
2019 Mystics	21.9
2019 Sky	21.6
2018 Storm	21.2

The Mystics tallied at least 20 assists in 25 of 34 games, going 21-4 when doing so.

# **Record Breakers**

Washington continued its excellent fee throw shooting this season with a 87.5 percentage, the best mark in the league and in league history

Highest Free Throw Percentage, WNBA Season							
	Team	FT%	FT	FTA	G		
2019	Mystics	.875	489	559	34		
2018	Mystics	.858	500	583	33		
2009	Mercury	.855	643	752	34		
2011	Mercury	.851	662	778	34		

Elena Delle Donne paces the free throw shooting for the Mystics, as she finished 114-117 (.974) from the free throw line, the highest percentage of her career.

Washington broke the WNBA record for made threes in a game on 8/18 against the Indiana Fever when they drilled 18. Nine different Mystics hit a three in the contest, with Ariel Atkins leading the way with four.

#### ВАНННН

Elena Delle Donne recently received the AP WNBA player of the year award after finishing the season averaging 19.5 points and 8.3 rebounds per game with nine double-doubles and shooting splits of .515/.430/.974.

Delle Donne added on to her current team record of eight 30+point games with a 30-point performance at New York on 9/3. She also holds the top three scoring games in team history of 37, 36 and 36.

Now in her seventh WNBA season, Delle Donne currently ranks second on the WNBA's all-time points per game list (by players with more than one season).

#### WNBA All-Time Points Per Game Leaders, Career

Cynthia Cooper	21.0
Elena Delle Donne	20.3
Breanna Stewart	20.0
Diana Taurasi	19.8

Delle Donne received seven Eastern Conference Player of the Week awards in 2019, most recently for the week of September 2.

Delle Donne was also named the Eastern Conference Player of the month in June, July and August.

Delle Donne finished ranked second this season in points per game (19.5) and fifth in rebounds per game (8.3) — the only player in the league to rank in the top five in each category this season.

PPG Leaders, 201	<u>9</u>	RPG Leaders, 2019					
Brittney Griner	20.7	Jonquel Jones	9.7				
Elena Delle Donne	19.5	Teaira McGowan	9.0				
Arike Ogunbowale	19.1	Sylvia Fowles	8.9				
Natasha Howard	18.1	Nneka Ogwumike	8.8				
DeWanna Bonner	17.2	Elena Delle Donne	8.3				

# Year 2 Atkins

Atkins followed up her strong rookie campaign with a similar sophomore season. Atkins' strong defense earned her a spot on the 2019 WNBA All-Defensive Second Team along with teammate Natasha Cloud.

Atkins finished as one of two players in the league to have at least 45 steals (48) and 45 made threes (51) this season (Jasmine Thomas).

Atkins is also one of three players in the league to have three games with at least five steals (Jordin Canada and Jasmine Thomas).

#### On Cloud 9

Natasha Cloud continued to improve her career highs in 2019, as she averaged highs in points (9.0), assists (5.6) and steals

(1.0) per game. Cloud also earned a spot on the 2019 WNBA All-Defensive Second Team after averaging 1.0 steal per game.

Cloud finished the season ranked third in the league in total assists with 190, a Mystics' franchise record.

Total Assist Leaders, 2019					
Courtney Vandersloot	300				
Chelsea Gray	202				
Natasha Cloud	190				
Odyssey Sims	185				

#### Meesseman on the Money

Since returning from international competition on July 13, Emma Meesseman leads the league in bench points per game with 11.9 per game. Meesseman scored in double figures in seven-consecutive games from August 2-18 (not including the 8/5 finish at LAV in which she only played the second half) and shot 60.2% from the floor in August.

Meesseman finished the regular season ranked third amongst qualified players in field goal percentage this season.

Emma Meesseman	55.2
Brittney Griner	56.4
Sylvia Fowles	58.8
Field Goal % Leaders	<u>. 2019</u>

# All-Star Recap

Washington was well represented during the 2019 All-Star game in Las Vegas. All-Star captain Elena Delle Donne finished the game with six points, five rebounds and six assists. Fellow teammate and All-Star Kristi Toliver scored 16 points and nine assists. Head Coach Mike Thibault and his staff coached Team Delle Donne during the spirited game. The showcase concluded with Team Wilson winning 129-126.

WASHINGTON MYSTICS



# 2019 WNBA AWARDS

# **All-WNBA First Team**

Player	Team	Position			
Elena Delle Donne	<b>Washington Mystics</b>	Forward			
Courtney Vandersloot	Chicago Sky	Guard			
Brittney Griner	Phoenix Mercury	Center			
Chelsea Gray	Los Angeles Sparks	Guard			
Natasha Howard	Seattle Storm	Forward			

# **All-WNBA Second Team**

Player	Team	Position
Jonquel Jones	Connecticut Sun	Forward
Nneka Ogwumike	Los Angeles Sparks	Forward
Liz Cambage	Dallas Wings	Center
Diamond DeShields	Chicago Sky	Guard
Odyssey Sims	Minnesota Lynx	Guard

# **All-WNBA Defensive First Team**

Player	Team	Position
Natasha Howard	Seattle Storm	Forward
Jonquel Jones	Connecticut Sun	Forward
Nneka Ogwumike	Los Angeles Sparks	Forward
Jasmine Thomas	Connecticut Sun	Guard
Jordin Canada	Seattle Storm	Guard

# **All-WNBA Second Defensive Team**

Player	Team	Position
Brittney Griner	Phoenix Mercurry	Center
Ariel Atkins	Washington Mystics	Guard
Alysha Clark	Seattle Storm	Forward
Alyssa Thomas	Connecticut Sun	Forward
Natasha Cloud	Washington Mystics	Guard

# **All-Rookie Team**

Player	Team	Position
Napheesa Collier	Minnesota Lynx	Forward
Teaira McCowan	Indiana Fever	Center
Arike Ogunbowale	Dallas Wings	Guard
Jackie Young	Las Vegas Aces	Guard
Brianna Turner	Phoenix Mercury	Forward

Most Valuable Player:

Kim Perrot Sportsmanship Award:
Seasonlong Community Assist Award:
Dawn Staley Community Leadership Award:
WNBA Coach of the Year:
WNBA Rookie of the Year:

WNBA Most Improved Player of the Year:

Most Valuable Player:
Elena Delle Donne (Washington Mystics)
Natalie Achonwa (Indiana Fever)
Natasha Cloud (Washington Mystics)
James Wade (Chicago Sky)
Natasha Howard (Seattle Storm)
Napheesa Collier (Minnesota Lynx)
Leilani Mitchell (Phoenix Mercury)

WNBA Rookie of the Year:

WNBA Most Improved Player of the Year:

Sixth Woman of the Year:

Executive of the Year:

Napheesa Collier (Minnesota Lynx Leilani Mitchell (Phoenix Mercury)

Dearica Hamby (Las Vegas Aces)

Cheryl Reeve (Minnesota Lynx)



# 2019 **PLAYOFF STATISTICS**

Through October 1	.0 (6-	3)						,	WASHIN	IGTON	MYS'	TICS				2	2019 P	LAYO	FFS /	/ ALL	ROUNI	OS COM	BINED
				-FI	ELD (	GOALS-	-3-	POINT	FG	-FR	EE TI	HROWS-	R	EBOUN	DS								
PLAYER	G GS	S MI	N	FG	FG	A PC	T FG	FGA	PCT	FT	FTA	PCT	OFF	DEF	TOT	AST	PF	DQ	STL	TO	BLK	PTS	AVG
Meesseman	9 3	25	4	71	12:	.58	2 18	31	.581	14	17	.824	12	38	50	22	24	0	10	8	8	174	19.3
Delle Donne	9 9	27	2	58	11	.50	4 13	33	.394	23	26	.885	11	48	59	18	12	0	8	7	14	152	16.9
Toliver	9 6	28	6	44	10	.43	6 19	48	.396	21	24	.875	2	13	15	47	19	0	2	20	0	128	14.2
Cloud	9 9	30	8	42	9	.44	2 17	45	.378	17	20	.850	5	26	31	56	15	0	10	12	2	118	13.1
Powers	9 0	14	7	23	5	.45	1 5	19	.263	17	19	.895	6	24	30	9	13	0	2	7	2	68	7.6
Atkins	9 9	17	9	22	5	.37	3 9	27	.333	13	14	.929	8	16	24	21	22	0	8	11	0	66	7.3
Sanders	9 9			25	5			0		7	8	.875	8	23	31	9	22	1	12	3	13	57	6.3
Hawkins	9 (	8 (	6	15	2	.68	2 6	10	.600	2	3	.667	5	16	21	5	16	0	2	8	0	38	4.2
Walker-Kimbrough	8 0	) 5	6	7	1			7	.429	2	2	1.000	0	3	3	3	4	0	2	4	1	19	2.4
Hines-Allen	1 (	)	3	0		L .00	0 0	1	.000	0	0		0	1	1	2	0	0	0	0	1	0	0.0
Mestdagh	1 (		1	0			•	0		0	0		0	0	0	0	1	0	0	0	0	0	0.0
TEAM	9 -	180		07	643			221	.407	116	133	.872	57	208	265	192	148	1	56	88	41	820	91.1
OPPONENTS	9 -	180	0 3	10	65	.47	7 55	145	.379	127	150	.847	87	234	321	200	138	0	42	108	21	802	89.1
		SING										GAME -					R HIGH		=SET,			HIS SE	,
PLAYER	MIN		AST	ST	TO B	PTS	MIN		AST		STL	TO	BLK			FG	FGA	FT	FT		REB	AST	PTS
Meesseman	38	10	4	2	2 :		28.3	5.6	2.4		.11	0.9	0.89			12C	19C	4		5C	10T	5	30C
Delle Donne	37	10	6	2	2 4		30.2	6.6	2.0		.89	0.8	1.56			15	22T	11		11	14	6T	40
Toliver	39	4	10	1	5		31.8		5.2		.22	2.2	0.00			10	23	10	_	L 0	6	10C	32
Cloud	38	7	11	3	3		34.2	3.4	6.2		.11	1.3	0.22			7C	16C	4	Т	6C	7T	11C	19C
Powers	23	8	3	1	2	L 15	16.3	3.3	1.0		.22	0.8	0.22			6	15	8		9	8T	3T	21
Atkins	27	7	4	3	5		19.8	2.7	2.3		.89	1.2	0.00			10	15	8		8	8	4C	23
Sanders	31	6	3	5	3 :		23.1	3.4	1.0		.33	0.3	1.44			7 <b>T</b>	12T	6		7	9	4	17C
Hawkins	23	6	2	1	2	16	9.5	2.3	0.6		.22	0.9	0.00			6T	9	4		4	9	2T	17
Walker-Kimbrough	15	2	1	1	2	- '	7.0		0.4		.25	0.5	0.13			3C	5C	2		2C	2C	1C	7C
Hines-Allen	3	1	2	0	0 :	L 0	3.4	1.0	2.0		.00	0.0	1.00			4	4	0		OT	5	2T	8
Mestdagh	1	0	0	0	0	, ,	1.3		0.0		.00	0.0	0.00			0C	0C	0	-	0C	0C	0C	0C
TEAM	200	34	28	-	14		200.0		21.3		.22	9.8	4.56			38C	85C	29		36	52	28T	103C
OPPONENTS	200	42	27	10	17	1 99	200.0	35.7	22.2	2 4	.67	12.0	2.33	89.	1	42C	84C	32	3	39	53	27T	101

WASHINGTON MYSTICS



# ALL-TIME PLAYOFF HIGHS & LOWS

# **MYSTICS PLAYOFF HIGHS**

Points	103	vs. Las Vegas	09/19/19
1st Half Points	55	vs. Connecticut	09/29/19
2nd Half Points	57	vs. Atlanta	08/25/10
Largest Win Margin	32	vs. Los Angeles	08/23/18
Field Goals Made	38 (2x)	vs. Las Vegas*	09/19/19
Field Goals Attempted	85	vs. Las Vegas	09/17/19
Field Goal Pct. (Game)	.569	vs. Los Angeles	08/23/18
3-Point FGs Made	16	at Connecticut	10/06/19
3-Point FGs Attempted	34	at New York	09/10/17
3-Point FG Pct.	.593	at Connecticut	10/06/19
Free Throws Made	29	vs. Atlanta	08/25/10
Free Throws Attempted	32	at Atlanta	08/27/10
Free Throw Pct.	1.000 (4x)	at Connecticut*	10/06/19
Offensive Rebounds	20	vs. Dallas	09/06/17
Defensive Rebounds	34	at Atlanta	09/19/13
Total Rebounds	52	vs. Dallas	09/06/17
Assists	28 (2x)	at Las Vegas*	09/24/19
Steals	11	vs. Indiana	09/17/09
Blocked Shots	8	vs. Atlanta	08/31/18
Turnovers	22	at Indiana	09/19/09

# **OPPONENT PLAYOFF HIGHS**

Points	101 (2x)	at Minnesota*	09/12/17
1st Half Points	57	vs. Las Vegas	09/17/19
2nd Half Points	51	vs. Seattle	09/12/18
Largest Win Margin	24	at Atlanta	08/27/10
Field Goals Made	42	vs. Connecticut	10/01/19
Field Goals Attempted	84	vs. Connecticut	10/01/19
Field Goal Pct. (Game)	.660	at New York	08/24/02
3-Point FGs Made	13	vs. Seattle	09/12/18
3-Point FGs Attempted	29	vs. Charlotte	08/15/02
3-Point FG Pct.	.875	at New York	08/24/02
Free Throws Made	32	at Indiana	09/19/09
Free Throws Attempted	39	at Atlanta	08/27/10
Free Throw Pct.	.947	at New York	09/22/15
Offensive Rebounds	20	at Connecticut	08/20/06
Defensive Rebounds	35	vs. Atlanta	09/21/13
Total Rebounds	53	vs. Atlanta	09/21/13
Assists	27 (3x)	at Las Vegas	09/22/19
Steals	12 (2x)	vs. New York*	09/20/15
Blocked Shots	10	at Atlanta	08/28/18
Turnovers	18	at Atlanta	09/23/13

<sup>\*</sup>Denotes the most recent occurrence.

# **MYSTICS PLAYOFF LOWS**

Points	45	vs. Atlanta	09/21/13
1st Half Points	21	vs. Atlanta	09/21/13
2nd Half Points	24	vs. Atlanta	09/21/13
Largest Margin of Defeat	24	at Atlanta	08/27/10
Field Goals Made	14	vs. Atlanta	09/21/13
Field Goals Attempted	47	at New York	08/14/00
Field Goal Pct. (Game)	.250	vs. Atlanta	09/21/13
3-Point FGs Made	0	at Seattle	09/09/18
3-Point FGs Attempted	3	vs. Connecticut	09/25/04
3-Point FG Pct.	.000	at Seattle	09/09/18
Free Throws Made	4 (2x)	at Atlanta*	09/19/13
Free Throws Attempted	7 (2x)	at Atlanta*	09/19/13
Free Throw Pct.	.438	vs. Connecticut	08/18/06
Offensive Rebounds	5 (4x)	vs. Connecticut*	10/10/19
Defensive Rebounds	13	at New York	08/24/02
Total Rebounds	19 (2x)	at New York*	08/24/02
Assists	6	at Connecticut	09/27/04
Steals	2	at New York	08/25/02
Blocked Shots	1 (5x)	at Seattle	09/07/18
Turnovers	4	at Atlanta	08/26/18

# **OPPONENT PLAYOFF LOWS**

Points	56	at Atlanta	09/19/13
1st Half Points	24	at Atlanta	09/19/13
2nd Half Points	22	at Charlotte	08/17/02
Largest Margin of Defeat	32	vs. Los Angeles	08/23/18
Field Goals Made	19	at New York	08/25/02
Field Goals Attempted	59	vs. Connecticut	09/25/04
Field Goal Pct. (Game)	.267	at Atlanta	09/19/13
3-Point FGs Made	2 (3x)	vs. Connecticut*	10/10/19
3-Point FGs Attempted	7	at Connecticut	09/27/04
3-Point FG Pct.	.095	vs. Dallas	09/06/17
Free Throws Made	3	vs. Connecticut	08/18/06
Free Throws Attempted	7 (2x)	at New York*	09/10/17
Free Throw Pct.	.556	at Minnesota	09/14/17
Offensive Rebounds	3	at New York*	09/10/17
Defensive Rebounds	15	vs. New York	08/22/02
Total Rebounds	22	vs. New York	08/22/02
Assists	10 (2x)	at Indiana*	08/21/14
Steals	0	at Atlanta	08/26/18
Blocked Shots	0 (2x)	vs. Connecticut	10/10/19
Turnovers	5	at Minnesota	09/14/17

<sup>\*</sup>Denotes the most recent occurrence.



# **2019 WNBA PLAYOFF RESULTS**

# First Round (Single Elimination)

- (5) Chicago 105, (8) Phoenix 76
- (6) Seattle 84, (7) Minnesota 74

# Second Round (Single Elimination)

- (3) Los Angeles 92, (6) Seattle 69
- (4) Las Vegas 93, (5) Chicago 92

# Semifinals (Best of 5)

- (1) Washington 3, (4) Las Vegas 1
- G 1: Washington 97, Las Vegas 95
- G 2: Washington 103, Las Vegas 91
- G 3: Las Vegas 92, Washington 75
- G 4: Washington 94, Las Vegas 90
- (2) Connecticut 3, (3) Los Angeles 0
- G 1: Connecticut 84, Los Angeles 75
- G 2: Connecticut 94, Los Angeles 68
- G 3: Connecticut 78, Los Angeles 56

# WNBA Finals (Best of 5)

- (1) Washington 3, (2) Connecticut 2
- G 1: Washington 95, Connecticut 86
- G 2: Connecticut 99, Washington 87
- G 3: Washington 94, Connecticut 81
- G 4: Connecticut 90, Washington 86
- G 5: Washington 89, Connecticut 78




WASHINGTON MYSTICS








# MYSTI(S RE(ORDS







# MYSTICS **RESULTS**

# **ALL-TIME REGULAR SEASON RESULTS**

Year	May	Jun.	Jul.	Aug.	Sep.	Total
1998	-	1-7	1-11	1-9	-	3-27
1999	_	2-7	4-10	6-3	-	12-20
2000	1-0	5-7	5-8	3-3	-	14-18
2001	0-1	3-8	5-6	2-6	-	10-22
2002	-	11-4	4-6	2-5	-	17-15
2003	1-1	1-8	3-10	4-6	-	9-25
2004	1-3	4-5	6-6	1-0	5-3	17-17
2005	1-2	7-5	4-5	4-6	-	16-18
2006	2-1	6-6	7-6	3-3	-	18-16
2007	0-4	5-6	5-6	6-3	-	16-18
2008	2-3	4-6	4-7	0-2	0-6	10-24
2009	-	5-3	5-5	4-7	2-3	16-18
2010	4-3	6-2	4-5	8-2	-	22-12
2011	_	2-5	1-9	2-10	1-4	6-28
2012	1-2	1-8	2-4	1-6	0-9	5-29
2013	1-0	4-6	4-4	5-5	3-2	17-17
2014	2-2	5-8	6-4	3-4	-	16-18
2015	_	6-3	5-3	5-6	2-4	18-16
2016	2-4	7-4	0-7	1-1	3-5	13-21
2017	4-2	6-3	4-4	3-6	1-1	18-16
2018	5-1	5-5	5-5	7-1	-	22-12
2019	0-1	9-2	4-3	10-2	3-0	26-8
TOTAL	27-30	105-118	88-134	81-96	20-37	321-415
TOTAL %	.474	.471	.396	.458	.351	.436



# YEAR-BY-YEAR **LEADERS**

SCORIN	G				FREE TH	ROW PERCENTAGES (min. 50 I	FTA)		
Season	Player	G	PTS	AVG	Season	Player	FTM	FTA	PCT
1998	Nikki McCray	29	512	17.7	1998	Nikki McCray	101	137	.737
1999	Nikki McCray	32	561	15.5	1999	Nikki McCray	129	160	.806
2000	Chamique Holdsclaw	32	561	17.5	2000	Nikki McCray	113	147	.769
2001	Chamique Holdsclaw	29	486	16.8	2001	Nikki McCray	91	128	.711
2002	Chamique Holdsclaw	20	397	19.9	2002	Chamique Holdsclaw	87	105	.829
2003	Chamique Holdsclaw	27	554	20.5	2003	Chamique Holdsclaw	140	155	.903
2004	Chamique Holdsclaw	23	437	19.0	2004	Chamique Holdsclaw	106	132	.803
2005	Alana Beard	30	422	14.1	2005	DeLisha Milton-Jones	79	99	.798
2006	Alana Beard	32	614	19.2	2006	Nikki Teasley	76	92	.826
2007	Alana Beard	33	622	18.8	2007	Tamara James	45	53	.849
2008	Alana Beard	33	532	16.1	2008	Monique Currie	109	132	.826
2009	Alana Beard	31	492	15.9	2009	Monique Currie	102	127	.803
2010	Crystal Langhorne	34	555	16.3	2010	Monique Currie	150	171	.877
2011	Crystal Langhorne	31	563	18.2	2011	Matee Ajavon	116	140	.829
2012	Crystal Langhorne	31	458	14.7	2012	Matee Ajavon	67	81	.827
2012	Ivory Latta	34	471	13.9	2012	Ivory Latta	83	92	.902
2014	Ivory Latta	34	436	12.8	2014	Emma Meesseman	50	55	.909
2015	Ivory Latta	34	455	13.4	2015	Ivory Latta	90	99	.909
2016	Emma Meesseman	34	518	15.2	2016	Stefanie Dolson	70	83	.843
2017	Elena Delle Donne	25	493	19.7	2017	Elena Delle Donne	142	149	.953
2017	Elena Delle Donne	29	599	20.7	2017	Kristi Toliver	89	97	.918
2019	Elena Delle Donne	31	606	19.5	2019	Elena Delle Donne	114	117	.974
2019	Liena Delle Donne	31	000	19.5	2019	Liena Delle Donne	114	117	.974
							_		
MINUTE	<b>S</b>				FIELD GI	OAL PERCENTAGE (min. 100 F(	GA)		
MINUTE Season	S Player	G	MIN	AVG	FIELD Gl Season	OAL PERCENTAGE (min. 100 FO	GA) FGM	FGA	PCT
		<b>G</b> 29	MIN 969	<b>AVG</b> 33.4				<b>FGA</b> 122	<b>PCT</b> .516
Season	Player				Season	Player Alessandra Santos de Oliveria	FGM		
Season 1998	Player Nikki McCray	29	969	33.4	<b>Season</b> 1998	Player	<b>FGM</b> 63	122	.516
<b>Season</b> 1998 1999	Player Nikki McCray Chamique Holdsclaw	29 31	969 1061	33.4 34.2	<b>Season</b> 1998 1999	<b>Player</b> Alessandra Santos de Oliveria Murriel Page	<b>FGM</b> 63 105	122 183	.516 .574
<b>Season</b> 1998 1999 2000	Player Nikki McCray Chamique Holdsclaw Chamique Holdsclaw	29 31 32	969 1061 1131	33.4 34.2 35.3	<b>Season</b> 1998 1999 2000	Player Alessandra Santos de Oliveria Murriel Page Murriel Page	FGM 63 105 131	122 183 222	.516 .574 .590
Season 1998 1999 2000 2001	Player Nikki McCray Chamique Holdsclaw Chamique Holdsclaw Vicky Bullett	29 31 32 32	969 1061 1131 1073	33.4 34.2 35.3 33.5	<b>Season</b> 1998 1999 2000 2001	Player Alessandra Santos de Oliveria Murriel Page Murriel Page Murriel Page	FGM 63 105 131 100	122 183 222 231	.516 .574 .590 .433
Season 1998 1999 2000 2001 2002	Player Nikki McCray Chamique Holdsclaw Chamique Holdsclaw Vicky Bullett Vicky Bullett	29 31 32 32 32	969 1061 1131 1073 953	33.4 34.2 35.3 33.5 29.7	Season 1998 1999 2000 2001 2002	Player Alessandra Santos de Oliveria Murriel Page Murriel Page Murriel Page Chamique Holdsclaw	63 105 131 100 149	122 183 222 231 330	.516 .574 .590 .433 .452
Season 1998 1999 2000 2001 2002 2003	Player Nikki McCray Chamique Holdsclaw Chamique Holdsclaw Vicky Bullett Vicky Bullett Coco Miller	29 31 32 32 32 33	969 1061 1131 1073 953 1076	33.4 34.2 35.3 33.5 29.7 32.6	Season 1998 1999 2000 2001 2002 2003	Player Alessandra Santos de Oliveria Murriel Page Murriel Page Murriel Page Chamique Holdsclaw Murriel Page	FGM 63 105 131 100 149 83	122 183 222 231 330 220	.516 .574 .590 .433 .452
Season 1998 1999 2000 2001 2002 2003 2004	Player Nikki McCray Chamique Holdsclaw Chamique Holdsclaw Vicky Bullett Vicky Bullett Coco Miller Alana Beard	29 31 32 32 32 33 34	969 1061 1131 1073 953 1076 1025	33.4 34.2 35.3 33.5 29.7 32.6 30.1	Season 1998 1999 2000 2001 2002 2003 2004	Player Alessandra Santos de Oliveria Murriel Page Murriel Page Murriel Page Chamique Holdsclaw Murriel Page Nakia Sanford	FGM 63 105 131 100 149 83 63	122 183 222 231 330 220 126	.516 .574 .590 .433 .452 .417
Season 1998 1999 2000 2001 2002 2003 2004 2005	Player Nikki McCray Chamique Holdsclaw Chamique Holdsclaw Vicky Bullett Vicky Bullett Coco Miller Alana Beard DeLisha Milton-Jones Chasity Melvin	29 31 32 32 32 33 34 33	969 1061 1131 1073 953 1076 1025 1069	33.4 34.2 35.3 33.5 29.7 32.6 30.1 32.4	Season 1998 1999 2000 2001 2002 2003 2004 2005	Player Alessandra Santos de Oliveria Murriel Page Murriel Page Murriel Page Chamique Holdsclaw Murriel Page Nakia Sanford Chasity Melvin Chasity Melvin	FGM 63 105 131 100 149 83 63 150 153	122 183 222 231 330 220 126 305	.516 .574 .590 .433 .452 .417 .500 .492
Season 1998 1999 2000 2001 2002 2003 2004 2005 2006	Player Nikki McCray Chamique Holdsclaw Chamique Holdsclaw Vicky Bullett Vicky Bullett Coco Miller Alana Beard DeLisha Milton-Jones	29 31 32 32 32 33 34 33 32	969 1061 1131 1073 953 1076 1025 1069 1,000	33.4 34.2 35.3 33.5 29.7 32.6 30.1 32.4 31.3	Season 1998 1999 2000 2001 2002 2003 2004 2005 2006	Player Alessandra Santos de Oliveria Murriel Page Murriel Page Murriel Page Chamique Holdsclaw Murriel Page Nakia Sanford Chasity Melvin	FGM 63 105 131 100 149 83 63 150	122 183 222 231 330 220 126 305 294	.516 .574 .590 .433 .452 .417 .500 .492
Season 1998 1999 2000 2001 2002 2003 2004 2005 2006 2007	Player Nikki McCray Chamique Holdsclaw Chamique Holdsclaw Vicky Bullett Vicky Bullett Coco Miller Alana Beard DeLisha Milton-Jones Chasity Melvin Alana Beard Alana Beard	29 31 32 32 32 33 34 33 32 33	969 1061 1131 1073 953 1076 1025 1069 1,000 1169	33.4 34.2 35.3 33.5 29.7 32.6 30.1 32.4 31.3 35.4	Season 1998 1999 2000 2001 2002 2003 2004 2005 2006 2007	Player Alessandra Santos de Oliveria Murriel Page Murriel Page Murriel Page Chamique Holdsclaw Murriel Page Nakia Sanford Chasity Melvin Chasity Melvin Nakia Sanford	FGM 63 105 131 100 149 83 63 150 153 123	122 183 222 231 330 220 126 305 294 232	.516 .574 .590 .433 .452 .417 .500 .492 .520
Season 1998 1999 2000 2001 2002 2003 2004 2005 2006 2007 2008	Player Nikki McCray Chamique Holdsclaw Chamique Holdsclaw Vicky Bullett Vicky Bullett Coco Miller Alana Beard DeLisha Milton-Jones Chasity Melvin Alana Beard Alana Beard Lindsey Harding	29 31 32 32 32 33 34 33 32 33 33	969 1061 1131 1073 953 1076 1025 1069 1,000 1169 1092	33.4 34.2 35.3 33.5 29.7 32.6 30.1 32.4 31.3 35.4 33.1	Season 1998 1999 2000 2001 2002 2003 2004 2005 2006 2007 2008	Player Alessandra Santos de Oliveria Murriel Page Murriel Page Murriel Page Chamique Holdsclaw Murriel Page Nakia Sanford Chasity Melvin Chasity Melvin Nakia Sanford Crystal Langhorne	FGM 63 105 131 100 149 83 63 150 153 123 68	122 183 222 231 330 220 126 305 294 232 109	.516 .574 .590 .433 .452 .417 .500 .492 .520 .530
Season 1998 1999 2000 2001 2002 2003 2004 2005 2006 2007 2008 2009	Player Nikki McCray Chamique Holdsclaw Chamique Holdsclaw Vicky Bullett Vicky Bullett Coco Miller Alana Beard DeLisha Milton-Jones Chasity Melvin Alana Beard Alana Beard Lindsey Harding Crystal Langhorne	29 31 32 32 32 33 34 33 32 33 33 34	969 1061 1131 1073 953 1076 1025 1069 1,000 1169 1092 1194	33.4 34.2 35.3 33.5 29.7 32.6 30.1 32.4 31.3 35.4 33.1 35.1	Season 1998 1999 2000 2001 2002 2003 2004 2005 2006 2007 2008 2009	Player Alessandra Santos de Oliveria Murriel Page Murriel Page Murriel Page Chamique Holdsclaw Murriel Page Nakia Sanford Chasity Melvin Chasity Melvin Nakia Sanford Crystal Langhorne Crystal Langhorne Crystal Langhorne	FGM 63 105 131 100 149 83 63 150 153 123 68 163	122 183 222 231 330 220 126 305 294 232 109 284	.516 .574 .590 .433 .452 .417 .500 .492 .520 .530 .624
Season 1998 1999 2000 2001 2002 2003 2004 2005 2006 2007 2008 2009 2010	Player Nikki McCray Chamique Holdsclaw Chamique Holdsclaw Vicky Bullett Vicky Bullett Coco Miller Alana Beard DeLisha Milton-Jones Chasity Melvin Alana Beard Alana Beard Lindsey Harding	29 31 32 32 33 34 33 32 33 33 34 34	969 1061 1131 1073 953 1076 1025 1069 1,000 1169 1092 1194 1158	33.4 34.2 35.3 33.5 29.7 32.6 30.1 32.4 31.3 35.4 33.1 35.1 34.1	Season 1998 1999 2000 2001 2002 2003 2004 2005 2006 2007 2008 2009 2010	Player Alessandra Santos de Oliveria Murriel Page Murriel Page Murriel Page Chamique Holdsclaw Murriel Page Nakia Sanford Chasity Melvin Chasity Melvin Nakia Sanford Crystal Langhorne Crystal Langhorne	FGM 63 105 131 100 149 83 63 150 153 123 68 163 221	122 183 222 231 330 220 126 305 294 232 109 284 375	.516 .574 .590 .433 .452 .417 .500 .492 .520 .530 .624 .574
Season 1998 1999 2000 2001 2002 2003 2004 2005 2006 2007 2008 2009 2010 2011	Player Nikki McCray Chamique Holdsclaw Chamique Holdsclaw Vicky Bullett Vicky Bullett Coco Miller Alana Beard DeLisha Milton-Jones Chasity Melvin Alana Beard Alana Beard Lindsey Harding Crystal Langhorne Crystal Langhorne	29 31 32 32 33 34 33 32 33 34 34 34 31	969 1061 1131 1073 953 1076 1025 1069 1,000 1169 1092 1194 1158 1063	33.4 34.2 35.3 33.5 29.7 32.6 30.1 32.4 31.3 35.4 33.1 35.1 34.1 34.3	Season 1998 1999 2000 2001 2002 2003 2004 2005 2006 2007 2008 2009 2010 2011	Player Alessandra Santos de Oliveria Murriel Page Murriel Page Murriel Page Chamique Holdsclaw Murriel Page Nakia Sanford Chasity Melvin Chasity Melvin Nakia Sanford Crystal Langhorne Crystal Langhorne Crystal Langhorne Crystal Langhorne Crystal Langhorne Crystal Langhorne	FGM 63 105 131 100 149 83 63 150 153 123 68 163 221 227	122 183 222 231 330 220 126 305 294 232 109 284 375 425	.516 .574 .590 .433 .452 .417 .500 .492 .520 .530 .624 .574 .589
Season 1998 1999 2000 2001 2002 2003 2004 2005 2006 2007 2008 2009 2010 2011 2012	Player Nikki McCray Chamique Holdsclaw Chamique Holdsclaw Vicky Bullett Vicky Bullett Coco Miller Alana Beard DeLisha Milton-Jones Chasity Melvin Alana Beard Alana Beard Lindsey Harding Crystal Langhorne Crystal Langhorne	29 31 32 32 33 34 33 32 33 34 34 31 31	969 1061 1131 1073 953 1076 1025 1069 1,000 1169 1092 1194 1158 1063 999	33.4 34.2 35.3 33.5 29.7 32.6 30.1 32.4 31.3 35.4 33.1 35.1 34.1 34.3 32.2	Season 1998 1999 2000 2001 2002 2003 2004 2005 2006 2007 2008 2009 2010 2011 2012	Player Alessandra Santos de Oliveria Murriel Page Murriel Page Murriel Page Chamique Holdsclaw Murriel Page Nakia Sanford Chasity Melvin Chasity Melvin Nakia Sanford Crystal Langhorne Crystal Langhorne Crystal Langhorne Crystal Langhorne	FGM 63 105 131 100 149 83 63 150 153 123 68 163 221 227 190	122 183 222 231 330 220 126 305 294 232 109 284 375 425 338	.516 .574 .590 .433 .452 .417 .500 .492 .520 .530 .624 .574 .589 .534
Season 1998 1999 2000 2001 2002 2003 2004 2005 2006 2007 2008 2009 2010 2011 2012 2013	Player Nikki McCray Chamique Holdsclaw Chamique Holdsclaw Vicky Bullett Vicky Bullett Coco Miller Alana Beard DeLisha Milton-Jones Chasity Melvin Alana Beard Alana Beard Lindsey Harding Crystal Langhorne Crystal Langhorne Ivory Latta	29 31 32 32 33 34 33 32 33 34 34 31 31 34	969 1061 1131 1073 953 1076 1025 1069 1,000 1169 1092 1194 1158 1063 999 1072	33.4 34.2 35.3 33.5 29.7 32.6 30.1 32.4 31.3 35.4 33.1 35.1 34.1 34.1 34.3 32.2 31.5	Season 1998 1999 2000 2001 2002 2003 2004 2005 2006 2007 2008 2009 2010 2011 2012 2013	Player Alessandra Santos de Oliveria Murriel Page Murriel Page Murriel Page Chamique Holdsclaw Murriel Page Nakia Sanford Chasity Melvin Chasity Melvin Nakia Sanford Crystal Langhorne	FGM 63 105 131 100 149 83 63 150 153 123 68 163 221 227 190 169	122 183 222 231 330 220 126 305 294 232 109 284 375 425 338 328	.516 .574 .590 .433 .452 .417 .500 .492 .520 .530 .624 .574 .589 .534 .562
Season 1998 1999 2000 2001 2002 2003 2004 2005 2006 2007 2008 2009 2010 2011 2012 2013 2014	Player Nikki McCray Chamique Holdsclaw Chamique Holdsclaw Vicky Bullett Vicky Bullett Coco Miller Alana Beard DeLisha Milton-Jones Chasity Melvin Alana Beard Alana Beard Lindsey Harding Crystal Langhorne Crystal Langhorne Ivory Latta Ivory Latta	29 31 32 32 33 34 33 32 33 34 34 31 31 34 34	969 1061 1131 1073 953 1076 1025 1069 1,000 1169 1092 1194 1158 1063 999 1072 1079	33.4 34.2 35.3 33.5 29.7 32.6 30.1 32.4 31.3 35.4 33.1 35.1 34.1 34.1 34.3 32.2 31.5 31.7	Season 1998 1999 2000 2001 2002 2003 2004 2005 2006 2007 2008 2009 2010 2011 2012 2013 2014	Player Alessandra Santos de Oliveria Murriel Page Murriel Page Murriel Page Chamique Holdsclaw Murriel Page Nakia Sanford Chasity Melvin Chasity Melvin Nakia Sanford Crystal Langhorne	FGM 63 105 131 100 149 83 63 150 153 123 68 163 221 227 190 169 146	122 183 222 231 330 220 126 305 294 232 109 284 375 425 338 328 281	.516 .574 .590 .433 .452 .417 .500 .492 .520 .530 .624 .574 .589 .534 .562 .515
Season 1998 1999 2000 2001 2002 2003 2004 2005 2006 2007 2008 2009 2010 2011 2012 2013 2014 2015	Player Nikki McCray Chamique Holdsclaw Chamique Holdsclaw Vicky Bullett Vicky Bullett Coco Miller Alana Beard DeLisha Milton-Jones Chasity Melvin Alana Beard Alana Beard Lindsey Harding Crystal Langhorne Crystal Langhorne Crystal Langhorne lvory Latta lvory Latta	29 31 32 32 33 34 33 33 34 34 31 31 34 34 34	969 1061 1131 1073 953 1076 1025 1069 1,000 1169 1092 1194 1158 1063 999 1072 1079 927	33.4 34.2 35.3 33.5 29.7 32.6 30.1 32.4 31.3 35.4 33.1 35.1 34.1 34.3 32.2 31.5 31.7 27.3	Season 1998 1999 2000 2001 2002 2003 2004 2005 2006 2007 2008 2009 2010 2011 2012 2013 2014 2015	Player Alessandra Santos de Oliveria Murriel Page Murriel Page Murriel Page Chamique Holdsclaw Murriel Page Nakia Sanford Chasity Melvin Chasity Melvin Nakia Sanford Crystal Langhorne Emma Meesseman Emma Meesseman	FGM 63 105 131 100 149 83 63 150 153 123 68 163 221 227 190 169 146 178	122 183 222 231 330 220 126 305 294 232 109 284 375 425 338 328 281 320	.516 .574 .590 .433 .452 .417 .500 .492 .520 .530 .624 .574 .589 .534 .562 .515 .520
Season 1998 1999 2000 2001 2002 2003 2004 2005 2006 2007 2008 2009 2010 2011 2012 2013 2014 2015 2016	Player Nikki McCray Chamique Holdsclaw Chamique Holdsclaw Vicky Bullett Vicky Bullett Coco Miller Alana Beard DeLisha Milton-Jones Chasity Melvin Alana Beard Lindsey Harding Crystal Langhorne Crystal Langhorne Crystal Langhorne Ivory Latta Ivory Latta Ivory Latta Emma Meesseman	29 31 32 32 33 34 33 34 34 34 31 31 34 34 34 34 34	969 1061 1131 1073 953 1076 1025 1069 1,000 1169 1092 1194 1158 1063 999 1072 1079 927 996	33.4 34.2 35.3 33.5 29.7 32.6 30.1 32.4 31.3 35.4 33.1 35.1 34.1 34.3 32.2 31.5 31.7 27.3 29.2	Season 1998 1999 2000 2001 2002 2003 2004 2005 2006 2007 2008 2009 2010 2011 2012 2013 2014 2015 2016	Player Alessandra Santos de Oliveria Murriel Page Murriel Page Murriel Page Chamique Holdsclaw Murriel Page Nakia Sanford Chasity Melvin Chasity Melvin Nakia Sanford Crystal Langhorne Emma Meesseman Emma Meesseman Emma Meesseman Krystal Thomas	FGM 63 105 131 100 149 83 63 150 153 123 68 163 221 227 190 169 146 178 210	122 183 222 231 330 220 126 305 294 232 109 284 375 425 338 328 281 320 394	.516 .574 .590 .433 .452 .417 .500 .492 .520 .530 .624 .574 .589 .534 .562 .515 .520 .556
Season 1998 1999 2000 2001 2002 2003 2004 2005 2006 2007 2008 2009 2010 2011 2012 2013 2014 2015 2016 2017	Player Nikki McCray Chamique Holdsclaw Chamique Holdsclaw Vicky Bullett Vicky Bullett Coco Miller Alana Beard DeLisha Milton-Jones Chasity Melvin Alana Beard Lindsey Harding Crystal Langhorne Crystal Langhorne Crystal Langhorne Ivory Latta Ivory Latta Ivory Latta Emma Meesseman Kristi Toliver	29 31 32 32 33 34 33 34 34 34 31 31 34 34 34 34 34 34	969 1061 1131 1073 953 1076 1025 1069 1,000 1169 1092 1194 1158 1063 999 1072 1079 927 996 989	33.4 34.2 35.3 33.5 29.7 32.6 30.1 32.4 31.3 35.4 33.1 35.1 34.1 34.3 32.2 31.5 31.7 27.3 29.2 29.1	Season 1998 1999 2000 2001 2002 2003 2004 2005 2006 2007 2008 2009 2010 2011 2012 2013 2014 2015 2016 2017	Player Alessandra Santos de Oliveria Murriel Page Murriel Page Murriel Page Chamique Holdsclaw Murriel Page Nakia Sanford Chasity Melvin Chasity Melvin Nakia Sanford Crystal Langhorne Emma Meesseman Emma Meesseman	FGM 63 105 131 100 149 83 63 150 153 123 68 163 221 227 190 169 146 178 210 98	122 183 222 231 330 220 126 305 294 232 109 284 375 425 338 328 281 320 394 180	.516 .574 .590 .433 .452 .417 .500 .492 .520 .530 .624 .574 .589 .534 .562 .515 .520 .556 .533 .544

WASHINGTON MYSTICS



# YEAR-BY-YEAR **LEADERS**

ASSIST	S				REBOUN	IDS			
Season	Player	G	AST	AVG	Season	Player	G	RBG	AVG
1998	Nikki McCray	29	90	3.1	1998	Murriel Page	30	208	6.9
1999	Andrea Nagy	32	146	4.6	1999	Chamique Holdsclaw	31	246	7.9
2000	Andrea Nagy	23	118	5.1	2000	Chamique Holdsclaw	32	240	7.5
2001	Annie Burgess	31	88	2.8	2001	Chamique Holdsclaw	29	256	8.8
2002	Annie Burgess	26	93	4.8	2002	Chamique Holdsclaw	20	232	11.6
2003	Stacey Dales-Schuman	34	114	3.4	2003	Chamique Holdsclaw	27	294	10.9
2004	Alana Beard	34	91	2.7	2004	Chamique Holdsclaw	23	191	8.3
2005	Temeka Johnson	34	177	5.2	2005	Chasity Melvin	34	199	5.8
2006	Nikki Teasley	34	183	5.4	2006	Chasity Melvin	34	224	6.6
2007	Nikki Teasley	33	109	3.3	2007	Nakia Sanford	34	242	7.1
2008	Alana Beard	33	117	3.5	2008	Nakia Sanford	34	193	5.7
2009	Lindsey Harding	34	154	4.5	2009	Crystal Langhorne	34	268	7.9
2010	Lindsey Harding	34	137	4.0	2010	Crystal Langhorne	34	330	9.7
2011	Matee Ajavon	34	105	3.1	2011	Crystal Langhorne	34	245	7.2
2012	Jasmine Thomas	34	94	2.8	2012	Crystal Langhorne	31	194	6.3
2013	Ivory Latta	34	150	4.4	2013	Crystal Langhorne	34	245	7.2
2014	Ivory Latta	34	112	3.3	2014	Emma Meesseman	34	218	6.4
2015	Natasha Cloud	34	115	3.4	2015	Emma Meesseman	34	213	6.3
2016	Natasha Cloud	31	118	3.8	2016	Emma Meesseman	34	191	5.6
2017	Kristi Toliver	34	115	3.3	2017	Krystal Thomas	34	328	9.6
2018	Kristi Toliver	33	146	4.4	2018	Elena Delle Donne	29	210	7.2
2019	Natasha Cloud	34	190	5.6	2019	Elena Delle Donne	31	256	8.3
STEALS					BLOCKE	D SHOTS			
STEALS Season	Plaver	G	STL	AVG		D SHOTS Player	G	BLK	AVG
Season	Player Rita Williams	<b>G</b> 30	<b>STL</b> 63	<b>AVG</b> 2.1	Season	Player	<b>G</b> 22	<b>BLK</b> 20	<b>AVG</b> 0.9
Season 1998	Rita Williams	30	63	2.1		Player La'Shawn Brown	22	BLK 20 30	<b>AVG</b> 0.9 0.9
<b>Season</b> 1998 1999	Rita Williams Chamique Holdsclaw	30 31		2.1 1.2	Season 1998	Player La'Shawn Brown Murriel Page	22 32	20	0.9 0.9
<b>Season</b> 1998 1999 2000	Rita Williams Chamique Holdsclaw Vicky Bullett	30 31 32	63 37 64	2.1 1.2 2.0	<b>Season</b> 1998 1999 2000	Player La'Shawn Brown Murriel Page Vicky Bullett	22 32 32	20 30 47	0.9 0.9 1.5
<b>Season</b> 1998 1999	Rita Williams Chamique Holdsclaw Vicky Bullett Vicky Bullett	30 31	63 37	2.1 1.2	<b>Season</b> 1998 1999	Player La'Shawn Brown Murriel Page Vicky Bullett Vicky Bullett	22 32	20 30	0.9 0.9
Season 1998 1999 2000 2001	Rita Williams Chamique Holdsclaw Vicky Bullett	30 31 32 32	63 37 64 53	2.1 1.2 2.0 1.7	Season 1998 1999 2000 2001	Player La'Shawn Brown Murriel Page Vicky Bullett Vicky Bullett Vicky Bullett	22 32 32 32	20 30 47 58	0.9 0.9 1.5 1.8
Season 1998 1999 2000 2001 2002	Rita Williams Chamique Holdsclaw Vicky Bullett Vicky Bullett Vicky Bullett	30 31 32 32 32	63 37 64 53 54	2.1 1.2 2.0 1.7 8.5	Season 1998 1999 2000 2001 2002	Player La'Shawn Brown Murriel Page Vicky Bullett Vicky Bullett	22 32 32 32 32	20 30 47 58 37	0.9 0.9 1.5 1.8 1.1
Season 1998 1999 2000 2001 2002 2003	Rita Williams Chamique Holdsclaw Vicky Bullett Vicky Bullett Vicky Bullett Coco Miller	30 31 32 32 32 33	63 37 64 53 54 39	2.1 1.2 2.0 1.7 8.5 1.2	Season 1998 1999 2000 2001 2002 2003	Player La'Shawn Brown Murriel Page Vicky Bullett Vicky Bullett Vicky Bullett Asjha Jones	22 32 32 32 32 32 34	20 30 47 58 37 25	0.9 0.9 1.5 1.8 1.1
Season 1998 1999 2000 2001 2002 2003 2004	Rita Williams Chamique Holdsclaw Vicky Bullett Vicky Bullett Vicky Bullett Coco Miller Alana Beard	30 31 32 32 32 33 33	63 37 64 53 54 39	2.1 1.2 2.0 1.7 8.5 1.2 2.0	Season 1998 1999 2000 2001 2002 2003 2004	Player La'Shawn Brown Murriel Page Vicky Bullett Vicky Bullett Vicky Bullett Asjha Jones Alana Beard	22 32 32 32 32 32 34 34	20 30 47 58 37 25 34	0.9 0.9 1.5 1.8 1.1 0.7 1.0
Season 1998 1999 2000 2001 2002 2003 2004 2005	Rita Williams Chamique Holdsclaw Vicky Bullett Vicky Bullett Vicky Bullett Coco Miller Alana Beard DeLisha Milton-Jones	30 31 32 32 32 33 34 33	63 37 64 53 54 39 69 57	2.1 1.2 2.0 1.7 8.5 1.2 2.0 1.7	Season 1998 1999 2000 2001 2002 2003 2004 2005	Player La'Shawn Brown Murriel Page Vicky Bullett Vicky Bullett Vicky Bullett Asjha Jones Alana Beard DeLisha Milton-Jones	22 32 32 32 32 32 34 34 33	20 30 47 58 37 25 34 18	0.9 0.9 1.5 1.8 1.1 0.7 1.0
Season 1998 1999 2000 2001 2002 2003 2004 2005 2006	Rita Williams Chamique Holdsclaw Vicky Bullett Vicky Bullett Vicky Bullett Coco Miller Alana Beard DeLisha Milton-Jones Alana Beard	30 31 32 32 32 33 34 33 32	63 37 64 53 54 39 69 57	2.1 1.2 2.0 1.7 8.5 1.2 2.0 1.7	Season 1998 1999 2000 2001 2002 2003 2004 2005 2006	Player La'Shawn Brown Murriel Page Vicky Bullett Vicky Bullett Vicky Bullett Asjha Jones Alana Beard DeLisha Milton-Jones Chasity Melvin	22 32 32 32 32 34 34 33 34	20 30 47 58 37 25 34 18 26	0.9 0.9 1.5 1.8 1.1 0.7 1.0 0.6 0.8
Season 1998 1999 2000 2001 2002 2003 2004 2005 2006 2007	Rita Williams Chamique Holdsclaw Vicky Bullett Vicky Bullett Vicky Bullett Coco Miller Alana Beard DeLisha Milton-Jones Alana Beard Alana Beard	30 31 32 32 32 33 34 33 32 33	63 37 64 53 54 39 69 57 59	2.1 1.2 2.0 1.7 8.5 1.2 2.0 1.7 1.8	Season 1998 1999 2000 2001 2002 2003 2004 2005 2006 2007	Player La'Shawn Brown Murriel Page Vicky Bullett Vicky Bullett Vicky Bullett Asjha Jones Alana Beard DeLisha Milton-Jones Chasity Melvin DeLisha Milton-Jones	22 32 32 32 32 34 34 33 34 34	20 30 47 58 37 25 34 18 26 38	0.9 0.9 1.5 1.8 1.1 0.7 1.0 0.6 0.8 1.1
Season 1998 1999 2000 2001 2002 2003 2004 2005 2006 2007 2008	Rita Williams Chamique Holdsclaw Vicky Bullett Vicky Bullett Vicky Bullett Coco Miller Alana Beard DeLisha Milton-Jones Alana Beard Alana Beard Alana Beard	30 31 32 32 32 33 34 33 32 33 33	63 37 64 53 54 39 69 57 59 64	2.1 1.2 2.0 1.7 8.5 1.2 2.0 1.7 1.8 1.9	Season 1998 1999 2000 2001 2002 2003 2004 2005 2006 2007 2008	Player La'Shawn Brown Murriel Page Vicky Bullett Vicky Bullett Vicky Bullett Asjha Jones Alana Beard DeLisha Milton-Jones Chasity Melvin DeLisha Milton-Jones Taj McWilliams-Franklin	22 32 32 32 32 34 34 33 34 34 26	20 30 47 58 37 25 34 18 26 38 26	0.9 0.9 1.5 1.8 1.1 0.7 1.0 0.6 0.8 1.1
Season 1998 1999 2000 2001 2002 2003 2004 2005 2006 2007 2008 2009	Rita Williams Chamique Holdsclaw Vicky Bullett Vicky Bullett Vicky Bullett Coco Miller Alana Beard DeLisha Milton-Jones Alana Beard Alana Beard Alana Beard Alana Beard Alana Beard	30 31 32 32 32 33 34 33 32 33 33 31	63 37 64 53 54 39 69 57 59 64 55 72	2.1 1.2 2.0 1.7 8.5 1.2 2.0 1.7 1.8 1.9 1.7 2.3	Season 1998 1999 2000 2001 2002 2003 2004 2005 2006 2007 2008 2009	Player La'Shawn Brown Murriel Page Vicky Bullett Vicky Bullett Vicky Bullett Asjha Jones Alana Beard DeLisha Milton-Jones Chasity Melvin DeLisha Milton-Jones Taj McWilliams-Franklin Chasity Melvin	22 32 32 32 32 34 34 33 34 34 26 34	20 30 47 58 37 25 34 18 26 38 26 29	0.9 0.9 1.5 1.8 1.1 0.7 1.0 0.6 0.8 1.1 1.0
Season 1998 1999 2000 2001 2002 2003 2004 2005 2006 2007 2008 2009 2010	Rita Williams Chamique Holdsclaw Vicky Bullett Vicky Bullett Vicky Bullett Coco Miller Alana Beard DeLisha Milton-Jones Alana Beard Alana Beard Alana Beard Alana Beard Monique Currie	30 31 32 32 32 33 34 33 32 33 33 31 34	63 37 64 53 54 39 69 57 59 64 55 72	2.1 1.2 2.0 1.7 8.5 1.2 2.0 1.7 1.8 1.9 1.7 2.3 1.4	Season 1998 1999 2000 2001 2002 2003 2004 2005 2006 2007 2008 2009 2010	Player La'Shawn Brown Murriel Page Vicky Bullett Vicky Bullett Vicky Bullett Asjha Jones Alana Beard DeLisha Milton-Jones Chasity Melvin DeLisha Milton-Jones Taj McWilliams-Franklin Chasity Melvin Chasity Melvin	22 32 32 32 34 34 34 34 34 26 34 34	20 30 47 58 37 25 34 18 26 38 26 29	0.9 0.9 1.5 1.8 1.1 0.7 1.0 0.6 0.8 1.1 1.0 0.9
Season 1998 1999 2000 2001 2002 2003 2004 2005 2006 2007 2008 2009 2010 2011	Rita Williams Chamique Holdsclaw Vicky Bullett Vicky Bullett Vicky Bullett Coco Miller Alana Beard DeLisha Milton-Jones Alana Beard Alana Beard Alana Beard Alana Beard Monique Currie Matee Ajavon	30 31 32 32 32 33 34 33 32 33 33 31 34 34	63 37 64 53 54 39 69 57 59 64 55 72 49 57	2.1 1.2 2.0 1.7 8.5 1.2 2.0 1.7 1.8 1.9 1.7 2.3 1.4	Season 1998 1999 2000 2001 2002 2003 2004 2005 2006 2007 2008 2009 2010 2011	Player La'Shawn Brown Murriel Page Vicky Bullett Vicky Bullett Vicky Bullett Asjha Jones Alana Beard DeLisha Milton-Jones Chasity Melvin DeLisha Milton-Jones Taj McWilliams-Franklin Chasity Melvin Chasity Melvin Nicky Anosike	22 32 32 32 34 34 34 34 26 34 34 24	20 30 47 58 37 25 34 18 26 38 26 29 17	0.9 0.9 1.5 1.8 1.1 0.7 1.0 0.6 0.8 1.1 1.0 0.9 0.5
Season 1998 1999 2000 2001 2002 2003 2004 2005 2006 2007 2008 2009 2010 2011 2012	Rita Williams Chamique Holdsclaw Vicky Bullett Vicky Bullett Vicky Bullett Coco Miller Alana Beard DeLisha Milton-Jones Alana Beard Alana Beard Alana Beard Alana Beard Monique Currie Matee Ajavon Matee Ajavon	30 31 32 32 32 33 34 33 32 33 31 34 34 34 33	63 37 64 53 54 39 69 57 59 64 55 72 49 57 53	2.1 1.2 2.0 1.7 8.5 1.2 2.0 1.7 1.8 1.9 1.7 2.3 1.4 1.7	Season 1998 1999 2000 2001 2002 2003 2004 2005 2006 2007 2008 2009 2010 2011 2012	Player La'Shawn Brown Murriel Page Vicky Bullett Vicky Bullett Vicky Bullett Asjha Jones Alana Beard DeLisha Milton-Jones Chasity Melvin DeLisha Milton-Jones Taj McWilliams-Franklin Chasity Melvin Chasity Melvin Nicky Anosike Michelle Snow	22 32 32 32 34 34 34 34 26 34 34 24 32	20 30 47 58 37 25 34 18 26 38 26 29 17 28 27	0.9 0.9 1.5 1.8 1.1 0.7 1.0 0.6 0.8 1.1 1.0 0.9 0.5 0.8
Season 1998 1999 2000 2001 2002 2003 2004 2005 2006 2007 2008 2009 2010 2011 2012 2013	Rita Williams Chamique Holdsclaw Vicky Bullett Vicky Bullett Vicky Bullett Coco Miller Alana Beard DeLisha Milton-Jones Alana Beard Alana Beard Alana Beard Alana Beard Monique Currie Matee Ajavon Monique Currie	30 31 32 32 32 33 34 33 32 33 31 34 34 33 34	63 37 64 53 54 39 69 57 59 64 55 72 49 57 53 39	2.1 1.2 2.0 1.7 8.5 1.2 2.0 1.7 1.8 1.9 1.7 2.3 1.4 1.7	Season 1998 1999 2000 2001 2002 2003 2004 2005 2006 2007 2008 2009 2010 2011 2012 2013	Player La'Shawn Brown Murriel Page Vicky Bullett Vicky Bullett Vicky Bullett Asjha Jones Alana Beard DeLisha Milton-Jones Chasity Melvin DeLisha Milton-Jones Taj McWilliams-Franklin Chasity Melvin Chasity Melvin Nicky Anosike Michelle Snow Kia Vaughn	22 32 32 32 34 34 33 34 26 34 24 32	20 30 47 58 37 25 34 18 26 38 26 29 17 28 27 37	0.9 0.9 1.5 1.8 1.1 0.7 1.0 0.6 0.8 1.1 1.0 0.9 0.5 0.8 0.8
Season 1998 1999 2000 2001 2002 2003 2004 2005 2006 2007 2008 2009 2010 2011 2012 2013 2014	Rita Williams Chamique Holdsclaw Vicky Bullett Vicky Bullett Vicky Bullett Coco Miller Alana Beard DeLisha Milton-Jones Alana Beard Alana Beard Alana Beard Alana Beard Monique Currie Matee Ajavon Monique Currie Emma Meesseman	30 31 32 32 32 33 34 33 33 31 34 34 33 34 34	63 37 64 53 54 39 69 57 59 64 55 72 49 57 53 39 48	2.1 1.2 2.0 1.7 8.5 1.2 2.0 1.7 1.8 1.9 1.7 2.3 1.4 1.7 1.6 1.2 1.4	Season 1998 1999 2000 2001 2002 2003 2004 2005 2006 2007 2008 2009 2010 2011 2012 2013 2014	Player La'Shawn Brown Murriel Page Vicky Bullett Vicky Bullett Vicky Bullett Asjha Jones Alana Beard DeLisha Milton-Jones Chasity Melvin DeLisha Milton-Jones Taj McWilliams-Franklin Chasity Melvin Chasity Melvin Chasity Melvin Nicky Anosike Michelle Snow Kia Vaughn Stefanie Dolson	22 32 32 32 34 34 33 34 26 34 24 32 32 32	20 30 47 58 37 25 34 18 26 38 26 29 17 28 27 37 37	0.9 0.9 1.5 1.8 1.1 0.7 1.0 0.6 0.8 1.1 1.0 0.9 0.5 0.8 0.8 1.1 1.1
Season 1998 1999 2000 2001 2002 2003 2004 2005 2006 2007 2008 2009 2010 2011 2012 2013 2014 2015	Rita Williams Chamique Holdsclaw Vicky Bullett Vicky Bullett Vicky Bullett Coco Miller Alana Beard DeLisha Milton-Jones Alana Beard Alana Beard Alana Beard Alana Beard Monique Currie Matee Ajavon Monique Currie Emma Meesseman Emma Meesseman	30 31 32 32 32 33 34 33 32 33 31 34 34 34 34 34 34	63 37 64 53 54 39 69 57 59 64 55 72 49 57 53 39 48 31	2.1 1.2 2.0 1.7 8.5 1.2 2.0 1.7 1.8 1.9 1.7 2.3 1.4 1.7 1.6 1.2 1.4 0.7	Season 1998 1999 2000 2001 2002 2003 2004 2005 2006 2007 2008 2009 2010 2011 2012 2013 2014 2015	Player La'Shawn Brown Murriel Page Vicky Bullett Vicky Bullett Vicky Bullett Asjha Jones Alana Beard DeLisha Milton-Jones Chasity Melvin DeLisha Milton-Jones Taj McWilliams-Franklin Chasity Melvin Chasity Melvin Nicky Anosike Michelle Snow Kia Vaughn Stefanie Dolson LaToya Sanders	22 32 32 32 34 34 33 34 26 34 24 32 32 32 34 23	20 30 47 58 37 25 34 18 26 38 26 29 17 28 27 37 37 48	0.9 0.9 1.5 1.8 1.1 0.7 1.0 0.6 0.8 1.1 1.0 0.9 0.5 0.8 0.8 1.1 1.1 2.0
Season 1998 1999 2000 2001 2002 2003 2004 2005 2006 2007 2008 2009 2010 2011 2012 2013 2014 2015 2016	Rita Williams Chamique Holdsclaw Vicky Bullett Vicky Bullett Vicky Bullett Coco Miller Alana Beard DeLisha Milton-Jones Alana Beard Alana Beard Alana Beard Alana Beard Monique Currie Matee Ajavon Matee Ajavon Monique Currie Emma Meesseman Emma Meesseman	30 31 32 32 32 33 34 33 31 34 34 34 34 34 34	63 37 64 53 54 39 69 57 59 64 55 72 49 57 53 39 48 31 41	2.1 1.2 2.0 1.7 8.5 1.2 2.0 1.7 1.8 1.9 1.7 2.3 1.4 1.7 1.6 1.2 1.4 0.7 1.2	Season 1998 1999 2000 2001 2002 2003 2004 2005 2006 2007 2008 2009 2010 2011 2012 2013 2014 2015 2016	Player La'Shawn Brown Murriel Page Vicky Bullett Vicky Bullett Vicky Bullett Asjha Jones Alana Beard DeLisha Milton-Jones Chasity Melvin DeLisha Milton-Jones Taj McWilliams-Franklin Chasity Melvin Chasity Melvin Nicky Anosike Michelle Snow Kia Vaughn Stefanie Dolson LaToya Sanders Stefanie Dolson	22 32 32 32 34 34 34 36 34 26 34 32 32 32 34 23 34	20 30 47 58 37 25 34 18 26 38 26 29 17 28 27 37 37 48 32	0.9 0.9 1.5 1.8 1.1 0.7 1.0 0.6 0.8 1.1 1.0 0.9 0.5 0.8 0.8 1.1 1.1 2.0 1.1



# ALL-TIME HIGHS & LOWS

BANCTTOO	HITCH DOTH	ITS SCORFO
WWA CLILLE	THE PERSON NAMED IN COLUMN	
1/1/4 7 1 1 1 7	A 1 13 A P 1 1 1 1 1	

MIIOITO	0 111011 1 01	INTO DOUNCE	,
Points	Date	Орр.	Score
118	9/7/16	vs. CHI	118-81
110	9/1/17	vs. SEA	110-106
109	6/14/16	at PHX	109-106
107 (2x)	7/1/10	at PHX	107-104
	8/18/19	vs. IND	107-68
106	6/20/07	at PHX	106-101
103 (3x)	5/30/18	at PHX	103-95
	8/7/18	at PHX	103-98
	6/5/19	vs. CHI	103-85
102	6/29/19	vs. CON	102-59
101 (3x)	6/6/17	at DAL	101-89
	8/11/19	vs. MIN	101-78
	8/25/19	vs. NY	101-72
100 (5x)	6/27/17	vs. SEA	100-70
	7/19/17	vs. ATL	100-96
	8/12/17	vs. IND	100-80
	8/9/18	vs. SEA	100-77
	9/8/19	vs. CHI	100-86
99 (4x)	6/23/07	at CHI	99-86
	7/30/19	vs. PHX	99-93
	8/2/19	at SEA	99-79
	8/5/19	at LAV	99-70
98	6/09/11	at ATL	98-90
97 (2x)	6/04/02	at UTA	97-89
	6/25/17	at CHI	97-63
96 (3x)	8/04/00	vs. DET	96-72
	6/15/06	at CHA	96-77
	6/1/19	vs. ATL	96-75

# MYSTICS LOW POINTS SCORED

Points	Date	Opp.	Score
36	8/08/01	vs. MIA	36-42
41	7/24/04	at CHA	41-70
42	9/04/04	at IND	42-69
44	8/05/01	at MIA	44-52
45 (3x)	8/13/98	at NY	45-88
	8/21/99	vs. MIN	45-48
	7/06/02	vs. IND	45-50
47	8/26/05	at CON	47-81
48 (3x)	6/29/98	at HOU	48-73
	8/01/03	at CON	48-45
	9/04/11	vs. CON	48-79

# OPPONENT HIGH POINTS SCORED

OL LOWERLY DITOLLY OTHER SOCIETY						
Points	Date	Opp.	Score			
110	8/17/98	vs. HOU	110-65			
106 (4x)	6/20/07	at PHX	106-101			
	6/14/16	at CON	106-109			
	9/1/17	vs. SEA	106-110			
	7/11/18	vs. ATL	106-89			
105	8/19/98	vs. CHA	105-69			
104	7/1/10	at PHX	104-107			
103	8/4/19	at PHX	103-82			
101 (3x)	6/18/12	at LA	101-70			
	6/27/13	vs. PHX	101-97			
	9/12/17	at MIN	101-81			
99 (3x)	7/19/98	vs. UTA	99-88			
	8/5/06	at SAC	99-95 (2OT)			
	5/19/17	at LA	99-89			
98 (3x)	6/3/16	at CHI	98-72			
	6/9/17	vs. MIN	98-73			
	8/7/18	at PHX	98-103			
	7/7/19	at LA	98-81			
97 (4x)	7/09/03	vs. LA	97-91			
	5/20/16	vs. LA	97-67			
	6/15/18	vs. LA	97-86			
	7/8/18	at SEA	97-91			
96 (4x)	7/21/04	vs. LA	96-76			
	7/19/06	vs. PHX	96-83			
	6/18/13	at SEA	96-86 (OT)			
	7/19/17	vs. ATL	96-100			
95 (4x)	5/25/04	vs. LA	95-79			
	7/22/16	vs. LA	95-75			
	8/16/17	vs. LA	95-62			
	7/21/18	vs. NY	95-78			
	5/30/18	at PHX	95-103			

# OPPONENT LOW POINTS SCORED

0110111	2011 1 0	11110 00011L	
Points	Date	Opp.	Score
42 (3x)	7/29/01	vs. CHA	42-55
	8/08/01	vs. MIA	42-36
	5/21/05	vs. CHA	42-60
45 (3x)	8/08/99	vs. CLE	45-80
	6/23/02	vs. CLE	45-63
	8/01/03	at CON	45-48
46	8/5/14	vs. NY	46-79
48 (3x)	8/21/99	vs. MIN	48-48
	7/13/00	at MIA	48-60
	7/08/08	vs. IND	48-50

# MYSTICS LARGEST MARGIN OF VICTORY

	MYSIIC	S LARGES I	MAKGIN UF	ATCION
	Margin	Date	Opp.	Score
	43	6/29/19	vs. CON	102-59
	39	8/18/19	vs. IND	107-68
	37	9/7/16	vs. CHI	118-81
	35 (3x)	8/8/99	vs. CLE	80-45
		5/23/06	vs. NY	95-60
		7/31/15	vs. SA	88-53
	34	6/25/17	at CHI	97-63
	33	8/5/14	vs. NY	79-46
	32	7/20/08	vs. SEA	89-57
	30 (2x)	6/18/16	vs. ATL	95-65
		6/27/17	vs. SEA	100-70
	29 (5x)	6/18/19	at LA	81-52
Γ)		8/5/19	at LAV	99-70
		8/14/19	vs. SEA	88-59
		8/25/19	vs. NY	101-72
		8/27/19	vs. LA	95-66
	28 (2x)	6/19/18	vs. CHI	88-60
		7/21/19	vs. ATL	93-65
	27	9/11/15	vs. NY	82-55
	26 (2x)	5/31/00	vs. ORL	92-66
		9/16/13	vs. CON	82-56
	25 (3x)	7/11/98	vs. DET	78-53
		6/19/00	vs. DET	80-55
		8/1/10	vs. TUL	87-62
)	24 (4x)	8/4/00	vs. DET	96-72
		6/3/06	vs. DET	92-68
		6/26/16	vs. MIN	87-63
		6/9/19	vs. DAL	86-62

# MYSTICS LARGEST MARGIN OF DEFEAT

Margin	Date	Орр.	Score
45	8/17/98	vs. HOU	65-110
43	8/13/98	at NY	45-88
37 (2x)	6/14/03	vs. DET	56-93
	5/18/08	vs. DET	62-99
36	8/19/98	vs. CHA	69-105
34	8/26/05	at CON	47-81
33	8/16/17	vs. LA	62-95
31 (2x)	7/24/04	at CHA	41-70
	6/18/12	at LA	70-101
30 (3x)	7/17/98	at CHA	56-86
	5/20/16	vs. LA	67-97
	7/16/17	at NY	55-85
29 (2x)	8/4/98	at PHX	59-88
	7/15/16	at SEA	51-80

WASHINGTON MYSTICS



# ALL-TIME MYSTICS RECORDS

# **TEAM OFFENSE**

# **SCORING**

# Highest average, points per game, season

89.3 - 2019 (3035/34) 84.5 - 2018 (2789/33)

81.7 - 2017 (2779/34)

#### Lowest average, points per game, season

60.3 - 2001 (1928/32)

65.1 - 1998 (1954/30)

#### Most points, game

118 - vs. Chicago, Sep. 7, 2016

110 - vs. Seattle, Sep. 1, 2017 (ot)

#### Fewest points, game

34 - at Cleveland, May 31, 2001

36 - vs. Miami, Aug. 8, 2001

#### Largest margin of victory, game

43 - vs. Connecticut, Jun. 29, 2019 (102-59)

39 - vs. Indiana, Aug. 18, 2019 (107-68)

37 - vs. Chicago, Sep. 7, 2016 (118-81)

# Largest margin of defeat, game

45 - vs. Houston, Aug. 17, 1998 (65-110)

43 - at New York, Aug. 13, 1998 (45-88)

# BY HALF

#### Most points, first half

65 - at Connecticut, Jun. 13, 2018

61 - at Chicago, Jun. 25, 2017

# Fewest points, first half

13 - at Detroit, Jul. 21, 2007

14 - vs. Cleveland, Jun. 6, 2003 vs. Indiana, Jul. 8, 2008

# Largest lead at halftime

28 - at Connecticut, Jun. 13, 2018

(led 65-37; won 95-91)

27 - at Chicago, Jun. 25, 2017 (led 61-34; won 97-63)

# Largest deficit at halftime overcome to win game

22 - at Los Angeles, Jul. 17, 2011 (trailed 25-47; won 89-85 in OT)

16 - vs. Detroit, Jun. 29, 2007 (trailed 24-40; won 65-64)

#### Most points, second half

65 - at Phoenix, Jul. 1, 2010

64 - vs. Indiana, Jul. 19, 1998

### Fewest points, second half

15 - at Seattle, Jul. 3, 2001

16 - vs. Miami, Aug. 8, 2001 at Indiana, Aug. 18, 2019

# OVERTIME

#### Most points, overtime period

20 - vs. Seattle, Sep. 1, 2017

19 - vs. New York, Aug. 23, 2005

#### Fewest points, overtime period

2 - at Seattle, Jul. 3, 2001

3 - at Los Angeles, Jun. 26, 2008

# Largest margin of victory, overtime period

13 - vs. New York, Aug. 23, 2005 (82-69)

10 - vs. Indiana, Jun. 18, 2005 (88-78)

# FIELD GOAL PERCENTAGE

#### Highest field-goal percentage, season

.469 - 2019 (1115/2375)

.462 - 2006 (1016/2199)

# Lowest field-goal percentage, season

.386 - 2001 (739/1915)

.395 - 1998 (720/1821)

# Highest field-goal percentage, game

.617 - at Chicago, Jun. 11, 2010 (37/60)

.608 - vs. Chicago, Sep. 7, 2016 (45/74)

# Lowest field-goal percentage, game

.196 - vs. Miami, Aug. 8, 2001 (10/51)

.245 - at Cleveland, May 31, 2001 (13/53)

# FIELD GOALS

# Most field goals per game, season

32.8 - 2019 (1115/34)

30.4 - 2018 (10066/33)

#### Fewest field goals per game, season

23.1 - 2001 (739/32)

23.7 - 1999 (759/32)

#### Most field goals, game

45 - vs. Chicago, Sep. 7, 2016

43 - vs. Chicago, Jun. 5, 2019

# Fewest field goals, game

10 - vs. Miami, Aug. 8, 2001

13 - at Cleveland, May 31, 2001

# FIELD GOAL ATTEMPTS

# Most field-goal attempts per game, season

69.9 - 2019 (2375/34)

68.3 - 2017 (2323/34)

# Fewest field-goal attempts per game, season

56.1 - 1999 (1794/32)

56.7 - 2000 (1813/32)

#### Most field-goal attempts, game

89 - vs. Atlanta, Jul. 19, 2017 (ot)

86 - vs. Chicago, Jun. 5, 2019

# Fewest field-goal attempts, game

39 - at Cleveland, Jun. 3, 2000

42 - at New York, Aug. 17, 1999

# THREE-POINT FIELD-GOAL PERCENTAGE

# Highest three-point field-goal percentage, season

.371 - 2004 (105/283)

.370 - 2002 (164/443)

# Lowest three-point field-goal percentage, season

.264 - 1998 (114/432)

.280 - 2001 (117/418)



# ALL-TIME MYSTICS RECORDS

# THREE-POINT FIELD GOALS

# Most three-point field goals per game, season

9.3 - 2019 (316/34) 8.4 - 2018 (277/33)

# Fewest three-point field goals per game, season

3.1 - 2004 (105/34) 3.1 - 1999 (100/32)

# Most three-point field goals, game

18 - vs. Indiana, Aug. 1, 2019 16 - vs. Chicago, Sep. 7, 2016

# Fewest three-point field goals, game

0 - at New York, Aug. 13, 1998 at Charlotte, Jul. 1, 2000 vs. Miami, Aug. 8, 2001 vs. New York, Jun. 13, 2004 at Sacramento, Jul. 18, 2004 vs. Minnesota, Jul. 23, 2004 at Connecticut, Aug. 9, 2009 vs. Connecticut, Aug. 14, 2009 (2 ot) at Sacramento, Aug. 22, 2009 vs. Atlanta, Jun. 2, 2013 1 - Many times

# THREE-POINT FIELD GOAL ATTEMPTS

# Most three-point field goal attempts per game, season

25.4 - 2019 (864/34) 23.4 - 2018 (773/33)

# Fewest three-point field goal attempts per game, season

8.3 - 2004 (283/34) 10.5 - 2000 (335/32)

# Most three-point field goal attempts, game

39 - vs. Atlanta, Jul. 19, 2017 (ot) vs. Indiana, Aug. 18, 2019

#### Fewest three-point field goal attempts, game

2 - vs. Minnesota, Jul. 23, 20043 - vs. Indiana, Jul. 1, 2004at Charlotte, Jul. 10, 2004at Charlotte, Jul. 24, 2004

# FREE THROW PERCENTAGE

# Highest free-throw percentage, season

.875 - 2019 (489/559) .858 - 2018 (500/583)

#### Lowest free-throw percentage, season

.645 - 1998 (400/620) .660 - 2008 (435/659)

# Highest free-throw percentage, game

1.000 - Many times. Most recent: vs. Chicago, Sep. 8, 2019 (13/13)

# Lowest free-throw percentage, game

.000 - at Detroit, Aug. 25, 2003 (0/1) .300 - at Phoenix, Jun. 3, 2008 (6/20)

# FREE THROWS MADE

# Most free throws made per game, season

19.7 - 2007 (668/34) 18.0 - 2017 (613/34)

# Fewest free throws made per game, season

10.4 - 2001 (333/32) 11.2 - 2003 (381/34)

#### Most free throws made, game

42 - at Minnesota, Jul. 20, 2007 (ot) 36 - vs. Minnesota, Jul. 10, 2007 (ot) Regulation game: 32 - at Houston, Jun. 22, 2007

#### Fewest free throws made, game

0 - vs. Charlotte, Jul. 7, 2003 at Detroit, Aug. 25, 20032 - at Houston, Jun. 27, 2001 vs. Connecticut, Jun. 24, 2003

# FREE THROW ATTEMPTS

# Most free throw attempts per game, season

24.7 - 2007 (839/34) 24.3 - 2009 (827/34)

# Fewest free throw attempts per game, season

14.91- 2003 (507/34) 14.94- 2002 (478/32)

WASHINGTON MYSTICS

#### Most free throw attempts, game

55 - at Minnesota, Jul. 20, 2007 (ot) 42 - at Atlanta, Jun. 9, 2011 (ot) Regulation game: 40 - vs. Charlotte, Jun. 13, 2006

# Fewest free throw attempts, game

0 - vs. Charlotte, Jul. 7, 2003 1 - at Detroit, Aug. 25, 2003

# REBOUNDS

#### Most rebounds per game, season

36.3 - 2017 (1235/34) 35.5 - 2013 (1207/34)

# Fewest rebounds per game, season

27.7 - 2005 (943/34) 29.6 - 2000 (946/32)

#### Most rebounds, game

52 - vs. Los Angeles, Jun. 1, 2014 (3 ot) 51 - at Sacramento, Jun. 25, 2002 (2 ot) Regulation game: 49 - at Phoenix, Jun. 20, 2007

#### Fewest rebounds, game

17 - at Cleveland, Jun. 3, 2000 at Detroit, Jun. 14, 2001 at Charlotte, Jul. 24, 2004
18 - vs. Houston, Jul. 26, 2005 at Los Angeles, Sep. 3, 2015 vs. Los Angeles, Jul. 22, 2016

# OFFENSTVE REBOUNDS

# Most offensive rebounds per game, season

11.5 - 2011 (391/34) 11.4 - 2009 (388/34)

#### Fewest offensive rebounds per game, season

7.8 - 2005 (266/34) 8.1 - 2015 (275/34)

# Most offensive rebounds, game

24 - at Indiana, Sep. 6, 2009
20 - at Orlando, Jun. 19, 1999
at Minnesota, Jul. 27, 2001
vs. Orlando, Jul. 30, 2002



### ALL-TIME MYSTICS RECORDS

#### Fewest offensive rebounds, game

1 - at Cleveland, Jun. 3, 2000

2 - vs. Los Angeles, Jul. 22, 2016

#### **DEFENSIVE REBOUNDS**

#### Most defensive rebounds per game, season

26.1 - 2017 (886/34)

25.7 - 2014 (873/34)

#### Fewest defensive rebounds per game, season

19.9 - 2005 (677/34)

20.0 - 1998 (599/30)

#### Most defensive rebounds, game

40 - vs. Los Angeles, Jun. 1, 2014 (3 ot)

39 - vs. Atlanta, Jun. 4, 2017

#### Fewest defensive rebounds, game

8 - at New York, Aug. 13, 1998

10 - at Indiana, Sep. 4, 2004

#### **ASSISTS**

#### Most assists per game, season

21.9 - 2019 (746/34)

17.8 - 2015 (606/34)

2018 (593/34)

#### Fewest assists per game, season

13.2 - 1998 (397/30)

13.3 - 2001 (424/32)

#### Most assists, game

33 - vs. Chicago, Sep. 7, 2016

30 - at San Antonio, Jul. 31, 2015 vs. Indiana, Aug. 18, 2019

vs. New York, Aug. 25, 2019

#### Fewest assists, game

5 - vs. Orlando, Jul. 19, 1999

at Charlotte, Jul. 26, 2001

at Miami, Aug. 5, 2001

vs. Miami, Aug. 8, 2001

at Minnesota, Jul. 20, 2007 (ot)

at Indiana, Jul. 31, 2007

6 - at Sacramento, Aug. 22, 2009

#### PERSONAL FOULS

#### Most personal fouls per game, season

23.07-1998 (692/30)

23.06-2006 (784/34)

#### Fewest personal fouls per game, season

15.5 - 2019 (528/34)

16.8 - 2001 (537/32)

#### Most personal fouls, game

38 - at Sacramento, Aug. 5, 2006 (2 ot)

36 - at Los Angeles, Aug. 3, 1998

at Minnesota, Jul. 7, 2009 (ot)

#### Fewest personal fouls, game

9 - vs. Detroit, Jul. 18, 2002

vs. New York, Sep. 15, 2013

10 - vs. Cleveland, Aug. 9, 2000

vs. Phoenix, Jul. 9, 2002

at Minnesota, Jun. 20, 2014

vs. Chicago, Jun. 5, 2019

vs. Dallas, Jun. 9, 2019

#### **DISOUALIFICATIONS**

#### Most disqualifications per game, season

0.44 - 2006 (15/34)

0.30 - 1998 (9/30)

#### Fewest disqualifications per game, season

0.03 - 2004 (1/34)

2019 (1/34)

#### Most disqualifications, game

4 - at Sacramento, Aug. 5, 2006 (2 ot)

3 - at Los Angeles, Aug. 3, 1998

#### STEALS

#### Most steals per game, season

9.2 - 2009 (314/34)

9.0 - 2006 (306/34)

#### Fewest steals per game, season

6.26-2003 (213/34)

2016 (213/34)

6.29-2017 (214/34)

#### Most steals, game

21 - at Minnesota, Jul. 20, 2007 (ot)

20 - at Los Angeles, Jun. 18, 2019

#### Fewest steals, game

1 - at Miami, Jul. 13, 2000

at Atlanta, Jul. 5, 2014

vs. Atlanta, Jun. 4, 2017 2 - Many times

#### **BLOCKED SHOTS**

#### Most blocked shots per game, season

4.9 - 2015 (166/34)

4.6 - 2019 (158/34)

#### Fewest blocked shots per game, season

2.2 - 2005 (76/34)

2.3 - 2010 (79/34)

#### Most blocked shots, game

11 - at Indiana, Aug. 27, 2016 at Chicago, Jun. 25, 2017

10 - vs. Detroit, Jul. 28, 2004

vs. Detroit, Jul. 7, 2005

vs. Tulsa, Jun. 19, 2015

at Tulsa, Jul. 21, 2015

at Chicago, Aug. 2, 2015

at Dallas, Sep. 4, 2016

#### Fewest blocked shots, game

0 - Many times. Most recent: vs. Seattle, Sep. 9, 2016

#### **TURNOVERS**

#### Most turnovers per game, season

20.8 - 1998 (625/30)

18.7 - 2008 (637/34)

#### Fewest turnovers per game, season

11.8 - 2019 (401/34)

12.1 - 2017 (412/34)

#### Most turnovers, game

33 - at Houston, Jun. 29, 1998

32 - vs. Tulsa, May 26, 2012



### ALL-TIME MYSTICS RECORDS

#### Fewest turnovers, game

6 - at New York, Jul. 8, 2004
vs. Seattle, Jul. 29, 2015
at Chicago, Aug. 2, 2015
vs. Seattle, Sep. 9, 2016
at Indiana, Aug. 20, 2017
vs. Dallas, Aug. 12, 2018
vs. Indiana, Aug. 18, 2019

#### **TEAM DEFENSE**

#### **POINTS**

#### Fewest points allowed per game, season

64.8 - 2001 (2075/32) 66.1 - 2002 (2116/32)

#### Most points allowed per game, season

82.2 - 2016 (2795/34) 81.0 - 2017 (2754/34)

#### Fewest points allowed, game

42 - vs. Charlotte, Jul. 29, 2001 vs. Miami, Aug. 8, 2001 at Charlotte, May 21, 2005

45 - vs. Cleveland, Aug. 8, 1999 vs. Cleveland, Jun. 23, 2002 at Connecticut, Aug. 1, 2003

#### Fewest points allowed, first half

17 - vs. New York, Jul. 5, 1998 vs. New York, Aug. 11, 1999 vs. Los Angeles, Aug. 14, 1999 18 - at Charlotte, May 21, 2005

#### Fewest points allowed, second half

18 - vs. Charlotte, Jul. 29, 2001
vs. Minnesota, Aug. 13, 2010
19 - vs. Minnesota, Aug. 21, 1999
vs. Miami, Aug. 8, 2001
vs. Charlotte, Jun. 30, 2002
vs. Indiana, Jul. 8, 2008
vs. Chicago, Jul. 18, 2010

#### Fewest points allowed, overtime period

vs. New York, Jul. 9, 2015

0 - at Los Angeles, Jun. 26, 20082 - at Seattle, Jul. 3, 2001at Tulsa, May 27, 2013

#### FIELD GOAL PERCENTAGE

#### Lowest opponents' field-goal percentage, season

.405 - 2015 (910/2245) .407 - 2001 (791/1945)

#### Highest opponents' field-goal percentage, season

.468 - 1998 (876/1870) .465 - 2011 (995/2142)

#### Lowest opponents' field goal percentage, game

.238 - at Connecticut, Aug. 1, 2003 (15/63) .243 - vs. Tulsa, Jun. 30, 2013 (17/70)

#### **TURNOVERS**

#### Most opponents' turnovers per game, season

17.033 - 1998 (511/30) 17.029 - 2007 (579/34)

### Fewest opponents' turnovers per game, season

12.1 - 2017 (413/34) 12.6 - 2014 (430/34)

#### Most opponents' turnovers, game

32 - at Minnesota, Jul. 20, 2007 (ot) 30 - vs. New York, May 23, 2006

#### **TEAM MISCELLANEOUS**

#### **GAME WON AND LOST**

#### Highest winning percentage, season

.765 - 2019 (26-8) .647 - 2010 (22-12) 2018 (22-12)

#### Lowest winning percentage, season

.100 - 1998 (3-27) .147 - 2012 (5-29)

#### Most consecutive regular season games won

8 - Jul. 31-Aug. 17, 2018 6 - Aug. 2-14, 1999 Jun. 4-18, 2002 Aug. 10-22, 2010 Aug. 5-18, 2019 Aug. 25-Sep. 8, 2019\* \*Denotes active streak

WASHINGTON MYSTICS

#### Most consecutive games won, one season

8 - Jul. 31-Aug. 17, 2018 6 - Aug. 2-14, 1999 Jun. 4-18, 2002 Aug. 10-22, 2010 Aug. 5-18, 2019 Aug. 25-Sep. 8, 2019

#### Most consecutive game lost

13 - Aug. 21-Sep. 22, 2012 11 - Jul. 13-Aug. 7, 1998 Jun. 13-Jul. 9, 2003

#### Most consecutive game lost, one season

13 - Aug. 21-Sep. 22, 2012 11 - Jul. 13-Aug. 7, 1998 Jun. 13-Jul. 9, 2003

### Highest winning percentage, home games, season

.823 - 2019 (14-3) .765 - 2006 (13-4) 2010 (13-4)

### Lowest winning percentage, home games, season

.176 - 2003 (3-14) .200 - 1998 (3-12)

#### Most consecutive home games won

10 - Jul. 21-Sep. 8, 2019\* 9 - Aug. 12, 2001-Jul. 9, 2002 Aug. 23, 2005-Jun. 25, 2006

#### Most consecutive home games lost

8 - Aug. 12, 1998-Jul. 2, 1999
Aug. 9, 2003-Jun. 11, 2004
7 - Jul. 20, 2002-Jun. 6, 2003
Aug. 24, 2012-Jun. 2, 2013

## Highest winning percentage, road games, season

.706 - 2019 (12-5) .529 - 2010 (9-8)

### Lowest winning percentage, road games, season

.000 - 1998 (0-15) .059 - 2012 (1-16)



### ALL-TIME INDIVIDUAL RECORDS

#### Most consecutive road games won

4 - Jun. 23-Jul. 20, 2007 Aug. 15, 2014-Jun. 20, 2015 Jul. 31-Aug. 15, 2018 Jun. 18-26, 2019

3 - Jun. 24-Jul. 3, 2000 Aug. 1-14, 2003 Jun. 24-Jul. 13, 2005 Jun. 13-26, 2008 Sep. 10, 2013-Jun. 5, 2014 Sep. 11, 2015-May 26, 2016

Jun. 5-14, 2016 Jul. 19-Aug.2, 2019

#### Most consecutive road games lost

16 - Jun. 11, 1998-Jun. 12, 1999 Jul. 28, 2011-Jul. 11, 2012 9 - Jul. 29, 2005-Jun. 11, 2006 Aug. 16-Sep. 22, 2012

#### **OVERTIME GAMES**

#### Most overtime games, season

2017

Most consecutive overtime games, season

2 - May 21-26, 2016

#### Most overtime games won, season

2017

Most overtime games won, no losses, season

3 - 2005 2 - 1999 2017

#### Most consecutive overtime games won

4 - Jul. 10, 1999-Jun. 25, 2002 Sep. 7, 2004-Aug. 23, 2005 Sep. 8, 2015-Jun. 14, 2016 3 - Jul. 10-24, 2007 Jun. 19-Jul. 17, 2011

#### Most overtime games lost, season

3 - 2014 2 - 2003

#### Most overtime games lost, no wins, season

2 - 2003 1 - 1998 2006

#### Most consecutive overtime games lost

4 - Jun. 22, 2014-Jul. 9, 2015 3 - Jul. 29, 2003-Jul. 17, 2004

#### Most overtime periods, game

4 - at Seattle, Jul. 3, 20013 - vs. Los Angeles, Jun. 1, 2014at Connecticut, Jun. 14, 2016

### INDIVIDUAL RECORDS

#### SEASONS

#### **Most Seasons**

9 - Monique Currie

8 - Coco Miller Murriel Page Nakia Sanford

6 - Alana BeardChamique HoldsclawCrystal LanghorneChasity MelvinEmma Meesseman

#### **GAMES**

#### Most games, career

271 - Monique Currie259 - Murriel Page250 - Coco Miller

#### Most consecutive games, career

192 - Murriel Page, Jun. 11, 1998-Aug. 25. 2003

172 - Nakia Sanford, Aug. 26, 2005-Aug. 22, 2010

140 - Emma Meesseman, May 27, 2013-May 24, 2017

2020 MEDIA GUIDE

#### Most games, season

34 - By Many

#### **MINUTES**

#### Most minutes, career

6,904 - Murriel Page 6,452 - Monqiue Currie 6,287 - Alana Beard

## Highest average, minutes per game, career (Minimum 100 games)

34.3 - Chamique Holdsclaw (5550/162)32.6 - Alana Beard (6287/193)

31.1 - Nikki McCray (3886/125)

#### Most minutes, season

1,194 - Lindsey Harding, 2009 1,169 - Alana Beard, 2007 1,158 - Crystal Langhorne, 2010

#### Highest average, minutes per game, season

35.4 - Alana Beard, 2007 (1169/33)

35.3 - Chamique Holdsclaw, 2000 (1131/32)

35.1 - Lindsey Harding, 2009 (1194/34)

#### Most minutes, game

55 - Vicky Bullett, at Seattle, Jul. 3, 2001 (4 ot)

54 - Audrey Sauret, at Seattle, Jul. 3, 2001 (4 ot)
Chamique Holdsclaw, at Seattle, Jul. 3, 2001 (4 ot)

49 - Nikki McCray, at Seattle, Jul. 3, 2001 (4 ot)

#### **SCORING**

#### Most points, lifetime

3,128 - Alana Beard 2,960 - Chamique Holdsclaw

2,843 - Monique Currie

### Highest average, points per game, career (Minimum 100 games)

18.3 - Chamique Holdsclaw (2960/162)

16.2 - Alana Beard (3128/193)

15.4 - Nikki McCray (1921/125)

#### Most points, season

- 622 Alana Beard, 2007
- 614 Alana Beard, 2006
- 606 Elena Delle Donne, 2019

#### Highest average, points per game, season

- 20.7 Elena Delle Donne, 2018 (599/29)
- 20.5 Chamique Holdsclaw, 2003 (554/27)
- 19.9 Chamique Holdsclaw, 2002 (397/20)
- 19.7 Elena Delle Donne, 2017 (493/25)

#### Most points, game

- 37 Elena Delle Donne, vs. Seattle, Sep. 1, 2017 (ot)
- 36 Elena Delle Donne, at Connecticut, Jun. 13, 2018
- 36 Elena Delle Donne, at Chicago, Jun. 22, 2018
- 34 Chamique Holdsclaw, vs. Indiana, Jul. 24, 2003
- 33 Alana Beard, at Phoenix, Jun. 3, 2008 Lindsey Harding, at Indiana, Jul. 30, 2010 Elena Delle Donne vs. Phoenix, Jul. 30, 2019

#### Most games, 30 or more points, career

- 8 Elena Delle Donne
- 4 Alana Beard Chamique Holdsclaw
- 2 Matee AjavonCrystal LanghorneKristi Toliver

#### Most games, 20 or more points, career

- 68 Chamique Holdsclaw
- 58 Alana Beard
- 47 Elena Delle Donne

#### Most consecutive games, 20 or more points

- 7 Chamique Holdsclaw, Jun. 17-Jul. 7, 2004
- 6 Chamique Holdsclaw, Jul. 9-24, 2003 Alana Beard, Sep. 7-19, 2004 Alana Beard, Aug. 1-13, 2006
- 5 Nikki McCray, Aug. 5-14, 1999 Elena Delle Donne, Jun. 22-Jul. 5, 2018

#### Most consecutive games, 10 or more points

- 42 Alana Beard, Aug. 1, 2006-May 27, 2008
- 26 Crystal Langhorne, Jun. 18-Sep. 7, 2011
- 25 Emma Meesseman, May 18-Aug. 28, 2016

#### FIELD GOAL PERCENTAGE

## Highest field goal percentage, career (Minimum 400 field goals)

- .558 Crystal Langhorne (1038/1859)
- .521 Emma Meesseman (857/1644)
- .499 Elena Delle Donne (599/1200)

## Highest field goal percentage, season (qualifiers)

- .590 Murriel Page, 2000 (131/222)
- .589 Crystal Langhorne, 2010 (221/375)
- .574 Crystal Langhorne, 2009 (163/284)

#### Highest field goal percentage, game (Minimum 8 field goals made)

- 1.000 Chasity Melvin, vs. Chicago, Jul. 27, 2006 (8/8)
- .923 Crystal Langhorne, vs. Phoenix, Jun. 27, 2013 (12/13)
- .917 Alana Beard, vs. New York, May 23, 2006 (11/12)

#### Most field goals, none missed, game

- 8 Chasity Melvin, vs. Chicago, Jul. 27, 2006
- 6 Nakia Sanford, vs. New York,
  Aug. 3, 2007
  Michelle Snow, at Connecticut,
  Jul. 11, 2012
  LaToya Sanders, vs. Los Angeles
  Jun. 15, 2018
- 5 By many

#### Most field goal attempts, none made, game

- 11 Tayler Hill, vs. New York, Jun. 29, 2017
- 10 Matee Ajavon, at Indiana, Sep. 6, 2009
- 8 Shalonda Enis, vs. Orlando, Jul. 19, 1999
  Coco Miller, at Sacramento, Jul. 18, 2004
  Coco Miller, vs. Sacramento, Jun. 11, 2008

Lindsey Harding, vs. Atlanta, Jun. 7, 2009 Nicky Anosike, vs. San Antonio, Jul. 26, 2011 Tierra Ruffin-Pratt, vs. Connecticut, Jun. 27, 2014

Tianna Hawkins, vs. Las Vegas,

#### FIELD GOALS

#### Most field goals, career

Jul. 13, 2019

- 1,145 Alana Beard
- 1,136 Chamique Holdsclaw
- 1,038 Crystal Langhorne

#### Most field goals, season

- 232 Chamique Holdsclaw, 2000 Alana Beard, 2006
- 227 Crystal Langhorne, 2011
- 224 Alana Beard, 2007

#### Most field goals, game

- 14 Emma Meesseman, at Atlanta, Jul. 30, 2017 Elena Delle Donne, vs. Phoenix Jul. 30, 2019
- 13 Alana Beard, vs. Seattle, Jul. 23, 2006 Crystal Langhorne, vs. Phoenix, Jun. 27, 2010 Crystal Langhorne, vs. Los Angeles, Aug. 23, 2011 (ot) Elena Delle Donne, at Connecticut, Jun. 13, 2018

#### FIELD GOAL ATTEMPTS

#### Most field goal attempts, career

2,708 - Alana Beard

2,641 - Chamique Holdsclaw

2,193 - Monique Currie

#### Most field goal attempts, season

- 539 Alana Beard, 2007
- 499 Chamique Holdsclaw, 2000
- 480 Chamique Holdsclaw, 2003

WASHINGTON MYSTICS



### ALL-TIME INDIVIDUAL RECORDS

#### Most field goal attempts, game

- 27 Chamique Holdsclaw, vs. Los Angeles, Jun. 26, 2000 Chamique Holdsclaw, at Sacramento, Jun. 25, 2002 (2 ot)
- 26 Chamique Holdsclaw, at Charlotte, May 23, 2003
- 25 Chamique Holdsclaw, vs. Sacramento, Jun. 5, 2001 Chamique Holdsclaw, vs. Seattle, Jul. 27, 2002

#### THREE-POINT FIELD-GOAL PERCENTAGE

## Highest three-point field goal percentage, career (Minimum 100 three-point field goals)

- .410 Elena Delle Donne (134/327)
- .377 Marissa Coleman (123/326)
- .367 Ivory Latta (308/839)

## Highest three-point field goal percentage, season (qualifiers)

- .467 Laurie Koehn, 2005 (35/75)
- .448 Emma Meesseman, 2016 (30/67)
- .446 Monique Currie, 2010 (37/83)

### Most three-point field goals, none missed, game

- 5 Ariel Atkins, vs. Dallas, Aug. 12, 2018
- 4 DeLisha Milton-Jones, at Seattle, Jul. 13, 2005
  Marissa Coleman, at Connecticut, Jun. 6, 2009
  Elena Delle Donne, vs. Atlanta, Jul. 21, 2019
  Emma Meesseman, at Dallas, Aug. 31, 2019
- 3 By many

## Most three-point field goal attempts, none made, game

- 10 Kristi Toliver, vs. Phoenix, Aug. 18, 2017
- 7 Matee Ajavon, vs. Minnesota,
  Aug. 18, 2011
  Ariel Atkins, at Dallas, Aug. 5, 2018
  Tianna Hawkins, at Los Angeles,
  Jul. 7, 2019
- 6 Penny Moore, vs. Sacramento, Jul. 26, 1998Stacey Dales-Schuman, at New York,Jun. 1, 2003

Alana Beard, at Indiana, Jul. 28, 2009 Katie Smith, vs. Atlanta, Jun. 5, 2010 (ot) Katie Smith, at Chicago, Jun. 25, 2010 Matee Ajavon, vs. Los Angeles, Aug. 23, 2011 (ot) Ivory Latta, vs. Tulsa, Jun. 19, 2015 Tayler Hill, at Minnesota, Sep. 2, 2016 Tayler Hill, vs. New York, Jun. 29, 2017

#### THREE-POINT FIELD GOALS

#### Most three-point field goals, career

- 308 Ivory Latta
- 220 Alana Beard
- 184 Kristi Toliver

#### Most three-point field goals, season

- 81 Ivory Latta, 2014
- 79 Ivory Latta, 2015
- 76 Kristi Toliver, 2017

#### Most three-point field goals, game

- 7 Ivory Latta, vs. Minnesota, May 16, 2014 Kristi Toliver, vs. Atlanta, Jul. 19, 2017 (ot)
- 6 Nikki McCray, vs. Orlando, May 31, 2000 Nikki McCray, at Cleveland,

Jun. 3, 2000

Nikki Teasley, vs. New York,

Jun. 17, 2006

Alana Beard, at Phoenix, Jun. 3, 2008 Ivory Latta, vs. Chicago, Sep. 8, 2013 Ivory Latta, at Indiana, Jun. 20, 2015 Elena Delle Donne, vs. Seattle,

Sep. 1, 2017 (ot)

Kristi Toliver, at Connecticut,

Jun. 13, 2018

5 - By many

## Most consecutive games, three-point field goals made

- 66 Ivory Latta, Jun. 21, 2013-Jun. 14, 2015
- 16 Alana Beard, May 22-Jul. 6, 2008
- 14 Alana Beard, Sep. 4, 2004-Jun.21, 2005Crystal Robinson, Jun. 17-Jul. 21, 2006

Alana Beard, Jul. 18-Jun. 6, 2009

#### THREE-POINT FIELD GOAL ATTEMPTS

#### Most three-point field goal attempts, career

- 839 Ivory Latta
- 656 Alana Beard
- 525 Kristi Toliver

#### Most three-point field goal attempts, season

- 225 Kristi Toliver, 2017
- 215 Ivory Latta, 2014
- 203 Ivory Latta, 2015

#### Most three-point field goal attempts, game

- 19 Kristi Toliver, vs. Atlanta, Jul. 19, 2017 (ot)
- 12 Kristi Toliver, at Atlanta, Jul. 30, 2017 Kristi Toliver, at Connecticut, Jun. 13, 2018
- 11 Nikki Teasley, at Minnesota,

Jul. 5, 2006

Ivory Latta, vs. Los Angeles,

Jun. 1, 2014 (3 ot)

Ivory Latta, at Los Angeles,

Sep. 3, 2015

Kristi Toliver, vs. Atlanta, Jun. 4, 2017

Kristi Toliver, at San Antonio, Jul. 25, 2017

Natasha Cloud, vs. Las Vegas, Jul. 13, 2019

#### FREE THROW PERCENTAGE

## Highest free-throw percentage, career (Minimum 200 free throws)

- .938 Elena Delle Donne (366/390)
- .884 Ivory Latta (342/387)
- .867 Emma Meesseman (247/285)

## Highest free-throw percentage, season (qualifiers)

- .974 Elena Delle Donne, 2019 (114/117)
- .953 Elena Delle Donne, 2017 (142/149)
- .938 Tayler Hill, 2017 (75/80)

#### Most free throws made, none missed, game

- 13 Chamique Holdsclaw, vs. Indiana, Jul. 24. 2003
- 11 DeLisha Milton-Jones, vs. Charlotte, Jul. 30, 2006 Alana Beard, at San Antonio, Aug. 7, 2007

Ivory Latta, at Tulsa, May 27, 2013 (ot)

#### Most free throw attempts, none made, game

- 7 Nakia Sanford, vs. Atlanta, Jun. 20, 2008
- 6 Nakia Sanford, vs. Detroit, Sep. 6, 2008
- 5 Audrey Sauret, vs. Portland, Aug. 3, 2001

#### FREE THROWS MADE

#### Most free throws made, career

- 883 Monique Currie
- 638 Chamique Holdsclaw
- 618 Alana Beard

#### Most free throws made, season

- 155 Tayler Hill, 2016
- 150 Monique Currie, 2010
- 142 Elena Delle Donne, 2017

#### Most free throws made, game

- 16 Monique Currie, vs. Tulsa, Jul. 25. 2014
- 15 Nakia Sanford, at Houston, Jun. 22, 2007
- 13 Chamique Holdsclaw, at New York, Jul. 15, 2003 Chamique Holdsclaw, vs. Indiana, Jul. 24, 2003 Chamique Holdsclaw, at Detroit, Jun. 22, 2004 Monique Currie, vs. Phoenix, Jun. 13, 2007 Monique Currie, at Connecticut, Sep. 13, 2008 Nicky Anosike, at Atlanta,

Kristi Toliver, at Los Angeles,

#### FREE THROW ATTEMPTS

Jul. 7, 2018

Jun. 9, 2011 (ot)

#### Most free throw attempts, career

1,082 - Monique Currie 819 - Chamique Holdsclaw

813 - Alana Beard

#### Most free throw attempts, season

- 194 Nakia Sanford, 2007
- 187 Tayler Hill, 2016
- 171 Monique Currie, 2010

#### Most free throw attempts, game

- 18 Nakia Sanford, at Houston, Jun. 22, 2007 Nicky Anosike, at Atlanta, Jun. 9, 2011 (ot) Monique Currie, vs. Tulsa, Jul. 25, 2014
- 17 Chamique Holdsclaw, at New York, Jul. 15, 2003
- 16 Nikki McCray, vs. Minnesota, Jul. 29, 2000 Nikki McCray, vs. Seattle, Jun. 3, 2001 Chamique Holdsclaw, vs. Indiana, Jul. 1, 2004

#### REBOUNDS

#### Most rebounds, career

- 1,459 Chamique Holdsclaw
- 1,408 Crystal Langhorne
- 1,336 Murriel Page

### Highest average, rebounds per game, career (Minimum 100 games)

- 9.0 Chamique Holdsclaw (1459/162)
- 7.1 Crystal Langhorne (1408/198)
- 5.3 Emma Meesseman (957/182)

#### Most rebounds, season

- 330 Crystal Langhorne, 2010
- 328 Krystal Thomas, 2017
- 294 Chamique Holdsclaw, 2003

### Highest average, rebounds per game, season (qualifiers)

- 11.6 Chamique Holdsclaw, 2002 (232/20)
- 10.9 Chamique Holdsclaw, 2003 (294/27)
- 9.7 Crystal Langhorne, 2010 (330/34)

#### Most rebounds, game

- 24 Chamique Holdsclaw, at Charlotte, May 23, 2003
- 21 Chamique Holdsclaw, at Sacramento, Jun. 25, 2002 (2 ot)
- 20 Krystal Thomas, at San Antonio, Aug. 4, 2017

#### Most games, 10+ rebounds, career

- 65 Chamique Holdsclaw
- 46 Crystal Langhorne
- 24 Elena Delle Donne

#### Most consecutive games, 10+ rebounds

- 7 Krystal Thomas, Jul. 16-Aug. 12, 2017
- 5 Chamique Holdsclaw, Jun. 9-19, 2002
  - Chamique Holdsclaw, Jul. 27-Aug. 9, 2003
  - Crystal Langhorne, Jun. 19-29, 2010
- 4 Krystal Thomas, Aug. 26-Sep. 3, 2017

#### OFFENSIVE REBOUNDS

#### Most offensive rebounds, career

- 504 Crystal Langhorne
- 480 Murriel Page
- 430 Nakia Sanford

## Highest average, offensive rebounds per game, career (Minimum 100 games)

- 2.6 Crystal Langhorne (504/198)
- 2.4 Chamique Holdsclaw (380/162)
- 2.2 Chasity Melvin (385/173)

#### Most offensive rebounds, season

- 111 Krystal Thomas, 2017
- 101 Crystal Robinson, 2009
- 100 Nakia Sanford, 2007

#### Most offensive rebounds, game

- 9 Tausha Mills, at Sacramento,
  - Jul. 8, 2000 Latasha Byears, vs. Minnesota,
  - May 27, 2006
  - Taj McWilliams-Franklin, at New York,
  - May 22, 2008
  - Krystal Thomas, vs. Atlanta,
  - Jul. 19, 2017 (ot)
- 8 Alessandra Santos de Oliveira,
  - at Houston, Jul. 13, 1998
  - Chamique Holdsclaw, vs. Cleveland,
  - Aug. 12, 2001
  - Chasity Melvin, vs. New York,
  - Aug. 23, 2005 (ot)
  - Nakia Sanford, at Sacramento,
  - Aug. 12, 2007 (ot)

WASHINGTON MYSTICS



### ALL-TIME INDIVIDUAL RECORDS

## Most offensive rebounds, game (cont.)

Crystal Langhorne, at New York, Aug. 6, 2013 7 - many times

#### **DEFENSIVE REBOUNDS**

#### Most defensive rebounds, career

1,079 - Chamique Holdsclaw 904 - Crystal Langhorne

856 - Murriel Page

## Highest average, defensive rebounds per game, career (Minimum 100 games)

6.7 - Chamique Holdsclaw (1079/162)

4.6 - Crystal Langhorne (904/198)

3.7 - Stefanie Dolson (372/102)

#### Most defensive rebounds, season

232 - Crystal Langhorne, 2010

222 - Chamique Holdsclaw, 2003

217 - Krystal Thomas, 2017

#### Most defensive rebounds, game

17 - Chamique Holdsclaw, at Charlotte, May 23, 2003

15 - Krystal Thomas, at San Antonio, Aug. 4, 2017

14 - Chamique Holdsclaw, at Sacramento, Jun. 25, 2002 (2 ot)
Chamique Holdsclaw, at Los Angeles, Jul. 22, 2003
Elena Delle Donne, vs. Atlanta, Jun. 4, 2017
Elena Delle Donne, at Atlanta

#### **ASSISTS**

#### Most assists, career

617 - Natasha Cloud

Jul. 31. 2018

563 - Alana Beard

449 - Ivory Latta

## Highest average, assists per game, career (Minimum 100 games)

4.1 - Natasha Cloud (617/150)

2.9 - Alana Beard (563/193)

2.8 - Ivory Latta (449/158)

#### Most assists, season

190 - Natasha Cloud, 2019

183 - Nikki Teasley, 2006

177 - Temeka Johnson, 2005

## Highest average, assists per game, season (qualifiers)

5.6 - Natasha Cloud, 2019 (190/34)

5.4 - Nikki Teasley, 2006 (183/34)

5.2 - Temeka Johnson, 2005 (177/34)

#### Most assists, game

13 - Ivory Latta, vs. Chicago, Jul. 24, 2013

12 - Andrea Nagy, vs. Charlotte,

Jun. 10. 1999

11 - Andrea Nagy, at Cleveland,

Aug. 7, 1999

Keisha Anderson, at Charlotte,

Jul. 26, 2000

Annie Burgess, at Connecticut,

Jun. 13, 2003

Temeka Johnson, vs. New York,

Jun. 1. 2005

Nikki Teasley, vs. Houston,

Jun. 6, 2006

Nikki Teasley, vs. San Antonio,

Aug. 8, 2006

Natasha Cloud, at Los Angeles,

Sep. 3, 2015

Kristi Toliver, vs. Indiana,

Aug. 8, 2019

#### Most games, 10+ assists, career

4 - Andrea Nagy

3 - Temeka Johnson Nikki Teasley

2 - Natasha Cloud Ivory Latta Kristi Toliver

#### PERSONAL FOULS

#### Most personal fouls, career

790 - Nakia Sanford

774 - Monique Currie

712 - Murriel Page

#### Most personal fouls, season

141 - Nakia Sanford, 2007

138 - Nakia Sanford, 2008

121 - Monique Currie, 2008

#### Most personal fouls, game

6 - many times

#### **DISQUALIFICATIONS**

#### Most disqualifications, career

12 - Nakia Sanford

10 - Alana Beard Murriel Page

8 - DeLisha Milton-Jones

## Highest percentage, games disqualified, career (Minimum 100 games)

5.2 - Alana Beard (10/193)

4.9 - Nakia Sanford (12/245)

3.9 - Murriel Page (10/259)

## Lowest percentage, games disqualified, career (Minimum 100 games)

0.0 - Chamique Holdsclaw (0/162) Ivory Latta (0/158) Tayler Hill (0/121) Laurie Koehn (0/120)

0.5 - Crystal Langhorne (1/198)

0.8 - Coco Miller (2/258)

## Most consecutive games without disqualification, career

176 - Crystal Langhorne, Jul. 20, 2008-Sep. 15, 2013

162 - Chamique Holdsclaw, Jun. 10, 1999-Jul. 28, 2004

158 - Ivory Latta, May 27, 2013-Sep. 3, 2017

#### Most disqualifications, season

5 - Nakia Sanford, 2007

4 - Murriel Page, 1999 DeLisha Milton-Jones, 2005 Alana Beard, 2006

3 - Nakia Sanford, 2008

#### Fewest minutes, disqualified, game

8 - Asjha Jones, at Portland, Jun. 28, 2002

9 - Heidi Burge, at Phoenix, Jun. 15, 1998 Nakia Sanford, at New York, May 24, 2007

10 - Asjha Jones, at Utah, Jun. 4, 2002

#### **STEALS**

#### Most steals, career

364 - Alana Beard

248 - Monique Currie

221 - Chamique Holdsclaw

## Highest average, steals per game, career (Minimum 100 games)

1.89 - Alana Beard (364/193)

1.36 - Chamique Holdsclaw (221/162)

1.28 - Matee Ajavon (217/169)

#### Most steals, season

72 - Alana Beard, 2009

69 - Alana Beard, 2004

64 - Vicky Bullett, 2000

Alana Beard, 2007

## Highest average, steals per game, season (qualifiers)

2.32 - Alana Beard, 2009 (72/31)

2.10 - Rita Williams, 1998 (63/30)

2.03 - Alana Beard, 2004 (69/34)

#### Most steals, game

8 - Chamique Holdsclaw, vs. Indiana, Jul. 20, 2000

7 - Rita Williams, vs. Sacramento, Jul. 26, 1998
 Alana Beard, vs. Detroit, Jul. 28, 2004
 Alana Beard, vs. San Antonio,

Jul. 28, 2005

Alana Beard, at Atlanta, Jul. 25, 2008 Nicky Anosike, vs. Chicago, Aug. 20, 2011 Matee Ajavon, vs. Minnesota, May 30, 2012

6 - DeLisha Milton-Jones, at Minnesota,

Jul. 20, 2007 (ot) Alana Beard, at Chicago,

Jun. 27, 2009

Monique Currie, vs. New York,

Jun. 12, 2010

Kerri Gardin, at Atlanta, Jun. 9, 2011 (ot)

Emma Meesseman, vs. Indiana,

Jun. 22, 2016

LaToya Sanders, at Los Angeles,

Jun. 18, 2019

#### **BLOCKED SHOTS**

#### Most blocked shots, career

179 - Emma Meesseman

175 - Murriel Page

142 - Vicky Bullett

### Highest average, blocked shots per game, career

(Minimum: 100 games)

1.029- Stefanie Dolson (105/102)

0.98 - Emma Meesseman (179/182)

0.68 - Murriel Page (175/259)

#### Most blocked shots, season

58 - Vicky Bullett, 2001

48 - LaToya Sanders, 2015

47 - Vicky Bullett, 2000

LaToya Sanders, 2019

## Highest average, blocked shots per game, season (qualifiers)

2.09 - LaToya Sanders, 2015 (48/23)

1.81 - Vicky Bullett, 2001 (58/32)

1.52 - Emma Meesseman, 2017 (35/23)

#### Most blocked shots, game

6 - Emma Meesseman, vs. Tulsa,Jun. 19, 2015LaToya Sanders, at Tulsa,

Jul. 21, 2015

5 - La'Shawn Brown, vs. Sacramento,

Jul. 26, 1998

Vicky Bullett, at Charlotte, Jul. 1, 2000

Vicky Bullett, vs. Minnesota,

Jul. 29, 2000

Vicky Bullett, at Orlando,

Jul. 24, 2001

DeLisha Milton-Jones, vs. Seattle,

Jul. 23, 2006

Taj McWilliams-Franklin, vs. Sacramento,

Jun. 11, 2008

Lindsay Wisdom-Hylton, vs. New York,

Sep. 16, 2012

LaToya Sanders, vs. Minnesota,

Aug. 16, 2015

LaToya Sanders, at Dallas,

Sep. 4, 2016

Elena Delle Donne, vs. Connecticut,

May 31, 2017

#### WASHINGTON MYSTICS

5 - Emma Meesseman, vs. Atlanta, Jul. 19, 2017 (ot)

Most blocked shots, game (cont.)

4 - By many

#### TURNOVERS

#### Most turnovers, career

533 - Alana Beard

498 - Monique Currie

469 - Chamique Holdsclaw

#### Most turnovers, season

125 - Nikki McCray, 1998

121 - DeLisha Milton-Jones, 2007

108 - Chamique Holdsclaw, 1999

#### Most turnovers, game

11 - Chamique Holdsclaw, vs. Utah, Jul. 8, 1999 Crystal Langhorne, vs. Tulsa, Jun. 26, 2011

10 - Nikki McCray, vs. New York, Jul. 5, 1998 (ot)

 9 - Nikki McCray, at Utah, Jun. 13, 1998
 DeLisha Milton-Jones, vs. Chicago, Aug. 5, 2007

> Lindsey Harding, vs. New York, May 21, 2010

Kelly Miller, at Atlanta, Jun. 9, 2011 (ot)



	Reg. Season	Pct.	Playoffs	Playoff %
Jim Lewis (1998)	2-16	.111		
Cathy Parsons (1998)	1-11	.083		
Nancy Darsch (1999-2000)	21-31	.403		
Darrell Walker (2000)	5-7	.416	0-2	.000
Tom Maher (2001)	10-22	.312		
Marianne Stanley (2002-2003)	26-40	.393	3-2	.600
Michael Adams (2004)	17-17	.500	1-2	.333
Richie Adubato (2005-2007)	34-38	.472	0-2	.000
Wayne "Tree" Rollins (2007-2008)	24-28	.461		
Jessie Kenlaw (2008)	2-10	.166		
Julie Plank (2009-2010)	38-30	.558	0-4	.000
Trudi Lacey (2011-2012)	11-57	.161		
Mike Thibault (2013-present)	130-108	.546	14-17	.452



# ALL-TIME TOP GAMES

37	Elena Delle Donne	vs. Seattle	9/1/2017	28	Elena Delle Donne	at Atlanta	7/31/2018
					Elena Delle Donne	at Connecticut	7/8/2017
36	Elena Delle Donne	at Chicago	6/22/2018		Crystal Langhorne	vs. Los Angeles	8/23/2011
	Elena Delle Donne	at Connecticut	6/13/2018		Matee Ajavon	vs. New York	8/12/2011
			=10.110.00		Alana Beard	at New York	7/30/2009
34	Chamique Holdsclaw	at Indiana	7/24/2003		Monique Currie	at Connecticut	6/8/2008
		<b>5</b> .	= 100 100 10		Alana Beard	vs. Connecticut	8/14/2007
33	Elena Delle Donne	vs. Phoenix	7/30/2019		Chamique Holdsclaw	vs. Indiana	7/29/2003
	Lindsey Harding	at Indiana	7/30/2010			<b>5</b>	0/00/00/0
	Alana Beard	at Phoenix	6/3/2007	27	Elena Delle Donne	vs. Phoenix	6/30/2018
			=10.1100.10		Emma Meesseman	vs. Seattle	9/1/2017
32	Kristi Toliver	at Minnesota	7/24/2019		Elena Delle Donne	at Los Angeles	5/19/2017
	Matee Ajavon	vs. New York	8/6/2011		Crystal Langhorne	vs. Phoenix	6/27/2013
	Matee Ajavon	at Chicago	9/4/2009		Ivory Latta	at Tulsa	5/27/2013
		<b>5</b> .	0.40=400.40		Crystal Langhorne	vs. Phoenix	8/28/2011
31	Crystal Langhorne	vs. Phoenix	6/27/2010		Monique Currie	at Minnesota	5/16/2010
	Alana Beard	vs. Chicago	6/20/2009		Crystal Langhorne	vs. Los Angeles	6/24/2010
	Alana Beard	at Sacramento	7/1/2008		Lindsey Harding	at Minnesota	7/7/2009
	Chamique Holdsclaw	vs. Seattle	6/27/2002		Alana Beard	vs. Atlanta	6/7/2009
			0/0/00/0		Alana Beard	at Minnesota	8/30/2008
30	Elena Delle Donne	at New York	9/3/2019		Alana Beard	vs. Seattle	7/24/2007
	Elena Delle Donne	vs. Seattle	8/9/2018		Alana Beard	vs. San Antonio	7/28/2005
	Elena Delle Donne	at Phoenix	8/7/2018		Alana Beard	at Sacramento	7/18/2004
	Elena Delle Donne	at Chicago	6/22/2018		Chamique Holdsclaw	at Detroit	6/22/2004
	Kristi Toliver	at Phoenix	7/30/2018		Chamique Holdsclaw	at Detroit	7/27/2003
	Elena Delle Donne	at New York	7/21/2018		Chamique Holdsclaw	Los Angeles	7/9/2003
	Emma Meesseman	at Atlanta	7/30/2017		Chamique Holdsclaw	at Cleveland	6/20/2003
	Crystal Langhorne	at Atlanta	6/9/2011		Chamique Holdsclaw	vs. Indiana	6/7/2002
	Alana Beard	vs. Seattle	7/23/2006		Chamique Holdsclaw	at Indiana	8/1/2001
	Chasity Melvin	vs. New York	8/23/2005		Nikki McCray	vs. Sacramento	7/26/1998
	Chamique Holdsclaw	vs. Indiana	7/20/2000	20	Nataoba Claud	at Naw Varie	6/7/2010
20	Flore Della Danna	at Caattle	0/0/0010	26	Natasha Cloud	at New York vs. Dallas	6/7/2019
29	Elena Delle Donne Elena Delle Donne	at Seattle	8/2/2019		Ariel Atkins Elena Delle Donne	at Indiana	8/12/2018
	Elena Delle Donne	at Las Vegas at Seattle	6/20/2019			vs. San Antonio	5/24/2018 8/28/2016
	Elena Delle Donne	vs. Dallas	7/8/2018 8/26/2017		Tayler Hill Bria Hartley	at Seattle	6/22/2014
					•		7/11/2009
	Elena Delle Donne Kristi Toliver	at San Antonio vs. Atlanta	7/25/2017 7/19/2017		Alana Beard Alana Beard	at Los Angeles vs. Connecticut	8/14/2009
	Matee Ajavon	at Los Angeles	7/17/2011		Taj McWilliams-Franklin	at New York	5/22/2008
	Nicky Anosike	at Atlanta	6/9/2011		Alana Beard	vs. San Antonio	7/3/2007
	Alana Beard	at Phoenix	6/20/2007		DeLisha Milton-Jones	vs. Charlotte	7/30/2007
	Alana Beard	at New York	8/13/2006		Alana Beard	vs. Chicago	7/27/2006
	Alana Beard	vs. Los Angeles	8/1/2006		Alana Beard	vs. New York	6/17/2006
	Alana Beard	at Connecticut	6/11/2006		Nikki Teasley	vs. New York	6/17/2006
	Chamique Holdsclaw	vs. Los Angeles	5/25/04		Alana Beard	vs. New York	9/9/2004
	Chamique Holdsclaw	vs. Sacramento	6/25/2002		Chamique Holdsclaw	vs. New York vs. Detroit	8/6/2003
	Chamique Holdsclaw	vs. Orlando	5/31/2000		Chamique Holdsclaw	vs. Portland	8/2/2002
	Nikki McCray	vs. Utah	6/19/1998		Nikki McCray	vs. Orlando	5/31/2002
	NIKKI WOOTAY	vs. Otan	G 13/1330		Nikki McCray	vs. Charlotte	7/12/1999
28	Elena Delle Donne	at Dallas	8/31/2019		Nikki McCray	vs. Utah	7/12/1999
20	Elena Delle Donne	vs. Atlanta	7/21/2019		Nikki McCray	at Utah	6/13/1998
	Elena Delle Donne	at Indiana	7/19/2019		NIKKI WOOTAY	at Otali	01101100
	FIGUR DELIG DUTINE	at iliulaila	111312013				



# ALL-TIME TOP GAMES

25

25	Elena Delle Donne	vs. Chicago	9/8/2019
	Emma Meesseman	vs. Dallas	9/6/2019
	Elena Delle Donne	vs. Indiana	8/18/2019
	Emma Meesseman	vs. Minnesota	8/11/2019
	Kristi Toliver	vs. Phoenix	7/30/2019
	Elena Delle Donne	at Indiana	8/15/2018
	Kristi Toliver	at Phoenix	8/7/2018
	LaToya Sanders	at Dallas	7/19/2018
	Elena Delle Donne	vs. Chicago	7/13/2018
	Elena Delle Donne	vs. Connecticut	6/26/2018
	Kristi Toliver	at Connecticut	6/13/2018
	Elena Delle Donne	vs. Seattle	6/27/2017
	Elena Delle Donne	vs. Indiana	6/11/2017
	Tayler Hill	at Dallas	9/4/2016
	Tayler Hill	vs. Chicago	7/1/2016
	Ivory Latta	vs. Indiana	9/8/2015
	Ivory Latta	vs. Minnesota	5/16/2014
	Crystal Langhorne	at Connecticut	6/3/2012
	Crystal Langhorne	vs. Atlanta	9/1/2011
	Crystal Langhorne	at New York	8/16/2011
	Monique Currie	vs. Seattle	8/15/2010
	•		

Crystal Langhorne	at Chicago	6/25/2010
Katie Smith	at Phoenix	7/1/2010
Lindsey Harding	at Chicago	6/11/2010
Lindsey Harding	vs. Atlanta	9/12/2009
Alana Beard	vs. Atlanta	5/27/2008
Alana Beard	at Sacramento	8/12/2007
Alana Beard	at Chicago	7/7/2007
Monique Currie	vs. Phoenix	6/13/2007
Nakia Sanford	vs. Chicago	7/9/2006
Chasity Melvin	vs. Connecticut	6/25/2006
Alana Beard	vs. Minnesota	5/27/2006
Alana Beard	vs. New York	5/23/2006
Chamique Holdsclaw	at Sacramento	7/18/2004
Chamique Holdsclaw	vs. Indiana	7/1/2004
Chamique Holdsclaw	vs. Connecticut	6/04/04
Chamique Holdsclaw	vs. Charlotte	5/22/2004
Nikki McCray	at Indiana	7/20/2001
Chamique Holdsclaw	vs. Los Angeles	6/26/00
Nikki McCray	at Cleveland	6/26/1999
Nikki McCray	vs. Cleveland	8/7/1999



WASHINGTON MYSTICS



# EL ALL-TIME **TEAM STATISTICS**

#### MYSTICS SEASON-BY-SEASON RECORDS

YEAR	OVERALL	HOME	AWAY	CONF. FINISH
1998	3-27	3-12	0-15	5th
1999	12-20	6-10	6-10	5th
2000	14-18	7-9	7-9	4th
2001	10-22	8-8	2-14	T-5th
2002	17-15	9-7	8-8	3rd
2003	9-25	3-14	6-11	7th
2004	17-17	11-6	6-11	4th
2005	16-18	10-7	6-11	5th
2006	18-16	13-4	5-12	4th
2007	16-18	8-9	8-9	5th
2008	10-24	6-11	4-13	6th
2009	16-18	11-6	5-12	4th
2010	22-12	13-4	9-8	1st
2011	6-28	4-18	2-10	6th
2012	5-29	4-13	1-16	6th
2013	17-17	10-7	7-10	3rd
2014	16-18	8-9	8-9	3rd
2015	18-16	11-6	8-4	4th
2016	13-21	5-12	8-9	6th
2017	18-16	11-6	7-10	3rd
2018	22-12	12-5	10-7	2nd
2019	26-8	14-3	12-5	1st

#### MYSTICS ALL-TIME ATTENDANCE

GAMES	TOTAL ATT.	AVG. ATT.
15	238,647	15,910
16	244,896	15,306
16	244,128	15,258
16	246,667	15,417
16	259,237	16,202
17	238,710	14,042
17	214,448	12,615
17	171,501	10,088
17	133,255	7,838
17	132,396	7,788
17	154,637	9,096
17	194,747	11,338
17	159,067	9,357
17	177,639	10,049
17	146,861	8,369
17	133,242	7,838
17	142,413	8,377
17	131,136	7,714
17	119,867	7,051
17	132,022	7,766
16*	98,176	6,136
17	77,288	4,546
	15 16 16 16 16 17 17 17 17 17 17 17 17 17 17 17 17 17	15     238,647       16     244,896       16     244,128       16     246,667       16     259,237       17     238,710       17     214,448       17     171,501       17     132,396       17     154,637       17     159,067       17     176,39       17     146,861       17     133,242       17     142,413       17     119,867       17     132,022       16*     98,176



# ALL-TIME **TEAM STATISTICS**

MYST1	CS AL	LL TIME	TEAM	STATIS	TICS														
YEAR	G	MIN	FGM	FGA	FG%	3PM	3PA	3P%	FTM	FTA	FT%	OREB	DREB	REB	AST	STL	BLK	то	PTS
2019	34	1093	1115	2375	46.9	316	864	36.6	489	559	87.5	285	848	1133	746	260	158	401	3035
2018	33	988	1006	2244	44.8	277	773	35.8	500	583	85.8	284	792	1076	587	236	127	401	2789
2017	34	1370	967	2323	41.6	232	732	31.7	613	727	84.3	349	886	1235	556	214	155	412	2779
2016	34	1390	955	2257	42.3	240	670	35.8	595	744	80.0	279	834	1113	593	213	110	433	2745
2015	34	1370	919	2180	42.2	205	593	34.6	458	578	79.2	275	824	1099	606	226	166	448	2501
2014	34	1395	944	2221	42.5	178	561	31.7	459	575	79.8	330	873	1203	577	234	107	525	2525
2013	34	1365	929	2251	41.3	157	453	34.7	551	699	78.8	337	870	1207	541	256	123	512	2566
2012	34	1365	882	2140	41.2	144	478	30.1	423	588	71.9	340	721	1061	530	293	118	571	2331
2011	34	1375	878	2165	40.6	171	520	32.9	481	658	73.1	391	735	1126	476	282	113	576	2408
2010	34	1370	946	2098	45.1	160	454	35.2	563	726	77.5	341	821	1162	473	277	79	589	2615
2009 2008	34 34	1375 1365	933 885	2205 2131	42.3 41.5	139 163	426 460	32.6 35.4	580 435	827 659	70.1 66.0	388 362	803 770	1191 1132	453 483	314 241	118 93	607 637	2585 2368
2007	34	1380	877	2170	40.4	163	528	30.9	668	839	79.6	335	783	1118	472	282	133	571	2585
2007	34	1370	1016	2199	46.2	187	522	35.8	528	715	73.8	330	770	1100	576	306	113	541	2747
2005	34	1380	847	1968	43.0	181	510	35.5	388	546	71.1	266	677	943	517	260	76	435	2263
2004	34	1370	873	2088	41.8	105	283	37.1	474	661	71.7	337	726	1063	467	255	128	424	2325
2003	34	1375	896	2191	40.9	157	505	31.1	381	507	75.1	382	703	1085	568	213	99	462	2330
2002	32	1290	806	1910	42.2	164	443	37.0	359	478	75.1	330	708	1038	516	221	94	455	2135
2001	32	1300	739	1915	38.6	117	418	28.0	333	504	66.1	356	699	1055	424	257	127	495	1928
2000	32	1280	832	1813	45.9	109	335	32.5	403	578	69.7	300	646	946	521	245	126	506	2176
1999	32	1295	759	1794	42.3	100	345	29.0	482	679	71.0	312	701	1013	461	203	87	574	2100
1998	30	1205	780	1821	39.5	114	432	26.4	400	620	64.5	325	599	924	397	266	91	625	1954
OPPON	IENTS	ALL TI	ME TEA	AM STAT	ISTICS														
	IENTS G	ALL TI		M STAT FGA	TISTICS FG%	3РМ	3PA	3P%	FTM	FTA	FT%	OREB	DREB	REB	AST	STL	BLK	то	PTS
						<b>3PM</b> 224	<b>3PA</b> 659	<b>3P%</b> 34.0	<b>FTM</b> 413	<b>FTA</b> 508	<b>FT%</b> 81.3	<b>OREB</b> 292	<b>DREB</b> 816	<b>REB</b> 1108	<b>AST</b> 620	<b>STL</b> 197	<b>BLK</b> 100	<b>TO</b> 494	<b>PTS</b> 2627
YEAR	G	MIN	FGM	FGA	FG%														
<b>YEAR</b> 2019	<b>G</b> 34	<b>MIN</b> 1365	<b>FGM</b> 995	<b>FGA</b> 2312	<b>FG%</b> 43.0	224	659	34.0	413	508	81.3	292	816	1108	620	197	100	494	2627
<b>YEAR</b> 2019 2018	<b>G</b> 34 33	MIN 1365 988	<b>FGM</b> 995 988	FGA 2312 2209	<b>FG%</b> 43.0 44.7	224 216	659 639	34.0 33.8	413 493	508 603	81.3 81.8	292 298	816 829	1108 1127	620 626	197 198	100 93	494 451	2627 2685
YEAR 2019 2018 2017	<b>G</b> 34 33 34	MIN 1365 988 1370	FGM 995 988 1023	FGA 2312 2209 2367	FG% 43.0 44.7 43.2	224 216 215	659 639 589	34.0 33.8 36.5	413 493 493	508 603 624	81.3 81.8 79.0	292 298 319	816 829 854	1108 1127 1173	620 626 632	197 198 198	100 93 117	494 451 413	2627 2685 2754
YEAR 2019 2018 2017 2016	<b>G</b> 34 33 34 34	MIN 1365 988 1370 1390	FGM 995 988 1023 1022	FGA 2312 2209 2367 2307	FG% 43.0 44.7 43.2 44.3	224 216 215 184	659 639 589 538	34.0 33.8 36.5 34.2	413 493 493 567	508 603 624 711	81.3 81.8 79.0 79.7	292 298 319 331	816 829 854 867	1108 1127 1173 1198	620 626 632 634	197 198 198 213	100 93 117 141	494 451 413 438	2627 2685 2754 2795
YEAR 2019 2018 2017 2016 2015	<b>G</b> 34 33 34 34 34	MIN 1365 988 1370 1390 1370	FGM 995 988 1023 1022 910	FGA 2312 2209 2367 2307 2245	FG% 43.0 44.7 43.2 44.3 40.5	224 216 215 184 136	659 639 589 538 440	34.0 33.8 36.5 34.2 30.9	413 493 493 567 466	508 603 624 711 566	81.3 81.8 79.0 79.7 82.3	292 298 319 331 348	816 829 854 867 845	1108 1127 1173 1198 1193	620 626 632 634 515	197 198 198 213 231	100 93 117 141 125	494 451 413 438 466	2627 2685 2754 2795 2422
YEAR 2019 2018 2017 2016 2015 2014 2013 2012	G 34 33 34 34 34 34	MIN 1365 988 1370 1390 1370 1395 1365	995 988 1023 1022 910 959 949	FGA 2312 2209 2367 2307 2245 2325 2298 2132	FG% 43.0 44.7 43.2 44.3 40.5 41.2 41.3 46.0	224 216 215 184 136 144	659 639 589 538 440 453 520 462	34.0 33.8 36.5 34.2 30.9 31.8 31.5 36.8	413 493 493 567 466 448 501 529	508 603 624 711 566 613 645 677	81.3 81.8 79.0 79.7 82.3 73.1 77.7 78.1	292 298 319 331 348 351 349 325	816 829 854 867 845 799 822 782	1108 1127 1173 1198 1193 1150 1171 1107	620 626 632 634 515 554 610	197 198 198 213 231 276 249 301	100 93 117 141 125 92 141 128	494 451 413 438 466 430 479 530	2627 2685 2754 2795 2422 2510 2563 2661
YEAR 2019 2018 2017 2016 2015 2014 2013 2012 2011	G 34 33 34 34 34 34 34 34	MIN 1365 988 1370 1390 1370 1395 1365 1365	995 988 1023 1022 910 959 949 981 995	FGA 2312 2209 2367 2307 2245 2325 2298 2132 2142	FG% 43.0 44.7 43.2 44.3 40.5 41.2 41.3 46.0 46.5	224 216 215 184 136 144 164 170	659 639 589 538 440 453 520 462 407	34.0 33.8 36.5 34.2 30.9 31.8 31.5 36.8	413 493 493 567 466 448 501 529 531	508 603 624 711 566 613 645 677 664	81.3 81.8 79.0 79.7 82.3 73.1 77.7 78.1 80.0	292 298 319 331 348 351 349 325 303	816 829 854 867 845 799 822 782	1108 1127 1173 1198 1193 1150 1171 1107	620 626 632 634 515 554 610 602 589	197 198 198 213 231 276 249 301 318	100 93 117 141 125 92 141 128	494 451 413 438 466 430 479 530 492	2627 2685 2754 2795 2422 2510 2563 2661 2678
YEAR 2019 2018 2017 2016 2015 2014 2013 2012 2011 2010	G 34 33 34 34 34 34 34 34 34	MIN 1365 988 1370 1390 1370 1395 1365 1365 1375	995 988 1023 1022 910 959 949 981 995 896	FGA 2312 2209 2367 2307 2245 2325 2298 2132 2142 2101	FG% 43.0 44.7 43.2 44.3 40.5 41.2 41.3 46.0 46.5 42.6	224 216 215 184 136 144 164 170 157	659 639 589 538 440 453 520 462 407 486	34.0 33.8 36.5 34.2 30.9 31.8 31.5 36.8 38.6 32.7	413 493 493 567 466 448 501 529 531 540	508 603 624 711 566 613 645 677 664 697	81.3 81.8 79.0 79.7 82.3 73.1 77.7 78.1 80.0 77.5	292 298 319 331 348 351 349 325 303 285	816 829 854 867 845 799 822 782 779 676	1108 1127 1173 1198 1193 1150 1171 1107 1082 961	620 626 632 634 515 554 610 602 589	197 198 198 213 231 276 249 301 318 285	100 93 117 141 125 92 141 128 167	494 451 413 438 466 430 479 530 492 527	2627 2685 2754 2795 2422 2510 2563 2661 2678 2491
YEAR 2019 2018 2017 2016 2015 2014 2013 2012 2011 2010 2009	G 34 33 34 34 34 34 34 34 34 34 34	MIN 1365 988 1370 1390 1370 1395 1365 1365 1375 1370	995 988 1023 1022 910 959 949 981 995 896 945	FGA 2312 2209 2367 2307 2245 2325 2298 2132 2142 2101 2184	FG% 43.0 44.7 43.2 44.3 40.5 41.2 41.3 46.0 46.5 42.6 43.3	224 216 215 184 136 144 164 170 157 159	659 639 589 538 440 453 520 462 407 486 478	34.0 33.8 36.5 34.2 30.9 31.8 31.5 36.8 38.6 32.7 33.9	413 493 493 567 466 448 501 529 531 540 570	508 603 624 711 566 613 645 677 664 697 755	81.3 81.8 79.0 79.7 82.3 73.1 77.7 78.1 80.0 77.5	292 298 319 331 348 351 349 325 303 285 322	816 829 854 867 845 799 822 782 779 676 789	1108 1127 1173 1198 1193 1150 1171 1107 1082 961	620 626 632 634 515 554 610 602 589 543	197 198 198 213 231 276 249 301 318 285 315	100 93 117 141 125 92 141 128 167 135	494 451 413 438 466 430 479 530 492 527 576	2627 2685 2754 2795 2422 2510 2563 2661 2678 2491 2622
YEAR 2019 2018 2017 2016 2015 2014 2013 2012 2011 2010 2009 2008	G 34 33 34 34 34 34 34 34 34 34 34 34 34	MIN 1365 988 1370 1390 1370 1395 1365 1365 1375 1375 1365	995 988 1023 1022 910 959 949 981 995 896 945 929	FGA 2312 2209 2367 2307 2245 2325 2298 2132 2142 2101 2184 2096	FG% 43.0 44.7 43.2 44.3 40.5 41.2 41.3 46.0 46.5 42.6 43.3 44.3	224 216 215 184 136 144 164 170 157 159 162	659 639 589 538 440 453 520 462 407 486 478 528	34.0 33.8 36.5 34.2 30.9 31.8 31.5 36.8 38.6 32.7 33.9 34.1	413 493 493 567 466 448 501 529 531 540 570 563	508 603 624 711 566 613 645 677 664 697 755 760	81.3 81.8 79.0 79.7 82.3 73.1 77.7 78.1 80.0 77.5 75.5	292 298 319 331 348 351 349 325 303 285 322 306	816 829 854 867 845 799 822 782 779 676 789	1108 1127 1173 1198 1193 1150 1171 1107 1082 961 1111 1093	620 626 632 634 515 554 610 602 589 543 524	197 198 198 213 231 276 249 301 318 285 315 314	100 93 117 141 125 92 141 128 167 135 156	494 451 413 438 466 430 479 530 492 527 576 530	2627 2685 2754 2795 2422 2510 2563 2661 2678 2491 2622 2601
YEAR 2019 2018 2017 2016 2015 2014 2013 2012 2011 2010 2009 2008 2007	34 33 34 34 34 34 34 34 34 34 34	MIN 1365 988 1370 1390 1370 1395 1365 1375 1370 1375 1365 1380	995 988 1023 1022 910 959 949 981 995 896 945 929	FGA 2312 2209 2367 2307 2245 2325 2298 2132 2142 2101 2184 2096 2216	FG% 43.0 44.7 43.2 44.3 40.5 41.2 41.3 46.0 46.5 42.6 43.3 44.3 44.7	224 216 215 184 136 144 164 170 157 159 162 180 175	659 639 589 538 440 453 520 462 407 486 478 528 520	34.0 33.8 36.5 34.2 30.9 31.8 31.5 36.8 38.6 32.7 33.9 34.1 33.7	413 493 493 567 466 448 501 529 531 540 570 563 616	508 603 624 711 566 613 645 677 664 697 755 760 801	81.3 81.8 79.0 79.7 82.3 73.1 77.7 78.1 80.0 77.5 75.5 74.1 76.9	292 298 319 331 348 351 349 325 303 285 322 306 383	816 829 854 867 845 799 822 782 779 676 789 787	1108 1127 1173 1198 1193 1150 1171 1107 1082 961 1111 1093 1208	620 626 632 634 515 554 610 602 589 543 524 542 549	197 198 198 213 231 276 249 301 318 285 315 314 256	100 93 117 141 125 92 141 128 167 135 156 146 103	494 451 413 438 466 430 479 530 492 527 576 530 579	2627 2685 2754 2795 2422 2510 2563 2661 2678 2491 2622 2601 2639
YEAR 2019 2018 2017 2016 2015 2014 2013 2012 2011 2010 2009 2008 2007 2006	34 33 34 34 34 34 34 34 34 34 34 34	MIN 1365 988 1370 1390 1370 1395 1365 1375 1370 1375 1365 1380 1370	995 988 1023 1022 910 959 949 981 995 896 945 929 924	FGA 2312 2209 2367 2307 2245 2325 2298 2132 2142 2101 2184 2096 2216 2102	FG% 43.0 44.7 43.2 44.3 40.5 41.2 41.3 46.0 46.5 42.6 43.3 44.3 41.7 43.2	224 216 215 184 136 144 164 170 157 159 162 180 175 204	659 639 589 538 440 453 520 462 407 486 478 528 520 553	34.0 33.8 36.5 34.2 30.9 31.8 31.5 36.8 38.6 32.7 33.9 34.1 33.7 36.9	413 493 493 567 466 448 501 529 531 540 570 563 616 635	508 603 624 711 566 613 645 677 664 697 755 760 801 851	81.3 81.8 79.0 79.7 82.3 73.1 77.7 78.1 80.0 77.5 75.5 74.1 76.9 74.6	292 298 319 331 348 351 349 325 303 285 322 306 383 321	816 829 854 867 845 799 822 782 779 676 789 787 825 720	1108 1127 1173 1198 1193 1150 1171 1107 1082 961 1111 1093 1208	620 626 632 634 515 554 610 602 589 543 524 542 549	197 198 198 213 231 276 249 301 318 285 315 314 256 252	100 93 117 141 125 92 141 128 167 135 156 146 103	494 451 413 438 466 430 479 530 492 527 576 530 579 573	2627 2685 2754 2795 2422 2510 2563 2661 2678 2491 2622 2601 2639 2657
YEAR 2019 2018 2017 2016 2015 2014 2013 2012 2011 2010 2009 2008 2007 2006 2005	34 33 34 34 34 34 34 34 34 34 34 34 34	MIN 1365 988 1370 1390 1370 1395 1365 1375 1375 1365 1380 1370 1380	995 988 1023 1022 910 959 949 981 995 896 945 929 924 909 833	FGA 2312 2209 2367 2307 2245 2325 2298 2132 2142 2101 2184 2096 2216 2102 1872	FG% 43.0 44.7 43.2 44.3 40.5 41.2 41.3 46.0 46.5 42.6 43.3 44.3 41.7 43.2 44.5	224 216 215 184 136 144 164 170 157 159 162 180 175 204	659 639 589 538 440 453 520 462 407 486 478 528 520 553 433	34.0 33.8 36.5 34.2 30.9 31.8 31.5 36.8 38.6 32.7 33.9 34.1 33.7 36.9 34.6	413 493 493 567 466 448 501 529 531 540 570 563 616 635 489	508 603 624 711 566 613 645 677 664 697 755 760 801 851 648	81.3 81.8 79.0 79.7 82.3 73.1 77.7 78.1 80.0 77.5 75.5 74.1 76.9 74.6 75.5	292 298 319 331 348 351 349 325 303 285 322 306 383 321 267	816 829 854 867 845 799 822 782 779 676 789 787 825 720	1108 1127 1173 1198 1193 1150 1171 1107 1082 961 1111 1093 1208 1041	620 626 632 634 515 554 610 602 589 543 524 542 549 583	197 198 198 213 231 276 249 301 318 285 315 314 256 252	100 93 117 141 125 92 141 128 167 135 156 146 103 89 108	494 451 413 438 466 430 479 530 492 527 576 530 579 573	2627 2685 2754 2795 2422 2510 2563 2661 2678 2491 2622 2601 2639 2657 2305
YEAR 2019 2018 2017 2016 2015 2014 2013 2012 2011 2010 2009 2008 2007 2006 2005 2004	34 33 34 34 34 34 34 34 34 34 34 34 34 3	MIN 1365 988 1370 1390 1370 1395 1365 1365 1375 1370 1375 1380 1370 1380 1370	995 988 1023 1022 910 959 949 981 995 896 945 929 924 909 833 864	FGA 2312 2209 2367 2307 2245 2325 2298 2132 2142 2101 2184 2096 2216 2102 1872 2013	FG% 43.0 44.7 43.2 44.3 40.5 41.2 41.3 46.0 46.5 42.6 43.3 44.3 41.7 43.2 44.5 42.9	224 216 215 184 136 144 164 170 157 159 162 180 175 204 150 146	659 639 589 538 440 453 520 462 407 486 478 528 520 553 433 425	34.0 33.8 36.5 34.2 30.9 31.8 31.5 36.8 38.6 32.7 33.9 34.1 33.7 36.9 34.6 34.4	413 493 493 567 466 448 501 529 531 540 570 563 616 635 489 510	508 603 624 711 566 613 645 677 664 697 755 760 801 851 648 686	81.3 81.8 79.0 79.7 82.3 73.1 77.7 78.1 80.0 77.5 75.5 74.1 76.9 74.6 75.5 74.3	292 298 319 331 348 351 349 325 303 285 322 306 383 321 267 336	816 829 854 867 845 799 822 782 779 676 789 787 825 720 757	1108 1127 1173 1198 1193 1150 1171 1107 1082 961 1111 1093 1208 1041 1024 1106	620 626 632 634 515 554 610 602 589 543 524 542 549 583 545	197 198 198 213 231 276 249 301 318 285 315 314 256 252 205 237	100 93 117 141 125 92 141 128 167 135 156 146 103 89 108	494 451 413 438 466 430 479 530 492 527 576 530 579 573 504 492	2627 2685 2754 2795 2422 2510 2563 2661 2678 2491 2622 2601 2639 2657 2305 2384
YEAR 2019 2018 2017 2016 2015 2014 2013 2012 2011 2010 2009 2008 2007 2006 2005 2004 2003	34 33 34 34 34 34 34 34 34 34 34 34 34 3	MIN 1365 988 1370 1390 1370 1395 1365 1375 1370 1375 1380 1370 1375	995 988 1023 1022 910 959 949 981 995 896 945 929 924 909 833 864 909	FGA 2312 2209 2367 2307 2245 2325 2298 2132 2142 2101 2184 2096 2216 2102 1872 2013 2033	FG% 43.0 44.7 43.2 44.3 40.5 41.2 41.3 46.0 46.5 42.6 43.3 44.3 41.7 43.2 44.5 42.9 44.7	224 216 215 184 136 144 164 170 157 159 162 180 175 204 150 146 171	659 639 589 538 440 453 520 462 407 486 478 528 520 553 433 425 482	34.0 33.8 36.5 34.2 30.9 31.8 31.5 36.8 38.6 32.7 33.9 34.1 33.7 36.9 34.6 34.4	413 493 493 567 466 448 501 529 531 540 570 563 616 635 489 510 509	508 603 624 711 566 613 645 677 664 697 755 760 801 851 648 686 691	81.3 81.8 79.0 79.7 82.3 73.1 77.7 78.1 80.0 77.5 75.5 74.1 76.9 74.6 75.5 74.3	292 298 319 331 348 351 349 325 303 285 322 306 383 321 267 336 334	816 829 854 867 845 799 822 782 779 676 789 787 825 720 757 770 781	1108 1127 1173 1198 1193 1150 1171 1107 1082 961 1111 1093 1208 1041 1024 1106 1115	620 626 632 634 515 554 610 602 589 543 524 542 549 583 545 534	197 198 198 213 231 276 249 301 318 285 315 314 256 252 205 237 251	100 93 117 141 125 92 141 128 167 135 156 146 103 89 108 111	494 451 413 438 466 430 479 530 492 527 576 530 579 573 504 492 468	2627 2685 2754 2795 2422 2510 2563 2661 2678 2491 2622 2601 2639 2657 2305 2384 2498
YEAR 2019 2018 2017 2016 2015 2014 2013 2012 2011 2010 2009 2008 2007 2006 2005 2004 2003 2002	34 33 34 34 34 34 34 34 34 34 34 34 34 3	MIN 1365 988 1370 1390 1370 1395 1365 1375 1375 1365 1380 1370 1380 1370 1375	995 988 1023 1022 910 959 949 981 995 896 945 929 924 909 833 864 909 786	FGA 2312 2209 2367 2307 2245 2325 2298 2132 2142 2101 2184 2096 2216 2102 1872 2013 2033 1903	FG% 43.0 44.7 43.2 44.3 40.5 41.2 41.3 46.0 46.5 42.6 43.3 44.3 41.7 43.2 44.5 42.9 44.7 41.3	224 216 215 184 136 144 164 170 157 159 162 180 175 204 150 146 171	659 639 589 538 440 453 520 462 407 486 478 528 520 553 433 425 482	34.0 33.8 36.5 34.2 30.9 31.8 31.5 36.8 38.6 32.7 33.9 34.1 33.7 36.9 34.6 34.4 35.5 33.0	413 493 493 567 466 448 501 529 531 540 570 563 616 635 489 510 509 397	508 603 624 711 566 613 645 677 664 697 755 760 801 851 648 686 691 538	81.3 81.8 79.0 79.7 82.3 73.1 77.7 78.1 80.0 77.5 74.1 76.9 74.6 75.5 74.3 73.7	292 298 319 331 348 351 349 325 303 285 322 306 383 321 267 336 334 309	816 829 854 867 845 799 822 782 779 676 789 787 825 720 757 770 781 680	1108 1127 1173 1198 1193 1150 1171 1107 1082 961 1111 1093 1208 1041 1024 1106 1115 989	620 626 632 634 515 554 610 602 589 543 524 542 549 583 545 534 591	197 198 198 213 231 276 249 301 318 285 315 314 256 252 205 237 251 237	100 93 117 141 125 92 141 128 167 135 156 146 103 89 108 111 119	494 451 413 438 466 430 479 530 492 527 576 530 579 573 504 492 468 441	2627 2685 2754 2795 2422 2510 2563 2661 2678 2491 2622 2601 2639 2657 2305 2384 2498 2116
YEAR 2019 2018 2017 2016 2015 2014 2013 2012 2011 2010 2009 2008 2007 2006 2005 2004 2003 2002 2001	34 33 34 34 34 34 34 34 34 34 34 34 34 3	MIN 1365 988 1370 1390 1370 1395 1365 1375 1375 1365 1380 1370 1380 1370 1375 1290 1300	995 988 1023 1022 910 959 949 981 995 896 945 929 924 909 833 864 909 786 791	FGA 2312 2209 2367 2307 2245 2325 2298 2132 2142 2101 2184 2096 2216 2102 1872 2013 2033 1903 1945	FG% 43.0 44.7 43.2 44.3 40.5 41.2 41.3 46.0 46.5 42.6 43.3 44.3 41.7 43.2 44.5 42.9 44.7 41.3 40.7	224 216 215 184 136 144 164 170 157 159 162 180 175 204 150 146 171 147	659 639 589 538 440 453 520 462 407 486 478 528 520 553 433 425 482 446 408	34.0 33.8 36.5 34.2 30.9 31.8 31.5 36.8 38.6 32.7 33.9 34.1 33.7 36.9 34.6 34.4 35.5 33.0 35.8	413 493 493 567 466 448 501 529 531 540 570 563 616 635 489 510 509 397 347	508 603 624 711 566 613 645 677 664 697 755 760 801 851 648 686 691 538 467	81.3 81.8 79.0 79.7 82.3 73.1 77.7 78.1 80.0 77.5 75.5 74.1 76.9 74.6 75.5 74.3 73.7	292 298 319 331 348 351 349 325 303 285 322 306 383 321 267 336 334 309 331	816 829 854 867 845 799 822 782 779 676 789 787 825 720 757 770 781 680 737	1108 1127 1173 1198 1193 1150 1171 1107 1082 961 1111 1093 1208 1041 1024 1106 1115 989	620 626 632 634 515 554 610 602 589 543 524 542 549 583 545 534 591 442	197 198 198 213 231 276 249 301 318 285 315 314 256 252 205 237 251 237 261	100 93 117 141 125 92 141 128 167 135 156 146 103 89 108 111 119 101	494 451 413 438 466 430 479 530 492 527 576 530 579 573 504 492 468 441 454	2627 2685 2754 2795 2422 2510 2563 2661 2678 2491 2622 2601 2639 2657 2305 2384 2498 2116
YEAR 2019 2018 2017 2016 2015 2014 2013 2012 2011 2010 2009 2008 2007 2006 2005 2004 2003 2002 2001 2000	34 33 34 34 34 34 34 34 34 34 34 34 34 3	MIN 1365 988 1370 1390 1370 1395 1365 1365 1375 1370 1375 1380 1370 1370 1375 1290 1300 1280	995 988 1023 1022 910 959 949 981 995 896 945 929 924 909 833 864 909 786 791	FGA 2312 2209 2367 2307 2245 2325 2298 2132 2142 2101 2184 2096 2216 2102 1872 2013 2033 1903 1945 1875	FG% 43.0 44.7 43.2 44.3 40.5 41.2 41.3 46.0 46.5 42.6 43.3 44.7 43.2 44.5 42.9 44.7 41.3 40.7 45.1	224 216 215 184 136 144 164 170 157 159 162 180 175 204 150 146 171 147 146 149	659 639 589 538 440 453 520 462 407 486 478 528 520 553 433 425 482 446 408 397	34.0 33.8 36.5 34.2 30.9 31.8 31.5 36.8 38.6 32.7 33.9 34.1 33.7 36.9 34.6 34.4 35.5 33.0 35.8 37.5	413 493 493 567 466 448 501 529 531 540 570 563 616 635 489 510 509 397 347 382	508 603 624 711 566 613 645 677 664 697 755 760 801 851 648 686 691 538 467 555	81.3 81.8 79.0 79.7 82.3 73.1 77.7 78.1 80.0 77.5 75.5 74.1 76.9 74.6 75.5 74.3 73.7 73.8 74.3 68.8	292 298 319 331 348 351 349 325 303 285 322 306 383 321 267 336 334 309 331 299	816 829 854 867 845 799 822 782 779 676 789 787 825 720 757 770 781 680 737 612	1108 1127 1173 1198 1193 1150 1171 1107 1082 961 1111 1093 1208 1041 1024 1106 1115 989 1068 911	620 626 632 634 515 554 610 602 589 543 524 542 549 583 545 534 591 442 487	197 198 198 213 231 276 249 301 318 285 315 314 256 252 205 237 251 237 261	100 93 117 141 125 92 141 128 167 135 156 146 103 89 108 111 119 101 103 102	494 451 413 438 466 430 479 530 492 527 576 530 579 573 504 492 468 441 454 456	2627 2685 2754 2795 2422 2510 2563 2661 2678 2491 2622 2601 2639 2657 2305 2384 2498 2116 2075 2221
YEAR 2019 2018 2017 2016 2015 2014 2013 2012 2011 2010 2009 2008 2007 2006 2005 2004 2003 2002 2001	34 33 34 34 34 34 34 34 34 34 34 34 34 3	MIN 1365 988 1370 1390 1370 1395 1365 1375 1375 1365 1380 1370 1380 1370 1375 1290 1300	995 988 1023 1022 910 959 949 981 995 896 945 929 924 909 833 864 909 786 791 845 825	FGA 2312 2209 2367 2307 2245 2325 2298 2132 2142 2101 2184 2096 2216 2102 1872 2013 2033 1903 1945	FG% 43.0 44.7 43.2 44.3 40.5 41.2 41.3 46.0 46.5 42.6 43.3 44.3 41.7 43.2 44.5 42.9 44.7 41.3 40.7	224 216 215 184 136 144 164 170 157 159 162 180 175 204 150 146 171 147	659 639 589 538 440 453 520 462 407 486 478 528 520 553 433 425 482 446 408	34.0 33.8 36.5 34.2 30.9 31.8 31.5 36.8 38.6 32.7 33.9 34.1 33.7 36.9 34.6 34.4 35.5 33.0 35.8	413 493 493 567 466 448 501 529 531 540 570 563 616 635 489 510 509 397 347	508 603 624 711 566 613 645 677 664 697 755 760 801 851 648 686 691 538 467	81.3 81.8 79.0 79.7 82.3 73.1 77.7 78.1 80.0 77.5 75.5 74.1 76.9 74.6 75.5 74.3 73.7	292 298 319 331 348 351 349 325 303 285 322 306 383 321 267 336 334 309 331	816 829 854 867 845 799 822 782 779 676 789 787 825 720 757 770 781 680 737	1108 1127 1173 1198 1193 1150 1171 1107 1082 961 1111 1093 1208 1041 1024 1106 1115 989	620 626 632 634 515 554 610 602 589 543 524 542 549 583 545 534 591 442	197 198 198 213 231 276 249 301 318 285 315 314 256 252 205 237 251 237 261	100 93 117 141 125 92 141 128 167 135 156 146 103 89 108 111 119 101	494 451 413 438 466 430 479 530 492 527 576 530 579 573 504 492 468 441 454	2627 2685 2754 2795 2422 2510 2563 2661 2678 2491 2622 2601 2639 2657 2305 2384 2498 2116

WASHINGTON MYSTICS



Aug. 23 at Indiana

# ALL-TIME **PLAYOFF RESULTS**

2000	(0-2)	2015	(1-2)
Eastern Conference First Round		East Conference First Round	
Aug. 12 vs. New York	L 63-72	Sep. 18 at New York	W 86-83
Aug. 14 at New York	L 57-78	Sep. 20 New York	L 86-68
		Sep. 22 at New York	L 79-74
2002	(3-2)		
Eastern Conference First Round		2017	(2-3)
Aug. 15 vs. Charlotte	W 74-62	First Round	
Aug. 17 at Charlotte	W 62-59	Sep. 6 vs. Dallas	W 86-76
Eastern Conference Finals		Second Round	
Aug. 22 vs. New York	W 79-74	Sep. 10 at New York	W, 82-68
Aug. 24 at New York	L 96-79		
Aug. 25 at New York	L 64-57	Semifinals	Lost, 0-3
		Sep. 12 at Minnesota	L, 101-81
2004	(1-2)	Sep. 14 at Minnesota	L, 93-83
Eastern Conference First Round	(1,1)	Sep. 17 vs. Minnesota	L, 81-70
Sep. 25 vs. Connecticut	W 67-59		
Sep. 27 at Connecticut	L 80-70	2018	(4-5)
Sep. 29 at Connecticut	L 76-56	Second Round	( . 0,
cop. 20 at connecticat	27000	Aug. 23 vs. Los Angeles	W, 96-64
2006	(0-2)	7 tag. 20	,
	(ט־ב)	Semifinals	Won, 3-2
Eastern Conference First Round	. ==	Aug. 26 at Atlanta	W, 87-84
Aug. 18 vs. Connecticut	L 76-61	Aug. 28 at Atlanta	L, 78-75
Aug. 20 at Connecticut	L 68-65	Aug. 31 vs. Atlanta	L, 81-76
		Sep. 2 vs. Atlanta	W, 97-76
2009	(0-2)	Sep. 4 at Atlanta	L, 86-81
Eastern Conference First Round			,
Sep. 17 vs. Indiana	L 88-79	Finals	Lost, 0-3
Sep. 19 at Indiana	L 81-74 (OT)	Sep. 7 at Seattle	L, 89-76
		Sep. 9 at Seattle	L, 75-73
2010	(0-2)	Sep. 12 vs. Seattle	L, 98-82
Eastern Conference First Rounds		•	
Aug. 25 vs. Atlanta	L 95-90	2019	(6-3)
Aug. 27 at Atlanta	L 101-77	Semifinals	Won, 3-1
3		Sep. 17 vs. Las Vegas	W, 97-95
		Sep. 19 vs. Las Vegas	W, 103-91
2013	(1-3)	Sep. 22 at Las Vegas	L, 92-75
Eastern Conference First Round		Sep. 24 at Las Vegas	W, 94-90
Sep. 19 at Atlanta	W 71-56	Cop. 24 at Las vogas	**, J=-30
Sep. 21 Atlanta	L 63-45	Finals	Won, 3-2
Sep. 23 at Atlanta	L 80-72	Sep. 29 vs. Connecticut	W, 95-86
		Oct. 1 vs. Connecticut	L, 99-87
001//	(0.0)	Oct. 6 at Connecticut	W, 94-81
2014	(0-2)	Oct. 8 at Connecticut	L, 90-86
Eastern Conference First Round		Oct. 10 vs. Connecticut	W, 89-78
Aug. 21 Indiana	L 78-73		,
A 00 at lastices	1 04 76		

2020 MEDIA GUIDE

L 81-76



# MYSTICS ALL-STARS

YEAR	PLAYER(S)
1999	Chamique Holdsclaw
	Nikki McCray
2000	Chamique Holdsclaw
	Nikki McCray
2001	Chamique Holdsclaw
	Nikki McCray
2002	Chamique Holdsclaw
	Stacey Dales-Schuman
2003	Chamique Holdsclaw
2004	<b>Chamique Holdsclaw (The Game at Radio City Music Hall)</b>
2005	Alana Beard
2006	Alana Beard
2007	Alana Beard
	DeLisha Milton-Jones
2008	Olympic Year
2009	Alana Beard
2010	Monique Currie
	Lindsey Harding
	Crystal Langhorne
2011	Crystal Langhorne
2012	Olympic Year
2013	Ivory Latta
	Crystal Langhorne
2014	Ivory Latta
2015	Stefanie Dolson
	Emma Meesseman
2016	Olympic Year
2017	Elena Delle Donne
2018	Elena Delle Donne
	Kristi Toliver
2019	Elena Delle Donne
	Kristi Toliver

WASHINGTON MYSTICS



WASHINGTON MYSTICS								
Date Opponent May 20 INDIANA	<b>Team/Opp</b> W 82- 75	Home Road 1-0 0-0	Total	High Scoring Toliver-16	High Rebounds Ruffin-Pratt-5 Delle Donne-5	High Assists Delle Donne-7	Opponent Scoring Achonwa-21	Atten. 7,400
May 22 LAS VEGAS	W 75- 70	2-0 0-0	2-0	Delle Donne-23	Delle Donne-11	Cloud-5	Wilson-16	4,509
May 24 @Indiana	W 93- 84	2-0 1-0	3-0	Delle Donne-26	Delle Donne-10	Toliver-4 Cloud-4	K. Mitchell-25	4,415
May 27 MINNESOTA	W 90- 78	3-0 1-0	4-0	Toliver-19	Hines-Allen-13	Cloud-8	Moore-18	5,723
May 29 @Seattle	L 77- 81	3-0 1-1	4-1	Toliver-20	Hines-Allen-11	Ruffin-Pratt-6	Loyd-27	4,453
May 30 @Phoenix	W103- 95	3-0 2-1	5-1	Toliver-30	Hawkins-12	Atkins-5	Griner-27	8,188
Jun 1 @Las Vegas	L 73- 85	3-0 2-2	5-2	Currie-24	Currie-8	Toliver-4	Wilson-26	5,575
Jun 3 CONNECTICUT	L 64- 88	3-1 2-2	5-3	Atkins-14	Thomas-6	Toliver-3 Cloud-3	J. Thomas-25	5,176
Jun 7 MINNESOTA	L 80- 88	3-2 2-2	5-4	Cloud-17	Cloud-5	Cloud-9	Fowles-21	8,587
Jun 13 @Connecticut	W 95- 91	3-2 3-2	6-4	Delle Donne-36	Sanders-6 Currie-6 Delle Donne-6	Toliver-4	C. Williams-34	6,000
Jun 15 LOS ANGELES	L 86- 97	3-3 3-2	6-5	Delle Donne-18	Sanders-11	Toliver-8	Parker-23	5,289
Jun 19 CHICAGO	W 88- 60	4-3 3-2	7-5	Toliver-19	Delle Donne-7	Toliver-8	Parker-18	4,206
Jun 22 @Chicago	W 93- 77	4-3 4-2	8-5	Delle Donne-30	Sanders-11	Delle Donne-6	Quigley-21	5,831
Jun 26 CONNECTICUT	W 92- 80	5-3 4-2	9-5	Delle Donne-25	Sanders-8	Toliver-8	Ogwumike-17	4,139
Jun 28 NEW YORK	W 80- 77	6-3 4-2	10-5	Delle Donne-22	Sanders-6	Walker-Kimbrough-3 Sanders-3		4,473
Jun 30 PHOENIX	L 74- 84	6-4 4-2	10-6	Delle Donne-27	Delle Donne-13	Cloud-4	Griner-24	6,218
Jul 5 NEW YORK	W 86- 67	7-4 4-2	11-6	Delle Donne-21	Sanders-7 Cloud-7	Cloud-10	Charles-26	4,674
Jul 7 @Los Angeles		7-4 5-2	12-6	Toliver-20	Sanders-8	Atkins-3 Cloud-3	Gray-23	10,163
Jul 8 @Seattle	L 91- 97	7-4 5-3	12-7	Delle Donne-29	Delle Donne-7	Toliver-6	Stewart-25	8,724
Jul 11 ATLANTA	L 89-106	7-5 5-3	12-8	Cloud-17	Delle Donne-9	Toliver-5	McCoughtry-24	11,354
Jul 13 CHICAGO	W 88- 72	8-5 5-3	13-8	Atkins-25 Delle Donne-25	Sanders-8	Cloud-7	Quigley-17	5,858
Jul 15 @Atlanta	L 77- 80	8-5 5-4		Delle Donne-23	Delle Donne-11	Toliver-6	Sykes-17	3,880
Jul 19 @Dallas	L 81- 90	8-5 5-5		Sanders-25	Delle Donne-13	Toliver-9	Cambage-35	4,411
Jul 21 @New York	W 95- 78	8-5 6-5 8-5 6-6		Delle Donne-30	Delle Donne-10	Toliver-8	Charles-22	2,005
Jul 24 @Connecticut				Delle Donne-21	Sanders-6	Atkins-4 Sanders-4	J. Jones-23	5,125
Jul 31 @Atlanta Aug 3 LAS VEGAS	W 86- 71 W 0- 0	8-5 7-6 9-5 7-6	16-11	Delle Donne-28	Delle Donne-16	Toliver-6	Hayes-18	3,648
Aug 3 LAS VEGAS Aug 5 @Dallas	W 76- 74	9-5 8-6		Toliver-16	Powers-6	Toliver-5	Cambage-16 Thornton-16	5,623
Aug 7 @Phoenix	W103- 98	9-5 9-6	18-11	Delle Donne-30	Sanders-5	Cloud-6	Griner-35	7,769
Aug 9 SEATTLE	W100- 77	10-5 9-6		Delle Donne-30	Sanders-12	Cloud-8	Loyd-15 Howard-15	6,808
Aug 12 DALLAS	W 93- 80	11-5 9-6	20-11	Atkins-26	Sanders-9	Toliver-7	Diggins-Smith-17	6,362
Aug 15 @Indiana	W 76- 62	11-5 10-6		Delle Donne-25	Sanders-13	Cloud-7	Achonwa-15	7,636
Aug 17 LOS ANGELES	W 69- 67	12-5 10-6		Delle Donne-16	Powers-10 Delle Donne-10	Cloud-5 Toliver-5	Williams-14	7,400
Aug 19 @Minnesota	L 83- 88	12-5 10-7		? Toliver-17	Hawkins-5 Delle Donne-5	Toliver-4	Fowles-26	13,013
Aug 23 LOS ANGELES	W 96- 64	1-0 0-0	1-0	Delle Donne-19	Delle Donne-12	Toliver-9	Parker-16	3,548
Aug 26 @Atlanta	W 87- 84	1-0 1-0	2-0	Delle Donne-32	Delle Donne-13	Cloud-6	Bentley-19	5,086
Aug 28 @Atlanta	L 75- 78	1-0 1-1	2-1	Delle Donne-27	Delle Donne-14	Cloud-6 Delle Donne-6	Bentley-22	3,813
Aug 31 ATLANTA	L 76- 81	1-1 1-1	2-2	Powers-18	Hawkins-9	Toliver-6	Hayes-23	3,867
Sep 2 ATLANTA	W 97- 76	2-1 1-1	3-2	Toliver-22	Delle Donne-10	Toliver-7	Tied with-12	3,722
Sep 4 @Atlanta	W 86- 81	2-1 2-1	4-2	Atkins-20	Delle Donne-11	Cloud-5	Bentley-16	4,435
Sep 7 @Seattle	L 76- 89	2-1 2-2	4-3	Atkins-23	Hawkins-7 Delle Donne-7	Cloud-5	Loyd-23	11,486
Sep 9 @Seattle	L 73- 75	2-1 2-3	4-4	Delle Donne-17	Sanders-7	Atkins-3 Toliver-3	Stewart-25	14,212
Sep 12 SEATTLE	L 82- 98	2-2 2-3	4-5	Delle Donne-23	Delle Donne-5	Toliver-5	Stewart-30	9,164



			- I	TELI	G GO	ALS-	-3-1	POINT	FG	-FF	REE T	HROWS-	R	EBOUN	DS								
PLAYER	G GS	MIN	F	3 1	FGA	PCT	FG	FGA	PCT	FT	FTA	PCT	OFF	DEF	TOT	AST	PF	DQ	STL	TO	BLK	PTS	AVG
Delle Donne	29 29	934	220	) 4	451	.488	49	121	.405	110	124	.887	43	167	210	67	49	0	26	26	40	599	20.7
Toliver	33 33	1087	149	) 3	344	.433	72	200	.360	89	97	.918	5	71	76	146	54	0	40	72	1	459	13.9
Atkins	29 24				278	.432	45	126	.357	42	51	.824	2.8	41	69	60	73	1	39	38	10	327	11.3
Sanders	28 25			5 .	191	.607	0	1	.000	53	61	.869	65	114	179	44	66	1	35	30	31	285	10.2
Cloud	27 22	716	8 9	) 2	204	.436	32	83	.386	21	27	.778	6	80	86	125	54	1	21	45	4	231	8.6
Currie	32 9				172	.395	17	58	.293	59	71	.831	18	78	96	27	72	1	12	37	6	212	6.6
Hawkins	32 4	532			183	.443	25	70	.357	14	17	.824	36	77	113	24	79	0	16	36	12	201	6.3
Powers (TOT)	24 0				122	.393	12	44	.273	40	46	.870	16	50	66	21	30	0	13	31	6	148	6.2
Powers (WAS)	9 0				40	.450	7	16	.438	12	12		5	24	29	8	9	0	6	7	4	55	6.1
Ruffin-Pratt	33 10				164	.341	16	51	.314	53	62	.855	2.3	44	67	51	54	0	19	26	6	181	5.5
Hines-Allen	24 1	252			80	.450	1	3	.333	17	26		29	40	69	10	37	0	9	9	4	90	3.8
Walker-Kimbrough		168			56	.429	7	23	.304	12	12		3	12	15	8	8	0	7	15	6	67	3.5
Hill	13 0		11		39	.282	6	21	.286	11	12	.917	1	7	8	13	6	0	2	11	1	39	3.0
Thomas	24 7	237	18		42	.429	0	0		7	11	.636	22	37	59	4	45	0	4	19	2	43	1.8
MYSTICS	33 -	6600	100€		244	.448		773	.358	500	583	.858	284		1076	587	606	4	236	401	127	2789	84.5
OPPONENTS	33 -	6600	988	3 22	209	.447	216	639	.338	493	603	.818	298	829	1127	626	579	6	198	451	93	2685	81.4
		SINGL	E-GAN	Æ H	IGHS	:			AV	ERAGE	PER	GAME -			c	AREEF	R HIGH	s (c	=SET,	T=T1	ED TE	HIS SEA	ASON) -
PLAYER		SINGL REB A				PTS		REB			PER STL	GAME -	BLK			AREEF	R HIGH FGA	S (C	SET,		ED TE	IIS SEA	ASON) - PTS
PLAYER Delle Donne							<b>MIN</b> 32.2	<b>REB</b>	AS	T					'S				,	A F			•
	MIN	REB A		<b>TO</b>	BL	PTS			<b>AS</b>	3 (	STL	TO	BLK	PI	' <b>s</b> 7	FG	FGA	FT	FT	<b>A F</b> 9	EB	AST	PTS
Delle Donne	<b>MIN</b> 38	16 7 7	ST S1	<b>TO</b> 1 4 3 6 3 4	BL	<b>PTS</b> 36 30 26	32.2	7.2 2.3 2.4	2. 4. 2.	3 ( 4 1	<b>STL</b>	<b>TO</b>	<b>BLK</b>	<b>РТ</b>	<b>'S</b> 7 9	<b>FG</b> 14	<b>FGA</b> 27 24 16C	<b>FT</b>	<b>FT</b> 1	<b>A F</b> 9	16T 9 7C	<b>AST</b> 7C	PTS 45 43 26C
Delle Donne Toliver	<b>MIN</b> 38 38	REB A 16 7 7 13	ST ST 51 4 9 3 4 3	<b>TO</b> 1 4 3 6 3 4	<b>BL</b> 5	<b>PTS</b> 36 30	32.2 33.0	7.2 2.3 2.4 6.4	2. 4. 2.	3 ( 4 1 1 1 6 1	<b>STL</b> 0.90 .21 .34 .25	<b>TO</b> 0.9 2.2	<b>BLK</b> 1.38 0.03	20. 13.	? <b>S</b> 7 9 3	FG 14 15 8C 10C	<b>FGA</b> 27 24 16C 13C	<b>FT</b> 19	FT 1 1 C 1	<b>A</b> F 9 4 8C 0	16T 9	7C 10 5C 5	PTS 45 43 26C 25C
Delle Donne Toliver Atkins	MIN 38 38 30 36 37	REB A 16 7 7 13	. <b>ST ST</b> 7 4 9 3 5 3	T TO 4 4 8 6 8 4 3 3 5	<b>BL</b> 5 1 2	<b>PTS</b> 36 30 26	32.2 33.0 22.5	7.2 2.3 2.4	2. 4. 2.	3 ( 4 1 1 1 6 1	<b>STL</b> 0.90 .21	TO 0.9 2.2 1.3	BLK 1.38 0.03 0.34	20. 13.	? <b>S</b> 7 9 3 2	<b>FG</b> 14 15 8C	27 24 16C 13C 18C	<b>FT</b> 19 14	FT 1 1 C 1	<b>A F</b> 9 4 8C	16T 9 7C	7C 10 5C	PTS 45 43 26C 25C 18
Delle Donne Toliver Atkins Sanders Cloud Currie	MIN 38 38 30 36 37 28	REB A  16 7 7 13 7 8	ST ST 51 4 9 5 4 3 10 3 3 2	T TO 4 4 6 8 6 4 3 5 5 5	<b>BL</b> 5 1 2 4 1 2	<b>PTS</b> 36 30 26 25	32.2 33.0 22.5 24.5	7.2 2.3 2.4 6.4 3.2 3.0	AS 2. 4. 2. 1. 4. 0.	3 (4 1 1 1 6 1 6 (8 (6 (6 (6 (6 (6 (6 (6 (6 (6 (6 (6 (6 (6	STL ).90 21 34 25 ).78	TO 0.9 2.2 1.3 1.1 1.7	BLK 1.38 0.03 0.34 1.11 0.15 0.19	20. 13. 11. 10. 8.	7 9 3 2 6 6	FG 14 15 8C 10C 8C	FGA 27 24 16C 13C 18C 20	FT 19 14 7	FT 1 C 1 T 1	A F 9 4 8C 0 7C 8	7C 13C 8 12	7C 10 5C 5 11	PTS 45 43 26C 25C 18 31
Delle Donne Toliver Atkins Sanders Cloud	MIN 38 38 30 36 37 28 35	REB A  16 7 7 13 7 8 12	ST ST 51 4 9 5 4 3 10 3 3 2 3 3 2	TO 4 4 6 8 4 3 5 5 4 4	<b>BL</b> 5 1 2 4 1	PTS 36 30 26 25 17 24 17	32.2 33.0 22.5 24.5 26.5	7.2 2.3 2.4 6.4 3.2 3.0 3.5	AS 2. 4. 2. 1. 4. 0. 0.	3 (4 1 1 1 6 1 6 (8 0 8 0 8	STL ).90 21 34 25 ).78 ).38 ).50	TO 0.9 2.2 1.3 1.1 1.7 1.2	BLK 1.38 0.03 0.34 1.11 0.15 0.19 0.38	20. 13. 11. 10. 8. 6.	9 3 2 6 6 3	FG 14 15 8C 10C 8C	FGA 27 24 16C 13C 18C 20 14C	FT 19 14 7 10 5 16	FT 1 1 T 1	A F 9 4 8C 0 7C 8	7C 13C 8 12 12C	7C 10 5C 5	PTS 45 43 26C 25C 18 31 17T
Delle Donne Toliver Atkins Sanders Cloud Currie	MIN 38 38 30 36 37 28 35 22	REB A  16 7 7 13 7 8 12 10	ST ST 51 7 4 9 5 4 3 10 3 2 3 3 3 3 3	TO 4 4 6 6 3 4 3 5 5 4 4 3 3	<b>BL</b> 5 1 2 4 1 2	PTS 36 30 26 25 17 24 17 18	32.2 33.0 22.5 24.5 26.5 15.9 16.6 14.4	7.2 2.3 2.4 6.4 3.2 3.0 3.5 2.8	AS 2. 4. 2. 1. 4. 0. 0. 0. 0.	3 (4 1 1 1 6 1 6 (8 0 8 0 8	STL ).90 21 34 25 ).78	TO 0.9 2.2 1.3 1.1 1.7 1.2 1.1	BLK 1.38 0.03 0.34 1.11 0.15 0.19	20. 13. 11. 10. 8.	9 3 2 6 6 3	FG 14 15 8C 10C 8C	FGA 27 24 16C 13C 18C 20	FT 19 14 7 10 5	FT 1 C 1 T 1	A F 9 4 8C 0 7C 8	7C 13C 8 12	7C 10 5C 5 11	PTS 45 43 26C 25C 18 31
Delle Donne Toliver Atkins Sanders Cloud Currie Hawkins Powers (TOT) Powers (WAS)	MIN 38 38 30 36 37 28 35 22 20	REB A  16 7 7 13 7 8 12 10 10	ST ST 7 4 9 5 4 3 10 3 3 3 3 3 3 3 3 3 3 3 3 3 3 3 3 3	TO 4 4 6 6 8 4 8 5 5 5 4 4 8 3 3 3 3 3 3 3 3 3 3 3 3 3 3 3 3 3	<b>BL</b> 5 1 2 4 1 2 3 2 2	PTS 36 30 26 25 17 24 17 18 10	32.2 33.0 22.5 24.5 26.5 15.9 16.6 14.4 12.7	7.2 2.3 2.4 6.4 3.2 3.0 3.5 2.8	AS 2. 4. 2. 1. 4. 0. 0. 0. 0. 0. 0.	3 (4 1 1 1 6 1 6 6 6 8 6 9 (9 9 6 9 6 6 6 6 6 6 6 6 6 6 6 6 6	STL ).90 21 34 25 ).78 ).38 ).50 ).54 ).67	TO 0.9 2.2 1.3 1.1 1.7 1.2 1.1 1.3 0.8	BLK 1.38 0.03 0.34 1.11 0.15 0.19 0.38 0.25 0.44	20. 13. 11. 10. 8. 6. 6.	7 9 3 2 6 6 3 2 1	FG 14 15 8C 10C 8C 11 7T 7	FGA 27 24 16C 13C 18C 20 14C 19	FT 19 14 7 10 5 16 7 10	FT 1 1 1 1 1 1 1 1 1 1 1 1 1 1 1 1 1 1 1	A F 9 4 8C 0 7C 8 8	16T 9 7C 13C 8 12 12C	7C 10 5C 5 11 7 3C 4	PTS 45 43 26C 25C 18 31 17T 23
Delle Donne Toliver Atkins Sanders Cloud Currie Hawkins Powers (TOT) Powers (WAS) Ruffin-Pratt	MIN 38 38 30 36 37 28 35 22 20 33	REB A  16  7  7  13  7  8  12  10  10  5	ST ST 7 4 9 5 4 3 10 3 3 3 3 3 3 6 6 3 3	TO 1 4 4 8 6 8 4 3 3 5 5 5 4 4 3 3 3 2 4	<b>BL</b> 5 1 2 4 1 2 3 2 1	PTS 36 30 26 25 17 24 17 18 10 16	32.2 33.0 22.5 24.5 26.5 15.9 16.6 14.4 12.7 18.1	7.2 2.3 2.4 6.4 3.2 3.0 3.5 2.8 3.2	AS 2. 4. 2. 1. 4. 0. 0. 0. 0. 0. 1.	3 (4 11 11 6 11 6 11 6 11 6 11 6 11 6 11	STL ).90 .21 .34 .25 ).78 ).38 ).50 ).54 ).55	TO 0.9 2.2 1.3 1.1 1.7 1.2 1.1	BLK 1.38 0.03 0.34 1.11 0.15 0.19 0.38 0.25 0.44 0.18	PT 20. 13. 11. 10. 8. 6. 6. 6. 5.	7 9 3 2 6 6 3 2 1 5	FG 14 15 8C 10C 8C 11 7T 7	FGA 27 24 16C 13C 18C 20 14C 19	FT 19 14 7 10 5 16 7 10 9	FT 1 1 1 1 1 1 1 1 1 1 1 1 1 1 1 1 1 1 1	<b>A</b> F 9 4 8 C 0 7 C 8 8 2 2 3	16T 9 7C 13C 8 12 12C 10T 12	7C 10 5C 5 11 7 3C 4	PTS 45 43 26C 25C 18 31 17T 23
Delle Donne Toliver Atkins Sanders Cloud Currie Hawkins Powers (TOT) Powers (WAS) Ruffin-Pratt Hines-Allen	MIN 38 38 30 36 37 28 35 22 20 33 34	REB A 16 7 7 13 7 8 12 10 10 5 13	ST ST 7 4 9 5 4 3 10 3 3 3 3 3 3 3 3 3 3 3 3 3 3 3 3 3	TO 4 4 8 6 8 4 3 3 5 5 2 4 3 3 3 2 4 2 2	<b>BL</b> 5 1 2 4 1 2 3 2 1 2	PTS 36 30 26 25 17 24 17 18 10 16 15	32.2 33.0 22.5 24.5 26.5 15.9 16.6 14.4 12.7 18.1 10.5	7.2 2.3 2.4 6.4 3.2 3.0 3.5 2.8 3.2 2.0	AS 2. 4. 2. 1. 4. 0. 0. 0. 0. 0. 0. 0. 0. 0. 0. 0. 0. 0.	3 (4 1 1 1 6 1 6 (6 8 0 9 9 0 0 5 0 0 4 0 0 0 0 0 0 0 0 0 0 0 0 0 0	STL ).90 .21 .34 .25 ).78 ).38 ).50 ).54 ).67 ).58 ).38	TO 0.9 2.2 1.3 1.1 1.7 1.2 1.1 1.3 0.8 0.8	BLK 1.38 0.03 0.34 1.11 0.15 0.19 0.38 0.25 0.44 0.18	20. 13. 11. 10. 8. 6. 6.	7 9 3 2 2 6 6 3 2 2 1 5 8	FG 14 15 8C 10C 8C 11 7T 7	FGA 27 24 16C 13C 18C 20 14C 19	FT 19 14 7 10 5 16 7 10 9 4	FT 1 1 T 1 C	<b>A</b> F 9 4 8C 0 7C 8 8 2 3 6C	16T 9 7C 13C 8 12 12C 10T	7C 10 5C 5 11 7 3C 4	PTS 45 43 26C 25C 18 31 17T 23 20 15C
Delle Donne Toliver Atkins Sanders Cloud Currie Hawkins Powers (TOT) Powers (WAS) Ruffin-Pratt Hines-Allen Walker-Kimbrough	MIN 38 38 30 36 37 28 35 22 20 33 34 21	REB A 16 7 7 13 7 8 12 10 10 5 13 3	ST ST 7 4 9 5 4 3 1 1 0 3 3 2 3 3 3 3 3 3 3 3 3 3 3 3 3 3 3 3	TO 4 4 6 8 4 8 3 5 5 2 4 8 3 3 8 2 2 3 3 4 2 2 3	<b>BL</b> 5 1 2 4 1 2 3 2 2 1 2 1	PTS 36 30 26 25 17 24 17 18 10 16 15 12	32.2 33.0 22.5 24.5 26.5 15.9 16.6 14.4 12.7 18.1 10.5 8.8	7.2 2.3 2.4 6.4 3.2 3.0 3.5 2.8 3.2 2.0 0.8	AS 2. 4. 2. 1. 1. 4. 0. 0. 0. 0. 0. 1. 0. 0. 0. 0. 0. 0. 0. 0. 0. 0. 0. 0. 0.	3	STL ).90 21 34 25 ).78 ).38 ).50 ).54 ).67 ).58 ).38	TO 0.9 2.2 1.3 1.1 1.7 1.2 1.1 1.3 0.8 0.8	BLK 1.38 0.03 0.34 1.11 0.15 0.19 0.38 0.25 0.44 0.18 0.17	20. 13. 11. 10. 8. 6. 6. 6.	7 9 3 2 2 6 6 3 2 1 5 8 5 5	FG 14 15 8C 10C 8C 11 7T 7 8 7C 7	FGA 27 24 16C 13C 18C 20 14C 19 14 10C 12	FT 19 144 7 100 5 166 7 100 9 4 7	FT 1 1 T 1 T C	<b>A</b> F 9 4 8 C 0 7 C 8 8 2 2 3 6 C 8	7 1 1 2 1 3 C 5	7C 10 5C 5 11 7 3C 4 6T 3C 3C	PTS 45 43 26C 25C 18 31 17T 23 20 15C 16
Delle Donne Toliver Atkins Sanders Cloud Currie Hawkins Powers (TOT) Powers (WAS) Ruffin-Pratt Hines-Allen	MIN 38 38 30 36 37 28 35 22 20 33 34 21 20	REB A  16  7  13  7  8  12  10  10  5  13  3  2	ST ST 7 4 9 3 5 4 3 3 4 3 3 3 3 3 3 3 3 3 3 3 3 3 3	T TO 4 4 6 8 4 3 8 5 5 4 4 8 3 3 3 4 4 2 2 3 3 3	<b>BL</b> 5 1 2 4 1 2 3 2 1 2	PTS 36 30 26 25 17 24 17 18 10 16 15 12 11	32.2 33.0 22.5 24.5 26.5 15.9 16.6 14.4 12.7 18.1 10.5 8.8 9.0	7.2 2.3 2.4 6.4 3.2 3.0 3.5 2.8 3.2 2.0 0.8	AS 2. 4. 2. 1. 4. 0. 0. 0. 0. 0. 0.	3 (1) (1) (1) (1) (1) (1) (1) (1) (1) (1)	STL ).90 .21 .34 .25 ).78 ).38 ).50 ).54 ).67 ).58 ).38 ).37	TO 0.9 2.2 1.3 1.1 1.7 1.2 1.1 1.3 0.8 0.8 0.8	BLK 1.38 0.03 0.34 1.11 0.15 0.19 0.38 0.25 0.44 0.18 0.17 0.32	20. 13. 11. 10. 8. 6. 6. 6. 3.	7 7 9 9 3 2 2 6 6 6 3 2 1 5 8 5 0	FG 14 15 8C 10C 8C 11 7T 7	FGA 27 24 16C 13C 18C 20 14C 19 14 10C 12 22	FT 19 144 7 100 5 166 7 100 9 44 7 11	FTT 1 1 1 1 C 1 C 1 1 C 1 C 1 1 C C 1 T C T T T T	<b>A</b> F 9 4 8 C 0 7 C 8 8 2 2 3 6 C 8 5	16T 9 7C 13C 8 12 12C 10T 12 13C 5 8	7C 10 5C 5 11 7 3C 4 6T 3C 3C 8	PTS 45 43 26C 25C 18 31 17T 23 20 15C 16 26
Delle Donne Toliver Atkins Sanders Cloud Currie Hawkins Powers (TOT) Powers (WAS) Ruffin-Pratt Hines-Allen Walker-Kimbrough Hill Thomas	38 38 30 36 37 28 35 22 20 33 34 21 20 26	REB A 16 7 7 13 7 8 12 10 10 5 13 3 2 6	ST ST 9 5 4 5 5 4 10 3 3 3 3 3 6 3 3 3 2 1 1 2 1 1 1 1 1 1 1 1 1 1 1 1 1	T TO 4 4 6 8 4 3 8 5 5 4 4 8 3 3 4 4 2 3 3 3 3 3 3 3 3 3 3 3 3 3 3 3	<b>BL</b> 5 1 2 4 1 2 3 2 1 1 1 1	PTS 36 30 26 25 17 24 17 18 10 16 15 12 11 8	32.2 33.0 22.5 24.5 26.5 15.9 16.6 14.4 12.7 18.1 10.5 8.8 9.0 9.9	7.2 2.3 2.4 6.4 3.2 3.0 3.5 2.8 3.2 2.0 0.8 0.6 2.5	AS 2. 4. 4. 2. 1. 4. 0. 0. 0. 0. 0. 0. 0. 1. 0. 0. 0. 0. 0. 0. 0. 0. 0. 0. 0. 0. 0.	T 3 (1 1 1 1 1 1 1 1 1 1 1 1 1 1 1 1 1 1	STL ).90 .21 .34 .25 ).78 ).38 ).50 ).54 ).67 ).58 ).38 ).37 ).15	TO 0.9 2.2 1.3 1.1 1.7 1.2 1.1 1.3 0.8 0.8 0.8 0.8	BLK 1.38 0.03 0.34 1.11 0.15 0.19 0.38 0.25 0.44 0.18 0.17 0.32 0.08	20. 13. 11. 10. 8. 6. 6. 6. 5. 3.	7 7 9 9 3 2 2 6 6 6 3 2 1 5 8 5 0 8	FG 14 15 8C 10C 8C 11 7T 7 8 7C 7 8 7	FGA 27 24 16C 13C 18C 20 14C 19 14 10C 12 22 13	FT 19 14 7 10 5 166 7 10 9 4 7 11 6	FTT 1 1 1 1 C 1 1 C 1 1 1 C	A F 9 4 8C 0 7C 8 8 8 2 3 6C 8 5	16T 9 7C 13C 8 12 12C 10T 12 13C 5 8 20	7C 10 5C 5 11 7 3C 4 6T 3C 3C 8 4	PTS 45 43 26C 25C 18 31 17T 23 20 15C 16 26 20
Delle Donne Toliver Atkins Sanders Cloud Currie Hawkins Powers (TOT) Powers (WAS) Ruffin-Pratt Hines-Allen Walker-Kimbrough	MIN 38 38 30 36 37 28 35 22 20 33 34 21 20	REB A 16 7 7 13 7 8 12 10 10 5 13 3 2 6 40	ST ST 7 4 9 3 5 4 3 3 4 3 3 3 3 3 3 3 3 3 3 3 3 3 3	TO 14 4 6 6 8 4 4 8 5 5 5 4 4 8 8 3 2 2 4 4 2 2 3 3 3 3 2 1 3 3 3 3 3 3 3 3 3 3 3 3	<b>BL</b> 5 1 2 4 1 2 3 2 1 1 1 1	PTS 36 30 26 25 17 24 17 18 10 16 15 12 11 8	32.2 33.0 22.5 24.5 26.5 15.9 16.6 14.4 12.7 18.1 10.5 8.8 9.0	7.2 2.3 2.4 6.4 3.2 3.0 3.5 2.8 3.2 2.0 0.8	AS 2. 4. 4. 2. 1. 4. 0. 0. 0. 0. 0. 0. 0. 1. 0. 0. 0. 0. 0. 0. 0. 0. 0. 0. 0. 0. 0.	3 04 11 11 66 11 66 88 00 99 00 55 00 44 00 00 22 88 7	STL ).90 .21 .34 .25 ).78 ).38 ).50 ).54 ).67 ).58 ).38 ).37	TO 0.9 2.2 1.3 1.1 1.7 1.2 1.1 1.3 0.8 0.8 0.8	BLK 1.38 0.03 0.34 1.11 0.15 0.19 0.38 0.25 0.44 0.18 0.17 0.32	20. 13. 11. 10. 8. 6. 6. 6. 5. 3.	7 7 9 9 3 2 2 6 6 6 3 2 1 5 8 5 0 8	FG 14 15 8C 10C 8C 11 7T 7 8 7C 7	FGA 27 24 16C 13C 18C 20 14C 19 14 10C 12 22	FT 19 144 7 100 5 166 7 100 9 44 7 11	FTT 1 1 1 1 C 1 C 1 1 C 1 C 1 1 C C 1 T C T T T T	A F 9 4 8C 0 7C 8 8 8 2 3 6C 8 5	16T 9 7C 13C 8 12 12C 10T 12 13C 5 8	7C 10 5C 5 11 7 3C 4 6T 3C 3C 8	PTS 45 43 26C 25C 18 31 17T 23 20 15C 16 26



WASHINGTON MYSTICS						
Date Opponent Team/Opp	Home Road Total	High Scoring	High Rebounds	High Assists	Opponent Scoring	Atten.
May 14 SAN ANTONIO W 89- 74	1-0 0-0 1-0	Delle Donne-24	Ruffin-Pratt-9	Meesseman-5	Currie-31	6,126
May 19 @Los Angeles L 89- 99	1-0 0-1 1-1	Delle Donne-27	Tied with-4	Cloud-8	Ogwumike-23	12,127
May 21 @Seattle L 71- 81	1-0 0-2 1-2	Delle Donne-14	Ruffin-Pratt-8	Toliver-3	Lovd-26	6,088
May 24 @Chicago W 82- 67	1-0 1-2 2-2	Delle Donne-21	Ruffin-Pratt-10	Toliver-5	Pondexter-17	6,714
May 26 CHICAGO W 88- 79	2-0 1-2 3-2	Delle Donne-20	Thomas-10	Toliver-5	Quigley-17	6,438
				Ruffin-Pratt-5		-,
May 31 CONNECTICUT W 78- 76	3-0 1-2 4-2	Hill-18	Delle Donne-12	Hill-8	Stricklen-20	5,393
Jun 4 ATLANTA W 78- 72	4-0 1-2 5-2	Delle Donne-23	Delle Donne-15	Ruffin-Pratt-4	Haves-24	5,320
<u> </u>		20110 2011110 20	Delle Domie 10	Latta-4	,	0,020
Jun 6 @Dallas W101-89	4-0 2-2 6-2	Delle Donne-23	Cloud-8	Cloud-7	Diggins-Smith-23	2,085
			Thomas-8			-,
Jun 9 MINNESOTA L 73- 98	4-1 2-2 6-3	Hill-20	Tavlor-7	Cloud-2	Fowles-21	6,518
				Toliver-2		-,
				Latta-2		
Jun 11 INDIANA W 88- 70	5-1 2-2 7-3	Delle Donne-25	Thomas-14	Toliver-4	Wheeler-15	6,194
Jun 18 DALLAS L 83- 87	5-2 2-2 7-4	Hill-21	Hawkins-7	Hill-4	Johnson-27	7,285
				Cloud-4		.,
				Delle Donne-4		
Jun 23 @Minnesota L 76- 93	5-2 2-3 7-5	Hill-21	Delle Donne-8	Tied with-1	Moore-22	9,723
Jun 25 @Chicago W 97- 63	5-2 3-3 8-5	Hill-17	Thomas-12	Cloud-6	Quigley-18	5,344
Jun 27 SEATTLE W100- 70	6-2 3-3 9-5	Delle Donne-25	Thomas-12	Toliver-4	Langhorne-15	7,337
	. 2	20110 2011110 20	Ruffin-Pratt-12	Ruffin-Pratt-4		.,
Jun 29 NEW YORK W 67- 54	7-2 3-3 10-5	Latta-15	Delle Donne-9	Hill-3	Zellous-17	5,490
oun 25 NEW TORK W 07 01	, 2 0 0 10 9	Delle Donne-15	Delie Donne 3	3	zciiodo i/	0,150
Jul 2 @Los Angeles L 69- 76	7-2 3-4 10-6	Delle Donne-22	Thomas-7	Hill-3	Parker-17	9,185
our z elos Angeres i os 70	, 2 0 1 10 0	Delic Donne 22	THOMAS ,	0	Grav-17	3,100
Jul 5 @Phoenix L 80- 88	7-2 3-5 10-7	Delle Donne-15	Thomas-10	Tied with-3	Griner-30	7,440
Jul 8 @Connecticut L 92- 96		Delle Donne-28	Thomas-6	Toliver-7	J. Jones-22	6,073
<u> </u>	. 2 0 0 10 0	20110 2011110 20	Ruffin-Pratt-6	1011/11	0. 00	0,0.0
			Delle Donne-6			
Jul 14 @Indiana W 72- 58	7-2 4-6 11-8	Meesseman-15	Ruffin-Pratt-11	Meesseman-3	Januarv-15	8,007
Jul 16 @New York L 55- 85		Meesseman-19	Thomas-10	Tied with-2	Hartlev-15	10,204
Jul 19 ATLANTA W100- 96(OT		Toliver-29	Thomas-17	Cloud-8	Sykes-27	15,597
Jul 25 @San Antonio W 85- 76	,	Delle Donne-29	Thomas-13	Toliver-10	Plum-15	9,244
our ro coun imponing in to the	2 2 0 7 10 2	Delle Donne Do	211011100 20	1011/01 10	Hamby-15	5,211
Jul 30 @Atlanta W 77- 70	8-2 6-7 14-9	Meesseman-30	Thomas-15	Thomas-3	Williams-18	4,185
our of distance in the following	2 2 3 7 21 2	iicebbeiliali oo	211011111111111111111111111111111111111	Toliver-3	WIIII I	1,150
				Ruffin-Pratt-3		
Aug 4 @San Antonio L 74- 76	8-2 6-8 14-1	0 Toliver-18	Thomas-20	Toliver-6	Harrison-20	4,955
ind i com imponito i / i / c	02 00 11 1	0 1011/01 10	211011100 20	Meesseman-6		1,500
Aug 6 PHOENIX W 85-80	9-2 6-8 15-1	0 Toliver-20	Thomas-16	Ruffin-Pratt-3	Taurasi-16	7,414
Aug C INCENTA W CO CO	32 00 101	0 1011701 20	111011100 10	Latta-3	IddIdDI IO	,,,,,,,
				Hightower-3		
Aug 12 INDIANA W100- 80	10-2 6-8 16-1	0 Thomas-20	Thomas-14	Meesseman-7	Dupree-26	7,337
Aug 16 LOS ANGELES L 62- 95		1 Meesseman-20	Meesseman-7	Latta-3	Parker-21	7,279
Aug 10 LOS ANGELES L 02- 95	10-5 0-0 10-1	I Neesseman-20	neesseman-/	Meesseman-3	rdikel-21	1,213
Aug 18 PHOENIX L 79- 89	10-4 6-8 16-1	2 Toliver-21	Thomas-8	Toliver-4	Taurasi-25	7,208
Aug 10 FROENIA 1 /5- 05	10-1-0-0	z idilvel-zi	Meesseman-8	1011/61-4	IddIdSI-25	7,200
Aug 20 @Indiana W 87- 82	10-4 7-8 17-1	2 Meesseman-21	Thomas-11	Ruffin-Pratt-4	Coleman-20	7,593
Aug 25 @New York L 66- 74		3 Thomas-17	Thomas-9	Delle Donne-4	Prince-20	9,340
Aug 20 GHEW TOTA 1 00- /1	10 1 1 1	5 111511148-17	1110111020-5	Delle Donne-4	Charles-20	5,540
Aug 26 DALLAS L 78- 83	10-5 7-9 17-1	4 Delle Donne-29	Delle Donne-11	Toliver-5	Diggins-Smith-20	8,656
Aug 29 CONNECTICUT L 76-86		5 Delle Donne-24	Delle Donne-16	Toliver-6	A. Thomas-26	10,953
Sep 1 SEATTLE W110-106(OT)		5 Delle Donne-24 5 Delle Donne-37	Thomas-12	Toliver-8	Clark-20	11,567
Sep 3 @Minnesota L 72-86	,	6 Toliver-20	Thomas-12 Thomas-14	Toliver-3	Moore-26	10,321
<u>5-p 5</u> Griffine 2004	11-0 /-IO IO-I	0 1011/61-50	111011103-14	1011/61-2	HOULE-20	10,321



			-1	IELI	) G(	DALS-	-3-	POINT	FG	-FR	REE TI	HROWS -	R	EBOUN	IDS								
PLAYER	G GS	MIN	F	a 1	FGA	PCT	FG	FGA	PCT	FT	FTA	PCT	OFF	DEF	TOT	AST	PF	DQ	STL	TO	BLK	PTS	AVG
Delle Donne	25 25	758	159	)	322	.494	33	85	.388	142	149	.953	39	130	169	41	49	õ	21	38	36	493	19.7
Meesseman	23 21	653	135	5 3	280	.482	14	44	.318	40	46	.870	40	92	132	64	71	1	22	40	35	324	14.1
Hill	18 16	462	69	) :	191	.361	27	89	.303	75	80	.938	5	29	34	47	30	0	16	26	1	240	13.3
Toliver	34 34	989	138	3	339	.407	76	225	.338	52	60	.867	11	56	67	115	65	0	23	62	8	404	11.9
Latta	34 1	579	87	7 :	249	.349	44	134	.328	54	62	.871	7	21	28	58	41	0	15	30	1	272	8.0
Ruffin-Pratt	34 34	827	84	1 :	249	.337	0	4	.000	79	107	.738	52	128	180	79	99	1	33	50	17	247	7.3
Thomas	34 36	888	98	3 :	180	.544	0	0		41	68	.603	111	217	328	33	96	0	17	48	38	237	7.0
Hawkins	33 1	547	88	3 :	187	.471	12	46	.261	41	43	.953	43	95	138	11	78	0	18	25	8	229	6.9
Hightower	11 6	145	2:	L	58	.362	3	15	.200	7	8	.875	4	10	14	12	8	0	8	4	0	52	4.7
Cloud	24 6	448	37	7 :	118	.314	12	51	.235	20	27	.741	7	52	59	69	39	1	17	23	3	106	4.4
Walker-Kimbrough	27 8	336	36	5	97	.371	11	33	.333	35	41	.854	7	23	30	12	26	0	15	17	4	118	4.4
Peters (TOT)	4 6	42	. 3	3	9	.333	3	6	.500	0	0		0	3	3	1	6	0	0	4	0	9	2.3
Peters (WAS)	2 6	8 (	(	)	1	.000	0	1	.000	0	0		0	1	1	0	2	0	0	1	0	0	0.0
Taylor	24 6	160	13	3	40	.325	0	2	.000	19	26	.731	18	26	44	9	20	0	7	11	2	45	1.9
Simms	10 6	50	2	2	12	.167	0	3	.000	8	10	.800	5	6	11	6	1	0	2	3	2	12	1.2
MYSTICS	34 -	6850	967	7 2	323	.416	232	732	.317	613	727	.843	349	886	1235	556	625	3	214	412	155	2779	81.7
OPPONENTS	34 -	6850	1023	3 2	367	.432	215	589	.365	493	624	.790	319	854	1173	632	664	4	198	413	117	2754	81.0
		SINGL	E CM	VE II.	TCUG	-			Δ.	/EDACE	DED	GAME -			,	ADEED	итси	c /r	_CET	т_т:	TEN TL	HIS SEA	vcon)
PLAYER	MIN		ST ST			PTS	MIN	REE			STL	TO	BLK	PT		FG.	FGA	c (د FT			REB II	AST AST	PTS
Delle Donne	41	16	4 4		5	37	30.3	6.8			312	1.5	1.44			14	27	19		.9	160	6	45
Meesseman	40	10	7		5	30	28.4	5.7			9.96	1.7	1.52			14C	22C	6		9	13	7C	30C
Hill	35	5	8 3		1	21	25.6	1.9			3.89	1.4	0.06			8C	22T	11	-	15	8	8C	26
Toliver	37	_	10		2	29	29.1	2.6		-	0.68	1.8	0.24		_	15	24	14		4	9	10T	43
Latta	29	3	4		1	18	17.0	0.8			3.44	0.9	0.03			11	19	11		1	7	14	27
Ruffin-Pratt	38	12	6 4	_	2	18	24.3	5.3			9.97	1.5	0.50			8T	14C	9		.3	, 12C	6T	20
Thomas	38	20	3 2		4	20	26.1	9.6			.50	1.4	1.12			7T	13	6		LØC	20C	4	20C
Hawkins	32	11	2 4		1	15	16.6	4.2			.55	0.8	0.24	6.	9	7T	13C	7		8C	11C	2T	17
Hightower	24	2	3 2	2 2	0	10	13.2	1.3	1.	1 6	73	0.4	0.00	4.	7	9	18	7		7	10	8	23
Cloud	29	8	8 2	2 5	1	12	18.6	2.5	2.	9 6	71	1.0	0.13	4.	4	6	12T	5		6	80	11	18
Walker-Kimbrough	20	5	1 2	2 3	2	16	12.5	1.1	0.	4 6	.56	0.6	0.15	4.	4	7C	12C	7	С	80	5C	10	16C
	26	_												_	_								
Peters (TOT)	25	2	1 6		0	9	10.6	0.8	0.	3 6	0.00	1.0	0.00	2.	3	6	11	5		8	6	4	19
Peters (TOT) Peters (WAS)		_		2	_	9 0	10.6 4.1	0.8			0.00 0.00	1.0 0.5	0.00			6	11	5		8	6	4	19
` '	25	2	1 (	2	0	_			0.	0 0				0.	0	6 4	11 10C	5		7	6 7C	2	19 10T
Peters (WAS)	25 6	2	1 (	) 2 ) 1 L 3	0	0	4.1	0.5	0.	0 6	0.00	0.5	0.00	0. 1.	0 9			_					
Peters (WAS) Taylor	25 6 21	2 1 7 4	1 0 0	) 2 ) 1 l 3 l 1	0 0 1	0 10 4	4.1 6.7	0.5 1.8	0. 3 0. 0.	0 6 4 6 6 6	0.00	0.5 0.5	0.00 0.08	0. 1. 1.	0 9 2	4	10C	5	C	7	7C	2	10T



Date Opponent	Team/Opp	Home Roa	d motal	High Scoring	High Rebounds	High Assists	Opponent Scoring	Atten.
May 14 NEW YORK	L 76- 87		0 -1	Hill-20	Hill-8	Cloud-4	T. Charles-24	11,579
May 18 DALLAS	L 77- 87	0-2 0-0		Hill-20	Cloud-7	Hartley-5	0. Sims-22	5,618
May 10 DALLAS	ц //- о/	0-2 0-0	0-2	1111-20	Meesseman-7	narciey-3	O. 31ms-22	3,010
May 20 LOS ANGELES	L 67- 97	0-3 0-0	0-3	Meesseman-13	Meesseman-11	Hartley-7	K. Toliver-19	7,807
May 21 @Connecticut	W 84- 76	0-3 1-0	1-3	Hill-24	Hartley-6	Hill-7	A. Thomas-18	6,022
May 26 @Seattle	W 84- 82	0-3 2-0	2-3	Meesseman-19	Meesseman-13	Ruffin-Pratt-6	B. Stewart-25	5,239
May 29 @Phoenix	L 77- 93	0-3 2-3	2-4	Dolson-14	Dolson-6 Hill-6	Cloud-3	D. Taurasi-28	9,228
June 1 CHICAGO	L 78- 86	0-4 2-3	2-5	Dolson-14	Vaughn-7	Ruffin-Pratt-6	E. Delle Donne-18	5,649
June 3 @Chicago	L 72- 98	0-4 2-2	2 2-6	Meesseman-13	Meesseman-5	Cloud-4	E. Delle Donne-18	5,489
June 5 @Atlanta	W 86- 79	0-4 3-2	3-6	Hill-17	Dolson-12	4 tied-3	A. McCoughtry-28	3,611
June 8 @Dallas	W 87- 79	0-4 4-2	2 4-6	Meesseman-23	Meesseman-12	3 tied-3	A. Powers-17	4,177
June 11 MINNESOTA	L 76- 83	0-5 4-2	2 4-7	Meesseman-19	Meesseman-7	Hill-6	S. Augustus-21	7,751
June 14 @Connecticut	W 109- 106	0-5 5-2	2 5-7	Meesseman-23	Vaughn-7	Cloud-6	A. Bentley-31	4,442
June 18 ATLANTA	W 95- 65	1-5 5-2	2 6-7	Hill-15	Vaughn-8	Dolson-4	T. Hayes-12	6,977
June 22 INDIANA	W 76- 62	2-5 5-2	2 7-7	Hill-16	Cloud-6	Meesseman-3	L. Kizer-18	4,430
						Ruffin-Pratt-3		
June 24 PHOENIX	L 79-91	2-6 5-2	2 7-8	Hill-18 Cloud-18	Dolson-7	Cloud-5	D. Taurasi-27	5,136
June 26 MINNESOTA	W 87- 63	3-6 5-2	8-8	Meesseman-20	Dolson-7	Hill-5	R. Montgomery-15	6,322
June 29 SAN ANTONIO	W 84- 67	4-6 5-2	9-8	Meesseman-14	Dolson-7	Ruffin-Pratt-5	K. Alexander-12	6,314
				Ruffin-Pratt-14				
July 1 @Chicago	L 84- 86	4-6 5-3	3 9-9	Hill-25	Ruffin-Pratt-8	Meesseman-5	E. Delle Donne-28	5,320
July 6 @San Antonio	L 70- 77	4-6 5-4	9-10	Hill-14	Dolson-7	Ruffin-Pratt-4	M. Currie-20	3,701
July 10 @LA	L 82- 93	4-6 5-5	9-11	Meesseman-24	Meesseman-7	Meesseman-6	C. Parker-26	19,076
July 13 @Phoenix	L 74- 78	4-6 5-6	9-12	Meesseman-22	Copper-7	5 tied-3	B. Griner-22	10,628
July 15 @Seattle	L 51- 80	4-6 5-	7 9-13	Meesseman-16	Meesseman-10	Hill-5	J. Loyd-26	9,686
July 20 NEW YORK	L 81- 88	4-7 5-	7 9-14	Meesseman-20	Dolson-6	Latta-6	R. Allen-19	12,778
_					Vaughn-6	Cloud-6		
July 22 LA	L 75- 95	4-8 5-	7 9-15	Meesseman-16	Copper-5	Ruffin-Pratt-4	N. Ogwumike-24	5,455
						Latta-4		
Aug. 27 @Indiana	W 92- 69	4-8 6-7	7 10-15	Hill-18	Ruffin-Pratt-7	Cloud-5	3 tied-12	8,081
Aug. 28 SAN ANTONIO	L 74- 85	4-9 6-7	7 10-16	Hill-26	Ruffin-Pratt-8	Cloud-5	3 tied-16	5,509
Sep. 2 @Minnesota	L 69- 75	4-9 6-8	3 10-17	Hill-15	Cloud-6	Cloud-7	M. Moore-27	7,523
Sep. 4 @Dallas	W 88- 83	4-9 7-8	3 11-17	Hill-25	Vaughn-6	Ruffin-Pratt-4	S. Diggins-25	5,162
					Ruffin-Pratt-6			
Sep. 7 CHICAGO	W 118- 81	5-9 7-8	3 12-17	Hill-21	Meesseman-8	Cloud-7	C. Vandersloot-17	5,373
Sep. 9 SEATTLE	L 76- 81	5-10 7-8	3 12-18	Meesseman-15	Dolson-8	Cloud-5	S. Bird-17	5,564
							B. Stewart-17	
Sep. 11 INDIANA	L 73- 80	5-11 7-8	3 12-19	Meesseman-19	Ruffin-Pratt-5	Cloud-8	E. Wheeler-17	6,542
					Vaughn-5		L. Kizer-17	
Sep. 13 @New York	W 75- 62	5-11 8-8	3 13-19	Dolson-23	Meesseman-7	Cloud-4	T. Charles-22	8,345
					Dolson-7	Dolson-4		
Sep. 15 @Atlanta	L 91- 94	5-11 8-9	13-20	Meesseman-20	Meesseman-10	Cloud-7	A. McCoughtry-31	4,404
				Hill-20				
Sep. 18 CONNECTICUT	L 78- 87	5-12 8-9	13-21	Meesseman-18	Copper-7	Ruffin-Pratt-4	J. Jones-21	8,991
				Dolson-18		Meesseman-4		

Team Averages	PRINT PAGE	

												TRADIT	TIONAL A	ADVANCED
Overall	.G	MPG	PPG	OREB	DREB	RPG	APG	SPG	BPG	EG%	3P%	ET%	.TO	PE
Mystics	34	40.9	80.7	8.2	24.5	32.7	17.4	6.3	3.2	42.3	35.8	80.0	12.7	19.7
Opponents	34	40.9	82.2	9.7	25.5	35.2	18.6	6.3	4.1	44.3	34.2	79.7	12.9	20.3

#### **Player Averages**

PLAYER	Ģ	GS	MPG	PPG	OREB	DREB	RPG	APG	SPG	BPG	FG%	3P%	FT%	ΤΩ	PE
Tayler Hill	32	32	29.3	15.4	0.4	2.2	2.6	2.9	1.1	0.1	34.8	35.1	82.9	1.3	2.1
Emma Meesseman	34	34	29.3	15.2	2.0	3.6	5.6	2.3	1.2	0.7	53.3	44.8	80.0	1.3	2.6
Stefanie Dolson	34	31	22.5	9.3	1.4	3.3	4.7	1.1	0.4	0.9	48.2	30.0	84.3	1.1	2.6
Ivory Latta	22	2	20.8	8.3	0.4	1.3	1.7	1.9	0.4	0.0	33.1	30.5	90.9	1.4	1.5
Tierra Ruffin-Pratt	32	31	24.4	7.3	1.1	3.4	4.5	2.6	1.0	0.3	36.9	32.0	74.7	1.5	2.5
LaToya Sanders	4	0	17.3	7.3	1.0	2.0	3.0	0.3	8.0	2.5	50.0	0.0	84.6	0.8	3.0
Bria Hartley	24	5	16.9	6.5	0.4	1.6	2.0	2.3	0.4	0.0	37.6	36.2	80.0	1.5	1.8
Kia Vaughn	34	4	19.8	6.3	1.2	3.1	4.3	0.6	0.6	0.5	50.3	0.0	75.0	0.9	1.4
Kahleah Copper	30	3	16.2	6.2	0.4	2.6	3.1	0.8	0.5	0.1	41.7	46.7	68.3	1.1	1.8
Leilani Mitchell	10	0	16.1	5.9	0.3	1.4	1.7	1.9	0.1	0.0	43.5	35.5	80.0	1.3	1.7
Natasha Cloud	31	28	24.3	5.7	0.2	2.9	3.0	3.8	8.0	0.1	34.8	33.8	75.4	1.4	2.1
Ally Malott	23	0	7.8	2.1	0.3	0.9	1.1	0.4	0.3	0.1	30.6	31.3	81.8	0.5	0.6

#### **Team Totals**

												TRADITIO	ONAL A	DVANCED
Overall	.G	MIN	PTS	OREB	DREB	REB	AST	STL	BLK	FGM-A	зрм-а	FTM-A	IO	PF
Mystics	34	1,390	2,745	279	834	1,113	593	213	110	955 - 2,257	240 - 670	595 - 744	433	669
Opponents	34	1,390	2,795	331	867	1,198	634	213	141	1,022 - 2,307	184 - 538	567 - 711	438	691

#### **Player Totals**

PLAYER	<u>G</u>	GS	MIN	PTS	OREB	DREB	REB	AST	STL	BLK	FGM-A	3PM-A	ETM-A	TO	PE
Emma Meesseman	34	34	996	518	67	124	191	77	41	25	210 - 394	30 - 67	68 - 85	44	88
Tayler Hill	32	32	937	493	13	71	84	93	35	4	139 - 399	60 - 171	155 - 187	40	66
Stefanie Dolson	34	31	765	317	48	111	159	38	13	32	119 - 247	9 - 30	70 - 83	39	88
Tierra Ruffin-Pratt	32	31	781	233	36	108	144	84	32	8	73 - 198	16 - 50	71 - 95	49	79
Kia Vaughn	34	4	672	215	41	106	147	21	20	18	97 - 193	0 - 0	21 - 28	32	49
Kahleah Copper	30	3	487	187	13	79	92	23	15	2	65 - 156	14 - 30	43 - 63	33	54
Ivory Latta	22	2	458	182	9	28	37	42	8	1	55 - 166	32 - 105	40 - 44	31	34
Natasha Cloud	31	28	753	178	5	89	94	118	24	3	56 - 161	23 - 68	43 - 57	43	65
Bria Hartley	24	5	406	157	9	38	47	54	10	0	50 - 133	21 - 58	36 - 45	35	44
Leilani Mitchell	10	0	161	59	3	14	17	19	1	0	20 - 46	11 - 31	8 - 10	13	17
Ally Malott	23	0	179	49	6	20	26	10	6	3	15 - 49	10 - 32	9 - 11	12	13
LaToya Sanders	4	0	69	29	4	8	12	1	3	10	9 - 18	0 - 0	11 - 13	3	12

WASHINGTON MYSTICS

#TOGETHERDC 9

PRINT PAGE



WASHINGTON MYSTICS								
Date Opponent	Team/Opp		ad Total	High Scoring	High Rebounds	High Assists		Atten.
Jun 5 @Connecticut			-0 1-0	Dolson-18	Dolson-12	Latta-5	Bentley-17	5,846
Jun 6 NEW YORK	W 67- 62		-0 2-0	Meesseman-16	Meesseman-9	Lawson-4	Charles-18	7,400
Jun 12 ATLANTA	L 61- 64		-0 2-1	Meesseman-21	Meesseman-9	Lawson-5	McCoughtry-21	7,248
Jun 14 @New York	W 74- 59	1–1 2	-0 3-1	Latta-20	Herrington-7	Tied with-3	Swords-12 Carson-12	7,629
Jun 19 TULSA	L 82- 86	1-2 2	-0 3-2	Meesseman-24	Meesseman-10	Lawson-6	Pierson-24	7,099
Jun 20 @Indiana	W 87- 75	1-2 3	-0 4-2	Latta-24	Lawson-9	Lawson-7	Kizer-14	7,627
							January-14	
Jun 23 LOS ANGELES	W 84- 80	2–2 3	-0 5-2	Meesseman-20 Ruffin-Pratt-20	Dolson-7	Lawson-8	Lavender-18	7,400
Jun 26 @Atlanta	L 69- 72	2-2 3	-1 5-3	Latta-18	Meesseman-7	Ruffin-Pratt-4	McCoughtry-18	5,861
						Lawson-4	, ,	
						Dolson-4		
Jun 28 CHICAGO	W 86- 71	3-2 3-	-1 6-3	Meesseman-20	Dolson-10	Lawson-5	Delle Donne-26	7,400
						Latta-5		,
						Dolson-5		
Jul 2 @Indiana	L 50- 73	3-2 3	-2 6-4	Ruffin-Pratt-12	Meesseman-9	Latta-3	Johnson-16	7,573
				Dolson-12		Lawson-3		.,
Jul 9 NEW YORK	L 76- 79(0T)	3-3 3	-2 6-5	Dolson-22	Dolson-13	Dolson-6	Charles-21	7,028
Jul 15 @Chicago	L 57- 85		-3 6-6	Dolson-15	Dolson-10	Meesseman-4	Quigley-15	16,304
C						Hartley-4	(==g, ==	,
Jul 17 INDIANA	W 68- 50	4-3 3	-3 7-6	Sanders-14	Meesseman-13	Sanders-5	Coleman-11	7,111
				Meesseman-14				.,
Jul 19 CONNECTICUT	W 89- 82	5-3 3	-3 8-6	Lawson-24	Dolson-8	Ruffin-Pratt-6	Bone-24	6,964
Jul 21 @Tulsa	W 76- 69		-3 9-6	Dolson-18	Meesseman-5	Cloud-5	Christmas-15	6,147
Jul 29 SEATTLE	W 87- 74		-3 10-6	Latta-20	Dolson-9	Meesseman-5		17,114
Jul 31 @San Antonio	W 88- 53		-3 11-6	Vaughn-15	Meesseman-11	Cloud-7	Young-Malcolm-17	4,311
Aug 2 @Chicago	L 68- 71		-4 11-7	Latta-19	Sanders-9	Cloud-8	Delle Donne-22	4,141
nag 2 Genieage	2 00 72	0 5 5	/	20110 25	Dolson-9		20110 201110 22	.,
Aug 5 SAN ANTONIO	W 66- 63	7-3 5	-4 12-7	Latta-23	Vaughn-10	Meesseman-3	Perkins-23	7,078
								5,663
Aug / @Connecticut	L /2- 8b	/-3 5	-5 12-8	meesseman-15	Sangers-8	Latta-4		
Aug 7 @Connecticut	L 72- 86	7–3 5	-5 12-8	Meesseman-15	Sanders-8	Latta-4 Cloud-4	Bentley-31	3,003
•			-5 12-8 -5 13-8			Cloud-4	•	•
Aug 9 CONNECTICUT	W 84- 73 L 62- 73	8–3 5		Dolson-21 Ruffin-Pratt-17	Cloud-7		Bone-19	7,400
•	W 84- 73	8-3 5	-5 13-8	Dolson-21		Cloud-4 Latta-5	•	•
Aug 9 CONNECTICUT	W 84- 73	8–3 5- 8–4 5-	-5 13-8	Dolson-21 Ruffin-Pratt-17	Cloud-7 Vaughn-4	Cloud-4 Latta-5	Bone-19	7,400
Aug 9 CONNECTICUT Aug 11 INDIANA Aug 16 MINNESOTA	W 84- 73 L 62- 73	8-3 5-8-4 5-9-4 5-	-5 13-8 -5 13-9	Dolson-21 Ruffin-Pratt-17 Latta-20	Cloud-7 Vaughn-4 Dolson-4	Cloud-4 Latta-5 Dolson-3	Bone-19 Catchings-20	7,400 7,236 7,400
Aug 9 CONNECTICUT Aug 11 INDIANA Aug 16 MINNESOTA Aug 19 @Minnesota	W 84- 73 L 62- 73 W 77- 69	8-3 5- 8-4 5- 9-4 5- 9-4 6-	-5 13-8 -5 13-9 -5 14-9 -5 15-9	Dolson-21 Ruffin-Pratt-17 Latta-20	Cloud-7 Vaughn-4 Dolson-4 Sanders-8	Cloud-4 Latta-5 Dolson-3 Tied with-2	Bone-19 Catchings-20 Fowles-15	7,400 7,236 7,400 9,032
Aug 9 CONNECTICUT Aug 11 INDIANA Aug 16 MINNESOTA	W 84- 73 L 62- 73 W 77- 69 W 79- 61	8-3 5- 8-4 5- 9-4 5- 9-4 6-	-5 13-8 -5 13-9 -5 14-9 -5 15-9	Dolson-21 Ruffin-Pratt-17 Latta-20 Lawson-20	Cloud-7 Vaughn-4 Dolson-4 Sanders-8 Sanders-9 Cloud-6	Cloud-4 Latta-5 Dolson-3 Tied with-2 Latta-4 Cloud-6	Bone-19 Catchings-20 Fowles-15 Fowles-13	7,400 7,236 7,400
Aug 11 INDIANA Aug 16 MINNESOTA Aug 19 @Minnesota Aug 21 @Chicago	W 84- 73 L 62- 73 W 77- 69 W 79- 61	8-3 5. 8-4 5. 9-4 6. 9-4 6.	-5 13-8 -5 13-9 -5 14-9 -5 15-9 -6 15-10	Dolson-21 Ruffin-Pratt-17 Latta-20 Lawson-20	Cloud-7 Vaughn-4 Dolson-4 Sanders-8 Sanders-9	Cloud-4 Latta-5 Dolson-3 Tied with-2 Latta-4	Bone-19 Catchings-20 Fowles-15 Fowles-13	7,400 7,236 7,400 9,032 5,861
Aug 9 CONNECTICUT Aug 11 INDIANA Aug 16 MINNESOTA Aug 19 @Minnesota	W 84- 73 L 62- 73 W 77- 69 W 79- 61 L 85- 87	8-3 5. 8-4 5. 9-4 6. 9-4 6.	-5 13-8 -5 13-9 -5 14-9 -5 15-9 -6 15-10	Dolson-21 Ruffin-Pratt-17 Latta-20 Lawson-20 Meesseman-20	Cloud-7 Vaughn-4 Dolson-4 Sanders-8 Sanders-9 Cloud-6 Meesseman-6	Cloud-4 Latta-5 Dolson-3 Tied with-2 Latta-4 Cloud-6 Ruffin-Pratt-6	Bone-19 Catchings-20 Fowles-15 Fowles-13 Delle Donne-22	7,400 7,236 7,400 9,032
Aug 11 INDIANA Aug 16 MINNESOTA Aug 19 @Minnesota Aug 21 @Chicago	W 84- 73 L 62- 73 W 77- 69 W 79- 61 L 85- 87	8-3 5. 8-4 5. 9-4 5. 9-4 6. 9-5 6.	-5 13-8 -5 13-9 -5 14-9 -5 15-9 -6 15-10 -6 15-11	Dolson-21 Ruffin-Pratt-17 Latta-20 Lawson-20 Meesseman-20	Cloud-7 Vaughn-4 Dolson-4 Sanders-8 Sanders-9 Cloud-6 Meesseman-6	Cloud-4 Latta-5 Dolson-3 Tied with-2 Latta-4 Cloud-6 Ruffin-Pratt-6 Ruffin-Pratt-4	Bone-19 Catchings-20 Fowles-15 Fowles-13 Delle Donne-22	7,400 7,236 7,400 9,032 5,861
Aug 9 CONNECTICUT Aug 11 INDIANA Aug 16 MINNESOTA Aug 19 @Minnesota Aug 21 @Chicago Aug 23 CHICAGO	W 84- 73 L 62- 73 W 77- 69 W 79- 61 L 85- 87 L 64- 66	8-3 5-3 8-4 5-9-4 6-9-4 6-9-5 6-10-5 6-10-5	-5 13-8 -5 13-9 -5 14-9 -5 15-9 -6 15-10 -6 15-11	Dolson-21 Ruffin-Pratt-17 Latta-20 Lawson-20 Meesseman-20 Lawson-19 Latta-24	Cloud-7 Vaughn-4 Dolson-4 Sanders-8 Sanders-9 Cloud-6 Meesseman-6 Meesseman-7	Cloud-4 Latta-5 Dolson-3 Tied with-2 Latta-4 Cloud-6 Ruffin-Pratt-6 Ruffin-Pratt-4 Latta-4	Bone-19 Catchings-20 Fowles-15 Fowles-13 Delle Donne-22 Delle Donne-18	7,400 7,236 7,400 9,032 5,861 7,400
Aug 10 CONNECTICUT Aug 11 INDIANA Aug 16 MINNESOTA Aug 19 @Minnesota Aug 21 @Chicago Aug 23 CHICAGO Aug 28 PHOENIX	W 84- 73 L 62- 73 W 77- 69 W 79- 61 L 85- 87 L 64- 66 W 71- 63	8-3 5-3 8-4 5-9-4 6-9-4 6-9-5 6-10-5 6-10-5	-5 13-8 -5 13-9 -5 14-9 -5 15-9 -6 15-10 -6 15-11	Dolson-21 Ruffin-Pratt-17 Latta-20 Lawson-20 Meesseman-20 Lawson-19	Cloud-7 Vaughn-4 Dolson-4 Sanders-8 Sanders-9 Cloud-6 Meesseman-6 Meesseman-7	Cloud-4 Latta-5 Dolson-3 Tied with-2 Latta-4 Cloud-6 Ruffin-Pratt-6 Ruffin-Pratt-4 Latta-4 Cloud-6	Fowles-15 Fowles-15 Fowles-13 Delle Donne-22 Delle Donne-18 Mitchell-16	7,400 7,236 7,400 9,032 5,861 7,400
Aug 10 CONNECTICUT Aug 11 INDIANA Aug 16 MINNESOTA Aug 19 @Minnesota Aug 21 @Chicago Aug 23 CHICAGO Aug 28 PHOENIX	W 84- 73 L 62- 73 W 77- 69 W 79- 61 L 85- 87 L 64- 66 W 71- 63	8-3 5-3 8-4 5-9-4 6-9-4 6-9-5 6-10-5 6-10-5	-5 13-8 -5 13-9 -5 14-9 -5 15-9 -6 15-10 -6 15-11	Dolson-21 Ruffin-Pratt-17 Latta-20 Lawson-20 Meesseman-20 Lawson-19 Latta-24	Cloud-7 Vaughn-4 Dolson-4 Sanders-8 Sanders-9 Cloud-6 Meesseman-6 Meesseman-7	Cloud-4 Latta-5 Dolson-3 Tied with-2 Latta-4 Cloud-6 Ruffin-Pratt-6 Ruffin-Pratt-4 Latta-4 Cloud-6	Fowles-15 Fowles-15 Fowles-13 Delle Donne-22 Delle Donne-18 Mitchell-16	7,400 7,236 7,400 9,032 5,861 7,400
Aug 10 CONNECTICUT Aug 11 INDIANA Aug 16 MINNESOTA Aug 19 @Minnesota Aug 21 @Chicago Aug 23 CHICAGO Aug 28 PHOENIX	W 84- 73 L 62- 73 W 77- 69 W 79- 61 L 85- 87 L 64- 66 W 71- 63	8-3 5-3 8-4 5-9-4 6-9-4 6-9-5 6-10-5 6-10-5	-5 13-8 -5 13-9 -5 15-9 -6 15-10 -6 15-11 -6 16-11 -7 16-12	Dolson-21 Ruffin-Pratt-17 Latta-20 Lawson-20 Meesseman-20 Lawson-19 Latta-24	Cloud-7 Vaughn-4 Dolson-4 Sanders-8 Sanders-9 Cloud-6 Meesseman-6 Meesseman-7	Cloud-4 Latta-5 Dolson-3 Tied with-2 Latta-4 Cloud-6 Ruffin-Pratt-6 Ruffin-Pratt-4 Latta-4 Cloud-6	Fowles-15 Fowles-15 Fowles-13 Delle Donne-22 Delle Donne-18 Mitchell-16	7,400 7,236 7,400 9,032 5,861 7,400
Aug 9 CONNECTICUT Aug 11 INDIANA  Aug 16 MINNESOTA Aug 19 @Minnesota Aug 21 @Chicago  Aug 23 CHICAGO  Aug 28 PHOENIX Aug 30 @Seattle	W 84- 73 L 62- 73 W 77- 69 W 79- 61 L 85- 87 L 64- 66 W 71- 63 L 59- 69	8-3 5.8-4 5.9-4 6.9-4 6.9-5 6.10-5 6.10-5 6.	-5 13-8 -5 13-9 -5 15-9 -6 15-10 -6 15-11 -6 16-11 -7 16-12	Dolson-21 Ruffin-Pratt-17 Latta-20 Lawson-20 Meesseman-20 Lawson-19 Latta-24 Latta-12	Cloud-7 Vaughn-4 Dolson-4 Sanders-8 Sanders-9 Cloud-6 Meesseman-6 Meesseman-7 Meesseman-6 Ruffin-Pratt-6 Meesseman-6 Dolson-6	Cloud-4 Latta-5 Dolson-3 Tied with-2 Latta-4 Cloud-6 Ruffin-Pratt-6 Ruffin-Pratt-4 Latta-4 Cloud-6 Cloud-4	Fowles-15 Fowles-13 Delle Donne-22 Delle Donne-18 Mitchell-16 Loyd-18	7,400 7,236 7,400 9,032 5,861 7,400 7,400 5,724
Aug 9 CONNECTICUT Aug 11 INDIANA  Aug 16 MINNESOTA Aug 19 @Minnesota Aug 21 @Chicago  Aug 23 CHICAGO  Aug 28 PHOENIX Aug 30 @Seattle	W 84- 73 L 62- 73 W 77- 69 W 79- 61 L 85- 87 L 64- 66 W 71- 63 L 59- 69	8-3 5. 8-4 5. 9-4 6. 9-4 6. 9-5 6. 10-5 6. 10-5 6.	-5 13-8 -5 13-9 -5 14-9 -5 15-9 -6 15-10 -6 15-11 -7 16-12 -8 16-13	Dolson-21 Ruffin-Pratt-17 Latta-20 Lawson-20 Meesseman-20 Lawson-19 Latta-24 Latta-12	Cloud-7 Vaughn-4 Dolson-4 Sanders-8 Sanders-9 Cloud-6 Meesseman-6 Meesseman-7 Meesseman-6 Ruffin-Pratt-6 Meesseman-6 Dolson-6	Cloud-4 Latta-5 Dolson-3 Tied with-2 Latta-4 Cloud-6 Ruffin-Pratt-6 Ruffin-Pratt-4 Latta-4 Cloud-6 Cloud-4	Fowles-15 Fowles-13 Delle Donne-22 Delle Donne-18 Mitchell-16 Loyd-18	7,400 7,236 7,400 9,032 5,861 7,400 7,400 5,724
Aug 19 CONNECTICUT Aug 11 INDIANA  Aug 16 MINNESOTA Aug 19 @Minnesota Aug 21 @Chicago  Aug 23 CHICAGO  Aug 28 PHOENIX Aug 30 @Seattle  Sep 2 @Phoenix	W 84- 73 L 62- 73 W 77- 69 W 79- 61 L 85- 87 L 64- 66 W 71- 63 L 59- 69	8-3 5.8 5.9 5.9 6.10 5.6 6.10 5.0 6.10	-5 13-8 -5 13-9 -5 14-9 -5 15-9 -6 15-10 -6 15-11 -6 16-11 -7 16-12 -8 16-13 -9 16-14	Dolson-21 Ruffin-Pratt-17 Latta-20 Lawson-20 Meesseman-20 Lawson-19 Latta-24 Latta-12 Sanders-10 Meesseman-10	Cloud-7 Vaughn-4 Dolson-4 Sanders-8 Sanders-9 Cloud-6 Meesseman-6 Meesseman-7 Meesseman-6 Ruffin-Pratt-6 Meesseman-6 Dolson-6 Meesseman-6	Cloud-4 Latta-5 Dolson-3  Tied with-2 Latta-4 Cloud-6 Ruffin-Pratt-6 Ruffin-Pratt-4 Latta-4 Cloud-6 Cloud-4  Cloud-3 Hartley-3	Fowles-15 Fowles-13 Delle Donne-22 Delle Donne-18 Mitchell-16 Loyd-18 Dupree-18	7,400 7,236 7,400 9,032 5,861 7,400 7,400 5,724
Aug 9 CONNECTICUT Aug 11 INDIANA  Aug 16 MINNESOTA Aug 19 @Minnesota Aug 21 @Chicago  Aug 23 CHICAGO  Aug 28 PHOENIX Aug 30 @Seattle  Sep 2 @Phoenix  Sep 3 @Los Angeles	W 84- 73 L 62- 73 W 77- 69 W 79- 61 L 85- 87 L 64- 66 W 71- 63 L 59- 69 L 53- 73 L 91- 93	8-3 5.8 8-4 5.9 9-4 6.9 9-4 6.9 9-5 6.10-5 6.10-5 6.10-5 6.10-5 6.10-5 6.10-5 6.10-5	-5 13-8 -5 13-9 -5 15-9 -6 15-10 -6 15-11 -7 16-12 -8 16-13 -9 16-14 -10 16-15	Dolson-21 Ruffin-Pratt-17 Latta-20 Lawson-20 Meesseman-20 Lawson-19 Latta-24 Latta-12 Sanders-10 Meesseman-10 Meesseman-19	Cloud-7 Vaughn-4 Dolson-4 Sanders-8 Sanders-9 Cloud-6 Meesseman-6 Meesseman-7 Meesseman-6 Ruffin-Pratt-6 Meesseman-6 Dolson-6 Meesseman-6 Meesseman-8	Cloud-4 Latta-5 Dolson-3 Tied with-2 Latta-4 Cloud-6 Ruffin-Pratt-6 Ruffin-Pratt-4 Latta-4 Cloud-6 Cloud-4 Cloud-3 Hartley-3 Cloud-11	Fowles-15 Fowles-15 Fowles-13 Delle Donne-22 Delle Donne-18 Mitchell-16 Loyd-18  Dupree-18 Parker-26	7,400 7,236 7,400 9,032 5,861 7,400 7,400 5,724 8,370 7,223
Aug 16 MINNESOTA Aug 17 MINNESOTA Aug 19 @Minnesota Aug 21 @Chicago Aug 23 CHICAGO Aug 28 PHOENIX Aug 30 @Seattle  Sep 2 @Phoenix Sep 3 @Los Angeles Sep 6 @Atlanta	W 84- 73 L 62- 73 W 77- 69 W 79- 61 L 85- 87 L 64- 66 W 71- 63 L 59- 69 L 53- 73 L 91- 93 L 67- 73	8-3 5.8 8-4 5.9 9-4 6.9 9-4 6.9 9-5 6.10-5 6.10-5 6.11-5 6.11-5 6.11-5	-5 13-8 -5 13-9 -5 15-9 -6 15-10 -6 15-11 -7 16-12 -8 16-13 -9 16-14 -10 16-15 -10 17-15	Dolson-21 Ruffin-Pratt-17 Latta-20 Lawson-20 Meesseman-20 Lawson-19 Latta-24 Latta-12 Sanders-10 Meesseman-10 Meesseman-19 Latta-22	Cloud-7 Vaughn-4 Dolson-4 Sanders-8 Sanders-9 Cloud-6 Meesseman-6 Meesseman-7 Meesseman-6 Ruffin-Pratt-6 Meesseman-6 Dolson-6 Meesseman-6 Meesseman-6	Cloud-4 Latta-5 Dolson-3  Tied with-2 Latta-4 Cloud-6 Ruffin-Pratt-6 Ruffin-Pratt-4 Latta-4 Cloud-6 Cloud-4  Cloud-3 Hartley-3 Cloud-11 Latta-5	Fowles-15 Fowles-15 Fowles-13 Delle Donne-22 Delle Donne-18 Mitchell-16 Loyd-18 Dupree-18 Parker-26 Hayes-19	7,400 7,236 7,400 9,032 5,861 7,400 7,400 5,724 8,370 7,223 5,584
Aug 10 CONNECTICUT Aug 11 INDIANA  Aug 16 MINNESOTA Aug 19 @Minnesota Aug 21 @Chicago  Aug 23 CHICAGO  Aug 28 PHOENIX Aug 30 @Seattle  Sep 2 @Phoenix  Sep 3 @Los Angeles Sep 6 @Atlanta Sep 8 INDIANA	W 84- 73 L 62- 73 W 77- 69 W 79- 61 L 85- 87 L 64- 66 W 71- 63 L 59- 69 L 53- 73 L 91- 93 L 67- 73 W 76- 72(0T)	8-3 5.8 6.9 6.9 6.9 6.9 6.9 6.9 6.9 6.9 6.9 6.9	-5 13-8 -5 13-9 -5 15-9 -6 15-10 -6 15-11 -7 16-12 -8 16-13 -9 16-14 -10 16-15 -10 17-15 -10 18-15	Dolson-21 Ruffin-Pratt-17 Latta-20 Lawson-20 Meesseman-20 Lawson-19 Latta-24 Latta-12 Sanders-10 Meesseman-10 Meesseman-10 Meesseman-19 Latta-22 Latta-25	Cloud-7 Vaughn-4 Dolson-4 Sanders-8 Sanders-9 Cloud-6 Meesseman-6 Meesseman-6 Ruffin-Pratt-6 Meesseman-6 Dolson-6 Meesseman-6 Meesseman-8 Sanders-9 Sanders-12	Cloud-4 Latta-5 Dolson-3  Tied with-2 Latta-4 Cloud-6 Ruffin-Pratt-6 Ruffin-Pratt-4 Latta-4 Cloud-6 Cloud-4  Cloud-3 Hartley-3 Cloud-11 Latta-5 Latta-3	Fowles-15 Fowles-13 Delle Donne-22 Delle Donne-18 Mitchell-16 Loyd-18  Parker-26 Hayes-19 Clarendon-15	7,400 7,236 7,400 9,032 5,861 7,400 7,400 5,724 8,370 7,223 5,584 5,262
Aug 19 CONNECTICUT Aug 11 INDIANA  Aug 16 MINNESOTA Aug 19 @Minnesota Aug 21 @Chicago  Aug 23 CHICAGO  Aug 28 PHOENIX Aug 30 @Seattle  Sep 2 @Phoenix  Sep 3 @Los Angeles Sep 6 @Atlanta Sep 8 INDIANA Sep 11 @New York	W 84- 73 L 62- 73 W 77- 69 W 79- 61 L 85- 87 L 64- 66 W 71- 63 L 59- 69 L 53- 73 L 91- 93 L 67- 73 W 76- 72(0T) W 82- 55	8-3 5.8 6.9 6.9 6.9 6.9 6.9 6.9 6.9 6.9 6.9 6.9	-5 13-8 -5 13-9 -5 15-9 -6 15-10 -6 15-11 -7 16-12 -8 16-13 -9 16-14 -10 16-15 -10 17-15 -10 18-15	Dolson-21 Ruffin-Pratt-17 Latta-20 Lawson-20 Meesseman-20 Lawson-19 Latta-24 Latta-12 Sanders-10 Meesseman-10 Meesseman-19 Latta-22 Latta-25 Ruffin-Pratt-15	Cloud-7 Vaughn-4 Dolson-4 Sanders-8 Sanders-9 Cloud-6 Meesseman-6 Meesseman-7 Meesseman-6 Ruffin-Pratt-6 Meesseman-6 Dolson-6 Meesseman-6 Meesseman-8 Sanders-9 Sanders-12 Vaughn-9	Cloud-4 Latta-5 Dolson-3  Tied with-2 Latta-4 Cloud-6 Ruffin-Pratt-6 Ruffin-Pratt-4 Latta-4 Cloud-6 Cloud-4  Cloud-3 Hartley-3 Cloud-11 Latta-5 Latta-3 Cloud-6	Fowles-15 Fowles-13 Delle Donne-22 Delle Donne-18 Mitchell-16 Loyd-18  Dupree-18 Parker-26 Hayes-19 Clarendon-15 Warley-Talbert-12	7,400 7,236 7,400 9,032 5,861 7,400 7,400 5,724 8,370 7,223 5,562 9,741
Aug 19 CONNECTICUT Aug 11 INDIANA  Aug 16 MINNESOTA Aug 19 @Minnesota Aug 21 @Chicago  Aug 23 CHICAGO  Aug 28 PHOENIX Aug 30 @Seattle  Sep 2 @Phoenix  Sep 3 @Los Angeles Sep 6 @Atlanta Sep 8 INDIANA Sep 11 @New York	W 84- 73 L 62- 73 W 77- 69 W 79- 61 L 85- 87 L 64- 66 W 71- 63 L 59- 69 L 53- 73 L 91- 93 L 67- 73 W 76- 72(0T) W 82- 55	8-3 5.8 6.9 6.9 6.9 6.9 6.9 6.9 6.9 6.9 6.9 6.9	-5 13-8 -5 13-9 -5 15-9 -6 15-10 -6 15-11 -7 16-12 -8 16-13 -9 16-14 -10 16-15 -10 17-15 -10 18-15	Dolson-21 Ruffin-Pratt-17 Latta-20 Lawson-20 Meesseman-20 Lawson-19 Latta-24 Latta-12 Sanders-10 Meesseman-10 Meesseman-19 Latta-22 Latta-25 Ruffin-Pratt-15	Cloud-7 Vaughn-4 Dolson-4 Sanders-8 Sanders-9 Cloud-6 Meesseman-6 Meesseman-7 Meesseman-6 Ruffin-Pratt-6 Meesseman-6 Dolson-6 Meesseman-6 Meesseman-8 Sanders-9 Sanders-12 Vaughn-9	Cloud-4 Latta-5 Dolson-3  Tied with-2 Latta-4 Cloud-6 Ruffin-Pratt-6 Ruffin-Pratt-4 Latta-4 Cloud-6 Cloud-4  Cloud-3 Hartley-3 Cloud-11 Latta-5 Latta-3 Cloud-6	Fowles-15 Fowles-13 Delle Donne-22 Delle Donne-18 Mitchell-16 Loyd-18  Dupree-18 Parker-26 Hayes-19 Clarendon-15 Warley-Talbert-12	7,400 7,236 7,400 9,032 5,861 7,400 7,400 5,724 8,370 7,223 5,562 9,741
Aug 19 CONNECTICUT Aug 11 INDIANA  Aug 16 MINNESOTA Aug 19 @Minnesota Aug 21 @Chicago  Aug 23 CHICAGO  Aug 28 PHOENIX Aug 30 @Seattle  Sep 2 @Phoenix  Sep 3 @Los Angeles Sep 6 @Atlanta Sep 8 INDIANA Sep 11 @New York	W 84- 73 L 62- 73 W 77- 69 W 79- 61 L 85- 87 L 64- 66 W 71- 63 L 59- 69 L 53- 73 L 91- 93 L 67- 73 W 76- 72(0T) W 82- 55	8-3 5.8 6.9 6.9 6.9 6.9 6.9 6.9 6.9 6.9 6.9 6.9	-5 13-8 -5 13-9 -5 15-9 -6 15-10 -6 15-11 -7 16-12 -8 16-13 -9 16-14 -10 16-15 -10 17-15 -10 18-15	Dolson-21 Ruffin-Pratt-17 Latta-20 Lawson-20 Meesseman-20 Lawson-19 Latta-24 Latta-12 Sanders-10 Meesseman-10 Meesseman-19 Latta-22 Latta-25 Ruffin-Pratt-15	Cloud-7 Vaughn-4 Dolson-4 Sanders-8 Sanders-9 Cloud-6 Meesseman-6 Meesseman-7 Meesseman-6 Ruffin-Pratt-6 Meesseman-6 Dolson-6 Meesseman-6 Meesseman-8 Sanders-9 Sanders-12 Vaughn-9	Cloud-4 Latta-5 Dolson-3  Tied with-2 Latta-4 Cloud-6 Ruffin-Pratt-6 Ruffin-Pratt-4 Latta-4 Cloud-6 Cloud-4  Cloud-3 Hartley-3 Cloud-11 Latta-5 Latta-3 Cloud-6	Fowles-15 Fowles-13 Delle Donne-22 Delle Donne-18 Mitchell-16 Loyd-18  Dupree-18 Parker-26 Hayes-19 Clarendon-15 Warley-Talbert-12	7,400 7,236 7,400 9,032 5,861 7,400 7,400 5,724 8,370 7,223 5,562 9,741
Aug 10 CONNECTICUT Aug 11 INDIANA  Aug 16 MINNESOTA Aug 19 @Minnesota Aug 21 @Chicago  Aug 23 CHICAGO  Aug 28 PHOENIX Aug 30 @Seattle  Sep 2 @Phoenix  Sep 3 @Los Angeles Sep 6 @Atlanta Sep 8 INDIANA Sep 11 @New York Sep 13 ATLANTA	W 84- 73 L 62- 73 W 77- 69 W 79- 61 L 85- 87 L 64- 66 W 71- 63 L 59- 69 L 53- 73 L 91- 93 L 67- 73 W 76- 72(0T) W 82- 55 L 71- 73	8-3 5.8 8-4 5.9 9-4 6.9 9-4 6.9 9-5 6.10-5 6.10-5 6.10-5 6.11-5 7.11-6 7	-5 13-8 -5 13-9 -5 15-9 -6 15-10 -6 15-11 -7 16-12 -8 16-13 -9 16-14 -10 16-15 -10 17-15 -10 18-15	Dolson-21 Ruffin-Pratt-17 Latta-20 Lawson-20 Meesseman-20 Lawson-19 Latta-24 Latta-12 Sanders-10 Meesseman-10 Meesseman-19 Latta-22 Latta-25 Ruffin-Pratt-15	Cloud-7 Vaughn-4 Dolson-4 Sanders-8 Sanders-9 Cloud-6 Meesseman-6 Meesseman-7 Meesseman-6 Ruffin-Pratt-6 Meesseman-6 Dolson-6 Meesseman-6 Meesseman-8 Sanders-9 Sanders-12 Vaughn-9	Cloud-4 Latta-5 Dolson-3  Tied with-2 Latta-4 Cloud-6 Ruffin-Pratt-6 Ruffin-Pratt-4 Latta-4 Cloud-6 Cloud-4  Cloud-3 Hartley-3 Cloud-11 Latta-5 Latta-3 Cloud-6 Cloud-4  High Assists	Fowles-15 Fowles-15 Fowles-13 Delle Donne-22 Delle Donne-18 Mitchell-16 Loyd-18 Dupree-18 Parker-26 Hayes-19 Clarendon-15 Warley-Talbert-12 McCoughtry-24 Opponent Scoring	7,400 7,236 7,400 9,032 5,861 7,400 7,400 5,724 8,370 7,223 5,562 9,741
Aug 10 CONNECTICUT Aug 11 INDIANA  Aug 16 MINNESOTA Aug 19 @Minnesota Aug 21 @Chicago  Aug 23 CHICAGO  Aug 28 PHOENIX Aug 30 @Seattle  Sep 2 @Phoenix  Sep 3 @Los Angeles Sep 6 @Atlanta Sep 8 INDIANA Sep 11 @New York Sep 13 ATLANTA  WASHINGTON MYSTICS	W 84- 73 L 62- 73 W 77- 69 W 79- 61 L 85- 87 L 64- 66 W 71- 63 L 59- 69 L 53- 73 L 91- 93 L 67- 73 W 76- 72(0T) W 82- 55 L 71- 73	8-3 5.8 8-4 5.9 9-4 6.9 9-4 6.9 9-5 6.10-5 6.10-5 6.10-5 6.11-5 7.11-6 7	-5 13-8 -5 13-9 -5 15-9 -6 15-10 -6 15-11 -6 16-11 -7 16-12 -8 16-13 -9 16-14 -10 16-15 -10 17-15 -10 18-16	Dolson-21 Ruffin-Pratt-17 Latta-20 Lawson-20 Meesseman-20 Lawson-19 Latta-24 Latta-12 Sanders-10 Meesseman-10 Meesseman-19 Latta-22 Latta-25 Ruffin-Pratt-15 Latta-14	Cloud-7 Vaughn-4 Dolson-4 Sanders-8 Sanders-9 Cloud-6 Meesseman-6 Meesseman-7 Meesseman-6 Ruffin-Pratt-6 Meesseman-6 Dolson-6 Meesseman-8 Sanders-9 Sanders-12 Vaughn-9 Dolson-6	Cloud-4 Latta-5 Dolson-3  Tied with-2 Latta-4 Cloud-6 Ruffin-Pratt-4 Latta-4 Cloud-6 Cloud-4  Cloud-3 Hartley-3 Cloud-11 Latta-5 Latta-3 Cloud-6 Cloud-4  High Assists Cloud-3	Fowles-15 Fowles-15 Fowles-13 Delle Donne-22 Delle Donne-18 Mitchell-16 Loyd-18  Dupree-18 Parker-26 Hayes-19 Clarendon-15 Warley-Talbert-12 McCoughtry-24	7,400 7,236 7,400 9,032 5,861 7,400 7,400 5,724 8,370 7,223 5,584 5,262 9,741 7,196
Aug 9 CONNECTICUT Aug 11 INDIANA  Aug 16 MINNESOTA Aug 19 @Minnesota Aug 21 @Chicago  Aug 23 CHICAGO  Aug 28 PHOENIX Aug 30 @Seattle  Sep 2 @Phoenix  Sep 3 @Los Angeles Sep 6 @Atlanta Sep 8 INDIANA Sep 11 @New York Sep 13 ATLANTA  WASHINGTON MYSTICS Date Opponent	W 84- 73 L 62- 73 W 77- 69 W 79- 61 L 85- 87 L 64- 66 W 71- 63 L 59- 69 L 53- 73 L 91- 93 L 67- 73 W 76- 72(0T) W 82- 55 L 71- 73	8-3 5.8 8-4 5.9 9-4 6.9 9-4 6.9 9-5 6.10-5 6.10-5 6.10-5 6.11-5 7.11-6 7	-5 13-8 -5 13-9 -5 15-9 -6 15-10 -6 15-11 -7 16-12 -8 16-13 -9 16-14 -10 17-15 -10 18-15 -10 18-16 ad Total	Dolson-21 Ruffin-Pratt-17 Latta-20 Lawson-20 Meesseman-20 Lawson-19 Latta-24 Latta-12 Sanders-10 Meesseman-10 Meesseman-10 Latta-22 Latta-25 Ruffin-Pratt-15 Latta-14 High Scoring	Cloud-7 Vaughn-4 Dolson-4 Sanders-8 Sanders-9 Cloud-6 Meesseman-6 Meesseman-7 Meesseman-6 Ruffin-Pratt-6 Meesseman-6 Dolson-6 Meesseman-8 Sanders-9 Sanders-12 Vaughn-9 Dolson-6 High Rebounds	Cloud-4 Latta-5 Dolson-3  Tied with-2 Latta-4 Cloud-6 Ruffin-Pratt-6 Ruffin-Pratt-4 Latta-4 Cloud-6 Cloud-4  Cloud-3 Hartley-3 Cloud-11 Latta-5 Latta-3 Cloud-6 Cloud-4  High Assists Cloud-3 Ruffin-Pratt-3	Fowles-15 Fowles-15 Fowles-13 Delle Donne-22 Delle Donne-18 Mitchell-16 Loyd-18 Dupree-18 Parker-26 Hayes-19 Clarendon-15 Warley-Talbert-12 McCoughtry-24 Opponent Scoring	7,400 7,236 7,400 9,032 5,861 7,400 5,724 8,370 7,223 5,584 5,262 9,741 7,196
Aug 9 CONNECTICUT Aug 11 INDIANA  Aug 16 MINNESOTA Aug 19 @Minnesota Aug 21 @Chicago  Aug 23 CHICAGO  Aug 28 PHOENIX Aug 30 @Seattle  Sep 2 @Phoenix  Sep 3 @Los Angeles Sep 6 @Atlanta Sep 8 INDIANA Sep 11 @New York Sep 13 ATLANTA  WASHINGTON MYSTICS Date Opponent Sep 18 @New York	W 84- 73 L 62- 73 W 77- 69 W 79- 61 L 85- 87 L 64- 66 W 71- 63 L 59- 69 L 53- 73 L 91- 93 L 67- 73 W 76- 72(0T) W 82- 55 L 71- 73	8-3 5.8-4 5.9-4 6.9-4 6.9-4 6.10-5 6.10-5 6.11-5 7.11-6 7.	-5 13-8 -5 13-9 -5 15-9 -6 15-10 -6 15-11 -6 16-11 -7 16-12 -8 16-13 -9 16-14 -10 16-15 -10 17-15 -10 18-16 -10 18-16 ad Total -0 1-0	Dolson-21 Ruffin-Pratt-17 Latta-20 Lawson-20 Meesseman-20 Lawson-19 Latta-24 Latta-12 Sanders-10 Meesseman-10 Meesseman-19 Latta-22 Latta-25 Ruffin-Pratt-15 Latta-14  High Scoring Latta-15	Cloud-7 Vaughn-4 Dolson-4 Sanders-8 Sanders-9 Cloud-6 Meesseman-6 Meesseman-6 Ruffin-Pratt-6 Meesseman-6 Dolson-6 Meesseman-8 Sanders-9 Sanders-12 Vaughn-9 Dolson-6 High Rebounds Meesseman-10	Cloud-4 Latta-5 Dolson-3  Tied with-2 Latta-4 Cloud-6 Ruffin-Pratt-6 Ruffin-Pratt-4 Latta-4 Cloud-6 Cloud-4  Cloud-3 Hartley-3 Cloud-11 Latta-5 Latta-3 Cloud-6 Cloud-4  High Assists Cloud-3 Ruffin-Pratt-3 Latta-3 Latta-3	Fowles-15 Fowles-15 Fowles-13 Delle Donne-22 Delle Donne-18 Mitchell-16 Loyd-18  Dupree-18 Parker-26 Hayes-19 Clarendon-15 Warley-Talbert-12 McCoughtry-24  Opponent Scoring Prince-26	7,400 7,236 7,400 9,032 5,861 7,400 5,724 8,370 7,223 5,584 5,262 9,741 7,196 Atten. 10,120
Aug 9 CONNECTICUT Aug 11 INDIANA  Aug 16 MINNESOTA Aug 19 @Minnesota Aug 21 @Chicago  Aug 23 CHICAGO  Aug 28 PHOENIX Aug 30 @Seattle  Sep 2 @Phoenix  Sep 3 @Los Angeles Sep 6 @Atlanta Sep 8 INDIANA Sep 11 @New York Sep 13 ATLANTA  WASHINGTON MYSTICS Date Opponent	W 84- 73 L 62- 73 W 77- 69 W 79- 61 L 85- 87 L 64- 66 W 71- 63 L 59- 69 L 53- 73 L 91- 93 L 67- 73 W 76- 72(0T) W 82- 55 L 71- 73	8-3 5.8-4 5.9-4 6.9-4 6.9-4 6.10-5 6.10-5 6.11-5 7.11-6 7.	-5 13-8 -5 13-9 -5 15-9 -6 15-10 -6 15-11 -7 16-12 -8 16-13 -9 16-14 -10 17-15 -10 18-15 -10 18-16 ad Total	Dolson-21 Ruffin-Pratt-17 Latta-20 Lawson-20 Meesseman-20 Lawson-19 Latta-24 Latta-12 Sanders-10 Meesseman-10 Meesseman-10 Latta-22 Latta-25 Ruffin-Pratt-15 Latta-14 High Scoring	Cloud-7 Vaughn-4 Dolson-4 Sanders-8 Sanders-9 Cloud-6 Meesseman-6 Meesseman-6 Ruffin-Pratt-6 Meesseman-6 Dolson-6 Meesseman-8 Sanders-9 Sanders-12 Vaughn-9 Dolson-6 High Rebounds Meesseman-10 Meesseman-10	Cloud-4 Latta-5 Dolson-3  Tied with-2 Latta-4 Cloud-6 Ruffin-Pratt-6 Ruffin-Pratt-4 Latta-4 Cloud-6 Cloud-4  Cloud-3 Hartley-3 Cloud-11 Latta-5 Latta-3 Cloud-6 Cloud-4  High Assists Cloud-3 Ruffin-Pratt-3	Fowles-15 Fowles-15 Fowles-13 Delle Donne-22 Delle Donne-18 Mitchell-16 Loyd-18 Dupree-18 Parker-26 Hayes-19 Clarendon-15 Warley-Talbert-12 McCoughtry-24 Opponent Scoring	7,400 7,236 7,400 9,032 5,861 7,400 5,724 8,370 7,223 5,584 5,262 9,741 7,196
Aug 9 CONNECTICUT Aug 11 INDIANA  Aug 16 MINNESOTA Aug 19 @Minnesota Aug 21 @Chicago  Aug 23 CHICAGO  Aug 28 PHOENIX Aug 30 @Seattle  Sep 2 @Phoenix  Sep 3 @Los Angeles Sep 6 @Atlanta Sep 8 INDIANA Sep 11 @New York Sep 13 ATLANTA  WASHINGTON MYSTICS Date Opponent Sep 18 @New York	W 84- 73 L 62- 73 W 77- 69 W 79- 61 L 85- 87 L 64- 66 W 71- 63 L 59- 69 L 53- 73 L 91- 93 L 67- 73 W 76- 72(0T) W 82- 55 L 71- 73	8-3 5.8 8-4 5.9 9-4 6.9 9-4 6.9 9-5 6.10 5.6 6.10 5.6 6.11 5.7 7.11 6.7 7.10 9-0 1.10 9-0 9-0 1.10 9-0 9-0 1.10 9-0 9-0 1.10 9-0 9-0 1.10 9-0 9-0 9-0 9-0 9-0 9-0 9-0 9-0 9-0 9-	-5 13-8 -5 13-9 -5 15-9 -6 15-10 -6 15-11 -6 16-11 -7 16-12 -8 16-13 -9 16-14 -10 16-15 -10 17-15 -10 18-16 -10 18-16 ad Total -0 1-0	Dolson-21 Ruffin-Pratt-17 Latta-20 Lawson-20 Meesseman-20 Lawson-19 Latta-24 Latta-12 Sanders-10 Meesseman-10 Meesseman-19 Latta-22 Latta-25 Ruffin-Pratt-15 Latta-14  High Scoring Latta-15	Cloud-7 Vaughn-4 Dolson-4 Sanders-8 Sanders-9 Cloud-6 Meesseman-6 Meesseman-6 Ruffin-Pratt-6 Meesseman-6 Dolson-6 Meesseman-8 Sanders-9 Sanders-12 Vaughn-9 Dolson-6 High Rebounds Meesseman-10	Cloud-4 Latta-5 Dolson-3  Tied with-2 Latta-4 Cloud-6 Ruffin-Pratt-6 Ruffin-Pratt-4 Latta-4 Cloud-6 Cloud-4  Cloud-3 Hartley-3 Cloud-11 Latta-5 Latta-3 Cloud-6 Cloud-4  High Assists Cloud-3 Ruffin-Pratt-3 Latta-3 Latta-3	Fowles-15 Fowles-15 Fowles-13 Delle Donne-22 Delle Donne-18 Mitchell-16 Loyd-18  Dupree-18 Parker-26 Hayes-19 Clarendon-15 Warley-Talbert-12 McCoughtry-24  Opponent Scoring Prince-26	7,400 7,236 7,400 9,032 5,861 7,400 5,724 8,370 7,223 5,584 5,262 9,741 7,196 Atten. 10,120

			-FI	ELD GO	ALS-	-3-	POINT	FG	-FF	EE TI	HROWS-	R	EBOUN	DS								
PLAYER	G GS	MIN	FG	FGA	PCT	FG	FGA	PCT	FT	FTA	PCT	OFF	DEF	TOT	AST	PF	DQ	STL	TO	BLK	PTS	AVG
Latta	34 25	927	143	352	.406	79	203	.389	90	99	.909	8	53	61	87	65	0	23	59	1	455	13.4
Meesseman	34 34	924	178	320	.556	6	13	.462	34	41	.829	60	153	213	58	96	1	31	44	46	396	11.6
Dolson	34 33	841	148	299	.495	10	21	.476	54	62	.871	49	143	192	53	98	1	16	63	36	360	10.6
Lawson	22 21	550	70	180	.389	26	81	.321	45	48	.938	9	56	65	79	23	0	11	25	3	211	9.6
Hill	32 0	545	79	227	.348	37	116	.319	45	62	.726	10	33	43	28	31	0	30	28	3	240	7.5
Ruffin-Pratt	32 31	765	79	213	.371	14	43	.326	66	87	.759	25	70	95	69	82	0	27	41	11	238	7.4
Vaughn	20 1	355	46	102	.451	0	0		22	33	.667	22	62	84	20	41	0	7	25	7	114	5.7
Sanders	23 0	416	45	112	.402	0	0		26	34	.765	45	87	132	21	60	1	21	18	48	116	5.0
Hartley	25 0	306	34	112	.304	11	46	.239	26	34	.765	4	26	30	41	23	0	12	21	1	105	4.2
Cloud	34 22	657	41	127	.323	9	38	.237	32	47	.681	10	84	94	115	58	0	29	49	3	123	3.6
Malott	24 0	216	29	66	.439	13	30	.433	8	10	.800	5	18	23	7	14	0	3	14	3	79	3.3
Thornton	10 0	88	9	27	.333	0	1	.000	4	6	.667	12	9	21	1	12	0	3	5	3	22	2.2
Herrington	25 3	260	18	43	.419	0	1	.000	6	15	.400	16	30	46	27	28	0	13	15	1	42	1.7
MYSTICS	34 -	6850	919	2180	.422	205	593	.346	458	578	.792	275	824	1099	606	631	3	226	448	166	2501	73.6
OPPONENTS	34 -	6850	910	2245	.405	136	440	.309	466	566	.823	348	845	1193	515	637	3	231	466	125	2422	71.2
																		0.00	m m:			
PLAYER		SINGLI REB AS		HIGHS	PTS	MIN	REB	AV AS	ERAGE	PER STL	GAME -	BLK			FG	R HIGHS FGA	FT	=SET,		LED TI REB	HIS SEA	ASON) - PTS
Latta	37	5 A	5 3	5 1	25	27.3	1.8	2.		.68	1.7	0.03			11	19T	11			7	14	27
Meesseman	34	13	5 3	4 6	24	27.2	6.3	1.		.91	1.3	1.35			11T	15C		_	6	13T	6	24C
Dolson	36	13	6 2	5 3	22	24.7	5.6	1.		.47	1.9	1.06			11C	18C			9C	13C	6T	24C
Lawson	36	9	8 2	5 1	24	25.0	3.0	3.		.50	1.1	0.14	9.		9	17	9		9	11	10	30
Hill	34	4	3 4	4 1	20	17.0	1.3	0.		.94	0.9	0.09	7.		7C	14	7		8C	5	5	20C
Ruffin-Pratt	33	6	6 3	3 3	20	23.9	3.0	2.		.84	1.3	0.34	7.		8C	12C	6		8C	8	6C	20C
Vaughn	25	10	3 3	4 2	15	17.8	4.2	1.		.35	1.3	0.35	5.		12	16	6		7	1.3	6	2.4
Sanders	28	12	5 2	3 6	17	18.1	5.7	0.		.91	0.8	2.09			6C	11C	10			12C	5C	17C
Hartley	25	4	4 3	3 1	11	12.3	1.2	1.		.48	0.8	0.04	4.		11	16	- 6	_	8	6	6	26
Cloud	34	7	11 3	4 1	9	19.3	2.8	3.		.85	1.4	0.09	3.		3C	8C	4	С	6C	7C	11C	9C
Malott	22	5	2 2	2 1	13	9.0	1.0	0.	3 0	.13	0.6	0.13	3.	3	5C	10C	2	C	2C	5C	2C	13C
Thornton	15	5	1 2	2 1	6	8.8	2.1	0.		.30	0.5	0.30	2.		3C	6C			2C	5C	1C	6C
Herrington	22	7	3 3	3 1	10	10.4	1.8	1.	1 0	.52	0.6	0.04	1.	7	9	16	9	1	4	13	10	22
MYSTICS	225	43	30 13	23 10	91	201.5	32.3	17.	8 6	.65	13.2	4.88	73.	6	38	84	42	5	5	52	30C	107
OPPONENTS	225	48 2	23 13	21 12	93	201.5	35.1	15.	1 6	.79	13.7	3.68	71.	2	41	97	40	5	1	50	31	110



Date Opponent	Team/Opp	Homo Do	ad Total	High Scoring	High Rebounds	High Assists	Opponent Scoring	Atten.
May 16 MINNESOTA	L 77- 89		-0 0-1	Latta-25	Ruffin-Pratt-8	Latta-5	M. Moore-34	7,395
May 23 @Indiana	W 79- 63	0 1 0	-0 0-1 -0 1-1	Hartley-15	Ruffin-Pratt-8	Hartley-5	M. Moore-34 Lucas-12	5,632
May 24 SEATTLE	W 79- 63 L 65- 73		-0 1-1 -0 1-2	Meesseman-12	Meesseman-5	Lawson-4	Bird-16	•
May 24 SEATTLE	ь 65- 73	0-2	-0 1-2	meesseman-12	Dolson-5	Lawson-4	BILG-10	5,847
May 30 NEW YORK	W 68- 60	1-2 1	-0 2-2	Latta-15	Hawkins-9	Ruffin-Pratt-4	Pondexter-20	7,395
Jun 1 LOS ANGELES	W 92- 84(307	r) 2-2 1	-0 3-2	Hartley-20	Dolson-11	Latta-8	Parker-32	5,828
Jun 5 @Connecticut	W 74- 66	2-2 2	-0 4-2	Vaughn-16	Vaughn-8	Latta-3	Ogwumike-16	5,014
Jun 6 INDIANA	L 61- 64	2-3 2	-0 4-3	Hartley-16	Dolson-9	Latta-2 Hartley-2	Coleman-20	7,155
Jun 8 @New York	L 64- 81	2-3 2	-1 4-4	Lawson-17	Meesseman-6	Currie-2	Pondexter-21	8,747
Jun 10 PHOENIX	L 66- 81	2-4 2	-1 4-5	Meesseman-14	Vaughn-9	Lawson-6	Griner-20	7,281
Jun 13 CHICAGO	W 79- 68	3-4 2	-1 5-5	Meesseman-16	Meesseman-11	Lawson-10	Quigley-18	7,198
Jun 15 ATLANTA	L 67- 75	3-5 2	-1 5-6	Hartley-13	Vaughn-7	Latta-6	McCoughtry-16 de Souza-16	7,229
Jun 18 @Atlanta	L 73- 83	3-5 2	-2 5-7	Hartley-16	Dolson-8	Dolson-6	McCoughtry-27	8,895
Jun 20 @Minnesota	L 65- 75	3-5 2	-3 5-8	Lawson-14	Vaughn-13	Hartley-6	M. Moore-20	8,813
Jun 22 @Seattle	L 86- 89(OT)	3-5 2	-4 5-9	Hartley-26	Vaughn-8	Lawson-3	Little-22	5,421
						Latta-3		
Jun 24 @San Antonio	W 81- 70	3-5 3	-4 6-9	Ruffin-Pratt-15 Latta-15	Meesseman-13	Meesseman-6	McBride-17	10,973
Jun 27 CONNECTICUT	W 69- 63	4-5 3	-4 7-9	Meesseman-22	Meesseman-13	Latta-7	Douglas-18	7,119
Jun 29 SAN ANTONIO	L 65- 73	4-6 3	-4 7-10	Currie-18	Lawson-7 Currie-7	Dolson-3	Hammon-17	7,203
Jul 2 INDIANA	L 77- 80	4-7 3	-4 7-11	Currie-18	Vaughn-8	Hartley-4	Howard-20	7,096
Jul 5 @Atlanta	L 73- 86	4-7 3	-5 7-12	Meesseman-18	Tied with-5	Latta-5	Lyttle-18	6,382
Jul 9 @Chicago	W 72- 65	4-7 4	-5 8-12	Hartley-16	Meesseman-12	Hartley-6	Fowles-19	16,402
Jul 12 @Tulsa	W 91- 74	4-7 5	-5 9-12	Meesseman-15	Currie-12	Vaughn-5	Johnson-20	5,958
				Latta-15		Hartley-5		
Jul 15 @Phoenix	L 78- 90	4-7 5	-6 9-13	Currie-19	Hawkins-5	Hartley-6	Dupree-19	8,229
Jul 17 @Los Angeles	W 79- 75	4-7 6	-6 10-13	Ruffin-Pratt-18	Vaughn-9	Latta-5	Lavender-23	7,240
Jul 23 CONNECTICUT	W 89- 75	5-7 6	-6 11-13	Latta-23	Meesseman-5	Latta-6	Ogwumike-18	16,028
Jul 25 TULSA	W 82- 77	6-7 6	-6 12-13	Latta-17	Currie-9	Latta-4	Diggins-19	8,616
Jul 27 ATLANTA	W 77- 67	7-7 6	-6 13-13	Latta-21	Meesseman-8	Latta-6	Lyttle-19	8,137
Jul 29 @New York	L 76- 80(OT)	7-7 6	-7 13-14	Currie-12 Vaughn-12	Vaughn-12	Vaughn-6	Charles-23	8,946
Aug 3 @Chicago	L 65- 76	7-7 6	-8 13-15	Meesseman-17	Vaughn-9	Hartley-4	Delle Donne-21	6,107
Aug 5 NEW YORK	W 79- 46	8-7 6	-8 14-15	Latta-16	Currie-7 Dolson-7	Lawson-4	Charles-10	7,105
Aug 8 @Indiana	W 74- 61	8-7 7	-8 15-15	Vaughn-22	Vaughn-8	Latta-6	Zellous-13	7,089
Aug 10 @Connecticut	L 81- 89(207	r)8-7 7	-9 15-16	Latta-20	Meesseman-10	Latta-6	Bentley-18	7,348
Aug 13 CHICAGO	L 69- 72	8-8 7	-9 15-17	Currie-18	Dolson-10	Meesseman-4	Fowles-21	16,117
Aug 15 @Connecticut	W 71- 67	8-8 8	-9 16-17	Meesseman-16 Latta-16	Currie-9	Meesseman-3	Bentley-16	5,898
Aug 16 NEW YORK	L 61- 73	8-9 8	-9 16-18	Latta-15	Meesseman-12	Currie-3 Hartley-3	Pierson-20	9,664

			-FI	ELD GO	DALS-	-3-1	POINT	FG	-FREE '	THROWS-	R	EBOUN	IDS								
PLAYER	G GS	MIN	FG	FGA	PCT	FG	FGA	PCT	FT FT	A PCT	OFF	DEF	TOT	AST	PF	DQ	STL	TO	BLK	PTS	AVG
Latta	34 33	1079	140	354	.395	81	215	.377	75 9	.833	17	64	81	112	55	0	24	66	1	436	12.8
Meesseman	34 34	931	146	281	.520	0	2	.000	50 5	5 .909	80	138	218	86	84	0	48	61	34	342	10.1
Currie	34 28	804	103	262	.393	19	83	.229	111 14	.793	29	128	157	52	90	1	36	49	5	336	9.9
Hartley	34 29	921	116	305	.380	33	101	.327	64 83	2 .780	19	53	72	105	60	0	24	85	2	329	9.7
Vaughn	33 33	795	135	295	.458	0	2	.000	26 4	L .634	60	147	207	39	75	1	31	47	15	296	9.0
Lawson	28 4	610	69	182	.379	29	86	.337	29 3	L .935	11	70	81	69	30	0	8	35	1	196	7.0
Dolson	34 1	627	87	177	.492	0	3	.000	30 3	7 .811	31	118	149	42	91	0	12	58	37	204	6.0
Ruffin-Pratt	34 6	550	59	154	.383	5	20 .	250	31 44	.705	26	73	99	43	60	0	24	29	4	154	4.5
Milovanovic	16 2	181	25	64	.391	5	23	.217	15 1	7 .882	8	16	24	9	15	0	5	18	1	70	4.4
Hawkins	34 0	360	57	119	.479	5	17	.294	23 3	.719	49	54	103	17	69	0	14	33	7	142	4.2
Hill	5 0	39	1	13	.077	1	7	.143	2	2 1.000	0	1	1	2	0	0	1	0	0	5	1.0
Greene	20 0	78	6	15	.400	0	2	.000	3	1 .750	0	11	11	1	9	0	7	0	0	15	0.8
MYSTICS	34 -	6975	944	2221	.425	178	561	.317	459 57	.798	330	873	1203	577	638	2	234	525	107	2525	74.3
OPPONENTS	34 -	6975	959	2325	.412	144	453	.318	448 61	.731	351	799	1150	554	597	1	276	430	92	2510	73.8
		SINGLE	E-GAME	HIGHS	S			AVE	RAGE PE	R GAME			0	CAREEI	R HIGH	S (C	=SET,	T=T	IED TI	HIS SEA	ASON) -
PLAYER				HIGHS			REB		RAGE PE	R GAME TO	BLK			CAREEI FG	R HIGH FGA	S (C	,		IED TI REB	HIS SEA	ASON) - PTS
PLAYER Latta								AST				PI	TS.				FI				,
	MIN	REB AS	ST ST	TO BL	PTS	MIN	REB	AST	STL	TO	BLK	12.	?S . 8	FG	FGA	FT 11	FI	'A I	REB	AST	PTS
Latta	MIN 43	REB AS	ST ST 8 2	TO BL 5 1	PTS 25	MIN 31.7	REB	3.3 2.5	STL 0.71	TO 1.9	BLK 0.03	12.	.8 .1	FG 11	FGA 19	FT 11	FI 1	'A I	7 13C 12C	AST 14	PTS 27
Latta Meesseman	MIN 43 42	REB AS 6 13	ST ST 8 2 6 5	TO BL 5 1 5 3	PTS 25 22	MIN 31.7 27.4	REB 2.4 6.4	AST 3.3 2.5	STL 0.71 1.41	TO 1.9 1.8	BLK 0.03 1.00	12. 10.	.8 .1	FG 11 11C	FGA 19 14C	FT 11 5 16	FI 1 C C 1	'A 1 .1 6C	7 13C	AST 14 6C	PTS 27 22C
Latta Meesseman Currie	MIN 43 42 38	REB AS 6 13 12	ST ST 8 2 6 5 4 3	TO BL 5 1 5 3 4 2	PTS 25 22 19	MIN 31.7 27.4 23.6	REB 2.4 6.4 4.6	AST 3.3 2.5 1.5 3.1	STL 0.71 1.41 1.06	TO 1.9 1.8 1.4	BLK 0.03 1.00 0.15	12. 10. 9.	.8 .1 .9	FG 11 11C 11	FGA 19 14C 18	FT 11 5	FI 1 C C 1	'A I 1 6C 8C	7 13C 12C	AST 14 6C 7	PTS 27 22C 28
Latta Meesseman Currie Hartley	MIN 43 42 38 39	REB AS  6  13  12  6  13	ST ST 8 2 6 5 4 3 6 4	TO BL 5 1 5 3 4 2 5 1	PTS 25 22 19 26	MIN 31.7 27.4 23.6 27.1	REB 2.4 6.4 4.6 2.1	AST 3.3 2.5 1.5 3.1 1.2	STL 0.71 1.41 1.06 0.71	TO 1.9 1.8 1.4 2.5	BLK 0.03 1.00 0.15 0.06	12. 10. 10. 9.	.8 .1 .9 .7	FG 11 11C 11 11C	FGA 19 14C 18 16C	FT 11 5 16	FI 1 C C 1	PA I 1 6C 8C 8C	7 13C 12C 6C	AST 14 6C 7 6C	PTS 27 22C 28 26C
Latta Meesseman Currie Hartley Vaughn	MIN 43 42 38 39 38	REB AS  6  13  12  6  13	ST ST 8 2 6 5 4 3 6 4 6 4	TO BL 5 1 5 3 4 2 5 1 4 3	PTS 25 22 19 26 22	MIN 31.7 27.4 23.6 27.1 24.1	REB 2.4 6.4 4.6 2.1 6.3	AST 3.3 2.5 1.5 3.1 1.2 2.5	STL 0.71 1.41 1.06 0.71 0.94	TO 1.9 1.8 1.4 2.5	BLK 0.03 1.00 0.15 0.06 0.45	12. 10. 9. 9.	8 1 9 7 0 0 0	FG 11 11C 11 11C	FGA 19 14C 18 16C 16C	FT 11 5 16 6 6 9	FT 1 1 C C C C C	1 6C 8C 8C 7C 9	7 13C 12C 6C 13C 11	AST 14 6C 7 6C 6C	PTS 27 22C 28 26C 24 30 14C
Latta Meesseman Currie Hartley Vaughn Lawson	MIN 43 42 38 39 38 31	REB AS 6 13 12 6 13 7 1	8 2 6 5 4 3 6 4 6 4 10 1 6 2	TO BL 5 1 5 3 4 2 5 1 4 3 4 1	PTS 25 22 19 26 22 17 14	MIN 31.7 27.4 23.6 27.1 24.1 21.8	REB 2.4 6.4 4.6 2.1 6.3 2.9	AST 3.3 2.5 1.5 3.1 1.2 2.5	STL 0.71 1.41 1.06 0.71 0.94 0.29	TO 1.9 1.8 1.4 2.5 1.4	BLK 0.03 1.00 0.15 0.06 0.45	12. 10. 9. 9.	7 0 0 0 0	FG 11 11C 11 11C 12 9	FGA 19 14C 18 16C 16C 17	FT 11 5 16 6 6 9	FTI 1 C C C C C	1 6C 8C 8C 7C 9	7 13C 12C 6C 13C	AST 14 6C 7 6C 6C 10C	PTS 27 22C 28 26C 24 30
Latta Meesseman Currie Hartley Vaughn Lawson Dolson	MIN 43 42 38 39 38 31 40	REB AS  6  13  12  6  13  7  11	8 2 6 5 4 3 6 4 6 4 10 1 6 2	TO BL 5 1 5 3 4 2 5 1 4 3 4 1 6 4	PTS 25 22 19 26 22 17 14	MIN 31.7 27.4 23.6 27.1 24.1 21.8 18.4	REB 2.4 6.4 4.6 2.1 6.3 2.9 4.4	AST 3.3 2.5 1.5 3.1 1.2 2.5 1.2	STL 0.71 1.41 1.06 0.71 0.94 0.29 0.35	TO 1.9 1.8 1.4 2.5 1.4 1.3	BLK 0.03 1.00 0.15 0.06 0.45 0.04	12. 10. 9. 9. 9. 7. 6.	8 1 9	FG 11 11C 11 11C 12 9 6C	FGA 19 14C 18 16C 16C 17 10C 11C 12C	FT 11 5 16 6 6 6 6 6	FT 1 1 C C C C C	1 6C 8C 8C 7C 9	7 13C 12C 6C 13C 11	AST 14 6C 7 6C 6C 10C 6C	PTS 27 22C 28 26C 24 30 14C
Latta Meesseman Currie Hartley Vaughn Lawson Dolson Ruffin-Pratt Milovanovic Hawkins	MIN 43 42 38 39 38 31 40	REB AS  6  13  12  6  13  7  1  11  8  5	ST ST 8 2 6 5 4 3 6 4 4 10 1 6 2 5 2	TO BL 5 1 5 3 4 2 5 1 4 3 4 1 6 4 4 2	PTS 25 22 19 26 22 17 14 18	MIN 31.7 27.4 23.6 27.1 24.1 21.8 18.4	REB 2.4 6.4 4.6 2.1 6.3 2.9 4.4	AST 3.3 2.5 1.5 3.1 1.2 2.5 1.2 1.3 0.6	STL 0.71 1.41 1.06 0.71 0.94 0.29 0.35	TO 1.9 1.8 1.4 2.5 1.4 1.3 1.7 0.9	BLK 0.03 1.00 0.15 0.06 0.45 0.04 1.09	12. 10. 9. 9. 9. 4.5	7 7 0 0 0 0 5 4	FG 11 11C 11 11C 12 9 6C 7C	FGA 19 14C 18 16C 16C 17 10C	FT 111 5 16 6 6 9 6 5	FT 1 1 C C C 1 C C T T C C T T C C T T C T T C T T C T T C T	1 6C 8C 8C 7C 9 6C 4T	7 13C 12C 6C 13C 11 11C 8C 5C 9C	AST 14 6C 7 6C 6C 10C 6C 5C 2C 2T	PTS 27 22C 28 26C 24 30 14C 18C
Latta Meesseman Currie Hartley Vaughn Lawson Dolson Ruffin-Pratt Milovanovic	MIN 43 42 38 39 38 31 40 29 35 18 16	REB AS 6 13 12 6 13 7 11 8 5 9 1	ST ST 8 2 6 5 4 3 6 4 6 4 10 1 6 2 5 2 2 2 2 2 2 1	TO BL 5 1 5 3 4 2 5 1 4 3 4 1 6 4 4 2 5 1 3 2 0 0	PTS 25 22 19 26 22 17 14 18 14 11 3	MIN 31.7 27.4 23.6 27.1 24.1 21.8 18.4 16.2 11.3 10.6 7.8	REB 2.4 6.4 4.6 2.1 6.3 2.9 4.4 2.9 1.5 3.0 0.2	AST 3.3 2.5 1.5 3.1 1.2 2.5 1.3 0.6 0.5 0.4	STL 0.71 1.41 1.06 0.71 0.94 0.29 0.35 0.71 0.31 0.41	TO 1.9 1.8 1.4 2.5 1.4 1.3 1.7 0.9 1.1 1.0	BLK 0.03 1.00 0.15 0.06 0.45 0.04 1.09 0.12 0.06 0.21	12. 10. 9. 9. 9. 7. 6. 4.5 4.	2S 8 1 9 7 0 0 0 0 5 4 2 0 0	FG 11 11C 11 11C 12 9 6C 7C 4C 7 6	FGA 19 14C 18 16C 16C 17 10C 11C 12C 9T 14	FT 11 5 16 6 6 9 6 5 4 7	FT 11 C C C C C C C C	PA II  1  6C  8C  7C  9  6C  4T  7	7 13C 12C 6C 13C 11 11C 8C 5C 9C	AST 14 6C 7 6C 6C 10C 6C 5C 2C 2T 5	PTS 27 22C 28 26C 24 30 14C 18C 14C 17 16
Latta Meesseman Currie Hartley Vaughn Lawson Dolson Ruffin-Pratt Milovanovic Hawkins Hill Greene	MIN 43 42 38 39 38 31 40 29 35 18 16	REB AS 6 13 12 6 13 7 11 8 5 9 1 2	ST ST 8 2 6 5 4 3 6 4 6 4 10 1 6 2 5 2 2 2 2 2 2 1 1 2	TO BL 5 1 5 3 4 2 5 1 4 3 4 1 6 4 4 2 5 1 3 2 0 0 0 0	PTS 25 22 19 26 22 17 14 18 14 11 3 2	MIN 31.7 27.4 23.6 27.1 24.1 21.8 18.4 16.2 11.3 10.6 7.8 3.9	REB 2.4 6.4 4.6 2.1 6.3 2.9 4.4 2.9 1.5 3.0 0.2 0.6	AST 3.3 2.5 1.5 3.1 1.2 2.5 1.3 0.6 0.5 0.4 0.1	STL 0.71 1.41 1.06 0.71 0.94 0.29 0.35 0.71 0.31 0.41 0.20 0.35	TO 1.9 1.8 1.4 2.5 1.4 1.3 1.7 0.9 1.1 1.0 0.0 0.0	BLK 0.03 1.00 0.15 0.06 0.45 0.04 1.09 0.12 0.06 0.21 0.00	12. 10. 9. 9. 9. 7. 6. 4.5 4.	2S 8 8 .1 9 .7 .0 0 .0 .0 .0 .5 .4 .2 .0 8	FG 11 11C 11 11C 12 9 6C 7C 4C 7 6 7	FGA 19 14C 18 16C 16C 17 10C 11C 12C 9T 14 11	FTT 111 5 166 66 66 6 5 5 44 4 4	FT 11 C C C C C C C C	1 1 6C 8C 8C 7C 9 6C 4T 7 6	7 13C 12C 6C 13C 11 11C 8C 5C 9C 5	AST 14 6C 7 6C 6C 10C 6C 5C 2C 2T 5 6	PTS 27 22C 28 26C 24 30 14C 18C 14C 17 16 17
Latta Meesseman Currie Hartley Vaughn Lawson Dolson Ruffin-Pratt Milovanovic Hawkins Hill	MIN 43 42 38 39 38 31 40 29 35 18 16	REB AS 6 13 12 6 13 7 11 8 5 9 1 2 52 2	ST ST 8 2 6 5 4 3 6 4 4 10 1 6 2 5 2 2 2 2 2 1 1 2 2 2 4 12	TO BL 5 1 5 3 4 2 5 1 4 3 4 1 6 4 4 2 5 1 3 2 0 0 0 0	PTS 25 22 19 26 22 17 14 18 14 11 3 2 92	MIN 31.7 27.4 23.6 27.1 24.1 21.8 18.4 16.2 11.3 10.6 7.8 3.9 205.1	REB 2.4 6.4 4.6 2.1 6.3 2.9 4.4 2.9 1.5 3.0 0.2 0.6 35.4	AST 3.3 2.5 1.5 3.1 1.2 2.5 1.3 0.6 0.5 0.4 0.1	STL 0.71 1.41 1.06 0.71 0.94 0.29 0.35 0.71 0.31 0.41 0.20 0.35 6.88	TO 1.9 1.8 1.4 2.5 1.4 1.3 1.7 0.9 1.1 1.0	BLK 0.03 1.00 0.15 0.06 0.45 0.04 1.09 0.12 0.06 0.21	12. 10. 9. 9. 9. 7. 6. 4.5 4.	2S 8 8 .1 9 .7 .0 0 .0 .0 .0 .5 .4 .2 .0 8	FG 11 11C 11 11C 12 9 6C 7C 4C 7 6	FGA 19 14C 18 16C 16C 17 10C 11C 12C 9T 14	FT 11 5 16 6 6 9 6 5 4 7	FT 11 C C C C C C C C	PA II  1  6C  8C  7C  9  6C  4T  7	7 13C 12C 6C 13C 11 11C 8C 5C 9C	AST 14 6C 7 6C 6C 10C 6C 5C 2C 2T 5	PTS 27 22C 28 26C 24 30 14C 18C 14C 17 16



# 

Date Opponent Team/Opp Home Road Total High Scoring High Rebounds High Assists Opponent Scoring Atten
May 27 @Tulsa W 95- 90(OT) 0-0 1-0 1-0 Latta-27 Langhorne-9 Tied with-3 Hodges-22 7,381
Jun 2 ATLANTA L 63- 73 0-1 1-0 1-1 Langhorne-15 Meesseman-6 Latta-7 McCoughtry-15 8,938  Vaughn-6
Jun 7 @Connecticut W 66- 62
Jun 8 MINNESOTA W 85- 80 1-1 2-0 3-1 Latta-24 Vaughn-6 Latta-5 M. Moore-22 7,870
Langhorne-6
Currie-6
Jun 16 INDIANA W 64- 60 2-1 2-0 4-1 Latta-17 Currie-9 Currie-5 Zellous-17 6,649
Langhorne-9
Jun 18 @Seattle L 86- 96(OT) 2-1 2-1 4-2 Langhorne-23 Langhorne-7 Latta-6 Thompson-30 4,579
Snow-7
Jun 21 @Phoenix L 82- 90 2-1 2-2 4-3 Latta-22 Currie-8 Latta-5 Taurasi-31 9,636
Jun 23 @Los Angeles L 69- 79 2-1 2-3 4-4 Hill-16 Langhorne-13 Tied with-4 Harding-22 9,651
Langhorne-16
Jun 27 PHOENIX L 97-101 2-2 2-3 4-5 Langhorne-27 Currie-6 Latta-9 Taurasi-26 7,950
Latta-6
Jun 28 @Atlanta L 75- 86 2-2 2-4 4-6 Currie-20 Langhorne-5 McKenith-3 McCoughtry-21 5,512
Ruffin-Pratt-3
Jun 30 TULSA W 84- 61 3-2 2-4 5-6 Latta-15 Currie-8 Ajavon-3 Hodges-16 6,511
Langhorne-8
Snow-8
Jul 6 SEATTLE W 62- 59 4-2 2-4 6-6 Langhorne-12 Snow-13 Ajavon-3 Stricklen-20 6,174
Latta-3
Jul 10 @Chicago     L 85- 89     4-2     2-5     6-7     Langhorne-18     Langhorne-8     Latta-6     Fowles-26     14,201       Jul 12 @San Antonio     W 83- 73     4-2     3-5     7-7     Langhorne-14     Vaughn-8     Ajavon-5     Perkins-22     11,268
Jul 16 SAN ANTONIO W 86- 64 5-2 3-5 8-7 Langhorne-13 Langhorne-9 Hill-5 Johnson-12 6,843
Ruffin-Pratt-13 Perkins-12 Johnson-12 6,843
Jul 19 @Indiana L 70- 77 5-2 3-6 8-8 Latta-16 Langhorne-7 Latta-3 Zellous-16 6,434
Jul 21 INDIANA L 52- 65 5-3 3-6 8-9 Currie-15 Snow-7 Ajavon-2 Catchings-23 6,516 Hill-2
Latta-2
Jul 24 CHICAGO W 82- 78 6-3 3-6 9-9 Latta-18 Currie-9 Latta-13 Fowles-21 14,411
Jul 31 NEW YORK L 78- 88 6-4 3-6 9-10 Ajavon-20 Vaughn-12 Meesseman-4 Braxton-22 6,711
Aug 2 @Chicago L 78-85 6-4 3-7 9-11 Ajavon-19 Snow-6 Latta-6 Fowles-32 5,134
Aug 4 LOS ANGELES L 57- 75 6-5 3-7 9-12 Langhorne-23 Langhorne-7 Latta-5 Ogwumike-22 7,092 Aug 6 @New York L 88- 93 6-5 3-8 9-13 Langhorne-24 Langhorne-11 Latta-4 Montgomery-21 8,907
Pondexter-21
Aug 8 @Minnesota W 79- 75 6-5 4-8 10-13 Latta-24 Snow-11 Ajavon-5 M. Moore-24 8,723
Aug 11 CONNECTICUT W 74- 63 7-5 4-8 11-13 Langhorne-18 Langhorne-9 Ajavon-8 Charles-18 7,725
Snow-9
Aug 16 @New York W 66- 57 7-5 5-8 12-13 Ajavon-16 Currie-7 Ajavon-7 K. Smith-14 6,157
Latta-7
Aug 18 @Atlanta L 58- 76 7-5 5-9 12-14 Latta-12 Langhorne-9 McKenith-3 Hayes-23 4,873
Latta-3
Aug 20 CHICAGO L 73- 79 7-6 5-9 12-15 Vaughn-21 Langhorne-9 Latta-5 Delle Donne-24 6,471
Aug 23 ATLANTA W 74- 64 8-6 5-9 13-15 Currie-15 Vaughn-10 Latta-4 McCoughtry-17 7,088
Aug 28 @Atlanta W 85- 80(OT) 8-6 6-9 14-15 Currie-15 Langhorne-10 Latta-10 McCoughtry-23 4,415
Hill-15
Latta-15
Sep 6 @Connecticut L 70- 77  8-6  6-10 14-16 Langhorne-16 Langhorne-11 Tied with-2 White-26 5,611
Sep 8 CHICAGO L 79- 93 8-7 6-10 14-17 Latta-18 Vaughn-8 Latta-7 Delle Donne-22 9,060
Sep 10 @Indiana W 69- 67 8-7 7-10 15-17 Latta-15 Langhorne-10 Latta-4 January-16 8,444
Vaughn-15
Sep 13 CONNECTICUT W 82- 56 9-7 7-10 16-17 Latta-19 Vaughn-10 Latta-5 Bass-13 7,779
Sep 15 NEW YORK W 70- 52 10-7 7-10 17-17 Hill-16 Vaughn-12 Meesseman-3 Bone-11 9,454

```
-FIELD GOALS- -3-POINT FG-- -FREE THROWS- --REBOUNDS--
          G GS MIN FG FGA PCT FG FGA PCT FT FTA PCT OFF DEF TOT AST PF DQ STL TO BLK PTS AVG
PLAYER
         34 34 1072 158 403 .392 72 182 .396 83 92 .902 12 76 88 150 67 0 29 64 1 471 13.9
Latta
          34 34 973 169 328 .515 1 8 .125 69 106 .651 81 164 245 45 65 0 31 79 10 408 12.0
Langhorne
Currie
          34 34 881 121 302 .401 22 64 .344 92 113 .814
                                                     33 136 169
                                                                51 100
          34 27 772 95 261 .364 19 62 .306 94 119 .790 24 35 59 99 74 0 32 75 3 303 8.9
Ajavon
Vaughn
         34 15 680 99 233 .425 0 1 .000 35 46 .761 50 126 176 22
                                                                  78
                                                                     1 24
Hill
         34 7 593 63 192 .328 35 105 .333 59 70 .843 8 50 58 51 30 0 23 38 3 220
         34 18 571 73 154 .474 0 0 --- 28 34 .824 50 113 163 20
                                                                 78 1 16 34 25 174 5.1
Snow
Ruffin-Pratt 34 0 503 51 142 .359 1 7 .143 47 60 .783 33 62 95 26 57 0 22 22 8 150 4.4
         34 1 498 66 148 .446 0 2 .000 17 21 .810 40 66 106 42 54 0 19 29 24 149 4.4
Meesseman
          32 0 282 29 78 .372 7 22 .318 25 34 .735 4 32 36 33
                                                                 21 0 19 22 2 90 2.8
Hollingsworth 7 0 42 5 9 .556 0 0 --- 2 4 .500 2 8 10 2 8 0 2 1 2 12 1.7
         2 0 8 0 1 .000 0 0 --- 0 0 --- 0 2 2 0 2 0 0 1 0
          34 - 6875 929 2251 .413 157 453 .347 551 699 .788 337 870 1207 541 634 2 256 512 123 2566 75.5
MYSTICS
          34 - 6875 949 2298 .413 164 520 .315 501 645 .777 349 822 1171 610 622 3 249 479 141 2563 75.4
OPPONENTS
```

-- SINGLE-GAME HIGHS -- ----- AVERAGE PER GAME ----- ----- -- CAREER HIGHS (C=SET, T=TIED THIS SEASON)-PLAYER MIN REB AST ST TO BL PTS MIN REB AST STL TO BLK PTS FG FGA FT FTA REB AST PTS 42 7 13 3 4 1 27 31.5 2.6 4.4 0.85 1.9 0.03 13.9 11 19 11C 11C 7C 14 Latta Langhorne 41 13 4 3 5 1 27 28.6 7.2 1.3 0.91 2.3 0.29 12.0 13 24 9 13 16 Currie 35 9 5 4 5 1 23 25.9 5.0 1.5 1.15 1.8 0.24 10.5 11 18 13 16 11 36 5 8 5 6 1 20 22.7 1.7 2.9 0.94 2.2 0.09 8.9 10 21 10 Ajavon 13 32 12 3 3 4 3 21 20.0 5.2 0.6 0.71 1.5 1.09 6.9 12 15 6C 6T 12T 5 Vaughn 31 5 5 3 3 2 16 17.4 1.7 1.5 0.68 1.1 0.09 6.5 Hill 9 12 23 28 13 3 2 3 3 12 16.8 4.8 0.6 0.47 1.0 0.74 5.1 10 20 6 24 Ruffin-Pratt 22 7 3 3 2 2 13 14.8 2.8 0.8 0.65 0.6 0.24 4.4 6C 9C 7C 7C 3C 13C 26 6 4 3 3 4 12 14.7 3.1 1.2 0.56 0.9 0.71 4.4 6C 11C 4C 4C 6C 4C 12C Meesseman 20 4 3 3 3 1 11 8.8 1.1 1.0 0.59 0.7 0.06 2.8 4C 8C 3C 4C 4C 3C 11C McKenith Hollingsworth 10 4 1 1 1 1 4 6.0 1.4 0.3 0.29 0.1 0.29 1.7 5 9 9 13 4 2 0 0 1 0 0 3.8 1.0 0.0 0.00 0.5 0.00 0.0 6 11 Moore MYSTICS 225 48 24 13 22 7 97 202.2 35.5 15.9 7.53 15.1 3.62 75.5 38 84 42 55 51 29 107 OPPONENTS 225 47 26 16 26 9 101 202.2 34.4 17.9 7.32 14.1 4.15 75.4 41 94 40 51 50 31 110

WASHINGTON MYSTICS

99



Date Atten.	Opponent Team/Opp Home Road Total High Scoring High Rebounds High Assists Opponent Scoring
May 19	CHICAGO L 57- 69  0-1  0-0  0-1  Langhorne-16  Langhorne-8  Quinn-5  Fowles-23  11,415
May 26	TULSA W 64- 61 1-1 0-0 1-1 Ajavon-19 Langhorne-10 Ajavon-3 Latta-16 11,866
	Langhorne-3
May 30	MINNESOTA L 77- 79 1-2 0-0 1-2 Ajavon-20 Robinson-5 Lacy-4 Brunson-16 8,131
	Moore-16
Jun 1	@Chicago L 63- 65  1-2  0-1  1-3  Currie-15  Snow-9  Ajavon-4  Prince-31  4,078
	Lacy-4
Jun 3	@Cnct. L 86- 94  1-2  0-2  1-4  Langhorne-25  Currie-8  Ajavon-3  Charles-30  7,065
	Currie-3
Jun 8	NEW YORK L 70- 76  1-3  0-2  1-5  Langhorne-24  Snow-12   Ajavon-4  Pondexter-25  9,108
	Quinn-4
Jun 15	INDIANA W 67- 66 2-3 0-2 2-5 Langhorne-22 Langhorne-13 Bobbitt-5 Catchings-15 8,050
Jun 18	@LA L 70-101 2-3 0-3 2-6 Snow-15 Snow-7 Thomas-5 Ogwumike-24 8,612
Jun 20	@Phoenix L 77- 80 2-3 0-4 2-7 Snow-21 Snow-9 Ajavon-7 Bonner-19 5,751
Jun 24	@Seattle L 55- 72 2-3 0-5 2-8 Langhorne-21 Langhorne-6 Bobbitt-5 Bird-14 6,979
	Snow-6 Wauters-14
Jun 26	SEATTLE L 71- 79 2-4 0-5 2-9 Langhorne-20 Langhorne-10 Bobbitt-8 Bird-25 6,645
Jun 29	CNCT. L 64- 77 2-5 0-5 2-10 Currie-21 Snow-9 Bobbitt-7 Jones-20 6,975
Jul 1	PHOENIX W 90- 77 3-5 0-5 3-10 Langhorne-22 Snow-9 Bobbitt-5 Houston-26 10,789
Jul 6	SAN AN. L 73- 78 3-6 0-5 3-11 Currie-15 Wisdom-Hylton-6 Currie-6 Young-18 6,522
Jul 8	@Tulsa L 62- 78
	Thomas-4
Jul 10	CNCT. L 70- 77 3-7 0-6 3-13 Langhorne-15 Snow-11 Bobbitt-4 Lawson-17 12,569
	Thomas-4
Jul 11	@Cnct. L 73- 85 3-7 0-7 3-14 Langhorne-19 Snow-7 Thomas-4 Jones-22 7,804
Jul 13	@New York W 70- 53 3-7 1-7 4-14 Langhorne-24 Langhorne-6 Ajavon-4 Pondexter-22 14,715
Aug 16	@Indiana L 66- 84 3-7 1-8 4-15 Currie-12 Currie-7 Currie-3 Larkins-16 6,834
7~ 17	Snow-7  @Minnesota L 69- 98  3-7  1-9  4-16 Langhorne-12 Snow-9  Novosel-4 Augustus-20  10,933
Aug 17	Currie-12
	Wisdom-Hylton-12
Aug 19	CHICAGO W 75- 71(OT) 4-7 1-9 5-16 Ajavon-22 Langhorne-8 Thomas-8 Prince-18 8,489
Aug 21	@San An. L 72- 75 4-7 1-10 5-17 Langhorne-17 Langhorne-6 Tied with-3 Hammon-22 5,913
	Thomas-17
Aug 24	ATLANTA L 69- 81 4-8 1-10 5-18 Ajavon-20 Langhorne-10 Bobbitt-4 Price-19 9,697
	Novosel-4
Aug 28	@Indiana L 68- 83
	Quinn-5
Aug 30	@Atlanta L 59- 82
	Wisdom-Hylton-7 Langhorne-3
	Thomas-3
Sep 1	@New York L 73- 79 4-8 1-13 5-21 Currie-20 Langhorne-8 Currie-4 Carson-20 6,245
Sep 4	CNCT. L 70- 77 4-9 1-13 5-22 Langhorne-23 Langhorne-9 Thomas-5 Charles-20 5,980
Sep 7	LA L 68- 96 4-10 1-13 5-23 Currie-16 Snow-7 Currie-3 Toliver-18 7,468
	Parker-18
Sep 9	@Atlanta L 68- 93     4-10 1-14 5-24 Langhorne-12 Robinson-13     Quinn-3     Harding-15     6,898
	Quinn-12 Thomas-3 Price-15
Sep 12	@New York L 62- 75  4-10 1-15 5-25 Currie-24  Langhorne-6  Thomas-7  Pondexter-22  5,717
Sep 14	ATLANTA L 74-82 4-11 1-15 5-26 Currie-20 Robinson-7 Ajavon-4 McCoughtry-26 7,368
Sep 16	NEW YORK L 68- 75 4-12 1-15 5-27 Thomas-16 Robinson-10 Robinson-3 Pondexter-30 8,087
Sep 21	INDIANA L 53- 66 4-13 1-15 5-28 Currie-16 Robinson-7 Wisdom-Hylton-4 Phillips-19 7,702
Sep 22	@Chicago L 58- 77  4-13 1-16 5-29 Currie-15  Robinson-7  Currie-4  Vandersloot-20  6,721

Through September 23 (5-29) WASHINGTON MYSTICS 2012 REGULAR SEASON STATISTICS

-FIELD GOALS- -3-POINT FG-- -FREE THROWS- --REBOUNDS--

PLAYER G GS MIN FG FGA PCT FG FGA PCT FT FTA PCT OFF DEF TOT AST PF DQ STL TO BLK PTS AVG 31 31 999 190 338 .562 1 8 .125 75 117 .641 75 119 194 42 6.5 0 46 75 4 456 14.7 Langhorne 34 28 820 129 319 .404 22 80 .275 127 164 .774 28 94 122 34 23 763 107 282 .379 35 96 .365 29 43 .674 14 Thomas 67 81 94 52 0 2.9 33 22 712 82 274 .299 31 103 .301 67 81 .827 20 Ajavon 40 60 30 18 666 72 182 .396 31 77 .403 19 26 .731 18 70 8.8 54 32 0 2.2 29 6 194 Ouinn Snow 32 21 643 81 155 .523 0 1 .000 28 36 .778 59 114 173 19 Wisdom-Hylton 34 2 501 61 127 .480 0 1 .000 14 19 .737 41 56 97 32 52 0 24 40 27 136 4.0 20 1 259 29 81 .358 5 21 .238 14 18 .778 10 32 42 2.5 Lacy Novosel 31 0 306 34 101 .337 9 41 .220 22 29 .759 19 22 41 23 16 0 14 19 3 99 3.2 33 14 535 48 117 .410 0 1 .000 7 20 .350 38 72 110 29 71 Ω 39 24 103 3.1 Robinson Castro Marques 11 0 132 14 53 .264 1 6 .167 5 7 .714 4 8 12 8 8 0 3 8 0 34 3.1 6 5 72 6 23 .261 0 3 .000 5 10 .500 3 5 8 6 10 0 8 0 17 Cantv 28 5 418 29 88 .330 9 40 .225 11 18 .611 11 22 33 72 38 1 14 35 2 78 2.8 Bobbitt 34 - 6825 882 2140 .412 144 478 .301 423 588 .719 340 721 1061 530 628 2 293 571 118 2331 68.6 MYSTICS OPPONENTS 34 - 6825 981 2132 .460 170 462 .368 529 677 .781 325 782 1107 602 542 1 301 530 128 2661 78.3

-- SINGLE-GAME HIGHS -- ------ AVERAGE PER GAME ------ -CAREER HIGHS (C=SET, T=TIED THIS SEASON)-

PLAYER MIN REB AST ST TO BL PTS MIN REB AST STL TO BLK PTS FG FGA FT FTA REB AST 43 13 3 4 5 1 25 32.2 6.3 1.4 1.48 2.4 0.13 14.7 1.3 13 Langhorne Currie 33 8 6 4 5 2 24 24.1 3.6 1.7 1.03 1.7 0.21 12.0 11 18 13 16 11 34 6 8 3 6 2 18 22.4 2.4 2.8 0.85 2.2 0.21 8.2 Thomas 16C Ajavon 7 7 7 2 22 21.6 1.8 2.0 1.61 2.0 0.18 7.9 10 21 10 13 35 9 5 3 5 1 18 22.2 2.9 1.8 0.73 1.0 0.20 6.5 9 9C 14 Ouinn 32 12 2 2 4 4 21 20.1 5.4 0.6 0.59 1.7 0.84 5.9 10 Wisdom-Hylton 31 7 4 3 4 5 12 14.7 2.9 0.9 0.71 1.2 0.79 4.0 16 1.3 26 6 4 3 4 1 12 13.0 2.1 1.3 0.65 1.2 0.25 3.9 7 12C Lacy 22 6 4 4 3 2 12 9.9 1.3 0.7 0.45 0.6 0.10 3.2 5C 7C 6C 4C 10C 4C 12C Novosel Robinson 35 13 3 2 4 3 10 16.2 3.3 0.9 0.58 1.2 0.73 3.1 27 5 2 2 2 0 9 12.0 1.1 0.7 0.27 0.7 0.00 3.1 13 24 10 18 Castro Marques 17 3 2 1 5 0 5 12.0 1.3 1.0 0.33 1.3 0.00 2.8 Canty Bobbitt 31 4 8 4 5 1 10 14.9 1.2 2.6 0.50 1.3 0.07 2.8 6 12 225 41 24 12 32 9 90 200.7 31.2 15.6 8.62 16.8 3.47 68.6 38 84 42 55 51 29 107 MYSTICS OPPONENTS 225 43 29 16 22 8 101 200.7 32.6 17.7 8.85 15.6 3.76 78.3 41 94 40 51 50 31 110

WASHINGTON MYSTICS



WASHINGTON MYSTICS	
	th Assists Opponent Scoring Atten.
Jun 4 @Connecticut L 73- 89 0-0 0-1 0-1 Anosike-16 Anosike-7 Ajavon	
Langhorne-16 Miller-4	
Jun 9 @Atlanta W 98- 90(OT) 0-0 1-1 1-1 Langhorne-30 Anosike-13 Mille	er-5 de Souza-20 5,020
Jun 11 CHICAGO L 77- 84 0-1 1-1 1-2 Ajavon-24 Anosike-6 Ajavon-	4 Fowles-23 11,943
Ajavon-6 Miller-4	
Coleman-6	
Jun 16 CONNECTICUT L 71- 79 0-2 1-1 1-3 Miller-19 Anosike-13 Mille	r-5 Charles-26 7,028
Jun 18 @Tulsa   L 59- 77   0-2 1-2 1-4   Coleman-12   Langhorne-12   Ajavon-	4 Latta-22 4,423
Langhorne-12	
Jun 21 INDIANA L 80- 89 0-3 1-2 1-5 Langhorne-23 Langhorne-9 Anosi	ke-4 Zellous-21 7,980
Jun 26 TULSA W 83- 63 1-3 1-2 2-5 Langhorne-23 Coleman-12 Ajavon-	6 Cambage-15 10,675
Jul 3 SEATTLE L 63- 73 1-4 1-2 2-6 Dunlap-19 Anosike-10 Ajavon-4	Cash-19 11,604
Miller-4	
Jul 5 @Chicago L 65- 78 1-4 1-3 2-7 Coleman-14 Anosike-10 Thomas-4	Fowles-34 3,187
Jul 9 @Indiana L 57- 68 1-4 1-4 2-8 Anosike-12 Coleman-9 Miller-4	*
Jul 12 @Seattle L 71- 79 1-4 1-5 2-9 Coleman-16 Coleman-9 Ajavon-	
Jul 15 @Phoenix L 64- 78 1-4 1-6 2-10 Langhorne-17 Anosike-10 Ajavon	-3 Dupree-20 9,075
Coleman-3	
Miller-3	
Jul 17 @Los Angeles W 89- 85(OT) 1-4 2-6 3-10 Ajavon-29 Langhorne-14 La	
Jul 20 ATLANTA L 79- 86 1-5 2-6 3-11 Langhorne-24 Anosike-14 Miller Jul 26 SAN ANTONIO L 67- 73 1-6 2-6 3-12 Langhorne-19 Anosike-8 Thom	-6 McCoughtry-33 13,954 has-5 Hammon-22 11,331
-	ike-3 Pondexter-19 6,808
	ike-3 rondexter-19 0,000
Jul 29 INDIANA L 59- 61 1-7 2-7 3-14 Ajavon-19 Walker-10 Ajavon-	4 Catchings-16 11,587
Aug 6 NEW YORK W 91- 81 2-7 2-7 4-14 Ajavon-32 Anosike-9 Ajavon-5	
Langhorne-9	10114011661 21 10,711
Aug 9 ATLANTA L 70- 72 2-8 2-7 4-15 Ajavon-28 Coleman-10 Anosike-	4 McCoughtry-19 9,536
Aug 12 NEW YORK W 64- 63 3-8 2-7 5-15 Langhorne-18 Anosike-11 Ajavon	
Coleman-3	
Aug 13 @Connecticut L 75- 82 3-8 2-8 5-16 Langhorne-17 Anosike-7 Mill	er-6 Charles-16 6,717
Montgomery-16	
Aug 16 @New York L 66- 69 3-8 2-9 5-17 Langhorne-25 Langhorne-6 Ajav	on-5 Pondexter-26 6,223
Aug 18 MINNESOTA L 62- 81 3-9 2-9 5-18 Ajavon-15 Coleman-5 Miller	-4 Augustus-18 9,483
Langhorne-5	
Walker-5	
Aug 20 CHICAGO L 70- 71 3-10 2-9 5-19 Ajavon-23 Anosike-10 Thomas-	4 Fowles-25 10,273
Ajavon-4	
Aug 21 @Indiana L 51- 83 3-10 2-10 5-20 Langhorne-11 Langhorne-7 Ajavo	n-3 Douglas-15 7,935
Thomas-11	
	homas-5 Parker-19 8,441
	orne-5 Prince-18 4,434
Aug 28 PHOENIX L 79- 86 3-12 2-11 5-23 Langhorne-27 Langhorne-12 Ajavo	n-5 Dupree-27 11,614
Thomas-5	2 21 2 21
Aug 30 @Minnesota L 56- 73 3-12 2-12 5-24 Langhorne-13 Anosike-7 Thomas	
Sep 1 ATLANTA W 85- 81 4-12 2-12 6-24 Langhorne-25 Gardin-10 Thomas- Langhorne-10	5 McCoughtry-30 7,954
Sep 2 @Atlanta L 73- 95 4-12 2-13 6-25 Thomas-19 Walker-8 Miller-4	Price-19 6,579
Sep 4 CONNECTICUT L 48- 79 4-13 2-13 6-26 Currie-13 Gardin-10 Thomas	,
Sep 4 CONNECTION 1 40- 79 4-13 2-13 6-26 Currie-13 Gardin-10 Inomas Miller-2	2 Charles 24 15,405
Sep 7 @Indiana L 69- 87 4-13 2-14 6-27 Langhorne-18 Langhorne-15 Ajavon	-3 Douglas-21 8,514
Sep 10 @San Antonio L 74- 82  4-13 2-15 6-28 Ajavon-15  Anosike-9  Ajavon	
Langhorne-9	1 1 1 1 1 1 1 1 1 1 1 1 1 1 1 1 1 1 1 1

(6-28)

```
-FIELD GOALS- -3-POINT FG-- -FREE THROWS- --REBOUNDS--
          G GS MIN FG FGA PCT FG FGA PCT FT FTA PCT OFF DEF TOT AST PF DQ STL TO BLK PTS AVG
PLAYER
          31 31 1063 227 425 .534 1 8 .125 108 152 .711 96 139 235 51 72 0 39 102 15 563 18.2
          34 33 1065 174 445 .391 37 134 .276 116 140 .829 30 50 80 105 109 1 57 105 9 501 14.7
Aiavon
          4 1 77 15 35 .429 1 8 .125 16 16 1.000 7 10 17 4 11
                                                                  0 7 10 0 47 11.8
          34 28 918 107 278 385 53 144 368 25 37 676 46 118 164 47
                                                                   80 1 24 54 14 292 8.6
Coleman
          34 29 943 86 225 .382 49 111 .441
                                          30
                                              38 .789
                                                      22
                                                        56 78
                                                                95
                                                                    70
                                                                          23
          34 29 924 75 216 .347 0 1 .000 89 121 .736 83 162 245 47
Anosike
                                                                   87
                                                                      1
                                                                         49 59 28
                                                                                   239
Thomas
          34 6 655 85 241 .353 24 77 .312 24
                                            36 .667
                                                     1.3
                                                        60
                                                            7.3
            30 5 489 57 144 .396 0 3 .000 36 49 .735 46 50
                                                                    72
Walker (TOT)
                                                             96
                                                                2.4
                                                                       1
                                                                          10 45 7 150 5.0
Walker (WAS)
            20 5 409 49 125 .392 0
                                    3 .000 28
                                              38 .737
                                                      36
                                                          44
                                                             80
                                                                 2.4
                                                                     60
                                                                        1
                                                                           8 34 7
Christmas
          14 0 142 13 42 .310 5 23 .217 16 23 .696 9 8 17 1 16 0 8 9 1 47 3.4
          26 3 219 25 57 .439 1 2 .500 8 17 .471 17 26 43 11 19 0 18
                                                                         15 5 59 2.3
Dunlap
Phillips
          10 0 54 7
                      13 .538 0
                                0 --- 5 10 .500 10 6 16 0 12 0
                                                                    0 3
                                                                          3
          28 5 391 14 59 .237 0 8 .000 15 29 .517 22 53 75 27 39 0 24 26 13 43 1.55
Gardin
          3 0 16 1 4 .250 0 1 .000 1 1 1.000 0 3 3 0 2 0 0 2 1
          34 - 6875 878 2165 .406 171 520 .329 481 658 .731 391 735 1126 476 637 5 282 576 113 2408 70.8
MYSTICS
OPPONENTS
           34 - 6875 995 2142 .465 157 407 .386 531 664 .800 303 779 1082 589 601 3 318 492 167 2678 78.8
             -- SINGLE-GAME HIGHS -- ------ AVERAGE PER GAME ------ -CAREER HIGHS (C=SET, T=TIED THIS SEASON)-
PLAYER
          MIN REB AST ST TO BL PTS MIN REB AST STL TO BLK PTS FG FGA FT FTA REB AST PTS
            45 15 5 3 11 2 30 34.3 7.6 1.6 1.26 3.3 0.48 18.2 13T 24C 9
                                                                         13Т
Langhorne
           43 6 7 5 7 2 32 31.3 2.4 3.1 1.68 3.1 0.26 14.7 10T 21 10C 13
Ajavon
                                                                             9
           25 6 2 3 3 0 14 19.3 4.3 1.0 1.75 2.5 0.00 11.8 11 18 13 16 11
Currie
Coleman
           44 12 3 3 5 2 21 27.0 4.8 1.4 0.71 1.6 0.41 8.6
                                                              8C
                                                                14T 5
                                                                          12C 5 21C
           40 5 6 2 9 1 19 27.7 2.3 2.8 0.68 1.8 0.24
                                                        7.4
                                                              8 17
                                                                        9 12
Miller
                                                                     8
           44 14 4 7 5 4 29 27.2 7.2 1.4 1.44 1.7 0.82 7.0
                                                              9 20C 13C 18C 16
Anosike
                                                              7C 14C 3C 5C 8C 5C 19C
           38 8 5 3 5 2 19 19.3 2.1 1.9 0.74 1.6 0.26 6.4
Thomas
             30 10 4 2 5 2 12 16.3 3.2 0.8 0.33 1.5 0.23 5.0 11
Walker (TOT)
             30 10 4 2 5 2 12 20.5 4.0 1.2 0.40 1.7 0.35 6.3
Walker (WAS)
Christmas
            27 4 1 3 3 1 13 10.1 1.2 0.1 0.57 0.6 0.07 3.4
                                                              4T 10
                                                                      5C 6C 4T 1T 13C
           34 8 3 5 2 3 19 8.4 1.7 0.4 0.69 0.6 0.19 2.3
                                                            7C 14C 5C 7C 8C 3C 19C
Dunlap
Phillips
            13 6 0 0 2 1 7 5.4 1.6 0.0 0.00 0.3 0.30 1.9
                                                              3C
                                                                 3C
Gardin
           26 10 3 6 2 2 8 14.0 2.7 1.0 0.86 0.9 0.46 1.5
                                                              9 13
                                                                     6 10 14
           7 2 0 0 2 1 3 5.3 1.0 0.0 0.00 0.7 0.33 1.0 2
                                                               3T 2
Cheek
MYSTICS
           225 46 20 15 29 9 98 202.2 33.1 14.0 8.29 16.9 3.32 70.8 38 84 42 55 51 29 107
           225 40 26 17 23 10 95 202.2 31.8 17.3 9.35 14.5 4.91 78.8 41 94 40 51 50 31 110
OPPONENTS
```

2011 REGULAR SEASON STATISTICS

WASHINGTON MYSTICS



Date Opponent Team/Opp Home Road Total High Scoring	High Rebounds High Assists Opponent Scoring Atter
	anghorne-8 Harding-3 Catchings-12 9,752
	Sutton-Brown-12
	Langhorne-9 Harding-4 Houston-19 9,985
Melvin-9	<u>,                                     </u>
May 21 NEW YORK W 77- 61 1-0 2-0 3-0 Harding-21 L	anghorne-11 K. Smith-4 Pondexter-14 10,158
May 23 @Connecticut L 65- 80 1-0 2-1 3-1 Langhorne-16	
May 25 @Seattle L 76- 82 1-0 2-2 3-2 Currie-24 S	anford-6 Harding-3 Bird-16 6,612
	Wright-16
May 28 @Los Angeles L 75- 81 1-0 2-3 3-3 K. Smith-15	Langhorne-10 Harding-8 Parker-30 13,154
May 30 CONNECTICUT W 69- 65 2-0 2-3 4-3 Currie-18	Langhorne-16 Harding-9 Charles-13 8,602
	Langhorne-8 Ajavon-4 de Souza-23 8,986
Melvin-8 Hardin	g-4 McCoughtry-23
	urrie-8 Harding-5 Fowles-23 3,107
Langhorne-8 Curr	<u>ie-5</u>
	anghorne-9 Currie-4 Pondexter-20 8,492
Jun 19 CHICAGO W 65- 61(OT) 4-1 3-3 7-4 K. Smith-17	Langhorne-10 Harding-6 Fowles-17 9,034
Jun 24 LOS ANGELES W 68- 53 5-1 3-3 8-4 Langhorne-27	Langhorne-14 Harding-4 Toliver-11 8,160
	Langhorne-13 Currie-4 Perkins-20 3,419
	Langhorne-10 K. Smith-6 Taurasi-18 7,547
	Langhorne-10 Ajavon-4 Catchings-17 8,464
Harding-4	
Sanford-4	
	anghorne-9 Harding-6 Dupree-23 5,509
	Taylor-23
	eman-10 Harding-4 Robinson-16 3,516
Coleman-4	
R. BRITEII I	Torobours 10 Handing A Bandouton 17 10 100
	Langhorne-10 Harding-4 Pondexter-17 18,162 Langhorne-9 Harding-6 Fowles-13 8,790
	Langhorne-15 K. Smith-5 McCoughtry-23 14,347
	Langhorne-13 Harding-3 January-19 9,786
Jul 27 @Connecticut L 78- 88 8-3 5-6 13-9 Langhorne-23	
Melvin-3	Cullie 9 Coleman 9 Cones 29 Cy 322
K. Smith-3	
	Langhorne-9 Harding-5 Holdsclaw-17 9,212
Jul 30 @Indiana W 77- 73 8-4 6-6 14-10 Harding-33	
	Douglas-16
Aug 1 TULSA W 87- 62 9-4 6-6 15-10 Currie-15 Co	leman-10 Harding-4 Jackson-14 9,008
	man-4
Aug 3 @Atlanta W 86- 78 9-4 7-6 16-10 K. Smith-18	Langhorne-12 Harding-6 McCoughtry-30 9,072
Aug 6 @New York L 77- 85 9-4 7-7 16-11 Currie-23	Currie-6 Ajavon-2 Pondexter-23 11,465
Melvin-6 Colema	n-2
K. Smith-2	
Aug 8 @Connecticut L 67- 76 9-4 7-8 16-12 Langhorne-14	Langhorne-7 Harding-3 Charles-17 7,076
	Jones-17
Aug 10 CONNECTICUT W 84- 74 10-4 7-8 17-12 Langhorne-23	Langhorne-10 Harding-6 Montgomery-17 8,180
	Langhorne-14 K. Smith-4 Wright-13 7,752
	Whalen-13
	Langhorne-7 Tied with-3 Cash-15 9,438
Aug 17 @San Antonio W 76- 66 12-4 8-8 20-12 Langhorne-21	Langhorne-12 K. Smith-6 Young-19 6,801
	Langhorne-7 Harding-2 Pondexter-28 13,109
Coleman-2	Langhorne-7 Harding-2 Pondexter-28 13,109  Langhorne-11 Harding-8 McCoughtry-19 9,570

```
(22-12)
                                                     2010 REGULAR SEASON STATISTICS
                          WASHINGTON MYSTICS
                -FIELD GOALS- -3-POINT FG-- -FREE THROWS- --REBOUNDS--
PLAYER
         G GS MIN FG FGA PCT FG FGA PCT FT FTA PCT OFF DEF TOT AST PF DQ STL TO BLK PTS AVG
Langhorne 34 34 1158 221 375 .589 1 6 .167 112 145 .772 98 232 330 39 74 0 30 90 7 555 16.3
        34 34 891 146 335 .436 37 83 .446 150 171 .877 43 120 163 55 120 2 49 89 14 479 14.1
Currie
Harding
        34 34 1130 157 353 .445 15 52 .288 82 107 .766 17 86 103 137 67 0 47 94 6 411 12.1
K. Smith 33 33 1016 109 276 .395 54 149 .362 42 55 .764 13 57 70 85 94
                                                                     0 24 53 5 314 9.5
Coleman 34 1 663 75 189 .397 41 102 .402 31 41 .756 25 87 112 50 67 1 29
       34 22 608 76 159 .478 0 0 --- 53 76 .697 51 92 143
                                                                     2.5
                                                                         68
                                                                           8
Sanford
                                                           25 100
                                                                  1
         34 0 497 66 191 .346 9 49 .184 58
                                           75 .773
                                                     37 53
                                                                   0
Ajavon
                                                  16
                                                            47
                                                               60
                                                                     38
        34 12 659 75 173 .434 0 0 --- 27 42 .643 70 89 159 23
                                                               71 0 24 41 17 177 5.2
Melvin
        17 0 117 15 31 .484 0 1 .000 6 12 .500 4 12 16 3 20 1 5 6 8
Monroe
Houts
        20 0 110 6 16 .375 3 12 .250 2 2 1.000 4 9 13 9 9 0 6 7 0 17 0.9
MYSTICS
         34 - 6850 946 2098 .451 160 454 .352 563 726 .775 341 821 1162 473 682 5 277 589 79 2615 76.9
OPPONENTS 34 - 6850 896 2101 .426 159 485 .328 540 697 .775 285 676 961 543 689 7 285 527 135 2491 73.3
            PLAYER
         MIN REB AST ST TO BL PTS MIN REB AST STL TO BLK PTS FG FGA FT FTA REB AST PTS
        39 16 4 5 5 1 31 34.1 9.7 1.1 0.88 2.6 0.21 16.3 13C 18C 9C 13 16T 4T 31C
Langhorne
          34 9 5 6 6 3 27 26.2 4.8 1.6 1.44 2.6 0.41 14.1 11 18 13 16 11
Currie
                9 3 9 1 33 33.2 3.0 4.0 1.38 2.8 0.18 12.1
                                                          11C 18T 11 14
Harding
          41 5 6 4 5 2 25 30.8 2.1 2.6 0.73 1.6 0.15 9.5 13 23 18 19 11 10 46
K. Smith
Coleman
         30 10 5 4 5 2 14 19.5 3.3 1.5 0.85 1.2 0.35 6.5
Sanford
         28 8 4 3 5 2 12 17.9 4.2 0.7 0.74 2.0 0.24 6.0 10
                                                             14 15
                                                                   1.8
          25 6 4 4 4 1 20 14.6 1.6 1.4 1.12 1.5 0.06 5.9
                                                          10
                                                             21
                                                                 9
                                                                    13
                                                                        9
                                                                           4Т
Ajavon
Melvin
         34 9 3 3 3 3 12 19.4 4.7 0.7 0.71 1.2 0.50 5.2 13 19 10 13 15
         15 3 1 1 2 2 8 6.9 0.9 0.2 0.29 0.4 0.47 2.1
                                                          3C 4C 2C 2C
Monroe
                                                                      3C 1C
Houts
        18 3 2 2 1 0 5 5.5 0.7 0.5 0.30 0.3 0.00 0.9
                                                        2C 4C 2C 2C 3C 2C 5C
          225 48 25 15 26 8 107 201.5 34.2 13.9 8.15 17.3 2.32 76.9 38 84 42 55 51 29 107C
MYSTICS
OPPONENTS 225 44 24 17 24 8 104 201.5 28.3 16.0 8.38 15.5 3.97 73.3 41 94 40 51 50 31 110
```



### **Washington Mystics**

Date	Opponent		Team/Opp	Home	Road	Total	High Scoring	High Rebounds	sHigh Assists	Opponent Scoring	Atten
6-Jun	@Connecticut	W	82- 70	0-0	1-0	1-0	Coleman-16	Langhorne-7 Sanford-7	Harding-7	Jones-22	7,191
7-Jun	ATLANTA	W	77- 71	1-0	1-0	2-0	Beard-27	Langhorne-8	Harding-7	Miller-17	11,759
10-Jun	@Detroit	W	75- 69	1-0	2-0	3-0	Beard-15	Melvin-9	Harding-5	McWilliams-14 Smith-14	7,329
19-Jun	@Atlanta	L	81- 93	1-0	2-1	3-1	Beard-20	Langhorne-10	Currie-7 Harding-7	Lyttle-20	6,050
20-Jun	CHICAGO	W	81-72	2-0	2-1	4-1	Beard-31	Melvin-9	Beard-5	Perkins-15	11,745
25-Jun	PHOENIX	L	87- 93	2-1	2-1	4-2	Beard-21	Langhorne-12	Harding-9	Pondexter-24	9,808
27-Jun	@Chicago	L	63- 68	2-2	2-1	4-3	Harding-15	Melvin-9	Harding-6	Dupree-23	3,918
30-Jun	@San Antonio	W	84- 82	3-2	2-1	5-3	Beard-19 Harding-19	Currie-8	Harding-5	Young-21	4,723
3-Jul	@Atlanta	L	65-72	3-2	2-2	5-4	Beard-16	Melvin-9	Harding-4	Holdsclaw-18	5,456
7-Jul	@Minnesota	L	94- 96(OT)	3-2	2-3	5-5	Harding-27	Currie-11	Currie-4	Anosike-24	7,171
11-Jul	LOS ANGELES	W	75- 63	4-2	2-3	6-5	Beard-26	Langhorne-11	Harding-5	Bobbitt-10 Lennox-10	12,217
15-Jul	SAN ANTONIO	L	78- 79	4-3	2-3	6-6	Harding-18	Beard-6 Langhorne-6	Harding-4	Hammon-21	17,220
18-Jul	NEW YORK	W	68- 67	5-3	2-3	7-6	Harding-23	Harding-7	Harding-5	Christon-21	9,968
21-Jul	INDIANA	L	70- 82	5-4	2-3	7-7	Harding-17	Beard-9	Harding-6	Catchings-28	9,798
23-Jul	CHICAGO	W	75- 64	6-4	2-3	8-7	Langhorne-16	Langhorne-10	Harding-6	Perkins-14	11,651
26-Jul	SACRAMENTO	W	87-73	7-4	2-3	9-7	Langhorne-19	Langhorne-8	Beard-5	Lawson-16	10,757
28-Jul	@Indiana	L	81- 85	7-4	2-4	9-8	Beard-19	Langhorne-8	Harding-4 Melvin-4	Douglas-34	5,904
30-Jul	@New York	W	78- 75	8-4	2-4	10-8	Beard-28	Langhorne-11	Harding-4	McCarville-28	10,172
2-Aug	INDIANA	L	79- 87	8-5	2-4	10-9	Beard-23	Currie-7	Currie-4 Harding-4	Douglas-24	11,595
7-Aug	DETROIT	W	70- 66	9-5	2-4	11-9	Beard-15	Langhorne-9	Harding-4	Braxton-14	10,637
9-Aug	@Connecticut	L	67- 96	9-5	2-5	11-10	Beard-18	Beard-7 Harding-7	Beard-6	Whalen-16	6,528
11-Aug	DETROIT	L	77- 81 91-	9-6	2-5	11-11	Beard-17	Sanford-6	Harding-8	Nolan-23	10,398
14-Aug	CONNECTICUT	W	89(2OT)	10-6	2-5	12-11	Beard-26	Langhorne-16	Harding-4	Jones-23	9,738
16-Aug	NEW YORK	L	59- 60	10-7	2-5	12-12	Beard-18	Langhorne-8	Harding-7	McCarville-19	10,580
18-Aug	@Los Angeles	L	69- 72	10-7	2-6	12-13	Ajavon-20	Langhorne-6 Harding-6	Ajavon-4	Leslie-20	9,287
21-Aug	@Phoenix	W	91-81	10-7	3-6	13-13	Langhorne-19	Langhorne-12	Harding-6	Taurasi-16	9,155
22-Aug	@Sacramento	L	60- 82	10-7	3-7	13-14	Langhorne-16	Langhorne-10	Harding-3	Powell-26	7,067
25-Aug	@Seattle	L	68- 78	10-7	3-8	13-15	Currie-13	Currie-6	Ajavon-3	Burse-14	6,791
							Coleman-13				
30-Aug	MINNESOTA	W	81- 75	11-7	3-8	14-15	Langhorne-18	Langhorne-10	Harding-5	Houston-20	12,241
3-Sep	SEATTLE	W	78- 67	12-7	3-8	15-15	Currie-17	Langhorne-11	Harding-5	Bird-17	10,648
4-Sep	@Chicago	L	86- 92	12-7	3-9	15-16	Ajavon-32	Langhorne-10	Harding-5	Fowles-13	3,241
6-Sep	@Indiana	L	61- 72	12-7	3-10	15-17	Langhorne-13	Sanford-10	Sanford-3	Catchings-20	9,702
12-Sep	ATLANTA	W	82- 64	13-7	3-10	16-17	Harding-25	Langhorne-8	Currie-5	McCoughtry-19	11,987
13-Sep	@New York	L	65- 86	13-7	3-11	16-18	Currie-17	Ajavon-9	Currie-5	Carson-17	15,667

### (16-18) Washington Mystics

				FIE	LD GC	ALS	3- POINT FG			FREE THROWS			RI	MISCELLANEOUS									
PLAYER	G	GS	MIN	FG	FGA	PCT	FG	FGA	PCT	FT	FTA	PCT	OFF	DEF	TOT	AST	PF	DQ	STL	TO	BLK	PTS	AVG
Beard	31	30	985	188	438	0.429	32	107	0.299	84	114	0.737	19	104	123	68	97	2	72	100	18	492	15.9
Harding	34	34	1194	163	375	0.435	20	62	0.323	89	119	0.748	24	111	135	154	68	1	43	101	13	435	12.8
Langhorne	34	22	1013	163	284	0.574	0	2	0.000	82	119	0.689	101	167	268	29	74	0	34	76	13	408	12.0
Currie	34	34	728	78	217	0.359	20	52	0.385	102	127	0.803	38	108	146	61	83	0	29	57	14	278	8.2
Ajavon	34	4	587	85	253	0.336	28	82	0.341	74	110	0.673	27	37	64	37	84	1	37	50	4	272	8.0
Sanford	34	13	663	77	164	0.470	0	0	0.000	59	102	0.578	55	92	147	22	109	1	26	73	14	213	6.3
Coleman	28	0	525	54	159	0.340	29	80	0.363	34	45	0.756	22	54	76	22	44	0	20	34	9	171	6.1
Melvin	34	33	756	84	188	0.447	0	1	0.000	33	61	0.541	79	79	158	36	101	0	34	50	29	201	5.9
Humphrey	9	0	67	7	28	0.250	3	12	0.250	3	5	0.600	4	9	13	3	15	0	1	6	3	20	2.2
Mosby	24	0	169	17	47	0.362	0	1	0.000	12	14	0.857	15	22	37	3	29	1	8	16	1	46	1.9
Mann	16	0	95	10	28	0.357	4	18	0.222	1	1	1.000	2	12	14	6	9	0	3	3	0	25	1.6
Blue	16	0	91	7	24	0.292	3	9	0.333	7	10	0.700	2	8	10	12	12	0	7	13	0	24	1.5
MYSTICS	34	-	6875	933	2205	0.423	139	426	0.326	580	827	0.701	388	803	1191	453	725	6	314	607	118	2585	76.0
OPPONENTS	34	-	6875	945	2184	0.433	162	478	0.339	570	755	0.755	322	789	1111	524	778	5	315	576	156	2622	77.1

			SINGL	E GAN	IE HIG	HS				AVERA	GE PE	R GAN	IE	•	SEASON)						
PLAYER	MIN	REB	AST	ST	TO	BL	PTS	MIN	REB	AST	STL	TO	BLK	PTS	FG	FGA	FT	FTA	REB	AST	PTS
Beard	42	9	6	6	6	2	31	31.8	4	2.2	2.32	3.2	0.58	15.9	13	24C	11T	13C	10	9T	33C
Harding	47	7	9	4	7	3	27	35.1	4	4.5	1.26	3	0.38	12.8	10C	18C	11	14	7T	10	27C
Langhorne	41	16	3	3	7	1	23	29.8	7.9	0.9	1	2.2	0.38	12.0	10C	13C	7C	13C	16C	4	23C
Currie	35	11	7	2	4	2	17	21.4	4.3	1.8	0.85	1.7	0.41	8.2	11	18	13	16	11T	7T	28T
Ajavon	36	9	4	4	5	1	32	17.3	1.9	1.1	1.09	1.5	0.12	8.0	10C	21	9T	13T	9C	4T	32C
Sanford	37	10	3	4	5	2	16	19.5	4.3	0.6	0.76	2.1	0.41	6.3	10	14	15	18	15	5T	25
Coleman	26	6	2	3	5	2	16	18.8	2.7	8.0	0.71	1.2	0.32	6.1	6C	11C	5C	8C	6C	2C	16C
Melvin	34	10	4	3	4	4	14	22.2	4.6	1.1	1	1.5	0.85	5.9	13	19	10	13	15	7	30
Humphrey	17	6	2	1	2	2	6	7.4	1.4	0.3	0.11	0.7	0.33	2.2	10	15	6	6	10	5	28
Mosby	23	5	2	2	2	1	10	7.0	1.5	0.1	0.33	0.7	0.04	1.9	5C	9	5	6	13	3	13
Mann	17	4	2	1	1	0	6	5.9	0.9	0.4	0.19	0.2	0.00	1.6	8	13	4	5	9	8	19
Blue	20	4	3	3	3	0	8	5.7	0.6	8.0	0.44	8.0	0.00	1.5	4T	10C	4	4T	9	7	13C
MYSTICS	250	46	18	18	28	7	94	202.2	35	13.3	9.24	17.9	3.47	76.0	38T	84	42	55	51	29	106
OPPONENTS	3 250	46	23	18	25	9	96	202.2	32.7	15.4	9.26	16.9	4.56	77.1	41	94	40	51	50	31	110

WASHINGTON MYSTICS

(CAREER HIGHS C SET, T=TIED THIS



_											
Date	Opponent		Team/Op	•			High Scoring	High Rebounds	High Assists	Opponent Scoring	
17-May	@Indiana	L	53- 64	0-0	0-1	0-1	Sanford-14	Sanford-11	Blue-5	Douglas-24	10,533
22-May	@New York	L	60- 79	0-0	0-2	0-2	McWilliams-Frank-26	McWilliams-Frank-12	Blue-3	Christon-17	7,071
25-May	HOUSTON	W	69- 66	1-0	0-2	1-2	Beard-16	Sanford-9	Currie-4	Thompson-17	10,441
27-May	ATLANTA	W	80- 74	2-0	0-2	2-2	Beard-25	McWilliams-Frank-9	Beard-5	Lennox-29	6,231
31-May	LOS ANGELES	L	59- 70	2-1	0-2	2-3	Currie-15	Sanford-10	Beard-4 Jacobs-4	Leslie-17	11,517
3-Jun	@Phoenix	L	93- 98	2-1	0-3	2-4	Beard-33	McWilliams-Frank-9	Beard-7	Taurasi-29	7,561
6-Jun	@San Antonio	L	52-63	2-1	0-4	2-5	Beard-13	McWilliams-Frank-8	Currie-4	Hammon-20	6,579
8-Jun	@Connecticut	L	79- 87	2-1	0-5	2-6	Currie-28	Currie-6 Sanford-6	Beard-5	Jones-16	7,174
11-Jun	SACRAMENTO	L	76- 79	2-2	0-5	2-6	McWilliams-Frank-23	Langhorne-10	Beard-7	Powell-28	6,146
13-Jun	@Chicago	W	64- 57	2-2	1-5	3-7	Beard-22	Currie-7	Beard-3 Sanford-3	Perkins-17	2,600
18-Jun	@Houston	W	67- 63	2-2	2-5	4-7	Beard-23	McWilliams-Frank-5 Beard-5	Currie-6	Maiga-Ba-15	7,054
20-Jun	ATLANTA	W	72- 61	3-2	2-5	5-7	Beard-18	Currie-8	Blue-6	Lennox-18	7,448
24-Jun	PHOENIX	L	90-98	3-3	2-5	5-8	McWilliams-Frank-3	McWilliams-Frank-8	Beard-6 Blue-6	Taurasi-31	6,662
26-Jun	@Los Angeles	W	77- 74(O	L/33	3-5	6-8	Currie-24	McWilliams-Frank-1	Sanford-5	Parker-17	8,144
29-Jun	@Seattle	L	49-64	3-3	3-6	6-9	Beard-16	Currie-6	Beard-3	Bird-14	7,965
1-Jul	@Sacramento	L	81- 87	3-3	3-7	6-10	Beard-31	McWilliams-Frank-5	Currie-7	Penicheiro-17	5,705
								Sanford-5			
6-Jul	SAN ANTONIO	L	75- 83	3-4	3-7	6-11	Beard-20	Currie-8 McWilliams-Frank-8	McWilliams-Frank-5	Hammon-28	10,439
8-Jul	INDIANA	W	50-48	4-4	3-7	7-11	McWilliams-Frank-20	Sanford-11	Beard-3	Hoffman-16	7,587
11-Jul	@Detroit	L	66- 79	4-4	3-8	7-12	Miller-15	McWilliams-Frank-8	Blue-3	K. Smith-23	8,596
13-Jul	CONNECTICUT	W	69- 64	5-4	3-8	8-12	Blue-13	Sanford-11	Blue-5	Whalen-33	9,610
17-Jul	@New York	L	56- 77	5-4	3-9	8-13	Beard-15	McWilliams-Frank-9 Sanford-9	Beard-6	Battle-15	8,344
18-Jul	DETROIT	L	62- 99	5-5	3-9	8-14	McWilliams-Frank-13	McWilliams-Frank-8	Currie-3	Nolan-26	6,834
20-Jul	SEATTLE	W	89- 57	6-5	3-9	9-14	McWilliams-Frank-22	Mosby-7	Beard-9	Gearlds-13	8,543
23-Jul	NEW YORK	L	73-80	6-6	3-9	9-15	McWilliams-Frank-19	Sanford-10	Beard-4	Jackson-14	16,121
25-Jul	@Atlanta	W	81- 75	6-6	4-9	10-15	McWilliams-Frank-11	McWilliams-Frank-12	Currie-6	Castro Marques-2	3 8,729
27-Jul	CONNECTICUT	L	60- 82	6-7	4-9	10-16	McWilliams-Frank-11	Blue-6 McWilliams-Frank-6	Miller-4	Jones-27	9,357
29-Aug	CHICAGO	L	75- 79	6-8	4-9	10-17	Beard-18	Humphrey-9	Beard-5	Perkins-28	10,043
30-Aug	@Minnesota	L	78- 92	6-8	4-10		Beard-27	Currie-7 Sanford-7	Tied with-2	Wiggins-22	6,980
2-Sep	INDIANA	L	68- 79	6-9	4-10	10-19	Beard-17	Sanford-6	Currie-4	Catchings-26	7,244
6-Sep	DETROIT	L	69-84	6-10	4-10		Currie-15	Gardner-5	Humphrey-5	=	-2 9,976
								Sanford-5			
9-Sep	@Chicago	L	59- 78	6-10	4-11		Humphrey-15	Humphrey-10	Blue-5	Perkins-17	3,087
11-Sep	@Detroit	L	66- 78	6-10	4-12	10.22	Currie-16 Beard-16	Humphrey-9	Currie-3	Nolan-17	8,145
13-Sep	@Connecticut	L	81- 87	6-10	4-13	10.23	Currie-23	Langhorne-12	Blue-3	Phillips-18	8,652
14-Sep	MINNESOTA	L	70-96	6-10	4-13	10.24	Beard-17	Langhorne-6 Humphrey-6	Miller-4	Houston-18	10,438



## (10-24) WASHINGTON MYSTICS

				FIELD	GOALS		3-POINT FG		G	FREE THROWS		WS
PLAYER	G	GS	MIN	FG	FGA	PCT	FG	FGA	PCT	FT	FTA	PCT
Beard	33	33	1092	187	474	0.395	51	144	0.354	107	146	0.733
McWilliams-Frank	26	26	862	147	280	0.525	7	25	0.28	46	63	0.73
Currie	34	34	972	135	337	0.401	24	64	0.375	109	132	0.826
Humphrey (TOT)	30	23	509	96	206	0.466	26	68	0.382	31	39	0.795
Humphrey (WAS)	8	7	212	34	82	0.415	11	29	0.379	10	17	0.588
Sanford	34	28	795	90	199	0.452	0	0		49	123	0.398
Miller	34	6	710	77	217	0.355	15	53	0.283	10	16	0.625
Langhorne	34	6	529	68	109	0.624	0	0		28	51	0.549
Smith (TOT)	29	4	393	39	110	0.355	14	38	0.368	29	36	0.806
Smith (WAS)	28	4	392	39	110	0.355	14	38	0.368	29	36	0.806
Blue	26	22	537	33	102	0.324	14	32	0.438	19	25	0.76
Gardner	22	0	178	22	58	0.379	0	0		13	24	0.542
Koehn	30	0	144	24	61	0.393	23	55	0.418	0	2	0
Murphy (TOT)	17	3	138	14	48	0.292	5	20	0.25	4	6	0.667
Murphy (WAS)	2	0	11	1	3	0.333	0	1	0	0	0	
Mosby	24	1	183	20	51	0.392	0	0		8	12	0.667
Jacobs	6	3	82	3	12	0.25	3	10	0.3	1	2	0.5
Vaughn	15	0	78	3	19	0.158	0	2	0	6	10	0.6
Wecker	9	0	48	2	17	0.118	1	7	0.143	0	0	
MYSTICS	34	-	6825	885	2131	0.415	163	460	0.354	435	659	0.66
OPPONENTS	34	-	6825	929	2096	0.443	180	528	0.341	563	760	0.741

	F	REBOUND	S									
PLAYER	OFF	DEF	TOT	AST	PF	DQ	STL	TO	BLK	PTS	AVG	
Beard	4	114	118	117	111	2	55	106	19	532	16.1	
McWilliams-Frank	59	132	191	41	62	0	44	75	25	347	13.3	
Currie	32	109	141	86	121	2	30	87	12	403	11.9	
Humphrey (TOT)	35	77	112	31	91	2	17	45	8	249	8.3	
Humphrey (WAS)	10	39	49	9	32	0	4	21	2	89	11.1	
Sanford	77	116	193	40	138	3	21	83	11	229	6.7	
Miller	46	39	85	47	63	0	26	58	5	179	5.3	
Langhorne	53	83	136	15	54	1	15	36	6	164	4.8	
Smith (TOT)	10	18	28	25	43	0	14	34	2	121	4.2	
Smith (WAS)	10	18	28	25	43	0	14	34	2	121	4.3	
Blue	15	26	41	73	59	0	19	42	2	99	3.8	
Gardner	23	27	50	6	26	0	3	11	0	57	2.6	
Koehn	4	7	11	3	9	0	0	10	0	71	2.4	
Murphy (TOT)	13	13	26	8	19	0	6	11	2	37	2.2	
Murphy (WAS)	3	0	3	1	1	0	0	2	0	2	1	
Mosby	17	36	53	2	20	0	2	12	7	48	2	
Jacobs	1	6	7	11	7	0	3	8	0	10	1.7	
Vaughn	4	11	15	0	6	0	2	10	2	12	8.0	
Wecker	4	7	11	7	5	0	3	7	0	5	0.6	
MYSTICS	362	770	1132	483	757	8	241	637	93	2368	69.6	
OPPONENTS	306	787	1093	542	708	5	314	530	146	2601	76.5	

SINGL	F G	$\Delta M =$	HIGHS	

PLAYER	MIN	REB	AST	ST	TO	BL	PTS
Beard	39	8	9	7	8	3	33
McWilliams-Frank	40	13	5	4	5	5	31
Currie	40	8	7	3	6	3	28
Humphrey (TOT)	32	10	5	5	5	2	28
Humphrey (WAS)	32	10	5	2	5	1	15
Sanford	35	11	5	4	6	3	15
Miller	37	5	4	3	4	2	15
Langhorne	27	12	4	3	3	1	17
Smith (TOT)	30	4	3	2	4	1	12
Smith (WAS)	30	4	3	2	4	1	12
Blue	30	6	6	4	4	2	13
Gardner	17	6	1	1	2	0	10
Koehn	16	3	1	0	2	0	12
Murphy (TOT)	24	5	2	2	4	2	13
Murphy (WAS)	7	2	1	0	2	0	2
Mosby	20	7	1	1	2	1	11
Jacobs	26	4	4	1	3	0	4
Vaughn	12	4	0	1	3	2	4
Wecker	8	2	3	1	2	0	3
MYSTICS	225	44	4	19	24	8	93
OPPONENTS	225	39	6	15	26	12	99

### AVERAGE PER GAME

PLAYER	MIN	REB	AST	STL	TO	BLK	PTS
Beard	33.1	3.6	3.5	1.67	3.2	0.58	16.1
McWilliams-Frank	33.2	7.3	1.6	1.69	2.9	0.96	13.3
Currie	28.6	4.1	2.5	0.88	2.6	0.35	11.9
Humphrey (TOT)	17.6	3.7	1	0.57	1.5	0.27	8.3
Humphrey (WAS)	26.5	6.1	1.1	0.5	2.6	0.25	11.1
Sanford	23.4	5.7	1.2	0.62	2.4	0.32	6.7
Miller	20.9	2.5	1.4	0.76	1.7	0.15	5.3
Langhorne	15.6	4	0.4	0.44	1.1	0.18	4.8
Smith (TOT)	13.6	1	0.9	0.48	1.2	0.07	4.2
Smith (WAS)	14	1	0.9	0.5	1.2	0.07	4.3
Blue	20.7	1.6	2.8	0.73	1.6	0.08	3.8
Gardner	8.1	2.3	0.3	0.14	0.5	0	2.6
Koehn	4.8	0.4	0.1	0	0.3	0	2.4
Murphy (TOT)	8.1	1.5	0.5	0.35	0.6	0.12	2.2
Murphy (WAS)	5.5	1.5	0.5	0	1	0	1
Mosby	7.6	2.2	0.1	0.08	0.5	0.29	2
Jacobs	13.7	1.2	1.8	0.5	1.3	0	1.7
Vaughn	5.2	1	0	0.13	0.7	0.13	0.8
Wecker	5.3	1.2	0.8	0.33	0.8	0	0.6
MYSTICS	200.7	33.3	14	7.09	18.7	2.74	69.6
OPPONENTS	200.7	32.1	15	9.24	15.6	4.29	76.5
·							

WASHINGTON MYSTICS



DATE	OPPONENT	MYSTICS/OPP	HOME	ROAD	TOTAL	HIGH SCORING	HIGH REBOUNDS	HIGH ASSISTS	OPP SCORING	ATTEN
19-May	CONNECTICUT	L 80- 89	0-1	0-0	0-1	Melvin-22	Melvin-11	Teasley-7	Sales-20	8,042
2-May	SACRAMENTO	L 52- 70	0-2	0-0	0-2	Beard-17	Sanford-6	Teasley-7	Griffith-11	7,553
									Walker-11	
4-May	@New York	L 76- 81	0-2	0-1	0-3	Beard-23	Milton-Jones-8	Teasley-5	Christon-17	10,610
								•	Thorn-17	
30-May	@Detroit	L 79- 94	0-2	0-2	0-4	Milton-Jones-18	Sanford-8	James-3	Cash-21	7,915
								Milton-Jones-3		
l-Jun	CHICAGO	L 70- 75	0-3	0-2	0-5	Beard-19	Milton-Jones-7	James-5	Dupree-19	6,391
							Mosby-7		Perkins-19	
-Jun	@Indiana	L 66- 70	0-3	0-3	0-6	James-17	Beard-5	James-4	White-20	6,972
-Jun	INDIANA	L 69- 74	0-4	0-3	0-7	Beard-23	Sanford-9	Teasley-5	Catchings-24	7,110
2-Jun	@New York	L 69- 79	0-4	0-4	0-8	Milton-Jones-20	Milton-Jones-9	Teasley-3	Christon-16	6,267
3-Jun	PHOENIX	W 86-69	1-4	0-4	1-8	Currie-25	Sanford-9	Beard-6	Taurasi-28	6,838
5-Jun	LOS ANGELES	L 80- 89	1-5	0-4	1-9	Currie-20	Milton-Jones-8	Beard-4	C. Thomas-25	8,570
0-Jun	@Phoenix	W106-101	1-5	1-4	2-9	Beard-29	Mosby-13	Blue-5	Taurasi-25	6,047
o Juli	WI HOGHIY	VV 100-101	1-0	1	2.0	Dodiu-28	WIOODY-10	Beard-5	1441431-23	0,071
2-Jun	@Houston	L 85- 95	1.5	1.5	2-10	Milton-Jones-24	Conford 11	Beard-6	Thompson-23	7.425
	@Houston		1-5	1-5			Sanford-11			7,425
3-Jun	@Chicago	W 99-86	1-5	2-5	3-10	Milton-Jones-22	Sanford-9	Beard-6	Dupree-26	3,617
6-Jun	@Connecticut	W 91- 75	1-5	3-5	4-10	Beard-20	Mosby-6	Currie-5	Douglas-19	6,353
								Milton-Jones-5		
9-Jun	DETROIT	W 65- 64	2-5	3-5	5-10	Milton-Jones-19	Sanford-11	Beard-5	Nolan-26	7,407
-Jul	INDIANA	L 62- 69	3-6	3-5	5-11	Beard-16	Milton-Jones-14	Beard-4	Catchings-14	7,233
									White-14	
3-Jul	SAN ANTONIO	L 79- 84	2-7	3-5	5-12	Beard-26	Milton-Jones-6	Beard-6	Young-24	6,639
							Sanford-6			
-Jul	@Chicago	W 77- 73	2-7	4-5	6-12	Beard-25	Beard-7	Teasley-5	Dupree-24	3,161
0-Jul	MINNESOTA	W 91- 83 (OT)	3-7	4-5	7-12	Sanford-25	Sanford-10	Currie-4	Abrosimova-20	6,147
								Beard-4		
8-Jul	HOUSTON	W 65- 58	4-7	4-5	8-12	Currie-16	Currie-11	Currie-3	Thompson-14	13,997
	,					Beard-16	Milton-Jones-11	Teasley-3		
20-Jul	@Minnesota	W 91- 87 (OT)	4-7	5-5	9-12	Currie-18	Milton-Jones-9	Currie-2	Augustus-33	5,771
21-Jul	@Detroit	L 58-66	4-7	5-6	9-13	Beard-16	Blue-9	Blue-4	K. Smith-13	8,655
24-Jul	SEATTLE	W 97- 96 (OT)	5-7	5-6	10-13	Beard-27	Currie-11	Teasley-10	Jackson-47	7,036
28-Jul	DETROIT	L 64- 76	5-8	5-6	10-14	Milton-Jones-17	Milton-Jones-7	Blue-7	K. Smith-21	8,700
31-Jul	@Indiana	L 57- 66	5-8	5-7	10-15	Beard-15	Sanford-9	Tied with-1	White-20	6,012
3-Aug	NEW YORK	W 80- 68	6-8	5-7	11-15	Beard-24	Milton-Jones-10	Teasley-5	McCarville-15	6,801
5-Aug	CHICAGO	W 71- 66	7-8	5-7	12-15	Milton-Jones-20	Milton-Jones-10	Milton-Jones-6	Dupree-18	8,395
7-Aug	@San Antonio	W 77- 73	7-8	6-7	13-15	Beard-19	Sanford-9	Currie-3	Young-26	7,210
9-Aug	@Los Angeles	W 80- 75	7-8	7-7	14-15	Beard-22	Milton-Jones-8	Beard-6	McWilliams-Frank-1	8,510
	<u></u>	00 10						_30.0 0	C. Thomas-14	-,0.0
11-Aug	@Seattle	L 68- 91	7-8	7-8	14-16	Currie-13	Milton-Jones-8	Milton-Jones-3	Lennox-34	8,443
i-Aug	wocattle.	F 00- 91	1-0	7-0	1-10	Beard-13	MINTOLI-JOLIE2-0	Beard-3	LGIIIUX-34	0,440
12 Aug	@Cooromonto	L 82- 86 (OT)	7-8	7-9	14-17	Beard-13 Beard-25	Sanford-12	Milton-Jones-3	Powell-28	7,695
2-Aug	@Sacramento	L 02- 00 (U1)	1-0	7-9	14-17	Dediu-25	JaillUlu-12		FUWEII-ZO	7,090
	0011150710::7	14/05 04			45.47	D 100	0 1 10	Beard-3	D 11.47	7054
14-Aug	CONNECTICUT	W 65- 64	8-8	7-9	15-17	Beard-28	Sanford-8	Teasley-4	Dydek-17	7,054
16-Aug	NEW YORK	L 72- 73	9-9	7-9	15-18	Milton-Jones-21	Milton-Jones-7	Teasley-4	McCarville-18	8,483
							Sanford-7			
19-Aug	@Connecticut	W 76- 74	9-9	9-9	16-18	Beard-21	Sanford-15	Teasley-9	Douglas-21	9,518



# 2007 FINAL STATS

### REGULAR SEASON THROUGH AUGUST (16-18)

			FIELD GOALS			3-POINT FG			FREE THROWS			
PLAYER	G	GS	MIN	FG	FGA	PCT	FG	FGA	PCT	FT	FTA	PCT
Beard	33	33	1169	224	539	0.416	47	146	0.322	127	150	0.847
Milton-Jones	34	34	1141	165	473	0.349	28	119	0.235	98	116	0.845
Melvin	3	3	82	9	26	0.346	0	2	0	16	19	0.842
Sanford	34	31	994	123	232	0.530	0	0		129	194	0.665
Currie (TOT)	33	24	832	106	241	0.440	14	41	0.341	128	163	0.785
Currie (WAS)	31	22	771	98	214	0.458	12	30	0.400	117	148	0.791
James	31	9	401	52	134	0.388	18	50	0.36	45	53	0.849
Teasley	33	33	746	51	152	0.336	28	85	0.329	42	45	0.933
C. Miller	30	2	455	47	116	0.405	10	25	0.400	16	16	1
Blue	30	1	420	35	108	0.324	6	27	0.222	31	37	0.838
Mosby	28	0	279	30	62	0.484	0	1	0	23	28	0.821
Lovelace	9	0	105	9	21	0.429	2	7	0.286	4	8	0.500
Goring	21	0	156	19	45	0.422	0	1	0	16	21	0.762
Koehn	28	0	109	13	36	0.361	12	33	0.364	2	2	1
Robinson	2	2	44	1	6	0.167	0	2	0	0	0	
Leuchanka	6	0	29	1	6	0.167	0	0		2	2	1
MYSTICS	34	-	6900	877	2170	0.404	163	528	0.309	668	839	0.796
OPPONENTS	34	-	6900	924	2216	0.417	175	520	0.337	616	801	0.769

	F	REBOUND	S									
PLAYER	OFF	DEF	TOT	AST	PF	DQ	STL	TO	BLK	PTS	AVG	
Beard	25	114	139	99	105	2	64	94	24	622	18.8	
Milton-Jones	45	172	217	55	107	2	52	121	38	456	13.4	
Melvin	7	13	20	0	13	0	6	2	0	34	11.3	
Sanford	100	142	242	23	141	5	27	88	28	375	11	
Currie (TOT)	45	88	133	58	95	1	24	51	7	354	10.7	
Currie (WAS)	42	79	121	54	92	1	23	47	7	325	10.5	
James	15	34	49	34	43	0	25	28	4	167	5.4	
Teasley	19	54	73	109	80	0	23	62	6	172	5.2	
C. Miller	20	29	49	25	45	0	19	29	2	120	4	
Blue	13	50	63	48	55	0	22	37	5	107	3.6	
Mosby	25	53	78	10	22	0	8	19	6	83	3	
Lovelace	6	7	13	2	13	0	4	7	0	24	2.7	
Goring	16	25	41	3	28	0	5	4	12	54	2.6	
Koehn	0	8	8	5	8	0	0	3	0	40	1.4	
Robinson	0	2	2	2	4	0	2	1	1	2	1	
Leuchanka	2	1	3	3	7	0	2	3	0	4	0.7	
MYSTICS	335	783	1118	472	763	10	282	571	133	2585	76	
OPPONENTS	383	825	1208	549	762	12	256	579	103	2639	77.6	

#### SINGLE GAME HIGHS

PLAYER	MIN	REB	AST	SI	10	BL	PIS
Beard	45	7	6	5	7	3	29
Milton-Jones	42	14	6	6	9	3	24
Melvin	36	11	0	3	1	0	22
Sanford	39	15	3	3	7	2	25
Currie (TOT)	42	11	5	5	4	1	25
Currie (WAS)	42	11	5	5	4	1	25
James	29	6	5	5	3	1	17
Teasley	37	7	10	2	4	1	15
C. Miller	30	4	4	2	5	1	16
Blue	24	9	7	5	3	1	12
Mosby	31	13	3	1	2	3	13
Lovelace	21	3	1	1	2	0	9
Goring	19	6	1	1	1	3	7
Koehn	17	2	1	0	1	0	9
Robinson	23	1	2	2	1	1	2
Leuchanka	12	2	1	1	3	0	2
MYSTICS	225	49	22	21	26	8	106
OPPONENTS	225	50	25	16	32	6	101

#### AVERAGE PER GAME

PLAYER	MIN	REB	AST	STL	TO	BLK	PTS
Beard	35.4	4.2	3	1.94	2.8	0.73	18.8
Milton-Jones	33.6	6.4	1.6	1.53	3.6	1.12	13.4
Melvin	27.3	6.7	0	2	0.7	0	11.3
Sanford	29.2	7.1	0.7	0.79	2.6	0.82	11
Currie (TOT)	25.2	4	1.8	0.73	1.5	0.21	10.7
Currie (WAS)	24.9	3.9	1.7	0.74	1.5	0.23	10.5
James	12.9	1.6	1.1	0.81	0.9	0.13	5.4
Teasley	22.6	2.2	3.3	0.07	1.9	0.18	5.2
C. Miller	15.2	1.6	8.0	0.63	1	0.07	4
Blue	14	2.1	1.6	0.73	1.2	0.17	3.6
Mosby	10	2.8	0.4	0.29	0.7	0.21	3
Lovelace	11.7	1.4	0.2	0.44	0.8	0	2.7
Goring	7.4	2	0.1	0.24	0.2	0.57	2.6
Koehn	3.9	0.3	0.2	0	0.1	0	1.4
Robinson	22	1	1	1	0.5	0.5	1
Leuchanka	4.8	0.5	0.5	0.33	0.5	0	0.7
MYSTICS	202.9	32.9	13.9	8.29	16.8	3.91	76
OPPONENTS	202.9	35.5	16.1	7.53	17	3.03	77.6

WASHINGTON MYSTICS



DATE	OPPONENT	MYSTICS/OPP	HOME	ROAD	TOTAL	HIGH SCORING	HIGH REBOUNDS	HIGH ASSISTS	OPP SCORING	ATTEN
23-May	NEW YORK	W 95-60	1-0	0-0	1-0	Beard-25	Sanford-8	Teasley-7	Christon-18	6460
25-May	@Charlotte	L 63-73	1-0	0-1	1-1	Beard-11	Sanford-8	Teasley-6	Sutton-Brown-16	3,527
27-May	MINNESOTA	W 90-75	2-0	0-1	2-1	Beard-25	Byears-14	Teasley-9	Augustus-23	6,598
3-Jun	DETROIT	W 92-68	3-0	0-1	3-1	Milton-Jones-21	Beard-7	Teasley-5	Cash-15	5,897
								Blue-5		
6-Jun	HOUSTON	W 93-79	4-0	0-1	4-1	Beard-22	Melvin-5	Teasley-11	Hodges-21	5,892
7-Jun	@Indiana	L 70-83	4-0	0-2	4-2	Beard-18	Sanford-5	Teasley-4	Catchings-26	6,562
11-Jun	@Connecticut	L 71-85	4-0	0-3	4-3	Beard-29	Beard-6	Teasley-7	Douglas-26	6,339
13-Jun	CHARLOTTE	W 87-70	5-0	0-3	5-3	Teasley-19	Byears-7	Teasley-6	Smith-24	8,004
15-Jun	@Charlotte	W 96-77	5-0	1-3	6-3	Milton-Jones-17	Milton-Jones-10	Teasley-5	Currie-22	4,523
						Teasley-17		,		
17-Jun	NEW YORK	W 88-70	6-0	1-3	7-3	Beard-26	Beard-9	Beard-4	Christon-16	7,803
						Teasley-26		Teasley-4		.,
21-Jun	@New York	L 66-72	6-0	1-4	7-4	Beard-20	Melvin-8	Teasley-4	Hammon-23	8,094
	<u></u>					Melvin-20		,		-,
24-Jun	@Detroit	L 86-92	6-0	1-5	7-5	Beard-20	Melvin-7	Beard-5	Cash-19	6,932
	@Botton	2 00 02				200.0 20	Sanford-7	Dodi'd 0	04011 10	0,002
25-Jun	CONNECTICUT	W 87-80	7-0	1-5	8-5	Melvin-25	Melvin-10	Melvin-5	Jones-15	7,216
20 0011	OOMMEDINOOT	***************************************		-10	- 0 0	WICIVIII 20	WCIVIII 10		McWilliams-	7,210
								Teasley-5	Frank-15	
									Sales-15	-
27-Jun	INDIANA	L 67-74	7-1	1-5	8-6	Beard-24	Beard-10	Teasley-7	Whitmore-22	6,003
29-Jun	@Houston	L 76-83	7-1	1-6	8-7	Melvin-20	Beard-6	Beard-4	Thompson-22	11,315
20 00	@110001011	2.70 00					Melvin-6	Miller-4	mompoon 22	11,010
							Sanford-6			
1-Jul	@Los Angeles	L 75-80	7-1	1-7	8-8	Sanford-16	Melvin-9	Melvin-5	Holdsclaw-23	8,663
1 001	@L037tilgclc3	L 10 00			0 0	Gamora 10	Sanford-9	WICIVIII	Tiolasolaw 20	0,000
2-Jul	@Phoenix	W 81-78	7-1	2-7	9-8	Melvin-20	Byears-8	Teasley-6	Pondexter-25	6,847
	WI HOCHIA	***************************************				WCIVIII ZO	Teasley-8	reasiey o	1 Olidexter 20	0,047
							Sanford-8			
5-Jul	@Minnesota	L 74-84	7-1	2-8	9-9	Teasley-20	Melvin-9	Teasley-9	Augustus-25	5,108
7-Jul	SACRAMENTO	L 60-73	7-1	2-8	9-10	Beard-15	Melvin-8	Beard-3	Lawson-12	7,847
1-Jul	SACRAMENTO	L 00-73	1-2	2-0	9-10	Bealu-15	IVIEIVIII-0	Melvin-3	Powell-12	7,047
								Teasley-3	FOWEII-12	
9-Jul	CHICAGO	W 89-83	8-2	2-8	10-10	0 Sanford-25	Melvin-10	Teasley-6	Lassiter-17	7,618
3-Jui	CHICAGO	VV 05-03	0-2	2-0	10-10	0 Samoru-23	INICIVIII-10	reasiey-0	Ngoyisa-17	7,010
16-Jul	@Chicogo	W 83-75	8-2	3-8	11-10	0 Sanford-20	Melvin-14	Teasley-9	Dales-15	2,983
19-Jul	@Chicago PHOENIX	L 83-96	8-3	3-8	11-10	1 Beard-23	Melvin-12		Miller-22	15,103
19-Jui	PHOENIA	L 03-90	0-3	3-0	11-11	i bealu-25	IVIEIVIII-12	Teasley-7	Taylor-22	15,103
21-Jul	@San Antonio	W 80-77	8-3	4-8	12-11	1 Beard-18	Sanford-9	Teasley-9	Bibrzycka-19	7,750
23-Jul	SEATTLE	L 71-73	8-4	4-8	12-11	2 Beard-30				7,750
23-Jul	SEATTLE	L / 1-/ 3	0-4	4-0	12-11	2 Dealu-30	Melvin-11	Robinson-4 Sanford-4	Jackson-18	7,911
05 1.1	@0tit	1.70.00	0.4	4.0	40.40	0 Miles   Lance 47	Makin 0		D	0.505
25-Jul	@Connecticut	L 73-86	8-4	4-9	12-13	3 Milton-Jones-17	Melvin-8	Tied with-2	Douglas-28	6,535
27-Jul	CHICAGO	W 92-74	9-4	4-9	13-13	3 Beard-26	Melvin-8	Miller-7	Dales-18	9,290
20 1:-1	@Indians	W 74 67	0.4	F ^	14 40	2 Doord 24	Makin O	Mahrin 2	Ngoyisa-18	7.070
29-Jul	@Indiana	W 74-67	9-4	5-9	14-13	3 Beard-21	Melvin-9	Melvin-3	White-18	7,272
30-Jul	CHARLOTTE	W 78-73	10-4	5-9	15-13	3 Milton-Jones-26	Milton-Jones-9	Teasley-5	Currie-16	6,502
1-Aug	LOS ANGELES	W 84-74	11-4	5-9	16-13	3 Beard-29	Beard-9	Teasley-6	Holdsclaw-12	5,894
									Thomas-12	
3-Aug	@Seattle	L 78-86	11-4	5-10	16-14	4 Beard-23	Melvin-4	Teasley-5	Jackson-27	9,340
							Milton-Jones-4			
							Miller-4			
5-Aug	@Sacramento	L 95-99 (2 OT)	11-4	5-11	16-15	5 Beard-23	Beard-6	Beard-9	Lawson-17	8,340
							Milton-Jones-6		Griffith-17	
8-Aug	SAN ANTONIO	W 91-79	12-4	5-11	17-15	5 Beard-22	Melvin-11	Teasley-11	Young-20	7,089
11-Aug	DETROIT	W 78-66	13-4	5-11	18-15	5 Milton-Jones-23	Sanford-12	Melvin-4	Nolan-12	9,128
									Smith-12	
13-Aug	@New York	L 81-93	13-4	5-12	18-16	6 Beard-29	Sanford-9	Blue-3	Christon-22	11,907
									Kraayeveld-22	
									•	



## REGULAR SEASON (18-16)

				FIELD	GOALS		3	3-POINT F	G	FR	EE THRO	WS
PLAYER	G	GS	MIN	FG	FGA	PCT	FG	FGA	PCT	FT	FTA	PCT
Beard	32	32	1000	232	469	0.495	37	102	0.363	113	149	0.758
Milton-Jones	23	20	675	125	265	0.472	34	79	0.430	51	63	0.810
Melvin	34	34	1003	153	294	0.520	0	2	0	99	151	0.656
Teasley	34	34	980	118	318	0.371	52	151	0.344	76	92	0.826
Sanford	34	19	888	112	216	0.519	0	0		77	125	0.616
Robinson	27	27	723	74	184	0.402	26	92	0.283	25	31	0.806
Miller	34	4	658	84	171	0.491	12	30	0.400	26	29	0.897
Byears	26	0	332	48	107	0.449	0	0		16	20	0.800.
James	21	0	156	19	49	0.388	3	12	0.250	16	18	0.889
Blue	24	0	181	14	54	0.259	1	12	0.083	25	31	0.806
Koehn	32	0	151	23	46	0.500	22	42	0.524	3	4	0.750
Teilane	16	0	102	14	26	0.538	0	0		1	2	0.500
MYSTICS	34	-	6850	1016	2199	0.462	187	522	0.358	528	715	0.738
OPPONENTS	34	-	6850	909	2102	0.432	204	553	0.369	635	851	0.746

	F	REBOUND:	S									
PLAYER	OFF	DEF	TOT	AST	PF	DQ	STL	TO	BLK	PTS	AVG	
Beard	23	126	149	98	92	4	59	90	25	614	19.2	
Milton-Jones	23	89	112	48	87	2	35	67	17	335	14.6	
Melvin	84	140	224	45	109	1	34	62	26	405	11.9	
Teasley	13	76	89	183	81	1	44	77	11	364	10.7	
Sanford	69	134	203	36	118	2	28	72	21	301	8.9	
Robinson	18	52	70	49	83	2	33	27	0	199	7.4	
Miller	36	55	91	59	73	1	34	49	4	206	6.1	
Byears	37	50	87	10	58	2	12	36	2	112	4.3	
James	9	7	16	3	13	0	4	10	2	57	2.7	
Blue	7	13	20	36	36	0	18	18	0	54	2.3	
Koehn	0	12	12	8	16	0	2	5	2	71	2.2	
Teilane	11	16	27	1	18	0	3	4	3	29	1.8	
MYSTICS	330	770	1100	576	784	15	306	542	113	2747	80.8	
OPPONENTS	321	720	1041	583	687	3	252	573	89	2657	78.1	

			SINGLE	GAIVIE	HIGHS	•	
PLAYER	MIN	REB	AST	ST	TO	BL	PTS
Beard	47	10	9	5	7	2	30
Milton-Jones	38	10	5	5	7	5	26
Melvin	38	14	5	4	5	3	25
Teasley	45	8	11	5	7	2	26
Sanford	37	12	5	4	5	3	25
Robinson	37	6	4	4	3	0	19
Miller	36	7	7	3	4	1	12
Byears	28	14	2	4	5	1	20
James	23	4	1	2	3	1	13
Blue	19	4	6	4	3	0	9
Koehn	19	2	2	1	1	1	12
Teilane	21	5	1	1	1	1	6
MYSTICS	250	41	26	18	27	8	96
OPPONENTS	250	46	27	15	30	7	99

		- 1	AVERA	GE PEF	R GAME		
PLAYER	MIN	REB	AST	STL	TO	BLK	PTS
Beard	31.3	4.7	3.1	1.84	2.8	0.78	19.2
Milton-Jones	29.3	4.9	2.1	1.52	2.9	0.74	14.6
Melvin	29.5	6.6	1.3	1	1.8	0.76	11.9
Teasley	28.8	2.6	5.4	1.29	2.3	0.32	10.7
Sanford	26.1	6	1.1	0.82	2.1	0.62	8.9
Robinson	26.8	2.6	1.8	1.22	1	0	7.4
Miller	19.4	2.7	1.7	1	1.4	0.12	6.1
Byears	12.8	3.3	0.4	0.46	1.4	0.08	4.3
James	7.4	0.8	0.1	0.19	0.5	0.1	2.7
Blue	7.5	0.8	1.5	0.75	0.8	0	2.3
Koehn	4.7	0.4	0.3	0.06	0.2	0.06	2.2
Teilane	6.4	1.7	0.1	0.19	0.3	0.19	1.8
MYSTICS	201.5	32.4	16.9	9	15.9	3.32	80.8
OPPONENTS	201.5	30.6	17.1	7.41	16.9	2.62	78.1

### 2006 PLAYOFFS

				FIELD	GOALS			3-POINT FO	G	FF	REE THRO	WS
PLAYER	G	GS	MIN	FG	FGA	PCT	FG	FGA	PCT	FT	FTA	PCT
Beard	2	2	64	10	36	0.278	1	5	0.200	9	10	0.900
Milton-Jones	2	2	69	11	29	0.379	4	9	0.444	2	2	1
Teasley	2	2	67	7	21	0.333	0	9	0	6	7	0.857
Miller	2	0	38	7	15	0.467	1	2	0.500	1	4	0.250
Sanford	2	2	60	5	15	0.333	0	1	0	3	11	0.273
Melvin	2	2	58	5	15	0.333	0	0		1	4	0.250
Robinson	2	0	37	3	8	0.375	2	5	0.400	0	0	
Blue	1	0	3	0	1	0	0	1	0	0	0	
Koehn	2	0	0	0	0		0	0		0	0	
Teilane	2	0	4	0	1	0	0	0		0	0	
MYSTICS	2	-	400	48	141	0.340	8	32	0.250	22	38	0.579
OPPONENTS	2	-	400	53	140	0.379	10	41	0.244	28	45	0.622

	-	REBOUND	S									
PLAYER	OFF	DEF	TOT	AST	PF	DQ	STL	TO	BLK	PTS	AVG	
Beard	2	8	10	2	6	0	6	4	2	30	15	
Milton-Jones	7	11	18	5	5	0	3	6	1	28	14	
Teasley	1	9	10	8	5	0	1	7	0	20	10	
Miller	2	4	6	2	7	0	1	4	0	16	8	
Sanford	7	9	16	1	5	0	3	2	0	13	6.5	
Melvin	10	5	15	0	11	1	0	5	0	11	5.5	
Robinson	1	3	4	9	8	0	0	1	0	8	4	
Blue	0	1	1	0	0	0	1	0	0	0	0	
Koehn	0	0	0	0	0	0	0	0	0	0	0	
Teilane	0	0	0	0	0	0	0	0	0	0	0	
MYSTICS	30	50	80	27	47	1	15	29	3	126	63	
OPPONENTS	31	55	86	32	32	0	13	30	13	144	72	

WASHINGTON MYSTICS



DATE	OPPONENT	MYSTICS/OPP	HOME	ROAD	TOTAL	HIGH SCORING	HIGH REBOUNDS	HIGH ASSISTS	OPP SCORING	ATTEN
21-May	@Charlotte	W 60- 42	0-0	1-0	1-0	Milton-Jones-11	Melvin-8	T. Johnson-3	Sam-16	9,079
								Milton-Jones-3		
								Page-3		
22-May	CONNECTICUT	L 67- 69	0-1	1-0	1-1	Melvin-15	Melvin-7	T. Johnson-7	Douglas-16	11,166
26-May	LOS ANGELES	L 75- 84	0-2	1-0	1-2	Smith-Taylor-17	Melvin-5	T. Johnson-7	Holdsclaw-27	12,243
1-Jun	NEW YORK	L 68- 77	0-3	1-0	1-3	Melvin-16	Sanford-5	T. Johnson-11	Johnson-23	11,601
3-Jun	MINNESOTA	W 74- 71	1-3	1-0	2-3	Melvin-17	Melvin-10	T. Johnson-10	Smith-20	9,620
5-Jun	@New York	L 58- 61	1-3	1-1	2-4	Milton-Jones-21	Milton-Jones-6	T. Johnson-8	Hammon-13	8,143
									Christon-13	
7-Jun	@San Antonio	L 62- 71	1-3	1-2	2-5	Beard-16	Melvin-9	Beard-5	Thomas-23	9,564
10-Jun	SEATTLE	W 64- 52	2-3	1-2	2-5	Beard-16	Melvin-8	T. Johnson-5	Lennox-18	10,024
									Jackson-18	
11-Jun	@Minnesota	L 60- 78	2-3	1-3	3-6	Beard-19	Melvin-7	T. Johnson-4	Smith-27	4,263
18-Jun	INDIANA	W 88- 78 (2 OT)	3-3	1-3	4-6	T. Johnson-21	T. Johnson-6	T. Johnson-7	Catchings-20	9,311
		,					Milton-Jones-6			
21-Jun	PHOENIX	W 77- 56	4-3	1-3	5-6	Beard-19	Melvin-9	T. Johnson-5	DeForge-18	10.980
24-Jun	@Detroit	W 69- 55	4-3	2-3	6-6	T. Johnson-15	Melvin-9	T. Johnson-4	Nolan-16	8,497
26-Jun	SACRAMENTO	L 57- 62	4-4	2-3	6-7	Beard-15	Milton-Jones-7	T. Johnson-4	Walker-24	11.081
28-Jun	@Charlotte	W 66- 61 (OT)	4-4	3-3	7-7	Beard-15	Melvin-7	T. Johnson-8	Smith-13	4,054
LO GUIT	@Ondriotto	***************************************				Melvin-15	WICIVIII 7	1.001113011 0	Ollifat 10	4,004
30-Jun	CHARLOTTE	W 65- 50	5-4	3-3	8-7	Beard-14	Beard-7	Beard-4	Smith-21	10,401
30-3uii	CHARLOTTE	VV 03- 30	3-4	J-J	0-1	T. Johnson-14	Dealu-/	Smith-Taylor-4	Olliul-Z1	10,401
7-Jul	DETROIT	L 62- 76	5-5	3-3	8-8	Melvin-14	Melvin-7	Beard-4	Ford-15	10,910
13-Jul	@Seattle	W 78- 71	5-5	3-3	9-8	Beard-15	Milton-Jones-6	Tied with-4	Castro Margues-	
io-Jui	@Seattle	VV /O- / I	5-5	3-3	9-0	Milton-Jones-15	Willton-Jones-6	ried with-4	Castro Marques-	1911,000
15-Jul	@Phoenix	L 66- 77	5-5	4-4	9-9	Beard-16	T. Johnson-6	T. Johnson-6	Taylor-31	6,116
16-Jul		L 59- 73	5-5	4-4	9-9	Beard-15	Milton-Jones-6	T. Johnson-5	Griffith-17	7,803
Ib-Jui	@Sacramento	L 59- 73	5-5	4-5	9-10	Beard-15	Militon-Jones-6	1. Johnson-5	Powell-17	7,803
10 1 1		14/74 00			10.10					47.700
19-Jul	@Los Angeles	W 74- 68	5-5	5-5	10-10	Milton-Jones-15	Melvin-9	T. Johnson-7	Holdsclaw-17	17,769
21-Jul	@Houston	W 70- 65	5-5	6-5	11-10	Beard-16	Beard-8	Beard-7	Snow-23	9,603
							Milton-Jones-8			
26-Jul	HOUSTON	L 65- 83	5-6	6-5	11-11	Beard-16	Melvin-5	T. Johnson-10	Arcain-23	16,654
28-Jul	SAN ANTONIO	W 73- 58	6-6	6-5	12-11	Beard-27	Smith-Taylor-4	Beard-6	Johnson-15	9,387
29-Jul	@Indiana	L 58- 62	6-6	6-6	12-12	T. Johnson-15	Milton-Jones-8	Tied with-3	Catchings-22	8,420
2-Aug	CHARLOTTE	W 65- 63	7-6	6-5	13-12	Melvin-17	Melvin-7	Smith-Taylor-5	Smith-25	7,655
7-Aug	INDIANA	W 61- 60	8-6	6-5	14-12	Beard-17	Melvin-7	Milton-Jones-4	Miller-16	8,794
11-Aug	CONNECTICUT	L 65- 80	8-7	6-5	14-13	Beard-18	Smith-Taylor-7	T. Johnson-5	Sales-20	6,664
14-Aug	@Connecticut	L 77- 80	8-7	6-7	14-14	Smith-Taylor-17	Smith-Taylor-9	T. Johnson-9	Sales-17	7,412
16-Aug	@New York	L 66- 72	8-7	6-8	14-15	T. Johnson-15	Beard-7	T. Johnson-3	Hammon-20	10,559
								Page-3		
18-Aug	@Indiana	L 57- 67	8-7	6-9	14-16	Melvin-20	Melvin-10	T. Johnson-7	Catchings-23	8,727
						Milton-Jones-20				
21-Aug	@Detroit	L 52- 66	8-7	6-10	14-17	Beard-20	Beard-8	T. Johnson-3	Nolan-18	11,735
23-Aug	NEW YORK	W 82- 69 (OT)	9-7	6-10	15-17	Melvin-30	Melvin-9	T. Johnson-5	Johnson-18	6,010
26-Aug	@Connecticut	L 47- 81	9-7	6-11	15-17	Milton-Jones-11	Milton-Jones-6	T. Johnson-3	Sales-20	9,341
27-Aug	DETROIT	W 76-67	9-10	6-11	16-18	Koehn-15	Milton-Jones-8	Beard-7	Pierson-20	9,011
						Milton-Jones-15		Milton-Jones-7		



## **REGULAR SEASON (16-18)**

				FIELD	GOALS		3	B-POINT F	G	FR	EE THRO	WS
PLAYER	G	GS	MIN	FG	FGA	PCT	FG	FGA	PCT	FT	FTA	PCT
Beard	30	30	1015	155	408	0.38	32	101	0.317	80	105	0.762
Milton-Jones	33	30	1069	138	331	0.417	39	119	0.328	79	99	0.798
Melvin	34	34	1050	150	305	0.492	4	16	0.250	93	138	0.674
T. Johnson	34	34	973	125	273	0.458	13	43	0.302	52	66	0.788
Smith-Taylor	34	34	1036	87	190	0.458	42	100	0.420	30	46	0.652
Miller	34	4	500	68	160	0.425	9	24	0.375	8	10	0.800
Koehn	30	0	229	37	79	0.468	35	75	0.467	4	5	0.800
Sanford	27	0	293	29	60	0.483	0	0		30	62	0.484
Page	34	4	589	47	119	0.395	6	22	0.273	8	8	1
Chones	12	0	61	6	14	0.429	0	0		2	3	0.667
Jackson	8	0	68	4	26	0.154	1	9	0.111	0	2	0
Brown	2	0	14	1	2	0.500	0	1	0	0	0	
Amachree	3	0	3	0	1	0	0	0		2	2	1
MYSTICS	34	-	6900	847	1968	0.430	181	510	0.355	388	546	0.711
OPPONENTS	34	-	6900	833	1872	0.445	150	433	0.346	489	648	0.755

	F	REBOUND	S								
PLAYER	OFF	DEF	TOT	AST	PF	DQ	STL	TO	BLK	PTS	AVG
Beard	25	105	130	90	87	0	45	63	9	422	14.1
Milton-Jones	45	127	172	58	117	4	57	75	18	394	11.9
Melvin	82	117	199	25	113	1	31	61	14	397	11.7
T. Johnson	13	91	104	177	99	2	44	88	1	315	9.3
Smith-Taylor	34	94	128	71	93	0	22	46	11	246	7.2
Miller	24	35	59	44	53	0	26	28	3	153	4.5
Koehn	4	7	11	10	15	0	2	6	0	113	3.8
Sanford	15	30	45	6	50	0	10	17	11	88	3.3
Page	21	62	83	25	56	0	15	23	9	108	3.2
Chones	2	4	6	1	9	0	1	4	0	14	1.2
Jackson	1	5	6	10	5	0	5	4	0	9	1.1
Brown	0	0	0	0	0	0	2	2	0	2	1
Amachree	0	0	0	0	0	0	0	0	0	2	0.7
MYSTICS	266	677	943	517	697	7	260	434	76	2263	66.6
OPPONENTS	267	757	1024	545	638	6	205	504	108	2305	67.8

		5	SINGLE	GAME	HIGH	S	
PLAYER	MIN	REB	AST	ST	TO	BL	PTS
Beard	48	8	7	7	5	2	27
Milton-Jones	42	8	7	4	6	3	21
Melvin	46	10	2	3	3	4	30
T. Johnson	38	6	11	3	6	1	21
Smith-Taylor	42	9	6	3	4	2	17
Miller	24	7	5	4	3	1	10
Koehn	25	3	2	1	3	0	15
Sanford	23	5	1	2	2	2	8
Page	36	7	4	2	2	2	10
Chones	17	2	1	1	2	0	5
Jackson	18	3	6	2	3	0	5
Brown	13	0	0	2	2	0	2
Amachree	1	0	0	0	0	0	2
MYSTICS	250	50	39	14	20	10	88
OPPONENTS	250	50	44	10	25	8	84

		P	VERA	GE PE	RGAM	E	
PLAYER	MIN	REB	AST	STL	TO	BLK	PTS
Beard	33.8	4.3	3	1.5	2.1	0.3	14.1
Milton-Jones	32.4	5.2	1.8	1.73	2.3	0.55	11.9
Melvin	30.9	5.9	0.7	0.91	1.8	0.41	11.7
T. Johnson	28.6	3.1	5.2	1.29	2.6	0.03	9.3
Smith-Taylor	30.5	3.8	2.1	0.65	1.4	0.32	7.2
Miller	14.7	1.7	1.3	0.76	8.0	0.09	4.5
Koehn	7.6	0.4	0.3	0.07	0.2	0	3.8
Sanford	10.9	1.7	0.2	0.37	0.6	0.41	3.3
Page	17.3	2.4	0.7	0.44	0.7	0.26	3.2
Chones	5.1	0.5	0.1	0.08	0.3	0	1.2
Jackson	8.5	8.0	1.3	0.63	0.5	0	1.1
Brown	7	0	0	1	1	0	1
Amachree	1	0	0	0	0	0	0.7
MYSTICS	202.9	27.7	15.2	7.65	12.8	2.24	66.6
OPPONENTS	202.9	30.1	16	6.03	14.8	3.18	67.8

WASHINGTON MYSTICS



DATE	OPPONENT	MYSTICS/OPP	HOME	ROAD	TOTAL	HIGH SCORING	HIGH REBOUNDS	HIGH ASSISTS	OPP SCORING	ATTEN
22-May	CHARLOTTE	L 68-71	0-1	0-0	0-1	Holdsclaw-25	Holdsclaw-6	Miller-5	Lewis-16	18,232
ZZ-IVIAY	CHARLOTTE	L 00-71	0-1	0-0	0-1	110Id3Claw-23	Melvin-6	Willier-5	Lewis-10	10,232
23-May	@Indiana	W 68-67	0-1	0-1	1-1	Holdsclaw-17	Holdsclaw-10	Beard-5	Catchings-15	6,465
25-May	LOS ANGELES	L 79-95	0-2	1-0	1-2	Holdsclaw-29	Holdsclaw-10	Dales-Schuman-		12,117
25-iviay	LOGANOLLLO	L 79-93	0-2	1-0	1-2	1 lolusciaw-25	110lu3claw-10	Dales-Ochaman-	Milton-Jones-20	12,117
28-May	@Minnesota	L 62-73	0-2	1-1	1-3	Holdsclaw-16	Holdsclaw-6	Brown-4	Smith-28	6,361
20-iviay	Wiviiiiesota	L 02-73	0-2	1-1	1-3	110lu3Claw-10	Smith-6	DIOWII-4	3111ti1-20	0,501
2-Jun	@Detroit	W 65-63	0-2	2-1	2-3	Beard-16	Holdsclaw-14	Beard-3	Nolan-14	9,687
2 0011	@DCIIOII	***************************************	0 2	- '		Holdsclaw-16	TIOIGSCIGW 14	Dales-Schuman-		
						Tiolasciaw 10		Holdsclaw-3		
4-Jun	CONNECTICUT	L 63-72	0-3	2-1	2-4	Holdsclaw-25	Holdsclaw-7	Dales-Schuman-	5 Palmer-21	13,246
7 0011	OCIVILOTIOOT	L 00 72	0 0	- '		Tiolasciaw 20	Dales-Schuman-7	Duico Condinan	or diffici 21	10,240
11-Jun	DETROIT	L 60-74	0-4	2-1	2-5	Holdsclaw-20	Holdsclaw-11	Beard-4	Nolan-19	13,423
11 0011	DETROIT	2 00 74	0 4			Tiolasciaw 20	Tiolasciaw Ti	Holdsclaw-4	140/01/11/10	10,420
								Jackson-4		
13-Jun	NEW YORK	W 62-60	1-4	2-1	3-5	Melvin-15	Holdsclaw-14	Holdsclaw-3	Hammon-12	8,784
10 0011		02 00					Troidcold TT	Smith-3	Robinson-12	0,707
17-Jun	SAN ANTONIO	W 76-60	2-4	2-1	3-5	Holdsclaw-24	Holdsclaw-10	Beard-4	Ferdinand-12	12,203
								\	McWilliams-	
20-Jun	@Connecticut	L 65-75	2-4	2-2	3-6	Holdsclaw-20	Holdsclaw-8	Beard-4	Frank-1	5,298
						,		Holdsclaw-4		
22-Jun	@Detroit	W 78-72	2-4	3-2	5-6	Holdsclaw-27	Beard-10	Jackson-6	Cash-23	7,323
27-Jun	@Houston	L 67-72	2-4	3-3	5-7	Holdsclaw-20	Smith-6	Dales-Schuman-	4 Holland-Corn-21	7,496
								Jackson-4		
30-Jun	@Connecticut	L 69-78	2-4	3-4	5-8	Holdsclaw-21	Page-8	Beard-3	McWilliams- Frank-1	6,069
								Holdsclaw-3	Palmer-13	
								Dales-Schuman-		
1-Jul	INDIANA	W 69-64	3-4	3-4	6-8	Holdsclaw-25	Holdsclaw-5	Brown-2	Catchings-21	14,956
1-Jul	INDIANA	VV 09-04	3-4	3-4	0-0	Holusciaw-25	Holusciaw-5	Holdsclaw-2	Catchings-21	14,950
								Smith-2		
7-Jul	SEATTLE	W 72-69	4-4	3-4	7-8	Holdsclaw-23	Holdsclaw-9	Beard-4	Jackson-22	11,502
8-Jul	@New York	W 71-54	4-4	4-4	8-8	Holdsclaw-19	Holdsclaw-10	Jackson-3	Johnson-14	9,874
0-301	@ivew lork	W 7 1-54	7-7	7-7	0-0	110lu3Claw-13	110lu3claw-10	Miller-3	301113011-14	3,074
10-Jul	@Charlotte	L 65-67	4-4	4-5	8-9	Melvin-22	Holdsclaw-9	Brown-3	Feaster-20	7,594
10-341	@CHAHOtte	L 03-07	7-7	4-5	0-3	INICIVIII-22	Tiolusciaw-s	Holdsclaw-3	1 683(61-20	1,004
15-Jul	CHARLOTTE	W 68-54	5-4	4-5	9-9	Holdsclaw-19	Holdsclaw-7	Holdsclaw-4	Feaster-14	18,436
17-Jul	@Seattle	L 83-85 (OT)	5-4	4-6	9-10	Beard-18	Holdsclaw-10	Holdsclaw-5	Jackson-33	7,867
18-Jul	@Sacramento	L 71-81	5-4	4-7	9-11	Beard-27	Holdsclaw-10	Beard-3	Smith-17	7,020
21-Jul	@Los Angeles	L 76-96	5-4	4-8	9-12	Beard-16	Holdsclaw-8	Brown-7	Mabika-21	18,997
2.00.	@2007 mg0100	2.000			0 .2	Melvin-16	Troidcolaw C	2.0	madika 21	10,001
23-Jul	MINNESOTA	W 65-61	6-4	4-8	10-12	Beard-23	Sanford-8	Miller-3	Smith-19	12,648
24-Jul	@Charlotte	L 41-70	6-4	4-9	10-13	Beard-19	Miller-4	Brown-5	Staley-19	9,552
							Sanford-4			-,
28-Jul	DETROIT	L 65-73	6-5	4-9	10-14	Beard-20	Chones-6	Beard-3	Cash-20	11,463
							Page-6			,
20 1	CONNECTION	W 60 69	7-5	4.0	11 11	Doord 14		Dales-	Colon 22	11 021
30-Jul	CONNECTICUT	W 69-68	1-0	4-9	11-14	Beard-14	Sanford-10	Schuman-10	Sales-23	11,021
1-Aug	PHOENIX	W 82-62	8-5	4-9	12-14	Melvin-17	Beard-8	Dales-Schuman-		15,093
1-Sep	INDIANA	L 58-75	8-6	4-9	12-15	Melvin-19	Sanford-8	Beard-4	Catchings-16	10,321
									Williams-16	
									Schumacher-16	
4-Sep	@Indiana	L 42-69	8-6	4-10	12-16	Beard-9	Melvin-5	Dales-Schuman-	3 Williams-16	9,165
7-Sep	SACRAMENTO	W 67-63 (OT)	9-6	4-10	13-16	Beard-20	Sanford-13	Beard-6	Lawson-14	9,205
9-Sep	NEW YORK	W 71-59	10-6	4-10	14-16	Beard-26	Sanford-13	Beard-5	Robinson-20	10,037
12-Sep	HOUSTON	W 75-63	11-6	4-10	15-16	Beard-21	Page-8	Sanford-4	Thompson-17	11,761
15-Sep	@San Antonio	W 84-73	11-6	5-10	16-16	Beard-22	Sanford-11	Beard-6	Goodson-20	7,551
									Thomas-20	
17-Sep	@Phoenix	W 74-67	11-6 11-6	6-10	17-16 17-17	Beard-23	Melvin-11	Beard-2	Taurasi-25	8,328



# 2004 FINAL STATS

### REGULAR SEASON (17-17)

			FIELD GOALS				3	3-POINT F	G	FR	EE THRO	WS
PLAYER	G	GS	MIN	FG	FGA	PCT	FG	FGA	PCT	FT	FTA	PCT
Holdsclaw	23	22	801	162	403	0.402	7	17	0.412	106	132	0.803
Beard	34	34	1025	159	380	0.418	21	56	0.375	107	149	0.718
Melvin	34	16	825	104	256	0.406	0	0		85	111	0.766
Dales-Schuman	31	26	782	87	228	0.382	40	119	0.336	40	55	0.727
Page	33	19	809	81	175	0.463	0	3	0	22	40	0.550
Sanford	31	29	653	63	126	0.500	0	0		43	75	0.573
Jackson	25	12	405	57	135	0.422	10	25	0.400	11	16	0.688
Miller	33	8	637	72	167	0.431	5	19	0.263	11	14	0.786
Brown	26	0	371	35	88	0.398	13	28	0.464	21	24	0.875
Smith	29	3	403	42	103	0.408	9	16	0.563	22	34	0.647
Chones	13	1	115	11	27	0.407	0	0		6	11	0.545
Gortman	4	0	24	0	0		0	0		0	0	
Mystics	34		6850	873	2088	0.418	105	283	0.371	474	661	0.717
OPPONENTS	34		6850	864	2013	0.429	146	425	0.344	510	686	0.743

	F	REBOUND	S									
PLAYER	OFF	DEF	TOT	AST	PF	DQ	STL	TO	BLK	PTS	AVG	
Holdsclaw	51	140	191	56	67	0	39	57	18	437	19	
Beard	28	115	143	91	98	0	69	80	34	446	13.1	
Melvin	63	68	131	37	89	0	15	52	18	293	8.6	
Dales-Schuman	17	47	64	78	61	0	20	37	3	254	8.2	
Page	40	100	140	36	85	1	25	30	16	184	5.6	
Sanford	53	101	154	18	99	0	18	37	16	169	5.5	
Jackson	7	30	37	45	21	0	20	28	1	135	5.4	
Miller	35	28	63	43	60	0	18	27	3	160	4.8	
Brown	9	41	50	42	21	0	13	33	2	104	4	
Smith	26	43	69	15	38	0	17	21	12	115	4	
Chones	8	9	17	4	13	0	1	11	4	28	2.2	
Gortman	0	4	4	2	0	0	0	2	1	0	0	
Mystics	337	726	1063	467	652	1	255	424	128	2325	68.4	
OPPONENTS	336	770	1106	534	627	3	237	492	111	2384	70.1	

		;	SINGLE	GAME	HIGHS	3	
PLAYER	MIN	REB	AST	ST	TO	BL	PTS
Holdsclaw	41	14	5	5	8	3	29
Beard	40	10	6	7	6	4	27
Melvin	36	11	4	2	5	2	22
Dales-Schuman	36	7	10	2	3	1	17
Page	37	8	8	3	3	4	13
Sanford	39	13	4	3	3	2	17
Jackson	29	5	6	3	3	1	17
Miller	34	5	5	2	5	1	15
Brown	29	6	7	2	4	1	13
Smith	22	6	3	2	2	2	10
Chones	17	6	1	1	4	2	7
Gortman	13	2	1	0	1	1	0
Mystics	225	40	21	13	19	10	84

		1	AVERA	GE PEF	R GAME	Ξ	
PLAYER	MIN	REB	AST	STL	TO	BLK	PTS
Holdsclaw	34.8	8.3	2.4	1.7	2.5	0.78	19
Beard	30.1	4.2	2.7	2.03	2.4	1	13.1
Melvin	24.3	3.9	1.1	0.44	1.5	0.53	8.6
Dales-Schuman	25.2	2.1	2.5	0.65	1.2	0.1	8.2
Page	24.5	4.2	1.1	0.76	0.9	0.48	5.6
Sanford	21.1	5	0.6	0.58	1.2	0.52	5.5
Jackson	16.2	1.5	1.8	0.8	1.1	0.04	5.4
Miller	19.3	1.9	1.3	0.55	0.8	0.09	4.8
Brown	14.3	1.9	1.6	0.5	1.3	0.08	4
Smith	13.9	2.4	0.5	0.59	0.7	0.41	4
Chones	8.8	1.3	0.3	0.08	0.8	0.31	2.2
Gortman	6	1	0.5	0	0.5	0.25	0
Mystics	201.5	31.3	13.7	7.5	12.5	3.76	68.4
OPPONENTS	201.5	32.5	15.7	6.97	14.5	3.26	70.1

### 2004 PLAYOFFS

			FIELD GOALS				3-POINT FG			FREE THROWS		NS
PLAYER	G	GS	MIN	FG	FGA	PCT	FG	FGA	PCT	FT	FTA	PCT
Beard	3	3	102	18	41	0.439	1	4	0.250	13	13	1
Melvin	3	3	104	13	31	0.419	0	0		15	21	0.714
Dales-Schuman	3	3	87	8	20	0.400	1	9	0.111	10	15	0.667
Jackson	3	0	42	6	13	0.462	3	5	0.600	2	2	1
Miller	3	0	51	7	19	0.368	0	0		2	2	1
Smith	3	0	53	5	15	0.333	1	4	0.250	4	5	0.800
Sanford	3	3	62	4	12	0.333	0	0		5	6	0.833
Page	3	3	90	5	16	0.313	0	0		1	2	0.500
Brown	2	0	3	1	1	1	1	1	1	0	0	
Chones	2	0	4	0	1	0	0	0		0	0	
Gortman	1	0	2	0	1	0	0	0		0	0	
MYSTICS	3		600	67	170	0.394	7	23	0.304	52	66	0.788
OPPONENTS	3		600	72	175	0.411	15	36	0.417	56	68	0.824

	F	REBOUND	S									
PLAYER	OFF	DEF	TOT	AST	PF	DQ	STL	TO	BLK	PTS	AVG	
Beard	2	13	15	9	8	0	6	10	8	50	16.7	
Melvin	7	18	25	6	10	0	1	2	4	41	13.7	
Dales-Schuman	6	9	15	5	8	0	2	8	0	27	9	
Jackson	0	1	1	4	7	0	0	2	0	17	5.7	
Miller	3	4	7	2	2	0	5	2	0	16	5.3	
Smith	5	3	8	1	5	0	1	4	0	15	5	
Sanford	8	11	19	0	12	0	2	7	1	13	4.3	
Page	3	11	14	4	5	0	0	3	1	11	3.7	
Brown	0	0	0	0	0	0	0	0	0	3	1.5	
Chones	0	0	0	0	1	0	0	0	1	0	0	
Gortman	0	0	0	0	0	0	0	0	0	0	0	
MYSTICS	34	70	104	31	58	0	17	40	15	193	64.3	
OPPONENTS	27	65	92	49	58	0	23	34	5	215	71.7	

WASHINGTON MYSTICS



DATE	OPPONENT	MYSTICS/OPP	HOME	ROAD	TOTAL	HIGH SCORING	HIGH REBOUNDS	HIGH ASSISTS	OPP SCORING	ATTEN
23-May	@Charlotte	W 74-70	0-0	0-1	0-1	Holdsclaw-22	Holdsclaw-24	Dales-Schuman-	8 Feaster-16	11,910
31-May	@Indiana	L 60-71	0-0	1-1	1-1	Page-19	Holdsclaw-12	Dales-Schuman-	7 Catchings-15	18,345
1-Jun	@New York	L 57-70	0-0	1-2	1-2	Holdsclaw-10	Holdsclaw-9	Dales-Schuman-	4 Whitmore-21	15,045
						Miller-10				
6-Jun	CLEVELAND	L 53-63	0-1	1-2	1-3	Miller-15	Page-8	Dales-Schuman-	4 Melvin-13	18,133
									Taylor-13	
10-Jun	SAN ANTONIO	W 79-72	1-1	1-2	2-3	Miller-18	Page-9	Burgess-5	Ferdinand-17	11,974
								Miller-5		
13-Jun	@Connecticut	L 70-84	1-1	1-3	2-4	Miller-17	Page-11	Burgess-11	S. Johnson-24	4,135
14-Jun	DETROIT	L 56-93	1-2	1-3	2-5	Jones-14	Jones-7	Jones-4	Cash-19	16,589
							Page-7			
18-Jun	SACRAMENTO	L 61-69	1-3	1-3	2-6	Holdsclaw-17	Holdsclaw-17	Burgess-4	Griffith-22	14,056
20-Jun	@Cleveland	L 74-79	1-3	1-4	2-7	Holdsclaw-27	Holdsclaw-12	Miller-5	Thomas-18	6,119
24-Jun	CONNECTICUT	L 63-65	1-4	1-4	2-8	Miller-13	Page-12	Burgess-7	Douglas-18	11,453
									S. Johnson-18	
29-Jun	MINNESOTA	L 50-59	1-5	1-4	2-9	Sanford-10	Jones-6	Dales-Schuman-	5 Smith-19	13,684
2-Jul	@Sacramento	L 62-83	1-5	1-5	2-10	Miller-15	Holdsclaw-8	Burgess-3	Griffith-20	6,336
								Dales-Schuman-	3	
3-Jul	@Seattle	L 72-76	1-5	1-6	2-11	Holdsclaw-21	Holdsclaw-10	Burgess-5	Jackson-25	7,042
5-Jul	@Houston	L 54-76	1-5	1-7	2-12	Holdsclaw-18	Holdsclaw-9	Burgess-3	Swoopes-23	9,379
								Holdsclaw-3		
7-Jul	CHARLOTTE	L 56-62	1-6	1-7	2-13	Miller-20	Holdsclaw-12	Burgess-6	Enis-15	11,691
9-Jul	LOS ANGELES	L 91-97	1-7	1-7	2-14	Holdsclaw-27	Holdsclaw-8	Miller-5	Dixon-28	17,227
15-Jul	@New York	W 77-64	1-7	2-7	3-14	Holdsclaw-24	Holdsclaw-13	Holdsclaw-5	Johnson-18	13,051
17-Jul	CHARLOTTE	W 68-60	2-7	2-7	4-14	Holdsclaw-24	Holdsclaw-8	Burgess-6	Feaster-18	19,683
19-Jul	@San Antonio	W 85-77	2-7	3-7	5-14	Holdsclaw-24	Holdsclaw-9	Miller-6	Azzi-17	11,530
									Dydek-17	
22-Jul	@Los Angeles	L 73-77	2-7	3-8	5-15	Holdsclaw-24	Holdsclaw-17	Holdsclaw-4	Milton-23	10,429
								Miller-4		
24-Jul	INDIANA	L 75-80	2-8	3-8	5-16	Holdsclaw-34	Holdsclaw-9	Holdsclaw-4	Catchings-29	13,849
26-Jul	@Cleveland	L 78-89	2-8	3-9	5-17	Holdsclaw-16	Holdsclaw-6	Dales-Schuman-	6 Taylor-22	5,173
27-Jul	@Detroit	L 71-81	2-8	3-10	5-18	Holdsclaw-27	Holdsclaw-11	Miller-6	Cash-25	6,964
29-Jul	INDIANA	L 91-92 (OT)	2-9	3-10	5-19	Holdsclaw-28	Holdsclaw-15	Holdsclaw-7	Catchings-30	13,461
1-Aug	@Connecticut	W 48-45	2-9	4-10	6-19	Jones-14	Jones-12	Holdsclaw-3	S. Johnson-18	6,182
3-Aug	PHOENIX	L 69-70 (2 OT)	2-10	4-10	6-20	Penn-13	Penn-9	Jones-4	DeForge-14	11,052
								Dales-Schuman-	4	
								Miller-4		
6-Aug	DETROIT	W 92-81	3-10	4-10	7-20	Holdsclaw-26	Holdsclaw-10	Jones-5	Holland-Corn-23	11,341
								Page-5		
9-Aug	NEW YORK	L 56-65	3-11	4-10	7-21	Holdsclaw-13	Holdsclaw-12	Brown-4	Robinson-18	13,869
12-Aug	@Indiana	W 84-80	3-11	5-10	8-21	Holdsclaw-19	Page-8	Holdsclaw-5	Catchings-20	5,927
14-Aug	@Charlotte	W 76-69	3-11	6-10	9-21	Holdsclaw-23	Holdsclaw-9	Holdsclaw-7	Stinson-20	5,118
						Miller-23				
16-Aug	CLEVELAND	L 68-72	3-12	6-10	9-22	Holdsclaw-20	Holdsclaw-13	Dales-Schuman-	5 Taylor-16	12,016
21-Aug	NEW YORK	L 60-65	3-13	6-10	9-23	Holdsclaw-21	Holdsclaw-7	Holdsclaw-5	Baranova-19	13,779
23-Aug	CONNECTICUT	L 67-74	3-14	6-10	9-24	Holdsclaw-24	Holdsclaw-8	Burgess-3	Douglas-28	14,853
								Holdsclaw-3		
25-Aug	@Detroit	L 60-68	3-14	6-11	9-25	Miller-15	Holdsclaw-10	Miller-6	Walker-14	6,854



# 2003 FINAL STATS

### **REGULAR SEASON (9-25)**

			FIELD GOALS				3-POINT FG			FREE THROWS			
PLAYER	G	GS	MIN	FG	FGA	PCT	FG	FGA	PCT	FT	FTA	PCT	
Holdsclaw	27	27	948	204	480	0.425	6	35	0.171	140	155	0.903	
Miller	33	33	1076	172	382	0.450	32	89	0.36	37	53	0.698	
Dales-Schuman	34	31	998	122	298	0.409	57	160	0.356	39	55	0.709	
Jones	34	10	748	121	279	0.434	7	17	0.412	41	55	0.745	
Page	34	34	850	83	220	0.377	5	12	0.417	42	56	0.75	
Burgess	34	33	841	50	134	0.373	16	58	0.276	15	25	0.6	
Smith	31	2	422	41	120	0.342	5	34	0.147	17	34	0.5	
Luz	20	0	165	19	53	0.358	12	40	0.300	9	10	0.9	
Sanford	17	0	134	20	40	0.500	0	0		9	20	0.45	
Penn	30	0	288	31	78	0.397	2	13	0.154	22	33	0.667	
Brown	27	0	269	24	72	0.333	10	33	0.303	2	3	0.667	
Massaline	13	0	101	7	30	0.233	4	12	0.333	2	2	1	
Henning	1	0	5	0	1	0	0	0		0	0		
Mystics	34		6875	896	2191	0.409	157	505	0.311	381	507	0.751	
OPPONENTS	34		6875	909	2033	0.447	171	482	0.355	509	691	0.737	

	F	Rebound	ds									
PLAYER	OFF	DEF	TOT	AST	PF	DQ	STL	TO	BLK	PTS	AVG	
Holdsclaw	72	222	294	89	74	0	34	72	15	554	20.5	
Miller	55	72	127	86	95	1	39	53	7	413	12.5	
Dales-Schuman	44	57	101	114	97	2	29	72	12	340	10	
Jones	62	73	135	52	109	1	16	63	25	290	8.5	
Page	62	90	152	35	101	0	18	41	24	213	6.3	
Burgess	24	55	79	112	47	1	27	52	1	131	3.9	
Smith	21	44	65	10	44	0	11	26	9	104	3.4	
Luz	2	8	10	21	16	0	6	11	2	59	3	
Sanford	10	16	26	1	35	0	3	14	2	49	2.9	
Penn	19	33	52	16	28	0	15	20	1	86	2.9	
Brown	6	26	32	28	23	0	13	22	1	60	2.2	
Massaline	5	5	10	3	4	0	1	5	0	20	1.5	
Henning	0	0	0	0	0	0	1	0	0	0	0	
Mystics	382	703	1085	568	676	5	213	462	99	2330	68.5	
OPPONENTS	334	781	1115	591	565	0	251	468	119	2498	73.5	

#### SINGLE GAME HIGHS

PLAYER	MIN	REB	AST	ST	TO	BL	PTS
Holdsclaw	44	24	7	4	7	3	34
Miller	40	7	6	5	4	2	23
Dales-Schuman	40	6	8	4	6	2	20
Jones	42	12	5	3	4	3	21
Page	36	12	5	4	5	3	19
Burgess	41	7	11	3	5	1	15
Smith	35	7	2	2	3	3	10
Luz	19	2	4	2	2	1	9
Sanford	22	4	1	1	2	1	10
Penn	32	9	4	3	2	1	13
Brown	23	4	4	2	2	1	9
Massaline	18	2	1	1	2	0	15
Henning	5	0	0	1	0	0	0
Mystics	250	41	29	15	21	9	92
OPPONENTS	250	45	26	14	23	8	97

#### AVERAGE PER GAME

PLAYER	MIN	REB	AST	STL	TO	BLK	PTS
Holdsclaw	35.1	10.9	3.3	1.26	2.7	0.56	20.5
Miller	32.6	3.8	2.6	1.18	1.6	0.21	12.5
Dales-Schuman	29.4	3	3.4	0.85	2.1	0.35	10
Jones	22	4	1.5	0.47	1.9	0.74	8.5
Page	25	4.5	1	1.53	1.2	0.71	6.3
Burgess	24.7	2.3	3.3	0.79	1.5	0.03	3.9
Smith	13.6	2.1	0.3	0.35	0.8	0.29	3.4
Luz	8.3	0.5	1.1	0.3	0.6	0.1	3
Sanford	7.9	1.5	0.1	0.18	0.8	0.12	2.9
Penn	9.6	1.7	0.5	0.5	0.7	0.03	2.9
Brown	10	1.2	1	0.48	0.8	0.04	2.2
Massaline	7.8	0.8	0.2	0.08	0.4	0	1.5
Henning	5	0	0	1	0	0	0
Mystics	202.2	31.9	16.7	6.26	13.6	2.91	68.5
OPPONENTS	202.2	32.8	17.4	7.38	13.8	3.5	73.5

WASHINGTON MYSTICS



DATE	OPPONENT	MYSTICS/OPP	HOME	ROAD	TOTAL	HIGH SCORING	HIGH REBOUNDS	HIGH ASSISTS	OPPONENT SCORING	ATTEN
1-Jun	ORLANDO	W 93-82	1-0	0-0	1-0	Dales- Schuman-23	Holdsclaw-14	Burgess-9	S. Johnson-22	17,383
3-Jun	@Phoenix	L 65-71	1-0	0-1	1-1	Dales- Schuman-15	Bullett-7	Burgess-5	Grubin-15	7,984
							Page-7			
4-Jun	@Utah	W 97-89	1-0	1-1	2-1	Bullett-23	Bullett-8	Burgess-5	Goodson-22	5,490
7-Jun	INDIANA	W 89-68	2-0	1-1	3-1	Holdsclaw-27	Holdsclaw-7	C. Miller-7	Catchings-15	14,970
									Scott-Richardson	-15
9-Jun	MIAMI	W 76-67	3-0	1-1	4-1	Holdsclaw-23	Holdsclaw-15	Holdsclaw-3	Sam-23	14,166
								C. Miller-3		
								Luz-3		
13-Jun	HOUSTON	W 70-64	4-0	1-1	5-1	Holdsclaw-20	Holdsclaw-10	Burgess-9	Thompson-18	14,004
14-Jun	@Cleveland	W 69-63	4-0	2-1	6-1	Dales- Schuman-20	Holdsclaw-11	C. Miller-5	Jones-18	6,424
18-Jun	DETROIT	W 75-67	5-0	2-1	7-1	Holdsclaw-24	Holdsclaw-11	C. Miller-5	Nolan-16	13,130
									Palmer-16	
19-Jun	@Charlotte	L 64-78	5-0	2-2	7-2	Holdsclaw-21	Holdsclaw-14	Dales-Schuman-		5,109
21-Jun	@Miami	W 65-60	5-0	3-2	8-2	Holdsclaw-19	Holdsclaw-7	Burgess-3	Sam-18	10,412
23-Jun	CLEVELAND	W 63-45	6-0	3-2	9-2	Holdsclaw-18	Holdsclaw-15	Bullett-4	Melvin-10	14,998
25-Jun	@Sacramento	W 87-86 (2 OT)	6-0	3-2	10-2	Holdsclaw-29	Holdsclaw-21	Holdsclaw-4	Holland-Corn-28	6,627
								Sauret-4		
27-Jun	@Los Angeles	L 69-73	6-0	3-2	10-3	Holdsclaw-20	Holdsclaw-14	Burgess-7	Mabika-20	10,185
28-Jun	@Portland	L 66-72	6-0	4-4	10-4	C. Miller-17	Bullett-8	Dales-Schuman-		6,761
									Thomas-12	
30-Jun	CHARLOTTE	W 56-55	7-0	4-4	11-4	Jones-16	Bullett-9	Dales-Schuman-	3 Stinson-14	18,372
0.1.1	011:	14104.00	7.0		10.1	0.14:11.00	D :: .: 7	C. Miller-3	0 111 10	F 407
3-Jul	@Minnesota	W 64-63	7-0	5-4	12-4	C. Miller-22	Bullett-7	Burgess-6	Smith-18	5,197
6-Jul	@Indiana	L 45-50	7-0	5-5	12-5	Dales- Schuman-13	Bullett-14	Bullett-3	Catchings-18	7,393
8-Jul	@Orlando	W 63-51	7-0	6-5	13-5	C. Miller-17	Bullett-9	Dales-Schuman-	4 Sales-12	5,605
9-Jul	PHOENIX	W 68-54	8-0	6-5	14-5	Dales- Schuman-16	Page-12	C. Miller-7	Gillom-26	15,217
13-Jul	NEW YORK	L 53-67	8-1	6-5	14-6	Luz-11	Page-5	Luz-4	Johnson-19	17,841
						C. Miller-11				
18-Jul	DETROIT	W 63-59	9-1	6-5	15-6	Bullett-22	Bullett-8	C. Miller-6	Cash-16	19,766
							C. Miller-8			
20-Jul	UTAH	L 73-83	9-2	6-5	15-7	Page-20	C. Miller-6	C. Miller-5	Ferdinand-21	16,477
25-Jul	@Detroit	L 58-64	9-2	6-6	15-8	Bullett-15	Page-6	Burgess-6	Cash-17	5,122
27-Jul	SEATTLE	L 71-80	9-3	6-6	15-9	Holdsclaw-32	Holdsclaw-11	Burgess-6	Jackson-25	18,311
30-Jul	ORLANDO	L 55-70	9-4	6-6	15-10	Holdsclaw-18	Holdsclaw-11	Brown-2	Sales-25	15,194
2-Aug	PORTLAND	L 65-67	9-5	6-6	15-11	Holdsclaw-26	Holdsclaw-9	Page-6	Figgs-16	16,188
4-Aug	@Miami	L 50-55	9-5	6-7	15-12	C. Miller-14	Bullett-8	Dales-Schuman-	4 Sam-13	11,390
6-Aug	INDIANA	L 55-64	9-6	6-7	15-13	C. Miller-12	Page-8 Holdsclaw-9	Holdsclaw-4	Catabinas 29	14,986
8-Aug	@New York	W 65-54	9-6	6-7	16-13	Holdsclaw-22	Holdsclaw-9 Holdsclaw-15	Holdsclaw-4	Catchings-28 Phillips-22	17,594
9-Aug	NEW YORK	L 66-74	9-6	6-7	16-13	Holdsclaw-23	Holdsclaw-10	Dales-Schuman-	· · · · · · · · · · · · · · · · · · ·	18,234
11-Aug	@Cleveland	W 60-54	9-7	8-7	17-14	Holdsclaw-18	Holdsclaw-17	Burgess-5	Wauters-12	11,042
13-Aug	@Charlotte	L 57-67	9-7	8-8	17-14	Bullett-11	Holdsclaw-9	Page-3	Feaster-20	9,226
15-Aug	@Cleveland	L 71-90	10-3	0-15	3-25	McCray-19	Page-8	Williams-8	McConnell Serio-19	15,692
.o / tug	₩ Ole veland	2.100	.0 0	3 10	0 20	Page-19	. 490 0			.5,552
17-Aug	HOUSTON	L 65-110	11-3	0-15	3-26	McCray-20	Carter-7	Williams-3	Cooper-21	15,758
		<del>-</del>				,		McCray-3	- p -	
19-Aug	CHARLOTTE	L 69-105	12-3	0-15	3-27	McCray-20	Page-9	McCray-9	Stinson-23	18,552
9						,		, -		-,



# 2002 FINAL STATS

## REGULAR SEASON (17-15)

				FIELD	GOALS		3	3-POINT F	G	FR	EE THRO	WS
PLAYER	G	GS	MIN	FG	FGA	PCT	FG	FGA	PCT	FT	FTA	PCT
Holdsclaw	20	20	634	149	330	0.452	11	28	0.393	88	106	0.830
Dales-Schuman	31	28	805	93	230	0.404	43	109	0.394	74	100	0.740
Miller	32	32	904	114	263	0.433	24	64	0.375	46	56	0.821
Bullett	32	32	953	109	236	0.462	19	48	0.396	34	41	0.829
Jones	32	5	612	93	233	0.399	2	10	0.200	20	33	0.606
Page	32	15	750	88	195	0.451	2	4	0.500	30	53	0.566
Luz	32	0	474	65	148	0.439	42	106	0.396	15	19	0.789
Burgess	26	26	632	39	101	0.386	12	33	0.364	35	45	0.778
Massaline	25	0	291	28	86	0.326	6	18	0.333	11	13	0.846
Sauret	15	2	165	10	24	0.417	1	5	0.200	3	5	0.600
Brown	18	0	108	12	35	0.343	1	11	0.091	3	3	1
Walseth	18	0	104	6	25	0.240	1	7	0.143	0	2	0
Gaither (TOT)	2	0	6	0	1	0	0	0		0	0	
Gaither (WAS)	1	0	1	0	0		0	0		0	0	
Mills	4	0	17	0	4	0	0	0		0	2	0
Mystics	32		6450	806	1910	0.422	164	443	0.370	359	478	0.751
OPPONENTS	32		6450	786	1903	0.413	147	446	0.330	397	538	0.738

		REBOUNDS										
PLAYER	OFF	DEF	TOT	AST	PF	DQ	STL	TO	BLK	PTS	AVG	
Holdsclaw	54	178	232	45	50	0	20	45	6	397	19.9	
Dales-Schuman	26	55	81	84	79	1	16	68	4	303	9.8	
Miller	44	72	116	82	84	0	33	59	2	298	9.3	
Bullett	46	140	186	53	84	0	54	56	37	271	8.5	
Jones	39	50	89	28	88	2	13	39	17	208	6.5	
Page	55	100	155	37	79	0	14	45	15	208	6.5	
Luz	9	23	32	48	40	0	18	43	5	187	5.8	
Burgess	16	46	62	93	39	0	34	41	4	125	4.8	
Massaline	27	11	38	15	6	0	3	16	2	73	2.9	
Sauret	3	8	11	18	12	0	8	15	2	24	1.6	
Brown	4	8	12	6	10	0	5	5	0	28	1.6	
Walseth	7	14	21	7	8	0	2	9	0	13	0.7	
Gaither (TOT)	0	1	1	1	3	0	0	1	0	0	0	
Gaither (WAS)	0	0	0	0	1	0	0	0	0	0	0	
Mills	0	3	3	0	3	0	1	2	0	0	0	
Mystics	330	708	1038	516	583	3	221	455	94	2135	66.7	
OPPONENTS	309	680	989	442	570	3	237	441	101	2116	66.1	

			SINGLE	GAME	HIGHS	3	
PLAYER	MIN	REB	AST	ST	TO	BL	PTS
Holdsclaw	44	21	4	3	5	2	32
Dales-Schuman	46	7	6	3	6	1	26
Miller	40	8	7	4	4	1	22
Bullett	36	14	5	3	4	3	23
Jones	37	7	4	3	4	3	16
Page	37	12	6	2	6	3	20
Luz	25	2	4	3	3	1	15
Burgess	35	6	9	5	4	1	15
Massaline	20	7	2	1	2	1	9
Sauret	29	2	4	1	3	1	6
Brown	17	3	2	2	1	0	8
Walseth	11	4	2	2	2	0	4
Gaither (TOT)	5	1	1	0	1	0	0
Gaither (WAS)	1	0	0	0	0	0	0
Mills	6	2	0	1	2	0	0
Mystics	250	51	26	11	25	8	97
OPPONENTS	250	45	20	13	20	9	89

		,	AVERA	GE PEF	R GAME	Ε	
PLAYER	MIN	REB	AST	STL	TO	BLK	PTS
Holdsclaw	31.7	11.6	2.3	1	2.3	0.3	19.9
Dales-Schuman	26	2.6	2.7	0.52	2.2	0.13	9.8
Miller	28.3	3.6	2.6	1.03	1.8	0.06	9.3
Bullett	29.8	5.8	1.7	1.69	1.8	1.16	8.5
Jones	19.1	2.8	0.9	0.41	1.2	0.53	6.5
Page	23.4	4.8	1.2	0.44	1.4	0.47	6.5
Luz	14.8	1	1.5	0.56	1.3	0.16	5.8
Burgess	24.3	2.4	3.6	1.31	1.6	0.15	4.8
Massaline	11.6	1.5	0.6	0.12	0.6	0.08	2.9
Sauret	11	0.7	1.2	0.53	1	0.13	1.6
Brown	6	0.7	0.3	0.28	0.3	0	1.6
Walseth	5.8	1.2	0.4	0.11	0.5	0	0.7
Gaither (TOT)	3	0.5	0.5	0	0.5	0	0
Gaither (WAS)	1	0	0	0	0	0	0
Mills	4.3	0.8	0	0.25	0.5	0	0
Mystics	201.6	32.4	16.1	6.91	14.2	2.94	66.7
OPPONENTS	201.6	30.9	13.6	7.41	13.8	3.16	66.1

## 2002 PLAYOFFS

				FIELD	GOALS			3-POINT F	G	FR	EE THRO	NS
PLAYER	G	GS	MIN	FG	FGA	PCT	FG	FGA	PCT	FT	FTA	PCT
Holdsclaw	5	5	173	35	78	0.449	2	11	0.182	22	30	0.733
Miller	5	5	163	21	50	0.42	6	11	0.545	6	10	0.6
Page	5	0	113	17	27	0.63	0	0	0	14	15	0.933
Dales	5	5	98	13	30	0.433	8	18	0.444	4	4	1
Burgess	5	5	160	11	29	0.379	2	8	0.25	6	9	0.667
Bullett	5	5	110	11	27	0.407	1	7	0.143	2	2	1
Washington	4	0	52	7	14	0.5	2	5	0.4	4	5	0.8
Luz	4	0	46	7	12	0.583	4	8	0.5	0	0	0
Jones	5	0	63	8	19	0.421	1	2	0.5	1	2	0.5
Brown	2	0	15	3	6	0.5	0	2	0	0	0	
Walseth	1	0	7	0	2	0	0	0	0	0	0	
MYSTICS	5	-	1000	133	294	0.452	26	72	0.361	59	77	0.766
OPPONENTS	5	-	1000	133	279	0.477	30	82	0.366	59	84	0.702

	F	REBOUND	S									
PLAYER	OFF	DEF	TOT	AST	PF	DQ	STL	TO	BLK	PTS	AVG	
Holdsclaw	10	33	43	16	14	0	10	10	3	94	18.8	
Miller	7	8	15	12	13	0	2	7	0	54	10.8	
Page	6	16	22	4	12	0	1	3	4	48	9.6	
Dales	5	3	8	16	8	0	2	5	0	38	7.6	
Burgess	7	8	15	27	4	0	2	10	0	30	6	
Bullett	5	10	15	4	11	0	8	6	5	25	5	
Washington	1	2	3	2	4	0	3	1	0	20	5	
Luz	0	3	3	8	2	0	2	3	0	18	4.5	
Jones	3	5	8	3	13	0	0	1	1	18	3.6	
Brown	0	1	1	1	3	0	2	0	0	6	3	
Walseth	0	0	0	1	1	0	0	1	1	0	0	
MYSTICS	44	89	133	94	85	0	32	47	14	351	70.2	
OPPONENTS	41	104	145	76	78	0	29	59	11	322	71	

WASHINGTON MYSTICS



Stant	DATE	OPPONENT	MYSTICS/OPP	НОМЕ	ROAD	TOTAL	HIGH SCORING	HIGH REBOUNDS	HIGH ASSISTS	OPPONENT SCORING	ATTEN
Mashington   2	31-May	@Cleveland	L 34-69	0-0	0-1	0-1	Holdsclaw-8	Bullett-9	Burgess-2	Jones-17	9,307
Seath   Seat							Washington-8		McCray-2		
Page-4   Page-5   P									Washington-2		
SACRAMENTO W75-72	3-Jun	SEATTLE	W 68-63	1-0	0-1	1-1	Holdsclaw-18	Holdsclaw-11	Burgess-4	Randall-16	17,310
10-Jun   NEW YORK   16-88									Page-4		
Ha-Jun	5-Jun	SACRAMENTO	W 75-72	2-0	0-1	2-1	Holdsclaw-19	Holdsclaw-16	Luz-5	Smith-22	11,302
Marting   Mart	10-Jun	NEW YORK	L 80-81	2-1	0-1	2-2	Holdsclaw-31	Holdsclaw-13	Holdsclaw-5	Weatherspoon-16	17,715
Holdsclaw-16									Page-5		
MoCray-15	14-Jun	@Detroit	L 65-80	2-1	0-2	2-3	Washington-11	Bullett-5	Page-3	Ndiaye-Diatta-22	4,422
16-Jun							Holdsclaw-11				
17-Jun							McCray-11				
21-Jun   MIAMI	16-Jun	@New York	L 63-86	2-1	0-3	2-4	Luz-15	Holdsclaw-8	Burgess-4	Robinson-16	15,118
MoCray-15	17-Jun	CLEVELAND	L 55-57	2-2	0-3	2-5	Holdsclaw-22	Holdsclaw-13	Burgess-6	Jones-17	13,497
23-Jun   @Orlando   L 59-67   2-3   O-4   2-7   Holdsclaw-18   Holdsclaw-15   Burgess-5   Sales-21   8.078	21-Jun	MIAMI	L 63-74	2-3	0-3	2-6	Luz-15	Bullett-7	Luz-3	Baranova-18	12,815
							McCray-15		Sauret-3	Brondello-18	
Sauret-3   Sauret-3	23-Jun	@Orlando	L 59-67	2-3	0-4	2-7	Holdsclaw-18	Holdsclaw-15	Burgess-5	Sales-21	8,078
27-Jun	25-Jun	MINNESOTA	L 51-55	2-4	0-4	2-8	Holdsclaw-23	Page-9	Holdsclaw-3	Smith-22	13,823
Page									Sauret-3		
Decoration   Company   C	27-Jun	@Houston	L 63-76	2-4	0-5	2-9	Holdsclaw-21	Holdsclaw-14	Luz-3	Thompson-24	9,298
29-Jun									Holdsclaw-3		
1-Jul ORLANDO   W 76-64									McCray-3		
Sales-14   Sales-14	29-Jun	UTAH	W 74-64	3-4	0-5	3-9	Holdsclaw-17	Holdsclaw-11	Holdsclaw-6	Williams-20	14,687
3-Jul   @Seattle   W 72-69 (4 OT)   4-4   1-5   5-9   McCray-20   Holdsclaw-15   Holdsclaw-3   Jackson-24   4,312	1-Jul	ORLANDO	W 76-64	4-4	0-5	4-9	Bullett-24	Bullett-9	Sauret-8	S. Johnson-14	13,524
6-Jul @Portland L 58-69 4-4 1-6 5-10 Holdsclaw-20 Bullett-9 Tied with-3 Stiles-21 8,324 7-Jul @Phoenix L 52-66 4-4 1-7 5-11 McCray-10 Holdsclaw-8 Luz-4 Fallon-16 7,463 11-Jul DETROIT L 52-64 4-5 1-7 5-12 McCray-12 Bullett-9 Burgess-3 Ndiaye-Diatta-20 19,093 14-Jul LOS ANGELES L 50-62 4-6 1-7 5-13 Luz-14 Bullett-9 Burgess-3 Ndiaye-Diatta-20 19,093 14-Jul LOS ANGELES L 50-62 4-6 1-7 5-13 Luz-14 Bullett-9 Burgess-3 Leslie-18 19,093 14-Jul LOS ANGELES L 50-62 4-6 1-7 5-13 Luz-14 Bullett-9 Burgess-9 Streimikyte-12 7,493 14-Jul LOS ANGELES L 50-62 4-6 1-7 5-13 Luz-14 Bullett-9 Burgess-9 Streimikyte-12 7,493 14-Jul @Orlanda L 65-73 4-6 1-8 5-14 McCray-25 Bullett-14 Burgess-9 Streimikyte-12 7,493 12-Jul @Indiana L 65-73 4-6 1-8 6-14 Holdsclaw-19 Bullett-12 Burgess-8 Malcoim-14 16,021 12-Jul @Orlando L 63-71 5-6 1-8 6-14 Holdsclaw-19 Bullett-12 Burgess-8 Malcoim-14 16,021 12-Jul @Orlando L 63-71 5-6 1-9 6-15 Bullett-14 Holdsclaw-7 Page-4 Sales-20 5,878 12-Jul @Orlando L 60-62 5-6 1-10 6-16 Holdsclaw-15 Holdsclaw-7 Page-4 Sales-20 5,878 12-Jul @Minnesota W 62-60 5-6 2-10 7-16 Holdsclaw-22 Holdsclaw-7 Holdsclaw-2 12-Jul @Minnesota W 62-60 5-6 2-10 8-16 McCray-23 Holdsclaw-12 McCray-6 Smith-22 8,979 12-Jul @Mindiana L 64-70 6-6 2-11 8-17 Holdsclaw-27 Page-7 Luz-3 Stinson-10 14,914 13-Jul @Mindiana L 64-70 6-6 2-11 8-17 Holdsclaw-27 Page-7 Luz-3 Streimikyte-21 11,142 13-Jul @Mindiana L 64-70 6-6 2-11 8-17 Holdsclaw-18 Bullett-7 Burgess-3 Baranova-15 10,412 13-Jul @Mindiana L 64-70 7-6 2-11 9-17 Burgess-13 Bullett-10 Holdsclaw-7 Sam-15 13-Jul @Mindiana L 64-62 7-8 2-12 9-19 Holdsclaw-17 Bullett-7 Burgess-3 Staley-13 13,619 13-Jul @Mindiana L 64-62 7-8 2-12 9-20 Holdsclaw-17 Bullett-7 Burgess-3 Staley-13 13,619 13-Jul @Mindiana L 64-62 7-8 2-12 9-20 Holdsclaw-18 Page-9 McCray-2 Sam-15 16,191 10-Aug @Detroit L 63-69 7-8 2-13 9-21 Bullett-21 Page-6 Luz-6 Tomikidou-21 9,064 12-Aug @LeVeLAND W 67-49 8-8 2-13 9-22 Holdsclaw-17 Holdsclaw-9 Burgess-3 Robinson-15 18,213								Page-9		Sales-14	
6-Jul @Portland L 58-69	3-Jul	@Seattle	W 72-69 (4 OT)	4-4	1-5	5-9	McCray-20	Holdsclaw-15	Holdsclaw-3	Jackson-24	4,312
Property   Property									Sauret-3		
11-Jul   DETROIT   L 52-64   4-5   1-7   5-12   McCray-12   Bullett-9   Burgess-3   Ndiaye-Diatta-20   19,093     14-Jul   LOS ANGELES   L 50-62   4-6   1-7   5-13   Luz-14   Bullett-9   Burgess-3   Leslie-18   19,093     22-Jul   Qindiana   L 65-73   4-6   1-8   5-14   McCray-25   Bullett-14   Burgess-9   Streimikyte-12   7,493     22-Jul   INDIANA   W 69-61   5-6   1-8   6-14   Holdsclaw-19   Bullett-12   Burgess-8   Malcolm-14   16,021     24-Jul   Qindiana   L 63-71   5-6   1-9   6-15   Bullett-14   Holdsclaw-7   Page-4   Sales-20   5,878     26-Jul   Qindiana   L 60-62   5-6   1-10   6-16   Holdsclaw-19   Holdsclaw-7   Burgess-2   Stinson-15   7,896     27-Jul   Qindiana   W 62-60   5-6   2-10   7-16   Holdsclaw-22   Holdsclaw-12   McCray-6   Smith-22   8,979     29-Jul   CHARLOTTE   W 55-42   6-6   2-10   8-16   McCray-23   Holdsclaw-12   Luz-3   Stinson-10   14,914     29-Jul   CHARLOTTE   W 54-50   7-6   2-11   8-17   Holdsclaw-27   Page-7   Luz-3   Streimikyte-21   11,142     3-Aug   PORTLAND   W 64-50   7-6   2-11   9-17   Burgess-13   Bullett-10   Holdsclaw-6   Young-13   15,532     5-Aug   Qindiana   L 44-52   7-6   2-12   9-18   Holdsclaw-18   Bullett-7   Burgess-3   Baranova-15   10,412     5-Aug   CHARLOTTE   L 60-65   7-7   2-12   9-19   Holdsclaw-18   Bullett-7   Burgess-3   Baranova-15   10,412     5-Aug   Milami   L 44-52   7-8   2-12   9-20   Holdsclaw-18   Page-7   Holdsclaw-3     8-Aug   MIAMI   L 36-42   7-8   2-12   9-20   Holdsclaw-18   Page-9   McCray-2   Sam-15   16,191     8-Aug   Qindiana   L 63-671   8-8   2-14   10-2   2 Holdsclaw-17   Holdsclaw-9   Burgess-3   Robinson-15   18,213     14-Aug   Qindiana   L 63-671   8-8   2-14   10-2   2 Holdsclaw-17   Holdsclaw-9   Burgess-3   Robinson-15   18,213     14-Aug   Qindiana   L 63-671   8-8   2-14   10-2   2 Holdsclaw-17   Holdsclaw-9   Burges-3   Robinson-15   18,213     14-Aug   Qindiana   L 64-70   R-5   R	6-Jul	@Portland	L 58-69	4-4	1-6	5-10	Holdsclaw-20	Bullett-9	Tied with-3	Stiles-21	8,324
14-Jul   LOS ANGELES   L 50-62   4-6   1-7   5-13   Luz-14   Bullett-9   Burgess-3   Leslie-18   19,093	7-Jul	@Phoenix	L 52-66	4-4	1-7	5-11	McCray-10	Holdsclaw-8	Luz-4	Fallon-16	7,463
Page-9   Sauret-3	11-Jul	DETROIT	L 52-64	4-5	1-7	5-12	McCray-12	Bullett-9	Burgess-3	Ndiaye-Diatta-20	19,093
20-Jul   @Indiana	14-Jul	LOS ANGELES	L 50-62	4-6	1-7	5-13	Luz-14	Bullett-9	Burgess-3	Leslie-18	19,093
22-Jul   INDIANA								Page-9	Sauret-3		
24-Jul	20-Jul	@Indiana	L 65-73	4-6	1-8	_	McCray-25	Bullett-14	Burgess-9	Streimikyte-12	7,493
26-Jul   @Charlotte   L 60-62   5-6   1-10   6-16   Holdsclaw-15   Holdsclaw-7   Burgess-2   Stinson-15   7,896		INDIANA						Bullett-12			
Mills-7		@Orlando	L 63-71	_			Bullett-14	Holdsclaw-7			
27-Jul         @Minnesota         W 62-60         5-6         2-10         7-16         Holdsclaw-22         Holdsclaw-12         McCray-6         Smith-22         8,979           29-Jul         CHARLOTTE         W 55-42         6-6         2-10         8-16         McCray-23         Holdsclaw-12         Luz-3         Stinson-10         14,914           1-Aug         @Indiana         L 64-70         6-6         2-11         8-17         Holdsclaw-27         Page-7         Luz-3         Streimikyte-21         11,142           3-Aug         PORTLAND         W 64-50         7-6         2-11         9-17         Burgess-13         Bullett-10         Holdsclaw-3         Holdsclaw-3           5-Aug         @Miami         L 44-52         7-6         2-12         9-18         Holdsclaw-18         Bullett-7         Burgess-3         Baranova-15         10,412           6-Aug         CHARLOTTE         L 60-65         7-7         2-12         9-19         Holdsclaw-17         Bullett-7         Burgess-3         Staley-13         13,619           Page-7         Holdsclaw-3         Page-7         Holdsclaw-3         Page-7         Holdsclaw-3           8-Aug         MIAMI         L 36-42         <	26-Jul	@Charlotte	L 60-62	5-6	1-10	6-16	Holdsclaw-15	Holdsclaw-7		Stinson-15	7,896
29-Jul CHARLOTTE   W 55-42   6-6   2-10   8-16   McCray-23   Holdsclaw-12   Luz-3   Stinson-10   14,914								Mills-7	Holdsclaw-2		
Page-3   P						_					
1-Aug         @Indiana         L 64-70         6-6         2-11         8-17         Holdsclaw-27         Page-7         Luz-3         Streimikyte-21         11,142           3-Aug         PORTLAND         W 64-50         7-6         2-11         9-17         Burgess-13         Bullett-10         Holdsclaw-6         Young-13         15,532           5-Aug         @Miami         L 44-52         7-6         2-12         9-18         Holdsclaw-18         Bullett-7         Burgess-3         Baranova-15         10,412           6-Aug         CHARLOTTE         L 60-65         7-7         2-12         9-19         Holdsclaw-17         Bullett-7         Burgess-3         Staley-13         13,619           Page-7         Holdsclaw-3         Page-7         Holdsclaw-3         Page-7         Holdsclaw-3         Page-3           8-Aug         MIAMI         L 36-42         7-8         2-12         9-20         Holdsclaw-18         Page-9         McCray-2         Sam-15         16,191           10-Aug         @ Detroit         L 63-69         7-8         2-13         9-21         Bullett-21         Page-6         Luz-6         Tornikidou-21         9,064           12-Aug         CLEVELAND         W 57-49	29-Jul	CHARLOTTE	W 55-42	6-6	2-10	8-16	McCray-23	Holdsclaw-12	Luz-3	Stinson-10	14,914
Holdsclaw-3   Holdsclaw-3   Holdsclaw-3   Holdsclaw-6   Young-13   15,532   Holdsclaw-18   Holdsclaw-6   Young-13   Holdsclaw-6   Young-13   Holdsclaw-6   Young-13   Holdsclaw-7   Holdsclaw-7   Sam-15   Holdsclaw-7   Sam-15   Holdsclaw-7   Holdsclaw-8   Holdsclaw-8   Holdsclaw-8   Holdsclaw-8   Holdsclaw-8   Holdsclaw-8   Holdsclaw-8   Holdsclaw-8   Holdsclaw-8   Holdsclaw-9   Holdsclaw-14   Holdsclaw-15   Holdsclaw-15   Holdsclaw-16   Holdsclaw-3   Holdsclaw-16   Holdsclaw-9   Holdsclaw-9   Holdsclaw-16   Holdsclaw-16   Holdsclaw-16   Holdsclaw-17   Holdsclaw-9   Holdsclaw-17   Holdsclaw-9   Holdsclaw-17   Holdsclaw-9   Holdsclaw-17   Holdsclaw-9   Holdsclaw-17   Holdsclaw-9   Holdsclaw-17   Holdsclaw-17   Holdsclaw-9   Holdsclaw-17   Holdsclaw-18											
3-Aug PORTLAND W 64-50 7-6 2-11 9-17 Burgess-13 Bullett-10 Holdsclaw-6 Young-13 15,532    McCray-13   Holdsclaw-7   Burgess-3 Baranova-15   10,412	1-Aug	@Indiana	L 64-70	6-6	2-11	8-17	Holdsclaw-27	Page-7		Streimikyte-21	11,142
McCray-13   S-Aug @Miami   L 44-52   7-6   2-12   9-18   Holdsclaw-18   Bullett-7   Burgess-3   Baranova-15   10,412											
5-Aug         @Miami         L 44-52         7-6         2-12         9-18         Holdsclaw-18         Bullett-7         Burgess-3         Baranova-15         10,412           Page-7           6-Aug         CHARLOTTE         L 60-65         7-7         2-12         9-19         Holdsclaw-17         Bullett-7         Burgess-3         Staley-13         13,619           Page-7         Holdsclaw-3           Page-8           8-Aug         MIAMI         L 36-42         7-8         2-12         9-20         Holdsclaw-18         Page-9         McCray-2         Sam-15         16,191           10-Aug         @ Detroit         L 63-69         7-8         2-13         9-21         Bullett-21         Page-6         Luz-6         Tornikidou-21         9,064           12-Aug         CLEVELAND         W 57-49         8-8         2-13         10-2         1 McCray-18         Holdsclaw-16         Holdsclaw-3         Melvin-13         17,531           14-Aug         @ New York         L 56-71         8-8         2-14         10-2         2 Holdsclaw-17         Holdsclaw-9         Burgess-3         Robinson-15         18,213	3-Aug	PORTLAND	W 64-50	7-6	2-11	9-17		Bullett-10	Holdsclaw-6	Young-13	15,532
Holdsclaw-7   Sam-15   Fage-7   Holdsclaw-17   Burgess-3   Staley-13   13,619											
Page-7   Page-3   P	5-Aug	@Miami	L 44-52	7-6	2-12	9-18	Holdsclaw-18		Burgess-3		10,412
6-Aug CHARLOTTE L 60-65 7-7 2-12 9-19 Holdsclaw-17 Bullett-7 Burgess-3 Staley-13 13,619  Page-7 Holdsclaw-3  Page-3  8-Aug MIAMI L 36-42 7-8 2-12 9-20 Holdsclaw-18 Page-9 McCray-2 Sam-15 16,191  10-Aug @Detroit L 63-69 7-8 2-13 9-21 Bullett-21 Page-6 Luz-6 Tornikidou-21 9,064  12-Aug CLEVELAND W 57-49 8-8 2-13 10-2 1 McCray-18 Holdsclaw-16 Holdsclaw-3 Melvin-13 17,531  14-Aug @New York L 56-71 8-8 2-14 10-2 2 Holdsclaw-17 Holdsclaw-9 Burgess-3 Robinson-15 18,213										Sam-15	
Page-7         Holdsclaw-3           Page-7         Holdsclaw-3           Page-3           8-Aug         MIAMI         L 36-42         7-8         2-12         9-20         Holdsclaw-18         Page-9         McCray-2         Sam-15         16,191           10-Aug         @ Detroit         L 63-69         7-8         2-13         9-21         Bullett-21         Page-6         Luz-6         Tornikidou-21         9,064           12-Aug         CLEVELAND         W 57-49         8-8         2-13         10-2         1 McCray-18         Holdsclaw-16         Holdsclaw-3         Melvin-13         17,531           14-Aug         @ New York         L 56-71         8-8         2-14         10-2         2 Holdsclaw-17         Holdsclaw-9         Burgess-3         Robinson-15         18,213											
8-Aug         MIAMI         L 36-42         7-8         2-12         9-20         Holdsclaw-18         Page-9         McCray-2         Sam-15         16,191           10-Aug         @Detroit         L 63-69         7-8         2-13         9-21         Bullett-21         Page-6         Luz-6         Tornikidou-21         9,064           12-Aug         CLEVELAND         W 57-49         8-8         2-13         10-2         1 McCray-18         Holdsclaw-16         Holdsclaw-3         Melvin-13         17,531           14-Aug         @New York         L 56-71         8-8         2-14         10-2         2 Holdsclaw-17         Holdsclaw-9         Burgess-3         Robinson-15         18,213	6-Aug	CHARLOTTE	L 60-65	7-7	2-12	9-19	Holdsclaw-17			Staley-13	13,619
8-Aug         MIAMI         L 36-42         7-8         2-12         9-20         Holdsclaw-18         Page-9         McCray-2         Sam-15         16,191           10-Aug         @Detroit         L 63-69         7-8         2-13         9-21         Bullett-21         Page-6         Luz-6         Tornikidou-21         9,064           12-Aug         CLEVELAND         W 57-49         8-8         2-13         10-2         1 McCray-18         Holdsclaw-16         Holdsclaw-3         Melvin-13         17,531           14-Aug         @New York         L 56-71         8-8         2-14         10-2         2 Holdsclaw-17         Holdsclaw-9         Burgess-3         Robinson-15         18,213								Page-7			
10-Aug         @ Detroit         L 63-69         7-8         2-13         9-21         Bullett-21         Page-6         Luz-6         Tornikidou-21         9,064           12-Aug         CLEVELAND         W 57-49         8-8         2-13         10-2         1 McCray-18         Holdsclaw-16         Holdsclaw-3         Melvin-13         17,531           14-Aug         @ New York         L 56-71         8-8         2-14         10-2         2 Holdsclaw-17         Holdsclaw-9         Burgess-3         Robinson-15         18,213											
12-Aug         CLEVELAND         W 57-49         8-8         2-13         10-2         1 McCray-18         Holdsclaw-16         Holdsclaw-3         Melvin-13         17,531           14-Aug         @New York         L 56-71         8-8         2-14         10-2         2 Holdsclaw-17         Holdsclaw-9         Burgess-3         Robinson-15         18,213											
14-Aug         @New York         L 56-71         8-8         2-14         10-2         2 Holdsclaw-17         Holdsclaw-9         Burgess-3         Robinson-15         18,213											
Sauret-3	14-Aug	@New York	L 56-71	8-8	2-14	10-2	2 Holdsclaw-17	Holdsclaw-9		Robinson-15	18,213
									Sauret-3		



### **REGULAR SEASON (10-22)**

				FIELD	GOALS		3	B-POINT F	G	FR	EE THRO	WS
PLAYER	G	GS	MIN	FG	FGA	PCT	FG	FGA	PCT	FT	FTA	PCT
Holdsclaw	29	29	975	187	467	0.400	11	46	0.239	101	148	0.682
McCray	32	32	828	119	290	0.410	22	95	0.232	91	128	0.711
Bullett	32	32	1073	112	286	0.392	19	64	0.297	35	48	0.729
Page	32	32	989	100	231	0.433	4	17	0.235	21	36	0.583
Luz	32	3	489	55	136	0.404	32	82	0.390	22	25	0.880
Burgess	31	27	731	47	141	0.333	14	47	0.298	16	27	0.593
Massaline	30	2	336	41	114	0.360	10	29	0.345	9	11	0.818
Sauret	25	3	455	33	111	0.297	3	26	0.115	7	24	0.292
Mills	30	0	319	23	69	0.333	0	1	0	18	31	0.581
Miller	20	0	137	13	40	0.325	2	6	0.333	6	11	0.545
Aldridge	5	0	35	3	9	0.333	0	3	0	1	1	1
Bauer-Bilodeau	15	0	102	5	17	0.294	0	1	0	5	10	0.500
Stocks	3	0	11	1	3	0.333	0	0		1	2	0.500
Whittle	4	0	20	0	1	0	0	1	0	0	2	0
Mystics	32		6500	739	1915	0.386	117	418	0.280	333	504	0.661
OPPONENTS	32		6500	791	1945	0.407	146	408	0.358	347	467	0.743

	F	REBOUND	S									
PLAYER	OFF	DEF	тот	AST	PF	DQ	STL	то	BLK	PTS	AVG	
Holdsclaw	72	184	256	66	49	0	44	94	14	486	16.8	
McCray	22	34	56	47	68	1	26	73	0	351	11	
Bullett	65	166	231	41	86	0	53	53	58	278	8.7	
Page	74	103	177	55	88	2	30	60	36	225	7	
Luz	10	27	37	55	47	0	28	43	5	164	5.1	
Burgess	27	49	76	88	45	0	26	60	2	124	4	
Massaline	19	24	43	10	5	0	4	14	2	101	3.4	
Sauret	11	31	42	43	39	0	24	41	4	76	3	
Mills	40	65	105	6	72	0	14	25	4	64	2.1	
Miller	5	4	9	8	10	0	6	13	0	34	1.7	
Aldridge	2	0	2	2	5	0	0	4	0	7	1.4	
Bauer-Bilodeau	8	10	18	3	12	0	2	6	1	15	1	
Stocks	0	2	2	0	3	0	0	0	0	3	1	
Whittle	1	0	1	0	8	0	0	3	1	0	0	
Mystics	356	699	1055	424	537	3	257	495	127	1928	60.3	
OPPONENTS	331	737	1068	487	543	4	261	454	103	2075	64.8	

PLAYER

Stocks Whittle

Mystics OPPONENTS

SINGLE GAME HIGHS
-------------------

PLAYER	MIN	REB	AST	ST	10	BL	PIS
Holdsclaw	54	16	6	5	6	2	31
McCray	49	6	6	5	6	0	25
Bullett	55	14	14	4	4	5	24
Page	38	9	9	3	6	4	14
Luz	31	5	5	5	5	2	15
Burgess	38	6	6	3	5	1	13
Massaline	20	5	5	1	2	1	12
Sauret	54	7	7	5	5	1	12
Mills	16	7	7	2	3	1	6
Miller	23	3	3	2	2	0	6
Aldridge	17	1	1	0	1	0	4
Bauer-Bilodeau	21	2	2	1	2	1	3
Stocks	8	2	2	0	0	0	3
Whittle	9	1	1	0	2	1	0
Mystics	30	50	50	15	25	9	80
OPPONENTS	30	48	48	13	24	7	86

Holdsclaw	33.6	8.8	2.3	1.52	3.2	0.48	16.8
McCray	25.9	1.8	1.5	0.81	2.3	0	11
Bullett	33.5	7.2	1.3	0.66	1.7	1.81	8.7
Page	30.9	5.5	1.7	0.94	1.9	1.13	7
Luz	15.3	1.2	1.7	0.88	1.3	0.16	5.1
Burgess	23.6	2.5	2.8	0.84	1.9	0.06	4
Massaline	11.2	1.4	0.3	0.13	0.5	0.07	3.4
Sauret	18.2	1.7	1.7	0.96	1.6	0.16	3
Mills	10.6	3.5	0.2	0.47	8.0	0.13	2.1
Miller	6.9	0.5	0.4	0.3	0.7	0	1.7
Aldridge	7	0.4	0.4	0	8.0	0	1.4
Bauer-Bilodeau	6.8	1.2	0.2	0.13	0.4	0.07	1

 5
 0.3
 0
 0
 0.8
 0.25
 0

 203.1
 33
 13.3
 8.03
 15.5
 3.97
 60.3

 203.1
 33
 15.2
 8.16
 14.2
 3.22
 64.8

AVERAGE PER GAME

MIN REB AST STL TO BLK PTS

0 0 0.8 0.25

WASHINGTON MYSTICS



DATE	OPPONENT	MYSTICS/	HOME	ROAD	TOTAL	HIGH SCORING	HIGH REBOUNDS	HIGH ASSISTS	OPP SCORING	ATTEN
31-May	ORLANDO	W 92-66	1-0.	0-0	1-0.	Holdsclaw-29	Holdsclaw-12	Nagy-10	S. Johnson-16	14,421
3-Jun	@Cleveland	L 49-72	1-0.	0-1	1-1.	McCray-24	Bullett-5	Nagy-7	Melvin-19	10,032
4-Jun	NEW YORK	W 79-67	2-0.	0-1	2-1.	Holdsclaw-22	Bullett-6	Nagy-7	Johnson-12	15,329
7-Jun	HOUSTON	L 54-81	2-1.	0-1	2-1.	Holdsclaw-16	Holdsclaw-7	Nagy-3	Cooper-20	15,040
7 0011	110001014	20401	2 1.			Tiolasciaw To	1 TOTASOIAW 7	itagy o	Swoopes-20	10,040
8-Jun	@Miami	W 73-51	2-1.	1-1.	3-2.	McCray-21	Page-10	Nagy-5	Sam-11	7,232
13-Jun	@New York	W 57-56	2-1.	2-1.	4-2.	Holdsclaw-23	Holdsclaw-12	Nagy-6	Johnson-14	11,559
10 0011	WITCH TOTA	11 01 00	2 1.	2 1.	7 2.	Tiolassiaw 20	1101d30ldW 12	raugy 0	Weatherspoon-14	11,000
17-Jun	@Utah	L 67-70	2-1.	2-2.	4-3.	McCray-20	Page-8	Nagy-7	Williams-30	6,104
19-Jun	DETROIT	W 80-55	3-1.	2-2.	5-3.	Bullett-22	Page-11	Nagy-7	Jackson-13	11,628
21-Jun	MIAMI	L 55-57	3-1.	2-2.	5-4.	Holdsclaw-20	Holdsclaw-8	Nagy-4	Sam-18	11,070
23-Jun	SACRAMENTO		3-3.	2-2.	5-5.	McCray-19	Mills-4	Nagy-10	Smith-22	14,235
25-5011	SACITABLETTO	L 03-04	J-J.	2-2.	J-J.	Wicciay-19	Page-4	14agy-10	OIIIIII1-22	14,200
24-Jun	@Detroit	W 76-70	3-3.	3-2.	6-5.	Bullett-21	Bullett-11	Nagy-5	Canty-14	8.266
26-Jun	LOS ANGELES		3-4.	3-2.	6-6.	Holdsclaw-25	Bullett-10	Nagy-5	Dixon-13	16.295
30-Jun	PHOENIX	L 57-66	3-5.	3-2.	6-7.	McCray-19	Holdsclaw-7	Nagy-6	Reed-25	16,485
30-Juli	FIIOLINIA	L 37-00	3-5.	3-2.	0-7.	WCCTay-19	Bullett-7	ivagy-0	Reeu-25	10,400
1-Jul	@Charlotte	W 78-74	3-5.	4-2.	7-7.	McCray-18	Holdsclaw-11	Anderson-4	Staley-19	5,509
1-341	@Charlotte	VV 10-14	3-5.	4-2.	1-1.	Wicciay-16	Holusciaw-H	Holdsclaw-4	Statey-19	5,509
3-Jul	@Soattle	W 60-55	3-5.	5-2.	8-7.	Holdsclaw-21	Holdsclaw-10		S. Edwards-14	8,446
6-Jul	@Seattle	L 70-79	3-5.	5-3.	8-8.			Page-7	Leslie-21	
	@Los Angeles					McCray-20	Page-9	Nagy-7		5,149
8-Jul	@Sacramento	L 56-78	3-5.	5-4.	8-9.	Holdsclaw-16	Mills-12	McCray-3	Bolton-Holifield 14 Griffith-14	7,816
0 1	@Dortland	1 50 75	3-5.	5-5.	8-10.	Holdsclaw-15	Haldaalaw 12	Nom: 4		0.613
9-Jul	@Portland	L 58-75					Holdsclaw-12	Nagy-4	Witherspoon-26	8,613
12-Jul	INDIANA	L 58-81	3-6.	5-5.	8-11.	Bullett-15	Page-12	McCray-4	R. Williams-17	11,953
13-Jul	@Miami	W 60-48	3-6.	6-5.	9-11.	McCray-16	Bullett-12	McCray-3	Colleton-13	7,304
45 1.1	OLIA DI OTTE	1 70 70	0.7	0.5	0.40	Didlett 00	11-141 0	Nagy-3	Sam-13	40.740
15-Jul	CHARLOTTE	L 73-76	3-7.	6-5.	9-12.	Bullett-22	Holdsclaw-8	Anderson-5	Stinson-24	18,713
	INIDIANIA	14/05 74		0.5	10.10		Bullett-8	Nagy-5	TI 10	19.093
20-Jul	INDIANA	W 85-74	4-7.	6-5.	10-12.	Holdsclaw-30	Holdsclaw-9	Anderson-4	Thompson-18	19,093
								Nagy-4		
	ODI ANDO	14/04/50		0.5	44.40		5 7	Page-4	0.11.47	10.000
21-Jul	ORLANDO	W 61-59	5-7.	6-5.	11-12.	Holdsclaw-16	Page-7	Anderson-3	S. Johnson-17	13,382
								Holdsclaw-3		
04 1.1	NEWYORK	1.04.70	F 0	0.5	44.40	D 40	D 44	McCray-3	l-b 00	47.000
24-Jul	NEW YORK	L 64-78	5-8.	6-5.	11-13.	Page-18	Page-11	Anderson-6	Johnson-22	17,988
26-Jul	@Charlotte	L 80-87	5-8.	6-6.	11-14.	Holdsclaw-21	Holdsclaw-9	Anderson-11	Stinson-33	5,249
29-Jul	MINNESOTA	L 85-87	5-9.	6-6.	11-15.	McCray-24	Page-12	McCray-7	Lennox-31	14,416
1-Aug	@Houston	L 60-68	5-9. 5-9.	6-7. 7-7.	11-16. 12-16.	Holdsclaw-18	Page-8	Anderson-6	Thompson-16	12,871
3-Aug	@Indiana	W 75-71	6-9.	7-7.	12-16.	Holdsclaw-22	Holdsclaw-11	McCray-7 Holdsclaw-6	R. Williams-19	10,804
4-Aug	DETROIT	W 96-72		7-7.		Page-20	Page-9		Ndiaye-19	16,548
6-Aug	@Cleveland	L 60-77	6-9.		13-17	Holdsclaw-22	Holdsclaw-6	Anderson-4	Brown-16	12,537
7-Aug	@Orlando	L 57-65	6-9.	7-9.	13-18.	Bullett-14	Holdsclaw-12	Holdsclaw-6	Sales-16	7,090
	OLEVELAND	14/00 40	7.0	7.0	11.10	Holdsclaw-14			D 10	47.506
9-Aug	CLEVELAND	W 60-48	7-9.	7-9.	14-18.	McCray-20	Holdsclaw-10	Anderson-7	Brown-12	17,538
									McConnell Serio-12	



## **REGULAR SEASON (14-18)**

			FIELD GOALS			3-POINT FG			FREE THROWS		WS	
PLAYER	G	GS	MIN	FG	FGA	PCT	FG	FGA	PCT	FT	FTA	PCT
Holdsclaw	32	32	1131	232	499	0.465	10	39	0.256	87	128	0.68
McCray	32	32	1046	167	385	0.434	50	151	0.331	113	147	0.769
Bullett	32	32	1094	143	294	0.486	11	34	0.324	45	63	0.714
Page	32	32	1046	131	222	0.590	0	0		52	92	0.565
Nagy	23	23	694	31	79	0.392	14	39	0.359	21	26	0.808
Mills	31	0	295	46	105	0.438	0	0		38	51	0.745
Cunningham	21	0	198	17	68	0.250	9	37	0.243	16	19	0.842
Anderson	30	9	434	29	68	0.426	3	8	0.375	14	18	0.778
Aldridge	29	0	272	25	54	0.463	6	12	0.500	7	22	0.318
Robinson (TOT)	2	0	5	0	1	0	0	1	0	4	4	1
Robinson (WAS)	2	0	5	0	1	0	0	1	0	4	4	1
Massaline	19	0	103	8	29	0.276	6	14	0.429	4	6	0.667
Campbell	5	0	22	2	5	0.400	0	0		2	2	1
Owen	11	0	60	1	4	0.250	0	0		0	0	
MYSTICS	32		6400	832	1813	0.459	109	335	0.325	403	578	0.697
OPPONENTS	32		6400	845	1875	0.451	149	397	0.375	382	555	0.688

	F	REBOUNDS	3									
PLAYER	OFF	DEF	TOT	AST	PF	DQ	STL	TO	BLK	PTS	AVG	
Holdsclaw	57	183	240	80	74	0	47	93	18	561	17.5	
McCray	22	34	56	85	79	0	45	89	5	497	15.5	
Bullett	61	122	183	42	88	0	64	58	47	342	10.7	
Page	79	129	208	64	103	2	23	63	32	314	9.8	
Nagy	10	53	63	118	55	0	17	55	8	97	4.2	
Mills	39	41	80	9	71	1	10	37	8	130	4.2	
Cunningham	4	17	21	12	23	0	2	12	0	59	2.8	
Anderson	12	34	46	75	53	0	25	47	3	75	2.5	
Aldridge	8	16	24	28	30	0	9	27	4	63	2.2	
Robinson (TOT)	0	0	0	0	3	0	1	1	0	4	2	
Robinson (WAS)	0	0	0	0	3	0	1	1	0	4	2	
Massaline	6	8	14	5	4	0	2	4	0	26	1.4	
Campbell	0	2	2	1	2	0	0	3	1	6	1.2	
Owen	2	7	9	2	12	0	0	3	0	2	0.2	
MYSTICS	300	646	946	521	597	3	245	506	126	2176	68	
OPPONENTS	299	612	911	513	595	4	261	456	102	2221	69.4	

			SINGLE	GAME	HIGHS	3	
PLAYER	MIN	REB	AST	ST	TO	BL	PTS
Holdsclaw	40	12	6	8	5	2	30
McCray	38	4	7	4	5	2	26
Bullett	40	12	3	5	5	5	22
Page	40	12	7	4	6	3	20
Nagy	39	5	10	3	5	2	10
Mills	16	12	2	2	3	2	17
Cunningham	26	3	3	1	2	0	10
Anderson	35	6	11	5	4	1	13
Aldridge	20	4	5	2	4	1	9
Robinson (TOT)	3	0	0	1	1	0	4
Robinson (WAS)	3	0	0	1	1	0	4
Massaline	22	5	2	1	1	0	6
Campbell	13	2	1	0	1	1	4
Owen	13	2	1	0	1	0	2
MYSTICS	32	40	28	19	27	8	96
OPPONENTS	32	35	24	18	23	8	87

			AVERA	GE PER	R GAME	Ē	
PLAYER	MIN	REB	AST	STL	TO	BLK	PTS
Holdsclaw	35.3	7.5	2.5	1.47	2.9	0.56	17.5
McCray	32.7	1.8	2.7	1.41	2.8	0.16	15.5
Bullett	34.2	5.7	1.3	2	1.8	1.47	10.7
Page	32.7	6.5	2	0.72	2	1	9.8
Nagy	30.2	2.7	5.1	0.74	2.4	0.35	4.2
Mills	9.5	2.6	0.3	0.32	1.2	0.26	4.2
Cunningham	9.4	1	0.6	0.1	0.6	0	2.8
Anderson	14.5	1.5	2.5	0.83	1.6	0.1	2.5
Aldridge	9.4	0.8	1	0.31	0.9	0.14	2.2
Robinson (TOT)	2.5	0	0	0.5	0.5	0	2
Robinson (WAS)	2.5	0	0	0.5	0.5	0	2
Massaline	5.4	0.7	0.3	0.11	0.2	0	1.4
Campbell	4.4	0.4	0.2	0	0.6	0.2	1.2
Owen	5.5	0.8	0.2	0	0.3	0	0.2
MYSTICS	200	29.6	16.3	7.66	15.8	3.94	68
OPPONENTS	200	28.5	16	8.16	14.3	3.19	69.4

### 2000 PLAYOFFS

			FIELD GOALS				3-POINT FG			FREE THROWS		WS
PLAYER	G	GS	MIN	FG	FGA	PCT	FG	FGA	PCT	FT	FTA	PCT
Bullett	2	2	69	10	20	0.500	4	7	0.571	6	6	1
Holdsclaw	2	2	75	13	29	0.448	0	1	0	4	4	1
McCray	2	2	70	7	16	0.438	1	7	0.143	0	0	
Aldridge	2	0	49	5	11	0.455	0	3	0	4	8	0.500
Mills	2	0	21	4	7	0.571	0	0		3	8	0.375
Page	2	2	69	4	9	0.444	0	0		3	4	0.750
Cunningham	2	0	13	3	6	0.500	1	4	0.250	0	0	
Anderson	2	2	30	1	3	0.333	0	0		0	2	0
Massaline	1	0	4	0	0		0	0		0	0	
MYSTICS	2		400	47	101	0.465	6	22	0.273	20	32	0.625
OPPONENTS	2		400	58	114	0.509	10	21	0.476	24	28	0.857

		KEROOND:	5									
PLAYER	OFF	DEF	TOT	AST	PF	DQ	STL	TO	BLK	PTS	AVG	HI
Bullett	2	7	9	3	5	0	5	2	5	30	15	22
Holdsclaw	3	8	11	1	2	0	3	6	1	30	15	18
McCray	2	4	6	13	6	0	1	10	0	15	7.5	15
Aldridge	1	3	4	7	3	0	1	1	0	14	7	12
Mills	2	1	3	0	7	0	0	3	0	11	5.5	9
Page	2	4	6	1	5	0	2	4	0	11	5.5	7
Cunningham	0	0	0	0	0	0	1	1	0	7	3.5	7
Anderson	2	3	5	5	1	0	0	4	0	2	1	2
Massaline	0	0	0	0	1	0	0	1	0	0	0	0
MYSTICS	14	30	44	30	30	0	13	32	6	120	60	
OPPONENTS	23	36	59	33	32	0	22	28	5	150	75	

WASHINGTON MYSTICS



DATE	OPPONENT	MYSTICS/	HOME	BOAD	TOTAL	HIGH SCOPING	HIGH REBOUNDS	HIGH ASSISTS	OPP SCORING	ATTEN
DATE	OFFONEINI	OPP	HOME	KOAD	TOTAL	HIGH SCOKING	HIGH REBOUNDS	HIGHASSISTS	OFF SCORING	ALIEN
10-Jun	CHARLOTTE	L 73-83	0-1	0-0	0-1	McCray-22	Page-9	Nagy-12	Staley-23	20,674
12-Jun	@Houston	L 63-88	0-1	0-1	0-2	Enis-13	Holdsclaw-13	Enis-3	Cooper-24	16,285
								Nagy-3		
14-Jun	@New York	W 83- 61	0-1	1-1	1-2	McCray-24	Holdsclaw-9	Nagy-6	Whitmore-13	12,563
18-Jun	DETROIT	L 69- 76	0-2	1-2	1-3	McCray-19	Enis-15	Nagy-7	Azzi-18	13,423
19-Jun	@Orlando	L 68- 73	0-2	1-1	1-4	Holdsclaw-23	Page-11	Nagy-5	S. Johnson-18	10,218
22-Jun	PHOENIX	L 76- 79	0-3	1-1	1-5	McCray-24	Enis-7	Nagy-8	Davis-Wrightsil-23	11,060
							Holdsclaw-7			
25-Jun	HOUSTON	L 69- 72	0-4	1-1	1-6	Holdsclaw-24	Page-7	Nagy-9	Cooper-28	19,458
26-Jun	@Cleveland	L 65- 76	0-4	1-3	1-7	McCray-25	Holdsclaw-10	McCray-2	Jones-16	8,441
	001 1 11	14/00 00	- 1					Nagy-2	01.1.00	7.15.1
30-Jun	@Charlotte	W 68- 63	0-4	2-3	1-7	Holdsclaw-21	Holdsclaw-14	Holdsclaw-4	Staley-22	7,454
2-Jul	SACRAMENTO		0-5	2-3	2-8	Holdsclaw-22	Holdsclaw-9	Holdsclaw-7	Bolton-34	14,176
6-Jul	NEW YORK	W 71- 63	1-5	2-3	3-8	McCray-16	Page-8	McCray-9	Weatherspoon-16	12,701
8-Jul	UTAH	L 65- 81	1-6	2-3	3-9	Holdsclaw-23	Page-6	Enis-5	Palmer-17	12,515
		14/ 00 70 /0		_				Nagy-5		
10-Jul	@Detroit	W 83- 78 (2 OT)	1-6	3-3	4-9	Holdsclaw-20	Holdsclaw-16	Nagy-9	Brondello-15	8,358
									Canty-15	
12-Jul	CHARLOTTE	W 74- 71	2-6	3-3	5-9	McCray-26	Page-15	Holdsclaw-5	Bullett-19	12,124
								Nagy-5	Stinson-19	
16-Jul	DETROIT	L 68- 78	2-7	3-3	5-10	McCray-18	Page-10	Aldridge-5	Brondello-18	13,600
						Page-18				
17-Jul	@Charlotte	L 56- 63	2-7	4-4	5-11	Enis-18	Enis-6	McCray-9	Stinson-17	7,819
							Holdsclaw-6			
19-Jul	ORLANDO	L 52- 77	2-8	4-4	5-12	Holdsclaw-19	Holdsclaw-9	Tied with-1	Sam-20	11,008
							Page-9			
21-Jul	CLEVELAND	L 68- 85	2-9	4-4	5-13	Holdsclaw-23	Enis-6	Aldridge-2	Nemcova-19	20,674
								Holdsclaw-2		
								Nagy-2		
23-Jul	@Minnesota	W 60- 55	2-9	4-4	6-13	McCray-19	Enis-7	McCray-4	Reed-28	10,098
							Holdsclaw-7			
25-Jul	@Phoenix	L 59- 72	2-9	4-5	6-14	McCray-18	Holdsclaw-7	Holdsclaw-3	Gillom-16	11,776
								Nagy-3		
26-Jul	@Utah	L 61- 73	2-9	4-6	6-15	McCray-19	Holdsclaw-9	McCray-5	Williams-23	10,054
29-Jul	@Sacramento	L 54- 70	2-9	4-7	6-16	McCray-16	Enis-8	Nagy-6	Griffith-19	7,909
31-Jul	@Los Angeles	L 64- 81	2-9	4-8	6-17	McCray-19	Page-10	Holdsclaw-3	Leslie-15	7,716
								Nagy-3		
2-Aug	@Detroit	W 75-70	2-9	5-8	7-17	Holdsclaw-23	Holdsclaw-7	Nagy-7	Azzi-22	7,029
							Page-7			
5-Aug	ORLANDO	W 72-68	3-9	5-8	8-17	McCray-24	Holdsclaw-9	Nagy-7	McWilliams- Frank-2	12,763
						Holdsclaw-24				
7-Aug	@Cleveland	W 63- 62	3-9	6-8	9-17	McCray-25	Holdsclaw-6	Nagy-11	Jones-17	10,479
8-Aug	CLEVELAND	W 80- 45	4-9	6-8	10-17	McCray-20	Page-7	McCray-4	Edwards-8	15,512
	·-					, .		Holdsclaw-4	Melvin-8	
								Nagy-4		
11-Aug	NEW YORK	W 59- 56	5-9	6-8	11-17	McCray-20	Holdsclaw-14	Tied with-2	Robinson-16	15,388
		(OT)								
14-Aug	LOS ANGELES		6-9	6-8	12-17	McCray-20	Holdsclaw-13	McCray-5	Milton-Jones-13	19,974
15-Aug	@Orlando	L 54- 81	6-9	6-9	12-18	McCray-13	Enis-5	Aldridge-4	Sam-19	11,283
			_				McCray-5	McCray-4		
47. 4	@N \/I	1.54.00	0.0	0.40	10.10	M-0 40	Roberts-5	F-:- 0	\A/In:t	45.000
17-Aug	@New York	L 54- 66	6-9	6-10	12-19	McCray-12	Owen-5	Enis-2	Whitmore-20	15,688
								Holdsclaw-2		
								Nagy-2		
21-Aug	MINNESOTA	L 45- 48	6-10	6-10	12-20	McCray-19	Page-10	Nagy-5	Edwards-17	19,839
									K. Smith-17	



## REGULAR SEASON (12-20)

			FIELD GOALS			3-POINT FG		G	FR	EE THRO	WS	
PLAYER	G	GS	MIN	FG	FGA	PCT	FG	FGA	PCT	FT	FTA	PCT
McCray	32	32	1043	193	455	0.424	46	153	0.301	129	160	0.806
Holdsclaw	31	30	1061	202	462	0.437	5	29	0.172	116	150	0.773
Page	32	26	916	105	183	0.574	0	0		71	104	0.683
Enis	29	26	844	83	228	0.364	11	40	0.275	39	57	0.684
Nagy	32	32	947	54	132	0.409	9	33	0.273	45	59	0.763
Santos de Oliveira	13	6	216	22	39	0.564	0	0		7	22	0.318
Williams	31	0	312	31	62	0.500	19	34	0.559	23	36	0.639
Aldridge	31	2	379	29	94	0.309	3	20	0.150	20	33	0.606
Owen	17	0	235	10	25	0.400	0	0		16	23	0.696
Maxwell	20	0	141	11	50	0.220	7	33	0.212	5	9	0.556
Roberts (TOT)	12	0	79	6	11	0.545	0	0		5	9	0.556
Roberts (WAS)	8	0	62	6	10	0.600	0	0		4	7	0.571
Still	23	6	282	12	49	0.245	0	3	0	7	19	0.368
Moore	4	0	19	1	3	0.333	0	0		0	0	
Whittle	3	0	18	0	2	0	0	0		0	0	
Mystics	32		6475	759	1794	0.423	100	345	0.290	482	679	0.710
OPPONENTS	32		6475	825	1986	0.415	127	403	0.315	469	650	0.722

	F	REBOUND	S								
PLAYER	OFF	DEF	TOT	AST	PF	DQ	STL	TO	BLK	PTS	AVG
McCray	35	51	86	78	86	1	34	107	1	561	17.5
Holdsclaw	74	172	246	74	67	0	37	108	27	525	16.9
Page	68	145	213	28	103	4	24	49	30	281	8.8
Enis	53	104	157	47	82	0	23	60	4	216	7.4
Nagy	11	67	78	146	111	2	31	83	3	162	5.1
Santos de Oliveira	19	23	42	1	25	0	1	16	2	51	3.9
Williams	7	30	37	30	41	0	21	26	1	104	3.4
Aldridge	12	25	37	33	35	0	15	41	7	81	2.6
Owen	11	27	38	7	42	0	2	15	4	36	2.1
Maxwell	3	19	22	10	9	0	5	11	1	34	1.7
Roberts (TOT)	3	9	12	1	5	0	5	11	1	17	1.4
Roberts (WAS)	2	8	10	1	5	0	5	10	1	16	2
Still	16	27	43	6	38	0	4	20	4	31	1.3
Moore	1	0	1	0	1	0	0	4	1	2	0.5
Whittle	0	3	3	0	1	0	1	5	1	0	0
Mystics	312	701	1013	461	646	7	203	574	87	2100	65.6
OPPONENTS	359	636	995	518	663	9	304	436	119	2246	70.2

#### SINGLE GAME HIGHS

PLAYER	MIN	REB	AST	ST	TO	BL	PTS
McCray	39	6	9	5	6	1	26
Holdsclaw	42	16	7	5	11	4	24
Page	47	15	2	3	4	4	19
Enis	36	15	5	3	7	1	18
Nagy	45	6	12	3	7	1	12
Santos de Oliveira	28	8	1	1	3	1	16
Williams	22	5	4	4	3	1	10
Aldridge	30	3	5	3	4	1	10
Owen	24	5	2	1	3	2	6
Maxwell	15	3	3	2	2	2	9
Roberts (TOT)	15	5	1	2	5	1	6
Roberts (WAS)	15	5	1	2	5	1	6
Still	33	6	2	1	3	1	6
Moore	8	1	0	0	1	1	2
Whittle	9	2	0	1	4	1	0
Mystics	250	49	23	12	28	7	83
OPPONENTS	250	40	29	17	22	11	88

#### AVERAGE PER GAME

		,	WENA	GEFE	\ GAIVII	_	
PLAYER	MIN	REB	AST	STL	TO	BLK	PTS
McCray	32.6	2.7	2.4	0.06	3.3	0.03	17.5
Holdsclaw	34.2	7.9	2.4	0.19	3.5	0.87	16.9
Page	28.6	6.7	0.9	0.75	1.5	0.94	8.8
Enis	29.1	5.4	1.6	0.79	2.1	0.14	7.4
Nagy	29.6	2.4	4.6	0.97	2.6	0.09	5.1
Santos de Oliveira	16.6	3.2	0.1	0.08	1.2	0.15	3.9
Williams	10.1	1.2	1	0.68	8.0	0.03	3.4
Aldridge	12.2	1.2	1.1	0.48	1.3	0.23	2.6
Owen	13.8	2.2	0.4	0.12	0.9	0.24	2.1
Maxwell	7.1	1.1	0.5	0.25	0.6	0.05	1.7
Roberts (TOT)	6.6	1	0.1	0.42	0.9	0.08	1.4
Roberts (WAS)	7.8	1.3	0.1	0.63	1.3	0.13	2
Still	12.3	1.9	0.3	0.17	0.9	0.17	1.3
Moore	4.8	0.3	0	0	1	0.25	0.5
Whittle	6	1	0	0.33	1.7	0.33	0
Mystics	202.3	31.7	14.4	0.34	17.9	2.72	65.6
OPPONENTS	202.3	31.1	16.2	0.50	13.6	3.72	70.2

WASHINGTON MYSTICS



DATE	OPPONENT	MYSTICS/ OPP	HOME	ROAD	TOTAL	HIGH SCORING	HIGH REBOUNDS	HIGH ASSISTS	OPP SCORING	ATTEN
11-Jun	@Charlotte	L 57-83	0-0	0-1	0-1	McCray-19	Carter-5	McCray-6	Stinson-19	9,092
							Moore-5			
13-Jun	@Utah	L 77-78	0-0	0-2	0-2	McCray-26	Santos de Oliveira-1	McCray-5	Baranova-17	6,288
									Reiss-17	
15-Jun	@Phoenix	L 54-69	0-0	0-3	0-3	McCray-20	Page-11	McCray-4	Gillom-19	12,522
19-Jun	UTAH	W 85-76	1-0	0-3	1-3	McCray-29	Santos de Oliveira-7	McCray-6	Scott-15	20,674
21-Jun	DETROIT	L 57-70	1-1	0-3	1-4	Moore-18	Santos de Oliveira-1	McCray-3	Hlede-20	14,314
25-Jun	@Detroit	L 71-79	1-1	0-4	1-5	McCray-23	Page-10	Moore-3	Brondello-19	7,386
						·	-	McCray-3		
								Page-3		
28-Jun	PHOENIX	L 69-86	1-2	0-4	1-6	Page-18	Page-9	McCray-5	Pettis-23	15,191
29-Jun	@Houston	L 48-73	1-2	0-5	1-7	Santos de Oliveira-1	Page-7	Shuler-4	Cooper-16	9,227
1-Jul	CLEVELAND	L 80-92	1-3	0-5	1-8	McCray-19	Santos de Oliveira-9	Moore-4	Fijalkowski-19	10,364
								Williams-4		
3-Jul	@New York	L 60-76	1-3	0-6	1-9	McCray-16	Page-7	Chaconas-5	Weatherspoon-14	12,479
5-Jul	NEW YORK	L 61-62(OT)	1-4	0-6	1-10	McCray-15	Page-14	Williams-4	Hampton-17	15,162
8-Jul	@Cleveland	L 65-77	1-4	0-7	1-11	McCray-14	McCray-7	Moore-5	Nemcova-15	6,657
11-Jul	DETROIT	W 78-53	2-4	0-7	2-11	McCray-21	Santos de Oliveira-1	Shuler-5	Brondello-10	17,906
13-Jul	@Houston	L 67-81	2-4	0-8	2-12	McCray-14	Santos de Oliveira-1	McCray-4	Cooper-23	9,193
						Santos de Oliveira-1			·	
17-Jul	@Charlotte	L 56-86	2-4	0-9	2-13	Burge-10	Moore-8	Chaconas-5	Reid-17	7,665
						Chaconas-10		Shuler-5		-
19-Jul	UTAH	L 88-99	2-5	0-9	2-14	McCray-26	Page-7	Burge-2	Palmer-24	13,744
								Chaconas-2		
			-	-				Shuler-2		
21-Jul	CHARLOTTE	L 67-84	2-6	0-9	2-15	Moore-17	Moore-11	Moore-5	Bullett-19	20,674
22-Jul	@Detroit	L 61-76	2-6	0-10	2-16	Chaconas-10	Page-8	Williams-3	Porter-19	7,747
26-Jul	SACRAMENTO	L 65-79	2-7	0-10	2-17	McCray-27	Burge-8	McCray-3	A. Barnes-15	12,430
							Page-8	Moore-3		
								Shuler-3		
29-Jul	LOS ANGELES	L 68-77	8-2	0-10	2-18	McCray-18	Page-10	McCray-4	Dixon-20	14,137
1-Aug	NEW YORK	L 53-67	9-2	0-10	2-19	Chaconas-11	McCray-7	Burge-3	Lobo-13	18,802
							Page-7			
3-Aug	@Los Angeles	L 72-86	9-2	0-11	2-20	Moore-18	Burge-6	Burge-4	Leslie-21	8,224
							Williams-6	Moore-4		
							Page-6			
4-Aug	@Phoenix	L 59- 88	9-2	0-12	2-21	Burge-19	McCray-9	McCray-5	Gillom-21	13,589
7-Aug	@Sacramento	L 55- 76	9-2	0-13	2-22	McCray-11	McCray-6	Williams-4	Smith-19	5,847
						-	Page-6			
9-Aug	LOS ANGELES	W 76-74	9-3	0-13	3-22	McCray-21	Page-8	Shuler-5	Leslie-23	18,923
12-Aug	CLEVELAND	L 55-75	10-3	0-13	3-23	McCray-19	Carter-8	Chaconas-4	Braxton-13	12,016
						-			Fijalkowski-13	
13-Aug	@New York	L 45-88	10-3	0-14	3-24	McCray-21	Burge-6	McCray-3	Ford-19	13,371
15-Aug	@Cleveland	L 71-90	10-3	0-15	3-25	McCray-19	Page-8	Williams-8	McConnell Serio-19	15,692
						Page-19				
17-Aug	HOUSTON	L 65-110	11-3	0-15	3-26	McCray-20	Carter-7	Williams-3 McCray-3	Cooper-21	15,758
19-Aug	CHARLOTTE	L 69-105	12-3	0-15	3-27	McCray 20	Page-9	McCray-9	Stinson-23	18,552
15-Aug	CHARLOTTE	L 09-100	12-3	0-10	5-21	McCray-20	ı aye-v	ivicolay-5	Jui 15011-23	10,002



### **REGULAR SEASON (3-27)**

				FIELD	GOALS		3	-POINT F	G	FR	EE THRO	WS
PLAYER	G	GS	MIN	FG	FGA	PCT	FG	FGA	PCT	FT	FTA	PCT
McCray	29	28	969	191	457	0.418	23	73	0.315	107	143	0.748
Santos de Oliveira	16	12	481	63	122	0.516	0	0		50	108	0.463
Page	30	30	955	104	217	0.479	0	2	0	41	65	0.631
Moore	29	26	756	93	271	0.343	19	92	0.207	33	46	0.717
Burge	30	15	501	81	159	0.509	2	7	0.286	37	62	0.597
Chaconas	30	1	397	44	148	0.297	30	105	0.286	26	33	0.788
Williams	30	18	712	41	127	0.323	12	55	0.218	38	60	0.633
Carter	29	6	434	39	144	0.271	12	49	0.245	21	26	0.808
Shuler	25	12	363	31	84	0.369	13	38	0.342	14	17	0.824
T. Jackson	2	0	14	2	3	0.667	0	0		0	2	0
Brown	22	2	272	13	37	0.351	0	0		17	33	0.515
Graham	10	0	49	8	19	0.421	0	0		3	6	0.500
Sobral	14	0	71	6	25	0.24	3	11	0.273	9	13	0.692
A. Jackson	6	0	36	3	6	0.500	0	0		4	6	0.667
Johnson	7	0	15	1	2	0.500	0	0		0	0	
Mystics	30		6025	720	1821	0.395	114	432	0.264	400	620	0.645
OPPONENTS	30		6025	876	1870	0.468	112	318	0.352	551	775	0.711

	F	REBOUND	S								
PLAYER	OFF	DEF	TOT	AST	PF	DQ	STL	TO	BLK	PTS	AVG
McCray	34	51	85	90	81	2	43	125	2	512	17.7
Santos de Oliveira	60	69	129	1	45	1	12	55	7	176	11
Page	81	127	208	40	97	1	19	57	13	249	8.3
Moore	35	73	108	46	58	0	44	61	20	238	8.2
Burge	31	69	100	26	93	2	16	73	15	201	6.7
Chaconas	7	17	24	38	52	2	13	49	0	144	4.8
Williams	13	55	68	69	51	0	63	69	2	132	4.4
Carter	20	45	65	23	57	0	16	40	4	111	3.8
Shuler	12	40	52	48	52	0	23	41	3	89	3.6
T. Jackson	1	3	4	0	3	0	0	0	0	4	2
Brown	17	36	53	8	62	1	10	24	20	43	2
Graham	8	5	13	1	14	0	1	8	1	19	1.9
Sobral	3	7	10	6	14	0	5	9	2	24	1.7
A. Jackson	3	1	4	0	7	0	1	0	2	10	1.7
Johnson	0	1	1	1	6	0	0	4	0	2	0.3
Mystics	325	599	924	397	692	9	266	625	91	1954	65.1
OPPONENTS	322	713	1035	548	597	1	334	511	104	2415	80.5

#### SINGLE GAME HIGHS

PLAYER	MIN	REB	AST	ST	TO	BL	PTS
McCray	39	9	9	5	10	1	29
Santos de Oliveira	40	18	1	2	8	2	19
Page	40	14	3	3	7	2	19
Moore	35	11	5	5	7	3	18
Burge	32	8	4	2	6	3	19
Chaconas	30	3	5	3	4	0	17
Williams	35	6	8	7	5	1	11
Carter	33	8	3	3	4	1	12
Shuler	28	6	5	3	8	1	14
T. Jackson	10	2	0	0	0	0	2
Brown	21	6	3	2	4	5	4
Graham	13	3	1	1	3	1	10
Sobral	13	3	1	1	3	1	6
A. Jackson	12	2	0	1	0	2	4
Johnson	3	1	1	0	2	0	2
Mystics	225	48	25	18	33	7	88
OPPONENTS	225	43	31	21	26	7	110

#### AVERAGE PER GAME

		,	V LIVA	OL I LI	COMINI	_	
PLAYER	MIN	REB	AST	STL	TO	BLK	PTS
McCray	33.4	2.9	3.1	0.48	4.3	0.07	17.7
Santos de Oliveira	30.1	8.1	0.1	0.75	3.4	0.44	11
Page	31.8	6.9	1.3	0.63	1.9	0.43	8.3
Moore	26.1	3.7	1.6	0.52	2.1	0.69	8.2
Burge	16.7	3.3	0.9	0.53	2.4	0.50	6.7
Chaconas	13.2	0.8	1.3	0.43	1.6	0	4.8
Williams	23.7	2.3	2.3	0.10	2.3	0.07	3.8
Carter	15	2.2	8.0	0.55	1.4	0.14	3.6
Shuler	14.5	2.1	1.9	0.92	1.6	0.12	2
T. Jackson	7	2	0	0	0	0	2
Brown	12.4	2.4	0.4	0.45	1.1	0.91	1.9
Graham	4.9	1.3	0.1	0.10	8.0	0.10	1.7
Sobral	5.1	0.7	0.4	0.36	0.6	0.14	1.7
A. Jackson	6	0.7	0	0.17	0	0.33	0.3
Johnson	2.1	0.1	0.1	0	0.6	0	65.1
Mystics	200.8	30.8	13.2	0.87	20.8	3.03	80.5
OPPONENTS	200.8	34.5	18.3	0.13	17	3.47	

WASHINGTON MYSTICS



- January 27, 1998- Nikki McCray and Alessandra Santos de Oliveira are named the first two players to the Mystics inaugural roster.
- February 18, 1998-With the first pick in the expansion draft, the Mystics select Heidi Burge, formally of the L.A. Sparks. The Mystics also add Penny Moore (Charlotte Sting), Deborah Carter (Utah Starzz), and Tammy Jackson (Houston Comets).
- April 29, 1998- Murriel Page, Rita Williams, Angela Hamblin and Angela Jackson are selected by the Mystics in the 1998 WNBA Draft.
- May 3, 1998- Rhonda Bates-Corkeron, Keri Chaconas, Liza Donnell-Gilliam, La'Shawn Brown, Meredith Sisson and Teakyta Barnes are named as the six players from the open tryouts that will be invited to training camp May 12-June 10.
- June 1, 1998- Meredith Sisson and Liza Donnell-Gilliam are waived.
- June 10, 1998-The Mystics announce their opening day roster of Deborah Carter, Murriel Page, Alessandra Santos de Oliveira, Keri Chaconas, Nikki McCray, Rita Williams, Penny Moore, Tammy Jackson, Adrienne Shuler, Leila Sobral, Heidi Burge and La'Shawn Brown.
- June 23, 1998-Tammy Jackson was waived and La'Shawn Brown is placed on the active roster. She has been on the injured list since the start of the season.
- July 14, 1998- Alessandra Santos de Oliveira was placed on the injured list due to a MCL strain in her right knee. Angela Jackson was moved to the active roster from the WNBA replacement list to fill the open space left by Santos de Oliveira.
- July 31, 1998- Leila de Souza Sobral and Angela Jackson are waived and the Mystics sign Margo Graham and Leslie Johnson.
- August 17, 1998- Adrienne Shuler is placed on the injured list due to an injured right ankle. Alessandra Santos de Oliveira comes off of the injured list.
- May 4, 1999- With the first pick in the 1999 WNBA Draft, the Mystics select Chamique Holdsclaw. Rounding out their picks are Shalonda Enis, Andrea Nagy and Jennifer Whittle.
- May 6, 1999- The Mystics waive Keri Chaconas, Margo Graham and Adrienne Shuler.
- May 8, 1999- The Mystics select eight players from tryouts held on May 7th and 8th at MCI Center. The players picked are Markita Aldridge, Rhonda Blades, Albena Branzova, Tara Davis, E.C. Hill, Anita Kaplan, Heather Owen and Itoro Umoh.
- June 8, 1999- Heidi Burge and Itoro Umoh are released by the Mystics.
- June 9, 1999- Mystics release guard Rhonda Blades and guard/forward Joy Holmes and place center Heather Owen on the injured list.

- June 9, 1999- The Mystics announce their 1999 roster.
  The roster consists of Markita Aldridge, Shalonda
  Enis, Chamique Holdsclaw, Monica Maxwell, Nikki
  McCray, Penny Moore, Andrea Nagy, Heather
  Owen, Murriel Page, Alessandra Santos de
  Oliveira, Jennifer Whittle and Rita Williams.
- July 1, 1999- Mystics waive center Jennifer Whittle and acquire forward/center Valerie Still.
- July 11, 1999- Mystics trade Alessandra Santos de Oliveira for Houston's center Nyree Roberts.
- July 16, 1999- Mystics activate center Heather Owen and placed forward Penny Moore on the injured list.
- December 15, 1999- Mystics release Nyree Roberts, Monica Maxwell and Rita Williams to Indiana during the 1999 WNBA Expansion Draft.
- January 19, 2000- Mystics acquire forward Vicky
  Bullett from Charlotte in a trade which would send
  forward Shalonda Enis and the Mystics' third round
  draft pick during the 2000 WNBA Draft to Charlotte.
- April 25, 2000- With the second and 18th picks in the 2000 WNBA draft the Mystics select Tausha Mills and Tonya Washington.
- May 2, 2000- Signed free agents Keisha Anderson, Michelle Campbell, Beth Cunningham, Denique Graves, Kellie Jolly Harper, Roshonda Reed, Itoro Umoh-Coleman and Nakia Sanford.
- May 11, 2000- Mystics waive center Denique Graves, guard Itoro Umoh-Coleman and forward Roshonda Reed from training camp roster
- May 12, 2000- Mystics waive guard/forward Penny
- May 25, 2000- Mystics add center Nyree Roberts and guard Itoro Umoh-Coleman.
- May 28, 2000- Mystics waive center Nyree Roberts and guard Itoro Umoh-Coleman. Regular season roster is submitted with 11 active players and one player on the injured list. Those players are: Markita Aldridge (G), Keisha Anderson (G), Vicky Bullett (F), Michelle Campbell (C), Beth Cunningham (G/F), Chamique Holdsclaw (F), Nikki McCray (G), Tausha Mills (F), Andrea Nagy (G), Heather Owen (F/C), Murriel Page (F), Tonya Washington (G/F).
- July 27, 2000- Mystics sign Renee Robinson and place Andrea Nagy on injured list (right groin strain)
- August 2, 2000- Mystics put center Heather Owen on injured list (medial collateral strain to her right knee) and activated center Michelle Campbell.
- April 17, 2001- Mystics trade guard Andrea Nagy and the Mystics 57th pick in the 2001 draft for the Liberty's 28th and 44th pick. Mystics trade the 28th pick to Minnesota for point guard Annie Burgess.
- April 20, 2001- Mystics select guard Coco Miller in the first round (9th overall) pick of the 2001 WNBA

- Draft. The Mystics also select forward/center Tamara Stocks (25th overall), guard Jamie Lewis (41st overall) and forward Elena Karpova (44th overall).
- May 2, 2001- Mystics training camp begins.
- May 8, 2001- Mystics waive Renee Robinson.
- May 18, 2001- Mystics waive Elena Karpova.
- May 21, 2001- Mystics waive Beth Cunnigham.
- May 27, 2001- Mystics waive Michelle Campbell and Jamie Lewis. Mystics traded guard Keisha Anderson to the Charlotte Sting for center Cass Bauer-Bilodeau. Mystics place forward/center Tamara Stocks on injured list with a lower back strain
- May 29, 2001- Mystics place Cass Bauer-Bilodeau on injured list with right knee strain and activate Jenny Whittle.
- June 8, 2001- Mystics waive Belinda Snell.
- June 13, 2001- Mystics place Jennifer Whittle on the injured list with right hamstring strain and activate Cass Bauer-Bilodeau.
- June 20, 2001- Mystics waived Jennifer Whittle, activate Audrey Sauret and place Markita Aldridge on the injured list, with left knee effusion.
- July 10, 2001- Mystics activate Markita Aldridge and Tamara Stocks and place Chamique Holdsclaw (stress related reaction in her right foot) and Cass Bauer-Bilodeau (right knee chondromalacia) on the injured list.
- July 21, 2001- Activate Chamique Holdsclaw and place Markita Aldridge on the injured list with left knee effusion.
- July 30, 2001- Activated Cass Bauer-Bilodeau and placed Tamara Stocks on the injured list with a lower back strain.
- December 5, 2001- The Mystics acquire the fourth overall selection in the 2002 WNBA Draft as well as the 36th overall picks and forward Angie Braziel in exchange for the 17th and 49th overall selections in the draft and guard Nikki McCray. With the trade, the Mystics held two first round picks (third and fourth) and two third round picks (33rd and 36th) in the 2002 Draft.
- April 19, 2002- The Mystics select Stacey Dales-Schuman (third overall), Asjha Jones (fourth overall), LaNisha Cartwell (33rd overall) and Teresa Geter (36th overall) in the 2002 WNBA Draft.
- April 25, 2002- The Mystics are assigned Kristeena Alexander, Keisha Brown, Penny Moore, Carolyn Moos, Maren Walseth and Nevriye Yilmaz as free agents by the WNBA.



- May 3, 2002- The Mystics waived forward LaNisha Cartwell and center Carolyn Moos.
- May 6, 2002-The Mystics waived guard Penny Moore and guard Kristeena Alexander.
- May 7, 2002- the Mystics acquire a third round pick from the Sacramento Monarchs in the 2003 WNBA Draft in exchange for forward/center Cass Bauer-Bilodeau.
- May 13, 2002- The Mystics waived Teresa Geter.
- May 17, 2002- The Mystics waived forward Tamara Stocks and guard Rhonda Jo Miller.
- May 21, 2002-The Mystics waived center Nevriye Yilmaz.
- May 24, 2002- the Mystics waived guard Markita Aldridge, place Tausha Mills and Keisha Brown on the injured list.
- June 11, 2002-The Mystics placed Maren Walseth on the injured list with hamstring strain synovitis of the right knee and activated Tausha Mills.
- June 14, 2002- The Mystics placed Tonya Washington on the injured list for removal of a foreign body from her right arm and activated Kiesha Brown.
- June 19, 2002- Placed Tausha Mills on the Injured Reserve List with a left plantar facilitis injury and continual rehabilitation to her right knee ACL and activated Maren Walseth.
- June 25, 2002- Placed Kiesha Brown on the injured list with left knee chrondomalacia patella and activated Tonya Washington.
- June 30, 2002- Placed Chamique Holdsclaw on injured list with left ankle sprain and activated Keisha Brown.
- July 16, 2002- The Mystics sign center Katryna Gaither.
- July 26, 2002-Activated Chamique Holdsclaw from the Injured Reserve List and waived center Katryna Gaither
- August 6, 2002- the Mystics activated Tausha Mills and put Maren Walseth on injured reserve with synovitis of the right knee.
- April 24, 2002- With the eighth pick in the 2003 WNBA Dispersal Draft, the Washington Mystics selected Jenny Mowe, formerly of the dissolved Portland Fire team.
- April 25, 2002- With the seventh overall pick in the 2003 WNBA Draft, the Washington Mystics selected Aiysha Smith. In the second round, the Mystics selected Zuzana Zirkova with the 21st overall pick. In the third round, the Mystics selected Trish Juhline with the 32nd overall pick and Tamara Bowie with the 36th overall pick.

- April 30, 2003- Nakia Sanford signed as a free agent
- May 1, 2003- Tatum Brown, Teresa Geter, Reeta Piipari, Felicity Willis signed as free agents
- May 3, 2003-Sonja Henning signed as a free agent
- May 6, 2003- The Mystics waived Tatum Brown, Teresa Geter, Reeta Piipari, Felicity Willis
- May 12, 2003- The Mystics waived Kristeena Alexander and Trish Juhline
- May 19, 2003- The Mystics signed Bernadette Ngoyisa as a free agent
- May 21, 2003- The Mystics waived Bernadette Ngoyisa and Jenny Mowe
- May 21, 2003- The Mystics placed Tamara Bowie (right knee cyst) and Kiesha Brown (left knee tendonitis) on the injured list.
- May 26, 2003-The Mystics waived Sonja Henning
- June 4, 2003-The Mystics placed Chamique Holdsclaw on the injured list and activated Kiesha Brown
- June 6, 2003- The Mystics activated Tamara Bowie and placed Zuzana Zirkova on the injured list with a lower back strain.
- June 9, 2003- The Mystics signed Jocelyn Penn and waived Tamara Bowie.
- June 18, 2003- The Mystics activated Chamique Holdsclaw and placed Helen Luz on the injured list with a right calf strain
- July, 6, 2003-The Mystics waived F Tonya Washington and activated G Helen Luz
- July 16, 2003-The Mystics activated G Zuzana Zirkova and placed C Nakia Sanford on the injured list with a right foot tendonitis
- August 21, 2003-The Mystics activated C Nakia Sanford and placed G Zuzana Zirkova on the suspended list.
- January 6, 2004-The Mystics selected Chasity Melvin with the second pick in the 2004 WNBA Dispersal Draft
- March 25, 2004-The Mystics traded F Asjha Jones to the Connecticut Sun in a three-team trade for Phoenix Mercuty G Tamicha Jackson.
- April 17, 2004- With the second overall pick, the Mystics selected Alana Beard in the first round of the 2004 WNBA Draft. In the second round, the Mystics selected Kaayla Chones with the 15th overall pick. In the third round, Washington selected Evan Unrau with the 28th overall pick.
- April 22, 2004-Sara Nord, Trisha Skibbe, Okeisha Howard, Amber Obaze and Dana Wynne signed as free agents.

- April 28, 2004- The Mystics waived Amber Obaze and Dana Wynne
- May 5, 2004- Jamie Redd signed as a free agent and waived Sara Nord.
- May 10, 2004- The waived Jamie Redd.
- May 11, 2004- The Mystics waived Tamara Bowie
- May 19, 2004- The Mystics waived Annie Burgess, Jocelyn Penn and Evan Unrau and placed Petra Ujhelyi on the injured list.
- June 29th, 2004- The Mystics waived Petra Ujhelyi.
- July 23, 2004- The Mystics placed Tamicha Jackson on the injured list with a left knee twist
- July 24th, 2004- The Mystics signed G Shaunzinski Gortman to a seven day contract.
- August 12th, 2004- The Mystics signed G Shaunzinski Gortman for the remainder of the season.
- August 31st, 2004- The Mystics placed F Chamique Holdsclaw on the injured list for personal reasons
- September 8, 2004- The Mystics announce Chamique Holdsclaw will not return for the remainder of the
- February 2, 2005- G Stacey Dales-Schuman retires.
- March 21, 2005-F Chamique Holdsclaw is traded to the Los Angeles Sparks for F DeLisha Milton-Jones and the 13th pick overall pick in the 2005 WNBA Draft.
- April 8, 2005- The Mystics re-signed F Murriel Page and signed Mactabene Amachree
- April 13, 2005- The Mystics signed F Charlotte Smith-Taylor.
- April 15, 2005-The Mystics acquire F Iciss Tillis from the Shock for the 13th overall pick in the 2005 WNBA Draft.
- April 16, 2005- The Mystics selected G Temeka Johnson with the sixth overall pick in the 2005 WNBA Draft. In the second round, Washington selected G Erica Taylor. In the third round, the Mystics selected F Tashia Moorehead.
- April 19, 2005- The Mystics re-signed G Tamicha Jackson
- April 22, 2005 The Mystics signed G Edwina Brown, F Shaunzinski Gortman and C Tiffani Williams as free agents.
- April 25, 2005 Washington signed F Courtney Coleman as a free agent.
- May 3, 2005 The Mystics waived G Edwina Brown and F Shaunzinski Gortman.

  Mystics also placed Erica Taylor on the suspended list.

WASHINGTON MYSTICS



- May 7, 2005 The Mystics waived F Courtney Coleman and C Tiffani Williams.
- May 11, 2005 The Washington Mystics waived F Tashia Morehead
- May 12, 2005 The Mystics waived Cathy Joens and signed G Mactabene Amachree as a free agent. The Mystics signed Jaclyn Johnson as a free agent. F Aiysha Smith took a leave of absence from the team.
- May 15, 2005 Alana Beard sprained her right ankle and is listed as day-to-day
- May 18, 2005 The Mystics waived Jaclyn Johnson.
- May 20, 2005 The Mystics waived Iciss Tillis and Helen Luz. The Mystics placed Mactabene Amachree (left knee sprain) and Kaayla Chones (tendonitis) on the injured list.
- June 1, 2005 The Mystics placed Kiesha Brown (Left patellar femoral syndrome) on the injured list and activated Kaayla Chones.
- June 5, 2005 The Mystics placed Tamicha Jackson on the injured list with a left groin strain. The Mystics activated Kiesha Brown.
- June 10, 2005 The Mystics placed Kiesha Brown (Left patellar femoral syndrome) on the IR and activated Mactabene Amachree.
- June 23, 2005 The Mystics waived Kiesha Brown
- July 25, 2005 The Mystics placed Mactabene Amachree (right patellar femoral syndrome) on the injured list and activated Tamicha Jackson.
- February 8, 2006 The Mystics signed F Crystal Robinson.
- February 16, 2006 Washington re-signed G Coco Miller
- February 21, 2006 The Mystics signed F Latasha Byears and G Shaquala Williams to the training camp roster
- March 1, 2006-F Murriel Page, G Temeka Johnson, the fifth pick in the 2006 WNBA Draft are traded to the Los Angeles Sparks for G Nikki Teasley and the number eight pick.
- April 5, 2006- The Mystics selected F Tamara James with the 8th overall pick in the 2006 WNBA draft. In the second round Washington's selected G Nikki Blue (19th overall). The Mystics added F Miryam Sy in the third round (33rd)
- April 29, 2006: The Mystics waived Evan Unrau, Michelle Campbell and April McDivitt.
- May 10, 2006: The Mystics waived Mactabene Amachree, Rita Williams and Aya Traore

- May 17, 2006: Washington waived Kaayla Chones from the roster.
- May 19, 2006: The Mystics waived Aiysha Smith
- May 19, 2006: The Mystics signed Center Zane Teilane
- June 20, 2006: The Mystics activated Center Zane Teilane and put DeLisha Milton Jones on the injured list with an MCL sprain.
- July 30, 2006: The Mystics activated Latasha Byears and put Crystal Robinson on the inactive list.
- January 16, 2007-The WNBA announced that Washington will host the 2007 All-Star game on July 15th, 2007. It will be the second time that DC will host the all-star game.
- April 4, 2007-The Washington Mystics selected F Bernice Mosby with the 6th overall pick in the WNBA Draft. The Mystics also selected G Megan Vogel (19th overall) and C Gillian Goring (33rd overall)
- May 1, 2007 The Mystics cut Dalila Eshe from training camp
- May 7, 2007 Washington waived guard Mykeema Ford from training camp.
- May 9, 2007- The Mystics cut guard Allyson Hardy from training camp.
- May 10, 2007- Washington waived forward Meredith Alexis from training camp.
- May 17, 2007- The Mystics waived guard Megan Vogel and guard Rita Williams.
- May 18, 2007- The Mystics waived forward Teana
- May 24, 2007- The Mystics traded center Chasity Melvin for guard/forward Monique Curie from the Chicago Sky.
- May 29, 2007- The Mystics signed forward Stacey Lovelace
- May 31, 2007- Guard Crystal Robinson retired and joined the Mystics coaching staff.
- June 1, 2007- Head Coach Richie Adubato resigned; Wayne "Tree" Rollins is named Interim Head Coach.
- June 6, 2007- The Mystics signed center Yelena Leuchanka as a free agent.
- October 2, 2007-Wayne 'Tree" Rollins is named Head Coach of the Washington Mystics
- April 9, 2008- The Washington Mystics selected F Crystal Langhorne with the 6th overall pick in the 2008 WNBA draft. Washington also added Lindsey Pluimer (19th overall) and Krystal Vaughn (33rd)

- April 21, 2008 The Washington Mystics signed Sarah-Jo Lawrence and Rita Williams to training camp contracts
- April 22, 2008 The Los Angeles Sparks traded Taj McWilliams-Franklin and a first-round pick in the 2009 WNBA Draft to the Washington Mystics for DeLisha Milton-Jones. The Washington Mystics waived Tierre Wilson and signed Rashida Suber to a training camp contract.
- April 25, 2008 The Washington Mystics waived Kalika France.
- April 28, 2008- The Washington Mystics waived Meg Bulger, Danielle Hutcheson, Michelle Stueve and Rita Williams
- April 30, 2008 The Washington Mystics waived Gillian Goring
- May 6, 2008 The Washington Mystics waived Sarah-Jo Lawrence, Rashida Suber and Jillian Robbins
- May 12, 2008 The Washington Mystics waived Tamara James, Lindsay Pluimer, and Chandi Jones
- May 21, 2008-The Washington Mystics waived Lindsay Taylor
- May 21, 2008-The Washington Mystics acquire Crystal Smith
- May 25, 2008- The Washington Mystics changed the status of Crystal Smith to suspended
- June 4, 2008-The Washington Mystics changed the status of Crystal Smith to active
- June 23, 2008-The Washington Mystics signed Kendra Wecker and waived Amber Jacobs
- July 19th, 2008- Jessie Kenlaw replaces Tree Rollins as Interim Head Coach
- August 12, 2008 The Detroit Shock traded Tasha Humphrey, Eshaya Murphy and a second-round pick in the 2009 WNBA Draft to the Washington Mystics for Taj McWilliams-Franklin.
- August 12, 2008 The Washington Mystics waived Kendra Wecker
- September 22, 2008-General Manager Linda Hargrove is relieved of her duties.
- October 23, 2008- The Washington Mystics named Angela Taylor General Manager
- November 6, 2008- Julie Plank is named Head Coach of the Washington Mystics
- January 6, 2009- Lubomyr "Luby" Lichonczak, Vanessa Nygaard and Vicky Bullett are named assistant coaches with the Washington Mystics.



- February 9, 2009-Chasity Melvin signed with the Washington Mystics
- March 23, 2009- Trudi Lacey is named assistant coach to the Washington Mystics; Vanessa Nygaard resigned.
- April 9, 2009- The Washington Mystics selected F Marissa Coleman with the second overall pick in the WNBA draft. The Mystics selected Camille Lenoir in the second round (23rd overall) and Jelena Milovanovic (24th overall). In the third round (28th overall), Washington selected Josephine Owino.
- May 1, 2009- Guard Keisha Brown returns to the Mystics roster
- May 11, 2009- Mystics release Guard Coco Miller and Center Kelly Schumacher
- June 4, 2009-Mystics release Forward Kristen Mann and Center Kelly Schumacher
- June 5, 2009- Forward Bernice Mosby is released
- June 16, 2009- Forward Kristen Mann re-signs with the Mystics, Center Josephine Owino is released
- July 6, 2009-Mystics waive Forward Tasha Humphrey; re-sign Bernice Mosby
- December 14, 2009-Mystics select Guard Kristin Haynie in the Dispersal Draft
- February 17, 2010- Marianne Stanley returns to the Mystics as an assistant coach; Washington signs free agent La' Tangela Atkinson.
- February 25, 2010-Mystics signs free agent Forward Lauren Ervin
- March 16, 2010 Guard Katie Smith signs with the Mystics as a free agent
- April 8, 2010 Forward Kristen Mann re-signs with the Mystics
- April 8, 2010-The Mystics select Jacinta Monroe (first round), Jenna Smith (second round), Alexis Gray-Lawson (third round); Shanavia Dowdell (fourth round) in the 2010 WNBA Draft.
- April 19, 2010 Guard Nikki Blue re-signs with the Mystics
- April 30, 2010 Forward Jenna Smith and Forward Alysha Harvin waived; Forward Jennifer Lacy added to training camp roster
- May 6, 2010 Guard Alexis Gray-Lawson and Forward Lauren Ervin waived
- May 12, 2010 Guard Nikki Blue is traded to the New York Liberty in exchange for rookie guard Ashley Houts; Forward Shanavia Dowdell waived

- May 14, 2010 Ewelina Kobryn, Kristen Mann, Jennifer Lacy, La'Tangela Atkinson, and Carla Thomas waived
- December 2, 2010 The Mystics announce Trudi Lacey as the new General Manager/Head Coach
- December 3, 2010 Marianne Stanley rejoins the Mystics coaching staff
- February 3, 2011 Laurie Byrd joins Mystics coaching staff
- February 7, 2011 Guard Maurita Reid added to Mystics roster
- March 29, 2011 Guard/Forward Sequoia Holmes and forward Angel Robinson added to Mystics roster
- April 9, 2011 Mystics acquire All-Star Nicky Anosike from the Minnesota Lynx; Mystics add forwards Bernice Mosby and Megan Frazee to training camp roster
- April 11, 2011 The Mystics select Victoria Dunlap (Kentucky) with the 11th overall pick in the first round, Karima Christmas (Duke) with the 23rd overall pick in the second round, and Sara Krnjic (Serbia) with the 35th overall pick in the third round
- April 11, 2011 The Mystics acquire Ta'Shia Phillips and guard Kelly Miller from the Atlanta Dream in exchange for guard Lindsey Harding and the Mystics' 2012 second round draft pick. Phillips (Xavier University) was selected 8th overall in the first round by the Dream
- April 29, 2011 The Mystics acquire Jasmine Thomas from the Seattle Storm in a three-team trade. Washington will also receive Seattle's 2012 first round pick and the Indiana Fever's 2012 third round pick. The Seattle Storm acquired guard Katie Smith, center Jacinta Monroe and Indiana's 2012 second round pick while the Fever received guard Erin Phillips and Seattle's 2012 third round pick
- May 1, 2011 Forward Bernice Mosby waived
- May 17, 2011- Guard Maurita Reid and Forward Sequoia Holmes waived
- May 28, 2011- Center Chasity Melvin and Forward Angel Robinson waived
- May 31, 2011- Forward Megan Frazee and guard Ashley Houts waived
- June 9, 2011- Forward Kerri Gardin added to roster
- June 18, 2011- Forward Kerri Gardin waived from roster
- June 24, 2011- Forward Joy Cheek added to roster
- July 7, 2011- Forward Joy Cheek waived from roster , Kerri Gardin rejoins roster

- July 25, 2011- Guard Karima Christmas, forward Ta'shia Phillips waived
- July 25, 2011- Forwad DeMya Walker added to roster
- January 17, 2012- Jennifer Gillom joins the Mystics coaching staff
- February 1, 2012-Mystics acquire Noelle Quinn from the Los Angeles Spark in a trade for Marissa Coleman
- February 9, 2012-Michelle Snow signs with the Mystics as a free agent
- February 14, 2012- Mystics acquire Ashley Robinson from the Seattle Storm in a trade for Victoria Dunlap
- February 15, 2012-Mystics re-signs Kerri Gardin and adds free agents Laura Harper and Ashley Walker
- February 16, 2012- Crystal Langhorne re-signs with the Mystics
- February 21, 2012- Monique Currie re-signs with the Mystics
- February 22, 2012-guard Dominique Canty signs with the team as a free agent
- February 23, 2012- Washington acquires guard Natasha Lacy and forward Ashley Walker from the Los Angeles Sparks in a trade for Nicky Anosike
- March 6, 2012-Matee Ajavon re-signs with the Mystics
- March 16, 2012- The Mystics select Natalie Novosel (Notre Dame) and LaSondra Barrett (LSU) with the 8th and 10th overall picks in the first round, Anjale Barrett (Maryland) and Briana Gilbreath (USC) with the 26th and 35th overall picks in the third round respectively.
- March 27, 2012- Rashanda McCants and Tia Lewis are added to the Mystics training camp roster
- May 7, 2012- Anjale Barrett and Tia Lewis are waived from the roster
- May 8, 2012 Briana Gilbreath is waived by the Mystics
- May 14, 2012 Laura Harper and Ashley Walker are waived
- May 14, 2012- The Mystics signed free agents Jessica Breland and Lindsay Wisdom-Hylton
- May 17, 2012- The Mystics waive LaSondra Barrett, Jessica Breland and Rashanda McCants
- June 13, 2012- The Mystics waive Dominique Canty
- June 13, 2012- The team signs free agent Shannon Bobbitt

WASHINGTON MYSTICS



- August 26, 2012- The team waives Natasha Lacy
- August 26, 2012- The Mystics signes free agent Iziane Castro Marques
- September 24, 2012-The Mystics and Coach Trudi Lacey agrees to part ways
- December 18, 2012- The Mystics hire Mike Thibault as the team's new general manager and head coach
- January 23, 2013- Marianne Stanley returned to the team as an assistant coach
- February 1, 2013-The Mystics signed free agent Ivory Latta
- February 7, 2013- Corral and Avery Warley signed as free agents
- February 7, 2013- Mystics acquired Kia Vaughn
- March 16, 2013 Eric Thibault joined Mystics bench
- April 3, 2013- Shannon Bobbit and Shey Peddy added to training camp roster
- April 15, 2013 Mystics acquired Quanitra Hollingsworth
- April 15, 2013 Mystics selected Tayler Hill with fourth overall pick of the WNBA Draft
- April 15, 2013 Mystics selected Nadirah McKenith and Emma Meesseman with the 17th and 19th picks respectively in the second round of the 2013 WNBA draft
- May 12, 2013- Shannon Bobbitt, Avery Warley and Ashley Corral are waived
- May 14, 2013 Drey Mingo waived
- May 15, 2013 -Jessica Moore is added to the roster
- May 16, 2013 -Natalie Novosel is waived
- May 23, 2013 Shey Peddy is waived
- July 6, 2013 Jessica Moore is waived
- July 6, 2013 Mystics sign Quanitra Hollingsworth
- March 12, 2014 Mystics acquired Kara Lawson
- April 2, 2014 -Tierra Ruffin-Pratt re-signed with the Mystics
- April 2, 2014- Mathies is claimed off waivers
- April 2, 2014- Jelena Milovanovic signed with the Mystics
- April 14, 2014 -Mystics selected Stefanie Dolson with the sixth overall pick of the WNBA Draft
- April 14, 2014 Mystics traded Crystal Langhorne and acquire Tianna Hawkins and Bria Hartley

- April 14, 2014 -Mystics selected Carley Mijovic with the 30th overall pick of the WNBA Draft
- April 14, 2014 -Mystics selected Kody Burke with the 32nd overall pick of the WNBA Draft
- May 1, 2014 -Mystics waived Cierra Bravard, Kirby Burkholder, Haley Peters and Rachel Tecca
- May 8, 2014-Koby Burke and Artemis Spanou waived
- May 14, 2014 –A'Dia Mathies, Nadirah McKenith and Kayla Thornton waived
- May 14, 2014- Kalana Greene added to roster
- February 3, 2015- Mystics exercise contract option on Tayler Hill and Emma Meesseman
- February 10, 2015- Armintie Herrington signed with the team
- February 10, 2015- Ivory Latta signed contract extension
- February 23, 2015- Washington Mystics acquired the Seattle Storm's second round pick in the 2015 WNBA draft in exchange for center Quanitra Hollingsworth and Washington's second round pick
- March 3, 2015- Kia Vaughn signed contract extension
- March 16, 2015- Mystics select Ally Malott with the 8th overall pick, Natasha Cloud with the 15th overall pick and Marica Gajic with the 32nd overall pick of the WNBA draft
- May 25, 2015- Mystics waived Jelena Milovanovic
- June 1, 2015- Mystics waived Blake Dietrick
- June 3, 2015-Mystics waived Kalana Greene
- July 6, 2015- Mystics waived Kayla Thornton
- July 6, 2015- LaToya Sanders joined team
- February 3, 2016- LaToya Sanders re-signed with the Mystics
- February 16, 2016- Mystics signed Zoi Dimitrakou
- March 8, 2016- Emma Meesseman signed a contract extention
- April 14, 2016- Mystics selected Kahleah Copper with the 7th overall pick, Lia Galdeira with the 19th overall pick and Danaejah Grant with the 31st overall pick of the WNBA draft
- May 6, 2016- Mystics waived Jada Payne
- May 9, 2016- Mystics waived Lia Galdeira, Danaejah Grant and Chelsey Lee
- May 24, 2016 Mystics release Zoi Dimitrakou
- May 24, 2016 Mystics sign Jamie Weisner

- August 24, 2016 Mystics waive Jamie Weisner
- August 24, 2016 LaTova Sanders joins roster
- August 26, 2016 Tianna Hawkins waived
- August 26, 2016 Mystics sign Leilani Mitchell
- August 26, 2016 Bria Hartley suspended (pregnancy)
- January 30, 2017 Kia Vaughn and Bria Hartley traded to New York...Washington traded its 2017 2nd round draft pick (15th overall) to Seattle
- February 2, 2017 Elena Delle Donne traded to Washington...Kahleah Copper and Stefanie Dolson traded to Chicago...Washington traded its 2017 1st round draft pick (2nd overall) to Chicago
- February 3, 2017 Krystal Thomas signed an Offer Sheet with Washington...Tierra Ruffin-Pratt contract signed
- February 6, 2017 Tayler Hill contract signed
- February 7, 2017 Kristi Toliver contract signed
- February 8, 2017 Asia Taylor contract signed
- February 22, 2017 Tianna Hawkins contract signed
- April 19, 2017 Mehryn Kraker, Ashley Morrissette, Courtney Range, Jennie Simms and Caira Washington signed contracts
- April 20, 2017 Shatori Walker-Kimbrough contract signed
- April 22, 2017 LaToya Sanders full season suspension
- April 29, 2017 Courtney Range waived
- May 9, 2017 Mehryn Kraker, Ally Malott, Ashley Morrissette and Caira Washington waived
- May 17, 2017 Emma Meesseman temporary suspension overseas play
- June 30, 2017 Emma Meesseman activated returned from overseas Play
- July 27, 2017 Jennie Simms waived
- July 28, 2017 Allison Hightower signed to a 7-day contract
- August 4, 2017 Allison Hightower contract signed
- August 6, 2017 Haley Peters signed to a 7-day contract
- August 13, 2017 Haley Peters signed to a second 7-day contract
- August 20, 2017 Haley Peters signed to a third 7-day contract



August 23, 2017 - Haley Peters 7-day contract terminated

February 1, 2018 - Monique Currie contract signed

February 2, 2018 - LaToya Sanders contract signed

February 2, 2018 - Allison Hightower contract signed

February 2, 2018 – Tianna Hawkins contract signed

February 5, 2018 - Asia Taylor contract signed

February 5, 2018 – Devereaux Peters contract signed

February 6, 2018 – Emma Meesseman full season suspension – overseas play

April 12, 2018- Mystics select Ariel Atkins with the 7th overall pick, Myisha Hines-Allen with the 19th overall pick and Rebecca Greenwell with the 31st overall pick of the WNBA draft

April 16, 2018 – Ariel Atkins, Myisha Hines-Allen and AJ Alix contracts signed

April 17, 2018 – Tinara Moore, Rebecca Greenwell and Tanaya Atkinson contracts signed

April 27, 2018 – Rebecca Greenwell full season suspension – overseas play

May 8, 2018 – Tinara Moore and Tanaya Atkinson waived

May 14, 2018 - Asia Taylor and AJ Alix waived

May 15, 2018 - Allison Hightower waived

May 17, 2018 - Devereaux Peters waived

July 23, 2018 – Acquired Aerial Powers from the Dallas Wings in exchange for Tayler Hill and a 2019 second round pick

February 1, 2019 – Matched New York's offer sheet to Natasha Cloud

February 4, 2019 – Re-signed LaToya Sanders and signed Kim Mestdagh to a contract

March 11, 2019 - Signed Shey Peddy to a contract

April 10, 2019 – Mystics select Kiara Leslie with the 10th overall pick and Sam Fuehring with the 34th overall pick in the 2019 WNBA draft

April 17, 2019 – Signed AJ Alix and G'mrice Davis to contracts

April 19, 2019 - Signed Kiara Leslie to a contract

April 23, 2019 - Signed Maci Morris to a contract

May 13, 2019 - Waived Maci Morris

May 15, 2019 - Waived Sam Fuehring

May 20, 2019 - Waived AJ Alix

May 21, 2019 - Waived G'Mrice Davis

May 23, 2019 - Waived Shey Peddy

June 8, 2019 - Signed Shey Peddy

June 11, 2019 - Waived Shey Peddy

August 13, 2019 – Signed Shey Peddy to a seven-day contract

August 20, 2019 – Signed Shey Peddy to a second seven-day contract

August 27, 2019 – Signed Shey Peddy to a third seven-day contract

August 27, 2019 - Waived Shey Peddy

February 11, 2020 – Elena Delle Donne contract signed

February 13, 2020 - Leilani Mitchell contract signed

February 17, 2020 – Emma Meesseman contract signed

February 26, 2020 - Lee Suel Kang contract signed

April 15, 2020 – Acquired Tina Charles from the New York Liberty in a three-team deal where Shatori Walker-Kimbrough and the Mystics' 2020 first round and 2021 second and third round picks, as well as Dallas' two first round selections in 2020 and Tayler Hill, were sent to New York, while Dallas received Washington's 2021 first round pick and New York's 2021 second round pick

April 17, 2020 – Mystics select Jaylyn Agnew with the 24th overall pick and Sug Sutton with the 36th overall pick in the 2020 WNBA draft

April 22, 2020 – Signed Jaylyn Agnew and Sug Sutton to contracts

May 25, 2020 - Waived Jaylyn Agnew and Sug Sutton

June 22, 2020 – Natasha Cloud and LaToya Sanders opt out of the shortened 2020 WNBA season

June 26, 2020 - Signed Essence Carson to a contract

June 29, 2020 – Signed Alaina Coates and Shey Peddy to contracts

WASHINGTON MYSTICS



## ALL-TIME DRAFT HISTORY

### **ROUND (OVERALL PICK)**

#### 1998 EXPANSION DRAFT (FEB. 18)

First (2nd)	Heidi Burge	Virginia '93
Second (4th)	Penny Moore	Long Beach St. '91
Third (6th)	Deborah Carter	Georgia '94
Fourth (8th)	Tammy Jackson	Florida '85

#### 1998 DRAFT (APRIL 29)

First (3rd)	Murriel Page	Florida '98
Second (13th)	Rita Williams	Connecticut '98
Third (23rd)	Angela Hamblin	lowa '98
Fourth (33rd)	Angela Jackson	Texas '98

#### 1999 DRAFT (MAY 4)

First (1st)	Chamique Holdsclaw	Tennessee '99
Second (13th	) Shalonda Enis	Alabama '97
Third (25th)	Andrea Nagy	Florida International '95
Fourth (37th)	Jennifer Whittle	Australia

#### 2000 DRAFT (APRIL 25)

First (2nd)	Tausha Mills	Alabama '98
Second (18th)	Tonya Washington	Florida '00

#### 2001 DRAFT (APRIL 20)

First (9th)	Coco Miller	Georgia '01
Second (25th)	Tamara Stocks	Florida '01
Third (41st)	Jamie Lewis	Ohio State '01
Fourth (44th)*	Elena Karpova	Russia
*Pick acquired	through trade with	New York Liberty

#### 2002 DRAFT (APRIL 19)

First (3rd)	Stacey Dales- Schuman	Oklahoma '02		
First (4th)*	Asjha Jones	Connecticut '02		
Second (17th)	Pick traded to Indiana			
Third (33rd)	LaNisha Cartwell	Alabama '02		
Third (36th)*	Teresa Geter	South Carolina '02		
*Picks acquired through trade with Indiana Fever				

### 2003 DISPERSAL DRAFT (APRIL 24)

Eighth Pick*	Jenny Mowe	Oregon '01
*Acquired from	m the dissolved I	Portland Fire

#### 2003 DRAFT (APRIL 25)

First (7th)	Aiysha Smith	Lousiana State '03
Second (21st)	Zuzana Zirkova	Slovakia
Third (32nd)	Trish Juline	Villanova '03
Fourth (36th)	Tamara Bowie	Ball State '03

#### 2004 DRAFT (APRIL 17)

First (2nd)	Alana Beard	Duke University '04
Second (15th	) Kaayla Chones	North Carolina State '04
Third (28th)	Evan Unrau	Missouri '04

#### 2005 DRAFT (APRIL 16)

First (6th)	Temeka Johnson	Louisiana State '05
Second (19th	) Erica Taylor	Louisiana Tech '05
Third (32nd)	Tashia Moorehead	d Florida '05

#### 2006 DRAFT (APRIL 5)

First (8th)	Tamara James	Miami '06
Second (19)	Nikki Blue	UCLA '06
Third (33)	Myriam Sy	Oklahoma City College '06

#### 2007 DRAFT (APRIL 4)

First (6th)	Bernice Mosby	Baylor '07
Second (19th	) Megan Vogel	SDSU '07
Third (33rd)	Gillian Goring	North Carolina
Tillia (331a)	Gillian Gornig	State '07

#### 2008 DRAFT (APRIL 9)

First (6th)	Crystal Langhorne	Maryland '08
Second (19th)	Lindsey Pluimer	UCLA '08
Third (33rd)	Krystal Vaughn	VCU '08

#### 2009 DRAFT (APRIL 9)

First (2nd)	Marissa Coleman	Maryland '09
Second (23rd	)Camille Lenoir	USC '09
Second (24th) Jelena Milovanovic Serbia		
Third (28th)	Josephine Owino	Union '09

#### 2010 DRAFT (APRIL 8)

First (6th)	Jacinta Monroe	Florida State'10
Second (14th)	) Jenna Smith	Illinois '10
Second (18th	Shanavia Dowdell	Louisiana Tech '10
Third (30th)	Alexis Gray- Lawson	Cal '10

#### 2011 DRAFT (APRIL 11)

Victoria Dunlap	Kentucky '11
Karima Christmas	Duke '11
Sara Krnjic	Serbia
	Karima Christmas

#### 2012 DRAFT (APRIL 16)

First (8)	Natalie Novosel	Notre Dame '12
First (10)	LaSondra Barrett	Lousiana State '12
Third (26)	Anjale Barrett	Maryland '12
Third (35)	Briana Gilbreath	USC '12

#### 2013 DRAFT (APRIL 15)

First (4)	Tayler Hill	Ohio Sate '12
Second (17)	Nadirah McKenith	St. John's '12
Second (19)	Emma Meesseman	Belgium

#### 2014 DRAFT (APRIL 14)

First (6)	Stefanie Dolson	Connecticut '13
Second (30)	Carley Mijovic	Australia
Second (32)	Kody Burke	NC State '13

#### 2015 DRAFT (APRIL 16)

First (8th)	Ally Malott	Dayton '15
Second (18th	n) Natasha Cloud	Saint Joseph's '15
Third (32nd)	Marica Gajic	Bosnia

#### 2016 DRAFT (APRIL 14)

First (7th)	Kahleah Copper	Rutgers '16
Second (19th	n) Lia Galdeira	Washington State '16
Third (31st)	Danaejah Grant	St. John's '16

#### 2017 DRAFT (APRIL 13)

First (6th)	Shatori Walker- Kimbrough	Maryland '17
Second (18th)	) Jennie Simms	Old Dominion '17
Third (27th)	Mehryn Kraker	Wisconsin Green-Bay

#### 2018 DRAFT (APRIL 12)

First (7th)	Ariel Atkins	Texas '18
Second (19th)	Myisha Hines-Allen	Louisville '18
Third (31st)	Rebecca Greenwell	Duke '18

#### 2019 DRAFT (APRIL 10)

First (10th)	Kiara Leslie	NC State '19
Third (34th)	Sam Fuehring	Louisville '19

#### 2020 DRAFT (APRIL 17)

Second (24tl	n) Jaylyn Agnew	Creighton '20
Third (36th)	Sug Sutton	Texas '20

#### AJAVON, MATEE

Rutgers '08 HEIGHT: 5-8/WEIGHT: 160 BORN: May 7, 1986 Acquired: Selected second overall by the Washington Mystics in the 2008 dispersal draft Departed: Traded to the Atlanta Dream on March 12, 2014

YEAR	G/GS	MIN	FG/FGA	PCT	FT/FTA	PCT	O-D	TOT	AST	PF-DQ	STL	TO	BLK	PTS	AVG
09	34/4	587	85/253	.336	74/110	.673	27/37	64	27	84/0	37	50	4	272	8.0
'10	34/0	497	66/191	.346	58/75	.773	16/37	53	47	60/0	38	52	2	199	5.9
<b>'11</b>	34/33	1065	174/445	.391	116/140	.829	30/50	80	105	109/0	57	105	9	501	14.7
'12	33/22	712	82/274	.299	31/103	.301	20/40	60	67	97/1	53	65	6	262	7.9
'13	34/27	772	95/261	.364	94/119	.790	24/35	59	99	74/1	32	75	3	303	8.9
TOTALS	169/86	3633	502/1424	.351	373/547	.673	117/199	316	345	424/2	217	347	25	1537	9.1
PLAYOFFS															
'09	2-0	34	6-16	.375	5-6	.833	1-4	5	3	6-1	4	2	0	19	9.5
10	2/0	35	11/25	.440	12/16	.750	0/0	0	3	7/0	3	2	0	36	18.0
'13	3/3	66	4/17	.235	6/8	.750	5/5	10	7	10/0	6	8	0	14	4.7
Totals	7/3	135	21/58	350	23/30	.777	6/9	15	13	23/1	13	12	0	69	10.7

Three Point Field Goals: '08, 13-68 (.191); '09, 28-82 (.341); '10, 9-49 (.184); '11, 37-134 (.276); '12, 31-103 (.301), '13, 19-62 (.316) Totals 137-497 (.275); Playoffs: '09, 2-8 (.250); '10, 2-5 (.400), '13, 0-6 (.000)

#### ALDRIDGE, MARKITA

UNC Charlotte '96 HEIGHT: 5-11/WEIGHT: 154 BORN: September 15, 1973 NUMBER: 32 Acquired: Signed with the WNBA, assigned to the Washington Mystics on May 12, 1999.

YEAR	G/GS	MIN	FG/FGA	PCT	FT/FTA	PCT	O-D	TOT	AST	PF-DQ	STL	TO	BLK	PTS	AVG
'99	1/2	379	29/94	.309	20/33	.606	12-25	37	33	35-0	15	41	7	81	2.6
'00	29/0	272	25/54	.463	7/22	.318	8-16	24	28	30-0	9	27	4	63	2.2
'01	5/0	35	3/9	.333	1/1	1.00	2-0	2	2	5-0	0	4	0	7	1.4
TOTALS	65/2	686	57/157	.368	28/56	.641	22-41	63	63	70-0	24	72	11	151	2.1
PLAYOFFS															
'00	2/0	49	5/11	.455	4/8	.500	1-3	4	7	3-0	1	1	0	14	7.0

Three-point field-goals: '99, 3-20 (.150); '00, 6-12 (.500); '01, 0-3 (.333), Totals: 9-35 (.281); Playoffs: 0-3 (.000)

#### AMACHREE, MACTABENE

HEIGHT: 6-1/WEIGHT: 175 BORN: January, 3, 1978 NUMBER: 13 Acquired: Signed as a free agent on April 8, 2005. Departed: Release prior to the start of the 2006 season

G/GS MIN FG/FGA PCT FT/FTA PCT O-D TOT AST PF-DQ STL TO BLK PTS AVG 2/2 .667

#### ANDERSON, KEISHA

HEIGHT: 5-7/WEIGHT: 124 BORN: May 8, 1974 NUMBER: 12 Acquired: Signed as a free agent on May 2, 2000.

Departed: Traded to Charlotte Sting for Cass Bauer-Bilodeau on May 27, 2001.

100														
'00 30/9	434	29/68	.426	14/18	.778	12-34	46	75	53-0	25	47	3	75	2.5
PLAYOFFS														
'00 2/2	30	1/3	.333	0/2	.000	2-3	5	5	1-0	0	4	0	2	1.0

#### ANOSIKE, NICKY

Tennessee '08 HEIGHT: 6-3/WEIGHT: 210 BORN: February 27, 1986 NUMBER: 21 Acquired: Traded from the Minnesota to the Washington Mystics on April 9, 2011 in exchange for a first round pick Departed: Traded to the Los Angeles Sparks on February 23, 2012

YEAR	G/GS	MIN	FG/FGA	PCT	FT/FTA	PCT	O-D	TOT	AST	PF-DQ	STL	TO	BLK	PTS	AVG
'11	34/29	924	75/216	.347	89/121	.736	83/162	245	47	87	49	59	28	239	7.0

Three Point Field Goals: '11, 0/1 (.000); '10, 0/0 (.000); '09, 1-4 (.250); '08, 0/1 (.000)

WASHINGTON MYSTICS



## ALL-TIME ROSTER

#### ATKINS, ARIEL

Texas '1 Acquired		ed with			i-11/WEI0 verall pick					July 30 2018 WI	,			NUME	BER: 7
YEAR	G/GS	MIN	FG/FGA	PCT	FT/FTA	PCT	O-D	TOT	AST	PF-DQ	STL	TO	BLK	PTS	AVG
'18	29/24	652	120-278	.432	42-51	.824	28-41	69	60	73-1	39	38	10	327	11.3
'19	33/33	804	123-296	.416	43-53	.811	24-69	93	64	73-0	48	34	18	340	10.3
TOTALS	62/57	1456	243-574	.423	85-104	.817	52-110	162	124	146-1	87	72	28	667	10.8
PLAYOFFS															
'18	9/9	251	47-98	.480	29-33	.879	14-19	33	17	24-0	10	8	1	137	15.2
'19	9/9	179	22-59	.373	13-14	.929	8-16	24	21	22-0	8	11	0	66	7.3
TOTALS	18/18	429	69-157	.439	42-47	.894	22-35	57	38	46-0	18	19	1	203	11.3

 $Three-point field-goals: '18, 45-126\ (.357); '19, 45-126\ (.357); Totals, 96-269\ (.357); Playoffs: '18, 14-33\ (.424); '19, 9-27\ (.333); Totals, 23-60\ (.383); Totals, 23-60\ (.3$ 

#### BAUER-BILODEAU CASS

#### BEARD, ALANA

Duke '04					11/WEIG		-			May 14	,			IUMBE	R: 20
Acquired	: First r	ound (	2nd over	all) by t	he Wash	nington	Mystic	s in th	ie 200	)4 WNE	3A draf	t on Ap	orii 17,	2004.	
YEAR	G/GS	MIN	FG/FGA	PCT	FT/FTA	PCT	O/D	TOT	AST	PF-DQ	STL	TO	BLK	PTS	AVG
'04	34/34	1025	159/380	.418	107/149	.718	28-115	143	91	98-0	69	80	34	446	13.1
'05	30/30	1015	155/408	.380	80/105	.762	25-105	130	90	87-0	45	63	9	422	14.1
'06	32/32	994	232/469	.495	113/149	.758	23-126	149	98	92-2	59	90	25	614	19.2
'07	33/33	1169	224/539	.416	127/150	.847	25-114	139	99	105-0	64	94	24	622	18.8
'08	33/33	1092	187/474	.395	107/146	.733	4-114	119	117	111-1	55	106	19	532	16.1
09	31/30	985	188/438	.429	84/114	.737	19/104	123	68	97-2	72	100	18	492	15.9
TOTALS	193/192	6287	1145/2708	.423	618/813	.760	124/678	802	563	590/5	364	533	129	3128	16.2
PLAYOFFS															
'04	3/3	102	18/41	.439	13/13	1.000	2-13	15	9	8-0	6	10	8	50	16.7
'06	2/2	64	10/36	.278	9/10	.900	2-8	11	2	6-0	6	4	2	30	15.0
09	2/2	54	8/26	.308	2/3	.667	1-3	4	5	6-0	2	0	0	19	9.5
TOTALS	7/7	220	36/103	.349	24/26	.923	5/24	29	16	20-0	14	14	10	99	14.14

Three Point Field Goals: '04, 21-56 (.375); '05, 32-101 (.317); '06, 370102 (.363); '07, 47/146 (.322), '08, 51-155 (.354); '09, 31-107 (.299) Totals: 220-656 (.335); Playoffs: '04, 1-4 (.250); '06, 1-5 (.200); '09, 1-8 (.125)

#### BLUE, NIKKI

UCLA '06 Acquired		nd rour			-8/WEIG ) by the \		-			March WNB/	- ,				19/32
YEAR	G/GS	MIN	FG/FGA	PCT	FT/FTA	PCT	O-D	TOT	AST	PF-DQ	STL	TO	BLK	PTS	AVG
'06	24/0	181	14/54	.259	25/31	.806	7-13	20	36	36-0	18	18	0	54	2.3
'07	30/1	420	35/108	.324	31/37	.838	13-50	63	48	55-0	22	37	5	107	3.6
'08	26/22	537	33/102	.324	14/32	.483	19-25	41	73	59-0	19	42	2	99	3.8
09	16/0	91	7/24	.292	7/10	.700	2-8	10	12	12-0	7	13	0	24	1.5
TOTALS	96/23	1230	89/288	.309	82/103	.796	37-97	134	169	162-0	66	110	7	284	3.0
PLAYOFFS															
'06	1/0	3	0/1	.000	0/0	.000	0-1	1	0	0-0	1	0	0	0	0.0

 $Three-point field-goals: '06, \, 1\text{-}12 \,\, (.083); \, '07, \, 6\text{-}27 \,\, (.222)$ 

#### **BOBBITT, SHANNON**

Tennes	see '08		HEI	GHT: 5	-2/WEIG	HT: 13	0	В	ORN:	Dec. 6	, 1985	;	NUN	MBER:	: 19/32
Acquire	d: Signe	d as a	free age	ent with	the Was	shingto	n Mysti	cs on	June	13, 201	2 (My	stics O	nly)		
YEAR	G/GS	MIN	FG/FGA	PCT	FT/FTA	PCT	O-D	TOT	AST	PF-DQ	STL	TO	BLK	PTS	AVG
'12	28/5	418	29/88	.330	11/18	.611	11/22	33	72	38/1	14	35	2	78	2.8
Totals	118/28	1762	131/415	.316	61/83	.735	50/121	172	262	145/1	84	163	4	377	3.2
Three Poir	nt Field Goa	ls: '12, 9	-40 (.225)												



#### BROWN, KIESHA

Georgia '01 HEIGHT: 5-10/WEIGHT: 134 BORN: January 13, 1979 NUMBER: 14

Acquired: Assigned to the Mystics on April 25, 2002. Departed: Released prior to the 2005 season.

Acquired: May 1, 2009.

YEAR	G/GS	MIN	FG/FGA	PCT	FT/FTA	PCT	O-D	TOT	AST	PF-DQ	STL	TO	BLK	PTS	AVG
'02	18/0	108	12/35	.343	3/3	1.000	4-8	12	6	10-0	5	5	0	28	1.6
'03	27/0	269	24/72	.333	2/3	.667	6-26	32	28	23-0	0	13	22	60	2.2
'04	26/0	371	35/88	.398	21/24	.875	9-41	50	42	21-0	13	33	2	104	4.0
TOTALS	71/0	748	71/195	.358	26/30	.847	19-75	94	76	54-0	18	51	24	192	2.6
PLAYOFFS	;														
'02	2/0	15	3/6	.500	0/0		0-0	1	1	3-0	2	0	0	6	3.0
'04	2/0	3	1/1	1.000	0/0		0-0	0	0	0-0	0	0	0	3	1.5
TOTALS	4/0	18	4/7	0.571	0/0		0-0	1	1	3-0	2	0	0	9	2.25

Three-point field-goals: '02, 1-11 (.091); '03 10-33 (.303); '04, 13-28 (.464); Totals: 24-72 (.286); Playoffs: 1-3 (.333)

#### **BROWN, LA'SHAWN**

Louisiana Tech '95 HEIGHT: 6-4/WEIGHT: 180 BORN: December 1, 1972 NUMBER: 35 Acquired: Selected by the Washington Mystics from the 1998 Open Tryouts.

Departed: Waived prior to the start of the 1999 season.

YEAR	G/GS	MIN	FG/FGA	PCT	FT/FTA	PCT	O-D	TOT	AST	PF-DQ	STL	TO	BLK	PTS	AVG
'98	22/2	272	13/37	.351	17/33	.515	17-36	53	8	62-1	10	24	20	43	2.0

Three-point field-goals: '98, 0-0 (.000)

#### **BULLETT, VICKY**

Maryland '89 HEIGHT: 6-3/WEIGHT: 186 BORN: October 4, 1967 NUMBER: 40 Acquired: Assigned to the Charlotte Sting on January 22, 1997. Traded on January 19, 2000, to the Washington Mystics for Shalonda Enis and the Mystics' third round draft pick (34th overall) during the 2000 WNBA Draft.

Departed: Retired in 2003.

YEAR	G/GS	MIN	FG/FGA	PCT	FT/FTA	PCT	O-D	TOT	AST	PF-DQ	STL	TO	BLK	PTS	AVG
00	32/32	1094	143/294	.486	45/63	.714	61-122	183	42	88-0	64	58	47	342	10.7
'01	32/32	1073	112/286	.392	35/48	.729	65-166	231	41	86-0	53	53	58	278	8.7
'02	32/32	953	109/236	.462	34/41	.829	46-140	186	53	84-0	54	56	37	271	8.5
TOTALS	96/96	3120	363/816	.445	114/152	.750	172-168	340	136	258-0	171	167	142	891	9.3
PLAYOFFS															
'00	2/2	69	.500	.500	6/6	1.000	2-7	9	3	5-0	5	2	5	30	15.0
'02	5/5	110	11/27	.407	2/2	1.000	5-10	15	4	11-0	8	6	5	25	5.0
TOTALS	7/7	179	21/47	.446	8/8	1.000	7-17	24	7	16-0	13	8	10	55	7.85

Three-point field-goals: '00, 11-34 (.324); '01, 19-64 (.297); '02, 19-48 (.396); Totals: 49-146 (.356); Playoffs: '00, 4-7 (.571), '02, 1-7 (.143), Totals: 5-14 (.357)

#### BURGE, HEIDI

Virginia '93 HEIGHT: 6-5/WEIGHT: 180 BORN: November 12, 1971 NUMBER: 34 Acquired: Joined the Los Angeles Sparks in 1997, selected second overall by the Washington Mystics in the 1998 Expansion Draft.

Departed: Waived on June 8, 1999.

YEAR	G/GS	MIN	FG/FGA	PCT	FT/FTA	PCT	O-D	TOT	AST	PF-DQ	STL	TO	BLK	PTS	AVG
'98	30/15	501	81/159	.509	37/62	.597	31-69	100	26	93-2	16	73	15	201	6.7

Three-point field-goals: '98, 2-7 (.286)

#### **BURGESS, ANNIE**

Australia HEIGHT: 5-7/WEIGHT: 138 BORN: March 10, 1969 NUMBER: 35 Acquired: Acquired in a trade from the Minnesota Lynx on April 17, 2001, in exchange for a second round (28th overall) pick in the 2001 WNBA Draft.

Departed: Released prior to the 2004 season.

G/GS	MIN	FG/FGA	PCT	FT/FTA	PCT	O-D	TOT	AST	PF-DQ	STL	TO	BLK	PTS	AVG
31/27	731	47/141	.333	16/27	.593	27-49	76	88	45-0	26	60	2	124	4.0
26/26	632	12/33	.364	35/45	.778	16-46	62	93	39-0	34	41	4	125	4.8
34/33	841	50/134	.373	15/25	.600	24-55	79	223	47-0	27	52	1	131	3.9
91/86	2204	59/174	.339	51/72	.708	43-95	138	181	84-0	60	101	6	249	4.4
5/5	160	11/29	.379	6/9	.667	7-8	15	27	4-0	2	10	0	30	6.0
	31/27 26/26 34/33 91/86	31/27 731 26/26 632 34/33 841 91/86 2204	31/27         731         47/141           26/26         632         12/33           34/33         841         50/134           91/86         2204         59/174	31/27         731         47/141         .333           26/26         632         12/33         .364           34/33         841         50/134         .373           91/86         2204         59/174         .339	31/27         731         47/141         .333         16/27           26/26         632         12/33         .364         .35/45           34/33         841         50/134         .373         15/25           91/86         2204         59/174         .339         51/72	31/27         731         47/141         .333         16/27         .593           26/26         632         12/33         .364         35/45         .778           34/33         841         50/134         .373         15/25         .600           91/86         2204         59/174         .339         51/72         .708	31/27         731         47/141         .333         16/27         .593         27-49           26/26         632         12/33         .364         35/45         .778         16-46           34/33         841         50/134         .373         15/25         .600         24-55           91/86         2204         59/174         .339         51/72         .708         43-95	31/27         731         47/141         .333         16/27         .593         27-49         76           26/26         632         12/33         .364         35/45         .778         16-46         62           34/33         841         50/134         .373         15/25         .600         24-55         79           91/86         2204         59/174         .339         51/72         .708         43-95         138	31/27         731         47/141         .333         16/27         .593         27-49         76         88           26/26         632         12/33         .364         35/45         .778         16-46         62         93           34/33         841         50/134         .373         15/25         .600         24-55         79         223           91/86         2204         59/174         .339         51/72         .708         43-95         138         181	31/27         731         47/141         .333         16/27         .593         27-49         76         88         45-0           26/26         632         12/33         .364         35/45         .778         16-46         62         93         39-0           34/33         841         50/134         .373         15/25         .600         24-55         79         223         47-0           91/86         2204         59/174         .339         51/72         .708         43-95         138         181         84-0	31/27         731         47/141         .333         16/27         .593         27-49         76         88         45-0         26           26/26         632         12/33         .364         35/45         .778         16-46         62         93         39-0         34           34/33         841         50/134         .373         15/25         .600         24-55         79         223         47-0         27           91/86         2204         59/174         .339         51/72         .708         43-95         138         181         84-0         60	31/27         731         47/141         .333         16/27         .593         27-49         76         88         45-0         26         60           26/26         632         12/33         .364         35/45         .778         16-46         62         93         39-0         34         41           34/33         841         50/134         .373         15/25         .600         24-55         79         223         47-0         27         52           91/86         2204         59/174         .339         51/72         .708         43-95         138         181         84-0         60         101	31/27         731         47/141         .333         16/27         .593         27-49         76         88         45-0         26         60         2           26/26         632         12/33         .364         35/45         .778         16-46         62         93         39-0         34         41         4           34/33         841         50/134         .373         15/25         .600         24-55         79         223         47-0         27         52         1           91/86         2204         59/174         .339         51/72         .708         43-95         138         181         84-0         60         101         6	31/27         731         47/141         .333         16/27         .593         27-49         76         88         45-0         26         60         2         124           26/26         632         12/33         .364         35/45         .778         16-46         62         93         39-0         34         41         4         125           34/33         841         50/134         .373         15/25         .600         24-55         79         223         47-0         27         52         1         131           91/86         2204         59/174         .339         51/72         .708         43-95         138         181         84-0         60         101         6         249

Three-point field-goals: '01, 14-47(.298); '02, 39-101 (.386); '03, 16-58 (.276); Totals: 69-206 (.334); Playoffs: 2-8 (.250)

WASHINGTON MYSTICS



## ALL-TIME **Roster**

#### BYEARS, LATASHA

DePaul '96 HEIGHT: 5-11/WEIGHT: 206 BORN: August 12, 1973 NUMBER: 00

Acquired: Signed as a free agent on February 21, 2006. Departed: Released prior to the 2007 season.

G/GS MIN FG/FGA PCT FT/FTA PCT O-D TOT AST PF-DQ STL BLK PTS TO AVG 26/0 330 48/107 .449 16/20 .800 37-50 87 10 58-0 12 35 112 4.3

#### CAMPBELL, MICHELLE

USC '97 HEIGHT: 6-5/WEIGHT: 172 BORN: February 20, 1974 NUMBER: 7

Acquired: Signed as a free agent on May 2, 2000. Departed: Waived prior to start of 2001 WNBA season.

G/GS MIN FG/FGA PCT FT/FTA PCT O-D TOT AST PF-DQ STL TO 5/0 22 2/5 0.4 2/2 1 0-2 2 '00 1 2-0 1.2

Three-point field-goals: '00, 0-0 (.000)

#### CANTY, DOMINIQUE

Alabama '99 HEIGHT 5-9/WEIGHT 166 BORN: March 2, 1977 NUMBER: 3 Acquired: Signed as a free agent on February 22, 2012

Departed: Waived on June 13, 2012

 
 G/GS
 MIN
 FG/FGA
 PCT
 FT/FTA
 PCT
 O-D
 TOT

 6/5
 72
 6/23
 .261
 5/10
 .500
 3/5
 8

 380/267
 9101
 926/2409
 .384
 910/1307
 .696
 354/612
 966

 FT/FTA
 PCT
 O-D
 TOT
 AST
 PF-DQ
 STL

 5/10
 .500
 3/5
 8
 6
 10/0
 2
 BLK PTS 0 17 2.8 1051 831/0 358

Three Point Field Goals: '12, 0-3 (.000); Career: 17-96 (.177)

#### CARTER, DEBORAH

Georgia '94 HEIGHT: 6-0/WEIGHT: 185 BORN: January 2, 1972 NUMBER: 9 Acquired: Selected by the Washington Mystics (6th) in the 1998 Expansion Draft.

Departed: Waived by the Mystics prior to the start of the 1999 season.

YEAR G/GS MIN FG/FGA PCT FT/FTA PCT O-D TOT AST PF-DQ STL TO BLK PTS 29/6 434 39/144 .271 21/26 .808 20-45 65 23 57-0 16 111 3.8 40

Three-point field-goals: '98, 12-49 (.245)

#### CASTRO-MARQUES, IZIANE

HEIGHT 6-0/WEIGHT 140 BORN: March 13, 1982 NUMBER: 8

Acquired: Signed as a free agent on August 26, 2012

YEAR G/GS MIN FG/FGA PCT FT/FTA PCT O-D TOT AST PF-DQ STL AVG 11/0 132 14/53 .264 5/7 .714 4/8 12 8 8/0 3 3.1 464/639 .726 Totals 278/194 6239 985/2451 .402 134/429 563 480 467/0 196 497 2694 9.7

Three Point Field Goals: '12, 1-6 (.167); Career: 260-815 (.319)

Three Point Field Goals: '12, 0-3 (.000); Career: 17-96 (.177)

#### CHACONAS, KERI

HEIGHT: 5-9/WEIGHT: 151 BORN: December 21, 1974 George Mason '96 NUMBER: 12 Acquired: Signed by the WNBA and assigned to the Washington Mystics on May 8, 1998.

Departed: Waived on May 6, 1999.

G/GS MIN FG/FGA PCT FT/FTA PCT O-D TOT AST PF-DQ STL TO BLK PTS 30/1 397 44/148 .297 26/33 .788 7-17 24 38 52-2 13 49 '98 0 144 4.8

Three-point field-goals: 30-105 (.286)

#### CHEEK, JOY

HEIGHT 6-1/WEIGHT 201 BORN: June 25, 1988 NUMBER: 31

Acquired: Signed as a free agent on June 24, 2011

Departed: Waived on July 7, 2011

YEAR G/GS MIN FG/FGA PCT FT/FTA PCT O-D TOT AST PF-DQ STL TO 1/4 .250 1/1 1.000 0/3 3

Three Point Field Goals: '11, 0/1 (.000)



#### CHONES, KAAYLA

NC State '04 HEIGHT: 6-3/WEIGHT: 180 BORN: January 1, 1981 NUMBER: 50 Acquired: Second round (15th overall) by the Washington Mystics in the 2004 WNBA draft on April 17, 2004. Departed: Released prior to the 2006 season.

YEAR	G/GS	MIN	FG/FGA	PCT	FT/FTA	PCT	O-D	TOT	AST	PF-DQ	STL	TO	BLK	PTS	AVG
'04	13/1	115	11/27	.407	0/0		8-9	17	4	13-0	1	11	4	28	2.2
'05	12/0	61	6/14	.429	0/0		2-4	6	1	9-0	1	4		14	1.2
TOTALS	25/1	176	17/41	.417	0/0		10-13	23	5	22-0	2	15	4	42	1.7
PLAYOFFS															
'04	2/0	4	0/0		0/0		0-0	0	0	1-0	0	0	0	0	0.0

Three-point field-goals: '04, 0-0 (.000)

#### CLOUD, NATASHA

St. Joseph's (PA) '15 HEIGHT: 6-0/WEIGHT: 160 BORN: February 22, 1992 NUMBER: 15, 9 Acquired: Drafted No. 15 overall by the Washington Mystics in the 2015 WNBA Draft

YEAR	G/GS	MIN	FG/FGA	PCT	FT/FTA	PCT	O-D	TOT	AST	PF-DQ	STL	TO	BLK	PTS	AVG
'15	34/32	657	41-127	.323	32-47	.681	10-84	94	115	58-0	29	49	3	123	3.6
16	31/28	753	56-161	.348	43-57	.754	5-89	94	118	65-0	24	43	3	178	5.7
'17	24/0	448	37-118	.314	20-27	.741	7-52	59	69	39-0	17	23	3	106	4.4
18	27/22	716	89-204	.436	21-27	.778	6-80	86	125	54-1	21	45	4	231	8.6
'19	34/34	1093	110-279	.394	41-60	.683	6-78	84	190	69-0	35	65	7	306	9.0
TOTALS	150/106	3666	333-889	.375	157-218	.720	34-383	417	617	285-1	126	225	20	944	6.3
PLAYOFFS															
'15	3/2	42	3-7	.429	0-0		0-3	3	4	5-0	3	5	0	7	2.3
'17	5/0	87	9-27	.333	3-4	.750	4-8	12	11	6-0	3	9	1	24	4.8
·18	9/9	231	26-65	.400	10-13	.769	1-30	31	37	16-0	7	17	1	74	8.2
·19	9/9	308	42-95	.442	17-20	.850	5-26	31	56	15-0	10	12	2	118	13.1
TOTALS	26/20	668	80-194	.412	30-37	.811	10-67	77	108	42-0	23	43	4	223	8.6

Three Point Field Goals: '15, 9-38 (.237); '16, 23-68 (.338); '17, 12-51 (.235); '18, 32-83 (.386); '19, 45-138 (.326); Total, 121-378 (.320); Playoffs: '15, 1-3 (.333); '17, 3-9 (.333); '18, 12-29 (.414); '19, 17-45 (.378); Total, 33-86 (.384)

#### COLEMAN, MARISSA

Maryland '09 HEIGHT: 6-0/WEIGHT: 170 BORN: January 4, 1987 NUMBER: 4 Acquired: Selected in the first round (second overall) of the 2009 WNBA draft

Departed: Traded to the Los Angeles Sparks in exchange for Noelle Quinn on February 1. 2012

YEAR	G/GS	MIN	FG/FGA	PCT	FT/FTA	PCT	O-D	TOT	AST	PF-DQ	STL	TO	BLK	PTS	AVG
09	28/0	525	54/159	.340	34/45	.756	22/54	76	22	44/0	20	34	9	171	6.1
'10	34/1	663	75/189	.397	31/41	.756	25/87	112	50	67-0	29	42	12	222	6.5
'11	34/28	918	107/278	.385	25/37	.676	46/118	164	47	80	24	54	14	292	8.6
TOTALS	96/29	2106	236/627	.376	90/123	.731	93/259	352	72	111	49	76	21	393	6.3
PLAYOFFS															
09	2/0	53	6/19	.316	5/5	1.000	3/7	10	3	3/0	4	7	4	21	10.5
'10	2/0	50	8/20	.400	8/10	.800	2-6	8	2	6-0	2	1	0	27	13.5
TOTALS	4/0	104	14/39	.359	13/15	.867	5/13	18	5	111-0	49	76	21	393	6.3

Three Point Field Goals: '09, 29/80 (.363); '10, 41/102 (.402); '11, 53-144 (.368); Playoffs, '09, 4-8 (.500); '10, 3-10 (.300)

#### COPPER, KAHLEAH

Rutgers '16 HEIGHT: 6-1/WEIGHT 155 BORN: August 28, 1994 NUMBER: 2 Acquired: Selected in the first round (7th overall) in the 2016 WNBA Draft

Departed: Traded to Chicago with Stefanie Dolson and a 2017 first round pick for Elena Delle Donne

YEAR	G/GS	MIN	FG/FGA	PCT	FT/FTA	PCT	O-D	TOT	AST	PF-DQ	STL	ТО	BLK	PTS	AVG
'16	30-3	487	65-156	.417	43-63	.683	13-79	92	23	54-0	15	33	2	187	6.2

Three Point Field Goals: '16, 14-30 (.467)

#### CUNNINGHAM, BETH

Notre Dame '97 HEIGHT: 6-0/WEIGHT: 153 BORN: June 5, 1975 NUMBER: 21 Acquired: Signed as a free agent on May 2, 2000.
Departed: Waived prior to start of 2001 WNBA season.

YEAR G/GS MIN FG/FGA PCT FT/FTA PCT O-D TOT AST PF-DQ STL BLK PTS '00 16/19 .842 21/0 198 17/68 .250 4/17 21 12 23-0 12 0 2.8 **PLAYOFFS** 13 3/6 0/0 0-0 0 3.5 2/0 .500 0 0-0

Three-point field-goals: '00, 9-37 (.243), Playoffs: 1-4 (.250)

WASHINGTON MYSTICS



## ALL-TIME ROSTER

#### **CURRIE, MONIQUE**

Duke '06 HEIGHT: 6-0/WEIGHT: 177 BORN: February 25, 1981 NUMBER: 25

Acquired: Acquired in trade with Chasity Melvin on May 24, 2007.

Signed as a free agent on February 1, 2018. Departed: Became free agent following 2014 season

Retired following the 2018 season

YEAR	G/GS	MIN	FG/FGA	PCT	FT/FTA	PCT	O-D	TOT	AST	PF-DQ	STL	TO	BLK	PTS	AVG
'07	31/22	771	98/214	.458	117/148	.791	42/79	121	54	92/1	23	47	7	325	10.5
'08	34/34	972	135/337	.401	109/132	.826	32/109	141	86	121/0	30	87	12	403	11.9
09	34/34	728	78/217	.359	102/127	.803	38/108	146	61	83/0	29	57	14	278	8.2
10	34/34	891	146/335	.436	150/171	.877	43/120	163	55	120/0	49	89	14	479	14.1
'11	4/1	77	15/35	.429	16/16	1.000	7/10	17	4	11/0	7	10	0	47	11.7
'12	34/28	820	129/319	.404	127/164	.774	28/94	122	59	85/0	35	59	7	407	12.0
'13	34/34	881	121/302	.401	92/113	.814	33/136	169	51	100/0	39	62	8	356	10.5
14	34/28	804	103/262	.393	111/140	.793	29/128	157	52	90/1	36	49	5	336	9.9
'18	32/9	508	68/172	.395	59/71	.831	18/78	96	27	72/1	12	37	6	212	6.6
TOTALS	271/224	6452	893/2193	.407	883/1082	.816	270/862	1132	449	774/30	260	497	73	2543	9.4
PLAYOFFS															
'09	2/2	37	2/15	.133	6/7	.857	8/7	15	1	8/0	4	3	1	10	5.0
'10	2/2	56	3/18	.167	13/17	.765	7/11	18	2	7/0	2	3	0	20	10.0
'13	3/3	77	9/27	.333	13/18	.722	2/3	5	8	11/0	0	3	0	35	11.7
'14	2/2	44	6/14	.429	3/5	.600	0/10	10	0	5/0	1	1	2	15	7.5
'18	5/0	29	1/8	.125	2/4	.500	0/5	5	2	3/0	1	2	0	4	0.8
TOTALS	14/9	243	21/82	.256	37/51	.725	17/36	53	13	34/0	8	12	3	84	6.0

Three Point Field Goals: '07, 12-30 (.400); '08, 24-64 (.375); '09, 20/52 (.385); '10, 37-83 (.446); '11, 1-8 (.125); '12, 22-80 (.275); '13, 22-64 (.343) '14 19-83 (.229); '18, 17-58 (.293); Totals, 173-505 (.343); Playoffs: '09, 0-3 (.000); '10, 1-5 (.200); '13, 4-10 (.400), '14, 0-3 (.000); '18, 0-2 (.000); Totals, 5-23 (.217)

#### DALES-SCHUMAN, STACEY

Oklahoma '02 HEIGHT: 6-0/WEIGHT: 155 BORN: September 6, 1979 NUMBER: 21 Acquired: First round (3rd overall) by the Washington Mystics in the 2002 WNBA Draft on April 19, 2002. Departed: Retired following the 2004 season.

YEAR	G/GS	MIN	FG/FGA	PCT	FT/FTA	PCT	O-D	TOT	AST	PF-DQ	STL	TO	BLK	PTS	AVG
'02	31/28	805	93/230	.404	74/100	.740	26-55	81	84	79-1	16	68	4	303	9.8
'03	24/31	998	122/298	.409	39/55	.709	44-57	101	114	97-0	29	72	12	340	10.0
'04	31/26	782	87/228	.382	40/55	.336	17-47	64	78	61-0	20	37	3	254	8.2
TOTALS	96/85	2585	302/756	.398	153/210	.725	87-159	246	276	237-0	65	177	19	897	9.3
PLAYOFFS															
'02	5/5	98	13/30	.433	4/4	1.000	5-3	8	16	8-0	2	5	0	38	7.6
'04	3/3	87	8/20	.400	10/15	.667	6-9	15	5	8-0	2	8	0	27	9.0
TOTALS	8/8	185	21/50	.333	14/19	.737	11-12	23	21	16-0	4	13	0	65	8.1
TOTALS	8/8	185	21/50	.333	14/19	.737	11-12	23	21	16-0	4	13	0	65	

Three-point field-goals: '02, 43-109 (.394); '03, 57-160 (.356); '04, 40-119 (.336) Totals: 140-388 (.362); Playoffs: 9-27 (.333)

### DELLE DONNE, ELENA

Delaware '13 HEIGHT: 6-5/WEIGHT: 170 BORN: September 5, 1989 NUMBER: 11 Acquired: Acquired from Chicago Sky in exchange for Kahleah Copper, Stefanie Dolson and Washington's 2017 1st-round draft pick (2nd overall)

25/25	758	159-322												
0.100		109-322	.494	142-149	.953	39-130	169	41	49-0	21	38	36	493	19.7
9/29	934	220-451	.488	110-124	.887	43-167	210	67	49-0	26	26	40	599	20.7
1/31	901	220-427	.515	114-117	.974	48-208	256	68	32-0	18	30	40	606	19.5
5/85	2593	599-1200	.499	366-390	.938	130-505	635	176	130-0	65	94	116	1698	20.0
i/5	174	35-78	.449	22-23	.957	20-20	40	10	10-0	0	8	4	100	20.0
3/8	276	58-128	.453	32-32	1.000	20-56	76	23	15-0	5	14	7	157	19.6
/9	272	58-115	.504	23-26	.885	11-48	59	18	12-0	8	7	14	152	16.9
2/22	722	151-321	.470	77-81	.951	51-124	175	51	37-0	13	29	25	409	18.6
	1/31 5/85 /5 /8 /9 2/22	1/31 901 55/85 2593 1/5 174 1/8 276 1/9 272 2/22 722	1/31 901 220-427 5/85 2593 599-1200 1/5 174 35-78 1/8 276 58-128 1/9 272 58-115 2/22 722 151-321	1/31 901 220-427 .515 5/85 2593 599-1200 .499 1/5 174 35-78 .449 1/8 276 58-128 .453 1/9 272 58-115 .504 2/22 722 151-321 .470	1/31         901         220-427         .515         114-117           5/85         2593         599-1200         .499         366-390           /5         174         35-78         .449         22-23           /8         276         58-128         .453         32-32           /9         272         58-115         .504         23-26           2/22         722         151-321         .470         77-81	1/31         901         220-427         .515         114-117         .974           5/85         2593         599-1200         .499         366-390         .938           /5         174         35-78         .449         22-23         .957           /8         276         58-128         .453         32-32         1.000           /9         272         58-115         .504         23-26         .885           2/22         722         151-321         .470         77-81         .951	1/31         901         220-427         .515         114-117         .974         48-208           5/85         2593         599-1200         .499         366-390         .938         130-505           /5         174         35-78         .449         22-23         .957         20-20           /8         276         58-128         .453         32-32         1.000         20-56           /9         272         58-115         .504         23-26         .885         11-48           2/22         722         151-321         .470         77-81         .951         51-124	1/31         901         220-427         .515         114-117         .974         48-208         256           5/85         2593         599-1200         .499         366-390         .938         130-505         635           /5         174         35-78         .449         22-23         .957         20-20         40           /8         276         58-128         453         32-32         1.000         20-56         76           /9         272         58-115         .504         23-26         .885         11-48         59           2/22         722         151-321         .470         77-81         .951         51-124         175	1/31         901         220-427         .515         114-117         .974         48-208         256         68           5/85         2593         599-1200         .499         366-390         .938         130-505         635         176           /5         174         35-78         .449         22-23         .957         20-20         40         10           1/8         276         58-128         .453         32-32         1.000         20-56         76         23           1/9         272         58-115         .504         23-26         .885         11-48         59         18           2/22         722         151-321         .470         77-81         .951         51-124         175         51	1/31         901         220-427         .515         114-117         .974         48-208         256         68         32-0           5/85         2593         599-1200         .499         366-390         .938         130-505         635         176         130-0           /5         174         35-78         .449         22-23         .957         20-20         40         10         10-0           /8         276         58-128         .453         32-32         1,000         20-56         76         23         15-0           /9         272         58-115         .504         23-26         .885         11-48         59         18         12-0           2/22         722         151-321         .470         77-81         .951         51-124         175         51         37-0	1/31     901     220-427     .515     114-117     .974     48-208     256     68     32-0     18       5/85     2593     599-1200     .499     366-390     .938     130-505     635     176     130-0     65       /5     174     35-78     .449     22-23     .957     20-20     40     10     10-0     0       /8     276     58-128     .453     32-32     1.000     20-56     76     23     15-0     5       /9     272     58-115     .504     23-26     .885     11-48     59     18     12-0     8       2/22     722     151-321     .470     77-81     .951     51-124     175     51     37-0     13	1/31         901         220-427         .515         114-117         .974         48-208         256         68         32-0         18         30           5/85         2593         599-1200         .499         366-390         .938         130-505         635         176         130-0         65         94           /5         174         35-78         .449         22-23         .957         20-20         40         10         10-0         0         8           /8         276         58-128         453         32-32         1.000         20-56         76         23         15-0         5         14           /9         272         58-115         .504         23-26         .885         11-48         59         18         12-0         8         7           2/22         722         151-321         .470         77-81         .951         51-124         175         51         37-0         13         29	1/31         901         220-427         .515         114-117         .974         48-208         256         68         32-0         18         30         40           5/85         2593         599-1200         .499         366-390         .938         130-505         635         176         130-0         65         94         116           /5         174         35-78         .449         22-23         .957         20-20         40         10         10-0         0         8         4           /8         276         58-128         .453         32-32         1.000         20-56         76         23         15-0         5         14         7           /9         272         58-115         .504         23-26         .885         11-48         59         18         12-0         8         7         14	1/31     901     220-427     .515     114-117     .974     48-208     256     68     32-0     18     30     40     606       5/85     2593     599-1200     .499     366-390     .938     130-505     635     176     130-0     65     94     116     1698       /5     174     35-78     .449     22-23     .957     20-20     40     10     10-0     0     8     4     100       /8     276     58-128     .453     32-32     1.000     20-56     76     23     15-0     5     14     7     157       /9     272     58-115     .504     23-26     .885     11-48     59     18     12-0     8     7     14     152       2/22     722     151-321     .470     77-81     .951     51-124     175     51     37-0     13     29     25     409

Three Point field-goal: '17, 33-85 (.388); '18, 49-121 (.405); '19, 52-121 (.430); Total, 134-327 (.410); Playoffs: '17, 8-18 (.444); '18, 9-26 (.346); '19, 13-33 (.394); Total, 30-77 (.390)

#### DIMITRAKOU, ZOI

Greece HEIGHT 6-2 BORN: May 25, 1987 NUMBER: 6
Acquired: Signed by the Washington Mystics on February 16, 2016
Departed: Released by the Washington Mystics on May 24, 2016

YI	EAR	G/GS	MIN	FG/FGA	PCT	FT/FTA	PCT	O-D	TOT	AST	PF-DQ	STL	TO	BLK	PTS	AVG
'1	6	2/0	11	1/3	.333	0/0		0/1	1	1	3/0	0	1	0	3	1.5
To	otals	2/0	11	1/3	.333	0/0		0/1	1	1	3/0	0	1	0	3	1.5

Three Point Field Goals: '16, 1-2 (.500)



#### DOLSON, STEPHANIE

Connecticut '14 HEIGHT: 6-5/WEIGHT: 214 BORN: January 8, 1992 NUMBER: 31 Acquired: Selected in the first round of the 2014 WNBA Draft by the Mystics (6th overall)2017 1st-round draft pick (2nd overall)

Departed: Traded to Chicago with Kahleah Copper and a 2017 first round pick for Elena Delle Donne

G/GS	MIN	FG/FGA	PCT	FT/FTA	PCT	O-D	TOT	AST	PF-DQ	STL	TO	BLK	PTS	AVG
34-1	627	87-177	.492	30-37	.811	31-118	149	42	91-0	12	58	37	204	6.0
34-33	841	148-299	.495	54-62	.871	49-143	192	53	98-1	16	63	36	360	10.6
34-31	765	119-247	.482	70-83	.843	48-111	159	38	88-0	13	39	32	317	9.3
102-65	2233	354-723	.490	154-182	.846	128-372	500	133	189-1	41	160	105	881	8.6
2-0	38	3-10	.300	4-4	1.000	1-2	3	1	7-0	0	5	2	10	5.0
3-3	66	12-25	.480	3-4	.750	3-13	16	3	7-0	1	1	4	27	9.0
5-3	104	15-35	.429	7-8	.875	4-15	19	4	14-0	1	6	6	37	7.4
	34-1 34-33 34-31 102-65 2-0 3-3	34-1 627 34-33 841 34-31 765 102-65 2233 2-0 38 3-3 66	34-1         627         87-177           34-33         841         148-299           34-31         765         119-247           102-65         2233         354-723           2-0         38         3-10           3-3         66         12-25	34-1         627         87-177         492           34-33         841         148-299         495           34-31         765         119-247         482           102-65         2233         354-723         .490           2-0         38         3-10         .300           3-3         66         12-25         .480	34-1         627         87-177         .492         30-37           34-33         841         148-299         .495         .54-62           34-31         765         119-247         .482         .70-83           102-65         2233         .354-723         .490         .154-182           2-0         38         .3-10         .300         .4-4           3-3         66         .12-25         .480         .3-4	34-1         627         87-177         .492         30-37         .811           34-33         841         148-299         .495         .54-62         .871           34-31         765         119-247         .482         70-83         .843           102-65         2233         354-723         .490         154-182         .846           2-0         38         3-10         .300         4-4         1.000           3-3         66         12-25         .480         3-4         .750	34-1         627         87-177         .492         30-37         .811         31-118           34-33         841         148-299         .495         54-62         .871         49-143           34-31         765         119-247         .482         70-83         .843         48-111           102-65         2233         354-723         .490         154-182         .846         128-372           2-0         38         3-10         .300         4-4         1.000         1-2           3-3         66         12-25         .480         3-4         .750         3-13	34-1         627         87-177         .492         30-37         .811         31-118         149           34-33         841         148-299         .495         54-62         .871         49-143         192           34-31         765         119-247         .482         .70-83         .843         .48-111         .159           102-65         2233         354-723         .490         .154-182         .846         .128-372         .500           2-0         38         3-10         .300         .4-4         .1,000         .1-2         .3           3-3         66         12-25         .480         .3-4         .750         .3-13         .16	34-1         627         87-177         .492         30-37         .811         31-118         149         42           34-33         841         148-299         .495         54-62         .871         49-143         192         53           34-31         765         119-247         .482         70-83         .843         48-111         .159         38           102-65         2233         354-723         .490         154-182         .846         128-372         500         133           2-0         38         3-10         .300         4-4         1.000         1-2         3         1           3-3         66         12-25         .480         3-4         .750         3-13         16         3	34-1         627         87-177         .492         30-37         .811         31-118         149         42         91-0           34-33         841         148-299         .495         54-62         .871         49-143         192         53         98-1           34-31         765         119-247         .482         70-83         .843         48-111         .159         .38         88-0           102-65         2233         354-723         .490         154-182         .846         128-372         .500         133         189-1           2-0         38         3-10         .300         4-4         1.000         1-2         3         1         7-0           3-3         66         12-25         .480         3-4         .750         3-13         16         3         7-0	34-1         627         87-177         .492         30-37         .811         31-118         149         42         91-0         12           34-33         841         148-299         .495         54-62         .871         49-143         192         53         98-1         16           34-31         765         119-247         .482         70-83         .843         48-111         159         .38         88-0         13           102-65         2233         354-723         .490         154-182         .846         128-372         500         133         189-1         41           2-0         38         3-10         .300         4-4         1.000         1-2         3         1         7-0         0           3-3         66         12-25         .480         3-4         .750         3-13         16         3         7-0         1	34-1         627         87-177         .492         30-37         .811         31-118         149         42         91-0         12         58           34-33         841         148-299         .495         54-62         .871         49-143         192         53         98-1         16         63           34-31         765         119-247         .482         70-83         .843         48-111         159         .38         88-0         13         .39           102-65         2233         354-723         .490         154-182         .846         128-372         500         133         189-1         41         160           2-0         38         3-10         .300         4-4         1.000         1-2         3         1         7-0         0         5           3-3         66         12-25         .480         3-4         .750         3-13         16         3         7-0         1         1	34-1         627         87-177         .492         30-37         .811         31-118         149         42         91-0         12         58         37           34-33         841         148-299         .495         54-62         .871         49-143         192         53         98-1         16         63         36           34-31         765         119-247         .482         70-83         .843         48-111         159         38         88-0         13         39         32           102-65         2233         354-723         .490         154-182         .846         128-372         500         133         189-1         41         160         105           2-0         38         3-10         .300         4-4         1.000         1-2         3         1         7-0         0         5         2           3-3         66         12-25         .480         3-4         .750         3-13         16         3         7-0         1         1         4	34-1         627         87-177         .492         30-37         .811         31-118         149         42         91-0         12         58         37         204           34-33         841         148-299         .495         54-62         .871         49-143         192         53         98-1         16         63         36         360           34-31         765         119-247         .482         70-83         .843         48-111         159         38         88-0         13         39         32         317           102-65         2233         354-723         .490         154-182         .846         128-372         500         133         189-1         41         160         105         881           2-0         38         3-10         .300         4-4         1.000         1-2         3         1         7-0         0         5         2         10           3-3         66         12-25         .480         3-4         .750         3-13         16         3         7-0         1         1         4         2

Three Point field-goal: '14, 0-3 (.000); '15, 10-21 (.476); '16, 9-30 (.300); Total, 19-54 (.352); Playoffs: '14, 0-0 (---); '15, 0-2 (.000); Total, 0-2 (.000)

#### DUNLAP, VICTORIA

Kentucky, '11 HEIGHT 6-1/ WEIGHT 170 BORN: Sept. 19, 1989 NUMBER: 34 Acquired: Selected in the first round of the 2011 WNBA Draft by the Mystics (11th overall) Departed: Traded to the Seattle Storm on February 14, 2012 G/GS MIN FG/FGA PCT FT/FTA PCT O-D TOT AST PF-DQ STL 28/5 391 14/59 .332 15/29 .517 22/53 75 123 39 24 TO

15/29 22/53 75 26 Three Point Field Goals: '11, 1-2 (.500)

#### **ENIS, SHALONDA**

HEIGHT: 6-1/WEIGHT: 185 Alabama '97 BORN: December 3, 1974 NUMBER: 3 Acquired: Selected by the Washington Mystics in the second round (13th overall) of the 1999 WNBA Draft. Departed: Traded to Charlotte for Vicky Bullett on January 19, 2000.

YEAR	G/GS	MIN	FG/FGA	PCT	FT/FTA	PCT	O-D	TOT	AST	PF-DQ	STL	TO	BLK	PTS	AVG
'99	29/26	844	83/228	.364	39/57	.684	53-104	157	47	82-0	23	60	4	216	7.4

Three Point Field Goals: '11, 1-2 (.500)

#### GARDIN, KERRI

Virginia Tech '08 HEIGHT: 6-1/WEIGHT: 168 BORN: May 19, 1984 NUMBER: 32 Acquired: Signed as a free agent during the 2011 season Departed: Expired contract

YEAR G/GS MIN FG/FGA PCT FT/FTA PCT O-D TOT AST PF-DQ STL TO BLK PTS AVG 28/5 391 14/59 .332 15/29 .517 22/53 75 123 39-0 24 26 43

Three Points Field Goals: '11, 0-8 (.000)

#### GARDNER, ANDREA

Howard '01 HEIGHT: 6-3/WEIGHT: 189 BORN: December 29, 1979 NUMBER: 52 Acquired: Signed as a free agent prior to the 2008 season. Departed: Waived prior to the 2009 season

YEAR G/GS MIN FG/FGA PCT FT/FTA PCT O-D TOT AST PF-DQ STL BLK PTS 22/0 178 22/58 .379 0/0 .000 13-24 23/27 50 '08 26-0 3 11 0 2.6

#### GORING, GILLIAN

HEIGHT: 6-7/WEIGHT: 220 BORN: June 17, 1983 NUMBER: 55 Acquired: Selected by the Washington Mystics in the third round (33rd overall) of the 2007 WNBA Draft. Departed: Released prior to the 2008 season.

G/GS MIN FG/FGA PCT FT/FTA PCT O-D
21/0 156 19/45 .422 16/21 .762 16-25 YEAR TOT AST PF-DQ STL TO BLK PTS '07 16-25 41 3 28-0 -5 54

#### GORTMAN, SHAUNZINSKI

South Carolina '02 HEIGHT: 5-10/WEIGHT: 158 BORN: December 7, 1979 NUMBER: 32 Acquired: Signed a 10-day contract on July 24, 2008.

YEAR	G/GS	MIN	FG/FGA PCT	FT/FTA	PCT	O-D	TOT	AST	PF-DQ	STL	TO	BLK	PTS	AVG
'04	4/0	24	0/0	0/0		0-4	4	2	0-0	0	2	1	0	.000
PLAYOFF	S													
'04	1/0	2	0/0	0/0		0-4	0	0	0-0	0	0	0	0	.000

Three Point field-goal: '04, 0-0 (.000)

WASHINGTON MYSTICS



# GRAHAM, MARGO

HEIGHT: 6-4/WEIGHT: 235 Houston '93 BORN: December 18, 1970 NUMBER: 32

Acquired: Signed by Mystics on July 31, 1998.

Departed: Waived on May 6, 1999.

YEAR	G/GS	MIN	FG/FGA	PCT	FT/FTA	PCT	O-D	TOT	AST	PF-DQ	STL	TO	BLK	PTS	AVG
'98	10/0	49	8/19	.421	3/6	.500	8-5	13	1	14-0	1	8	1	19	1.9

Three-point field-goals: '98, 0-0 (.000)

# **GREENE, KALANA**

Connecticut '10 HEIGHT: 5-10/WEIGHT: 170 BORN: July 13, 1987 NUMBER: 23 Acquired: Acquired from Connecticut Sun on May 14, 2014.

Departed: Waived 2015

YEAR	G/GS	MIN	FG/FGA	PCT	FT/FTA	PCT	O-D	TOT	AST	PF-DQ	STL	TO	BLK	PTS	AVG
'14	20/0	78	6/15	.400	3/4	.750	0/11	11	1	9/0	7	0	0	15	0.8
Totals	20/0	78	6/15	.400	3/4	.750	0/11	11	1	9/0	7	0	0	15	0.8
PLAYOFF	S														
'14	2/0	14	1/2	.500	1/2	0/1	1	0	1/0	0	0	0	4	2.0	
Totals	2/0	14	1/2	.500	1/2	0/1	1	0	1/0	0	0	0	4	2.0	0.8

Three Point Field Goals: '14, 0-2 (.000); Playoffs: '14, 1-1 (1.000)

#### HARDING, LINDSEY

HEIGHT: 5-8/WEIGHT: 139 Duke '06 BORN: June 12, 1984 NUMBER: 10 Acquired: Acquired by the Mystics via trade with the Minnesota Lynx for the first and second round picks in the 2009 WNBA draft

Departed: Traded to the Atlanta Dream on April 11, 2011

YEAR	G/GS	MIN	FG/FGA	PCT	FT/FTA	PCT	O-D	TOT	AST	PF-DQ	STL	TO	BLK	PTS	AVG
'09	34/34	1194	163/375	.435	89/119	.748	24/111	135	154	68/0	43	101	13	435	12.8
'10	34/34	1130	157/353	.445	82/107	.766	17/86	103	134	67/0	47	94	6	411	12.1
Totals	68/68	2324	320/728	.439	171/226	.756	41/197	138	288	135/0	90	195	19	846	12.4
PLAYOFF	S														
'09	2/2	81	10/26	.385	1/1	1.000	1-4	5	8	6/0	3	10	0	21	10.5
'10	2/2	67	7/32	.219	5/8	.625	1-4	5	6	7/0	4	6	0	21	10.5

.667

.293 Three Point Field Goals: '09, 20-62 (.323); '10, 15/52 (.288); Playoffs: '09, 0-3 (.000); '10, 2/5 (.400)

6/9

# HARTLEY, BRIA

CONNECTICUT '14 NUMBER: 8 HEIGHT 5-8/WEIGHT 145 BORN: September 30, 1992 Acquired: Acquired by the Mystics via trade with the Seattle Storm in the 2014 WNBA draft.

YEAR	G/GS	MIN	FG/FGA	PCT	FT/FTA	PCT	O-D	TOT	AST	PF-DQ	STL	TO	BLK	PTS	AVG
'14	34-29	921	116-305	.380	64-82	.780	19-53	72	105	60-0	24	85	2	329	9.7
'15	25-0	306	34-112	.304	26-34	.765	4-26	30	41	23-0	12	21	1	105	4.2
'16	24-5	406	50-133	.376	36-45	.800	9-38	47	54	44-0	10	35	0	157	6.5
Totals	83-34	1634	200-550	.364	126-161	.783	32-117	149	200	127-0	46	141	3	591	7.1

# **PLAYOFFS**

'14	2-2	41	3-9	.333	1-2	.500	2-4	6	9	8-0	2	1	0	7	3.5
'15	1-0	6	0-2	.000	1-2	.500	0-1	1	1	1-0	0	0	0	0	0.0
Totals	3-2	47	3-11	.273	2-4	.500	2-5	7	10	9-0	2	1	0	7	2.3

Three Point Field Goals: '14, 33-101 (.327); '15, 11-46 (.239); '16, 21-58 (.362); Total; 65-205 (.317); Playoffs: '14, 0-2 (.000); '15, 0-1 (.000); Total, 0-3



# HAWKINS, TIANNA

MARYLA					-3/ WEIG		1	В	ORN:	March	2, 199	91	1	NUMB	ER: 2
Acquired	l: Acqu	ired by	the Mys	tics on	April 14,	2014									
YEAR	G/GS	MIN	FG/FGA	PCT	FT/FTA	PCT	O-D	TOT	AST	PF-DQ	STL	то	BLK	PTS	AVG
'14	34/0	360	57-119	.479	23-32	.719	49-54	103	17	69-0	14	33	7	142	4.2
'16	24/0	252	42-85	.494	18-21	.857	24-35	59	10	52-0	5	23	4	113	4.7
'17	33/1	547	88-187	.471	41-43	.953	43-95	138	11	78-0	18	25	8	229	6.9
'18	32/4	532	81-183	.443	14-17	.824	36-77	113	24	79-0	16	36	12	201	6.3
'19	31/1	477	113-220	.514	37-40	.925	47-83	130	23	77-0	14	35	4	296	9.5
Totals	154/6	2168	381-794	.480	133-153	.869	199-344	543	85	355-0	67	152	35	981	6.4
PLAYOFFS															
'14	2/0	26	7-10	.700	1-1	1.000	3-3	6	1	8-0	0	0	0	16	8.0
'17	5/0	69	11-23	.478	2-2	1.000	5-5	10	2	16-0	0	1	1	26	5.2
'18	9/1	114	16-36	.444	13-15	.867	8-18	26	5	11-0	2	5	2	52	5.8
'19	9/0	86	15-22	.682	2-3	.667	5-16	21	5	16-0	2	8	0	38	4.2
Totals	25/1	295	49-91	.538	18-21	.857	21-42	63	13	51-0	4	14	3	132	5.3

Three Point Field Goals: '14, 5-17 (.294); '16, 11-22 (.500); '17, 12-46 (.261); '18, 25-70 (.357); '19, 33-91 (.363); Totals, 86-246 (.350) Playoffs: '14, 1-1 (1.000); '17, 2-7 (.286); '18, 7-21 (.333); '19, 6-10 (.600); Totals, 16-39 (.410)

#### HERRINGTON, ARMINTIE

	d: Signe	ed as fi	HEI0 ree agen tober 201	t Febru	-9/WEIG uary 2014		2	В	ORN:	April 3	, 1985		١	NUMBI	ER: 22
YEAR	G/GS	MIN	FG/FGA	PCT	FT/FTA	PCT	O-D	TOT	AST	PF-DQ	STL	TO	BLK	PTS	AVG
'15	25/3	260	18/43	.419	6/15	.400	16/30	46	27	28/0	13	15	1	42	1.7
Totals	25/3	260	18/43	.419	6/15	.400	16/30	46	27	28/0	13	15	1	42	1.7
PLAYOFFS	S														
'15	2/0	19	1/3	.333	2/6	.333	1/2	3	0	3/0	0	1	1	4	2.0

Three Point Field Goals: '15, 0-1(.000); Playoffs: 0-0 (---)

#### HIGHTOWER, ALLISON

Louisiana State '10 HEIGHT: 5-10/WEIGHT: 139 BORN: April 6, 1988 NUMBER: 23 Acquired: Signed a seven-day contract with the Washington Mystics on July 28, 2017 and a contract for the remainder of the season on August 4, 2017 Departed: Waived May 2018

YEAR	G/GS	MIN	FG/FGA	PCT	FT/FTA	PCT	O-D	TOT	AST	PF-DQ	STL	TO	BLK	PTS	AVG
'17	11/0	145	21-58	.362	7-8	.875	4-10	14	12	8-0	8	4	0	52	4.7
Totals	11/0	145	21-58	.362	7-8	.875	4-10	14	12	8-0	8	4	0	52	4.7
PLAYOFF	S														
'17	5/0	46	9-22	.409	0-0	_	3-4	7	2	2-0	2	2	0	19	3.8

Three Point Field Goals: '17, 3-15 (.200); Playoffs: '17, 1-5 (.200)

#### HILL, TAYLOR

OHIO STATE '13 HEIGHT 5-10/WEIGHT 145 BORN: Oct. 23, 1990 Number: 4 Acquired: Selected by the Washington Mystics as the fourth overall pick in the 2013 WNBA Draft. Departed: Traded to the Dallas Wings in exchange for Aerial Powers during the 2018 season

YEAR	G/GS	MIN	FG/FGA	PCT	FT/FTA	PCT	O-D	TOT	AST	PF-DQ	STL	TO	BLK	PTS	AVG
'13	34-7	593	63-192	.328	59-70	.843	8-50	58	51	30-0	23	38	3	220	6.5
14	5-0	39	1-13	.077	2-2	1.000	0-1	1	2	0-0	1	0	0	5	1.0
15	32-0	545	79-227	.348	45-62	.726	10-33	43	28	31-0	30	28	3	240	7.5
'16	32-32	937	139-339	.348	155-187	.829	13-71	84	93	66-0	35	40	4	493	15.4
17	18-16	462	69-191	.361	75-80	.938	5-29	34	47	30-0	16	26	1	240	13.3
Totals	121-55	2576	351-1022	.343	336-401	.837	36-184	220	221	157-0	105	132	11	1198	9.9

# PLAYOFFS

'13	3-0	55	7-19	.368	1-2	.500	2-3	5	2	4-0	3	1	0	19	6.3
14	1-0	4	0-2	.000	0-0	.000	0-1	1	2	1-0	0	0	0	0	0.0
'15	3-0	79	10-23	.435	10-12	.833	2-7	9	2	7-0	1	3	1	36	12.0
Totals	7-0	138	17-44	.386	11-14	.786	4-11	15	6	12-0	4	4	1	55	7.9

Three Point Field Goals: '13, 35-105 (.333); '14, 1-7 (.143); '15, 37-116 (.319); '16, 60-171 (.351); '17, 27-89 (.303); Total, 160-488 (.327); Playoffs: '13, 4-12 (.333) '14, 0-1 (.000); '15, 6-13 (.462); Total, 10-26 (.385)

WASHINGTON MYSTICS



#### HINES-ALLEN, MYISHA

Louisvill Acquired		ed with	HEI0 the 19th		-2/WEIG					May 30 WNBA	,			NUME	BER: 2
YEAR	G/GS	MIN	FG/FGA	PCT	FT/FTA	PCT	O-D	TOT	AST	PF-DQ	STL	TO	BLK	PTS	AVG
'18	24/1	252	36-80	.450	17-26	.654	29-40	69	10	37-0	9	9	4	90	3.8
'19	27/0	211	25-69	.362	7-12	.583	25-33	58	24	32-0	9	21	11	63	2.3
Totals	51/1	463	61-149	.409	24-38	.632	54-73	127	34	69-0	18	30	15	153	3.0
PLAYOFFS	;														
'18	6/0	68	15-18	.833	0-0		4-12	16	3	11-0	1	0	0	31	5.2
'19	1/0	3	0-1	.000	0-0		0-1	1	2	0-0	0	0	1	0	0.0
Totals	7/0	71	15-19	.789	0-0		4-13	17	5	11-0	1	0	1	31	4.4

Three-point field-goals: '18, 1-3 (.333); '19, 6-16 (.375); Totals, 7-19 (.368); Playoffs: '18, 1-1 (1.000); '19, 0-1 (.000); Totals, 1-2 (.500)

# HOLDSCLAW, CHAMIQUE

Tennessee '99 HEIGHT: 6-2/WEIGHT: 172 BORN: August 9, 1977 NUMBER: 23 Acquired: Selected by the Washington Mystics as the first overall pick in the 1999 WNBA Draft. Departed: Traded to the Los Angeles Sparks for F DeLisha Milton-Jones on March 21, 2005.

YEAR	G/GS	MIN	FG/FGA	PCT	FT/FTA	PCT	O-D	TOT	AST	PF-DQ	STL	TO	BLK	PTS	AVG
'99	31/30	1061	202/462	.437	116/150	.773	74-172	246	74	67-0	37	108	27	525	16.9
'00	32/32	1131	232/499	.465	87/128	.680	57-183	240	80	74-0	47	93	18	561	17.5
'01	29/29	1001	187/467	.400	101/148	.682	72-84	256	66	49-0	44	94	14	486	16.8
'02	20/20	634	149/330	.452	88/106	.830	54-178	232	45	50-0	20	45	6	397	19.9
'03	27/27	948	204/480	.425	140/155	.903	72-222	294	89	74-0	34	72	15	554	20.5
'04	23/22	801	162/403	.402	106/132	.803	51-140	191	56	67-0	39	57	18	437	19.0
TOTALS	162/161	5576	1136/2641	.430	638/819	.779	380-107	91459	410	381-0	221	479	98	2960	18.4
PLAYOFFS															
'00	2/2	75	13/29	.448	4/4	1.000	3-8	11	1	2-0	3	6	1	30	15.0
'02	5/5	173	35/78	.449	22/30	.733	10-33	43	16	14-0	10	10	3	94	18.8
TOTALS	7/7	248	48/107	.448	26/34	.787	13-41	54	17	16-0	13	16	4	124	17.7

Three-point field-goals: '99, 5-29 (172); '00, 10-39 (.256); '01, 11-46 (.239); '02, 11-28 (.393); '03, 6-35 (.171); '04, 7-17 (.412) Totals: 50-194 (.291). Playoffs: '00, 0-1 (.000); '02, 2-11 (.182); Totals: 2-12 (.167)

#### HOLLINSWORTH, QUANITRA

VCU '09 HEIGHT 6-5/WEIGHT 200 BORN: Nov, 15 1988 NUMBER: 10 Acquired: From Minnesota on May 27 YEAR G/GS MIN FG/FGA PCT '13 7/0 42 5-9 2-4 2-8 1.7 .556 .500 10 8/0 12 Totals 7/0 42 5-9 .556 2-4 .500 2-8 10 8/0 1.7 **PLAYOFFS** '13 0-0 .000 0-0 .000 0-0 0 1/0 4 0-0 .000 0-0 .000 0-0 1/0

Three Point Field Goals: '13, 0-0 (.000) Playoffs: '13, 0-0 (.000)

#### HOUTS, ASHLEY

Georgia '10 HEIGHT: 5-6/WEIGHT: 145 BORN: December 31, 1987 NUMBER: 12 Acquired: In a trade from the New York Liberty on May 12,2010 Departed: Waived prior to the 2012 season

YEAR	G/GS	MIN	FG/FGA	PCT	FT/FTA	PCT	O-D	TOT	AST	PF-DQ	STL	TO	BLK	PTS	AVG
10	20/0	110	6/16	.375	2/2	1.000	4/9	13	9	9/0	6	7	0	17	0.9
Playoffs	10	1/0	4	0/0	.000	.000	0/0	.000	0/1	1	0	1/0	0	0	0

Three-point field-goals: '10, 3-12 (.250), Playoffs: 10, 0-0 (0.000)

#### **HUMPHREY, TASHA**

Georgia '08 HEIGHT: 6-3/WEIGHT: 200 BORN: December 29, 1985 NUMBER: 23 Acquired: Traded from the Detroit Shock along with Shay Murphy and a third round pick for Forward Taj McWilliams-Franklin.

Departed: Waived during the 2009 season

YEAR	G/GS	MIN	FG/FGA	PCT	FT/FTA	PCT	O-D	TOT	AST	PF-DQ	STL	то	BLK	PTS	AVG
'08 (DET/WAS)	30/23	509	96/206	.466	26/68	.382	35-77	112	31	91-0	17	45	8	249	8.3

# JACKSON, ANGELA

Texas '98 HEIGHT: 6-4/WEIGHT: 205 BORN: March 30, 1976 NUMBER: 32 Acquired: Selected by the Washington Mystics in the fourth round (33rd overall) in the 1998 WNBA Draft on April 29, 1998.

Departed: Waived on July 31, 1998.

YEAR	G/GS	MIN	FG/FGA	PCT	FT/FTA	PCT	O-D	TOT	AST	PF-DQ	STL	TO	BLK	PTS	AVG
'98	6/0	36	3/6	.500	4/6	.667	3-1	4	0	7-0	1	0	2	10	1.7

Three-point field-goals: '98, 0-0 (.000)

# JACKSON, TAMICHA

Louisiana Tech '00 HEIGHT: 5-6/WEIGHT: 120 BORN: April 22, 1978 NUMBER: 35 Acquired: In a trade from the Phoenix Mercury on March 25, 2004.

Departed: Released prior to the 2006 season.

YEAR	G/GS	MIN	FG/FGA	PCT	FT/FTA	PCT	O-D	TOT	AST	PF-DQ	STL	TO	BLK	PTS	AVG
'04	25/12	405	57/135	.422	11/16	.688	7-30	37	45	21-0	20	28	1	135	5.4
'05	8/0	66	4/26	.154	0/2	0	1-5	6	10	5-5	5	4	0	9	1.1
TOTALS	33/12	471	61/161	.378	11/18	.611	8-35	43	55	26-5	25	32	1	144	4.36
PLAYOFFS	;														
'04	3/0	42	6/13	.462	2/2	1.000	0-1	1	4	7-0	0	2	0	17	5.7

Three Point field-goal: '04, 10-25 (.400); Playoffs: '04, 3-5 (.600)

#### **JACKSON, TAMMY**

Florida '85 HEIGHT: 6-2/WEIGHT: 190 BORN: December 3, 1962 NUMBER: 23 Acquired: Selected during the 1998 WNBA Expansion Draft on February 18, 1998.

Departed: Waived on June 23, 1998.

YEAR	G/GS	MIN	FG/FGA	PCT	FT/FTA	PCT	O-D	TOT	AST	PF-DQ	STL	TO	BLK	PTS	AVG
'98	2/0	14	2/3	.667	0/2	.000	1-3	4	0	3-0	0	0	0	4	2.0

Three-point field-goals: '98, 0-0 (.000)

# JAMES, TAMARA

Miami '06 HEIGHT: 5-8/WEIGHT: 145 BORN: June 13, 1984 NUMBER: 2 Acquired: Second round (8th overall) by the Washington Mystics in the WNBA draft on April 5, 2006. Departed: Released prior to the 2008 season.

YEAR	G/GS	MIN	FG/FGA	PCT	FT/FTA	PCT	O-D	TOT	AST	PF-DQ	STL	TO	BLK	PTS	AVG
'06	21/0	160	19/49	.388	16/18	.889	9-7	16	3	13-0	4	10	2	57	2.7
'07	31/9	401	52/134	.388	42/45	.849	15-34	49	34	43-0	25	28	4	167	5.4
TOTALS	52/9	561	71/183	.387	58/63	.920	24-41	65	37	56-0	29	38	6	224	4.1

Three-point field-goals: '06, 3-12 (.250), '07, 28-85 (.360)

#### JOHNSON, LESLIE

Western Kentucky '98 HEIGHT: 6-2/WEIGHT: 220 BORN: January 12, 1975 NUMBER: 28 Acquired: Signed by the Mystics on July 31, 1998.

Departed: Waived by the Mystics prior to the start of the 1999 season.

YEAR	G/GS	MIN	FG/FGA	PCT	FT/FTA	PCT	O-D	TOT	AST	PF-DQ	STL	TO	BLK	PTS	AVG
'98	7/0	15	1/2	.500	0/0	0	0-1	1	1	6-0	0	4	0	2	.3

Three-point field-goals: '98, 0-0 (.000)

#### JOHNSON, TAMEKA

Louisiana State University '05 HEIGHT: 5-3/WEIGHT: 145 BORN: September 6, 1982 NUMBER: 2 Acquired: First round (6th overall) by the Washington Mystics in the 2005 WNBA draft on April 16, 2005 Departed: Traded to the Los Angeles Sparks along with Murriel Page and the number 5 pick in the 2006 WNBA draft for G Nikki Teasley and the Sparks' number 8 pick.

YEAR	G/GS	MIN	FG/FGA	PCT	FT/FTA	PCT	O-D	TOT	AST	PF-DQ	STL	TO	BLK	PTS	AVG
'05	34/34	973	125/273	.458	13/43	.302	13-91	104	177	99-0	44	88	1	315	9.3

WASHINGTON MYSTICS



# JONES, ASJHA

Connecticut '02 HEIGHT: 6-2/WEIGHT: 198 BORN: August 1, 1980 NUMBER: 15 Acquired: First round (4th overall) by the Washington Mystics in the 2002 WNBA Draft on April 19, 2002. Departed: Traded to the Connecticut Sun in three-team trade for Phoenix Mercury G Tamecha Jackson on March 25, 2004.

YEAR	G/GS	MIN	FG/FGA	PCT	FT/FTA	PCT	O-D	TOT	AST	PF-DQ	STL	TO	BLK	PTS	AVG
'02	32/5	612	93/233	.399	20/33	.606	39-50	89	28	88-2	13	39	17	208	6.5
'03	34/10	748	121/279	.434	41/55	.745	62-73	135	52	88-0	16	63	25	290	8.5
TOTALS	66/15	1360	214/512	.418	61/88	.693	101-123	224	80	197-2	29	102	42	498	7.5
PLAYOFFS															
'02	5/0	63	8/19	.421	1/2	.500	3-5	8	3	13-0	0	1	1	18	3.6

Three-point field-goals: '02, 2-10 (.200); '03, 7-17 (.412); Totals: 9-27 (.333); Playoffs: 1-2 (.500)

#### KOEHN, LAURIE

Kansas State HEIGHT: 5-8/WEIGHT: 143 BORN: May 13, 1982 NUMBER: 12
Acquired: Signed as a free agent in April 2005.
Departed: Released prior to the 2009 season.

YEAR G/GS MIN FG/FGA PCT FT/FTA PCT O-D TOT AST PF-DQ STL TO BLK PTS AVG

YEAR	G/GS	MIIN	FG/FGA	PCT	FI/FIA	PCT	O-D	101	AST	PF-DQ	SIL	10	BLK	PIS	AVG
'05	30/0	230	37/79	.468	4/5	.800	4-7	11	10	15-0	2	6	0	113	3.8
'06	32/0	161	23/46	.500	3/4	.750	0-12	12	8	16-0	2	5	2	71	1.8
'07	28/0	109	13/36	.361	16/19	.842	0-8	8	5	8-0	0	3	0	40	1.4
'08	30/0	144	24/61	.391	23/55	.418	4-7	11	3	9-0	0	10	0	71	2.4
TOTALS	120/0	633	97/222	.437	92/205	.449	8-34	34	42	42-0	4	24	2	295	2.5

Three-point field-goals: '05, 35-75 (.467); '06, 22-42 (.524); '07, 12/33 (.364)

#### LACY, NATASHA

Texas El-Paso'09 HEIGHT 5-10/WEIGHT 165 BORN: Jul. 8, 1985 NUMBER: 21 Acquired: Acquired in a trade with the Los Angeles Sparks on February 23, 2012 
 G/GS
 MIN
 FG/FGA
 PCT
 FT/FTA
 PCT
 O-D
 TOT
 AST
 PF-DQ
 STL

 1/20
 259
 29/81
 .358
 14/18
 .778
 10/32
 42
 25
 27/0
 13

 4/65
 946
 124/294
 .422
 63/105
 .600
 34/109
 143
 129
 97/0
 64
 BLK PTS AVG 23 77 3.9 Totals 96 17 323 5.0

Three Point Field Goals: '12, 5-21 (.238); Career: 63-105 (.267)

## LATTA, IVORY

NORTH CAROLINA '07 HEIGHT 5-6/WEIGHT 138 BORN: Sept. 25, 1984 NUMBER: 12
Acquired: Signed with the Washington Mystics in 2012

YEAR	G/GS	MIN	FG/FGA	PCT	FT/FTA	PCT	O-D	TOT	AST	PF-DQ	STL	TO	BLK	PTS	AVG
'13	34-34	1072	158-403	.392	83-92	.902	12-76	88	150	67-0	29	64	1	471	13.9
		1072		.395				81							
'14	34-33	1079	140-354	.395	75-90	.833	17-64	81	112	55-0	24	66	1	436	12.8
15	34-25	927	143-352	.406	90-99	.909	8-53	61	87	65-0	23	59	1	455	13.4
'16	22-2	458	55-166	.331	40-44	.909	9-28	37	42	34-0	8	31	1	182	8.3
'17	34-1	579	87-249	.349	54-62	.871	7-21	28	58	41-1	15	30	1	272	8.0
Totals	158-95	4115	583-1524	.382	342-387	.883	53-242	295	449	262-1	99	250	5	1816	11.5
PLAYOFFS															
'13	3-3	94	15-31	.484	2-4	.500	0-12	12	9	4-0	2	6	0	38	12.7
'14	2-2	74	10-28	.357	8-8	1.000	0-3	3	9	3-0	1	6	0	34	17.0
'15	3-3	95	14-35	.400	9-11	.818	0-4	4	13	4-0	3	4	0	48	16.0
'17	3-0	28	7-15	.467	0-1	.000	0-2	2	2	1-0	0	1	0	18	6.0
Totals	8-8	263	39-94	.415	19-23	.826	0-19	19	31	11-0	6	16	0	120	15.0

Three Point Field Goals: '13, 72-182 (396); '14 81-215 (377); '15 79-203 (389); '16 32-105 (305); '17, 44-134 (328); Totals: 308-839 (367); Playoffs: '13, 6-15 (.400); '14, 6-18 (.333); '15, 11-21 (.524); '17 4-9 (.444); Totals: 27-63 (.428)

# LAWSON, KARA

TENNESSEE '03 HEIGHT 5-9/WEIGHT 150 BORN: Feb. 14, 1981 NUMBER: 20 Acquired: Acquired in a trade with the Atlanta Dream on March 12, 2014.

YEAR	G/GS	MIN	FG/FGA	PCT	FT/FTA	PCT	O-D	TOT	AST	PF-DQ	STL	TO	BLK	PTS	AVG
'14	28/4	610	69/182	.379	29/31	.935	11/70	81	69	30/0	8	35	1	196	7.0
15	22/21	550	70/180	.389	45/48	.938	9/56	65	79	23/0	11	25	3	211	9.6
Totals	50/25	1,060	139/362	.384	74/79	.937	20/126	146	148	53/0	19	60	4	407	8.1
PLAYOFFS															
'14	2/0	52	10/19	.526	5/5	1.000	0/6	6	7	4/0	1	3	0	29	14.5
'15	3/0	50	6/17	.353	3/3	1.000	0/4	4	2	5/0	1	5	0	18	6.0
Totals	5/0	102	16/36	.444	8/8	1.000	0/10	10	9	9/0	2	8	0	47	9.4

Three Point Field Goals: '14, 29-86 (.337); '15, 26-81(.321); Totals: 55-167 (.329) Playoffs: '14, 4-9 (.444); '15, 3-4 (.750); Totals: 7-13 (.538)



#### LUZ, HELEN

Brazil Acquired	: Assig	ned to			-8/WEIG				ORN:	Novem	nber 23	3, 1972	١	NUMBI	ER: 25
YEAR	G/GS	MIN	FG/FGA	PCT	FT/FTA	PCT	O-D	TOT	AST	PF-DQ	STL	то	BLK	PTS	AVG
'01	32/3	489	55/136	.404	22/25	.880	10-27	37	55	47-0	28	43	5	164	5.1
'02	32/0	474	65/148	.439	15/19	.789	9-23	32	48	40-0	18	43	5	187	5.8
'03	20/0	165	19/53	.358	9/10	.900	2-8	10	21	16-0	6	11	2	59	3.0
TOTALS	84/3	1128	139/337	.412	46/54	.852	21-58	79	124	103-0	52	97	12	410	4.9
PLAYOFFS															
'02	4/0	46	7/12	.583	0/0		0-3	3	8	2-0	2	3	0	18	4.5

Three-point field-goals: '01, 32-82(.390); '02, 42-106 (.396); '03, 12-40 (.300) Totals: 86-228 (.377); Playoffs: '02, 4-8 (.500)

#### MALOTT, ALLY

DAYTON '15 HEIGHT: 6-4/WEIGHT: 183 BORN: October 31, 1992 NUMBER: 11 Acquired: Drafted No. 8 overall (First Round) by the Washington Mystics in the 2015 WNBA Draft YEAR G/GS MIN FG/FGA PCT FT/FTA PCT O-D TOT AST PF-DQ STL BLK PTS AVG 29-66 3.3 '15 24-0 216 8-10 .800 5-18 14-0 '16 23-0 179 15-49 .306 9-11 .818 6-20 26 13-0 2.1 Totals 47-0 44-115 .810 11-38 27-0 128 2.7 PLAYOFFS 2-2 1.000 0-0 0-0 2.5

Three Point Field Goals: '15, 13-30 (.433); '16, 10-32 (.313); Total, Playoffs '15, 1-1 (.500)

#### MANN, KRISTEN

California Santa Barbara '05 HEIGHT: 6-1/WEIGHT: 185 BORN: August 10, 1983 NUMBER: 24 Acquired: Signed as a free agent prior to the start of the 2009 season.

YEAR	G/GS	MIN	FG/FGA	PCT	FT/FTA	PCT	O-D	TOT	AST	PF-DQ	STL	TO	BLK	PTS	AVG
09	16-0	95	10-28	0.357	1-1	1	2-12	14	6	9-0	3	3	0	25	1.6
TOTALS	125-58	2309	247-630	0.392	71-93	0.763	85-222	307	169	200	70	102	20	646	5.2
PLAYOFFS															
'08	3-0	30	4-9	0.444	0-0	0	1-0	1	1	4-0	1	4	0	10	3.3
'09	1-0	8	1-2	0.500	0-0	0	1-0	1	0	1-0	0	1	0	3	3.0
TOTALS	4-0	38	5-11	0.454	0-0	0	2-0	2	1	5-0	1	5	0	13	3.25

Three Point Field Goals: '09, 4-18 (.222); Playoffs '09, 1-2 (.500)

# MAXWELL, MONICA

Louisiana Tech '99 HEIGHT: 5-9/WEIGHT: 162 BORN: December 21, 1976 NUMBER: 21 Acquired: Selected as a training camp participant during the Washington Mystics 1999 training camp. Departed: Released to the Indiana Fever during the 1999 WNBA Expansion Draft on December 15, 1999.

YEAR	G/GS	MIN	FG/FGA	PCT	FT/FTA	PCT	O-D	TOT	AST	PF-DQ	STL	TO	BLK	PTS	AVG
'99	20/0	141	11/50	.220	5/9	.556	3-19	22	10	9-0	5	11	1	34	1.7

Three-point field-goals: '99, 7-33 (.212)

# MCCRAY, NIKKI

Tennessee '95 HEIGHT: 5-11/WEIGHT: 158 BORN: Dec. 17, 1972 NUMBER: 15 Acquired: Signed by the WNBA and assigned to the Washington Mystics on January 27, 1998.

Departed: Traded to the Indiana Fever with the Mystics' 17th and 49th overall 2002 Draft picks for Angie Braziel and the Fever's 4th and 36th overall picks on December 5, 2001.

YEAR	G/GS	MIN	FG/FGA	PCT	FT/FTA	PCT	O-D	TOT	AST	PF-DQ	STL	TO	BLK	PTS	AVG
'98	29/28	969	191/457	.418	107/143	.748	34-51	85	90	81-2	43	125	2	512	17.7
'99	32/32	1043	193/455	.424	129/160	.806	35-51	86	78	86-1	34	107	1	561	17.5
'00	32/32	1046	167/385	.434	113/147	.769	22-34	56	85	79-0	45	89	5	497	15.5
'01	32/32	828	119/290	.410	91/128	.711	22-34	56	47	68-1	26	73	0	351	11.0
TOTALS	125/124	3886	670/1556	.430	440/578	.761	113-170	283	300	314-4	165	394	8	1921	15.4
PLAYOFFS															
'00	2/2	70	7/16	.438	0/0		2-4	6	13	6-0	1	10	0	15	7.5

Three-point field-goals: '98, 23-73 (.315); '99, 46-153 (.301); '00, 50-151 (.331); '01, 22-95 (.232) Totals: 141-472 (.299); Playoffs: 1/7 (.143)

WASHINGTON MYSTICS



# MCKENITH, NADIRAH

ST. JOHN'S, '13 HEIGHT 5-7/WEIGHT 155 BORN: Sep 6, 1991 NUMBER:5 Acquired: Selected by the Washington Mystics in the first round (6th overall) of the 2010 WNBA Draft Departed: Traded to the Seattle Storm on April 29,2011

YEAR	G/GS	MIN	FG/FGA	PCT	FT/FTA	PCT	O-D	TOT	AST	PF-DQ	STL	TO	BLK	PTS	AVG
'13	32/0	282	29/78	.372	25/34	.735	4/32	36	33	21/0	19	22	2	90	2.8
TOTALS	32/0	282	29/78	.372	25/34	.735	4/32	36	33	21/0	19	22	2	90	2.8
PLAYOFFS															
'13	3/0	27	0/9	.000	2/2	1.000	0/4	4	4	2/0	2	5	0	2	0.7
Three Doint	Field Gos	de: '13 7	22 / 318) DI-	woffe: '11	3 0 5 ( 000)	(000) (1)	0.01/0	00)							

## MCWILLIAMS-FRANKLIN, TAJ

Tennessee '95 HEIGHT: 6-2/WEIGHT: 158 BORN: December 17, 1972 NUMBER: 11 Acquired: Traded from the Los Angeles Sparks to the Washington Mystics in exchange for F DeLisha

Departed: Traded to the Detroit Shock for F Tasha Humphrey and Eshaya Murphy.

YEAR	G/GS	MIN	FG/FGA	PCT	FT/FTA	PCT	O-D	TOT	AST	PF-DQ	STL	TO	BLK	PTS	AVG
'08	26/26	862	147/280	.422	7/25	.280	59-132	191	41	62-0	44	75	25	347	13.3

# MEESSEMAN, EMMA

Belguim			HEIG	GHT: 6-4	4/WEIGI	HT 182		ВС	ORN:	May 13	3, 1993		NUN	/BER:5	50
Acquired	: Select	ed by	the Was	hington	Mystics	in the	Second	d Rour	nd (19	th over	all) of t	he 201	3 WN	BA Dra	aft
YEAR	G/GS	MIN	FG/FGA	PCT	FT/FTA	PCT	O-D	TOT	AST	PF-DQ	STL	TO	BLK	PTS	AVG
'13	34/1	498	66-148	.446	17-21	.810	40-66	106	42	54-0	19	29	24	149	4.4
'14	34/34	931	146-281	.520	50-55	.909	80-138	218	86	84-0	48	61	34	342	10.1
'15	34/34	924	178-320	.556	34-41	.829	60-153	213	58	96-1	31	44	46	396	11.6
'16	34/34	996	210-394	.533	68-85	.800	67-124	191	77	88-0	41	44	25	518	15.2
'17	23/21	653	135-280	.482	40-46	.870	40-92	132	64	71-0	22	40	35	324	14.1
'19	23/6	543	122-221	.552	38-42	.905	27-70	97	73	41-0	20	22	15	301	13.1
Totals	182/130	4545	857-1644	.521	247-290	.852	314-643	957	400	434-1	181	240	179	2030	11.2
PLAYOFFS															
'13	3/0	38	5-11	.455	2-3	.667	3-1	4	3	2-0	0	4	3	12	4.0
'14	2/2	67	10-19	.526	5-5	1.000	4-12	16	0	6-0	3	8	2	25	12.5
'15	3/3	99	11-29	.379	4-6	.667	7-13	20	4	7-0	0	5	4	27	9.0
'17	5/5	156	19-63	.302	7-10	.700	12-15	27	13	10-0	7	3	8	48	9.6
'19	9/3	254	71-122	.582	14-17	.824	12-38	50	22	24-0	10	8	8	174	19.3
Totals	22/13	614	116-244	.475	32-41	.780	38-79	117	42	49-0	20	28	25	286	13.0

Three Point Field Goals: '13, 0-2 (.000); '14, 0-2 (.000); '15, 6-13 (.462); '16, 30-67 (.448); '17, 14-44 (.318); '19, 19-45 (.422); Totals: 69-173 (.399) Playoffs: '13, 0-0 (---); '14 0-0 (---); '15, 1-4 (.250); '17, 3-13 (.230); '19, 18-31 (.581); Totals: 22-48 (.458)

# MELVIN, CHASITY

NC State '98 HEIGHT: 6-3/WEIGHT: 189 NUMBER: 44 BORN: May 3, 1976 Acquired: Drafted in the Dispersal Draft on January 6, 2004, from the Cleveland Rockers. Departed: Traded to the Chicago Sky for Forward Monique Currie on May 24, 2007. Acquired: Signed as a free agent on February 9, 2009.

YEAR	G/GS	MIN	FG/FGA	PCT	FT/FTA	PCT	O-D	TOT	AST	PF-DQ	STL	TO	BLK	PTS	AVG
'04	34/16	825	104/256	.406	85/111	.766	63-68	131	37	89-0	15	52	18	293	8.6
'05	34/34	1051	150/305	.492	93/138	.674	82-117	199	25	113-0	31	61	14	397	11.7
'06	34/34	999	153/294	.520	99/151	.656	84-140	224	45	109-0	34	62	26	405	11.9
'07 ( WAS/ CHI)	32/28	935	118/259	.455	85/129	.658	73-140	213	37	101-0	38	71	22	322	10.1
'09 (WAS)	34/33	756	84-188	.447	33-61	.541	79-79	158	36	101-0	34	50	29	201	5.9
<b>'10</b>	34/12	659	75/173	.434	27/42	.643	70/89	159	23	71-0	24	41	17	177	5.2
TOTALS	173/132	4372	575/1242	.463	353/522	.676	385/506	891	474	496-0	144	268	104	1507	8.7
PLAYOFFS															
'04	3/3	104	13/31	.419	15/21	.714	7/18	25	6	10-0	1	2	4	41	13.7
'06 (WAS)	2/2	58	5/15	0.333	1-4	.250	10-5	15	0	11-0	0	5	0	11	5.5
'09	2/2	45	7/12	0.583	3-3	1.000	2-4	6	4	10-0	2	7	1	17	8.5
10	2/1	30	4/5	.800	3-4	.750	2/2	4	2	1-0	2	1	0	11	5.5
TOTALS	19/18	575	65-143	.455	66-91	.725	44-67	111	32	66-0	12	39	14	196	10.3

Three Point Field Goals: '04, 0-0, '05, 4-16, (.250), '06, 0-2 (.000), '07, 0-2 (.000); '08, 1-3 (.333); '09, 0-1, (.000); '10, 0-0 (.000). Playoffs, '00, 0-1, (.000); '01, 0-1 (.000); '03, 0-1, (.000); '04, 0-0, (.000), '06 (0-0); '09, 0-0, (.000), '10, 0-1 (.000).



#### MESTDAGH, KIM

	rado State '12 HEIGHT: 5-11/WEIGHT: 154 uired: Signed as a free agent on February 4, 2019.								ORN:	May 12	2, 1990	)		NUME	BER: 6
YEAR	G/GS	MIN	FG/FGA	PCT	FT/FTA	PCT	O-D	TOT	AST	PF-DQ	STL	TO	BLK	PTS	AVG
'19	15/0	71	7-18	.389	2-2	1.000	1-3	4	6	5-0	2	6	0	22	1.5
PLAYOFFS															
'19	1/0	1	0-0		0/0		0-0	0	0	1-0	0	0	0	0	0.0

Three-point field-goals: '19, 6-15 (.400); Playoffs: '19, 0-0 (---)

#### MILLER, COCO

Georgia, '01 HEIGHT 5-10/WEIGHT 138 BORN: Sept. 6, 1978 NUMBER: 2 Acquired: Acquired on April 11, 2011 in a draft day trade with the Atlanta Dream in exchange for Lindsey Harding Departed: Waived prior to the 2012 season

G/GS	MIN	FG/FGA	PCT	FT/FTA	PCT	O-D	TOT	AST	PF-DQ	STL	TO	BLK	PTS	AVG
20/0	137	13/40	.325	6/11	.545	5-4	9	8	10-0	6	13	0	34	1.7
32/32	904	114/263	.433	46/56	.821	44-72	116	82	84-0	33	59	2	298	9.3
33/33	1076	172/382	.450	37/53	.698	55-72	127	86	95-0	39	53	7	413	12.5
33/8	637	72/167	.431	11/14	.786	35-28	63	43	60-0	18	27	3	160	4.8
34/4	500	68/160	.425	8/10	.800	24-35	59	44	53-0	26	28	3	153	4.5
34/4	658	84/171	.491	26/29	.897	36-55	91	59	73-0	34	49	4	206	6.1
30/2	455	47/116	.405	16/16	1.000	20-29	49	25	45-0	19	29	2	120	4.0
34/6	710	77/217	.355	10/16	.625	46-39	85	47	63-0	26	58	5	179	5.3
250/83	5077	647/1516	.427	160/205	.780	265-334	599	394	483-0	201	316	26	1563	6.3
5/5	163	21/50	.420	6/10	.600	7-8	15	12	13-0	2	7	0	54	10.8
3/0	51	7/19	.368	2/2	1.000	3-4	7	2	2-0	5	2	0	16	5.3
2/0	37	7/15	.467	1/4	.250	2-4	6	2	7-0	1	4	0	16	8.0
10/5	251	35/84	.417	9/16	.563	12-16	28	16	22-0	8	13	0	86	8.6
	20/0 32/32 33/33 33/8 34/4 30/2 34/6 250/83 5/5 3/0 2/0	20/0 137 32/32 904 33/33 1076 33/8 637 34/4 500 34/4 658 30/2 455 34/6 710 250/83 5077  5/5 163 3/0 51 2/0 37	20/0         137         13/40           32/32         904         114/263           33/33         1076         172/382           33/8         637         72/167           34/4         500         68/160           34/4         658         84/171           30/2         455         47/116           34/6         710         77/217           250/83         5077         647/1516           5/5         163         21/50           3/0         51         7/19           2/0         37         7/15	20/0         137         13/40         .325           32/32         904         114/263         .433           33/33         1076         172/382         .450           33/8         637         72/167         .431           34/4         500         68/160         .425           34/4         658         84/171         .491           30/2         455         47/116         .405           34/6         710         77/217         .355           250/83         5077         647/1516         .427           5/5         163         21/50         .420           3/0         51         7/19         .368           2/0         37         7/15         .467	20/0         137         13/40         .325         6/11           32/32         904         114/263         .433         .46/56           33/33         1076         172/382         .450         .37/53           33/8         637         72/167         .431         11/14           34/4         500         68/160         .425         8/10           34/4         658         84/171         .491         .26/29           30/2         455         47/116         .405         16/16           34/6         710         77/217         .355         10/16           250/83         5077         647/1516         .427         160/205           5/5         163         21/50         .420         6/10           3/0         51         7/19         .368         2/2           2/0         37         7/15         .467         1/4	20/0         137         13/40         .325         6/11         .545           32/32         904         114/263         .433         .46/56         .821           33/33         1076         172/382         .450         .37/53         .698           33/8         637         72/167         .431         .11/14         .786           34/4         500         68/160         .425         .8/10         .800           34/4         658         84/171         .491         .26/29         .897           30/2         455         47/116         .405         .16/16         .1000           34/6         710         77/217         .355         .10/16         .625           250/83         5077         647/1516         .427         .160/205         .780           5/5         163         21/50         .420         6/10         .600           3/0         51         7/19         .368         .2/2         1.000           2/0         37         7/15         .467         1/4         .250	20/0         137         13/40         .325         6/11         .545         5-4           32/32         904         114/263         .433         46/56         .821         44-72           33/33         1076         172/382         .450         37/53         .698         55-72           33/8         637         72/167         .431         11/14         .786         35-28           34/4         500         68/160         .425         8/10         .800         24-35           30/2         455         84/171         .491         26/29         .897         36-55           30/2         455         47/116         .405         16/16         1.000         20-29           34/6         710         77/217         .355         10/16         .625         46-39           250/83         5077         647/1516         .427         160/205         .780         265-334           5/5         163         21/50         .420         6/10         .600         7-8           3/0         51         7/19         .368         2/2         1.000         3-4           2/0         37         7/15         .467         1/4<	20/0         137         13/40         .325         6/11         .545         5-4         9           32/32         904         114/263         .433         .46/56         .821         .44-72         .116           33/33         1076         172/382         .450         .37/53         .698         .55-72         .127           33/8         637         72/167         .431         .11/14         .786         .35-28         .63           34/4         500         .68/160         .425         .8/10         .800         .24-35         .59           34/4         658         .84/171         .491         .26/29         .897         .36-55         .91           30/2         .455         .47/116         .405         .16/16         .1.000         .20-29         .49           34/6         .710         .77/217         .355         .10/16         .625         .46-39         .85           250/83         .5077         .647/1516         .427         .160/205         .780         .265-334         .599           5/5         .163         .21/50         .420         .6/10         .600         .7-8         .15           3/0         <	20/0         137         13/40         .325         6/11         .545         5-4         9         8           32/32         904         114/263         .433         46/56         .821         44-72         116         82           33/33         1076         172/382         .450         37/53         .698         55-72         127         86           33/8         637         72/167         .431         11/14         .786         35-28         63         43           34/4         500         68/160         .425         8/10         .800         24-35         59         44           30/2         455         47/116         .405         16/16         1.000         20-29         49         25           34/6         710         77/217         .355         10/16         .625         46-39         85         47           250/83         5077         647/1516         .427         160/205         .780         265-334         599         394           5/5         163         21/50         .420         6/10         .600         7-8         15         12           3/0         51         7/19         .368	20/0         137         13/40         .325         6/11         .545         5-4         9         8         10-0           32/32         904         114/263         .433         .46/56         .821         .44-72         .116         .82         .84-0           33/33         1076         172/382         .450         .37/53         .698         .55-72         .127         .86         .95-0           33/8         637         72/167         .431         .11/14         .786         .35-28         .63         .43         .60-0           34/4         500         .68/160         .425         .8/10         .800         .24-35         .59         .44         .53-0           34/4         .658         .64/171         .491         .26/29         .897         .36-55         .91         .59         .73-0           30/2         .455         .47/116         .405         .16/16         .1000         .20-29         .49         .25         .45-0           34/6         .710         .77/217         .355         .10/16         .625         .46-39         .85         .47         .63-0           250/83         .5077         .647/1516         .4	20/0         137         13/40         .325         6/11         .545         5-4         9         8         10-0         6           32/32         904         114/263         .433         46/56         .821         44-72         116         82         84-0         33           33/33         1076         172/382         .450         37/53         .698         55-72         127         86         95-0         39           33/8         637         72/167         .431         11/14         .786         35-28         63         43         60-0         18           34/4         500         68/160         .425         8/10         .800         24-35         59         44         53-0         26           34/4         658         84/171         .491         26/29         .897         36-55         91         59         73-0         34           30/2         455         47/116         .405         16/16         1.000         20-29         49         25         45-0         19           34/6         710         77/217         .355         10/16         .625         46-39         85         47         63-0 <t< td=""><td>20/0         137         13/40         .325         6/11         .545         5-4         9         8         10-0         6         13           32/32         904         114/263         .433         .46/56         .821         .44-72         .116         .82         .84-0         .33         .59           33/33         1076         .172/382         .450         .37/53         .698         .55-72         .127         .86         .95-0         .39         .53           33/8         637         .72/167         .431         .11/14         .786         .35-28         .63         .43         .60-0         .18         .27           34/4         .500         .68/160         .425         .8/10         .800         .24-35         .59         .44         .53-0         .26         .28           34/4         .658         .64/171         .491         .26/29         .897         .36-55         .91         .59         .73-0         .34         .49           30/2         .455         .47/116         .405         .16/16         1.000         .20-29         .49         .25         .45-0         .19         .29           34/6         .710&lt;</td><td>20/0         137         13/40         .325         6/11         .545         5-4         9         8         10-0         6         13         0           32/32         904         114/263         .433         46/56         .821         44-72         116         82         84-0         33         59         2           33/33         1076         172/382         .450         37/53         .698         55-72         127         86         95-0         39         53         7           33/8         637         72/167         .431         111/14         .786         35-28         63         43         60-0         18         27         3           34/4         500         68/160         .425         8/10         .800         24-35         59         44         53-0         26         28         3           34/4         658         84/171         .491         26/29         .897         36-55         91         59         73-0         34         49         4           30/2         455         47/116         .405         16/16         1.000         20-29         49         <t>25         45-0         19         29</t></td><td>20/0         137         13/40         .325         6/11         .545         5-4         9         8         10-0         6         13         0         34           32/32         904         114/263         .433         46/56         .821         44-72         116         82         84-0         33         59         2         298           33/33         1076         172/382         .450         37/53         .698         55-72         127         86         95-0         39         53         7         413           33/8         637         72/167         .431         111/14         .786         35-28         63         43         60-0         18         27         3         160           34/4         500         68/160         .425         8/10         .800         24-35         59         44         53-0         26         28         3         153           34/4         568         84/171         .491         26/29         .897         36-55         91         59         73-0         34         49         4         206           30/2         455         47/116         .405         16/16         1.00</td></t<>	20/0         137         13/40         .325         6/11         .545         5-4         9         8         10-0         6         13           32/32         904         114/263         .433         .46/56         .821         .44-72         .116         .82         .84-0         .33         .59           33/33         1076         .172/382         .450         .37/53         .698         .55-72         .127         .86         .95-0         .39         .53           33/8         637         .72/167         .431         .11/14         .786         .35-28         .63         .43         .60-0         .18         .27           34/4         .500         .68/160         .425         .8/10         .800         .24-35         .59         .44         .53-0         .26         .28           34/4         .658         .64/171         .491         .26/29         .897         .36-55         .91         .59         .73-0         .34         .49           30/2         .455         .47/116         .405         .16/16         1.000         .20-29         .49         .25         .45-0         .19         .29           34/6         .710<	20/0         137         13/40         .325         6/11         .545         5-4         9         8         10-0         6         13         0           32/32         904         114/263         .433         46/56         .821         44-72         116         82         84-0         33         59         2           33/33         1076         172/382         .450         37/53         .698         55-72         127         86         95-0         39         53         7           33/8         637         72/167         .431         111/14         .786         35-28         63         43         60-0         18         27         3           34/4         500         68/160         .425         8/10         .800         24-35         59         44         53-0         26         28         3           34/4         658         84/171         .491         26/29         .897         36-55         91         59         73-0         34         49         4           30/2         455         47/116         .405         16/16         1.000         20-29         49 <t>25         45-0         19         29</t>	20/0         137         13/40         .325         6/11         .545         5-4         9         8         10-0         6         13         0         34           32/32         904         114/263         .433         46/56         .821         44-72         116         82         84-0         33         59         2         298           33/33         1076         172/382         .450         37/53         .698         55-72         127         86         95-0         39         53         7         413           33/8         637         72/167         .431         111/14         .786         35-28         63         43         60-0         18         27         3         160           34/4         500         68/160         .425         8/10         .800         24-35         59         44         53-0         26         28         3         153           34/4         568         84/171         .491         26/29         .897         36-55         91         59         73-0         34         49         4         206           30/2         455         47/116         .405         16/16         1.00

Three-point field-goals: '01, 2-6 (.333); '02, 24-64 (.375), '03. 32-89 (.360); '04, 5-19; (.263); '05, 9-24 (.375); '06, 12-30 (.400); '07, 10/25 (.400); Playoffs: '02, 6-11 (.545); '04, 0-0 (.000); '06, 1-2 (.500) Totals: 7-17 (.563)

#### MILLER, KELLY

Georgia '01 HEIGHT: 5-10/WEIGHT: 138 BORN: September 6, 1978 NUMBER: 9 Acquired: Selected ninth overall in the 2001 WNBA Draft on April 20, 2001.

Departed: Released prior to the 2009 season.

YEAR	G/GS	MIN	FG/FGA	PCT	FT/FTA	PCT	O-D	TOT	AST	PF-DQ	STL	TO	BLK	PTS	AVG
·11	34/29	943	86/225	.382	30/38	.789	22/56	78	95	70	23	61	8	251	7.4

Three Point Field Goals: '11, 49-111 (.441)

# MILLS, TAUSHA

HEIGHT: 6-3/WEIGHT: 225 Alabama '98 BORN: February 29, 1976 NUMBER: 5 Acquired: Selected second overall in the 2000 WNBA Draft on April 25, 2000. Departed: Qualifying contract withdrawn by Washington Mystics on May 6, 2003. G/GS MIN FG/FGA PCT YEAR FT/FTA PCT O-D TOT AST PF-DQ STL BI K PTS AVG 00' 31/0 295 46/105 .438 .745 39-41 80 71-1 4.2 38/51 '01 30/0 18/31 .581 2.1 319 23/69 .333 40-65 105 72-0 25 '02 4/0 17 0/4 .000 0/2 .000 0-3 3-0 0.0 0 TOTALS 55/0 44-85 129 123 2.4 PLAYOFFS

# MILOVANAVIC, JELENA

Serbia HEIGHT: 6-3/WEIGHT: 175 BORN: April 28, 1989 NUMBER: 32 Acquired: drafted by the Mystics in the second round (24th overall) of the 2009 WNBA Draft Departs: Waived 2015

YEAR	G/GS	MIN	FG/FGA	PCT	FT/FTA	PCT	O-D	TOT	AST	PF-DQ	STL	TO	BLK	PTS	AVG
'14	16/2	181	25/64	.391	15-17	.882	8/16	24	9	15/0	5	18	1	70	4.4
Totals	16/2	181	25/64	.391	15-17	.882	8/16	24	9	15/0	5	18	1	70	4.4
Three Poir	nt Field Go	als: '14, 5	-23 (.294)												

YEAR	G/GS	MIN	FG/FGA	PCT	FT/FTA	PCT	O-D	TOT	AST	PF-DQ	STL	TO	BLK	PTS	AVG
'08 (D/M/Was)	15/3	134	14/48	.292	4/6	.667	13-13	26	8	19-0	6	11	2	37	2.2

WASHINGTON MYSTICS

#TOGETHERDC 15

5.5

<sup>00 2/0 21 4/7 .571 3/8 .375 2-1 3 0 7-0 0</sup> Three-point field-goals: '00, 0-0 (.000); '01, 9-38 (.237), '02, 0-0 (.000), Totals: 9-38 (.237); Playoffs: 0-0 (.000).



# MILTON-JONES, DELISHA

Florida '97 HEIGHT: 6-1/WEIGHT: 185 BORN: September 11, 1974 NUMBER: 3 Acquired: In a trade from the Los Angeles Sparks for Chamique Holdsclaw on March 21, 2005. Departed: Traded to the Los Angeles Sparks for Taj McWillams-Franklin and a first round pick.

YEAR	G/GS	MIN	FG/FGA	PCT	FT/FTA	PCT	O-D	TOT	AST	PF-DQ	STL	TO	BLK	PTS	AVG
'05	33/30	1069	138/331	.417	79/99	.798	45-127	172	58	117-1	57	75	18	394	11.9
'06	23/20	675	125/265	.472	51/63	.810	13-76	89	48	87-1	35	67	17	335	14.6
'07	34/34	1141	165/473	.349	98/116	.845	45-172	217	55	107-0	52	131	38	456	13.4
TOTALS	90/84	2885	430/1069	.402	228/278	.820	103-375	478	161	311-2	144	273	73	1185	13.1
PLAYOFFS															
'06	2/2	69	11/29	.380	2/2	1.000	7-11	18	5	3-0	3	6	1	28	14.0
Three-point fi	eld-goals:	'05: 39-1	19 ( 328): '06	34-79	( 430): Totals	: 73-198	(368): Pla	voffs: '(	16 4-9 (	444)					

# MITCHELL, LEILANI

Utah '08 HEIGHT: 5-5/WEIGHT: 138 BORN: June 15, 1985 NUMBER: 5 Acquired: Signed as a free agent on February 4, 2015

YEAR	G/GS	MIN	FG/FGA	PCT	FT/FTA	PCT	O-D	TOT	AST	PF-DQ	STL	то	BLK	PTS	AVG
'16	10-0	161	20-46	.435	8-10	.800	3-14	17	19	17-0	1	13	0	59	5.9

Three Point Field Goals: '16, 11-31 (.355)

# MONROE, JACINTA

Florida State '10 HEIGHT: 6-5/WEIGHT: 162 BORN: September 4, 1988, NUMBER:50 Acquired: Selected by the Washington Mystics in the first round (6th overall) of the 2010 WNBA Draft Departed: Traded to the Seattle Storm on April 29,2011

YEAR	G/GS	MIN	FG/FGA	PCT	FT/FTA	PCT	O-D	TOT	AST	PF-DQ	STL	TO	BLK	PTS	AVG
10	17/0	117	15/31	.484	6/12	.500	4/12	16	3	20/0	5	6	8	36	2.1
PLAYOFF	S														
10	2/0	5	0/0	.000	0/0	.000	0/1	1	0	1/0	1	0	0	0	0.0

Three-point field-goals: '98, 19-92 (.207); '99, 0-0 (.000); Totals: 19-92 (.207)

#### MOORE, JESSICA

Acquired: Signed as a free agent in 2013. Departed: Waived prior to start of 2002 WNBA season.

YEAR	G/GS	MIN	FG/FGA	PCT	FT/FTA	PCT	O-D	TOT	AST	PF-DQ	STL	TO	BLK	PTS	AVG
'13	2/0	8	0-1	.000	0/0	.000	0/2	2	0	2/0	0	1	0	0	0.0

Three Point Field Goals: '13, 0-0 (.000)

#### MOORE, PENNY

Long Beach State '91 HEIGHT: 6-1/WEIGHT: 135 BORN: January 25, 1969 NUMBER: 24 Acquired: Selected by the Washington Mystics (4th overall) in the 1998 WNBA Expansion Draft on February 18, 1998.

Departed: Waived prior to start of 2002 WNBA season.

YEAR	G/GS	MIN	FG/FGA	PCT	FT/FTA	PCT	O-D	TOT	AST	PF-DQ	STL	TO	BLK	PTS	AVG
'98	29/26	756	93/271	.343	33/46	.717	35-73	108	46	58-0	44	61	20	238	8.2
'99	4/0	19	1/3	.333	0/0	.000	1-0	1	0	1-0	0	4	1	2	0.5
TOTALS	33/26	775	94/274	.343	33/46	.717	36-73	109	46	59-0	44	65	21	240	7.3

Three-point field-goals: '98, 19-92 (.207); '99, 0-0 (.000); Totals: 19-92 (.207)

#### MOSBY, BERNICE

Baylor '07 HEIGHT: 6-1 /WEIGHT: 172 BORN: February 14, 1984 NUMBER: 33 Acquired: Selected by the Washington Mystics in the first round (6th overall) of the 2007 WNBA Draft. Departed: Waived prior to the 2010 season

YEAR	G/GS	MIN	FG/FGA	PCT	FT/FTA	PCT	O-D	TOT	AST	PF-DQ	STL	TO	BLK	PTS	AVG
'07	28/0	279	30/62	.484	23/28	.821	25-53	78	10	22-0	8	19	6	83	3.0
'08	24/1	183	20/51	.442	8/12	.667	17-36	53	2	20-0	2	12	7	48	2.8
'09	24/0	169	17/47	.362	12/14	.857	15-22	37	3	29-0	8	16	1	46	1.9
TOTALS	76/1	631	67/160	.419	43/54	.796	57-111	168	15	71-0	18	47	14	177	2.3

Three Point Field Goals: '07, 0-1 (.000); '08, 0-0 (.000); '09, 0-1 (.000)



#### MURPHY, ESHAYA

HEIGHT: 5-11/WEIGHT: 164 BORN: April 15, 1985 NUMBER: 14 Acquired: Traded by the Detroit Shock along with Tasha Humphrey in exchange for Taj McWilliams Franklin. Departed: Waived prior to the 2009 season

YEAR	G/GS	MIN	FG/FGA	PCT	FT/FTA	PCT	O-D	TOT	AST	PF-DQ	STL	TO	BLK	PTS	AVG
'08 (D/M/Was)	15/3	134	14/48	.292	4/6	.667	13-13	26	8	19-0	6	11	2	37	2.2

#### NAGY, ANDREA

Florida International '95 HEIGHT: 5-8/WEIGHT: 154 BORN: November 16, 1971 Acquired: Selected by the Washington Mystics in the third round (25th overall) of the 1999 WNBA Draft, May 4, 1999.

Departed: Traded to the Minnesota Lynx in exchange for one of the Mystics' second round picks in the 2001 Draft.

YEAR	G/GS	MIN	FG/FGA	PCT	FT/FTA	PCT	O-D	TOT	AST	PF-DQ	STL	TO	BLK	PTS	AVG
'99	32/32	947	54/132	.409	45/59	.763	11-67	78	146	111-2	31	83	3	162	5.1
'00	23/23	694	31/79	.392	21/26	.808	10-53	63	118	55-0	17	55	8	97	4.2
TOTALS	55/55	1641	85/211	.403	66/85	.776	21-120	141	264	166-2	48	138	11	259	4.7

Three-point field-goals: '99, 9-33 (.273); '00, 14-39 (.359); Totals: 23-72 (.319)

#### NOVOSEL. NATALIE

HEIGHT: 5-11/WEIGHT 165 BORN: Nov. 22, 1989 NUMBER: 20 Notre Dame '12 Acquired: Selected in the first round of the 2012 WNBA draft (8th overall) G/GS MIN FG/FGA PCT FT/FTA PCT O-D TOT AST PF-DQ STL BLK PTS YEAR 31/0 306 34/101 .337 22/29 .759 19/22 41 23 16/0 14 19 99 3.2

Three Point Field Goals: '12, 9-41 (.220)

#### OWEN. HEATHER

Stanford '98 HEIGHT: 6-5/WEIGHT: 220 BORN: May 6, 1976 NUMBER: 44 Acquired: Signed by the WNBA and assigned to the Washington Mystics on May 12, 1999. Departed: Retired prior to start of 2001 WNBA season.

YEAR	G/GS	MIN	FG/FGA	PCT	FT/FTA	PCT	O-D	TOT	AST	PF-DQ	STL	TO	BLK	PTS	AVG
'99	17/0	235	10/25	.400	16/23	.696	11-27	38	7	42-0	2	15	4	36	2.1
'00	11/0	60	1/4	.250	0/0		2-7	9	2	12-0	0	3	0	2	0.2
TOTALS	28-0	295	11/29	.379	16/23	696	13-34	47	9	54-0	2	18	4	38	1.4

Three-point field-goals: '99, 0-0 (.000); '00, 0-0 (.000); Totals: 0-0 (.000)

#### PAGE, MURRIEL

Florida '98 HEIGHT: 6-2/WEIGHT: 163 BORN: September 18, 1975 NUMBER: 10 Acquired: Selected by the Washington Mystics in the first round (3rd overall) in the 1998 WNBA Draft. Departed: Traded to the Los Angeles Sparks along with Temeka Johnson and the number 5 pick in the 2006 WNBA draft for G Nikki Teasley and the Sparks' number 8 pick.

G/GS	MIN	FG/FGA	PCT	FT/FTA	PCT	O-D	TOT	AST	PF-DQ	STL	то	BLK	PTS	AVG
30/30	955	104/217	.479	41/65	.631	81-127	208	40	97-1	19	57	13	249	8.3
32/26	916	105/183	.574	71/104	.683	68-145	213	28	103-4	24	49	30	281	8.8
32/32	1046	131/222	.590	52/92	.565	79-129	208	64	103-2	23	63	32	314	9.8
32/32	989	100/231	.433	21/36	.583	74-103	177	55	88-2	30	60	36	225	7.0
32/15	750	88/195	.451	30/53	.566	55-100	155	37	79-0	14	45	15	208	6.5
34/34	850	83/220	.377	42/56	.750	62-90	152	35	101-0	18	41	24	213	6.3
33/19	809	81/175	.463	22/40	.550	40-100	140	36	85-0	25	30	16	184	5.6
34/4	589	47/119	.395	8/8	1.000	21-62	83	25	56-0	15	23	9	108	3.2
259/180	6904	739/1562	.473	287/454	.632	480-856	1336	320	712-0	168	268	175	1782	6.8
2/2	69	4/9	.444	3/4	.750	2-4	6	1	5-0	2	4	0	11	5.5
5/0	113	17/27	.630	14/15	.933	6-16	22	4	12-0	1	3	4	48	9.6
3/3	90	5/16	.313	1/2	.500	3-11	14	4	5-0	0	3	1	11	3.7
10/5	272	26/52	.500	18/21	.626	11-31	42	9	22-0	3	10	5	70	7.0
	30/30 32/26 32/32 32/32 32/15 34/34 33/19 34/4 259/180 2/2 5/0 3/3	30/30 955 32/26 916 32/32 1046 32/32 989 32/15 750 34/34 850 33/19 809 34/4 589 259/180 6904 2/2 69 5/0 113 3/3 90	30/30         955         104/217           32/26         916         105/183           32/32         1046         131/222           32/32         989         100/231           32/15         750         88/195           34/34         850         83/220           33/19         809         81/175           34/4         589         47/119           259/180         6904         739/1562           2/2         69         4/9           5/0         113         17/27           3/3         90         5/16	30/30 955 104/217 .479 32/26 916 105/183 .574 32/32 1046 131/222 .590 32/32 989 100/231 .433 32/15 750 88/195 .451 34/34 850 83/220 .377 33/19 809 81/175 .463 34/4 589 47/119 .395 259/180 6904 739/1562 .473  2/2 69 4/9 .444 5/0 113 17/27 .630 3/3 90 5/16 .313	30/30         955         104/217         .479         41/65           32/26         916         105/183         .574         71/104           32/32         1046         131/222         .590         52/92           32/32         989         100/231         .433         21/36           32/15         750         88/195         .451         30/53           34/34         850         83/220         .377         42/56           33/19         809         81/175         .463         22/40           34/4         589         47/119         .395         8/8           259/180         6904         739/1562         .473         287/454           2/2         69         4/9         .444         3/4           5/0         113         17/27         .630         14/15           3/3         90         5/16         .313         1/2	30/30         955         104/217         .479         41/65         .631           32/26         916         105/183         .574         71/104         .683           32/32         1046         131/222         .590         52/92         .565           32/32         989         100/231         .433         21/36         .583           32/15         750         88/195         .451         30/53         .566           34/34         850         83/220         .377         42/56         .750           33/19         809         81/175         .463         22/40         .550           34/4         589         47/119         .395         8/8         1.000           259/180         6904         739/1562         .473         287/454         .632           2/2         69         4/9         .444         3/4         .750           5/0         113         17/27         .630         14/15         .933           3/3         90         5/16         .313         1/2         .500	30/30         955         104/217         .479         41/65         .631         81-127           32/26         916         105/183         .574         71/104         .683         68-145           32/32         1046         131/222         .590         52/92         .565         79-129           32/32         989         100/231         .433         21/36         .583         74-103           32/15         750         88/195         .451         30/53         .566         55-100           34/34         850         83/220         .377         42/56         .750         62-90           33/19         809         81/175         .463         22/40         .550         40-100           34/4         589         47/119         .395         8/8         1.000         21-62           259/180         6904         739/1562         .473         287/454         .632         480-856           2/2         69         4/9         .444         3/4         .750         2-4           5/0         113         17/27         .630         14/15         .933         6-16           3/3         90         5/16         .313 <td>30/30         955         104/217         .479         41/65         .631         81-127         208           32/26         916         105/183         .574         71/104         .683         68-145         213           32/32         1046         131/222         .590         52/92         .565         79-129         208           32/32         989         100/231         .433         21/36         .583         74-103         177           32/15         750         88/195         .451         30/53         .566         55-100         155           34/34         850         83/220         .377         42/56         .750         62-90         152           33/19         809         81/175         .463         22/40         .550         40-100         140           34/4         589         47/119         .395         8/8         1.000         21-62         83           259/180         6904         739/1562         .473         287/454         .632         480-856         1336           2/2         69         4/9         .444         3/4         .50         2-4         6           5/0         113</td> <td>30/30         955         104/217         .479         41/65         .631         81-127         208         40           32/26         916         105/183         .574         71/104         .683         68-145         213         28           32/32         1046         131/222         .590         52/92         .565         79-129         208         64           32/32         899         100/231         .433         21/36         .583         74-103         177         55           32/15         750         88/195         .451         30/53         .566         55-100         155         37           34/34         850         83/220         .377         42/56         .750         62-90         152         35           33/19         809         81/175         .463         22/40         .550         40-100         140         36           34/4         589         47/119         .395         8/8         1.000         21-62         83         25           259/180         6904         739/1562         .473         287/454         .632         480-856         1336         320           2/2         69</td> <td>30/30         955         104/217         .479         41/65         .631         81-127         208         40         97-1           32/26         916         105/183         .574         71/104         .683         68-145         213         28         103-4           32/32         1046         131/222         .590         52/92         .565         79-129         208         64         103-2           32/32         989         100/231         .433         21/36         .583         74-103         177         55         88-2           32/15         750         88/195         .451         30/53         .566         55-100         155         37         79-0           34/34         850         83/220         377         42/56         .750         62-90         152         35         101-0           33/19         809         81/175         .463         22/40         .550         40-100         140         36         85-0           34/4         589         47/119         .395         8/8         1.000         21-62         83         25         56-0           259/180         6904         739/1562         .473         &lt;</td> <td>30/30         955         104/217         .479         41/65         .631         81-127         208         40         97-1         19           32/26         916         105/183         .574         71/104         .683         68-145         213         28         103-4         24           32/32         1046         131/222         .590         52/92         .565         79-129         208         64         103-2         23           32/32         989         100/231         .433         21/36         .583         74-103         177         55         88-2         30           32/15         750         88/195         .451         30/53         .566         55-100         155         37         79-0         14           34/34         850         83/220         377         42/56         .750         62-90         152         35         101-0         18           33/19         809         81/175         .463         22/40         .550         40-100         140         36         85-0         25           34/4         589         47/119         .395         8/8         1.000         21-62         83         25</td> <td>30/30         955         104/217         .479         41/65         .631         81-127         208         40         97-1         19         57           32/26         916         105/183         .574         71/104         .683         68-145         213         28         103-4         24         49           32/32         1046         131/222         .590         52/92         .565         79-129         208         64         103-2         23         63           32/32         989         100/231         .433         21/36         .583         74-103         177         55         88-2         30         60           32/15         750         88/195         .451         30/53         .566         55-100         155         37         79-0         14         45           34/34         850         83/220         377         42/56         .750         62-90         152         35         101-0         18         41           33/19         809         81/175         .463         22/40         .550         40-100         140         36         85-0         25         30           34/4         589         47/119</td> <td>30/30         955         104/217         .479         41/65         .631         81-127         208         40         97-1         19         57         13           32/26         916         105/183         .574         71/104         .683         68-145         213         28         103-4         24         49         30           32/32         1046         131/222         .590         52/92         .565         79-129         208         64         103-2         23         63         32           32/32         989         100/231         .433         21/36         .583         74-103         177         55         88-2         30         60         36           32/15         750         88/195         .451         30/53         .566         55-100         155         37         79-0         14         45         15           34/34         850         83/120         .377         42/56         .750         62-90         152         35         101-0         18         41         24           33/19         809         81/175         .463         22/40         .550         40-100         140         36         85-0</td> <td>30/30         955         104/217         .479         41/65         .631         81-127         208         40         97-1         19         57         13         249           32/26         916         105/183         .574         71/104         .683         68-145         213         28         103-4         24         49         30         281           32/32         1046         131/222         .590         52/92         .565         79-129         208         64         103-2         23         63         32         314           32/32         989         100/231         .433         21/36         .583         74-103         177         55         88-2         30         60         36         225           32/15         750         88/195         .451         30/53         .566         55-100         155         37         79-0         14         45         15         208           34/34         850         83/220         377         42/56         .750         62-90         152         35         101-0         18         41         24         213           33/19         809         81/175         .463</td>	30/30         955         104/217         .479         41/65         .631         81-127         208           32/26         916         105/183         .574         71/104         .683         68-145         213           32/32         1046         131/222         .590         52/92         .565         79-129         208           32/32         989         100/231         .433         21/36         .583         74-103         177           32/15         750         88/195         .451         30/53         .566         55-100         155           34/34         850         83/220         .377         42/56         .750         62-90         152           33/19         809         81/175         .463         22/40         .550         40-100         140           34/4         589         47/119         .395         8/8         1.000         21-62         83           259/180         6904         739/1562         .473         287/454         .632         480-856         1336           2/2         69         4/9         .444         3/4         .50         2-4         6           5/0         113	30/30         955         104/217         .479         41/65         .631         81-127         208         40           32/26         916         105/183         .574         71/104         .683         68-145         213         28           32/32         1046         131/222         .590         52/92         .565         79-129         208         64           32/32         899         100/231         .433         21/36         .583         74-103         177         55           32/15         750         88/195         .451         30/53         .566         55-100         155         37           34/34         850         83/220         .377         42/56         .750         62-90         152         35           33/19         809         81/175         .463         22/40         .550         40-100         140         36           34/4         589         47/119         .395         8/8         1.000         21-62         83         25           259/180         6904         739/1562         .473         287/454         .632         480-856         1336         320           2/2         69	30/30         955         104/217         .479         41/65         .631         81-127         208         40         97-1           32/26         916         105/183         .574         71/104         .683         68-145         213         28         103-4           32/32         1046         131/222         .590         52/92         .565         79-129         208         64         103-2           32/32         989         100/231         .433         21/36         .583         74-103         177         55         88-2           32/15         750         88/195         .451         30/53         .566         55-100         155         37         79-0           34/34         850         83/220         377         42/56         .750         62-90         152         35         101-0           33/19         809         81/175         .463         22/40         .550         40-100         140         36         85-0           34/4         589         47/119         .395         8/8         1.000         21-62         83         25         56-0           259/180         6904         739/1562         .473         <	30/30         955         104/217         .479         41/65         .631         81-127         208         40         97-1         19           32/26         916         105/183         .574         71/104         .683         68-145         213         28         103-4         24           32/32         1046         131/222         .590         52/92         .565         79-129         208         64         103-2         23           32/32         989         100/231         .433         21/36         .583         74-103         177         55         88-2         30           32/15         750         88/195         .451         30/53         .566         55-100         155         37         79-0         14           34/34         850         83/220         377         42/56         .750         62-90         152         35         101-0         18           33/19         809         81/175         .463         22/40         .550         40-100         140         36         85-0         25           34/4         589         47/119         .395         8/8         1.000         21-62         83         25	30/30         955         104/217         .479         41/65         .631         81-127         208         40         97-1         19         57           32/26         916         105/183         .574         71/104         .683         68-145         213         28         103-4         24         49           32/32         1046         131/222         .590         52/92         .565         79-129         208         64         103-2         23         63           32/32         989         100/231         .433         21/36         .583         74-103         177         55         88-2         30         60           32/15         750         88/195         .451         30/53         .566         55-100         155         37         79-0         14         45           34/34         850         83/220         377         42/56         .750         62-90         152         35         101-0         18         41           33/19         809         81/175         .463         22/40         .550         40-100         140         36         85-0         25         30           34/4         589         47/119	30/30         955         104/217         .479         41/65         .631         81-127         208         40         97-1         19         57         13           32/26         916         105/183         .574         71/104         .683         68-145         213         28         103-4         24         49         30           32/32         1046         131/222         .590         52/92         .565         79-129         208         64         103-2         23         63         32           32/32         989         100/231         .433         21/36         .583         74-103         177         55         88-2         30         60         36           32/15         750         88/195         .451         30/53         .566         55-100         155         37         79-0         14         45         15           34/34         850         83/120         .377         42/56         .750         62-90         152         35         101-0         18         41         24           33/19         809         81/175         .463         22/40         .550         40-100         140         36         85-0	30/30         955         104/217         .479         41/65         .631         81-127         208         40         97-1         19         57         13         249           32/26         916         105/183         .574         71/104         .683         68-145         213         28         103-4         24         49         30         281           32/32         1046         131/222         .590         52/92         .565         79-129         208         64         103-2         23         63         32         314           32/32         989         100/231         .433         21/36         .583         74-103         177         55         88-2         30         60         36         225           32/15         750         88/195         .451         30/53         .566         55-100         155         37         79-0         14         45         15         208           34/34         850         83/220         377         42/56         .750         62-90         152         35         101-0         18         41         24         213           33/19         809         81/175         .463

Three-point field-goals: '98, 0-2 (.000); '99, 0-0 (.000); '00, 0-0 (.000); '01, 4-17 (.235), '02, 2-4 (.500); '03, 5-12 (.417), '04, 0-3 (.000) Totals: 11-38 (.289); Playoffs: '00, 0-0 (.000), '02, 0-0 (.000), '04, 0-0 (.000)

## PEDDY, SHEY

Temple '12 HEIGHT: 5-8/WEIGHT: 147 BORN: October 28, 1988 NUMBER: 1 Acquired: Signed as a free agent on March 11, 2019. G/GS MIN FG/FGA PCT FT/FTA PCT O-D TOT AST PF-DQ STL TO BLK PTS AVG 8-13 .615 6-6 1.000 1-8 8-0 26 1.7

'19 15/0 71 8-13 Three-point field-goals: '19, 4-8 (.500)

WASHINGTON MYSTICS



#### PENN, JOCELYN

South Carolina '03 HEIGHT: 6-0/WEIGHT: 160 BORN: September 10, 1975 NUMBER: 45 Acquired: Signed as a free agent with the Washington Mystics on June 9, 2003. Departed: Released prior to the 2004 season.

YEAR	G/GS	MIN	FG/FGA	PCT	FT/FTA	PCT	O-D	TOT	AST	PF-DQ	STL	TO	BLK	PTS	AVG
'03	30/0	288	31/78	.397	22/33	.667	81-127	208	40	97-1	19	57	13	249	8.3
Three-point	field-goals:	'03, 2-13	(.154)												

#### PETERS, HALEY

Duke '14 HEIGHT: 6-3/WEIGHT: 178 BORN: September 17, 1992 NUMBER: 7 Acquired: Washington Mystics sign Haley Peters to a seven-day contract on August 6, 2017. Peters would sign two more seven-day contracts with the team before the end of the season.

Departed: Washington Mystics terminate Peters' seven day contract on August 23, 2017.

YEAR	G/GS	MIN	FG/FGA	PCT	FT/FTA	PCT	O-D	TOT	AST	PF-DQ	STL	TO	BLK	PTS	AVG
'17	2/0	8	0/1	.000	0/0	-	0-1	1	0	2-0	0	1	0	0	0.0

Three-point field-goals: '17, 0-1 (.000)

#### POWERS, AERIAL

Michigan State '16 HEIGHT: 6-0/WEIGHT: 157 BORN: January 17, 1994 NUMBER: 23 Acquired: Acquired from the Dallas Wings in exchange for Tayler Hill G/GS MIN FG/FGA PCT FT/FTA PCT O-D TOT AST 18-40 .450 '18 9/0 12-12 1.000 5-24 115 29 8 9-0 6.1 85-98 .867 '19 30/7 593 108-249 .434 34-62 96 45 48-1 25 44 343 11.4 Totals 39/7 708 126-289 .436 97-110 .882 39-86 125 53 57-1 31 51 10 398 10.2 **PLAYOFFS** 5.1 '18 14-41 .341 18-18 1.000 12-9 21 11-0 46 .451 '19 9/0 147 23-51 17-19 .895 6-24 30 9 13-0 68 7.6 .946 18-33 51 12 14 Totals 18/0 37-92 .402 35-37 24-0 6.3

 $Three-point field-goals: '18, 7-16 \ (.438); '19, 42-116 \ (.362); Totals, 49-132 \ (.371); Playoffs: '18, 0-10 \ (.000); '19, 5-19 \ (.263); Totals, 5-29 \ (.172); Playoffs: '18, 0-10 \ (.000); '19, 5-19 \ (.263); Totals, 5-29 \ (.172); Playoffs: '18, 0-10 \ (.000); '19, 5-19 \ (.263); Totals, 5-29 \ (.172); Playoffs: '18, 0-10 \ (.000); '19, 5-19 \ (.263); Totals, 5-29 \ (.172); Playoffs: '18, 0-10 \ (.000); '19, 5-19 \ (.263); Totals, 5-29 \ (.172); Playoffs: '18, 0-10 \ (.000); '19, 5-19 \ (.263); Totals, 5-29 \ (.172); Playoffs: '18, 0-10 \ (.000); '19, 5-19 \ (.263); Totals, 5-29 \ (.172); Playoffs: '18, 0-10 \ (.000); '19, 5-19 \ (.263); Totals, 5-29 \ (.172); Playoffs: '18, 0-10 \ (.000); '19, 5-19 \ (.263); Totals, 5-29 \ (.172); Playoffs: '18, 0-10 \ (.000); '19, 5-19 \ (.263); Totals, 5-29 \ (.172); Playoffs: '18, 0-10 \ (.000); '19, 5-19 \ (.263); Totals, 5-29 \ (.172); Playoffs: '18, 0-10 \ (.000); '19, 5-19 \ (.263); Totals, 5-29 \ (.172); Playoffs: '18, 0-10 \ (.000); '19, 5-19 \ (.263); Totals, 5-29 \ (.172); Playoffs: '18, 0-10 \ (.000); '19, 5-19 \ (.263); Totals, 5-29 \ (.172); Playoffs: '18, 0-10 \ (.000); Playoffs: '18, 0-10 \ (.000);$ 

#### QUINN, NOELLE

UCLA, '07 HEIGHT 6-0/WEIGHT 175 BORN: Jan. 3, 1985 NUMBER: 45 Acquired: Selected by Minnesota in the first round of the 2007 WNBA Draft. Traded from the Los Angeles Sparks to the Washington Mystics for Marissa Coleman on February 1, 2012 Departed: Signed as a free agent with the Seattle Storm in 2013(Mystics Only)

YI	EAR	G/GS	MIN	FG/FGA	PCT	FT/FTA	PCT	O-D	TOT	AST	PF-DQ	STL	TO	BLK	PTS	AVG
'1:	2	32/21	643	81/155	.523	28/36	.778	59/114	173	19	75/0	19	53	27	190	5.9
To	tals (Career)	197/128	4583	472-1141	.414	132/1762	.750	118/444	562	562	245/0	247	685	377	3184	8.7

Three Point Field Goals: '12, 31-77 (.403)

#### ROBERTS, NYREE

Old Dominion '98 HEIGHT: 6-3/WEIGHT: 209 BORN: March 10, 1976 NUMBER: 00 Acquired: Selected by Houston in the second round of the 1998 WNBA Draft on April 29, 1998. Traded to the Washington Mystics for Alessandra Santos de Oliveira on July 11, 1999.

Departed: Released to the Indiana Fever during the 1999 WNBA Expansion Draft on December 15, 1999.

YEAR	G/GS	MIN	FG/FGA	PCT	FT/FTA	PCT	O-D	TOT	AST	PF-DQ	STL	TO	BLK	PTS	AVG
'99	12/0	79	6/11	.545	5/9	.556	3-9	12	1	5-0	5	11	1	17	1.4
Three-poi	nt field-goa	ls: '99, 0-	(.000)												
(WASHIN	GTON TOT	AL)													
'99	8/0	62	6/10	.600	4/7	.571	2-8	10	1	5-0	5	10	1	16	2.0
Three-noi	nt field goa	le: '00 0	0 ( 000)												

Three-point field-goals: '99, 0-0 (.000)

# ROBINSON, ASHLEY

Three Point Field Goals: '12, 0-1 (.000); Career, 1-8 (.125)



# ROBINSON, CRYSTAL

SE Oklahoma St '96 HEIGHT: 5-11/WEIGHT: 155 Acquired: Signed as a free agent on February 8, 2006. Departed: Retired in May 2007.

BORN: January 22, 1974 NUMBER: 17

YEAR	G/GS	MIN	FG/FGA	PCT	FT/FTA	PCT	O-D	TOT	AST	PF-DQ	STL	TO	BLK	PTS	AVG
'06	27/27	727	74/184	.402	12/30	.806	18-52	70	49	83-0	33	27	0	199	7.4
PLAYOFFS															
'06	0/2	36	3/8	.375	0/0	.000	2-3	5	9	8-0	0	1	0	8	4.0

Three-point field-goals: '06, 26-92 (.283); Playoffs: '06, 2-5 (.500)

# ROBINSON, RENEE

Virginia '00 HEIGHT: 5-7/WEIGHT: 157 BORN: June 15, 1978 NUMBER: 24 Acquired: Signed as a free agent by the Washington Mystics on July 27, 2008. Departed: Waived on May 8, 2001.

YEAR	G/GS	MIN	FG/FGA PCT	FT/FTA	PCT	O-D	TOT	AST	PF-DQ	STL	TO	BLK	PTS	AVG
'00	2/0	5	0/1	4/4	1.000	0-0	0	0	3-0	1	1	0	4	2.0

Three-point field-goals: '00, 0-1 (.000)

#### RUFFIN-PRATT, TIERRA

North C	arolina '	13	HEIC	HT: 5	-10/WEI	SHT 18	33	В	ORN:	April 1	1, 199	1	١	NUMBE	ER: 44
Acquire	d: Added	d to the	e Washin	gton N	lystics tra	aining	camp ro	ster i	n 201	3.					
YEAR	G/GS	MIN	FG/FGA	PCT	FT/FTA	PCT	O-D	TOT	AST	PF-DQ	STL	TO	BLK	PTS	AVG
'13	34-0	503	51-142	.359	47-60	.783	33-62	95	26	57-0	22	22	8	150	4.4
'14	34-6	550	59-154	.383	31-44	.705	26-73	99	43	60-0	24	29	4	154	4.5
'15	32-31	765	79-213	.371	66-87	.759	25-70	95	69	82-0	27	41	11	238	7.4
'16	32-31	781	73-198	.369	71-95	.747	36-108	144	84	79-1	32	49	8	233	7.3
'17	34-34	827	84-249	.337	79-107	.738	52-128	50	79	99-0	33	50	17	247	7.3
'18	33-10	598	56/164	.341	53-62	.855	23-44	67	51	54-0	19	26	6	181	5.5
Totals	199-112	4022	402-1120	.359	347-455	.763	195-485	680	352	431-0	157	217	54	1203	6.0
PLAYOFFS	3														
'13	3-0	45	5-13	.385	7-12	.583	2-4	6	2	6/0	3	3	0	17	5.7
'14	2-0	21	0-3	.000	2-2	1.000	1-6	7	2	2/0	0	1	1	2	1.0
'15	3-3	81	9-27	.333	4-4	1.000	4-7	11	11	5/0	5	1	0	24	8.0
'17	5-5	134	16-35	.457	14-17	.824	4-21	25	12	12/0	3	5	4	46	9.2
'18	9-0	156	20-52	.385	3-3	1.000	3-17	20	7	21/0	7	9	3	47	5.2
Totals	22-8	438	50-130	.385	30-38	.789	14-55	69	34	46/0	18	19	8	136	6.2

Three Point Field Goals: '13, 1-7 (143); '14, 5-20 (250); '15, 14-43 (326); '16 16-50 (320); '17, 0-4 (.000); '18, 16-51 (.314); Totals: 52-175 (.297) Playoffs: '13, 0-0 (.000); '14, 0-1 (.000); '15, 2-6 (.333); '17, 0-0 (.000); '18, 4-17 (.235); Totals: 6-24 (.250)

# SANDERS (PRINGLE), LATOYA

North Carolina '08 HEIGHT: 6-3/WEIGHT: 170 BORN: September 11, 1986 NUMBER: 30 Acquired: Joined the Washington Mystics on July 6, 2015. Traded to the Washington Mystics from the Phoenix Mercury prior to the 2012 season.

	p														
YEAR	G/GS	MIN	FG/FGA	PCT	FT/FTA	PCT	O-D	TOT	AST	PF-DQ	STL	TO	BLK	PTS	AVG
'15	23/0	416	45-112	.402	26-34	.765	45-87	132	21	60-1	21	18	48	116	5.0
'16	4/0	69	9-18	.500	11-13	.846	4-8	12	1	12-0	3	3	10	29	7.3
'18	28/25	686	116-191	.607	53-61	.869	65-114	179	44	66-1	35	30	31	285	10.2
'19	34/34	804	87-172	.506	33-37	.892	44-142	186	66	71-0	30	29	47	207	6.1
Totals	89/59	1975	257-493	.521	123-145	.848	158-351	509	132	209-2	89	80	136	637	7.2
<b>PLAYOFFS</b>															
'15	3/1	59	4-14	.286	5-6	.833	1-8	9	4	8-1	3	3	6	13	4.3
<sup>'</sup> 18	9/9	239	27-58	.466	15-19	.789	16-36	52	20	26-0	11	5	23	69	7.7
'19	9/9	208	25-59	.424	7-8	.875	8-23	31	9	22-1	12	3	13	57	6.3
Totals	21/19	505	56-131	.427	27-33	.818	25-67	92	33	56-2	26	11	42	139	6.6

Three Point Field Goals: '15, 0-0 (---); '16, 0-0 (---); '18, 0-1 (.000); '19, 0-0 (---); Totals, 0-1 (.000); Playoffs: '15, 0-0 (---); '18, 0-0 (---); '19, 0 Totals, 0-0 (---)

WASHINGTON MYSTICS



## SANFORD, NAKIA

Kansas 's Acquired		d as a			2/WEIGI the Was					May 10 10, 200	,			NUMB	ER: 4
YEAR	G/GS	MIN	FG/FGA	PCT	FT/FTA	PCT	O-D	TOT	AST	PF-DQ	STL	TO	BLK	PTS	AVG
'03	17/0	134	20/40	.500	9/20	.450	10-16	26	1	35-0	3	20	2	49	2.9
'04	31/29	653	63/126	.500	43/75	.573	53-101	154	18	99-0	18	37	16	169	5.5
'05	27/0	293	29/60	.483	30/62	.484	15-30	45	6	50-0	10	17	11	88	3.3
'06	34/19	885	112/216	.519	77/125	.616	69-134	203	36	118-0	28	72	21	301	8.9
'07	34/31	994	123/232	.530	129/194	.665	100-142	242	23	141-0	27	88	28	375	11.0
'08	34/28	795	90/199	.452	49/123	.398	77-116	193	40	138-0	21	83	11	229	6.7
'09	34/13	663	77/164	.470	59/102	.578	55-92	147	22	109-1	26	73	14	213	6.3
10	34/22	608	76/159	.478	53/76	.697	51-92	143	25	100-0	25	68	8	205	6.0
TOTALS	211/120	4420	514/1037	.496	396/701	.565	379-631	1010	146	690-1	133	384	103	1424	6.7
PLAYOFFS															
'04	3/3	62	4/12	.333	5/6	.833	8-11	19	0	12-0	2	7	1	13	4.3
'06	2/2	59	5/15	.333	3/9	.333	7-9	16	1	5-0	3	2	1	13	6.5
'09	2/0	35	5/7	.714	0/2	.000	3-2	5	3	10-0	0	2	1	10	5.0
10	2/1	28	5/7	.714	1/2	.500	3/3	6	1	8-0	1	2	1	11	5.5
TOTALS	7/5	156	14/34	.412	8/19	.421	18-22	40	4	27-0	5	11	3	36	5.1

Three Point Field Goals: '03, 0-0 (.000); '04, 0-0 (000); '05, 0-0 (000), '06, 0-0 (000); '07, 0-0 (.000); '08, 0-0 (.000); '09, 0-0 (.000); Playoffs: '04, 0-0 (.000); '06, 0-0 (000); '09, 0-0 (.000); '09, 0-0 (.000); '08, 0-0

# SANTOS DE OLIVEIRA, ALESSANDRA

HEIGHT: 6-5/WEIGHT: 181 BORN: December 2, 1973 NUMBER: 11 Acquired: Signed with the WNBA and was acquired by the Washington Mystics on January 27, 1997. Departed: Traded to the Houston Comets for Nyree Roberts on July 11, 1999.

YEAR	G/GS	MIN	FG/FGA	PCT	FT/FTA	PCT	O-D	TOT	AST	PF-DQ	STL	TO	BLK	PTS	AVG
'98	16/12	481	63/122	.516	50/108	.463	60-69	129	1	45-1	12	55	7	176	11.0
'99	13/6	216	22/39	.564	7/22	.318	19-23	42	1	25-0	1	16	2	51	3.9
TOTALS	29/18	1178	85/161	.528	57/130	.438	79-92	171	2	70-1	13	71	9	227	7.8

Three-point field-goals: '98, 0-0 (.000), '99, 0-0 (.000)

#### SAURET, AUDREY

HEIGHT: 6-2/WEIGHT: 146 BORN: October 31, 1976 NUMBER: 6 Acquired: Signed with the WNBA and assigned to the Washington Mystics on May 12, 1999. 
 YEAR
 G/GS
 MIN
 FG/FGA
 PCT
 FT/FTA
 PCT
 O-D
 TOT
 AST
 PF-DQ
 STL
 TO
 BLK
 PTS

 '01
 25/3
 455
 33/111
 .297
 7/24
 .292
 11-31
 42
 43
 39-0
 24
 41
 4
 76
 3.0 Three-point field-goals: '01, 3-26 (.115)

#### SHULER, ADRIENNE

Georgia '91 HEIGHT: 5-6/WEIGHT: 153 BORN: April 24, 1969 NUMBER: 30 Acquired: Signed by the WNBA and assigned to the Washington Mystics on May 8, 1998. Departed: Waived on May 6, 1999.

FT/FTA PCT O-D TOT AST PF-DQ STL YEAR G/GS MIN FG/FGA PCT BLK PTS AVG 25/12 363 31/84 .369 14/17 .824 12-40 52 48 52-0 23 '98 41 89 3.6

Three-point field-goals: '98, 13-38 (.342)

#### SIMMS, JENNIE

Old Dominion '17 HEIGHT: 6-0/WEIGHT: 165 BORN: April 21, 1994 NUMBER: 25 Acquired: Signed by the Washington Mystics on April 19, 2017 Departed: Waived by the Washington Mystics on July 27, 2017 G/GS MIN FG/FGA PCT FT/FTA PCT O-D TOT AST PF-DQ STL 10/0 50 2/12 .167 8/10

.800 5-6 11 1-0

Three-point field-goals: '17, 0-3 (.000); Totals. 0-3 (.000)

# SMITH, AIYSHA

LSU '03 HEIGHT: 6-2/WEIGHT: 176 BORN: July 18, 1980 NUMBER: 31 Acquired: First round (7th overall) by the Washington Mystics in the 2003 WNBA Draft on April 26, 2003. Departed: Retired prior to the 2005 season.

YEAR	G/GS	MIN	FG/FGA	PCT	FT/FTA	PCT	O-D	TOT	AST	PF-DQ	STL	TO	BLK	PTS	AVG
'03	31/2	422	41/120	.342	17/34	.500	21-44	65	10	44-0	11	26	9	104	3.4
'04	29/3	403	42/103	.408	22/34	.647	26-43	69	15	38-0	17	21	12	115	4.0
TOTALS	60/5	825	83/223	.375	39/68	.574	47-87	134	25	82-0	28	47	21	219	3.7
PLAYOFFS	;														
'04	3/0	53	5/15	.333	4/5	.800	5-3	8	1	5-0	1	4	0	15	5.0

Three-point field-goals: '03, 5-34 (.147); '04, 14-50 (.355), Playoffs: '04, 1-4 (.250)



# SMITH, CRYSTAL

lowa HEIGHT: 5-6/WEIGHT: 121 BORN: March 12, 1984 NUMBER: 25 Acquired: Signed as a free agent during the 2008 season.

Departed: Released prior to the 2009 season.

 YEAR
 G/GS
 MIN
 FG/FGA
 PCT
 FT/FTA
 PCT
 O-D
 TOT
 AST
 PF-DQ
 STL
 TO
 BLK
 PTS
 AVG

 '08
 29/4
 393
 39/110
 .355
 14/38
 .806
 10-18
 28
 25
 43-0
 14
 34
 2
 121
 4.3

#### SMITH, KATIE

Ohio State '96 HEIGHT: 5-11/WEIGHT: 175 BORN: June 4, 1974 NUMBER: 30

Acquired: Signed as a free agent with the Washington Mystics on March 16,2010

Departed: SIgned as a free agent with the Seattle Storm on April 29,2011

(Mystics Only)

YEAR	G/GS	MIN	FG/FGA	PCT	FT/FTA	PCT	O-D	TOT	AST	PF-DQ	STL	TO	BLK	PTS	AVG
10	33/33	101	109/276	.395	42/55	.764	13-57	70	85	94-0	24	53	5	314	9.5
Playoffs															
10	2/2	55	4/12	.333	5/6	.833	2-6	8	2	7-0	1	3	0	14	7.0

Three Point Field Goals: '10, 54-149 (.362); Three Point Field Goals: Playoffs: '10, 1-7 (.143)

#### SMITH-TAYLOR, CHARLOTTE

UNC '95 HEIGHT: 6-0/WEIGHT: 148 BORN: August 23, 1975 Number: 3 Acquired: Signed as a free agent on April 13, 2005

 YEAR
 GGS
 MIN
 FG/FGA
 PCT
 FT/FTA
 PCT
 O-D
 TOT
 AST
 PF-DQ
 STL
 TO
 BLK
 PTS
 AVG

 05
 34/34
 1036
 87/190
 .458
 30/46
 .652
 34-94
 128
 71
 93-0
 11
 46
 11
 246
 7.2

#### SNOW, MICHELLE

TENNESSEE '02 HEIGHT: 6-5/WEIGHT: 158 BORN: March 20, 1980 NUMBER: 2 Acquired: First round (7th overall) by the Washington Mystics in the 2003 WNBA Draft on April 26, 2003. Departed: Retired prior to the 2005 season.

YEAR	G/GS	MIN	FG/FGA	PCT	FT/FTA	PCT	O-D	TOT	AST	PF-DQ	STL	TO	BLK	PTS	AVG
'12	32/21	643	81/155	.523	28/36	.778	59/114	173	19	75/0	19	53	27	190	5.9
'13	34/18	571	73/154	.474	28/34	.824	50/113	163	20	78/0	16	34	25	174	5.1
TOTALS (CAREER)	400/306	9465	1318/2604	1.506	720/1021	.705	707/1772	2 2479	437	1108/0	263	719	402	3358	8.4
PLAYOFFS															
Totals	3/0	37	4/11	.364	2/2	1.000	4/13	17	1	4/0	1	3	5	10	3.3
Three Point	Field Goal	s: '12, 0-	1 (.000) Play	offs: '13, 0	0-0 (.000)										

# SOBRAL, LEILA

Brazil HEIGHT: 6-1/WEIGHT: 172 BORN: November 11, 1974 NUMBER: 32 Acquired: Signed by the Mystics on June 10, 1998.

Departed: Waived on July 31, 1998.

 YEAR
 G/GS
 MIN
 FG/FGA
 PCT
 FT/FTA
 PCT
 O-D
 TOT
 AST
 PF-DQ
 STL
 TO
 BLK
 PTS
 AVG

 '98
 14/0
 71
 6/25
 .240
 9/13
 .692
 3-7
 10
 6
 14-0
 5
 9
 2
 24
 1.7

Three-point field-goals: '98, 3-11 (.273)

#### STILL, VALERIE

Kentucky '83 HEIGHT: 6-1/WEIGHT: 155 BORN: May 14, 1961 NUMBER: 12 Departed: Retired in 2000.

 YEAR
 G/GS
 MIN
 FG/FGA
 PCT
 FT/FTA
 PCT
 O-D
 TOT
 AST
 PF-DQ
 STL
 TO
 BLK
 PTS
 AVG

 99
 23/6
 282
 12/49
 .245
 7/19
 .368
 16-27
 43
 6
 38-0
 4
 20
 4
 31
 1.3

Three-point field-goals: '99, 0-3 (.000)

# STOCKS, TAMARA

WASHINGTON MYSTICS

#TOGETHERDC

Three-point field-goals: '01, 0-0 (.000)



#### TAYLOR, ASIA

Louisville '14 HEIGHT: 6-1/WEIGHT: 167 BORN: August 22, 1991 NUMBER: 31 Acquired: Signed by the Washington Mystics on February 8, 2017

Departed: Waived May 2018

YEAR	G/GS	MIN	FG/FGA	PCT	FT/FTA	PCT	O-D	TOT	AST	PF-DQ	STL	TO	BLK	PTS	AVG
'17	24-0	160	13/40	.325	19-26	.731	18-26	44	9	20-0	7	11	2	45	1.9
PLAYOFFS															
'17	4-0	7	1/1	1.000	2-5	.400	1-2	3	0	1-0	1	0	0	4	1.0

Three-point field-goals: '17, 0-2 (.000); Total, 0-2 (.000); Playoffs: '17, 0-0 (.000); Total, 0-0 (.000)

#### TEASLEY, NIKKI

UNC '02 HEIGHT: 6-0/WEIGHT: 169 BORN: March 22, 1979 NUMBER: 42 Acquired: By trade from the Los Angeles Sparks.

Departed: Released following the 2007 season.

YEAR	G/GS	MIN	FG/FGA	PCT	FT/FTA	PCT	O-D	TOT	AST	PF-DQ	STL	TO	BLK	PTS	AVG
'06	34/34	975	118/318	.371	76/92	.826	13-76	89	183	81-1	44	77	11	364	10.7
'07	33/33	746	51/152	.336	42/45	.933	19-54	73	109	80-0	23	62	6	172	5.2
TOTALS	67/67	1721	169/470	.359	118/137	.861	32-130	162	292	162-0	67	139	17	536	8.0
PLAYOFFS	3														
'06	2/2	66	7/19	.368	6/7	.857	1-14	15	8	5-0	1	7	0	20	10.0
Three-poin	t field-goa	ls: '06, 52	2-151 ( 344):	Playoffs	'06 0-9 (00	(0)									

#### TEILANE, ZANE

Western Illinois '06 HEIGHT: 6-7/WEIGHT: 169 BORN: September 24, 1983 NUMBER: 14 Acquired: Signed as a free agent.

Departed: Released prior to the 2009 season.

YEAR	G/GS	MIN	FG/FGA	PCT	FT/FTA	PCT	O-D	TOT	AST	PF-DQ	STL	TO	BLK	PTS	AVG
'06	16/0	105	14/26	.538	1/2	.500	11-16	27	1	18-0	3	4	3	29	1.8
PLAYOFFS															
'06	2/0	2	0/1	.000	0/0	.000	0-0	0	0	0-0	0	0	0	0	0

Three-point field-goals: '06, 0-0 (000); Playoffs: '06, 0-0 (000)

#### THOMAS, JASMINE

Duke '11 HEIGHT 5-9/WEIGHT 140 BORN: Sept. 30, 1989 NUMBER: 5
Acquired: Traded to the Washington Mystics on April 29, 2011 from the Seattle Storm
Departed: Traded to the Atlanta Dreams prior to the 2013 season

YEAR	G/GS	MIN	FG/FGA	PCT	FT/FTA	PCT	O-D	TOT	AST	PF-DQ	STL	TO	BLK	PTS	AVG
'11	34/6	655	85/241	.353	24/36	.667	13/60	73	64	60	25	55	9	218	6.4
PLAYOFFS															
'06	2/0	2	0/1	.000	0/0	.000	0-0	0	0	0-0	0	0	0	0	0

Three Point Field Goals: '11, 24-77 (.312)

# THOMAS, KRYSTAL

HEIGHT: 6-5/WEIGHT: 210 BORN: June 10, 1989 NUMBER: 34 Acquired: Signed offer sheet with the Washington Mystics on February 3, 2017 O-D TOT AST PF-DQ STL FG/FGA PCT FT/FTA PCT PTS 17 111-217 328 34/30 888 98-180 .544 41-68 .603 33 96-0 17 48 38 237 7.0 118 24/7 18-42 .429 7-11 .636 22-37 59 45-0 19 43 1.8 Totals 58/37 1125 116-222 .523 48-79 .608 133-254 387 37 141-0 21 67 40 280 4.8 PLAYOFFS 17 5/5 133 11-19 .579 6-12 .500 13-28 41 20-0 28 5.6 '18 3/0 0-2 .000 0-0 0-0 0 0 0.0 140 .500 Totals 8/5 11-21 .524 6-12 13-32 45 20-0 3.5

# THORNTON, KAYLA

Texas-El Paso '14 HEIGHT: 6-1/WEIGHT: 190 BORN: October 20, 1992 NUMBER: 5 Acquired: Assigned to the Washington Mystics on April 29, 2002.

Departed: Not offered contract by the Washington Mystics prior to the 2003 season.

YEAR	G/GS	MIN	FG/FGA	PCT	FT/FTA	PCT	O-D	TOT	AST	PF-DQ	STL	TO	BLK	PTS	AVG
15	10/0	88	9/27	.333	4/6	.667	12/9	21	1	12/0	3	5	3	22	2.2

Three-point field-goals: '15, 0-1 (.000)



#### TOLIVER, KRISTI

Maryland '09 HEIGHT: 5-7/WEIGHT: 130 BORN: January 27, 1987 NUMBER: 20 Acquired: Signed contract with the Washington Mystics on February 7, 2017

Departed: Signed as a free agent with the Los Angeles Sparks prior to the 2020 season

	_		0			_									
YEAR	G/GS	MIN	FG/FGA	PCT	FT/FTA	PCT	O-D	TOT	AST	PF-DQ	STL	TO	BLK	PTS	AVG
'17	34/34	898	138-339	.407	52-60	.867	11-56	67	115	65-0	23	62	8	404	11.9
'18	33/33	1087	149-344	.433	89-97	.918	5-71	76	146	54-0	40	72	1	459	13.9
'19	23/23	678	116-235	.494	30-35	.857	11-56	67	137	31-0	27	47	2	298	13.0
Totals	90/90	2663	403-918	.439	171-192	.891	27-183	210	398	150-0	90	181	11	1161	12.9
PLAYOFFS															
'17	5/5	159	30-80	.375	12-12	1.000	3-9	12	21	8-0	4	12	2	89	17.8
'18	9/9	330	47-121	.388	16-19	.842	4-19	23	40	16-0	10	21	0	125	13.9
'19	9/6	286	44-101	.436	21-24	.875	2-13	15	47	19-0	2	20	0	128	14.2
Totals	23/20	775	121-302	.401	49-55	.891	9-41	50	108	43-0	16	53	2	342	14.9

Three-point field-goals: '17, 76-225 (.338); '18, 72-200 (.360); '19, 36-100 (.360); Totals, 184-525 (.350); Playoffs: '17, 17-42 (.405); '18, 15-64 (.234); '19, 19-48 (.396); Totals, 51-154 (.331)

#### VAUGHN, KIA

Rutgers '		d cont			-4/WEIG ashingtor			Januar 2017	y 24, 1	1987		NUME	BER: 9		
YEAR	G/GS	MIN	FG/FGA	PCT	FT/FTA	PCT	O-D	TOT	AST	PF-DQ	STL	TO	BLK	PTS	AVG
'13	34-15	680	99-233	.425	35-46	.761	50-126	176	22	78-0	24	52	37	233	6.9
'14	33-33	795	135-295	.458	26-41	.634	60-147	207	39	75-1	31	47	15	296	9.0
'15	20-1	355	46-102	.451	22-33	.667	22-62	84	20	41-0	7	25	7	114	5.7
'16	34-4	672	97-193	.503	21-28	.750	41-106	147	21	49-0	20	32	18	215	6.3
TOTALS	121-53	2502	377-823	.458	104-148	.703	173-441	614	102	243-1	82	156	77	858	7.0
PLAYOFFS															
'13	3-3	75	12-26	.462	0-0	.000	2-13	15	2	9-0	2	4	2	24	8.0
'14	2-2	46	3-10	.300	1-2	.500	3-7	10	1	7-0	1	4	0	7	3.5
'15	3-0	50	7-13	.538	5-6	.833	4-9	13	1	4-0	0	2	0	19	6.3
Totals	8-5	171	22-49	.449	6-8	.750	9-29	38	4	20-0	3	10	2	50	5.9

## VAUGHN, KRYSTAL

VCU '08 HEIGHT: 6-0/WEIGHT: 160 Acquired: Third round of the 2008 WNBA draft.

BORN: September 8, 1986

NUMBER: 5

Departed: Waived prior to the 2009 season

YEAR G/GS MIN FG/FGA PCT FT/FTA PCT O-D TOT AST PF-DQ STL TO BLK PTS AVG
08 15/0 78 3/19 .158 0/2 .000 4.11 15 0 6-0 2 10 2 12 0.8

#### WALKER, DEMYA

Virginia '99 HEIGHT 6-3/WEIGHT 200 BORN: Nov. 28, 1977 NUMBER: 11 Acquired: Signed as a free agent on July 25, 2011

Departed: Signed as a free with the New York Liberty prior to the 2012 season

 YEAR
 G/GS
 MIN
 FG/FGA
 PCT
 FT/FTA
 PCT
 O-D
 TOT
 AST
 PF-DQ
 STL
 TO
 BLK
 PTS
 AVG

 11
 20/5
 409
 49/125
 .392
 28/38
 .737
 36/44
 80
 24
 60
 8
 34
 7
 126
 6.3

Three Point Field Goals: '11, 0-3 (.000)

# WALKER-KIMBROUGH, SHATORI

Maryland '17 HEIGHT 5-11/WEIGHT: 140 BORN: May 18, 1995 NUMBER: 32 Acquired: Drafted by the Washington Mystics with the sixth overall pick in the 2017 WNBA Draft, signed contract on April 20, 2017

Departed: Traded to the New York Liberty in three-team deal in which the Mystics acquired Tina Charles prior to the 2020 season

YEAR	G/GS	MIN	FG/FGA	PCT	FT/FTA	PCT	O-D	TOT	AST	PF-DQ	STL	TO	BLK	PTS	AVG
'17	27/8	336	36-97	.371	35-41	.854	7-23	30	12	26-0	15	17	4	118	4.4
'18	19/1	168	24-56	.429	12-12	1.000	3-12	15	8	8-0	7	15	6	67	3.5
'19	34/1	580	76-176	.432	53-57	.930	17-36	53	42	41-0	28	34	8	227	6.7
Totals	80/10	1084	136-329	.413	100-110	.909	27-71	98	62	75-0	50	66	18	412	5.2
PLAYOFFS															
'17	3/0	6	0-1	.000	0-0		0-0	0	0	0-0	0	0	0	0	0.0
'18	4/0	9	3-3	1.000	0-0		0-1	1	0	0-0	1	1	0	6	1.5
'19	8/0	56	7-17	.412	2-2	1.000	0-3	3	3	4-0	2	4	1	19	2.4
Totals	15/0	70	10-21	.476	2-2	1.000	0-4	4	3	4-0	3	5	1	25	1.7

Three-point field-goals: '17, 11-33 (.333); '18, 7-23 (.304); '19, 22-71 (.310); Totals, 18-56 (.321); Playoffs: '17, 0-0 (---); '18, 0-0 (---); '19, 3-7 (.429); Totals, 3-7 (.429)

WASHINGTON MYSTICS



#### WALSETH, MAREN

Penn State '01 HEIGHT: 6-2/WEIGHT: 181 BORN: October 28, 1978 NUMBER: 44 Acquired: Assigned to the Washington Mystics on April 29, 2002.

Departed: Not offered contract by the Washington Mystics prior to the 2003 season.

YEAR	G/GS	MIN	FG/FGA	PCT	FT/FTA	PCT	O-D	TOT	AST	PF-DQ	STL	TO	BLK	PTS	AVG
'02	18/0	104	6/25	.240	0/2	.000	7-14	21	7	8-0	2	9	0	13	0.7
PLAYOFFS	3														
'02	1/0	7	0/2	.000	0/0		0-0	0	1	1-0	0	1	1	0	0.0

Three-point field-goals: '02, 1-7 (.143); Playoffs: '02, 0-0 (.000)

#### WASHINGTON, TONYA

Florida '00 HEIGHT: 6-0/WEIGHT: 165 BORN: December 30, 1977 NUMBER: 4 Acquired: Second round (18th overall) of the 2000 WNBA Draft on April 25, 2000. Departed: Waived by the Washington Mystics.

YEAR	G/GS	MIN	FG/FGA	PCT	FT/FTA	PCT	O-D	TOT	AST	PF-DQ	STL	TO	BLK	PTS	AVG
00	19/0	103	8/29	.276	4/6	.667	6-8	14	5	4-0	2	4	0	26	1.4
'01	30/2	336	41/114	.360	9/11	.818	19-24	43	10	5-0	4	14	2	101	3.4
'02	25/0	291	28/86	.326	11/13	.846	27-11	38	15	6-0	3	16	2	73	2.9
TOTALS	74/2	730	77/229	.336	24/30	.800	52-43	95	30	15-0	9	34	4	200	2.7
PLAYOFFS															
'00	1/0	4	0/0		0/0		0-0	0	0	1-0	0	1	0	0	0.0
'02	4/0	52	7/14	.500	4/5	.800	1-2	3	2	4-0	3	1	0	20	5.0
Three-point	t field-goa	ls: '00, 6-	14 (.429); '0	1, 10-29 (	.345); '02, 6	-18 (.333	); Totals: 2	2-61 (.3	61); Play	offs: 0-0	(.000); '0	2, 2-5 (.4	00)		

#### WEISNER, JAMIE

Oregon State '16 HEIGHT: 5-10 BORN: August 9, 1994 NUMBER: 41 Acquired: Signed by the Washington Mystics on May 24, 2016

Departed: Waived by the Washington Mystics on August 24, 2016

YEAR	G/GS	MIN	FG/FGA	PCT	FT/FTA	PCT	O-D	TOT	AST	PF-DQ	STL	ТО	BLK	PTS	AVG
'16	7/0	25	4/9	.444	2/2	1.000	1/2	3	2	5/0	0	3	0	12	1.7

Three-point field-goals: '16, 2-4 (.500)

# WHITTLE, JENNIFER

HEIGHT: 6-5 BORN: September 5, 1973 NUMBER: 12 Acquired: Fourth round (37th overall) in the 1999 WNBA Draft on May 4, 1999. Departed: Waived on July 1, 1999.

YEAR G/GS MIN FG/FGA PCT FT/FTA PCT O-D TOT AST PF-DQ STL BLK PTS AVG 99 3/0 18 0/2 .000 0/0 .000 0-3 Three-point field-goals: '00, 6-14 (.429); '01, 10-29 (.345), Totals: 16-43 (.372) 0-3 1-0 0.0 3 0

#### WILLIAMS, RITA

HEIGHT: 5-6/WEIGHT: 135 Connecticut '98 BORN: January 14, 1976 Acquired: Selected by the Washington Mystics in the second round (13th overall) of the 1998 WNBA Draft on

Departed: Released to the Indiana Fever during the 1999 WNBA Expansion Draft on December 15, 1999.

YEAR	G/GS	MIN	FG/FGA	PCT	FT/FTA	PCT	O-D	TOT	AST	PF-DQ	STL	TO	BLK	PTS	AVG
'98	30/18	712	41/127	.323	38/60	.633	13-55	68	69	51-0	63	69	2	132	4.4
'99	31/0	312	31/62	.500	23/36	.639	7-30	37	30	41-0	21	26	1	104	3.4
TOTALS	61/18	1024	72/189	.381	61/96	.635	20-85	105	99	92-0	84	95	3	236	3.9

Three-point field-goals: '98, 12-55 (.218), '99, 19-34 (.559); Totals: 31-89 (.348)

# WISDOM-HYLTON, LINDSAY

Purdue '09 HEIGHT 6-2/ WEIGHT 186 BORN: May 26, 1986 NUMBER: 14 Acquired: Signed as a free agent on May 14, 2012 Departed: Retired

G/GS MIN FG/FGA PCT FT/FTA PCT BLK PTS 32 4.0 '12 34/2 501 61/127 .480 14/19 .737 41/56 97 52/0 24 40 Totals 124/3 1414 171/361 .474 54/80 .675 119/182 301

Three Points Field Goals: '12, 0-1 (.000); Careers 1-5 (.200)





# MYSTICS TIMELINE

- October 1, 1997 Washington, DC, is selected as a potential city for a WNBA team. The city must meet certain WNBA expansion criteria including season ticket sales, marketing and advertising commitments.
- November 11, 1997 The NBA approves the selection of Washington as the home of an expansion team for the 1998 WNBA season. Washington Sports and Entertainment, which runs the NBA's Washington Wizards and NHL's Washington Capitals, will operate the team and home games will be played at MCI Center.
- December 16, 1997 In keeping with the magical theme of the Washington Wizards, WSELP Chairmen Abe Pollin announces that Washington's WNBA team will be called the Mystics.
- December 29, 1997 Jim Lewis, who coached at George Mason University for 14 seasons, is named the Mystics first head coach.
- January 21, 1998 The Mystics logo is unveiled. The team colors are blue, black and bronze.
- January 27, 1998 Nikki McCray and Alessandra Santos de Oliveira are introduced as the first two players on the Mystics' inaugural roster.
- February 18, 1998 With the first pick in the expansion draft, the Mystics select Heidi Burge, formally of the L.A. Sparks. The Mystics also add Penny Moore (Charlotte Sting), Deborah Carter (Utah Starzz), and Tammy Jackson (Houston Comets).
- March 9, 1998 The WNBA announces that the Washington Mystics will have the third pick in the WNBA Draft on April 29.
- March 25, 1998 Cathy Parson is named assistant coach of the Washington Mystics.
- June 10, 1998 The Mystics announce their opening day roster of Deborah Carter, Murriel Page, Alessandra Santos de Oliveira, Keri Chaconas, Nikki McCray, Rita Williams, Penny Moore, Tammy Jackson, Adrienne Shuler, Leila Sobral, Heidi Burge, and La'Shawn Brown.
- June 19, 1998 The Mystics set a WNBA attendance record, hosting a sellout crowd of 20,674 for the home opener against the Utah Starzz. With an 85-76 victory, the Mystics record the first-ever franchise win.
- July 23, 1998 Mystics relieve Head Coach Jim Lewis of his coaching responsibilities. Assistant Coach Cathy Parson takes over his responsibilities on an interim basis.
- August 18, 1998 The Mystics set a new WNBA record for attendance in their inaugural season. Close to 240,000 fans attended the Mystics 15 home games.
- October 28, 1998 After finishing their inaugural season 3-27, the Mystics are awarded the first pick in the 1999 WNBA Draft.
- February 18, 1999 Nancy Darsch is named head coach of the Mystics.
- March 3, 1999 The Mystics name Melissa McFerrin assistant coach.
- April 29, 1999 The WNBA and its players sign the league's first collective bargaining agreement.

- May 4, 1999 With the first pick in the 1999 WNBA Draft, the Mystics select Chamique Holdsclaw. Rounding out their picks are Shalonda Enis, Andrea Nagy and Jennifer Whittle.
- May 11, 1999 Jenny Boucek is hired as assistant coach.
- July 6, 1999 Chamique Holdsclaw and Nikki McCray are selected as starters for the WNBA Inaugural All-Star Game.
- July 14, 1999 USA Basketball selects Nikki McCray and Chamique Holdsclaw to participate on the USA Basketball Senior Women's National Team.
- August 21, 1999 The Mystics finish the 1999 season 12-20, narrowly missing the playoffs. They improve their record by nine wins.
- August 28, 1999 Chamique Holdsclaw is named the 1999 WNBA Rookie of the year.
- September 5, 1999 Chamique Holdsclaw is named to the All-WNBA Second Team
- January 19, 2000 The Mystics acquire F Vicky Bullett from Charlotte in a trade that sends F Shalonda Enis and the Mystics' third-round draft pick during the 2000 WNBA Draft to Charlotte.
- April 7, 2000 Tyrone Beaman is hired as an assistant coach.
- April 25, 2000 With the second and 18th picks in the 2000 WNBA Draft, the Mystics select Tausha Mills and Tonya Washington.
- July 14, 2000 Nancy Darsch resigns as head coach of the Washington Mystics.
  Wizards Director of Player Personnel Darrell Walker is named interim head coach for the remainder of the 2000 WNBA season.
- August 9, 2000 The Mystics finish the 2000 regular season 14-18, and qualify for the playoffs.
- August 14, 2000 The Mystics lose to the New York Liberty in the first round of the playoffs, 0-2, ending their 2000 season, the most successful to date.
- December 20, 2000 Mystics General Manager Melissa McFerrin announces Tom Maher as head coach for the 2001 season.
- February 6, 2001 The Mystics hire Marianne Stanley as an assistant coach.
- April 20, 2001 The Mystics select guard Coco Miller in the first round (9th overall) pick of the 2001 WNBA Draft. The Mystics also select F/C Tamara Stocks (25th overall), G Jamie Lewis (41st overall) and F Elena Karpova (44th overall).
- June 3, 2001 Opening night at the MCI Center, the Mystics unveil their third consecutive WNBA Attendance Champions banner in front of 17,310 fans. The Mystics honor Katherine Graham and Leslie Visser at halftime for paving the way for women in the media. The Mystics beat the Seattle Storm 68-63.
- June 25, 2001 The WNBA announces that the Mystics and the MCI Center will host the 2002 All-Star Game.
- July 3, 2001 The Mystics' 72-69 win over the Seattle Storm makes WNBA history as the longest WNBA game. It took four overtimes and two hours and 46 minutes to complete.



- July 8, 2001 Chamique Holdsclaw is the top vote getter in the 2001 WNBA All-Star balloting. Holdsclaw receives 105,006 votes. Holdsclaw and Nikki McCray are selected as starters for the Eastern Conference All-Star Team.
- July 10, 2001 The Mystics activate Markita Aldridge and Tamara Stocks and place Chamique Holdsclaw (stress-related reaction in her right foot) and Cass Bauer-Bilodeau (right knee chondromalacia) on the injured list.
- July 21, 2001 The team activates Chamique Holdsclaw and places Markita Aldridge on the injured list with a left knee effusion.
- August 8, 2001 The Mystics celebrate their one millionth fan during the game against the Miami Sol. The Mystics are the first WNBA team to reach one million fans in just four seasons.
- December 5, 2001 The Mystics acquire the fourth overall selection in the 2002 WNBA Draft as well as the 36th overall pick and F Angie Braziel in exchange for the 17th and 49th overall selections and G Nikki McCray. With the trade, the Mystics hold two first-round picks (third and fourth) and two third-round picks (33rd and 36th) in the 2002 Draft.
- January 4, 2002 Melissa McFerrin and Tom Maher resign as general manager and head coach, respectively.
- April 4, 2002 Washington Sports and Entertainment President Susan O'Malley announces the hiring of Marianne Stanley as head coach of the Mystics and Pat Summitt as the team's player personnel consultant.
- April 19, 2002 The Washington Mystics select Stacey Dales-Schuman (third overall pick), Asjha Jones (fourth overall pick), LaNisha Cartwell (33rd overall pick), and Teresa Geter (36th overall pick) in the 2002 WNBA Draft.
- April 29, 2002 The Mystics announce Linda Hill-MacDonald and Ledell Eackles as assistant coaches.
- January 31, 2003 Marianne Stanley renews her contract with the Mystics.
- April 24, 2003 With the eighth pick in the 2003 WNBA Dispersal Draft, the Washington Mystics select Jenny Mowe, formerly of the dissolved Portland Fire team.
- April 25, 2003 With the seventh overall pick in the 2003 WNBA Draft, the Washington Mystics select Aiysha Smith. In the second round, the Mystics select Zuzana Zirkova with the 21st overall pick. In the third round, the Mystics select Trish Juhline with the 32nd overall pick and Tamara Bowie with the 36th overall pick.
- May 6, 2003 Pat Summitt renews her contract with the Washington Mystics to serve as player personnel consultant.
- May 31, 2003 Chamique Holdsclaw scores her 2,000th point and 1,000th rebound in the same game. She is the first player to do so.
- June 13, 2003 Murriel Page surpasses the 1,000-rebound mark when she pulls down a game-high 11 rebounds vs. Connecticut.
- June 30, 2003
  - Chamique Holdsclaw is named a starter on the All-Star Team for the fifth time. She has been selected to the All-Star Team every season since her rookie year in 1999.

- January 6, 2004 The Mystics select Chasity Melvin with the second pick in the 2004 WNBA Dispersal Draft.
- January, 21, 2004 Marianne Stanley and Linda Hill-MacDonald resign as head coach and assistant coach, respectively.
- February, 10, 2004 The Mystics sign Chasity Melvin.
- February 17, 2004 The Washington Mystics hire Michael Adams as the new head coach.
- March 7, 2004 Linda Hargrove joins the Mystics coaching staff as an assistant coach.
- March 30, 2004 Stephanie Ready joins the Mystics coaching staff as an assistant coach. Ledell Eackles also returns to the team as assistant coach.
- March 25, 2004 The Mystics trade F Asjha Jones to the Connecticut Sun in a three-team trade for Phoenix Mercury G Tamicha Jackson.
- April 17, 2004 With the second overall pick, the Mystics select Alana Beard in the first round of the 2004 WNBA Draft. In the second round, the Mystics select Kaayla Chones with the 15th overall pick. In the third round, the Mystics select Evan Unrau with the 28th overall pick.
- February 2, 2005 G Stacey Dales-Schuman retires.
- February 25, 2005 Linda Hargrove is named general manager of the Washington Mystics.
- March 21, 2005 F Chamique Holdsclaw is traded to the Los Angeles Sparks for F DeLisha Milton-Jones and the 13th overall pick in the 2005 WNBA draft.
- April 6, 2005 Marynell Meadors and Jeff House are named assistant coaches.
- April 15, 2005 Head Coach Michael Adams resigns.
- April 16, 2005 The Mystics select G Temeka Johnson with the sixth overall pick in the 2005 WNBA Draft. In the second round, the Mystics select G Erica Taylor. In the third round, the Mystics select F Tashia Morehead
- April 21, 2005 Richie Adubato is named the new head coach of the washington Mystics.
- May 25, 2005 Washington Sports and Entertainment Chairman Abe Pollin sells the Washington Mystics to Lincoln Holdings LLC; Sheila Johnson will lead the franchise.
- February 8, 2006 The Mystics sign F Crystal Robinson.
- February 16, 2006 The Mystics re-sign G Coco Miller.
- March 1, 2006 F Murriel Page and G Temeka Johnson, the fifth pick in the 2006 WNBA Draft, are traded to the Los Angeles Sparks for G Nikki Teasley and the number-eight pick.
- January 16, 2007 The WNBA announces that Washington will host the 2007 All-Star Game on July 15. It will be the second time that DC hosts the All-Star Game.

WASHINGTON MYSTICS



# MYSTICS TIMELINE

- April 4, 2007 The Washington Mystics select F Bernice Mosby with the sixth overall pick in the WNBA Draft. The Mystics also select G Megan Vogel (19th overall) and C Gillian Goring (33rd overall).
- May 24, 2007 The Mystics trade C Chasity Melvin for G/F Monique Currie from the Chicago Sky.
- July 15, 2007 Alana Beard and DeLisha Milton-Jones are named to the All-Star Team for the game being played in Washington, D.C.
- May 31, 2007 Guard Crystal Robinson retires and joins the Mystics' coaching staff
- June 1, 2007 Head Coach Richie Adubato resigns; Wayne "Tree" Rollins is named interim head coach.
- February 25, 2008 Alana Beard signs with the Mystics.
- April 9, 2008 The Washington Mystics select F Crystal Langhorne with the sixth overall pick in the 2008 WNBA draft. Washington also adds Lindsey Pluimer (19th overall) and Krystal Vaughn (33rd).
- April 22, 2008 The Los Angeles Sparks trade Taj McWilliams-Franklin and a first-round pick in the 2009 WNBA Draft to the Washington Mystics for DeLisha Milton-Jones. The Mystics waive Tierre Wilson and sign Rashida Suber to a training camp contract.
- July 19, 2008 Jessie Kenlaw replaces Tree Rollins as interim head coach.
- August 12, 2008 The Detroit Shock trade Tasha Humphrey, Eshaya Murphy and a second-round pick in the 2009 WNBA Draft to the Washington Mystics for Taj McWilliams-Franklin
- September 22, 2008 General Manager Linda Hargrove is relieved of her duties.
- October 23, 2008 The Washington Mystics name Angela Taylor general manager.
- November 6, 2008 Julie Plank is named head coach of the Washington Mystics.
- January 6, 2009 Lubomyr "Luby" Lichonczak, Vanessa Nygaard and Vicky Bullett are named assistant coaches with the Washington Mystics.
- February 9, 2009 Chasity Melvin signs with the Washington Mystics.
- March 23, 2009 Trudi Lacey is named assistant coach to the Washington Mystics; Vanessa Nygaard resigns.
- April 9, 2009 The Washington Mystics select F Marissa Coleman with the second overall pick in the WNBA draft. The Mystics select Camille Lenoir (23rd overall) and Jelena Milovanovic (24th overall) in the second round. In the third round (28th overall), the Mystics select Josephine Owino.
- June 25, 2009 Washington Mystics guard Alana Beard is voted as a starter to the 2009 All-Star game.
- September 12, 2009 The Washington Mystics earn a playoff berth for the first time since 2006.
- December 14, 2009 Washington selects Guard Kristen Haynie in the 2009 dispersal draft.
- January 12, 2010 Marianne Stanley is named assistant coach to the Washington Mystics.
- March 16, 2010 Guard Katie Smith signs with the Mystics as a free agent

- April 8, 2010 The Mystics selected Jacinta Monroe (first round), Jenna Smith (second round), Alexis Gray-Lawson (third round); Shanavia Dowdell (fourth round) in the 2010 WNBA Draft.
- April 14, 2010 General Manager Angela Taylor announces that Alana Beard will undergo ankle arthroscopy and ankle tendon repair surgery and will miss the 2010 WNBA season.
- May 12, 2010 –Guard Nikki Blue is traded to the New York Liberty in exchange for rookie guard Ashley Houts.
- May 12, 2010 Forward Crystal Langhorne joins the National Milk Mustache "got milk?"® campaign.
- June 10, 2010 Ted Leonsis and his partners complete the purchase of the Washington Wizards and Verizon Center and create a new company Monumental Sports & Entertainment that owns those entities as well as the Capitals and the Mystics.
- June 28, 2010 Forward Crystal Langhorne is named Player of the Week for games played during the week of June 21.
- July 7, 2010 Forward Crystal Langhorne is named the league's Eastern Conference Player of the Month for games played in June.
- July 10, 2010- For the first time in franchise history, three Mystics players are named to the All-Star team. Monique Currie, Lindsey Harding and Crystal Langhorne earn their first all-star nod.
- August 22, 2010- Washington finishes the season with a franchise best record 22-12
- August 25, 2010-Washington earns the top seed in the Eastern Conference for 2010 WNBA playoffs
- August 27, 2010 The Mystics fall to the Atlanta Dream 0-2 in the first round of the WNBA Playoffs
- August 30, 2010 Guard Lindsey Harding is named to the 2010 WNBA All-Defensive Second Team
- December 2, 2010 The Mystics unveil their new color scheme; red, navy, silver, and white.
- December 2, 2010 The Mystics announce Trudi Lacey as the new General Manager/Head Coach
- December 3, 2010 Marianne Stanley will return to the Mystics coaching staff
- January 19, 2011 General Manager/Head Coach Trudi Lacey announces forward Monique Currie is most likely to miss upcoming WNBA season following surgery to repair a torn anterior cruciate ligament (ACL) in her left knee
- February 3, 2011 Laurie Byrd joins Mystics coaching staff
- April 7, 2011 The Mystics announce that the team has entered into a marquee partnership with Inova Health System. As part of the partnership, Mystics players will wear Inova Hospital System's name and logo on the front of their home and away jerseys, shooting shirts and community apparel during the upcoming 2011 WNBA season.



- April 9, 2011 Mystics acquire All-Star Nicky Anosike from the Minnesota Lynx
- April 11, 2011 The Mystics select Victoria Dunlap (Kentucky) with the 11th overall pick in the first round, Karima Christmas (Duke) with the 23rd overall pick in the second round, and Sara Krnjic (Serbia) with the 35th overall pick in the third round.
- April 11, 2011 The Mystics acquire Ta'Shia Phillips and guard Kelly Miller from the Atlanta Dream in exchange for guard Lindsey Harding and the Mystics' 2012 second round draft pick. Phillips (Xavier University) was selected 8th overall in the first round by the Dream.
- April 29, 2011 The Mystics acquire Jasmine Thomas from the Seattle Storm in a three-team trade. Washington will also receive Seattle's 2012 first round pick and the Indiana Fever's 2012 third round pick. The Seattle Storm acquired guard Katie Smith, center Jacinta Monroe and Indiana's 2012 second round pick while the Fever received guard Erin Phillips and Seattle's 2012 third round pick.
- May 12, 2011-Kay Jewelers sign a multi-year partnership with the Mystics
- July 19, 2011-Crystal Langhorne named to the All-Star team
- August 10, 2011- General Manager/Head Coach Trudi Lacey announces that guard Alana Beard will be out for the rest of the season with a foot injury.
- August 31, 2011- General Manager/Head Coach Trudi Lacey announces that forward Monique Currie will return to action.
- January 17, 2012-Jennifer Gillom joins the Mystics coaching staff
- April 19, 2012-The Washington Mystics and Inova renew their marquee sponsorship
- April 24, 2012-The Washington Mystics announce their 15th anniversary celebration
- September 24, 2012- Trudi Lacey and the team decides to part ways
- September 26, 2012-Mystics to pick fourth in the 2013 WNBA Draft
- December 18, 2012-Mike Thibault is named the team's head coach and general manager
- January 23, 2013- Marianne Stanley returns to the team as an assistant coach
- February 1, 2013-The Mystics sign free agent Ivory Latta
- February 19, 2013- Washington Mystics acquires the Atlanta Dream's first and second round picks in the 2013 WNBA Draft (seventh and 19th overall) in exchange for guard Jasmine Thomas and Washington's 13th pick.
- February 27, 2013-Mystics acquires Kia Vaughn and a second round pick (17th overall) from the New York Liberty in exchange for their first round pick (seventh overall).
- March 16, 2013- Eric Thibault joined the Mystics as an assistant coach
- April 15, 2013- Mystics acquires Quanitra Hollingsworth from the New York Liberty in exchange for Washington's third round pick (25th overall).

- April 15, 2013- Mystics select Tayler Hill in the first round (4th overall), Nadirah McKenith and Emma Meesseman with the 17th and 19th picks respectively in the second round of the 2013 WNBA draft
- May 14, 2013-Jessica Moore signed as a free agent
- May 15, 2013-Drey Mingo waived
- May 15, 2013-Natalie Novosel waived
- July 6, 2013 Mike Thibault became the WNBA's all-time winningest coach with 212 victories
- July 23, 2013- Crystal Langhorne and Ivory Latta are named to the All-Star team
- September 21, 2013 Mike Thibault is named WNBA coach of the Year
- December 10, 2013 The Mystics will have the sixth pick in the 2014 WNBA draft
- March 12, 2014 Mystics acquire Kara Lawson from the Connecticut Sun
- April 14, 2014- Crystal Langhorne is traded to the Seattle Storm in exchange for Tianna Hawkins and Bria Hartley
- July 6, 2013 Mike Thibault became the WNBA's all-time winningest coach with 212 victories
- July 23, 2013- Crystal Langhorne and Ivory Latta are named to the All-Star team
- September 21, 2013 Mike Thibault is named WNBA coach of the Year
- December 10, 2013 The Mystics will have the sixth pick in the 2014 WNBA draft
- March 12, 2014 Mystics acquire Kara Lawson from the Connecticut Sun
- April 14, 2014- Crystal Langhorne is traded to the Seattle Storm in exchange for Tianna Hawkins and Bria Hartley
- July 16, 2014- Ivory Latta named to the All-Star team
- February 3, 2015- Mystics exercise contract option on Tayler Hill and Emma Meesseman
- February 10, 2015- Armintie Herrington signed with the team
- February 10, 2015- Ivory Latta signed contract extension
- February 23, 2015- Washington Mystics acquired the Seattle Storm's second round pick in the 2015 WNBA draft in exchange for center Quanitra Hollingsworth and Washington's second round pick
- March 3, 2015- Kia Vaughn signed contract extension
- March 16, 2015- Mystics select Ally Malott with the 8th overall pick, Natasha Cloud with the 15th overall pick and Marica Gajic with the 32nd overall pick of the WNBA draft
- July 6, 2015- LaToya Sanders joined team
- April 14, 2016- Mystics select Kahleah Copper with the 7th overall pick, Lia Galdeira with the 19th overall pick and Danaejah Grant with the 31st overall pick of the WNBA draft

WASHINGTON MYSTICS



# MYSTICS TIMELINE


- February 2, 2017 Elena Delle Donne traded to Washington...Kahleah Copper and Stefanie Dolson traded to Chicago...Washington traded its 2017 1st round draft pick (2nd overall) to Chicago
- February 7, 2017 Kristi Toliver contract signed
- August 9, 2017 Monumental Sports and Entertainment and Capital One announce new arena naming rights partnership
- August 25, 2017 Mystics guard Ivory Latta earned the Dawn Staley Community Leadership Award in recognition of her exceptional work in the community. Latta's community work is focused on promoting participation in youth sports and encouraging children and families to pursue active, healthy lifestyles. The 5-6 guard uses her own story of overcoming obstacles to inspire others, most notably through her new autobiographical children's book, Despite the Height, which traces her path to success as an undersized player
- September 7, 2017 The Mystics defeated the Dallas Wings, 86-76, in the first round of the 2017 WNBA Playoffs, marking Washington's first playoff advancement since the 2002 Eastern Conference First Round
- November 6, 2017 Maria Giovannetti was promoted to assistant general manager after 11 years with the organization, including the last five as director of basketball operations
- February 1, 2018 Monique Currie signs a contract to return to the Mystics
- February 2, 2018 Tianna Hawkins, Allison Hightower and LaToya Sanders resion with the team
- February 5, 2018 Asia Taylor and Devereaux Peters are signed to training camp contracts
- April 12, 2018 Washington selects Ariel Atkins (seventh overall), Myisha Hines-Allen (19th overall) and Rebecca Greenwell (31st overall) in the 2018 WNBA Draft
- September 4, 2018 Washington defeats Atlanta in Game 5 of the Semifinals to advance to the Finals for the first time in franchise history
- September 12, 2018 The Mystics are swept by the Seattle Storm in the Finals, but finish with their most wins (4) in a single postseason in franchise history
- January 30, 2019 Eric Thibault, entering his seventh season with the team, was elevated to Associate Head Coach under Mike Thibault
- February 2019 Mystics re-sign Natasha Cloud and LaToya Sanders
- April 10, 2019 Washington selects Kiara Leslie (10th overall) and Sam Fuehring (34th overall) in the 2019 WNBA Draft
- August 16, 2019 Natasha Cloud passes Alana Beard to become the franchise leader in assists
- September 8, 2019 Elena Delle Donne completes the 2019 regular season as the first player in WNBA history, and ninth in professional basketball history, to record a 50/40/90 year, finishing .515 from the field, .430 from three and .974 from the free throw line also the highest percentage in league history
- September 8, 2019 Washington finishes with its best record in franchise history


- at 26-8, earning the number one seed in the playoffs
- September 8, 2019 The Mystics finish the season with 316 made threes, the most in WNBA history. Washington also sets franchise records and led the league in points per game (89.3), field goal percentage (.469) and assists per game (21.9)
- September 19, 2019 Elena Delle Donne is named the 2019 WNBA MVP, receiving 41 of the 43 first place votes after averaging 19.5 points and 8.3 rebounds per game
- September 24, 2019 The Mystics defeat the Aces in Las Vegas to advance to the WNBA Finals for the second-consecutive season
- September 29, 2019 Washington wins its first Finals game in team history, taking Game 1 against the Sun 95-86
- October 10, 2019 Washington clinches its first WNBA Finals championship with an 89-78 victory over the Connecticut Sun in Game 5 at the Entertainment and Sports Arena. Emma Meesseman is named Finals MVP after averaging a team-hgh 17.8 points on .571 shooting from the field and .500 from three in the series, including 22 points on 9-13 shooting in the decisive Game 5
- February 11, 2020 Reigning MVP Elena Delle Donne re-signs with Washington
- February 13, 2020 Washington signs free agent Leilani Mitchell, the reigning WNBA Most Improved Player
- February 17, 2020 Finals MVP Emma Meesseman re-signs with Washington
- April 3, 2020 The WNBA announces the postponement of the 2020 WNBA season due to the global Coronavirus pandemic
- April 15, 2020 Washington acquires former MVP and eight-time All-WNBA selection Tina Charles in a trade with the New York Liberty
- April 17, 2020 Mystics select Jaylyn Agnew with the 24th overall pick and Sug Sutton with the 36th overall pick in the 2020 WNBA draft
- June 15, 2020 The WNBA announces a plan for a shortened 2020 season, taking place at IMG Academy in Bradenton, Fl. beginning in July
- June 22, 2020 Natasha Cloud and LaToya Sanders opt out of participating in the 2020 WNBA season





# OPPONENTS







# ATLANTA DREAM



# **Atlanta Dream**

101 Marietta Street NW Suite 3550 Atlanta, GA 30303 Phone: (877) 977-7729 Fax: 678-510-7489

Colors: Blue, Red, Light Blue, Navy

Arena: Gateway Center Arena @ College Park

(3,500)

www.atlantadream.net



Nicki Collen

# Directory

Owner

General Manager Head Coach Assistant Coaches Athletic Trainer Strength & Conditioning Coach Director of Basketball Operations:

Communications Manager

Dream Too LLC (Mary Brock and Kelly Loeffler) Chris Sienko Nicki Collen Mike Petersen, Darius Taylor Natalie Trotter Jamal Baptiste

Kyra Vidas Kelsey Bibik

# All-Time Regular Season Series: Atlanta 23-22

#### 2019 Results

6/1 Washington 96 vs. Atlanta 75 6/23 Washington 89 @ Atlanta 73 7/21 Washington 93 vs. Atlanta 65

Washington 3-0

# 2020 Schedule

Wednesday, August 19 7:00 p.m. Wednesday, August 26 7:00 p.m.

Home games in bold

# 2019 SEASON SERIES (3-0) WASHINGTON MYSTICS VS. ATLANTA DREAM

PLAYER	G-GS M	IN FG-FGA	PCT	3FG-FG/	A PCT	FT-FTA	PCT	OFF	DE	F TOT	AS1	PF-DQ	STL	TO	BLK	PTS	AVG	HI
Atkins	2-2 46	10-19	.526	5-11	.455	3-3	1.000	0	7	7	4	5-0	1	4	2	28	14.0	21
Cloud	3-3 93	7-26	.269	2-14	.143	3-3	1.000	0	8	8	16	7-0	5	4	11	19	6.3	9
Delle Donne	3-3 82	26-38	.684	7-11	.636	8-8	1.000	3	22	25	7	3-0	3	6	3	67	22.3	28
Hawkins	3-0 47	14-22	.636	5-8	.625	5-6	.833	4	11	15	1	11-0	1	3	1	38	12.7	17
Hines-Allen	3-0 23	3-7	.429	0-2	.000	2-4	.500	5	6	11	2	3-0	1	3	2	8	2.7	6
Meesseman	2-0 38	8-15	.533	0-2	.000	0-0		2	7	9	10	2-0	2	0	2	16	8.0	14
Mestdagh	2-0 17	2-4	.500	2-3	.667	0-0		0	0	0	1_	2-0	0	11	0	6	3.0	3
Peddy	1-0 2	0-0		0-0		0-0		1	0	1	0	0-0	0	0	0	0	0.0	0
Powers	2-1 43	7-19	.368	4-10	.400	6-7	.857	1	5	6	2	4-0	2	2	1	24	12.0	17
Sanders	3-3 64	6-12	.500	0-0		6-7	.857	7	8	15	8	6-0	2	4	5	18	6.0	9
Toliver	3-3 83	13-26	.500	5-13	.385	0-0		1	3	4	16	4-0	1	2	0	31	10.3	17
Walker-Kimbrough	3-0 62	7-20	.350	1-6	.167	8-8	1.000	2	2	4	5	4-0	3	4	1	23	7.7	10
MYSTICS	3 60	0 103-208	.495	31-80	.388	41-46	.891	26	79	105	72	51-0	21	34	18	278	92.7	96
DREAM	3 60	0 81-205	.395	20-56	.357	31-47	.660	34	60	94	41	55-0	11	41	6	213	71.0	75
ATLANTA DREA	AM VS. I	<b>NASHING</b>	TON															
Hayes	2-2 50	12-20	.600	5-8	.625	0-1	.000	1	4	5	6	4-0	1	2	0	29	14.5	18
Coffey	3-1 59	10-27	.370	7-11	.636	5-11	.455	2	3	5	0	9-0	2	2	0	32	10.7	13
Bentley	2-1 55	7-25	.280	1-8	.125	5-6	.833	1	0	1	6	4-0	0	4	0	20	10.0	11
Williams	3-3 77	12-22	.545	0-0		4-5	.800	6	7	13	1	5-0	0	4	1	28	9.3	14
Sykes	3-2 63	9-22	.409	0-5	.000	5-6	.833	2	3	5	3	4-0	1	5	1	23	7.7	
Billings	3-0 56	8-21	.381	0-0		4-5	.800	9	13	22	3	8-0	0	6	2	20	6.7	10
Gulich	3-0 47	7-18	.389	1-3	.333	3-4	.750	8	8	16	1	3-0	0	3	1	18	6.0	9
Montgomery	3-3 72	7-21	.333	3-15	.200	1-3	.333	0	5	5	5	5-0	2	5	0	18	6.0	8
Cazorla	3-0 58	5-11	.455	2-5	.400	1-2	.500	0	4	4	12	6-0	2	5	1	13	4.3	7
Breland	3-3 60	4-18	.222	1-1	1.000	3-4	.750	5	13	18	4	6-0	3	3	0	12	4.0	5
Peters	1-0 3	0-0		0-0		0-0		0	0	0	0	1-0	0	11	0	0	0.0	0
DREAM	3 60	0 81-205	.395	20-56	.357	31-47	.660	34	60	94	41	55-0	11	41	6	213	71.0	75
MYSTICS	3 60	0 103-208	.495	31-80	.388	41-46	.891	26	79	105	72	51-0	21	34	18	278	92.7	96





# Chicago Sky

2301 S. Lake Shore Dr. Lakeside Center – East Building Chicago, IL 60616 Telephone: 866-759-9622 Fax: 312-828-9550 TV: WCIU, The U Too Colors: Light blue, Yellow, White Arena: Wintrust Arena (10,300)



James Wade

# Directory

www.chicagosky.net

Principal Öwner Owner Owner Chairman/Minority Owner President/CEO General Manager & Head Coach Assistant Coaches

Strength and Conditioning Coach/ Basketball Operations Director Head Athletic Trainer Manager of Communications & Media Michael Alter Harvey Alter John Rogers Margaret Stender Adam Fox James Wade Bridget Pettis, Olaf Lange, Emre Vatansever Ann Crosby

Meghan Lockerby Kelly Kane

# All-Time Regular Series: Chicago 28-26

# 2019 Results

6/5 Washington 103 vs. Chicago 85 6/26 Washington 81 @ Chicago 74 8/23 Washington 78 @ Chicago 85 9/8 Washington 100 vs. Chicago 86

Washington 3-1

# 2020 Schedule

Saturday, August 1 6:00 p.m. Friday, September 4 7:00 p.m.

Home games in bold

# 2019 SEASON SERIES (3-1) WASHINGTON MYSTICS VS. CHICAGO SKY

PLAYER	G-GS MIN	FG-FGA P	CT	3FG-FGA	PCT	FT-FTA	PCT	OFF	DEF TOT	AST PF-	OQ STL	T0	BLK	PTS	AVG	HI
Atkins	4-4 92	16-38 .4	121	3-9	.333	2-2	1.000	6	7 13	10 9-0	5	3	4	37	9.3	14
Cloud	4-4 126	14-39 .3	359	6-20	.300	4-8	.500	2	11 13	20 8-0	4	5	0	38	9.5	12
Delle Donne	4-4 112	27-55 .4	191	4-14	.286	17-17	1.000	13	20 33	8 3-0	2	4	4	75	18.8	25
Hawkins	4-0 64	22-37 .5	595	9-20	.450	3-4	.750	7	12 19	3 11-0	4	6	0	56	14.0	24
Hines-Allen	2-0 22	2-5 .4	100	1-1	1.000	0-0		1	3 4	1 6-0	11	11	0	5	2.5	3
Meesseman	3-1 72	15-34 .4	141	2-6	.333	0-2	.000	3	7 10	10 5-0	2	4	1	32	10.7	12
Mestdagh	2-0 9	1-3 .3	333	1-2	.500	0-0		0	0 0	0 2-0	0	2	0	3	1.5	3
Peddy	2-0 11	2-3 .6	667	1-2	.500	2-2	1.000	0	0 0	2 2-0	0	0	0	7	3.5	7
Powers	4-1 75	10-35 .2	286	2-14	.143	10-12	.833	4	9 13	12 4-0	3	7	1	32	8.0	12
Sanders	4-4 76	11-23 .4	178	0-0		2-2	1.000	4	14 18	6 4-0	4	2	5	24	6.0	8
Toliver	2-2 59	13-25 .5	520	3-9	.333	0-0		1	8 9	10 3-0	5	8	1	29	14.5	19
Walker-Kimbrough	4-0 84	9-23 .3	391	2-10	.200	4-6	.667	4	3 7	9 5-0	8	4	1	24	6.0	10
MYSTICS	4 800	142-320 .4	144	34-107	.318	44-55	.800	45	94 139	91 62-0	38	50	17	362	90.5	103
SKY	4 800	128-273 .4	169	23-77	.299	51-61	.836	31	104 135	80 64-0	24	68	14	330	82.5	86
CHICAGO SKY	VS. WASH	INGTON														
DeShields	4-4 123	26-59 .4	141	6-20	.300	12-15	.800	8	11 19	11 4-0	2	10	2	70	17.5	24
Dolson	4-4 95	19-31 .6	613	2-6	.333	9-10	.900	1	12 13	6 12-0	11	14	1	49	12.3	18
Lavender	2-2 57	9-15 .6	600	1-2	.500	2-2	1.000	5	7 12	2 2-0	0	4	1	21	10.5	15
Ndour	2-2 36	7-17 .4	112	3-5	.600	1-1	1.000	4	5 9	4 5-0	1	2	0	18	9.0	13
Quigley	4-4 112	14-33 .4	124	7-17	.412	1-2	.500	1	16 17	9 10-0	4	1	0	36	9.0	21
Williams	4-0 69	16-27 .5	593	1-5	.200	2-2	1.000	4	8 12	8 2-0	5	5	1	35	8.8	12
Parker	4-0 78	12-22 .5	545	0-0		10-10	1.000	3	16 19	3 8-0	0	10	5	34	8.5	14
Vandersloot	4-4 119	10-33 .3	303	1-8	.125	9-10	.900	3	17 20	31 6-0	6	11	4	30	7.5	15
Copper	4-0 54	10-23 .4	135	1-6	.167	3-5	.600	1	6 7	2 7-0	3	5	0	24	6.0	13
Alexander	1-0 11	2-2 1.	.000	0-0		1-2	.500	0	2 2	1 2-0	0	0	0	5	5.0	5
Samuelson	3-0 34	3-9 .3	333	1-7	.143	0-0		0	4 4	1 5-0	11	1	0	7	2.3	
Faulkner	2-0 5	0-1 .0	000	0-1	.000	1-2	.500	0	0 0	2 1-0	0	0	0	1	0.5	1
Jackson	1-0 6	0-1 .0	000	0-0		0-0		1	0 1	0 0-0	11	1	0	0	0.0	0
SKY	4 800	128-273 .4	169	23-77	.299	51-61	.836	31	104 135	80 64-0	24	68	14	330	82.5	86
MYSTICS	4 800	142-320 .4	144	34-107	.318	44-55	.800	45	94 139	91 62-0	38	50	17	362	90.5	103

WASHINGTON MYSTICS



# CONNECTICUT SUN



# **Connecticut Sun**

1 Mohegan Sun Blvd. Uncasville, CT 06382 Tel: 860-862-4000 Fax: 860-862-4006/4010 Colors: Navy Blue, Red, Orange, Gold Arena: Mohegan Sun Arena (9,341)

www.ConnecticutSun.com



Curt Miller

# **Directory**

Owner
Chief Executive Officer/Governor
Vice President
Head Coach & General Manager
Assistant Coaches
Video Coordinator
Head Athletic Trainer
Strength and Conditioning Coach
Basketball Operations Coordinator
Public Relations

The Mohegan Tribe
Mitchell Etess
Amber Cox
Curt Miller
Chris Koclanes, Brandi Poole
Awvee Storey
Rosemary Ragle
Tim Yuhas
Peter Feeney
Annette Hogan

# All-Time Regular Season Series: Connecticut 46-33 (Formerly Orlando)

#### 2019 Results

5/25 Washington 69 @ Connecticut 84 6/11 Washington 75 @ Connecticut 83 6/29 Washington 102 vs. Connecticut 59

Connecticut 2-1

# 2020 Schedule

Tuesday, July 28 7:00 p.m. **Sunday, August 30** 4:00 p.m.

Home games in bold

# 2019 SEASON SERIES (1-2) WASHINGTON MYSTICS VS. CONNECTICUT SUN

PLAYER	G-GS	MIN	FG-FGA	PCT	3FG-FG/	PCT	FT-FTA	PCT		OFF	DEI	F TOT	AS1	PF-DQ	STL	TO	BLK	PTS	AVG	HI
Atkins	3-3	84	16-35	.457	3-13	.231	8-9	.889	2	2	6	8	7	7-0	7	1	1	43	14.3	18
Cloud	3-3	91	8-23	.348	6-16	.375	5-8	.625	2	2	8	10	22	7-0	3	7	3	27	9.0	12
Delle Donne	2-2	61	13-25	.520	2-12	.167	4-4	1.000	1		15	16	6	1-0	1	0	4	32	16.0	19
Hawkins	3-0	39	6-14	.429	1-5	.200	5-5	1.000	1		3	4	3	6-0	1	2	0	18	6.0	12
Hines-Allen	3-0	33	5-16	.313	1-3	.333	0-0		3	3	6	9	1	2-0	2	3	2	11	3.7	8
Meesseman	1-1	33	6-13	.462	0-1	.000	2-2	1.000	3	}	3	6	0	3-0	1	1	1	14	14.0	14
Mestdagh	1-0	4	1-2	.500	1-2	.500	0-0		0	)	0	0	0	0-0	0	0	0	3	3.0	3
Peddy	1-0	8	0-2	.000	0-1	.000	2-2	1.000	0	)	1	1	1	1-0	1	0	0	2	2.0	2
Powers	2-0	38	10-20	.500	4-9	.444	3-3	1.000	0	)	3	3	1	2-0	5	4	0	27	13.5	14
Sanders	3-3	77	4-10	.400	0-0		6-6	1.000	4		22	26	4	10-0	1	3	4	14	4.7	8
Toliver	3-3	79	12-28	.429	2-11	.182	3-3	1.000	1		8	9	14	3-0	3	5	0	29	9.7	14
Walker-Kimbrough	3-0	53	9-19	.474	2-6	.333	6-6	1.000	4		11	15	4	2-0	4	5	0	26	8.7	11
MYSTICS	3	600	90-207	.435	22-79	.278	44-48	.917	2	21	86	107	63	44-0	29	34	15	246	82.0	102
SUN	3	600	86-215	.400	21-61	.344	33-39	.846	3	80	81	111	47	50-0	22	41	9	226	75.3	84
CONNECTICUT	SUN	VS. V	VASHIN	IGTON																
J. Jones	3-3	91	18-31	.581	4-12	.333	9-12	.750	5	j	23	28	2	8-0	3	6	5	49	16.3	24
Williams	3-3	90	13-38	.342	2-3	.667	6-7	.857	5	j	11	16	10	2-0	2	3	0	34	11.3	23
A. Thomas	3-3	95	15-26	.577	0-0		2-3	.667	6	ì	15	21	8	8-0	3	7	0	32	10.7	23
Stricklen	3-3	69	8-26	.308	7-23	.304	4-4	1.000	0	)	7	7	11	6-0	4	11	1	27	9.0	12
Clarendon	2-0	31	7-13	.538	1-1	1.000	2-2	1.000	2	2	2	4	3	3-0	1	3	0	17	8.5	9
J. Thomas	3-3	83	8-30	.267	1-6	.167	4-4	1.000	1		6	7	17	5-0	3	8	0	21	7.0	13
Banham	3-0	37	6-15	.400	3-8	.375	1-1	1.000	0	)	4	4	2	6-0	4	5	0	16	5.3	8
Tuck	2-0	22	3-7	.429	2-4	.500	0-0		0	)	4	4	1	3-0	1	0	0	8	4.0	8
B. Jones	3-0	28	3-8	.375	0-0		5-6	.833	6	i	1	7	1	3-0	0	11	1	11	3.7	8
Holmes	3-0	32	4-13	.308	1-4	.250	0-0		2		5	7	0	2-0	0	11	1	9	3.0	5
Anigwe	1-0	10	1-7	.143	0-0		0-0		3	3	3	6	1	3-0	1	3	1	2	2.0	2
Carleton	2-0	13	0-1	.000	0-0		0-0		0	)	0	0	1	1-0	0	0	0	0	0.0	0
Plaisance (TOT)	1-0	1	0-0		0-0		0-0		0	)	0	0	0	0-0	0	0	0	0	0.0	0
SUN	3	600	86-215	.400	21-61	.344	33-39	.846	3	80	81	111	47	50-0	22	41	9	226	75.3	84
MYSTICS	3	600	90-207	.435	22-79	.278	44-48	.917	2	21	86	107	63	44-0	29	34	15	246	82.0	102



# DALLAS WINGS



**Dallas Wings** 500 East Border Street Suite 250 Arlington, TX 76010 Phone: (817) 469-9464 TV: FOX Sports Southwest Arena: College Park Center (7,000) Team Colors: Navy, Green, Cyan www.DallasWings.com



Brian Agler

# Directory

Chairman and Majority Owner: Vice Chairman and Managing Partner President, CEO and Partner: Director, Basketball Operations: Head Coach: Assistant Coach: Head Athletic Trainer: Player Development: Director of Basketball Communications:

Bill Cameron Chris Christian Greg Bibb Travis Charles Brian Agler Crystal Robinson, Bryce Agler Branay Hicks Camille Smith Sterling A. Randle

# **All-Time Regular Season Series:** Washington 35-32 (formerly Tulsa and Detroit)

# 2019 Results

Washington 86 vs. Dallas 62 6/9 8/31 Washington 91 @ Dallas 85 9/6 Washington 86 vs. Dallas 73

Washington 2-0

# 2020 Schedule

Friday, August 21 8:00 p.m. Sunday, September 6 4:00 p.m.

Home games in bold

# 2019 SEASON SERIES (3-0) WASHINGTON MYSTICS VS. DALLAS WINGS

PLAYER	G-GS	MIN	FG-FGA	PCT	3FG-FG/	A PCT	FT-FTA	PCT	OFI	F DI	EF TOT	AST	PF-DQ	STL	T0	BLK	PTS	AVG	HI
Atkins	3-3	72	3-22	.136	0-11	.000	1-2	.500	0	6	6	8	5-0	2	4	11	7	2.3	4
Cloud	3-3	104	12-25	.480	4-14	.286	2-6	.333	1	6	7	11	8-0	11	7	0	30	10.0	13
Delle Donne	3-3	100	19-49	.388	6-13	.462	14-14	1.000	6	19	25	9	4-0	2	2	4	58	19.3	28
Hawkins	2-0	34	8-13	.615	4-8	.500	4-5	.800	3	5	8	0	4-0	0	4	0	24	12.0	21
Hines-Allen	3-0	19	0-0		0-0		0-0		3	4	7	4	3-0	0	1	0	0	0.0	0
Meesseman	2-2	68	16-26	.615	6-9	.667	6-6	1.000	4	13	17	11	2-0	2	2	5	44	22.0	25
Peddy	1-0	1	0-0		0-0		0-0		0	0	0	0	0-0	0	0	0	0	0.0	0
Powers	2-0	28	10-19	.526	2-9	.222	8-8	1.000	3	2	5	2	4-0	1	2	0	30	15.0	18
Sanders	3-3	81	13-22	.591	0-0		4-4	1.000	5	12	17	5	4-0	_1	4	3	30	10.0	16
Toliver	1-1	36	6-10	.600	2-4	.500	0-1	.000	1	0	1	6	0-0	2	3	0	14	14.0	14
Walker-Kimbrough	3-0	56	8-14	.571	4-8	.500	6-6	1.000	0	3	3	2	9-0	11	3	11	26	8.7	13
MYSTICS	3	600	95-200	.475	28-76	.368	45-52	.865	26	70	96	58	43-0	12	34	14	263	87.7	91
WINGS	3	600	84-196	.429	19-54	.352	33-43	.767	26	63	89	54	58-0	18	37	8	220	73.3	85
DALLAS WING	SS VS.	WASI	HINGTO	<u>on</u>															
<u>Ogunbowale</u>	3-2	81	20-47	.426	3-8	.375	17-19	.895	2	3	5	13	5-0	4	6	0	60	20.0	30
Johnson	3-3	102	16-34	.471	7-17	.412	0-0		1	17	18	9	5-0	7	2	4	39	13.0	20
Harrison	3-3	90	13-28	.464	0-0		6-10	.600	8	9	17	7	10-0	0	5	0	32	10.7	<u>15</u>
McGee-Stafford	1-0	7	5-6	.833	0-0		0-0		0	0	0	0	2-0	1	2	0	10	10.0	10
Gray	3-3	84	10-20	.500	4-7	.571	2-3	.667	2	9	11	4	7-0	2	3	1	26	8.7	14
Stevens	1-0	17	3-6	.500	0-0		0-0		0	1	1	0	1-0	0	2	0	6	6.0	6
Thornton	1-1	28	3-8	.375	0-3	.000	0-0		3	4	7	2	3-0	2	1	11	6	6.0	6
Anigwe (TOT)	3-0	40	3-17	.176	0-0		6-8	.750	9	10	19	3	6-0	_1	4	_1	12	4.0	6
Gustafson	2-0	26	4-6	.667	0-1	.000	0-0		1	4	5	11	4-0	0	0	_1	8	4.0	4
McCarty-Williams	3-1	56	4-13	.308	4-10	.400	0-0		1	5	6	7	4-0	0	3	0	12	4.0	6
Davis	3-2	52	3-14	.214	0-5	.000	0-0		2	4	6	7	7-0	_1	3	1	6	2.0	4
Hill	1-0	7	0-1	.000	0-0		2-3	.667	0	0	0	11	1-0	0	0	0	2	2.0	2
Samuelson (TOT)	2-0	20	1-3	.333	1-3	.333	0-0		0	0	0	1	6-0	11	0	0	3	1.5	3
Plaisance	1-0	1	0-0		0-0		0-0		0	0	0	0	0-0	0	0	0	0	0.0	0
WINGS	3	600	84-196	.429	19-54	.352	33-43	.767	26	63	89	54	58-0	18	37	88	220	73.3	<u>85</u>
MYSTICS	3	600	95-200	.475	28-76	.368	45-52	.865	26	70	96	58	43-0	12	34	14	263	87.7	91

WASHINGTON MYSTICS



# INDIANA FEVER



# **Indiana Fever**

125 S. Pennsylvania Street Indianapolis, Ind. 46204 Tel: (317) 917-2500 Fax: (317) 917-2599 Radio: 1070 The Fan Colors: Blue, Red, Gold Arena: Bankers Life Fieldhouse (9,643 | 18,165 with balcony) www.FeverBasketball.com



Marianne Stanley

# Directory

Pacers Sports & Entertainment Ownership
Vice President, Pacers Sports & Entertainment
President of Basketball Operations, PS&E
President/Chief Operating Officer
Vice President, Basketball Operations
Director, Basketball Operations
Head Coach & General Manager
Assistant Coaches
Player Development Coach
Trainer
Strength and Conditioning Coach
Video Coordinator

Director of Public Relations

Herb Simon, Stephen Simon Jim Morris Kevin Pritchard Rick Fuson Allison Barber Tamika Catchings Hillary Spears Marianne Stanley April Schilling, Steve Smith Tully Bevilaqua Garrett Hueber Shannon Patterson Zach Hamer Ryan Stevens

# All-Time Regular Season Series: Indiana 40-34

# 2019 Results

7/19 Washington 95 @ Indiana 88 (OT) 8/8 Washington 91 vs. Indiana 78 8/18 Washington 107 vs. Indiana 68

Washington 3-0

#### 2019 Schedule

Friday, July 19 7:00 p.m. **Thursday, August 8** 7:00 p.m. **Sunday, August 18** 3:00 p.m.

Home games in bold

#### 2019 SEASON SERIES (3-0) WASHINGTON MYSTICS VS. INDIANA FEVER

PLAYER	G-GS	MIN	FG-FGA	PCT	3FG-FGA	PCT	FT-FTA	PCT	OFF	DE	F TOT	AST	PF-DQ	STL	T0	BLK	PTS	AVG	HI
Atkins	3-3	81	13-32	.406	7-22	.318	0-1	.000	3	5	8	9	5-0	4	5	5	33	11.0	14
Cloud	3-3	101	10-26	.385	4-12	.333	0-2	.000	0	7	7	20	7-0	4	2	0	24	8.0	13
Delle Donne	3-3	92	26-45	.578	6-12	.500	17-18	.944	4	28	32	7	4-0	0	0	4	75	25.0	28
Hawkins	3-0	34	3-15	.200	1-7	.143	2-2	1.000	4	7	11	2	4-0	1	11	0	9	3.0	7
Hines-Allen	2-0	9	2-5	.400	1-3	.333	0-0		3	1	4	1	5-0	0	11	1	5	2.5	5
Meesseman	3-0	61	19-32	.594	2-5	.400	3-4	.750	2	2	4	7	9-0	2	2	1	43	14.3	19
Mestdagh	2-0	7	1-2	.500	0-1	.000	0-0		0	2	2	3	0-0	0	0	0	2	1.0	2
Peddy	1-0	7	1-1	1.000	1-1	1.000	0-0		0	0	0	0	2-0	1	0	0	3	3.0	3
Powers	3-1	54	11-19	.579	6-10	.600	11-11	1.000	1	5	6	4	6-0	0	4	0	39	13.0	19
Sanders	3-3	73	14-19	.737	0-0		0-0		4	7	11	5	7-0	4	3	4	28	9.3	16
Toliver	2-2	72	6-16	.375	3-8	.375	2-2	1.000	2	4	6	17	2-0	4	3	0	17	8.5	17
Walker-Kimbrough	3-0	35	5-11	.455	3-6	.500	2-2	1.000	2	0	2	3	2-0	0	11	0	15	5.0	8
MYSTICS	3	625	111-223	.498	34-87	.391	37-42	.881	25	68	93	78	53-0	20	25	15	293	97.7	107
FEVER	3	625	85-199	.427	17-47	.362	47-55	.855	22	72	94	51	48-0	8	41	5	234	78.0	88
<b>INDIANA FEVE</b>	R																		
T. Mitchell	3-2	90	12-26	.462	3-5	.600	9-10	.900	1	8	9	5	8-0	3	8	0	36	12.0	17
K. Mitchell	3-1	75	12-34	.353	5-15	.333	5-5	1.000	0	3	3	10	5-0	0	5	1	34	11.3	18
Johnson	2-0	29	9-13	.692	2-4	.500	2-2	1.000	2	1	3	6	1-0	0	1	0	22	11.0	13
Achonwa	3-3	82	11-24	.458	1-1	1.000	9-9	1.000	6	13	19	7	4-0	1	6	0	32	10.7	16
Wheeler	3-3	79	12-33	.364	5-14	.357	1-1	1.000	1	11	12	11	5-0	1	9	0	30	10.0	18
Dupree	3-3	77	11-23	.478	0-0		2-3	.667	1	11	12	6	2-0	1	1	1	24	8.0	16
McCowan	3-0	49	6-9	.667	0-0		10-14	.714	4	13	17	1	7-0	1	3	0	22	7.3	14
Kea	1-0	11	2-4	.500	0-1	.000	1-2	.500	0	1	1	11	0-0	0	2	0	5	5.0	5
Mavunga	2-0	31	4-8	.500	0-0		2-2	1.000	3	5	8	1	5-0	0	1	0	10	5.0	8
Laney	3-3	58	4-16	.250	1-6	.167	4-5	.800	0	4	4	2	6-0	1	3	1	13	4.3	8
McCall	1-0	15	0-4	.000	0-0		2-2	1.000	1	2	3	11	3-0	0	0	2	2	2.0	2
Burke	3-0	28	2-5	.400	0-1	.000	0-0		3	0	3	0	2-0	0	0	0	4	1.3	2
FEVER	3	625	85-199	.427	17-47	.362	47-55	.855	22	72	94	51	48-0	8	41	5	234	78.0	88
MYSTICS	3	625	111-223	.498	34-87	.391	37-42	.881	25	68	93	78	53-0	20	25	15	293	97.7	107



# LAS VEGAS **ACES**



# Las Vegas Aces

Mandalay Bay Events Center, Mandalay Bay Resort and Casino 3950 Las Vegas Blvd. South Las Vegas, NV 89119 Team Colors: Gold, Black, Red, Silver Arena: Mandalay Bay Events Center wwwaces.wnba.com



Bill Laimbeer

# Directory

Ownership

President & Head Coach Assistant Coaches General Manager Director of Public Relations MGM Resorts International Jim Murren, Bill Hornbuckle, Rick Arpin Bill Laimbeer Vickie Johnson and Tanisha Wright Dan Padover John Maxwell

# All-Time Regular Season Series (Formerly San Antonio Silver Stars): Washington 24-22

# 2019 Results

6/20 Washington 95 @ Las Vegas 72

7/5 Washington 99 @ Las Vegas 70 (suspended and completed on 8/5)

7/13 Washington 81 vs. Las Vegas 85

Washington 2-1

# 2020 Schedule

Wednesday, August 5 8:00 p.m. Saturday, August 15 8:00 p.m.

Home games in bold

# 2019 SEASON SERIES (2-1) WASHINGTON MYSTICS VS. LAS VEGAS ACES

PLAYER	G-GS MIN	FG-FGA	PCT	3FG-FGA	PCT	FT-FTA	PCT	OFF	F D	EF TOT	AS1	PF-DQ	STL	TO	BLK	PTS	AVG	НІ
Atkins	3-3 77	13-26	.500	5-13	.385	8-10	.800	2	1	0 12	3	4-0	5	3	2	39	13.0	19
Cloud	3-3 102	10-28	.357	6-18	.333	3-3	1.000	0	7	7	19	6-0	2	4	0	29	9.7	18
Delle Donne	2-2 61	19-34	.559	6-14	.429	6-6	1.000	3	1	3 16	5	4-0	11	2	4	50	25.0	29
Hawkins	3-0 43	11-26	.423	1-8	.125	1-1	1.000	8	7	15	0	7-0	0	2	1	24	8.0	15
Hines-Allen	3-0 12	2-2	1.000	1-1	1.000	0-0		0	0	0	1	4-0	11	2	1	5	1.7	3
Meesseman	2-1 39	10-18	.556	1-3	.333	1-2	.500	6	7	13	5	3-0	3	0	1	22	11.0	15
Mestdagh	1-0 2	0-0		0-0		0-0		0	0	0	0	0-0	0	0	0	0	0.0	0
Peddy	1-0 2	1-1	1.000	1-1	1.000	0-0		0	2	2	2	0-0	1	0	0	3	3.0	3
Powers	3-0 51	6-14	.429	2-7	.286	6-10	.600	5	3	8	4	7-0	1	5	2	20	6.7	9
Sanders	3-3 83	14-29	.483	0-0		5-6	.833	5	1	6 21	8	6-0	3	3	6	33	11.0	18
Toliver	3-3 90	16-28	.571	4-10	.400	6-7	.857	0	7	7	21	10-0	4	10	0	42	14.0	15
Walker-Kimbrough	3-0 38	2-7	.286	0-2	.000	4-4	1.000	0	5	5	2	2-0	0	2	1	8	2.7	4
MYSTICS	3 600	104-213	.488	27-77	.351	40-49	.816	29	7	7 106	70	53-0	21	34	18	275	91.7	99
ACES	3 600	85-211	.403	16-41	.390	41-52	.788	30	7	1 101	61	52-0	19	43	8	227	75.7	85
LAS VEGAS AC	CES																	
Wilson	3-3 81	22-42	.524	0-0		10-13	.769	4	1	0 14	3	4-0	2	8	2	54	18.0	28
Cambage	3-3 64	17-31	.548	0-0		5-7	.714	5	1	1 16	4	9-0	2	4	1	39	13.0	14
McBride	3-3 90	10-28	.357	4-11	.364	5-5	1.000	3	1	0 13	12	6-0	3	11	0	29	9.7	16
Plum	3-3 69	7-24	.292	4-10	.400	4-4	1.000	0	7	7	9	9-0	1	3	0	22	7.3	17
Colson	3-0 46	5-12	.417	2-4	.500	8-11	.727	0	0	0	5	5-0	5	2	0	20	6.7	17
T. Young	3-0 53	7-18	.389	1-1	1.000	4-6	.667	7	2	9	6	8-0	2	6	0	19	6.3	8
Hamby	3-0 56	7-17	.412	3-4	.750	1-2	.500	7	13	2 19	4	3-0	0	7	1	18	6.0	8
J. Young	3-3 60	6-22	.273	1-6	.167	0-0		2	1	1 13	11	3-0	2	5	1	13	4.3	8
Swords	2-0 18	2-8	.250	0-0		4-4	1.000	1	2	3	1	0-0	0	1	0	8	4.0	6
Rodgers	3-0 48	1-6	.167	1-4	.250	0-0		1	5	6	5	3-0	2	4	2	3	1.0	3
Ji-Su	3-0 16	1-3	.333	0-1	.000	0-0		0	1	1	1	2-0	0	11	1	2	0.7	2
ACES	3 600	85-211	.403	16-41	.390	41-52	.788	30	7	1 101	61	52-0	19	43	8	227	75.7	85
MYSTICS	3 600	104-213	.488	27-77	.351	40-49	.816	29	7	7 106	70	53-0	21	34	18	275	91.7	99

WASHINGTON MYSTICS



# LOS ANGELES SPARKS



# Los Angeles Sparks

5120 W. Goldleaf Circle, Suite 130 Los Angeles, CA 90056 Phone: (844) 467-7275 TV: Time Warner Cable SportsNet

Colors: Purple, Gold, Teal Arena: STAPLES Center (13,141) Website: www.lasparks.com



Derek Fisher

# Directory

Owner

President/COO
Senior Vice President
Director, Basketball Operations
Assistant General Manager
Basketball Operations/Scout
Head Coach
Assistant Coaches
Strength and Conditioning Coach
Director of Sports Medicine/Athletic Trainer
Director, Public Relations and Communications

Investment group led by
Earvin "Magic" Johnson and Mark R. Walter
Danita Johnson
Natalie White
Kari Korver
Michael Fischer
Thomas Archie
Derek Fisher
Latricia Trammell, Fred Williams
Kelly Dormandy
Courtney Watson
Eli Horowitz

# All-Time Regular Season Series: Los Angeles 31-16

#### 2019 Results

6/18 Washington 81 @ Los Angeles 52 7/7 Washington 81 @ Los Angeles 98 8/27 Washington 95 vs. Los Angeles 66

Washington 2-1

# 2020 Schedule

**Thursday, August 13** 7:00 p.m. Thursday, September 10 10:00 p.m.

Home games in bold

#### 2019 SEASON SERIES (2-1) WASHINGTON MYSTICS VS. LOS ANGELES SPARKS

PLAYER	G-GS MIN	FG-FGA PCT	3FG-FC	A PCT	FT-FTA PCT	OFF DEF TOT	AST PF-DQ	STL	T0	BLK	PTS	AVG	HI
Atkins	3-3 65	12-26 .462	8-15	.533	5-6 .833	1 3 4	2 7-0	1	5	3	37	12.3	22
Cloud	3-3 89	10-20 .500	5-9	.556	6-6 1.000	0 7 7	14 6-0	5	2	1	31	10.3	15
Delle Donne	3-3 51	8-19 .421	3-6	.500	4-4 1.000	2 18 20	5 2-0	2	11	2	23	7.7	14
Hawkins	3-0 66	10-29 .345	2-15	.133	6-6 1.000	5 14 19	3 11-0	3	8	1	28	9.3	10
Hines-Allen	3-0 34	3-11 .273	1-3	.333	2-2 1.000	2 4 6	2 2-0	3	2	1	9	3.0	
Meesseman	1-0 20	4-9 .444	0-2	.000	4-4 1.000	2 3 5	1 2-0	2	1	0	12	12.0	12
Mestdagh	1-0 8	0-4 .000	0-4	.000	0-0	0 0 0	0 0-0	0	1	0	0	0.0	0
Peddy	3-0 15	0-0	0-0		0-0	0 1 1	1 0-0	1	11	0	0	0.0	0
Powers	3-0 61	15-26 .577	5-9	.556	13-14 .929	3 7 10	1 3-0	4	3	1	48	16.0	24
Sanders	3-3 69	2-7 .286	0-0		2-4 .500	1 14 15	10 7-0	6	2	3	6	2.0	5
Toliver	2-2 63	12-26 .462	2-12	.167	4-5 .800	1 10 11	18 1-0	3	2	0	30	15.0	18
Walker-Kimbrough	3-1 61	12-22 .545	4-11	.364	5-6 .833	1 1 2	4 3-0	4	8	0	33	11.0	17
MYSTICS	3 600	88-199 .442	30-86	.349	51-57 .895	18 82 100	61 44-0	34	37	12	257	85.7	95
SPARKS	3 600	78-207 .377	22-71	.310	38-52 .731	29 81 110	46 45-0	20	50	6	216	72.0	98
LOS ANGELES	SPARKS												
N. Ogwumike	3-3 84	19-37 .514	6-11	.545	9-13 .692	7 15 22	3 4-0	3	4	2	53	17.7	31
Gray	3-3 89	13-35 .371	4-10	.400	3-4 .750	3 18 21	22 3-0	1	7	0	33	11.0	13
Vadeeva	1-0 15	5-10 .500	0-1	.000	0-0	2 5 7	0 2-0	0	0	0	10	10.0	10
Williams	3-2 73	9-24 .375	5-17	.294	4-4 1.000	3 6 9	1 11-0	5	7	0	27	9.0	19
Parker	3-3 71	6-22 .273	0-5	.000	10-15 .667	2 13 15	8 5-0	3	10	1	22	7.3	12
Wiese	3-0 53	7-15 .467	4-9	.444	4-4 1.000	4 4 8	3 3-0	1	6	1	22	7.3	12
Jones	1-0 10	2-4 .500	1-3	.333	0-0	0 1 1	0 0-0	0	0	0	5	5.0	5
Ruffin-Pratt	3-3 65	5-20 .250	2-10	.200	1-2 .500	0 3 3	3 5-0	2	1	0	13	4.3	12
C. Ogwumike	3-1 58	6-15 .400	0-0		0-2 .000	3 5 8	1 8-0	1	5	1	12	4.0	6
Beard	2-0 17	3-6 .500	0-0		0-0	0 0 0	0 1-0	1	0	0	6	3.0	4
Brown	3-0 31	1-7 .143	0-0		7-8 .875	4 7 11	3 3-0	1	2	1	9	3.0	5
Mabrey	3-0 34	2-12 .167	0-5	.000	0-0	1 4 5	2 0-0	2	5	0	4	1.3	4
SPARKS	3 600	78-207 .377	22-71	.310	38-52 .731	29 81 110	46 45-0	20	50	6	216	72.0	98
MYSTICS	3 600	88-199 .442	30-86	.349	51-57 .895	18 82 100	61 44-0	34	37	12	257	85.7	95



# MINNESOTA LYNX



# Minnesota Lynx

600 Hennepin Avenue North, Suite 300 Minneapolis, MN 55403 Tel: (612) 673-8400 Radio: KLCI 106.1 FM (BOB 106) TV: FOX Sports North

Colors: Blue Green, Silver, Light Blue, Red

Target Center (9,181)

Website: www.lynxbasketball.com



Cheryl Reeve

# **Directory**

Owner CEO Head Coach & General Manager Assistant Coaches

Assistant General Manager Athletic Trainer Communications Coordinator Glen Taylor Ethan Casson Cheryl Reeve Plenette Pierson, Katie Smith, Rebekkah Brunson Clare Duwelius Chuck Barta Aaron Freeman

# All-Time Regular Season Series: Minnesota 23-20

#### 2019 Results

7/24 Washington 79 @ Lynx 71 8/11 Washington 101 vs. Lynx 78 8/16 Washington 86 @ Lynx 79

Washington 3-0

# 2020 Schedule

Tuesday, August 11 6:00 p.m. **Tuesday, September 8** 8:00 p.m.

Home games in bold

# 2019 SEASON SERIES (3-0) WASHINGTON MYSTICS VS. MINNESOTA LYNX

PLAYER	G-GS	MIN	FG-FGA	PCT	3FG-FGA	PCT	FT-FTA	PCT	OF	F	DEF TOT	AST	PF-DQ	STL	TO	BLK	PTS	AVG	HI
Atkins	3-3	64	9-20	.450	4-8	.500	3-5	.600	2	ę	9 11	4	8-0	9	2	0	25	8.3	18
Cloud	3-3	107	10-25	.400	2-11	.182	5-9	.556	0	8	3 8	17	5-0	4	16	0	27	9.0	13
Delle Donne	3-3	98	17-39	.436	0-7	.000	14-15	.933	3	2	20 23	3	3-0	2	4	3	48	16.0	23
Hawkins	2-0	17	5-9	.556	1-2	.500	0-0		2	2	2 4	0	6-0	1	0	0	11	5.5	6
Hines-Allen	1-0	9	5-7	.714	1-1	1.000	2-2	1.000	3	(	3	0	2-0	1	22	11	13	13.0	13
Meesseman	3-0	77	14-25	.560	4-7	.571	12-12	1.000	2	E	8	12	5-0	3	3	1	44	14.7	25
Mestdagh	1-0	2	0-0		0-0		2-2	1.000	0	(	0 0	0	0-0	1	0	0	2	2.0	2
Powers	3-2	82	12-27	.444	6-14	.429	10-11	.909	3	6	9	4	5-0	6	6	1	40	13.3	20
Sanders	3-3	68	3-8	.375	0-0		0-0		1	1	10 11	6	10-0	2	3	4	6	2.0	4
Toliver	1-1	34	11-17	.647	5-8	.625	5-7	.714	1	2	2 3	6	0-0	3	4	0	32	32.0	32
Walker-Kimbrough	3-0	42	7-16	.438	3-7	.429	1-1	1.000	0	(	0 0	2	4-0	1	2	0	18	6.0	8
MYSTICS	3	600	93-193	.482	26-65	.400	54-64	.844	17	6	3 80	54	48-0	33	43	10	266	88.7	101
LYNX	3	600	88-194	.454	18-53	.340	34-38	.895	25	7	70 95	58	57-0	20	57	10	228	76.0	79
MINNESOTA LY	/NX																		
Collier	3-3	93	15-29	.517	3-7	.429	6-7	.857	8	1	18 26	9	11-0	3	8	0	39	13.0	15
Fowles	3-3	86	14-23	.609	0-0		9-10	.900	9	1	16 25	7	8-0	2	9	5	37	12.3	18
Sims	3-3	96	14-34	.412	2-8	.250	2-2	1.000	0	1	10 10	17	6-0	2	12	0	32	10.7	20
Robinson	3-1	70	11-20	.550	0-0		7-8	.875	0	4	1 4	9	5-0	0	4	0	29	9.7	14
Brown	3-0	58	10-22	.455	8-15	.533	0-0		1	4	1 5	4	6-0	2	3	0	28	9.3	19
Dantas	2-2	45	6-17	.353	3-8	.375	2-2	1.000	1	ç	9 10	3	6-0	1	4	3	17	8.5	14
Talbot	3-1	76	7-22	.318	1-11	.091	4-4	1.000	3	4	1 7	4	6-0	8	4	0	19	6.3	8
Fagbenle	3-0	45	7-12	.583	0-0		4-5	.800	2	3	3 5	4	8-0	1	6	2	18	6.0	12
Augustus	2-2	24	3-12	.250	1-4	.250	0-0		0	(	0 0	1	1-0	1	4	0	7	3.5	7
Alleyne	1-0	7	1-3	.333	0-0		0-0		1	1	1 2	0	0-0	0	0	0	2	2.0	2
Taylor	1-0	2	0-0		0-0		0-0		0	1	1 1	0	0-0	0	0	0	0	0.0	0
LYNX	3	600	88-194	.454	18-53	.340	34-38	.895	25	7	70 95	58	57-0	20	57	10	228	76.0	79
MYSTICS	3	600	93-193	.482	26-65														

WASHINGTON MYSTICS



# NEW YORK LIBERTY



New York Liberty New York Liberty 168 39th Street. Brooklyn, NY 11232 Colors: Seafoam Green, Black, White Arena: Barclays Center www.nyliberty.com



Walt Hopkins

# **Directory**

Board of Governors Alternate Governor COO General Manager Director of Basketball Operations Head Coach Assistant Coach

Athletic Trainer Director, Communications Joe Tsai and Clara Wu Tsai Oliver Weisberg Keia Clarke Jonathan Kolb Ohemaa Nyanin Walt Hopkins Shelley Patterson, Kelly Raimon, Dustin Gray Theresa D. Acosta Alesia Howard

# **All-Time Regular Season Series: New York 46-37**

#### 2019 Results

Washington 94 @ New York 85 6/7 8/25 Washington 101 vs. New York 72 Washington 93 @ New York 77

Washington 3-0

# 2020 Schedule

Friday, August 7 7:00 p.m. Saturday, September 12 4:00 p.m.

Home games in bold

# 2019 SEASON SERIES (3-0) WASHINGTON MYSTICS VS. NEW YORK LIBERTY

Atkins 3-3 76 9-23 .391 5-11 .455 7-9 .778 5 6 11 5 6-0 4 3 0 30 10.0 1
Delle Donne         3-3         92         24-48         .500         6-11         .545         11-11         1.000         8         20         28         5         1-0         1         5         4         65         21.7           Hawkins         2-0         33         8-12         .667         3-5         .600         5-5         1.000         4         5         9         6         4-0         1         0         0         24         12.0           Hines-Allen         3-0         22         2-8         .250         0-1         .000         0-0          2         2         4         4         4-0         0         4         0         4         1.3           Meesseman         2-1         52         10-16         .625         3-5         .600         4-4         1.000         1         9         10         11         6-0         0         4         0         27         13.5           Mestdagh         2-0         13         1-2         .500         1-2         .500         0-0          1         0         1         2         0         1         2         0         3
Hawkins         2-0         33         8-12         .667         3-5         .600         5-5         1.000         4         5         9         6         4-0         1         0         0         24         12.0           Hines-Allen         3-0         22         2-8         .250         0-1         .000         0-0          2         2         4         4         4-0         0         4         0         4         1.3           Meesseman         2-1         52         10-16         .625         3-5         .600         4-4         1.000         1         9         10         11         6-0         0         4         0         27         13.5           Mestdagh         2-0         13         1-2         .500         1-2         .500         0-0          1         0         1         2         0         1         0         9         4.5           Peddy         2-0         16         4-5         .800         1-2         .500         0-0          0         3         3         2         2-0         0         1         9         4.5           Powers
Hines-Allen         3-0         22         2-8         .250         0-1         .000         0-0          2         2         4         4         4-0         0         4         0         4         1.3           Meesseman         2-1         52         10-16         .625         3-5         .600         4-4         1.000         1         9         10         11         6-0         0         4         0         27         13.5           Mestdagh         2-0         13         1-2         .500         1-2         .500         0-0          1         0         1         2         0-0         1         2         0         3         1.5           Peddy         2-0         16         4-5         .800         1-2         .500         0-0          0         3         3         2         2-0         0         1         0         9         4.5           Powers         2-1         34         5-14         .357         2-7         .286         4-4         1.000         3         6         9         6         0-0         0         2         0         16         8.0
Meesseman         2-1         52         10-16         625         3-5         600         4-4         1,000         1         9         10         11         6-0         0         4         0         27         13.5           Mestdagh         2-0         13         1-2         .500         1-2         .500         0-0          1         0         1         2         0-0         1         2         0         3         1.5           Peddy         2-0         16         4-5         .800         1-2         .500         0-0          0         3         3         2         2-0         0         1         0         9         4.5           Powers         2-1         34         5-14         .357         2-7         .286         4-4         1.000         3         6         9         6         0-0         0         2         0         16         8.0           Sanders         3-3         75         13-21         .619         0-0          4-4         1.000         3         16         19         4         6-0         3         2         6         30         10.0
Mestdagh         2-0         13         1-2         .500         1-2         .500         0-0          1         0         1         2         0         3         1.5           Peddy         2-0         16         4-5         .800         1-2         .500         0-0          0         3         3         2         2-0         0         1         0         9         4.5           Powers         2-1         34         5-14         .357         2-7         .286         4-4         1.000         3         6         9         6         0-0         0         2         0         16         8.0           Sanders         3-3         75         13-21         .619         0-0          4-4         1.000         3         16         19         4         6-0         3         2         6         30         10.0           Toliver         1-1         29         4-10         .400         3-6         .500         2-2         1.000         1         1         2         5         0-0         1         3         0         13         13.0           Walker-Kimbrough <th< td=""></th<>
Peddy         2-0         16         4-5         800         1-2         .500         0-0          0         3         3         2         2-0         0         1         0         9         4.5           Powers         2-1         34         5-14         .357         2-7         .286         4-4         1.000         3         6         9         6         0-0         0         2         0         16         8.0           Sanders         3-3         75         13-21         .619         0-0          4-4         1.000         3         16         19         4         6-0         3         2         6         30         10.0           Toliver         1-1         29         4-10         .400         3-6         .500         2-2         1.000         1         1         2         5         0-0         1         3         0         13         13.0           Walker-Kimbrough         3-0         59         7-20         .350         2-8         .250         11-12         .917         2         6         8         4         8-0         2         3         3         27         9.
Powers         2-1         34         5-14         .357         2-7         .286         4-4         1.000         3         6         9         6         0-0         0         2         0         16         8.0           Sanders         3-3         75         13-21         .619         0-0          4-4         1.000         3         16         19         4         6-0         3         2         6         30         10.0           Toliver         1-1         29         4-10         .400         3-6         .500         2-2         1.000         1         1         2         5         0-0         1         3         0         13         13.0           Walker-Kimbrough         3-0         59         7-20         .350         2-8         .250         11-12         .917         2         6         8         4         8-0         2         3         3         27         9.0           MYSTICS         3         600         102-208         .490         31-71         .437         53-56         .946         30         82         112         .76         43-0         15         43         15
Sanders         3-3         75         13-21         619         0-0          4-4         1,000         3         16         19         4         6-0         3         2         6         30         10.0           Toliver         1-1         29         4-10         .400         3-6         .500         2-2         1,000         1         1         2         5         0-0         1         3         0         13         13.0           Walker-Kimbrough         3-0         59         7-20         .350         2-8         .250         11-12         .917         2         6         8         4         8-0         2         3         3         27         9.0           MYSTICS         3         600         102-208         .490         31-71         .437         53-56         .946         30         82         112         .76         43-0         15         43         15         288         96.0         11
Toliver 1-1 29 4-10 .400 3-6 .500 2-2 1.000 1 1 2 5 0-0 1 3 0 13 13.0 Walker-Kimbrough 3-0 59 7-20 .350 2-8 .250 11-12 .917 2 6 8 4 8-0 2 3 3 27 9.0 MYSTICS 3 600 102-208 .490 31-71 .437 53-56 .946 30 82 112 76 43-0 15 43 15 288 96.0 11
Walker-Kimbrough         3-0         59         7-20         .350         2-8         .250         11-12         .917         2         6         8         4         8-0         2         3         3         27         9.0           MYSTICS         3         600         102-208         .490         31-71         .437         53-56         .946         30         82         112         76         43-0         15         43         15         288         96.0         11
MYSTICS 3 600 102-208 .490 31-71 .437 53-56 .946 30 82 112 76 43-0 15 43 15 288 96.0 10
LIBERTY 3 600 87-206 .422 23-64 .359 37-45 .822 22 65 87 53 58-0 23 43 11 234 78.0
<u>NEW YORK LIBERTY</u>
Charles 3-3 80 18-37 .486 1-5 .200 10-11 .909 3 7 10 8 6-0 1 6 1 47 15.7
Nurse 3-3 76 13-32 .406 9-14 .643 4-4 1.000 1 0 1 6 8-0 2 4 0 39 13.0
Durr 1-1 30 5-9 .556 1-4 .250 0-0 0 2 2 1 4-0 4 0 0 11 11.0
Johannes 2-0 50 8-18 .444 4-10 .400 2-3 .667 1 3 4 6 4-0 1 2 0 22 11.0
Hartley 3-2 62 11-30 .367 3-11 .273 7-8 .875 3 10 13 8 4-0 3 3 0 32 10.7
Allen 3-0 64 11-23 .478 4-12 .333 2-4 .500 1 9 10 2 6-0 1 4 5 28 9.3
Raincock-Ekunwe 2-0 36 5-8 .625 0-0 6-7 .857 5 5 10 1 2-0 1 2 1 16 8.0
Wright 2-2 36 4-8 .500 0-1 .000 1-2 .500 0 2 2 7 6-0 2 3 1 9 4.5
Boyd 3-1 54 3-9 .333 0-2 .000 4-4 1.000 1 6 7 9 6-0 4 9 0 10 3.3
Zahui B. 3-3 54 5-14 .357 0-3 .000 0-0 3 10 13 3 5-0 3 3 2 10 3.3
Xu 3-0 23 4-10 .400 1-2 .500 0-0 1 3 4 0 0-0 1 2 1 9 3.0
Gray 3-0 35 0-7 .000 0-0 1-2 .500 3 8 11 2 7-0 0 4 0 1 0.3
Bias 1-0 1 0-1 .000 0-0 ··· 0-0 ··· 0 0 0 0 0 0 0 1 0 0 0.0
LIBERTY 3 600 87-206 .422 23-64 .359 37-45 .822 22 65 87 53 58-0 23 43 11 234 78.0
MYSTICS 3 600 102-208 .490 31-71 .437 53-56 .946 30 82 112 76 43-0 15 43 15 288 96.0 1



# PHOENIX MERCURY



# **Phoenix Mercury**

201 E. Jefferson Street Phoenix, AZ 85004 Phone: (602) 514-8333 TV: FOX Sport Strange Parts

Team Colors: Orange, Purple, and Gray Arena: Talking Stick Resort Arena (18,422)

www.phoenixmercury.com



Sandy Brondello

# **Directory**

Managing Partner
President
General Manager
Vice President
General Manager and Head Coach
Assistant Coaches
Athletic Trainer
Strength and Conditioning Coach
Manager, Public Relations

Robert Sarver Jason Rowley Jim Pitman Ann Meyers Drysdale Sandy Brondello Julie Hairgrove and Penny Taylor Hannah Breck Derrick Nillissen Bryce Marsee

# All-Time Regular Season Series: Phoenix 30-16

#### 2019 Results

7/10 Washington 68 vs. Phoenix 91
 7/30 Washington 99 vs. Phoenix 93
 8/4 Washington 82 @ Phoenix 103

Phoenix 2-1

# 2020 Schedule

Sunday, August 23 8:00 p.m. Friday, August 28 10:00 p.m.

Home games in bold

# 2019 SEASON SERIES (1-2) WASHINGTON MYSTICS VS. PHOENIX MERCURY

PLAYER	G-GS	MIN	FG-FGA	PCT	3FG-FGA	PCT	FT-FTA	PCT	OFF	F D	EF TOT	AST	FF-DQ	STL	T0	BLK	PTS	AVG	HI
Atkins	3-3	64	10-27	.370	4-15	.267	2-2	1.000	2	3	5	4	11-0	3	11	0	26	8.7	14
Cloud	3-3	88	7-19	.368	1-2	.500	5-6	.833	1	6	7	18	6-0	1	4	0	20	6.7	12
Delle Donne	2-2	59	21-32	.656	7-10	.700	2-2	1.000	2	10	0 12	4	1-0	1	2	3	51	25.5	33
Hawkins	3-1	59	16-28	.571	2-8	.250	3-3	1.000	5	1	1 16	2	6-0	0	2	0	37	12.3	24
Hines-Allen	2-0	20	1-5	.200	0-1	.000	1-4	.250	1	7	8	6	1-0	0	11	2	3	1.5	2
Meesseman	2-0	36	11-18	.611	0-3	.000	2-2	1.000	2	5	7	2	3-0	1	11	2	24	12.0	18
Mestdagh	1-0	6	1-1	1.000	1-1	1.000	0-0		0	0	0	0	1-0	0	0	0	3	3.0	3
Peddy	1-0	3	0-1	.000	0-1	.000	0-0		0	0	0	0	0-0	0	11	0	0	0.0	0
Powers	3-0	61	9-26	.346	3-13	.231	2-3	.667	7	12	2 19	5	3-0	1	3	0	23	7.7	13
Sanders	3-3	70	3-12	.250	0-0		0-0		6	8	14	5	4-0	3	3	2	6	2.0	4
Toliver	3-3	93	17-37	.459	4-14	.286	6-6	1.000	2	7	9	14	4-0	1	4	0	44	14.7	25
Walker-Kimbrough	3-0	43	5-13	.385	0-3	.000	2-2	1.000	0	0	0	4	1-0	1	11	1	12	4.0	8
MYSTICS	3	600	101-219	.461	22-71	.310	25-30	.833	28	69	9 97	64	41-0	12	26	10	249	83.0	99
MERCURY	3	600	113-207	.546	29-70	.414	32-33	.970	14	82	2 96	82	47-0	15	29	13	287	95.7	103
PHOENIX MER	CURY	_																	
Griner	3-3	105	36-48	.750	1-2	.500	8-8	1.000	3	23	3 26	17	4-0	2	5	6	81	27.0	30
Bonner	3-3	101	18-44	.409	5-18	.278	16-17	.941	0	20	0 20	15	3-0	3	5	1	57	19.0	25
Mitchell	3-3	99	19-34	.559	13-25	.520	4-4	1.000	0	10	0 10	17	8-0	4	3	0	55	18.3	28
Y. Turner	3-1	80	13-25	.520	6-11	.545	2-2	1.000	0	7	7	12	4-0	3	7	0	34	11.3	22
January	2-2	57	8-16	.500	2-5	.400	0-0		2	4	6	8	7-0	2	4	0	18	9.0	18
Lyttle	1-0	20	4-5	.800	0-0		0-0		3	4	7	1	1-0	1	0	0	8	8.0	8
B. Turner	3-1	53	9-14	.643	0-0		0-0		6	4	10	4	7-0	0	1	3	18	6.0	12
Cunningham	3-1	35	3-8	.375	2-5	.400	2-2	1.000	0	3	3	3	8-0	0	1	1	10	3.3	8
Carson	1-1	11	1-6	.167	0-2	.000	0-0		0	1	1	2	0-0	0	0	1	2	2.0	2
Carter	1-0	4	1-1	1.000	0-0		0-0		0	0	0	0	1-0	0	0	0	2	2.0	2
Smith	2-0	6	1-2	.500	0-1	.000	0-0		0	3	3	0	2-0	0	0	0	2	1.0	2
Little	3-0	29	0-4	.000	0-1	.000	0-0		0	3	3	3	2-0	0	1	1	0	0.0	0
MERCURY	3	600	113-207	.546	29-70	.414	32-33	.970	14	82	2 96	82	47-0	15	29	13	287	95.7	103
MYSTICS	3	600	101-219	.461	22-71	.310	25-30	.833	28	69	9 97	64	41-0	12	26	10	249	83.0	99

WASHINGTON MYSTICS



# SEATTLE STORM



# **Seattle Storm**

3421 Thorndyke Ave. W. Seattle, WA 98119

Phone: (206) 217-WNBA (9622) Radio: TuneIn Radio

Radio: TuneIn Radio TV: JOEtv 6/16

Team Colors: Green, Gold, Red

Arena: KeyArena

Website: www.StormBasketball.com



Dan Hughes

# Directory

Ownership
CEO & General Manager
VP of Basketball Operations &
Assistant General Manager
Assistant Manager of Basketball Operations
Head Coach
Assistant Coaches
Player Development Coach
Head Athletic Trainer
Sports Performance Coach
Manager, Public Relations

Force 10 Hoops L.L.C. Alisha Valavanis Talisa Rhea

Hunter Johnson
Dan Hughes
Gary Kloppenburg, Noelle Quinn
Ryan Webb
Tom Spencer
Emily Blurton
Riley Foreman

# All-Time Series: Seattle 23-18

#### 2019 Results

6/14 Washington 71 @ Seattle 74 8/2 Washington 99 @ Seattle 79 8/14 Washington 88 vs. Seattle 59

Washington 2-1

# 2020 Schedule

**Thursday, July 30 6:00 p.m.** Wednesday, September 2 10:00 p.m.

Home games in bold


# 2019 SEASON SERIES (2-1) WASHINGTON MYSTICS VS. SEATTLE STORM


PLAYER	G-GS	MIN	FG-FGA	PCT	3FG-FGA	PCT	FT-FTA	PCT	OFF	DE	F TOT	AST	PF-DQ	STL	TO	BLK	PTS	AVG	НІ
Atkins	3-3	84	12-28	.429	7-15	.467	4-4	1.000	1	7	8	8	6-0	7	3	0	35	11.7	17
Cloud	3-3	93	7-19	.368	4-9	.444	3-4	.750	0	3	3	11	3-0	4	7	0	21	7.0	8
Delle Donne	3-3	93	20-43	.465	5-11	.455	17-18	.944	3	23	26	9	6-0	3	4	5	62	20.7	29
Hawkins	3-0	41	10-15	.667	4-5	.800	3-3	1.000	4	6	10	3	7-0	2	7	1	27	9.0	14
Hines-Allen	2-0	8	0-3	.000	0-0		0-0		2	0	2	2	0-0	0	1	1	0	0.0	0
Meesseman	2-0	47	9-15	.600	1-2	.500	4-4	1.000	0	8	8	4	1-0	2	4	1	23	11.5	13
Mestdagh	2-0	4	0-0		0-0		0-0		0	1	1	0	0-0	0	0	0	0	0.0	0
Peddy	2-0	6	0-0		0-0		2-2	1.000	0	1	1	0	1-0	0	0	0	2	1.0	2
Powers	3-1	66	13-30	.433	6-14	.429	12-15	.800	4	4	8	4	10-1	2	6	0	44	14.7	16
Sanders	3-3	69	4-9	.444	0-0		4-4	1.000	4	15	19	5	7-0	1	1	5	12	4.0	6
Toliver	2-2	41	6-12	.500	3-5	.600	2-2	1.000	0	6	6	10	4-0	0	3	1	17	8.5	12
Walker-Kimbrough	3-3	69	4-9	.444	0-0		4-4	1.000	4	15	19	5	7-0	1	1	5	12	4.0	6
MYSTICS	3	600	86-185	.465	31-65	.477	55-60	.917	20	79	99	59	46-1	25	42	14	258	86.0	99
STORM	3	600	80-199	.402	16-65	.246	36-43	.837	29	67	96	47	49-0	17	46	10	212	70.7	79
SEATTLE STOR	<u>M</u>																		
N. Howard	3-3	99	27-56	.482	5-15	.333	10-11	.909	8	17	25	6	7-0	7	8	4	69	23.0	26
Russell	3-3	81	14-23	.609	0-0		4-7	.571	10	11	21	0	9-0	1	3	1	32	10.7	15
Whitcomb	3-1	61	9-22	.409	7-19	.368	1-1	1.000	2	2	4	4	4-0	3	10	0	26	8.7	9
Loyd	3-2	71	9-27	.333	1-9	.111	5-5	1.000	1	4	5	5	4-0	11	4	0	24	8.0	14
Mosqueda-Lewis	3-0	42	6-17	.353	1-8	.125	3-3	1.000	0	3	3	1	4-0	11	111	2	16	5.3	9
Canada	3-3	64	6-21	.286	0-1	.000	3-4	.750	1	6	7	10	3-0	0	4	0	15	5.0	9
Clark	3-3	77	5-16	.313	2-9	.222	2-4	.500	6	8	14	11	10-0	2	4	2	14	4.7	8
Zellous	3-0	35	3-8	.375	0-1	.000	6-6	1.000	0	3	3	5	4-0	2	3	0	12	4.0	6
Langhorne	3-0	47	1-6	.167	0-2	.000	2-2	1.000	1	9	10	2	2-0	0	4	1	4	1.3	4
Dietrick (TOT)	2-0	15	0-1	.000	0-1	.000	0-0		0	1	1	1	2-0	0	1	0	0	0.0	0
Dietrick (SEA)	2-0	15	0-1	.000	0-1	.000	0-0		0	1	1	11	2-0	0	1	0	0	0.0	0
Paris	2-0	9	0-2	.000	0-0		0-0		0	3	3	2	0-0	0	0	0	0	0.0	0
STORM	3	600	80-199	.402	16-65	.246	36-43	.837	29	67	96	47	49-0	17	46	10	212	70.7	79
MYSTICS	3	600	86-185	.465	31-65	.477	55-60	.917	20	79	99	59	46-1	25	42	14	258	86.0	99





# LEAGUE







April 24, 1996	Women's basketball announces "We Got Next" as the NBA Board of Governors approves the concept of a WNBA.
August 7, 1996	Val Ackerman is named first president of the WNBA.
October 23, 1996	Houston Comets forward Sheryl Swoopes becomes the first player signed by the WNBA.
October 30, 1996	WNBA announces eight teams to compete in the inaugural season – Charlotte, Cleveland, Houston, Los Angeles, New York, Phoenix, Sacramento and Utah.
January 22, 1997	The league's first 16 players are allocated to teams, an elite group comprised of Olympians and collegiate stars.
April 19, 1997	WNBA and Spalding introduce the league's official orange-and-oatmeal game ball during WNBA Pre-Draft Camp at Disney's Wide World of Sports complex in Orlando.
April 28, 1997	Tina Thompson is the first No. 1 draft pick, selected by the Houston Comets in the inaugural WNBA Draft.
June 21, 1997	The New York Liberty and the Los Angeles Sparks tip-off the first WNBA game at the Great Western Forum in Los Angeles. Sparks guard Penny Toler scores the league's first basket at 19:01. New York wins 67-57.
June 23, 1997	Utah Starzz becomes first team to pass the 100-point mark in a 102-89 victory over the Los Angeles Sparks.
July 2, 1997	New York Liberty center Rebecca Lobo wins her 100th consecutive personal victory when the Liberty defeat the Houston Comets 70-67. Winning streak comprises Lobo's 35-0 senior season at the University of Connecticut, 60-0 as member of U.S. Olympic Team and 5-0 as a member of the Liberty. The streak ends at 102.
August 30, 1997	The Houston Comets become the first WNBA Champions, employing the unstoppable Cynthia Cooper and a suffocating defense for a 65-51 victory over the New York Liberty at The Summit.
October 1, 1997	The WNBA announces that franchises in Detroit and Washington will join the fold as expansion teams for the 1998 season.
April 22, 1998	The league announces the addition of expansion teams in Orlando and Minnesota for the 1999 season, bringing the total number of teams to 12.
June 19, 1998	Los Angeles Sparks center Lisa Leslie sets a WNBA record by pulling down 21 rebounds in the Sparks' victory over the New York Liberty.
June 21, 1998	Lisa Leslie notches her seventh-straight double-double, setting a WNBA record.
July 18, 1998	Houston's Cynthia Cooper becomes the first player to reach 1,000 points during Comets' 75-44 rout of the Sacramento Monarchs.
July 29, 1998	Sacramento Monarchs guard Ticha Penicheiro dishes out 16 assists in a 75-67 loss vs. the Cleveland Rockers to set a WNBA record.
August 29, 1998	In Game 2 of the WNBA Finals, the Houston Comets, trailing the Phoenix Mercury 1-0 in the best-of-three series, erases a 12-point deficit in the final 7:24 to force overtime. Houston wins the series and claims its second of four titles.
April 29, 1999	The WNBA and WNBPA reaches final accord as the league's first Collective Bargaining Agreement is signed.



June 7, 1999	WNBA announces the addition of four expansion teams for the 2000 season – Indiana, Miami, Portland and Seattle. The WNBA family now includes 16 teams.
June 29, 1999	The Sacramento Monarchs and the Minnesota Lynx combine for a WNBA-record 21 three-pointers (10 by Sacramento, 11 by Minnesota) in the Monarchs' 86-72 victory over the Lynx.
July 14, 1999	Whitney Houston sings the National Anthem in front of an electrified crowd on hand at Madison Square Garden to witness the Inaugural WNBA All-Star Game. The West defeats the East 79-61 and Lisa Leslie is named MVP.
July 27, 1999	Sheryl Swoopes records the WNBA's first triple-double with 15 points, 14 rebounds and 10 assists in an 85-46 win over Detroit at the Compaq Center.
September 4, 1999	New York Liberty guard Teresa Weatherspoon nails a shot from beyond the midcourt line with 2.4 seconds remaining to give the Liberty a 68-67 victory over the Houston Comets in Game 2 of the WNBA Finals. The shot sends the series to a decisive Game 3, which the Comets win to claim their third straight WNBA title.
June 7, 2000	Cleveland Rockers forward Eva Nemcova ends her record-streak of 66 consecutive free throws with a miss against Orlando. Nemcova did not miss from the foul line from June 14, 1999 to June 5, 2000.
July 17, 2000	The West defeats the East 73-61 at the 2000 WNBA All-Star Game, hosted by the Phoenix Mercury at America West Arena. Houston's Tina Thompson captures MVP honors.
August 25, 2000	Cleveland Rockers guard Suzie McConnell Serio is named the recipient of the first Kim Perrot Sportsmanship Award presented by American General, named in honor of Houston's Kim Perrot, who died of cancer in 1999.
August 26, 2000	Cynthia Cooper turns in a clutch performance to earn her fourth WNBA Finals MVP as the Houston Comets claim fourth straight title by defeating the New York Liberty. In Game 1 at Madison Square Garden, Cooper converts a crucial three-point play with 25.4 seconds remaining to push the Comets' lead to five. In Game 2, she scores six of her 25 points in overtime and nine of Houston's final 18 points. It marks Cooper's last appearance in the WNBA Finals. She retires as the WNBA's all-time scoring leader.
June 2, 2001	Houston's Van Chancellor becomes first WNBA coach to record 100 victories as the Comets defeat the Detroit Shock 74-73.
June 7, 2001	Utah Starzz center Margo Dydek records the WNBA's second triple-double, setting a league record for blocked shots in the process as her 12 points, 11 rebounds and 10 blocks leads Utah to an 82-79 win over Orlando.
July 3, 2001	Washington and Seattle battle through quadruple overtime – the longest game in WNBA history – before the Mystics edge the Storm 72-69.
July 7, 2001	Minnesota Lynx guard Katie Smith sets the WNBA single-game scoring record with a 46-point performance, including six three-pointers, in a 100-95 overtime loss to Los Angeles.
July 14, 2001	The West wins the 2001 WNBA All-Star Game in Orlando, defeating the East 80-72. Lisa Leslie earns her second All-Star MVP award.
July 30, 2001	Lisa Leslie scores her 2,538th point to become the WNBA's career scoring leader, surpassing Cynthia Cooper.
August 10, 2001	Katie Smith scores 22 points in Minnesota's 65-51 win over Seattle to break the WNBA single-season scoring record of 686 points set by Cynthia Cooper in 1999.

WASHINGTON MYSTICS

#TOGETHERDC 18'



August 11, 2001	Los Angeles becomes the first team to go undefeated at home for an entire season, finishing 16-0 at the STAPLES Center.
August 27, 2001	The Charlotte Sting, after dropping the opener of the Eastern Conference Finals at home, go into Madison Square Garden and take both games against the Liberty to derail New York's hopes of making a third consecutive trip to the WNBA Finals. Charlotte advances to the Finals after a 1-10 season start.
September 1, 2001	The Los Angeles Sparks claim their first WNBA Championship to give the city of Los Angeles a sweep of professional basketball titles in 2001. Lisa Leslie becomes the first WNBA player to capture all three MVP awards in the same season, joining NBA greats Shaquille O'Neal, Michael Jordan and Willis Reed as the only pro hoopsters to accomplish this feat.
	Sparks coach Michael Cooper becomes the first person to claim NBA and WNBA titles, having won five championships as a player with the Lakers.
September 1, 2001	The WNBA welcomes its 10 millionth fan prior to Game 2 of the WNBA Finals at the STAPLES Center.
November 13, 2001	The Seattle Storm win the first pick in the 2002 WNBA Draft in the inaugural WNBA Draft Lottery.
June 4, 2002	Katie Smith becomes the WNBA's all-time career leader for three-pointers (233), surpassing Cynthia Cooper (232).
June 5, 2002	Teresa Weatherspoon becomes the first WNBA player to record 1,000 assists during the Liberty's 60-59 victory over the Detroit Shock at Madison Square Garden.
June 8, 2002	The Orlando Miracle and the Cleveland Rockers square off for the longest game in WNBA history. The Miracle claims a 103-99 victory in the 2:57 contest that spans three overtime periods.
June 22, 2002	Utah Starzz forward Natalie Williams records the first 20/20 performance in WNBA history when she scores 22 points and grabs 20 rebounds in Utah's 77-61 win over the Sacramento Monarchs at ARCO Arena.
July 15, 2002	The West earns its fourth straight victory in the 2002 WNBA All-Star Game in Washington, D.C., edging the East 81-76. Lisa Leslie takes All-Star MVP honors for the second straight year and third time in her career.
July 22, 2002	Lisa Leslie becomes the first WNBA player to record 3,000 points during the Sparks' 92-84 victory over Orlando at the STAPLES Center. Leslie records 24 points and 21 rebounds (tying the league record she set on 6/19/98) in the victory.
July 30, 2002	Lisa Leslie becomes the first WNBA player to dunk in a game when she throws down a one-handed breakaway layup with 4:44 remaining in the first half in Los Angeles' 82-73 loss to Miami at the STAPLES Center.
August 9, 2002	Margo Dydek becomes the first WNBA player to record 500 career blocks.
August 15, 2002	Washington Mystics forward Chamique Holdsclaw becomes the first player to lead the league in both scoring (19.9 ppg) and rebounding (11.6 rpg) in a single season.
August 29, 2002	Los Angeles Sparks rookie guard Nikki Teasley nails the game-winning shot in the waning seconds of Game 2 of the WNBA Finals to give the Sparks their second consecutive WNBA Championship, defeating the New York Liberty.

2020 MEDIA GUIDE

Lisa Leslie earns WNBA Finals MVP honors for the second straight year.



October 8, 2002	The NBA Board of Governors votes to restructure the WNBA to allow individual team ownership, to allow teams to be owned by non-NBA owners and to be located in non-NBA markets.
October 21, 2002	The WNBA announces that the Miracle will be relocated from Orlando to a city to be designated by the WNBA.
November 27, 2002	The Miami Heat organization elects not to assume ownership of the Sol.
December 5, 2002	The WNBA announces that the Utah Starzz will relocate to San Antonio for the 2003 season.
December 30, 2002	The Portland Trailblazers organization elects not to assume ownership of the Fire.
January 10, 2003	San Antonio announces "Silver Stars" as its official team name.
January 28, 2003	The Connecticut Sun join the WNBA for 2003, as the Mohegan Tribe of Indians become the first non-NBA owner in league history. The Orlando Miracle become the Connecticut Sun.
April 24, 2003	The WNBA holds the second annual Draft Lottery and a Dispersal Draft to disseminate players from the Miami Sol and Portland Fire. The Cleveland Rockers win the lottery, while the Detroit Shock make Ruth Riley, formerly of the Sol, the first selection in the Dispersal Draft.
April 25, 2003	At 3 a.m., the WNBA and the WNBAPA sign the league's second Collective Bargaining Agreement. The agreement is for four years, with a league option for a fifth, and gives WNBA players the first free agency rights in the history of women's professional team sports.
April 25, 2003	The league holds the 2003 WNBA Draft, and Cleveland takes Mississippi State's LaToya Thomas as the first overall pick.
May 23, 2003	Chamique Holdsclaw breaks the WNBA record for rebounds in a game grabbing 24 in the Washington Mystics season-opening win over the Charlotte Sting. She also added 22 points and become the first WNBA player to record two 20-point, 20-rebound performances in a career.
June 7, 2003	Seattle Storm center Lauren Jackson becomes the youngest player in WNBA history to reach the 1,000 point milestone at age 22.
June 10, 2003	Minnesota's Katie Smith becomes the first WNBA player to record 300 three-point field goals in her career.
July 12, 2003	The West captures its fifth straight WNBA All-Star victory at New York's Madison Square Garden by defeating the East All-Stars 84-75, while Los Angeles's Nikki Teasley earns MVP honors.
August 25, 2003	Nikki Teasley finishes the year averaging 11.5 points, 6.3 assists, and 5.1 rebounds becoming the first player in WNBA history to average more than ten points, five assists, and five rebounds in a season.
September 14, 2003	Seattle's Lauren Jackson becomes the first international player to win the WNBA's Most Valuable Player award.
September 16, 2003	The Detroit Shock win their first WNBA title against the Los Angeles Sparks in front of a sell-out crowd and record attendance of 22,076.  Detroit's Ruth Riley records a career high 27 points in Game Three and earns the series MVP.

WASHINGTON MYSTICS



September 23, 2003	Rebecca Lobo, one of three original WNBA players, (together with Sheryl Swoopes and Lisa Leslie) signed by the league, retires after a seven-year career.
December 3, 2003	The Phoenix Mercury win the first pick in the WNBA Draft in the 2004 WNBA Draft Lottery.
December 17, 2003	The Board of Governors announces three rules changes. The three-point line moves from 19' 9" to 20' $6\frac{1}{4}$ ", and the lane is widened from 12' to the NBA width of 16'. The 30-second shot clock resets to 20 seconds (as opposed to 30 seconds under the previous rule) when a defensive foul or other defensive violation occurs with less than 20 seconds remaining on the shot clock.
January 6, 2004	The WNBA holds a Dispersal Draft to disseminate the players from the Cleveland Rockers. The Phoenix Mercury select forward Penny Taylor with the first overall selection.
April 17, 2004	The league holds the 2004 WNBA Draft, and Phoenix takes the University of Connecticut's Diana Taurasi as the #1 overall pick.
June 17, 2004	Ticha Penicheiro passes Teresa Weatherspoon to take over the number one spot in career assists.
July 29, 2004	Lisa Leslie scores her 4,000th career point and becomes the first WNBA player to reach the milestone.
August 2-31, 2004	The WNBA stops play to give players the opportunity to compete in the 2004 Olympic Games in Athens, Greece.
August 5, 2004	USA Basketball defeats the WNBA All-Stars 74-58 as the two teams face-off in the historic game at Radio City Music Hall in New York City. The game was a send off for the US Women's National Team as they prepared to compete in the 2004 Olympic Games in Athens.
September 10, 2004	Lisa Leslie records the WNBA's third triple-double, tying Margo Dydek's record for blocked shots in the process as her 29 points, 15 rebounds and 10 blocked shots leads Los Angeles to an 81-63 victory over the Detroit Shock.
October 12, 2004	The Seattle Storm win their first WNBA title against the Connecticut Sun before a sell-out crowd of 17,072. For the first time in WNBA history, all three games of the WNBA Finals were sell-outs.  Seattle guard Betty Lennox averaged 22.3 points for the three games on her way to earning the series MVP.
December 1, 2004	The Charlotte Sting beat the odds to win the first pick in the 2005 WNBA Draft in the fourth annual WNBA Draft Lottery. Charlotte had only a 9.7 percent chance of capturing the first pick.
February 8, 2005	NBA Commissioner David Stern announces that the WNBA will be expanding to Chicago for the 2006 season. The Chicago Sky becomes the second WNBA team to be owned and run by an entity outside of the NBA. In 2003, the Connecticut Sun became the first independently owned and operated WNBA team.
February 15, 2005	Donna Orender is appointed by David Stern as the second president of the WNBA.
April 16, 2005	The league holds the 2005 WNBA Draft, and Charlotte takes the University of Minnesota center Janel McCarville as the #1 overall pick.
May 24, 2005	Sheila Johnson, co-founder of Black Entertainment Television, becomes the WNBA's first African-American female owner when she joined Ted Leonsis' Lincoln Holdings LLC, which in turn purchased the Washington Mystics from Washington Wizards' owner Abe Pollin.
July 13, 2005	Katie Smith becomes the first woman in U.S. basketball history to score 5,000 points in her professional career (WNBA and ABL).



August 18, 2005 Anne Donovan becomes the first female WNBA coach - and fourth overall in the league - to win 100 games.

September 18, 2005 Sheryl Swoopes becomes the first three-time WNBA Most Valuable Player in league history.

September 20, 2005 The Sacramento Monarchs clinch the 2005 WNBA Championship, bringing the city of Sacramento their first

basketball title.

October 24, 2005 The Minnesota Lynx beat the odds to win the first pick in the 2006 WNBA Draft in the fifth annual WNBA Draft

Lottery. Minnesota had only a 16.7 percent chance of capturing the first pick.

February 1, 2006 The WNBA announces the 2006 WNBA Draft and Pre-Draft Camp will be held in Boston, site of the NCAA

Women's Final Four. The WNBA events will conclude a week-long celebration of women's basketball emanating

from Boston.

April 5, 2006 The league holds the 2006 WNBA Draft, and Minnesota takes the Louisiana State University's Seimone Augustus

as the #1 overall pick.

June 13, 2006 The WNBA All-Decade Team is selected by fans, a panel of national and WNBA-market media and the league's

> current players and coaches. The team is comprised of the 10 best and most influential players from its first 10 years of play. Players named are: Sue Bird, Tamika Catchings, Cynthia Cooper, Yolanda Griffith, Lauren Jackson, Lisa Leslie, Katie Smith, Dawn Staley, Sheryl Swoopes and Tina Thompson. Van Chancellor, who led the Houston Comets to consecutive WNBA championships in the league's first four seasons, was named the WNBA's Coach of

Decade.

July 12, 2006 The 2006 WNBA All-Star Game takes place at New York City's Madison Square Garden. Four rookies – Seimone

> Augustus, Cappie Pondexter, Sophia Young and Candice Dupree – are named All-Stars. The East squad, led by All-Star MVP Katie Douglas of the Connecticut Sun, earns its first-ever victory with a 98-82 decision. Off the court, the inaugural All-Star Salute: Celebrating Inspiration Luncheon is a key highlight of the festivities as former

Secretary of State Madeleine Albright is the keynote speaker.

June 23, 2006 In a game against the San Antonio, Los Angeles Sparks center Lisa Leslie scores the 5,000th point in her WNBA

career and becomes the first player in WNBA history to reach that milestone.

August 10, 2006 Diana Taurasi scores a WNBA single-game record 47 points in a triple-overtime game against Houston. Taurasi

would also finish the 2006 season with new WNBA records for most points in a single-season (860) and highest

scoring average in a single season (25.3).

August 30, 2006 As part of the League's 10th Anniversary season, the WNBA Greatest Moment presented by AOL.com is unveiled

during Game 1 of the 2006 WNBA Finals. Fans, who were able to log on to www.aol.com/wnba, voted Teresa Weatherspoon's half-court, buzzer-beater – a shot that propelled the New York Liberty to victory in Game 2 of the 1999 WNBA Finals and on to a deciding Game 3 against the Houston Comets – as their favorite moment in the

WNBA's 10-year history.

September 3, 2006 Lisa Leslie of the Los Angeles Sparks is named MVP for the third time in her career after having also earned the

honor in 2001 and 2004. Leslie joined the Houston Comets' Sheryl Swoopes as the only players in WNBA history

to capture MVP honors three times.

September 9, 2006 The 2006 WNBA Finals see the Detroit Shock earn their second league championship when they topped the

Sacramento Monarchs in the first WNBA Finals match up ever to reach a fifth and deciding game. The historic

WASHINGTON MYSTICS



game featured a sellout crowd of 19,671 at Joe Louis Arena in Detroit, the second highest Finals crowd in WNBA history. Detroit's Deanna Nolan is named Finals MVP.

October 26, 2006 The Phoenix Mercury wins the sixth annual Draft Lottery and earns the top pick in the 2007 WNBA Draft. It marks

the first time that the team whose odds of winning the top pick were mathematically the smallest actually came

away with the #1 pick.

November 7, 2006 The WNBA announces the creation of the Dawn Staley Community Leadership Award. The award will be

presented to the player who best exemplifies the characteristics of a leader in the community and will reflect

Staley's contagious leadership, spirit, charitable efforts and love for the game.

December 7, 2006 The WNBA Board of Governors approves the sale of the Los Angeles Sparks to an investment group led by

Katherine E. Goodman and Carla J. Christofferson.

December 13, 2006 The Charlotte Bobcats Organization announces that it will no longer operate the Charlotte Sting.

January 8, 2007 The WNBA holds a Dispersal Draft to disseminate the players from the Charlotte Sting. The Chicago Sky select

guard Monique Currie with the first overall selection.

January 30, 2007 Rule changes are announced for the 2007 season and include the following: the backcourt rule requires offensive

teams to bring the ball across the mid-court line within eight seconds rather than 10 seconds; the timeout rule requires that officials grant requests for a timeout (full or 20-second) by a player in the game or the head coach; and the teams will now be able to designate 11 active players and up to two inactive players on playoff rosters,

with the ability to activate any inactive players on a game-by-game basis.

January 31, 2007 The WNBA Board of Governors approves the sale of the Houston Comets to Hilton Koch/Hilton Acquisitions, LLC.

February 16, 2007 Electronic Arts announces that six WNBA players are featured in a new videogame NBA STREET Homecourt.

Sue Bird, Tamika Catchings, Lauren Jackson, Lisa Leslie, Sheryl Swoopes and Diana Taurasi are the first female

professional athletes to ever be featured and go head-to-head with their male counterparts in a videogame.

March 31, 2007 Former University of Texas Head Coach Jody Conradt becomes the inaugural recipient of the WNBA Inspiring

Coach Award.

April 4, 2007 The 2007 WNBA Draft presented by adidas takes place in Cleveland, marking the second straight year that the

draft was held immediately following the NCAA Women's Division I Championship Game and conducted in the same city as the Final Four. The Phoenix Mercury make Lindsey Harding the top overall pick before trading her to the Minnesota Lynx in exchange for Tangela Smith. The fast-paced draft earned a place in league history when Jessica Davenport, the second overall pick, was subsequently traded from San Antonio to New York in exchange for all-star guard Becky Hammon and a future selection. It marked the first time in WNBA history that the top two

picks were traded on Draft Day.

July 15, 2007 The 2007 WNBA All-Star Game, the league's eighth such contest, is played in front of a sellout audience on July 15 at the Verizon Center in Washington, D.C. A crowd of 19,487 fans witnessed the East defeat the West, 103-99,

as Cheryl Ford of the Detroit Shock clinched the MVP honors. A key highlight of the All-Star festivities in 2007 was the second annual All-Star Salute: Inspiring Women Luncheon, featuring keynote speaker and Secretary of State

Dr. Condoleezza Rice.



July 15, 2007

Signaling a major milestone in its second decade, the WNBA reaches an eight-year agreement with ESPN to have ABC, ESPN and ESPN2 televise games through the 2016 season. The agreement was announced in conjunction with the 2007 WNBA All-Star Game by Donna Orender, WNBA President, and John Skipper, ESPN Executive Vice President, Content. The agreement extends the WNBA's relationship with ESPN, which began with the league's inaugural season in 1997, to 20 seasons.

July 24, 2007

Seattle's Lauren Jackson scores 47 points in a 97-96 overtime loss to the Washington Mystics, tying Diana Taurasi for the WNBA record for most points in a single game.

July 27, 2007

Lauren Jackson scores her 4,000th career point during a 89-75 win over the Indiana Fever, becoming the youngest and fastest player in league history to reach the milestone. Jackson reaches the milestone in 209 games.

September 5, 2007

Lauren Jackson is named MVP of the league for the second time in her career after having also earned the honor in 2003. Jackson led the WNBA in scoring, rebounding and double-doubles and was also named the WNBA's Player of the Week on five occasions. Jackson joined Lisa Leslie, Sheryl Swoopes and Cynthia Cooper as the only players in WNBA history to capture multiple MVP honors.

September 16, 2007

The 2007 WNBA Finals see the Phoenix Mercury win their first-ever championship behind the play of Diana Taurasi, Penny Taylor and Cappie Pondexter, who was named Finals MVP. The Mercury capped the most exciting WNBA season ever by defeating the defending champion Detroit Shock in five games. It marked the first time that a the WNBA Championship has been won on the road, and Mercury head coach Paul Westhead became the first head coach to win both a WNBA title and an NBA title (1980, Los Angeles Lakers). Total attendance for the 2007 WNBA Finals between the Phoenix Mercury and the Detroit Shock was 74,178, establishing a new all-time WNBA Finals record. In addition, Game 5's crowd of 22,076 at The Palace of Auburn Hills tied the all-time, singlegame attendance record for the WNBA Finals (also set on Sept. 16 2003 of the 2003 WNBA Finals, Los Angeles at Detroit).

October 17, 2007

WNBA President Donna Orender announces that the City of Atlanta was awarded a WNBA expansion team for the 2008 season. The new team will be owned and operated by Atlanta businessman J. Ronald Terwilliger.

October 23, 2007

The Los Angeles Sparks win the seventh annual Draft Lottery and earned the top pick in the 2008 WNBA Draft. The Sparks won the lottery for the first time in franchise history, after tying the Minnesota Lynx for fewest wins in 2007.

January 23, 2008

The Atlanta expansion franchise unveils their team name, logo and colors. The Atlanta Dream's color scheme will consist of sky blue and red.

January 28, 2008

The WNBA and the WNBAPA sign the league's third collective bargaining agreement covering six seasons, commencing with the 2008 season and continuing through 2013.

January 29, 2008

Rule changes are announced for the 2008 season and include the following: the inbounding rule will permit a player to pass the ball anywhere (frontcourt or backcourt) on the court during the final minute of the fourth period and the final minute of any overtime period; players not occupying lane spaces shall now remain behind the three-point line (above the free-throw line extended) during free-throws; and instant-replay rules will now require automatic video reviews by the officiating crew in the case of flagrant fouls that result in ejections and other player altercations.

WASHINGTON MYSTICS



February 28, 2008

April 4, 2008

April 9, 2008

May 17, 2008

May 29, 2008

June 6, 2008

June 28, 2008

July 30, 2008

July 28-Aug. 27, 2008

August 31, 2008

October 3, 2008

September 5, 2008

June 226 24, 2008

# LEAGUE **TIMELINE**

February 6, 2008	The WNBA holds an Expansion Draft to build the inaugural roster of the Atlanta Dream. The Dream selected one
	player from each team, including Betty Lennox, Katie Feenstra, Erika DeSouza and Kristin Haynie. The Dream
	also orchestrated trades for Iziane Castro Marques and Ivory Latta.

Force 10 Hoops, L.L.C., the entity owned by Seattle businesswomen and civic leaders Anne Levinson, Ginny Gilder, Lisa Brummel and Dawn Trudeau, purchases the Seattle Storm. Seven WNBA teams now fall under the independent ownership model: the Atlanta Dream, Chicago Sky, Connecticut Sun, Houston Comets, Los Angeles Sparks, Seattle Storm and Washington Mystics.

North Carolina State Head Coach Kay Yow is honored with the WNBA's Inspiring Coach Award during the Women's Final Four activities in Tampa, Florida.

The 2008 WNBA Draft presented by adidas takes place in Tampa, marking the third year that the draft was held immediately following the NCAA Women's Division I Championship Game and conducted in the same city as the Final Four. Candace Parker, Sylvia Fowles and Candice Wiggins were selected as the top three overall picks.

Candace Parker of the Los Angeles Sparks nearly posts a triple-double in her pro debut on vs. Phoenix. She had 34 points, 12 rebounds and 8 assists. Her 34 points broke the record for a rookie in a debut game.

On May 29 in a double-overtime loss at Indiana, Candace Parker becomes the first player in WNBA history to record a 5x5, which is total of five or more in five different categories. Parker had 16 points, 16 rebounds, six blocks, five assists and five steals.

Tina Thompson of the Houston Comets becomes just the second player in WNBA history to reach the 5,000 point milestone, joining Lisa Leslie.

Candace Parker dunks in back-to-back games, joining Lisa Leslie as the only players to have dunked in a WNBA game.

Lisa Leslie of the Los Angeles Sparks becomes the first WNBA player to record 3,000 career rebounds.

Robin Roberts, co-anchor of ABC News' Good Morning America, is honored as the recipient of the 2008 WNBA Inspiration Award. Roberts is the keynote speaker at the WNBA Inspiring Women Luncheon in San Francisco, an event that also honored the U.S. Olympic Women's Basketball Team and served as a final send-off to the Beijing for the Olympic Games.

The WNBA stops play to give players the opportunity to compete in the 2008 Olympic Games in Beijing, China. The U.S. Olympic Women's Basketball Team defeated Australia in the gold medal game, while Russia defeated China for the bronze. The United States has now won four consecutive Olympic gold medals.

Katie Smith of the Detroit Shock reaches the 5,000 career point milestone, joining Lisa Leslie and Tina Thompson.

Ticha Penicheiro of the Sacramento Monarchs becomes the first player in WNBA history to record 2,000 career assists.

Los Angeles Sparks forward Candace Parker is named the Hanns-G 'Go Beyond' Rookie of the Year as well as the WNBA Most Valuable Player presented by T-Mobile. It marks the first time a rookie won both awards in the same year. The top overall pick in the 2008 WNBA Draft, Parker capped a season in which she also earned All-WNBA First Team honors, two Hanns-G 'Go Beyond' Rookie of the Month Awards (May and July), one Player of the Week Award (Aug. 31) and the Peak Performer Rebounding Award.



October 5, 2008

0010	301 0, 2000	earned their third championship in six years. Detroit's Katie Smith was named Finals MVP.
Dece	ember 2, 2008	The League announces that the Houston Comets, an original member of the WNBA, would suspend operations.
Dece	ember 9, 2008	The WNBA holds a Dispersal Draft of the Houston Comets players. Teams drafted in inverse order of their regular- season finish in 2008.  The Atlanta Dream selected Sancho Lyttle with the first pick, the Washington Mystics chose Matee Ajavon with the
		second selection and the Chicago Sky took Mistie Williams with the third pick.
Dece	ember 9, 2008	The Atlanta Dream win the eighth annual WNBA Draft Lottery and earned the top pick in the 2009 WNBA Draft. The winning team had 420 chances out of 1,000 to receive the first overall selection. The lottery went exactly according to odds for the first time in WNBA history.
Febr	uary 5, 2009	The WNBA Board of Governors votes to allow the expanded use of instant replay by game officials. The two modifications will allow referees to use instant replay 1.) to determine at any point during a game whether a field goal was correctly scored as a two- or three-point field goal, and, for the purposes of awarding the correct number of free throws, whether a shooter was fouled while taking a two- or three-point attempt and 2.) when the game clock malfunctions during a play concluding with no time remaining on the clock (0:00) at the end of any quarter or overtime period.
Apri	l 7, 2009	University of Tennessee head coach Pat Summit is named the recipient of the WNBA's Inspiring Coach Award.
Apri	I 9, 2009	The 2009 WNBA Draft presented by adidas takes place at the NBA Entertainment studios in Secaucus, NJ. Angel McCoughtry, Marissa Coleman and Kristi Toliver were selected as the top three overall picks.
May	13, 2009	WNBA LiveAccess, a new feature on WNBA.com that provides fans with free access to more than 200 live game Webcasts, is launched and allows fans around the world to access live game Webcasts on individual team Web sites.
June	1, 2009	The Phoenix Mercury announces a groundbreaking marquee partnership with LifeLock to launch the first-ever branded jersey in WNBA or NBA history. The LifeLock name will appear on the front of Phoenix Mercury player jerseys and on warm-up suits through the 2011 season.
June	5, 2009	The Los Angeles Sparks reach an agreement with the Farmer's Insurance Group of Companies to become the second team to secure a marquee partnership and wear branded jerseys. The Farmer's Insurance Group of Companies name and logo will appear on player jerseys.
June	14, 2009	Tamika Raymond is named the recipient of the 2009 Dawn Staley Community Leadership Award.
July	17, 2009	Sue Bird of the Seattle Storm reaches the 3,000-point plateau, becoming just the third player in league history to score 3,000 points and hand out 1,000 career assists. (Shannon Johnson and Vickie Johnson)
July	29, 2009	Cokie Roberts, political commentator for ABC News, senior news analyst for NPR News, and bestselling author, is honored as the recipient of the 2009 WNBA Inspiration Award. Roberts served as the keynote speaker at the WNBA Inspiring Women Luncheon in Chicago.
Augu	ust 10, 2009	Lisa Leslie of the Los Angeles Sparks becomes the first player in WNBA history to record 6,000 career points.
Augı	ust 15, 2009	Lauren Jackson of the Seattle Storm scores her 5,000th point against the Atlanta Dream, becoming the youngest

The 2008 WNBA Finals see the Detroit Shock sweep the San Antonio Silver Stars in three games. The Shock

WASHINGTON MYSTICS



and fastest player in league history to reach the milestone. Jackson joins Lisa Leslie, Tina Thompson and Katie Smith as the WNBA's 5,000 point scorers.

September 5, 2009

Diana Taurasi of the Phoenix Mercury scores her 4,000th point, eclipsing Lauren Jackson as the youngest and fastest player in league history to reach the milestone. Taurasi accomplishes the feat in 197 games.

September 26, 2009

Lisa Leslie tallies 22 points and 9 rebounds in the final game of her WNBA career as the Los Angeles Sparks are defeated by the Phoenix Mercury in the Western Conference Finals. Leslie had previously announced that 2009 would be her final season, and retires as the all-time WNBA leader in points (6,263) and rebounds (3,307).

September 29, 2009

The Mercury's Diana Taurasi wins the WNBA Most Valuable Player Award presented by Kia Motors, marking the first MVP honor of her professional career. Taurasi tallied 20.4 points per game and recorded 20+ points in 20 games in 2009.

October 9, 2009

The Phoenix Mercury defeats the Indiana Fever to clinch the WNBA Championship for the second time in three years. Finals MVP Diana Taurasi, Cappie Pondexter and Penny Taylor led the Mercury and held off a late rally by the tenacious Indiana Fever for a 94-86 victory in the deciding Game 5. The 2009 WNBA Finals also featured three sellouts plus the highest total attendance figure (82,018) in WNBA Finals history. Overall, average attendance for the 2009 WNBA Playoffs increased 18.5% over 2008 (9,979 vs. 8,420).

October 20, 2009

The Detroit Shock relocates to Tulsa, Oklahoma under the ownership of Bill Cameron, David Box and Tulsa Pro Hoops, LLC. Nolan Richardson is named the team's general manager and head coach.

October 29, 2009

Kathy Betty becomes managing partner of the Atlanta Dream after the investment group Dream Too, LLC purchases the team from Terwilliger.

November 5, 2009

The Minnesota Lynx win the ninth annual WNBA Draft Lottery and earned the top pick in the 2010 WNBA Draft. Minnesota had 428 chances out of 1,000 to receive the first overall selection by virtue of owning New York's combinations (261) in addition to its own (167).

November 20, 2009

The Maloof Family announces that they will no longer operate the Sacramento Monarchs.

December 4, 2009

The WNBA Competition Committee and Board of Governors approves the expanded use of instant replay by game officials in the following situations: 1.) To determine at any point during the game whether a 24-second shot clock violation occurred prior to the release of a successful field goal attempt or prior to a foul being committed and 2.) To determine during the last minute of regulation play and the last minute of any overtime period which player last touched the ball prior to it going out-of-bounds or whether the ball was last touched simultaneously by two opponents.

December 14, 2009

The WNBA holds a Dispersal Draft of the Sacramento Monarchs players. The New York Liberty selected Nicole Powell with the first pick while the Minnesota Lynx chose Rebekkah Brunson second and the Connecticut Sun took DeMya Walker with the third selection. The Chicago Sky selected Courtney Paris and the San Antonio Silver Stars took Laura Harper to round out the top five picks. Teams drafted in inverse order of their regular-season finish in 2009.

January 23, 2010

The Tulsa franchise, with new ownership that brought the team from its former home in Detroit, announces it will keep the name "Shock," and unveils a new logo and color scheme featuring black, red and gold.

April 8, 2010

The 2010 WNBA Draft presented by adidas takes place at the NBA Entertainment studios in Secaucus, NJ. Tina Charles, Monica Wright, Kelsey Griffin, Epiphanny Prince and Jayne Appel, respectively, were the top five selections.



May 15, 2010 The newly relocated Shock – complete with new ownership, a new head coach in Nolan Richardson, new colors and a new logo – tip-off their first game in Tulsa, Oklahoma.

August 8, 2010 Tina Thompson surpasses Lisa Leslie's WNBA career scoring mark of 6,263, making her the highest scoring player in league history.

Phoenix's Tangela Smith plays in her 411th career game, breaking Vickie Johnson's previous record for most career games played.

In a game against Indiana, rookie Tina Charles of the Connecticut Sun sets WNBA single-season records for most double-doubles and total rebounds in a single season.

Atlanta's Angel McCoughtry scores a WNBA Playoffs record 42 points in Game Two of the Eastern Conference Finals, a 105-93 victory over the New York Liberty. In that same game, New York's Cappie Pondexter tallies 36 points. Their combined total of 78 points set a WNBA record for most total points by two players in the same post-season game.

The Seattle Storm won the 2010 WNBA championship by defeating the Atlanta Dream 87-84 in Game 3 of the WNBA Finals in Atlanta's Philips Arena. The Storm swept the Dream 3-0 in the best-of-five series and Seattle center Lauren Jackson, the league's regular season MVP, was named MVP of The Finals. It is the Storm's second championship and first since 2004.

As part of WNBA Live - Manchester 2011 – a new, multiyear partnership between the Manchester (Eng.) City Council and the NBA, WNBA and USA Basketball – it is announced that the Atlanta Dream will participate in the first WNBA game to be played in Europe. The game is set for May 29, 2011 vs. Standard Life Team GB (Great Britain's national team) at Manchester Evening News Arena. The partnership will promote women in sport and encourage participation in team sports.

Donna Orender steps down as WNBA President to launch her own marketing, media and strategy company.

At a press conference at the AT&T Center in San Antonio, the WNBA announces that the Silver Stars will host the 2011 All-Star Game for the first time in franchise history. The contest, set for Saturday, July 23, is to be the second WNBA All-Star Game played in a Western Conference venue and the first since the 2000 game was held in Phoenix.

In honor of Women's History Month and International Women's Day, the WNBA officially announced plans to celebrate its 15th season. Among those would be the selection of the Top 15 Players and the Top 15 Moments in league history. Key among other planned celebrations would be a nationally televised game (ESPN2) in which the New York Liberty would visit the Los Angeles Sparks on June 21, fifteen years to the date of the league's inaugural game in 1997 featuring those same two teams.

Sheryl Swoopes, 40, returns to the WNBA, signing to play with the Tulsa Shock after a two-year hiatus. An inaugural member of the WNBA and a member of the league's All-Decade Team selected in 2006, Swoopes resume includes four WNBA championships as a member of the Houston Comets (1997-2000), three league MVP awards (2000, 2002, 2005) and three Defensive Player of the Year honors (2000, 2002, 2003).

The Washington Mystics sign a marquee partnership with Inova Health System, becoming the fifth WNBA team to have such a partnership. Players will wear Inova Hospital System's name and logo on the front of their home and away jerseys during the 2011 WNBA season.

September 16, 2010

August 13, 2010

August 15, 2010

September 7, 2010

December 3, 2010

February 28, 2011

March 3, 2011

March 8, 2011

March 28, 2011

April 7, 2011

WASHINGTON MYSTICS



April 7, 2011

The WNBA and partner adidas unveiled new uniforms for all 12 teams featuring Revolution 30 technology and women's basketball specific TECHFIT base layers.

April 11, 2011

The WNBA becomes the first professional sports league to conduct its annual Draft at ESPN headquarters in Bristol, Conn. The Minnesota Lynx made Maya Moore the top overall selection of the 2011 WNBA Draft presented by adidas. Australian native Elizabeth Cambage, selected second by the Tulsa Shock, and Courtney Vandersloot, tapped third by the Chicago Sky, rounded out the top three picks.

April 21, 2011

Laurel J. Richie, a veteran of more than three decades in consumer marketing, corporate branding, public relations and corporate management, is appointed President of the WNBA, NBA Commissioner David Stern announced. Laurel leaves her post as Senior Vice President and Chief Marketing Officer for Girl Scouts of the USA to join the WNBA.

June 21, 2011

The Los Angeles Sparks host the New York Liberty at STAPLES Center in the WNBA's 15th Anniversary Game, played 15 years to the day of the league's inaugural matchup between the same two teams in LA. The Sparks win, 96-91.

July 23, 2011

In honor of the WNBA's 15th season, the league unveiled its "Top 15 Players of All Time" during a halftime ceremony live on ABC at the 2011 WNBA All-Star Game presented by adidas. With consideration given to on-court performance and ability, leadership, sportsmanship, and community service, as well as to contributions to team success and women's basketball, voting was conducted by fans, select national and WNBA-market media, and by current players and coaches. The players named were: Sue Bird, Tamika Catchings, Cynthia Cooper, Yolanda Griffith, Becky Hammon, Lauren Jackson, Lisa Leslie, Ticha Penicheiro, Cappie Pondexter, Katie Smith, Dawn Staley, Sheryl Swoopes, Diana Taurasi, Tina Thompson, and Teresa Weatherspoon.

August 9, 2011

In a road game at the Phoenix Mercury, Minnesota Lynx all-stars Lindsay Whalen and Seimone Augustus become the 35th and 36th players to to surpass the 3,000-point mark for their respective careers, but the first pair of teammates to eclipse the mark in the same game. In the process, Augustus also tied the Mercury's Diana Taurasi as the fastest player in WNBA history to reach 3,000 (151 games).

August 22, 2011

The WNBA and Boost Mobile, an industry leader in no-contract wireless service, announced a landmark multiyear marketing partnership that made Boost Mobile the first league-wide marquee partner of the WNBA. As part of the deal, the Boost Mobile brand logo was subsequently featured on the front of the game jerseys of 10 of the WNBA's 12 teams. It marked the first time the WNBA had a league partner with jersey branding for multiple teams throughout the season other than adidas, the league's official outfitter.

October 2, 2011

Despite falling to the host Minnesota Lynx in Game 1 of the WNBA Finals, Atlanta Dream forward Angel McCoughtry set Finals records for points in a quarter (19 in the third), points in a half (27 in the second), and consecutive points (14 from late in the first half into the third quarter).

October 5, 2011

The Atlanta Dream's Angel McCoughtry surpasses the WNBA Finals record (set by her in 2010) for most points in a single game with 38 in a loss to the host Minnesota Lynx.

October 7, 2011

In a celebration of its 15th season, the WNBA and partner Boost Mobile unveiled the Top 15 Moments in league history as voted by fans. The top moment was Teresa Weatherspoon's half-court shot at the buzzer to win Game 2 of the 1999 WNBA Finals for the New York Liberty and send that series to a decisive third game. Ranking second was the WNBA's first ever game (NY Liberty at LA Sparks, June 21, 1997); third was Sparks' center Lisa Leslie throwing down the first dunk in WNBA history in the first half of a game vs. the Miami Sol.

October 7, 2011

The Minnesota Lynx captured their first WNBA title with a 73-67 win over the Atlanta Dream. Lynx guard/forward



Sept. 22, 2012

Sept. 26, 2012

Oct. 21, 2012

Seimone Augustus was named Finals MVP after leading the Lynx to a sweep in the best-of-five series.
Augustus posted 22 points and seven assists in Game 1 and had a franchise-playoff record 36 points in
Game 2, including 15 in the fourth quarter.

April 16, 2012	The 2012 WNBA Draft presented by Boost Mobile takes place at ESPN headquarters in Bristol, CT, marking
	the second straight year that the draft was held on the campus of the league's broadcast partner. Stanford's
	Nnemkadi Ogwumike (Sparks), Tennessee's Shekinna Stricklen (Storm), Notre Dame's Devereaux Peters
	(Lynx), Tennessee's Glory Johnson (Shock), and Miami's Shenise Johnson (Silver Stars) are the top five
	nicks

June 3, 2012	Angel McCoughtry of the Atlanta Dream sets the WNBA's single-game mark for most successful free throws
	without a miss, going 17-for-17 vs. Chicago.

June 15, 2012	With a win over Phoenix on June 15, the defending champion Minnesota Lynx set a WNBA record for the
	best start to a season, going 10-0 out of the gate before being upended by Seattle.

June 16, 2012	Already the WNBA's career steals leader, Tamika Catchings also took over the top spot in league history for
	career free throws made when she hit six of eight from the charity stripe against Chicago.

June 17, 2012	Connecticut's Tina Charles, with 23 points and 22 rebounds at Atlanta, became the first player in WNBA
	history to log three 20-20 games in a career.

July 14-Aug. 15, 2012	The WNBA temporarily stops play to give players the opportunity to compete in the 2012 Olympic Games i	
	London. The U.S. Olympic Women's Basketball Team – comprised of 12 WNBA players – defeated France	
	in the gold medal game. The win gave the United States women their fifth consecutive Olympic gold medal	
	and, dating back to the bronze medal game in 1992, stretched the team's winning streak to 41 games.	

Sept. 18, 2012	Already the WNBA's all-time leading scorer, Tina Thompson (Seattle) became the first player in the history of
	the league to surpass 7,000 career points with her jump shot at the 9:03 mark of the second quarter of the
	Storm's victory over visiting Chicago at KeyArena. The milestone capped a season in which Thompson also
	became the first WNBA player to top 15,000 minutes played and 2,450 field goals made.

Aug. 28, 2012	A put-back basket against San Antonio by Minnesota Lynx center McWilliams-Franklin, moved the 14-year
	veteran and six-time All-Star into first place on the WNBA's career list for offensive rebounds, surpassing the
	1 049 of Yolanda Griffith

Temeka Johnson of the Tulsa Shock finished the regular season with the league's best single-season mark in
history for three-point FG percentage (.531, 34 of 64). On the same day, Ticha Penicheiro of the Chicago Sky
plays the final game of her career and, with two assists, increases her WNBA career record to 2,599.

The WNBA Draft Lottery (to determine the order of selection of the 2013 WNBA Draft) was held for the	
first time at ESPN's studios in Bristol, Conn., live during the 6 p.m. ET edition of SportsCenter. The	
Phoenix Mercury ultimately won the top pick, followed in succession by the Chicago Sky, Tulsa Shock, and	ı
Washington Mystics.	

Indiana defeated the defending champion Minnesota Lynx 3-games-to-1, giving the Fever	its first WNBA
championship in franchise history. Following Game 4, an 87-78 home win at Indianapolis'	Bankers Life
Fieldhouse, Indiana forward Tamika Catchings was named MVP of the WNBA Finals preson	ented by Boost

WASHINGTON MYSTICS



Mobile. Catchings, a three-time Olympic gold medalist and the league's 2011 MVP, averaged 22.3 points, 6 rebounds, and 2 steals during the Finals.

Dec. 13, 2012

Following the league's Board of Governor's Meeting, the WNBA announces it will implement new rules regarding flopping and defensive three-seconds, while also extending the three-point line from 20 feet, 6 1/4 inches to 22 feet, 1 3/4 inches, consistent with the distance inherent in all FIBA competitions. The rules will go into effect beginning with the 2013 season.

March 28, 2013

The WNBA and ESPN announce an extension of their partnership for another six years, paving the way for WNBA games to be televised on ABC, ESPN, and ESPN2 through 2022. The announcement, made by John Skipper, President of ESPN, Inc. and Co-Chairman of the Disney Media Networks, and Laurel J. Richie, WNBA President, extends the WNBA's television relationship with ESPN to 26 years. With the deal, up to 30 live games will be televised on ABC, ESPN or ESPN2 each season, including exclusive telecasts of the WNBA Finals presented by Boost Mobile.

March 28, 2013

On the same day as the WNBA and ESPN announce an extension of their partnership, the league also introduced a new brand identity. The refreshed identity reflects how far the level of play has come in 16 years as stronger, more agile players have made the game more competitive. The cornerstone of the new WNBA visual identity is a more modern "Logowoman" -- the player silhouette within the logo -- that better embodies the athleticism and diversity of current WNBA players while leveraging the distinctive orange-and-oatmeal color scheme of the league's iconic game ball.

April 15, 2013

For the first time in the WNBA's 17 seasons, the league's Draft is televised live in primetime. The 2013 WNBA Draft presented by State Farm takes place for the third straight year at ESPN headquarters in Bristol, Conn., this time airing live at 8 p.m. ET on ESPN2. One of the most anticipated draft classes in league history is led by the "3 to See" -- Brittney Griner of Baylor, Elena Delle Donne of Delaware, and Notre Dame's Skylar Diggins. The Phoenix Mercury select Griner with the No. 1 overall pick; the Chicago Sky then take Delle Donne with the No. 2 selection, and the Tulsa Shock claim Diggins third.

May 27, 2013

While the WNBA's 17th season officially tipped off on May 24, it was a May 27 Memorial Day TV doubleheader on ESPN2 that introduced the "3 to See" – Phoenix center Brittney Griner, Chicago guard/ forward Elena Delle Donne, and Tulsa guard Skylar Diggins – to WNBA fans. Griner, Delle Donne, and Diggins, the first, second, and third overall draft picks in the 2013 Draft, were the featured players as Tulsa first hosted the Washington Mystics and Phoenix then hosted Chicago.

May 27, 2013

Brittney Griner, the No. 1 overall pick in the 2013 Draft, registered two dunks in her very first game, becoming the first WNBA player ever to dunk multiple times in the same game.

June 8, 2013

The WNBA becomes the first U.S. professional basketball league to implement "Ref Cam" as part of a game telecast. A wireless, HD, mini point of view camera positioned at eye-level on game official Lamont Simpson, "Ref Cam" allowed viewers to virtually be on the court during the live ABC broadcast when Indiana hosted Phoenix.

July 6, 2013

Mike Thibault moved ahead of Van Chancellor to become the head coach with the most regular-season victories in WNBA history. Thibault reached the milestone with the Washington Mystics' 62-59 win over the Seattle Storm. The win was Thibault's 212th regular-season victory as a WNBA head coach.

July 27, 2013

The Los Angeles Sparks' Candace Parker was crowned MVP of the 2013 Boost Mobile WNBA All-Star Game after setting an All-Star Game record with 23 points, topping the mark of 22 set by Swin Cash in 2009. Parker shot 10-for-13 from the field and chipped in 11 rebounds. Leading into the All-Star Game, the Chicago Sky's Elena Delle Donne became the first rookie ever to lead all vote-getters for the event.



August 18, 2013

Chicago's Sylvia Fowles became the first player in league history to post two 20-20 games in the same season. Fowles, who scored 20 points and added 21 rebounds vs. Connecticut on this date, had previously posted 24 points and 22 rebounds vs. Connecticut on May 31.

September 8, 2013

Second-year guard Riquna Williams sets a WNBA single-game scoring record with 51 points in the Tulsa Shock's win at San Antonio. The 51-point effort surpassed the previous mark of 47 set by Phoenix's Diana Taurasi in 2006 and Seattle's Lauren Jackson in 2007.

September 15, 2013

Guard Katie Smith, a veteran of 15 WNBA seasons and a seven-time WNBA All-Star, finishes her illustrious career ranked No. 1 in league history in three-point shots made (906); second in total points (6,452, trailing only Tina Thompson) and minutes played (15,725); fourth in free throws made (1,440); and fifth in field goals made (2,053).

September 22, 2013

Forward Tina Thompson, the only player to play in each of the WNBA's first 17 seasons, plays her final game as Seattle is eliminated from the playoffs by Minnesota in the Western Conference Semifinals. The nine-time WNBA All-Star selection ended her career ranked as the league's all-time leader in points (7,488), field goals made (2,630), and minutes played (16,088); second in free throws made (1,480) and total rebounds (3,070); and fourth in three-point field goals made (748).

October 10, 2013

After advancing to the WNBA Finals for the third consecutive season, the Western Conference champion Minnesota Lynx topple the Atlanta Dream 3-games-to-0, giving Minnesota its second WNBA title in franchise history and its second crown in a three-year span. Following an 86-77 Game 3 victory at Gwinnett Arena in suburban Atlanta, Lynx forward Maya Moore, the runner-up for the regular-season MVP award, is named the MVP of the Finals. The Georgia native averaged 20 points, 6 rebounds, and over two assists during the Finals series.

December 10, 2013

The 13th annual WNBA Draft Lottery (to determine the order of selection of the 2014 WNBA Draft presented by State Farm) is conducted in a televised event live on ESPN during SportsCenter for the second straight year. The Connecticut Sun, which have 442 chances out of 1,000 to receive the first overall selection, the most of any of the four teams in the lottery mix, ultimately win the top pick, followed in succession by the Tulsa Shock, San Antonio Silver Stars, and New York Liberty.

January 14, 2014

The WNBA's San Antonio franchise officially changes its nickname from Silver Stars to Stars.

February 5, 2014

The WNBA and NBA Board of Governors unanimously approve the purchase of the Los Angeles Sparks by an investment group led by Earvin "Magic" Johnson and controlling owner of the Los Angeles Dodgers, Mark R. Walter. The investment group includes Dodger co-owners Todd L. Boehly, Robert L. Patton and Stan Kasten.

March 7, 2014

The WNBA and WNBPA announce an agreement on a new collective bargaining agreement. The term of the contract is eight years, commencing in 2014, with both the WNBA and WNBPA holding the ability to opt out after the sixth year. Among the key elements in the new CBA is the expansion of rosters from 11 to 12 players per team. In addition, the new agreement, like the expired CBA, includes a revenue-sharing component should league revenues hit agreed upon benchmarks.

April 14, 2014

The 2014 WNBA Draft presented by State Farm is televised live in primetime by ESPN2 from the floor of the Mohegan Sun Arena in Uncasville, Conn. Chiney Ogwumike of Stanford University is selected No. 1 overall by the Connecticut Sun and, in the process, makes history. Ogwumike and her older sister, Nneka – the No. 1 overall pick in the 2012 Draft by the Los Angeles Sparks – join NFL stars Peyton and Eli Manning as the only siblings selected with the top pick in a North American professional sports league draft. The Tulsa Shock made Baylor University's Odyssey Sims the No. 2 overall pick and the San Antonio Stars claim Notre Dame's Kayla McBride third.

WASHINGTON MYSTICS



July 19, 2014

Boost Mobile WNBA All-Star 2014 takes place at US Airways Center, marking the second time the All-Star event takes place in Phoenix. The first WNBA All-Star game to go into overtime is won by the East, 125-124, after the Indiana Fever's Tamika Catchings grabs a defensive rebound and dribbles the length of the floor to score the game-winning layup with 6.9 seconds to play in OT.

Atlanta Dream guard Shoni Schimmel, who had been voted into the game as a starter by fans, lives up to her nickname, "Showtime Shoni," and becomes the first rookie ever to earn the All-Star game MVP award. Schimmel set All-Star records for points (29), made field goals (11), and made three-point field goals (7). Like Schimmel, Minnesota's Maya Moore (24 points) and Tulsa's Skylar Diggins (27 points) also surpassed the previous record for points in an All-Star game (23 by Los Angeles' Candace Parker in 2013).

Aug. 5, 2014

The NBA's San Antonio Spurs announce they are hiring WNBA all-star guard Becky Hammon as an assistant coach under head coach Gregg Popovich. Hammon, then of the WNBA's San Antonio Stars and in the midst of her 16th season as a WNBA player, becomes the first full-time, paid female assistant coach in NBA history.

Sept. 12, 2014

In the WNBA Finals, the Phoenix Mercury sweeps the Chicago Sky, 3-0, to win its third championship in franchise history. After taking the first two games of the best-of-five series at home by 21 and 29 points, respectively, the Mercury is led by guard Diana Taurasi, who scores 14 of her 24 points in the fourth quarter, and by forward Candice Dupree (24 points), as Phoenix edges host Chicago, 87-82, in Game 3. Tarausi, who is subsequently named Finals MVP for the second time in her career, breaks an 82-82 tie with an old-fashioned three-point play.

April 16, 2015

For the second straight year, the WNBA Draft presented by State Farm® is held at Mohegan Sun Arena in Uncasville, Conn. With the No. 1 overall pick, the Seattle Storm makes Notre Dame guard and consensus All-American Jewell Loyd the first Fighting Irish player ever chosen with the top selection. The Tulsa Shock choose Sweden native Amanda Zahui B. of the University of Minnesota with the second overall selection, and the Storm uses its second pick in the top three on the University of Connecticut's Kaleena Mosqueda-Lewis. Loyd and Zahui B., each of whom leave college with eligibility remaining, enter the draft by virtue of turning 22 years of age during the 2015 calendar year.

June 24, 2015

Chicago's Elena Delle Donne scores a career-high 45 points in a win over Atlanta. Coupled with her 40-point effort at Tulsa on June 6, she becomes only the fourth player in league history with two 40-point games in the same season. Delle Donne would go on to be named the 2015 WNBA MVP presented by Samsung.

July 3, 2015

Becky Hammon, a former WNBA All-Star and current NBA assistant coach with the San Antonio Spurs, becomes the first female head coach in the NBA's Las Vegas Summer League when the Spurs announce she will guide their team. Seventeen days later, on July 20, Hammon leads the Spurs to the Summer League title, becoming the first female coach to win a Summer League title.

July 20, 2015

Tulsa Shock majority owner Bill Cameron announces plans to relocate the WNBA team to the Dallas-Fort Worth area, the fourth-largest metropolitan area in the U.S. Cameron asks the WNBA to submit the request to the Board of Governors for approval.

July 21, 2015

Atlanta Dream forward/guard Angel McCoughtry becomes the second-fastest player in WNBA history to reach the 4,000-point milestone, accomplishing the feat in her 206th game (only Diana Taurasi reached the plateau in fewer games – 197).

July 23, 2015

The WNBA Board of Governors unanimously approves the relocation of the Tulsa Shock to the Dallas-Fort Worth metropolitan area. The team then finished the season in Tulsa, reaching the playoffs for the first time since relocating from Detroit prior to the 2010 season.



July 25, 2015

In a game featuring 10 first-time All-Stars, the Western Conference defeats the Eastern Conference, 117-112, in the Boost Mobile WNBA All-Star Game at Mohegan Sun Arena in Uncasville, Conn. Minnesota Lynx forward Maya Moore is named MVP, becoming just the second player (after Lisa Leslie) to win all three of All-Star Game MVP, WNBA MVP presented by Samsung (2014) and WNBA Finals MVP presented by Boost Mobile (2013). Moore scores an All-Star Game-record 30 points, surpassing the mark of 29 set by Atlanta's Shoni Schimmel in 2014).

Indiana Fever forward Tamika Catchings – who enters the game as the career All-Star leader in minutes, made field goals, total rebounds and defensive rebounds – tallies eight points and moves ahead of Leslie as the all-time scoring leader in All-Star history. Catchings also moves into the top spot in WNBA All-Star Game history for the most selections (10) and most games played (9). Seattle guard Sue Bird, selected for the ninth time, plays in her eighth All-Star Game and moves into sole possession of second place in that category.

July 28, 2015

Indiana's Tamika Catchings passes Diana Taurasi (6,722) for second place on the WNBA's all-time regularseason points list.

July 31, 2015

Nancy Lieberman, a former WNBA player and head coach, becomes the second female hired as a full-time, paid NBA assistant coach when she joins the staff of the Sacramento Kings.

Aug. 2, 2015

Seattle Storm guard Sue Bird becomes the first player in WNBA history to amass 5,000 points and 2,000 assists. She is the 13th player to reach 5,000 points.

Sept. 24, 2015

The Seattle Storm wins the 15th annual WNBA Draft Lottery presented by State Farm® and earns the top pick in the 2016 WNBA Draft presented by State Farm®. The Lottery is conducted in a televised event at ESPN's headquarters in Bristol during halftime of Game 1 of the Western Conference Finals between the Phoenix Mercury and Minnesota Lynx on ESPN2. Seattle, which entered the Lottery with the most chances to land the top pick (442 out of 1,000), wins the drawing for the second time in a row. Five months earlier, Seattle had used the top pick in the 2015 Draft to select Notre Dame guard Jewell Loyd, who would become the 2015 WNBA Rookie of the Year presented by Samsung.

Oct. 10, 2015

In Game 3 of the WNBA Finals presented by Boost Mobile, Lynx forward Maya Moore hits one of the biggest shots in WNBA history, a game-winning three-pointer at the buzzer that gives Minnesota an 80-77 win for a 2-1 series edge. Moore's buzzer-beater is the latest in a WNBA Finals game since the New York Liberty's Teresa Weatherspoon hit a half-court buzzer-beater on Sept. 4, 1999 to win Game 2 of the WNBA Finals in Houston and send that series to a third and final game against the Comets.

Oct. 14, 2015

Led by center Sylvia Fowles, a midseason acquisition who would be named MVP of the 2015 WNBA Finals presented by Boost Mobile, the Minnesota Lynx topples the Indiana Fever in Game 5 of the best-of-five series. Minnesota wins its third title in five seasons (2011, 2013) behind head coach Cheryl Reeve and the team's core group of veteran All-Stars in Maya Moore, Seimone Augustus, Lindsay Whalen and Rebekkah Brunson. The Lynx clinches a title on its home court for the first time.

Nov. 2, 2015

In an event held at the University of Texas at Arlington, majority owner Bill Cameron announces that the Tulsa Shock, newly relocated to the Dallas Metroplex, will begin play in 2016 as the Dallas Wings.

Nov. 4, 2015

The WNBA announces that Laurel J. Richie, the third President in league history, will be leaving to pursue other interests, including serving as a board member of several for-profit and not-for-profit institutions. Richie ends a tenure that began on April 21, 2011.

WASHINGTON MYSTICS



Feb. 10, 2016

Lisa Borders is appointed by NBA Commissioner Adam Silver as the WNBA's fourth President. Borders brings more than 25 years of experience in operations, marketing, government relations and public service. At the time of the announcement, Borders was serving as Chair of The Coca-Cola Foundation and Vice President, Global Community Affairs at The Coca-Cola Company.

March 15, 2016

The WNBA and Verizon announce a new leaguewide marquee partnership, making the wireless provider the league's most prominent marketing partner. As the marquee partner of the WNBA, Verizon branding will be prominently displayed on the front of 10 WNBA team jerseys: the Atlanta Dream, Chicago Sky, Dallas Wings, Indiana Fever, Los Angeles Sparks, Minnesota Lynx, New York Liberty, Phoenix Mercury, Seattle Storm and Washington Mystics.

April 14, 2016

The WNBA Draft presented by State Farm® is held at Mohegan Sun Arena in Uncasville, Conn. The Seattle Storm holds the first overall pick in the draft for the second consecutive year and selects University of Connecticut All-American Breanna Stewart, the first player in NCAA Division I history to be named Most Outstanding Player of the Final Four four times. For the first time in the history of the WNBA Draft, three players from the same school are selected with the top three picks – UConn's Stewart, Moriah Jefferson (No. 2 by the San Antonio Stars), and Morgan Tuck (No. 3 by the Connecticut Sun).

May 9, 2016

The WNBA announces the launch of WNBA LEAGUE PASS, the new full-season, live-game out-of-market subscription package that will provide fans with access to SINGLE GAME and TEAM PASS options for the first time. The new live game service, formerly called WNBA LiveAccess, will be available through WNBA. com and the WNBA App on iOS and Android devices. For the first time, WNBA LEAGUE PASS will be available on Apple TV (4th generation) and Chromecast through the WNBA App, providing users additional ways to watch WNBA games.

May 25, 2016

With 12 points against the Atlanta Dream, Tamika Catchings becomes the second WNBA player to record 7,000 career points, joining Tina Thompson as the only players in WNBA history to reach the plateau.

June 11, 2016

Nneka Ogwumike goes a perfect 12-for-12 from the field, breaking the record for the most field goal attempts made without a miss previously held by Seimone Augustus of the Lynx (11-11 in a 2007 game versus the Sparks). Ogwumike's effort marks the first time in WNBA history a player makes at least 10 field goals with no misses, makes all of her free throw attempts and notches a double-double.

June 14, 2016

The Minnesota Lynx defeat the Indiana Fever for their 11th straight win, becoming the first team in WNBA history to start a campaign 11-0, topping their own mark of 10-0 set in 2012.

June 21, 2016

The Minnesota Lynx meet the Los Angeles Sparks at Staples Center in a historic battle of the unbeatens. The contest marks the first time in history that two teams from the WNBA, NBA, NFL, MLB, or NHL met with each team having 10 or more wins, no losses, no ties. The Lynx top the Sparks, 72-69, on a late three-point basket by Renee Montgomery with 2.9 seconds to play.

June 21, 2016

In celebration of the WNBA's 20th season, and 19 years to the date of the league's inaugural game, the WNBA unveils the names of the 20 greatest and most influential players in its history. The announcement of the WNBA Top 20@20 presented by Verizon is made on ESPN's SportsCenter: Face-to-Face with Hannah Storm. The voting, conducted by a 15-member committee comprised of women's basketball pioneers, select members of the Naismith Memorial Basketball Hall of Fame and Women's Basketball Hall of Fame, as well as select current and former WNBA head coaches and media members results in the following list of honorees: Seimone Augustus, Sue Bird, Swin Cash, Tamika Catchings, Cynthia Cooper-Dyke, Yolanda Griffith, Becky Hammon, Lauren Jackson, Lisa Leslie, Maya Moore, Deanna Nolan, Candace Parker, Ticha Penicheiro, Cappie Pondexter, Katie Smith, Sheryl Swoopes, Diana Taurasi, Tina Thompson, Teresa Weatherspoon, and Lindsay Whalen.



June 25, 2016

Two years after her she retires from the WNBA to join the coaching staff of the NBA's San Antonio Spurs, the No. 25 jersey of Becky Hammon is retired by the San Antonio Stars. Hammon. The ceremony takes place just four days after Hammon – the Stars' all-time leader in assists, three-point field goals made, and points per game – is named one of the 20 greatest players in WNBA history.

August 5, 2016

A record 26 current WNBA players begin competition in the Summer Olympics, representing the United States, Australia, Brazil, Serbia and Spain. This total surpasses the previous record of 22 in 2000.

August 20, 2016

WNBA players reach new heights representing the United States in the Olympic games. Sue Bird, Tamika Catchings and Diana Taurasi join Teresa Edwards and Lisa Leslie as the only athletes in history with four Olympic gold medals in basketball. Brittney Griner becomes the 10th athlete to win Olympic gold, a FIBA World Championship title (2014), a WNBA crown (Phoenix Mercury, 2014) and an NCAA Championship (Baylor, 2012).

September 9, 2016

Three-time WNBA MVP and four-time WNBA champion Sheryl Swoopes is enshrined in the Naismith Memorial Basketball Hall of Fame alongside Shaquille O'Neal, Allen Iverson and Yao Ming in the Class of 2016. Swoopes becomes just the fourth WNBA player to join the Naismith HOF.

September 21, 2016

The WNBA's historic 20th season scores the league's highest attendance in five years and includes record marks for WNBA digital, social media and retail.

September 28, 2016

The San Antonio Stars win the 16th annual WNBA Draft Lottery presented by State Farm® and earn the top pick in the 2017 WNBA Draft presented by State Farm®. For San Antonio, which had entered the Lottery with the most chances to land the top pick, wins the Lottery for the first time in franchise history.

October 10, 2016

Game 1 of the 2016 WNBA Finals was the most-watched Game 1 ever on ABC, with an average audience per Nielsen. The game, which featured a 78-76 buzzer-beating win by the Los Angeles Sparks over the Minnesota Lynx is the most-watched WNBA Finals Game 1 since 1998 across ABC, ESPN and ESPN2.

October 20, 2016

In the first season of the new playoff format, whereby teams are seeded regardless of conference affiliation, the two teams with the top two regular season records – the top-seeded Minnesota Lynx and the Los Angeles Sparks, both from the Western Conference –stretch the best-of-five Finals series to a Game 5. The visiting Sparks defeat the Lynx, 77-76, at Target Center in Minneapolis on a basket by regular-season league MVP Nneka Ogwumike with 3.1 seconds to play. Los Angeles' Candace Parker is named MVP of the Finals.

April 1, 2017

Rebecca Lobo is inducted into the Basketball Hall of Fame as part of the Class of 2017. She is the fifth WNBA player to receive the honor.

April 13, 2017

In WNBA Draft 2017 presented by State Farm, held at Samsung 837 in New York, the San Antonio Stars make NCAA women's all-time leading scorer Kelsey Plum of the University of the Washington the first overall pick.

May 11, 2017

The WNBA and FanDuel announce a joint venture making FanDuel the official, one-day fantasy partner of the WNBA. The venture marks FanDuel's first partnership with a women's professional sports league and the WNBA's first official one-day fantasy offering. Over 2.2 million entries are submitted during the 2017 season.

May 14, 2017

The first women's sporting event ever streamed live on the social media platform Twitter features the Phoenix Mercury hosting the Dallas Wings. It would be the first of 20 such "Twittercasts" for the WNBA in 2017.

WASHINGTON MYSTICS



June 18, 2017

In the closing seconds of the first half of the Phoenix Mercury's game at Staples Center vs. the host Los Angeles Sparks, Diana Taurasi passes Tina Thompson's WNBA mark of 7,488 career points to become the league's all-time points leader. While Thompson needed 17 seasons to achieve her total, it takes Taurasi just 13 seasons.

July 22, 2017

Verizon WNBA All-Star 2017 marks the first time the city of Seattle hosts the league's All-Star Game. The Western Conference All-Stars defeat the Eastern Conference, 130-121, in front of a sellout crowd of 15,221 at KeyArena. Seattle Storm guard Sue Bird ties the legendary Tina Thompson for the most selections to the All-Star Game (10).

September 1, 2017

In the first quarter of a road game at the Washington Mystics, Seattle Storm guard Sue Bird sets the WNBA record for career assists, surpassing the mark of 2,599 held by Ticha Penicheiro.

September 3, 2017

The WNBA becomes the first major sport to have a game streamed live game on a music streaming platform (TIDAL). The game features the Dallas Wings hosting the New York Liberty.

September 15, 2017

Video presence: For the first time, all 12 WNBA teams, plus All-Star rosters, are available in the new NBA Live 18 video game.

September 24, 2017

The WNBA Finals tip off and, for the second straight year since the implementation of the new playoff format (whereby teams are to by record regardless of conference affiliation), the two WNBA teams with the best regular-season records – the top-seeded Lynx and the second-seeded Sparks – meet in the Finals.

October 4, 2017

The Minnesota Lynx defeat the defending champion Los Angeles Sparks in Game 5 of the WNBA Finals, 85-76, at Williams Arena in the second consecutive Finals series to go the distance. Minnesota becomes the second franchise in league history with four championships – tying the Houston Comets, winners of the league's first four titles. Minnesota's championship, its fourth in seven seasons, is spurred by Finals MVP Sylvia Fowles, who scores 17 points and has a Finals-record 20 rebounds in Game 5. The 2017 WNBA Finals on ABC, ESPN and ESPN2 is the third most-watched WNBA Finals ever on ESPN networks averaging 559,000 viewers for the five-game series since the networks began exclusively televising the Finals in 2003.

October 17, 2017

The WNBA and NBA Board of Governors unanimously approve the relocation of the San Antonio Stars to Las Vegas with MGM Resorts International serving as owner and operator of the team. It is announced that the team will begin play in Las Vegas during the 2018 season with the team's home arena being the Mandalay Bay Events Center.

November 13, 2017

The Las Vegas Aces win the 17th annual WNBA Draft Lottery presented by State Farm® and earn the top pick in the 2018 WNBA Draft presented by State Farm®. The results of the Lottery, televised on ESPN2's SportsCenter, mark the third consecutive year in which a team with the most chances to win the Lottery emerges as the winner.

December 11, 2017

In an event at the Mandalay Bay Resort and Casino in Las Vegas, MGM Resorts International unveils the name, logo and colors for its WNBA franchise. Named the Las Vegas Aces, the team will wear uniforms bearing the colors red, black and gold. Las Vegas' first major professional basketball team – formerly the San Antonio Stars – will begin play in its new home in the 2018 season. The Aces become the second major professional sports team in Las Vegas, following the NHL's Vegas Golden Knights, who began play in the city during the 2017-18 NHL season.

April 12, 2018

In WNBA Draft 2018 presented by State Farm, held at Nike Headquarters in New York City, the Las Vegas Aces make four-time All-America pick and three-time Southeastern Conference Player of the Year A'ja Wilson of the University of South Carolina the first overall pick.



# 2020 WNBA COMMUNITY INITIATIVES

#### THE JUSTICE MOVEMENT (LAUNCHING)

The WNBA and WNBPA launched The Justice Movement and Social Justice Council. The mission of the Social Justice Council is to be a driving force of necessary and continuing conversations about race, voting rights, LGBTQ+ advocacy, and gun control amongst other important societal issues. The Social Justice Council will cultivate designated spaces for community conversations, virtual roundtables, player-produced podcasts, and other activations to address this country's long history of inequality, implicit bias and systemic racism that has targeted black and brown communities. With an intentional plan to educate, amplify and mobilize for action, the WNBA and the WNBPA will focus on engaging educators, activists, community and business leaders with players, team and league staff, and fans.

The work of the Social Justice Council will be led by players like Layshia Clarendon, Sydney Colson, Breanna Stewart, Tierra Ruffin-Pratt, A'ja Wilson and Satou Sabally, among others. Those who have proudly stepped up to champion and advise the players include Alicia Garza (Founder, Black Future Labs, political activist, and co-founder of Black Lives Matter), Carolyn DeWitt (CEO, Rock the Vote), and Beverly Bond (Founder/CEO, BLACK GIRLS ROCK! and Celebrity DJ). The expanded list of Social Justice Council members, advisors, and programming will be announced at a later date. Additional information on how teams can be involved will be distributed once available.

#### TEAM ACTIVATIONS

To build on the work already accomplished by teams and players and to create new meaningful opportunities, teams are encouraged to organize virtual activities for their fans that celebrate the inclusive nature of our game and the unique way it can bring together individuals from different backgrounds. Programming can include supporting nonpartisan civic engagement efforts (e.g. voter registration & education, census completion, and volunteer opportunities), community conversations, and engaging local law enforcement and elected officials. The league will continue to provide comprehensive resources, partnerships, and support to team and player efforts. Please reach out to Tara Schwartz (tgutkowski@nba.com) for additional guidance and best practices.

#### HER TIME TO PLAY (ONGOING)

The WNBA, in partnership with AT&T, will host a series of Her Time to Play (HTTP) Virtual Community Conversations throughout the summer of 2020 focusing on women and girls in sports. Girls from community organizations (i.e. Black Girls Code, Women's Sports Foundation, etc.) will virtually attend a panel discussion comprised of leading female voices, including WNBA talent, who will discuss the challenges women and girls may face in the sports industry and in life. Panelists will provide insights into their life and careers, share strategies on facing adversity, and offer advice on overcoming self-doubt to reach their goals. HTTP events also include post-panel Q&A, mindfulness moments, and fitness activities. Teams should continue to support local school sports programs or community-based organizations for young women by sharing resources and content on social media assets.

#### WNBA FIT WEEK PRESENTED BY KAISER PERMANENTE (August 25 - 31)

WNBA FIT Week presented by Kaiser Permanente engages players, partners and community organizations to highlight the importance of leading a healthy life through mind, body, and spirit. As part of WNBA FIT Week, the WNBA and its teams will continue its WNBA Breast Health Awareness initiative. Teams should continue their partnerships with health and wellness organizations to raise awareness and share information through team communications and social media assets.

#### **BREAST HEALTH AWARENESS**

As a major component of WNBA FIT Week, teams will help raise awareness and inspire others in the fight against breast cancer. Longstanding partner, Bright Pink, will be highlighted on digital platforms to highlight the importance of assessing your risk for predominately female cancers. On July 29, the WNBA will look to feature a slate of BHA games and will use that day to highlight the work of all the teams in this space.

#### WNBA CARES COMMUNITY ASSIST AWARD PRESENTED BY STATE FARM (TBC)

WNBA players have a long history of being advocates for racial equality and social justice. With the current environment, players have been more vocal than ever about making a change. To support their important efforts in this space, the WNBA Community Assist Award presented by State Farm will be re-imagined for the first time ever to draw needed awareness and funds to an organization focused on systemic racism. The four monthly awards and one seasonlong award will be reimagined with details to follow the WNBA's passion to make a difference in the community.

WASHINGTON MYSTICS











# (OMMUNITY







## COMMUNITY **RELATIONS**



Created in 2013, Monumental Sports & Entertainment Foundation supports the charitable efforts of the Washington Capitals, Mystics and Wizards. The charitable initiatives of these teams now fall under the Monumental Sports & Entertainment umbrella, aligning their causes and unifying their giving enables us to have the greatest impact on our community. MSE Foundation is committed to the Washington, D.C., metropolitan area and focuses on the following five pillars to maximize its impact and engagement with the community: youth basketball and hockey, education and scholarship, pediatric health and fitness, military and veterans' affairs and hunger and homelessness.

MSE Foundation is committed to the Washington, D.C., metropolitan area and focuses on the following five pillars to maximize its impact on the community:

- Education and scholarship
- Hunger and homelessness
- Military and veterans' affairs
- · Pediatric health and fitness
- · Youth basketball and hockey

Recognizing the community as our most important asset, MSE Foundation looks forward to continuing to create and sustain programs that are designed to give back to the very community that supports our teams. In 2013 Monumental Sports & Entertainment Foundation, along with the Leonsis Foundation, donated more than

\$1.5 million to local charities. Through MSE Foundation we pledge to continue investing our time and resources and serving as a positive influence and contributor in our community, and we hope to inspire others to do the same.

If you would like to make a tax deductible donation to Monumental Sports & Entertainment Foundation, please click the button below. Once you click the button you will be directed to our secure PayPal donations page.

For more information on Monumental Sports & Entertainment Foundation, please contact Elizabeth Wodatch, executive director, at ewodatch@monumentalsports.com.

#### Programs:

#### Family-to-Family

For the ninth-straight year all three Monumental Sports & Entertainment sports teams collaborated on the Family-to-Family program, which the Wizards created more than 20 years ago. The program allows the Capitals, Mystics and Wizards to "adopt" families in need who are nominated by local schools and nonprofit organizations. During the 2019 holiday season 22 families were adopted by MSE Foundation.

The families selected for participation in the Family-to-Family program were nominated by local schools and nonprofit organizations,

# mystics community **relations**

including Martha's Table, Hendley Elementary School, Bright Beginnings and The Salvation Army National Capital Area Command.

#### Courage

MSE Foundation donated more than \$140,000 to Tragedy Assistance Program for Survivors (TAPS) through its Courage Caps program presented by Telos Corporation. Courage Caps and T-shirts were sold at Capitals home games, online at WashingtonCaps.com and at the team stores at Kettler Capitals Iceplex and Capital One Arena. There were also a limited number of autographed Courage Caps and T-shirts available.

During the program launch, American players Taylor Chorney, Matt Niskanen, Brooks Orpik, T.J. Oshie and Nate Schmidt hosted nearly 130 surviving military children and adult loved ones who have found healing through TAPS at a skating party at Kettler Capitals Iceplex. Attendees participated in an hour-long skating session with the Capitals players, mascot Slapshot and Red Rockers.

During the past five seasons, Courage Caps allowed the Capitals to raise more than \$575,000 for Tragedy Assistance Program for Survivors, a nonprofit organization that helps families of the fallen. Since its inception the Courage program has raised more than \$775,000 for worthwhile charities, including Our Military Kids, USO-Metro and The Fisher House Foundation. Through the program nearly 22,500 Courage hats have been sold in nine years and nearly 11,250 Courage T-shirts have been sold in seven years.

#### Playworks Washington, DC

MSE Foundation partnered with Playworks of Greater Washington DC, providing a \$25,000 grant and programming for the 2018-19 school year. Playworks is currently in 13 public and public charter schools in Washington, D.C., bringing safe, meaningful play to thousands of students every day.

Through this partnership, MSE Foundation hosts the annual Playworks Junior Coach Leadership Conference at Capital One Arena, sponsors basketball, hockey and football extravaganzas and hosts an MLK Day of Service volunteer project at a Playworks school.

Playworks of Greater Washington DC is a nonprofit organization whose mission is to improve the health and well-being of children by increasing opportunities for physical activity and safe, meaningful play throughout the school day. Playworks transforms schools by helping schools, and districts make the most of recess through onsite staffing, consultative support, professional development, free resources and more. Playworks currently partners with eight public and public charter schools serving 4,000 students and trains another 150 educators per month in the Washington metropolitan area.

# D.C. Public Schools and District of Columbia College Access Program

All three Monumental Sports & Entertainment teams collaborated on MSE Foundation's partnership to "adopt" a local school through Serve DC – The Mayor's Office on Volunteerism and D.C. Public Schools (DCPS), which the Capitals became involved with in 2009. For the 2018-19 school year, MSE Foundation and its teams adopted Hendley Elementary School, a Title I D.C. Public School located in Ward 8 that serves nearly 500 children in PK3 through fifth grade.

MSE Foundation funded \$40,000 in college scholarships in our teams' names for DCPS and D.C. public charter school students through the District of Columbia College Access Program (DC-CAP). The Wizards \$10,000 scholarship is awarded to a malestudent athlete basketball player, the Mystics \$10,000 scholarship to a female student-athlete basketball player, the Capitals \$10,000 scholarship to a student-athlete hockey player and the Valor \$10,000 scholarship to a to a D.C. student-athlete football player. Each student is awarded \$2,500 a year for four years. Applicants must have participated in organized basketball, football or hockey and write an essay about what inspired them to play, what lessons they learned from the sport and how those lessons will help them in college and the workforce.

DC-CAP is a nonprofit organization working in partnership with the District of Columbia Public and Public Charter School Systems that provides counseling and financial assistance to students who might otherwise never have the opportunity to attend or graduate from college. DC-CAP also works in partnership with the Office of the State Superintendent of Education (OSSE), the corporate community, colleges, universities and other college access programs. The overwhelming majority of students served by DC-CAP are from low-income, minority, single-parent households and are the first in their families to attend college

#### **Everybody Wins! DC**

Monumental Sports & Entertainment staff members participate in the Everybody Wins! DC Power Lunch program, a literacy and mentoring program based in select elementary schools in the Washington metropolitan area. The goal of Power Lunch is to encourage children's interest in reading, expand their opportunities for success and facilitate meaningful volunteer contributions.

Through the Power Lunch program, MSE staff members, including employees from the Capitals, Mystics, Wizards, Valor and Capital One Arena, are paired with students at Garrison Elementary School in Washington, D.C., and Key Elementary School in Arlington, Va. Each week during the school year, MSE staff members take time out of their day to visit with their mentees, spending time reading

WASHINGTON MYSTICS



## COMMUNITY **RELATIONS**

and sharing conversation during the lunch hour. MSE also hosts an employee book drive during the holidays to collect books that are donated to Everybody Wins! DC.

#### KaBOOM!

On Sept. 27, 2019, more than 200 volunteers from Monumental Sports & Entertainment, Eagle Academy Public Charter School and members of the Ward 8 community gathered on the grounds of Eagle Academy Public Charter School at Fairlawn to transform the once empty site into a kid-designed, state-of-the-art playground with the help of KaBOOM!, a national nonprofit focused on providing under-resourced communities with safe places to play. MSE participants included Founder, Chairman, Principal Partner and Chief Executive Officer Ted Leonsis; Wizards players Admiral Schofield and Ish Smith; and Vice President of Player Engagement for Monumental Basketball John Thompson III.

In 2011, the Capitals and So Kids Can partnered with KaBOOM! to create a Capitals-themed playground at Associates for Renewal in Education in Washington, D.C., and, in 2012, the groups combined their charitable might once again to build a playground with the Alexandria Redevelopment and Housing Authority at Hopkins-Tancil Court in Alexandria, Va. The first KaBOOM! playground was built 24 years ago in Washington, D.C., Since then, KaBOOM! has engaged more than one million volunteers and thousands of community and funding partners, all of whom have played a vital role in helping develop health-oriented environments for children.

The new playground at Eagle Academy Public Charter School at Fairlawn, which features the Capitals, Mystics, Wizards and Go-Go in its design, is part of a broader effort led by Monumental Sports and KaBOOM! to ensure communities have great interactive play spaces for kids and families.

This project illuminates the core values of KaBOOM!, a national nonprofit dedicated to giving all kids - especially those living in poverty - the childhood they deserve through great, safe places to play. KaBOOM! inspires communities to make play the easy choice and works to drive the national discussion about the importance of PLAYces. KaBOOM! has collaborated with partners to build or improve more than 17,000 play spaces, engaging over 1.5 million volunteers and serving nearly 10 million kids.

Every KaBOOM! project also incorporates a unique flare of youthful creativity in its design. KaBOOM! gives children the opportunity to design the spaces they will play in. In July, kids from the surrounding community participated in Design Day, where they creatively drew their dream play space. Eagle Academy Public Charter School's new playground is based off their drawings and will provide thousands of kids in Washington, D.C., with a fun, safe place to play.

#### Flashes of Hope

Monumental Sports & Entertainment Foundation supports Flashes of Hope, helping to fund its Washington, D.C., and Northern Virginia chapters. As a part of the partnership, players from the Capitals, Go-Go, Mystics and Wizards participate in photo shoots with local patients with life-threatening illnesses from MedStar Georgetown University Hospital and Caps Fight Cancer partner organizations.

MSE Foundation donated more than \$31,000 to Flashes of Hope in 2018, raised through an auction held during the Capitals Hockey Fights Cancer night in November.

Flashes of Hope is a nonprofit organization that changes the way children with cancer and other life-threatening illnesses see themselves through the gift of photography and raises money for pediatric cancer research. Monumental Sports & Entertainment Foundation currently helps fund the Flashes of Hope chapters in Washington, D.C., and Northern Virginia.

#### **Food 4 Families**


The Capitals, Mystics and Wizards partner with NBC4 to host the Food 4 Families food drive at Capital One Arena. Players, coaches, team spouses, mascots and staff help collect food and monetary donations during this day-long food drive. MSE Foundation provides a monetary donation to the cause, which provides food to families in need throughout the region during Thanksgiving.








# FACILITY







# ENTERTAINMENT & SPORTS **ARENA**



#### **ARENA INFORMATION**

Capacity: 4,000
Year Opened: 2018
Owner: Events DC
Cost: \$65 Million

Press Entrance: Side entrance next to the box office Address: Entertainment and Sports Arena

1100 Oak Drive SE Washington, DC 20032

#### **DIRECTIONS**

#### BY METRO

Take the green line to the Congress Heights metro station, exit and head southwest on Dogwood Street then make a right on Oak St. to arrive. The Entertainment & Sports Arena will be on your left.

#### BY CAR

Exit off I-295 at Exit 2, Malcolm X Ave SE. Take first left onto Malcom X Ave and proceed through the stop light and stop sign. Take a left at the next stop sign, 8th St SE and continue to parking lots.



# GUIDE INFORMATION



Editors: Matt Quinn, Kara Swirsky

The Mystics Communications Department Office

Ketsia Colimon, Vice President, Franchise Communications

Graphic Design: Grace Rudder

Photography: Ned Dishman—NBA Photography Research Assistance: Chris Thorn, Elias Sports Bureau

All WNBA and team insignias depicted in this publication are the property of WNBA Properties, Inc. and the respective teams, and may not be reproduced for commercial purposes without the prior written consent of WNBA Properties. All the information contained in this publication was compiled by the Mystics public relations office and is provided as a courtesy to our fans and the media. It may be used only for personal or editorial purposes. Any commercial use is prohibited without the prior written consent of Lincoln Holdings, LLC.

WASHINGTON MYSTICS