



Go where the players go.

404-778-3350 emoryhealthcare.org/ortho

Locations in Atlanta, Johns Creek and Dunwoody.

2020 ATLANTA DREAM SCHEDULE



DATE	OPPONENT	TIME	TV
Sun, July 26	Dallas	5:00 p.m.	CBSSN
Wed, July 29	at Las Vegas	10:00 p.m.	CBSSN
Fri, July 31	New York	7:00 p.m.	FSSE
Sun, Aug 2	at Indiana	3:30 p.m.	FSS0
Tue, Aug 4	Phoenix	7:00 p.m.	ESPN2
Thu, Aug 6	Seattle	6:00 p.m.	ESPN2
Sat, Aug 8	at Dallas	12:00 p.m.	ESPN2
Mon, Aug 10	Connecticut	6:00 p.m.	FSS0
Wed, Aug 12	at Seattle	10:00 p.m.	FSS0
Fri, Aug 14	at Phoenix	10:00 p.m.	
Sun, Aug 16	Chicago	4:00 p.m.	
Wed, Aug 19	at Washington	7:00 p.m.	CBSSN
Fri, Aug 21	Los Angeles	7:00 p.m.	
Sun, Aug 23	at Minnesota	4:00 p.m.	
Wed, Aug 26	Washington	7:00 p.m.	ESPN2
Fri, Aug 28	Minnesota	7:00 p.m.	
Sun, Aug 30	at Los Angles	8:00 p.m.	FSSE
Tue, Sept 1	Indiana	8:00 p.m.	
Thu, Sept 3	at New York	7:00 p.m.	CBSSN
Sat, Sept 5	Las Vegas	6:00 p.m.	
Wed, Sept 9	at Chicago	8:00 p.m.	CBSSN
Fri, Sept 11	at Connecticut	7:00 p.m.	

DESIGNATED HOME GAMES IN BOLD | ALL TIMES EASTERN | ALL GAMES AT IMG ACADEMY

TABLE OF CONTENTS



MEDIA

MEDIA	
Media Information	7-8
Fact Sheet	9
FRONT OFFICE	
Office Directory	11
Owner Bios	
Front Office Bios	
MEET THE TEAM	
Dream Roster & Pronunciations	17
Head Coach Nicki Collen	
Coaching Staff	19
Support Staff	20-21
Spotters Chart	22
Players	23-46
DREAM HISTORY	
Key Dates	48-57
All-Time Results	58
Draft History	59-60
All-Time Roster	61-65
All-Time Transactions	66-70
2018 Season in Review	71-73
2017 Season in Review	73-74
2016 Season in Review	75-76
2015 Season in Review	76-77
2014 Season in Review	79-81
2013 Season in Review	81-83
2012 Season in Review	84-86
2011 Season in Review	87-89
2010 Season in Review	90-92
2009 Season in Review	93-95
2008 Season in Review	95-96
Award Winners	97-98
Regular Season Team Records	99-106
Regular Season Individual Records	106-113
WNBA	
2019 WNBA Contacts	115-117
WNBA Award Winners	118-135
2010 Officiale Boston	175

TABLE OF CONTENTS



OPPONENTS

Chicago Sky	138
Connecticut Sun	
Indiana Fever	
Los Angeles Sparks	139
Minnesota Lynx	
New York Liberty	
Phoenix Mercury	141
Las Vegas Aces	
Seattle Storm	
Dallas Wings	142
Washington Mystics	

CONTACTS

For media information, credential/interview requests or questions, please contact Kelsey Bibik at 858-361-9855 or kelsey.bibik@atlantadream.net in the Dream Media Relations Department.

PRE AND POST GAME INTERVIEWS

In accordance with the WNBA policy, the Dream will hold pregame media with head coach Nicki Collen at 75:00 on the pregame countdown clock if they are the designated home team, or at 60:00 if designated away team. Collen and two (loss) or three (win) players will be made available approximately 10 minutes after the conclusion of each game.

All media access this season will be facilitated through Zoom webinars.

GAME NOTES AND STATISTICS

Pregame notes will be available on the Dream's website (atlantadream.net) the night before each game and emailed out by Kelsey Bibik (kelsey.bibik@atlantadream.net). Game notes include probable starters, an injury report, team statistics and trends, and both career/season stats for each player. Game statistics, quotes and notes will be emailed out as quickly as possible after each game.

MEDIA



ATLANTA DREAM 101 Marietta Street NW Suite 3550 Atlanta, GA 30303 Tel: [877] 977-7729 Fax: [678] 510-7489

QUICK FACTS

Ticket Information: (877) 977–7729 Website: dream.wnba.com

Facebook: Facebook.com/AtlantaDream

Twitter: @AtlantaDream Instagram: @AtlantaDream Conference: Eastern

TV: FOX Sports South, CBS Sports Network, ESPN2 and Twitter

TEAM COLORS



TEAM LOGOS









OWNERSHIP AND EXECUTIVES

Ownership	Dream Too LLC (Mary Brock and Kelly Loeffler)
President/General Manager	Chris Sienko
CFO	Tammi Stollberg
	<u> </u>

BASKETBALL OPERATIONS

Head Coach	Nicki Collen
Assistant Coach	Mike Petersen
Assistant Coach	Darius Taylor
Athletic Trainer/PT	Natalie Trotter
Director of Scouting & Video Production	Sydney Durrah
Strength & Conditioning Coach	Jamal Baptiste
Director of Basketball Operations	Kyra Vidas

BUSINESS OPERATIONS

Director of Digital Media & MarketingDan G	oldberger
Director of Corporate Partnerships	im Pfeifer
Director of Game OperationsBrennar	ı Galloway
Human Resources, Benefits and Payroll ManagerAshl	ey Mahan
Public Relations Manager Ke	elsey Bibik
Manager of Corporate PartnershipsMa	ya Branch

TICKETING

Director of Ticket Sales & Services	Annmarie Gengo
Manager of Sales	Shenika Worthy
Account Executive	Kayla Potts
Account Executive	Joshua Shoeb



MARY BROCK OWNER

Mary Rockett Brock joined the Atlanta Dream's ownership group in January 2011 and is an avid sports advocate. Brock serves on the Board of Trustees of Usher's New Look Foundation and Spelman College, the Board of Directors of the Atlanta Symphony Orchestra, Metro Atlanta Chamber and Horizons National, a program for underserved youth that focuses on the learning achievement gap with 36 affiliates across the country, and the Board of Advisors of the Winship Cancer Institute. Mary and her husband John have funded chairs in biomedical

engineering at Emory University and Georgia Institute of Technology with a particular emphasis on cancer research. They support scholarships in the Department of Chemical Engineering and have been active supporters of Georgia Tech Athletics, where they funded the major leadership gift for the Georgia Tech "John and Mary Brock Football Facility." A native of Moss Point, MS, Mary graduated summa cum laude from Miami University of Ohio, earning her Bachelor of Science in Science and Math Education and her Masters of Science Education in Curriculum Development. The Brocks, who grew up together on the Mississippi Gulf Coast, were married 45 years ago while John was a student at Georgia Tech, and moved to Atlanta eight years ago. Previously, they lived in Wilton, CT, and Cincinnati, OH, and a 10-year stint in Europe, living in Brussels, Belgium, and London. They have three children – Rebecca, John IV and Major – and five grandchildren – John V, Everett Mary, Leighton Annise, Lily Anise and Alexis Noelle.



HELLY LOEFFLER
OWNER

Kelly Loeffler is Senior Vice President of Corporate Communications, Marketing and Investor Relations at Intercontinental Exchange, Inc. (NYSE: ICE). She is responsible for Intercontinental Exchange's investor relations program, public relations, corporate communications and media relations, global marketing including brand strategy, events and sustainability. Prior to joining ICE in 2002, Loeffler managed investor relations at Crossroads Investment Advisers, L.P., a private equity firm. She held equity research roles at William Blair & Company

and Citi Global Asset Management. Loeffler began her career in the automotive industry, holding operations and marketing roles at Toyota Motor Sales, USA. Loeffler is also co-owner and co-chairman of the WNBA Atlanta Dream, the first women-owned professional sports team in Georgia. As a result of her own positive experiences gained through athletic participation, she is an advocate for combining education and sports as a way to contribute to the success of young people from the classroom to the workplace. Loeffler is a Board Trustee for the Georgia Research Alliance and a member of the Board of Grady Memorial Health Corporation, the Metropolitan Atlanta Chapter of the American Red Cross, the Atlanta Symphony Orchestra and Skyland Trail. She also serves on the Advisory Board of the Gene Siskel Film Center in Chicago. Loeffler earned a Bachelor of Science in Business Administration from the University of Illinois and an MBA at the Kellstadt Graduate School of Business at DePaul University. She is a CFA charterholder.



CHRIS SIENHO
PRESIDENT & GENERAL MANAGER

Sienko was named 2018 WNBA Basketball Executive of the Year for his work with the Dream team. The 2018 squad won a franchise-record 23 regular season games and reached the WNBA Semifinals. He was previously tabbed as a consultant for the organization, which led to the hiring of 2018 WNBA Coach of the Year Nicki Collen.

"As we enter the Atlanta Dream's twelfth season, we are proud to build on what the Dream brings to our city and in extending the basketball

community with an exciting professional women's team," Brock and Loeffler said. "Not only does the Dream represent the best of basketball, but reflects the spirit of Atlanta's diverse and inclusive community. We look forward to building on the success the Dream achieved in 2018."

A former employee of the WNBA, Sienko served as the Vice President, COO and General Manager of the Connecticut Sun for 14 seasons, taking over with the Mohegan Tribe purchase of the Orlando Miracle and relocation of the team to Connecticut on January 28, 2003.

During his tenure, Connecticut became the first profitable team in WNBA history and has maintained a positive revenue flow in every year since 2007. Sienko helped orchestrate 25 trades during his tenure and the Sun advanced to the postseason eight times, reaching the Eastern Conference Finals five times and the WNBA Finals twice. He hired head coaches Mike Thibault, Anne Donovan and Curt Miller.

Sienko served on many different committees for the WNBA, including the Competition Committee, Rules and Regulations and was an Alternate Governor on the WNBA Board of Governors.

In 2013, Sienko was chosen to serve on the 2013–16 USA Basketball Women's National Team Player Selection Committee quadrennial. Sienko helped pick the 2014 USA World Championship and 2016 U.S. Olympic teams during the four-year commitment.

Prior to joining the Mohegan Sun, Sienko was an integral part in the start-up of another professional sports team, the ABL's New England Blizzard, where he served as vice president of marketing, then general manager. Most recently, Sienko was President of the Berkshire Upland Group, a sports consulting firm in Hartford, Connecticut.

Sienko is a graduate of the University of Connecticut.

FRONT OFFICE



DAN GOLDBERGER
DIRECTOR OF DIGITAL MEDIA AND MARKETING

Dan Goldberger is in his fifth season with the Atlanta Dream, serving as the Director of Digital Media and Marketing. He oversees the day-to-day operations of the marketing and communication departments for the Dream.

Prior to coming to the Dream, Goldberger enjoyed time at the Fox Theatre, Fox Sports South and the Georgia Tech Athletic Association.



JIM PFEIFER Director of corporate partnerships

Having served in numerous professional sports capacities in Atlanta since 1998, Pfeifer enters his second season with the Dream after spending the previous two years as President of the Atlanta Blaze Major League Lacrosse team.

From 2005 to 2016, Pfeifer worked in the Atlanta Hawks' front office, originally as vice president of marketing, advertising and branding and then as vice president of partner integration in 2011, where he worked

closely with team corporate and broadcast partners. Prior to the Hawks, the Atlanta Thrashers hired Pfeifer in 1998 as the director of marketing, where he was tasked with promoting an NHL expansion franchise.

Before moving to Atlanta, Pfeifer spent nine years in New York working at Madison Square Garden in the marketing department promoting the New York Knicks and New York Rangers.

A graduate of the University of Richmond, Pfeifer lives in Johns Creek with his wife and two children.



ANNMARIE GENGO
DIRECTOR OF TICKET SALES

Annmarie Gengo is in her second season with the Atlanta Dream, serving as the Director of Sales. She consulted for the Dream in 2018 and then joined the team full time in October 2018. She oversees the day-to-day operations of the sales, ticket operations and has a focus in marketing for the Dream.

Prior to coming to the Dream, Ann worked for the Connecticut Sun for 15 years.



BRENNAN GALLOWAY
DIRECTOR OF GAME OPERATIONS

Brennan Galloway is an Atlanta native who comes to the Dream having 6+ years of WNBA experience with the Connecticut Sun. He is responsible for video, graphics, and in-arena experience.

With an undergraduate degree from Colorado College and a master's degree in sports sociology from the University of Tennessee, Brennan has previously worked in soccer, baseball, and endurance sports.



KELSEY BIBIK
PUBLIC RELATIONS MANAGER

Kelsey Bibik enters her second season with the Atlanta Dream in 2020, serving as the Public Relations Manager.

Prior to moving to Atlanta, Bibik worked as an SID at Florida State and the University of Florida Athletic Association.



MAYA BRANCH MANAGER OF CORPORATE PARTNERSHIPS

Maya is in her second season with the Dream serving as Manager of Corporate Partnerships. She oversees daily execution for our corporate sponsors. She's a double dawg from the University of Georgia, where she also played on the varsity softball team.

Maya joined us most recently from Auburn Sports Properties, a division of Fox Sports College Properties. She has previous experience with Latin Nation Live Agency (Atlanta), Atlanta Braves, Atlanta Falcons, UGA

athletic department and the SEC Network.

Maya is a native of Lithonia, Ga., and has no children unless you count her four-legged Italian Mastiff. During her down time she enjoys listening to music, collecting insects and riding her motorcycle.

DREAM NUMERICAL ROSTER

#	Player	Pos	Ht	Wt	Birth Date	Ехр	College/International
0	Glory Johnson	F	6-3	170	July 27, 1990	7	Tennessee/USA
1	Elizabeth Williams	C/F	6-3	200	06/23/1993	4	Duke
3	Chennedy Carter	G	5-9	-	November 14, 1998	R	Texas A&M/USA
5	Jaylyn Agnew	F	5-11	-	July 21, 1997	R	Creighton/USA
7	Alexis Jones	G	5-9	173	May 8, 1994	3	Baylor/USA
10	Courtney Williams	G	5-8	133	May 11, 1994	4	South Florida/USA
11	Blake Dietrick	G	5-10	157	July 19, 1993	3	Princeton/USA
20	Brittany Brewer	F	6-5	-	November 6, 1997	R	Texas Tech/USA
22	Kalani Brown	С	6-7	245	March 21, 1997	1	Baylor/USA
24	Erica McCall	F	6-2	184	August 21, 1995	3	Stanford/USA
25	Monique Billings	F	6-4	185	01/1/1990	1	UCLA
40	Shekinna Stricklen	F	6-2	211	July 30, 1990	8	Tennessee/USA
44	Betnijah Laney	G	6-0	160	October 29, 1993	4	Rutgers/USA

DREAM ALPHABETICAL ROSTER

#	Player	Pos	Ht	Wt	Birth Date	Ехр	College/International
5	Jaylyn Agnew	F	5-11	-	July 21, 1997	R	Creighton/USA
25	Monique Billings	F	6-4	185	May 2, 1996	2	UCLA/USA
20	Brittany Brewer	F	6-5	-	November 6, 1997	R	Texas Tech/USA
22	Kalani Brown	C	6-7	245	March 21, 1997	1	Baylor/USA
3	Chennedy Carter	G	5-9	-	November 14, 1998	R	Texas A&M/USA
11	Blake Dietrick	G	5-10	157	July 19, 1993	3	Princeton/USA
0	Glory Johnson	F	6-3	170	July 27, 1990	7	Tennessee/USA
7	Alexis Jones	G	5-9	173	May 8, 1994	3	Baylor/USA
44	Betnijah Laney	G	6-0	160	October 29, 1993	4	Rutgers/USA
24	Erica McCall	F	6-2	184	August 21, 1995	3	Stanford/USA
40	Shekinna Stricklen	F	6-2	211	July 30, 1990	8	Tennessee/USA
10	Courtney Williams	G	5-8	133	May 11, 1994	4	South Florida/USA
1	Elizabeth Williams	C-F	6-3	200	June 23, 1993	5	Duke/USA

DREAM COACHING STAFF

Head Coach: Nicki Collen (Marquette University)

Assistant Coach: Mike Petersen (Northwest Christian College)
Assistant Coach: Darius Taylor (University of Michigan)

Director of Sports Medicine/Head Athletic Trainer: Natalie Trotter

Video Coordinator and Scouting Director: Sydney Durrah

Strength and Conditioning Coach: Jamal Baptiste

Coordinator of Basketball Operations: Kyra Vidas (Lake Forest College)

PRONUNCIATION GUIDE

Betnijah Laney – buh-NAW-jah Kalani Brown – kuh-lah-NEE Chennedy Carter – KEN-eh-dee Blake Dietrick – dee-TRICK Shekinna Stricklen – sheh-KEE-nuh





NICHI COLLEN HEAD CDACH

Nicki Collen enters her third year as the Head Coach of the Atlanta Dream in 2020.

In her first season in Atlanta, Collen led her team to a franchise-best 23-win season, finishing with a 23-11 record in the WNBA Playoff Semifinals. She was named the WNBA Coach of the Year in her first season as a head coach at any level, after earning WNBA Coach of the Month honors in both July and August.

Prior to landing her first head coaching position, she led the Connecticut Sun to many successful seasons as an assistant coach. Working for 2017 WNBA Coach of the Year Curt Miller, Collen helped the Sun compile an impressive 21-13 record and finished with the fourth-best regular season record in the WNBA, earning the franchise's first postseason appearance since 2012.

COLLEN CAREER FILE									
WNBA HI	WNBA HEAD COACHING RECORD								
Season		Finish	W-L	Pct.					
2018	Atlanta Dream	1st/East	23-11	.676					
2019	Atlanta Dream	6th/East	8-26	.235					
Totals	[2 years]		31-37	.456					
WNBA AS	SSISTANT COACHIN	IG RECORD							
Season	Team	Finish	W-L	Pct.					
2016	Connecticut Sun	5th/East	14-20	.412					
2017	Connecticut Sun	2nd/East	21-13	.656					
Totals	35-33	.534							
COLLEGE ASSITANT COACHING RECORD									
Season	Team		W-L	Pct.					
2000-01	25-7	.781							
2001-02 Colorado State			24-7	.774					
2002-03	13-16	.448							
2003-04	Louisville		20-10	.667					
2011-12	Arkansas		24-9	.727					
2012-13	Arkansas		20-13	.606					
2013-14	Arkansas		19-11	.633					
2014-15	Florida Gulf C	oast	31-3	.912					
2015-16	2015-16 Florida Gulf Coast								
TIMELIN	E								
2000-02	Colorado Sta	ate Assistan	t Coach						
2002-03	Ball State As	sistant Coa	ch						
2003-04	Louisvile As	sistant Coad	:h						
2011–14 Arkansas Assistant Coach									

Florida Gulf Coast Assistant Coach

Connecticut Sun Assitant Coach

Atlanta Dream Head Coach

Before her position at Connecticut, Collen served as an assistant coach starting in 2014 under coach Karl Smesko at Florida Gulf Coast. She helped guide the Eagles to consecutive 30 win seasons. The 2015-16 team completed a 33-6 campaign with a trip to the WNIT Championship game, where it was edged by South Dakota. The 2014-15 Eagles were 31-3 with a 26-game winning streak and an undefeated record in the Atlantic Sun Conference. That team also made history with its first Division I national ranking and its first NCAA Tournament victory, a 75-67 win over 10th-seeded Oklahoma State.

She enjoyed great success before FGCU as an assistant coach at Arkansas, Louisville, Ball State and Colorado State. Collen was an assistant coach for nine years at the collegiate level and she helped teams reach three NCAA tournaments and five WNITs.

Collen played one year of professional basketball with the BCM Alexandros team in Greece.

As a player at Purdue, Collen was a member of Big 10 championship teams that advanced to the Final Four in 1994 and the Elite Eight in 1995. Collen transferred to Marquette as a junior, competing in two more NCAA tournaments while also securing a Bachelor of Science degree in Mechanical Engineering.

Collen and her husband Tom have three children, Connor , Reese and Logan .

2014-16

2016-17

2018-pres



MIKE PETERSEN ASSISTANT CHACH

Mike Petersen is entering his third season as the Atlanta Dream's assistant coach. Prior to landing his position with the Atlanta Dream, Petersen was a former women's basketball head coach at North Texas, Wake Forest, Gonzaga, New Mexico State and TCU and the men's basketball associate head coach at Minnesota.

At Wake Forest, Petersen won 125 games which made him the program's all-time winningest coach.

Before college coaching, he had a successful college career of his own. He began his college years at the College of the Redwoods in Eureka, California. After two seasons, he transferred to Northwest Christian College, an NAIA school in Eugene, Oregon. He was inducted into the Northwest Christian College inaugural athletics Hall of Fame in 2007.

Petersen and his wife, Patty, have two sons, Riley and Jake.



DARIUS TAYLOR
ASSISTANT COACH

Darius Taylor is entering his third year as an assistant coach for the Atlanta Dream.

Prior to his arrival in Atlanta, Taylor served as the assistant coach at South Carolina for five seasons. He coached back-to-back SEC Freshman of the Years in Alaina Coates (2013-14) and A'ja Wilson (2014-15). In his final season with the Gamecocks, the team finished the season ranked number 3 overall which was the highest final ranking in program history. That year they won their first SEC Tournament and reached the Final Four for the first time in program history.

Prior to joining the University of South Carolina staff, he was the manager of community and player programs for the NBA Developmental League (NBADL). He worked with the NBADL for two years promoting personal, professional and social development in the league's players. He devised a comprehensive program that educated players about nutritional health, money management and career development.

Before the NBADL, Taylor spent four seasons with Dawn Staley's staff at Temple, helping the Owls to consecutive Atlantic 10 Tournament titles and four NCAA Tournament appearances.

Taylor also has two years of experience with USA Basketball, serving as its assistant director of competitive programs. He started his coaching career as a team leader at the Chicago Bulls Basketball Schools while at the same time serving as an intern at the Big Ten Conference working with marketing and merchandising programs. A four-year basketball letter winner at the University of Michigan, Taylor was a Big Ten Academic All-American en route to his bachelor of arts in sport management and communications (2000).

Taylor married Joni Crenshaw in 2015 and the couple welcomed their first child, Jacie Elise, in 2016.



NATALIE TROTTER ATHLETIC TRAINER/PT

Trotter is a 2006 Graduate of Valdosta State University, where she received her Bachelor of Science degree in Sports Medicine Athletic Training.

Prior to joining the Dream she spent 8 seasons as an Athletic Trainer at the University of Arkansas working with Women's Basketball and Women's Golf. She also spent four years (2008–2012) as an Assistant Athletic Trainer at Arkansas State University. Natalie also received degrees from Jones County Jr College 2003 (Ellisville, Ms), Valdosta State University 2006 (Valdosta, GA), (Intern at Auburn University Spring of 2006), and Troy University 2008 (Troy, AL).

Natalie is passionate about the profession of athletic training and has serve on several committees state, district and national: SEC rep for the ICSM/NATA, District VI Representative for National Athletic Trainers' Association's Ethnic Diversity Advisory Committee (Southwest Athletic Trainers' Association Chair), chair of the Arkansas Athletic Trainers' Association's Ethnic Diversity Committee, as well as a member of the AATA Young Professionals and Program Committee. She has also been involved in published and presented case studies such as: Bilateral Pulmonary Emboli and Neuromuscular Excitability. Trotter was Athletic Trainer of the Year for Arkansas, 2015.

Among other great experiences and accomplishments, most notable her career as an Athletic Trainer has allowed her to travel as a part of the International Sports Connection Basketball Exchange- Uganda, funded by Sports United, a division of the US Department of State Bureau of educational and Cultural Affairs during the Summer of 2012 and 2013, where she lectured on Prevention and treatment of injury, Nutrition, and Speed, Strength and Agility.

Trotter is a native of Shubuta, MS. She is a self-professed foodie, enjoys traveling, reading, yoga and spending time with her family including her two dogs Saint and Louie.



KYRA VIDAS
DIRECTOR OF BASKETBALL OPERATIONS

Kyra Vidas joins the Atlanta Dream as Director of Basketball Operations after graduating from Lake Forest College in May 2018 with a degree in Business and Communication with a minor in Classical Studies. Vidas is one of the youngest Directors of Operations in the WNBA.

While studying at Lake Forest, Vidas worked with the Chicago Sky for four seasons in a variety of roles. After working as an intern during the 2015 season, Vidas was an equipment manager in 2016 and served as a Director of Operations assistant in 2017 and 2018. Vidas also worked in the athletic department at Lake Forest for four years.

Outside of her work during college, Vidas played on Lake Forest's varsity handball team and won national titles in her freshman and sophomore years. She also earned All-American honors as a member of the handball team and she continues to play handball at the local and national level. Additionally, Vidas spent four years playing on the women's club rugby team.



Jamal Baptiste is entering his first year as the Atlanta Dream Strength and Conditioning Coach. Jamal has a Master's degree in Exercise Science from California University of Pennsylvania. He is also a Licensed Massage Therapist. In the summer of 2019, he served as a Sports Massage Therapist with the Team USA Track and Field U20 Pan Am Championship team in Costa Rica where the team won over 50 medals and broke 3 world records.

In January of 2018, Jamal also served as a Performance Coach and Massage Therapist in China for a training camp leading up to the 2018 Winter Olympics. Jamal

worked with provincial and Olympic long speed skaters while in China. He also served as a Basketball Performance intern at Wake Forest University during the 2014-2015 season. Jamal also served as the Strength and Conditioning Coach/Fitness Coordinator at Johnson C. Smith University during the 2012-2013 season where he worked with men's and women's track, men's and women's basketball, and assisted with the rehabilitation of various football players. He assisted the women's track team in their 2013 conference championship. Jamal has also served as a volunteer strength and conditioning coach at Long Island University Brooklyn from 2009-2012. At LIU Brooklyn, Jamal worked with women's tennis, soccer, and men's basketball.

SYDNEY DURRAH

DIRECTOR OF SCOUTING & VIDEO PRODUCTION

Durrah enters her first season with the Dream in 2020. She has spent the last year with Georgia Tech women's basketball as the Director of Video. Prior to that, she spent two seasons as the video coordinator at The Ohio State University. With the Buckeyes, Durrah cut film, created edits and operated all video for the team. Additionally, Durrah created content for the program's social media platforms and served as the liaison between the program and marketing/fan experience.

Prior to her stint with the Buckeyes, Durrah held the role of assistant director of basketball operations/video coordinator at Florida International University from 2015–17. She arrived in Miami, Fla., after a seven-month video coordinator internship with the Washington Mystics. A 2015 graduate of Maryland with a bachelor of arts in communication, Durrah was both a student manager and video/visual graphic intern for the Terrapins women's basketball team.



Glory Johnson F · 6-3 · 170 @MISSVOL25



Elizabeth Williams C-F · 6-3 · 192 @E Williams 1



3 Chennedy Carter G · 5-9 · 143 @ChennedyCarter



SJaylyn Agnew
F · 5-11 · 149

@jaylyn_agnew



7 Alexis Jones G · 5-9 · 167 **@**Lextoo_shifty



10 Courtney Williams G · 5-8 · 133 @CourtMWilliams



11 Blake Dietrick G · 5-10 · 169



20 Brittany BrewerF · 6-5 · 182
@lilbrewsie



22 Kalani BrownC · 6-7 · 245
@kalanibrown21



24 Erica McCall G · 5-9 · 173 **@EricaMcCall**24



25 Monique BillingsF · 6-4 · 192

@moniquebillings



40 Shekinna Stricklen F · 6-2 · 230 @strick40



44 Betnijah LaneyG-F · 6-0 · 166
@BetnijahLaney



Nicki Collen Head Coach @NickiCollen



Mike Petersen Assistant Coach



Darius Taylor Assistant Coach @DariusTaylor



Natalie Trotter Athletic Trainer



Kyra Vidas Director of Operations





#S JAYLYN AGNEW

Pos.	Ht.	Wt.	Birth Date	College	Ехр.
Forward	5-11	-	7/21/97	Creighton	R

WNBA TRANSACTIONS: Selected by the Washington Mystics with the 24th overall selection (second round) in the 2020 WNBA Draft. Waived by the Mystics on May 25, 2020. Signed as a free agent by the Atlanta Dream on June 24, 2020.

COLLEGE: Became the first Bluejay drafted into the WNBA when she was selected 24th overall by the Washington Mystics in the 2020 WNBA Draft ... 2020 BIG EAST Player of the Year ... Led the nation at the charity stripe in her redshirt senior season, making 76 of 80 free throws for

an NCAA-high 95.0 shooting percentage ... Claimed the BIG EAST scoring title in 2019-20 with the highest average (23.1) since former Atlanta Dream forward Angel McCoughtry's 26.6 points per game with Louisville in 2008-09 ... Finished her Creighton career with with 1,552 points, 657 rebounds, 302 assists and 253 made three-pointers ... Historically she is 11th in career points scored ... Her 20.8 ppg average during the 2019-20 season is fifth all-time, the most since Kathy Halligan set the mark with 24.2 ppg during the 1989-90 campaign.



#25 MONIQUE BILLINGS

Pos.	Ht.	Wt.	Birth Date	College	Ехр.
Forward	6-4	185	05/02/96	UCLA	2

WNBA TRANSACTIONS: Selected 15th overall by the Atlanta Dream in the 2018 WNBA Draft.

2019 WNBA SEASON (ATL): Appeared in 29 of 34 games with two starts ... Posted her first career double-double with 10 points and a then-career-high 14 rebounds against Washington (6/23) ... Led the team in total rebounds on eight occasions, and led in all three rebounding categories (offensive, defensive, total) three times ... Shot 100 percent from the free throw line with at least two attempted free throws seven times, including a team-leading 6-6 performance

against Indiana (6/19) ... Led the team in scoring twice, including a career-high 16-point outing against Los Angeles (7/23) and 15 points at Seattle (9/1) ... Shot and made her first three-point attempt at Seattle (9/1) ... Blocked a career-high three shots against Chicago (8/20) to lead the team ... Recorded a career-high 16 rebounds against Los Angeles (7/14), the most earned by any Dream player since Elizabeth Williams pulled down 16 boards in 2016 (vs. Phoenix, 9/11/16). ... Set new career high records with nine offensive rebounds (vs. Los Angeles, 7/14) and 12 defensive rebounds (vs. Las Vegas, 9/5).

2018 WNBA SEASON (ATL): Scored a career-best 11 points against Washington (9/2)...Came off the bench and scored nine points in first playoff game against Washington (8/26)...Scored six points and shot four-for-four from the free throw line against Las Vegas (8/19)...Shot three-for-four from the free throw line against Phoenix (8/17)...Grabbed six rebounds for the third time this season against Los Angeles (8/9)...Came off the bench and scored seven points against Washington (7/31)... Scored eight points and grabbed six boards in win over Los Angeles (7/24)...Came off the bench and scored eight points in 12 minutes against Seattle (7/22)...Scored 10 points off the bench in win over Washington (7/15)...Dished out a season-high two assists against Seattle (7/6)...Grabbed a career-high six rebounds against Indiana (7/1)...Scored seven points in ten minutes of play against Connecticut (6/22)...Played nine minutes and grabbed five rebounds at Las Vegas (6/8)...Scored first career points off the bench with eight points in four minutes at Chicago (5/23)....Played 10 minutes in first career WNBA game at Dallas (5/20).

OVERSEAS: 2018–19: Heilongjiang, China and Woori Bank, South Korea.

COLLEGE: Started in 34 and appeared in 35 games during 17-18 season ... Posted double figures in 31-of-35 games during 17-18 season ... Scored a season-high 26 points (2/19) vs. Oregon during 17-18 season ... Netted at least 5 rebounds in all 35 games and tallied double-digit rebounds in 18 games ... Became the third player in UCLA history to score over 1,500 points and grab over 1,000 rebounds against the Cardinal ... Recorded as UCLA's all-time leader in blocks with 228 blocks ... Scored a career-high 30 points and career-high tying six steals (1/15) vs. Oregon during 16-17 season ... Recorded double figures in 32-of-34 games during 16-17 season ... Scored 28 points, 11 rebounds, four steals and one block win Jan.18 vs. USC ... Reached 1,000-point mark in her career in a home win (1/22) vs. USC during 16-17 season ... Led UCLA in scoring (16.0 PPG) during 16-17 NCAA Tournament ... Awarded 2x All-Pac-12 and 2x All-Defensive Team Honoree by coaches and media ... Ranked UCLA's all-time career leader in blocks with 228 blocks ... Averaged 12.5 PPG, 8.2 RBG, and 26.9 MPG during UCLA career.

PERSONAL: Full name: Monique Charice Billings ... right-handed ... born May 2, 1996 in Riverside, Calif. ... her parents are Chuck and Jane Billings ... has one sister, Andrea ... hobbies include singing, modeling and thrift shopping ... majored in sociology.

WNBA STATS

BILLINGS CAREER REGULAR SEASON AVERAGES

YEAR	TEAM	G	GS	MPG	FG%	3P%	FT%	OFF	DEF	RPG	APG	SPG	BPG	TO	PF	PPG
2018	ATL	32	0	11.0	44.1	0.0	75.0	1.2	1.6	2.8	0.4	0.4	0.0	0.4	1.2	3.3
2019	ATL	29	2	19.1	38.9	100	78.3	2.1	4.8	6.9	0.6	0.5	0.4	1.5	2.3	5.5
Career		61	2	14.9	40.9	100	77.2	1.6	3.1	4.7	0.5	0.5	0.2	1.0	1.7	4.4

BILLINGS CAREER PLAYOFF AVERAGES

YEAR	TEAM	G	GS	MPG	FG%	3P%	FT%	OFF	DEF	RPG	APG	SPG	BPG	TO	PF	PPG
2018	ATL	5	0	12.9	47.4	0.0	57.9	8.0	1.8	2.6	0.8	0.0	0.6	0.4	2.0	5.8
Career		5	0	12.9	47.4	0.0	57.9	8.0	1.8	2.6	8.0	0.0	0.6	0.4	2.0	5.8

BILLINGS CAREER HIGHS

Points
Field Goals Made
Field Goals Attempted
Free Throws Made
Free Throws Attempted
Offensive Rebounds
Defensive Rebounds
Total Rebounds
Assists
Steals
Blocks
Minutes Played

Double-Doubles

Career
16 vs. Los Angeles, 7/23/19
6 (2 times)
14 vs. Los Angeles, 7/23/19
7 at New York, 8/23/19
9 vs. Los Angeles, 7/14/19
12 vs. Las Vegas, 9/5/19
16 vs. Los Angeles, 7/14/19
2 (5 times)
2 (5 times)
3 vs. Chicago, 8/20/19
1 vs. Chicago, 8/20/19

Playoffs
11 at Washington, 9/2/18
3 vs. Washington, 8/26/18
7 vs. Washington, 8/26/18
7 at Washington, 9/2/18
11 at Washington, 9/2/18
3 vs. Washington, 8/26/18
4 at Washington, 9/2/18
5 [2 times]
1 [4 times]
1 [3 times]
22 at Washington, 9/2/18



#20 BRITTANY BREWER

Pos.	Ht.	Wt.	Birth Date	College	Ехр.
Forward	6-5	-	11/6/97	Texas Tech	R

WNBA TRANSACTIONS: Selected 17th overall (second round) in the 2020 WNBA Draft by the Atlanta Dream.

COLLEGE: First Lady Raider drafted into the WNBA in 14 years ... All American Honorable Mention and All-Big 12 First Team in 2019-20 ... One of the "Final Five" contestants for the Lisa Leslie Award for the nation's top center ... Finished as the only D-I player to average at least 15 points, 10 rebounds and four blocks per game in 2019-20 ... Semifinalist for Naismith National

Defensive Player of the Year, All-Big 12 First Team, Big 12 All-Defensive Team after ranking No. 2 in nation in total blocks with 127 (Texas Tech record) in 2019-20 ... First Lady Raider to record a triple-double in 22 years in 2019, scoring 12 points with 14 rebounds and an NCAA-record-tying 16 blocks against Louisiana-Monroe on December 22 ... Broke two Big 12 records during the conference tournament in 2019; set a Big 12 Tournament record for points in the first round with a career high 40 points and 15 rebounds; 21 of her 40 points came in the first quarter; also set a record for most FG makes in a first round game at the Big 12 tournament with her 16 FGs, tying her career high ... Posted a 3.66 GPA in grad school after earning a 4.0 as undergrad.

INTERNATIONAL: Silver medalist with USA Basketball in the 2019 Pan American Games: Named to the 2019 U.S. Pan American Games Women's Basketball Team; averaged 4.0 points and 3.7 rebounds per game to help the USA to a 4-1 record and silver medal at the 2019 Pan American Games from Aug. 6-10 in Lima, Peru ... First Lady Raider to earn a medal for USA at the Pan Am Games.

PERSONAL: Daughter of Jacob and Melanie Brewer ... Has four siblings: Brianna, Brooklyn, Joy and Josh ... Uncle, Mike Smith, was a linebacker for the Texas Tech Football team ... Majored in Community, Family and Addiction Sciences.



#22 KALANI BROWN

Pos.	Ht.	Wt.	Birth Date	College	Ехр.
Center	6-7	245	3/21/97	Baylor	1

Kalani Brown – kuh-LAH-nee

WNBA TRANSACTIONS: Selected by the Los Angeles Sparks in the first round with the seventh overall pick of 2019 WNBA Draft. Traded to the Atlanta Dream on February 10, 2020 in exchange for Brittney Sykes and Marie Gülich.

2019 WNBA SEASON (LAS): Appeared in 28 games and contributed 144 total points ... Averaged 5.1 points, 3.5 rebounds, 0.6 assists in 13.5 minutes per game... Shot 47.8% from the field ... Scored 12 points against Las Vegas (June 27) and Atlanta (July 14) ... Grabbed eight rebounds against Atlanta on July 14.

COLLEGE: Averaged 15.6 points and 8.1 rebounds per game during her senior campaign at Baylor ... Helped lead Baylor to four straight Sweet 16 appearances, three Elite Eight appearances and one NCAA championship ... Finished her senior season with the highest career field goal percentage in Baylor history shooting 63.9 percent from the field ... Finished ranked fourth in block shots, ninth in double-doubles, 10th in field goals made and 11th in scoring ... Helped lead Baylor to four conference regular season championships ... Helped lead Baylor to conference tournament championships in 2016, 2018 and 2019 ... Earned Big 12 Player of the Year in 2018, averaging 20.1 points and 10.2 rebounds ... Earned espnW All-American Second Team in 2018.

OVERSEAS COMPETITION: 2019–20: Xinjiang, China.

PERSONAL: Daughter of DeJuna (Dee) and former NBA veteran P.J. Brown ... Both of her parents played basketball at Louisiana Tech... Has two sisters, Briana and Whitney, and a brother, Javani ... Graduated from Baylor with a communications degree.

WNBA STATS

BROWN CAREER REGULAR SEASON AVERAGES

YEAR	TEAM	G	GS	MPG	FG%	3P%	FT%	OFF	DEF	RPG	APG	SPG	BPG	TO	PF	PPG
2019	LAS	28	0	13.5	47.8	0.0	78.3	1.2	2.3	3.5	0.6	0.3	0.7	1.0	1.7	5.1
Career		28	0	13.5	47.8	0.0	78.3	1.2	2.3	3.5	0.6	0.3	0.7	1.0	1.7	5.1

BROWN CAREER PLAYOFF AVERAGES

YEAR	TEAM	G	GS	MPG	FG%	3P%	FT%	OFF	DEF	RPG	APG	SPG	BPG	TO	PF	PPG
2019	LAS	3	0	5.8	100	0.0	50.0	0.0	2.0	2.0	0.3	0.0	0.3	0.6	0.3	4.3
Career		3	0	5.8	100	0.0	50.0	0.0	2.0	2.0	0.3	0.0	0.3	0.6	0.3	4.3

BROWN CAREER HIGHS

Points
Field Goals Made
Field Goals Attempted
Three Point Field Goals Made
Three Point Field Goals Attempted
Free Throws Made
Free Throws Attempted
Offensive Rebounds
Defensive Rebounds
Total Rebounds
Assists
Steals
Blocks

Career
12 (2 times)
6 at Atlanta, 7/14/19
10 (2 times)
None
1 vs. Minnesota, 9/8/19
4 (2 times)
6 vs. Indiana, 8/22/19
3 (4 times)
6 at Atlanta, 7/14/19
8 at Atlanta, 7/14/19

2 (2 times)
2 vs. Minnesota, 9/8/19
3 vs. Chicago, 6/30/19
23 vs. Las Vegas, 6/27/19

Playoffs

6 vs. Seattle, 9/15/19 3 vs. Seattle, 9/15/19 3 vs. Seattle, 9/15/19

_

1 at Connecticut, 9/19/19 2 at Connecticut, 9/19/19

6 vs. Connecticut, 9/22/19 6 vs. Connecticut, 9/22/19 1 vs. Seattle, 9/15/19

1 vs. Connecticut, 9/22/19 9 vs. Connecticut, 9/22/19

Minutes Played



#3 CHENNEDY CARTER

Pos.	Ht.	Wt.	Birth Date	College	Ехр.
Guard	5-9	-	11/14/98	Texas A&M	R

Chennedy Carter – KEN-eh-dee

WNBA TRANSACTIONS: Selected fourth overall (first round) in the 2020 WNBA Draft by the Atlanta Dream.

COLLEGE: Highest Draft pick in A&M history (13 total Draft picks, second highest: Kelsey Bone at No. 5 in 2013, New York Liberty) ... Three-time All-American and three-time First Team All-SEC selection ... Was the only player returning for 2019-20 that averaged over 20.0 points for her

career ... In just three seasons, reached Texas A&M's career top 10 in points (1,983, 2nd), 10+ point games (87, 3rd), 20+ point games (62, 1st), 30+ point games (13, 1st), field goals made (732, 3rd), field goals attempted (1,698, 3rd), 3-pointers made (148, 6th), 3-pointers attempted (428, 6th), free throws made (371, 3rd), free throws attempted (496, 3rd) and free throw percentage (74.8, 8th).

INTERNATIONAL: Represented the United States three times, winning gold at the 2016 FIBA Americas U18 Championship, and silver at the 2017 FIBA U19 World Cup and 2019 Pan American Games ... Averaged 13.4 points, 2.9 rebounds and 2.1 assists over 17 games in her international career ... Set a USA Basketball U19 record with 31 points in the Gold Medal Game at the U19 World Cup, breaking the record held by A'ja Wilson ... Earned All-Tournament honors at the U19 World Cup after averaging 15.9 points.

PERSONAL: Goes by the nickname "Hollywood" ... Second cousin is former WNBA All-Star Jia Perkins, godfather is NBA guard Jason "The Jet" Terry ... Mother is Shonda Perkins, father is Kit Kyle Martin, Carter's high school coach and 2019 Wilson Sporting Goods/WBCA High School National Coach of the Year ... Has three brothers, Cameron, Chandler and Chendall.



#11 BLAKE DIETRICK

Pos.	Ht.	Wt.	Birth Date	College	Ехр.
Guard	5-10	157	7/19/93	Princeton	3

Blake Dietrick – dee-TRICK

WNBA TRANSACTIONS: Signed a training camp contract with Washington on April 23, 2015. Signed a training camp contract with Los Angeles on June 3, 2015. Signed a training camp contract with Seattle on February 18, 2016, converted contract on May 13, 2016. Waived by Seattle on June 25, 2016. Signed second 7-day contract with Las Vegas on July 12, 2016. Signed a training camp contract with Atlanta on March 9, 2018, converted contract on May 17, 2018. Re-signed to training camp contract with Atlanta on February 1, 2019. Signed with Seattle on June 5, 2019.

Converted training camp contract with Atlanta on February 23, 2020.

2019 WNBA SEASON (SEA): Signed with Storm on June 5 after appearing in three preseason games with Atlanta ... Appeared in first game on June 9, four days after joining team; made first career start on June 16 at Connecticut ... Dished out a season-high 4 assists in 8 minutes of action on Aug. 16 at Connecticut ... First made field goal was a buzzer-beater in a loss to Los Angeles on Sept. 5.

2018 WNBA SEASON (ATL): Played in 26 games, averaging 7.2 minutes per game ... Scored a season-high 12 points against Chicago (6/27), and added four rebounds and went 3-3 from the line ... Played in three postseason games with the Dream, where she averaged 1.3 rebounds and 0.7 assists per game.

2016 WNBA SEASON (SEA and SAS): Joined Seattle Storm on a training camp contract, appearing in two games ... Signed 7-day contract with San Antonio Stars, appearing in one game.

OVERSEAS COMPETITION: 2019–20: Lointek Gernika Bizkaia, Spain ... 2018–19: Lointek Gernika Bizkaia, Spain ... 2017–18: AO Dafni Agioy Dimitriou, Greece ... 2016–17: Bendigo Spirit, Australia ... 2015–16: Cestistica Orvieto, Italy.

COLLEGE: Named the 2014-15 Ivy League Player of the Year as a senior ... Chosen as an All-American honorable mention by the Associated Press and Women's Basketball Coaches Association after senior season ... Named to the All-Ivy League first team as a junior in 2013-14 ... Led the Ivy League in assists her senior season [4.9 per game] while setting the Tigers single-season assists record with 157 ... Scored a career-high 28 points vs. Yale on 2/15/14.

PERSONAL: Daughter of Steve and Martha Dietrick; has a younger brother Tucker ... Dual-sport athlete at Princeton, competing in both basketball and lacrosse ... former cross country athlete ... Majored in English at Princeton ... Guided Wellesley High School to an 84-9 record in her career ... Became Wellesley's all-time leading scorer, male or female, with 1,440 points.

WNBA STATS

DIETRICK CAREER REGULAR SEASON AVERAGES

YEAR	TEAM	G	GS	MPG	FG%	3P%	FT%	OFF	DEF	RPG	APG	SPG	BPG	TO	PF	PPG
2016	TOT	3	0	4.5	50.0	0.0	100	0.0	1.0	1.0	0.0	0.0	0.0	0.3	0.3	1.3
2018	ATL	26	0	7.2	34.3	39.1	66.7	0.1	0.5	0.5	0.4	0.2	0.0	0.4	8.0	1.4
2019	SEA	17	1	6.2	10.0	0.0	66.7	0.1	0.5	0.6	0.9	0.1	0.1	0.5	8.0	0.4
Career		46	1	6.6	29.8	30.0	71.4	0.1	0.5	0.6	0.6	0.2	0.0	0.5	0.8	1.0

DIETRICK CAREER PLAYOFF AVERAGES

YEAR	TEAM	G	GS	MPG	FG%	3P%	FT%	OFF	DEF	RPG	APG	SPG	BPG	TO	PF	PPG
2018	ATL	3	0	5.1	0.0	0.0	0.0	0.3	1.0	1.3	0.7	0.0	0.0	0.0	0.3	0.0
2019	SEA	1	0	0.3	0.0	0.0	0.0	0.0	0.0	0.0	0.0	0.0	0.0	0.0	0.0	0.0
Career		4	0	3.9	0.0	0.0	0.0	0.3	0.8	1.0	0.5	0.0	0.0	0.0	0.3	0.0

DIETRICK CAREER HIGHS

Points	12 at Chicago, 6/27/18	=
Field Goals Made	4 at Chicago, 6/27/18	-
Field Goals Attempted	7 at Chicago, 6/27/18	-
Three Point Field Goals Made	3 at Chicago, 6/27/18	-
Three Point Field Goals Attempted	5 vs. New York, 6/19/18	-
Free Throws Made	3 vs. Dallas, 7/12/19	-
Free Throws Attempted	4 vs. Dallas, 7/12/19	-
Offensive Rebounds	1 (3 times)	1 vs. Washington, 9/4/18
Defensive Rebounds	3 (2 times)	2 at Washington, 9/2/18
Total Rebounds	4 at Chicago, 6/27/18	2 at Washington, 9/2/18
Assists	4 at Connecticut, 8/16/19	1 (2 times)
Steals	2 vs. Phoenix, 7/8/18	-
Blocks	1 (2 times)	-
Minutes Played	23 (2 times)	6 vs. Washington, 8/28/18

Playoffs

Career



#O GLORY JOHNSON

Pos.	Ht.	Wt.	Birth Date	College	Ехр.
Forward	6-3	170	7/27/90	Tennessee	7

WNBA CAREER CAPSULE

- · All-Star (2013, 2014)
- · All-Defensive Second Team (2013)
- · All-Rookie Team (2012)

WNBA TRANSACTIONS: Selected in the first round (fourth overall) by the Tulsa Shock in the 2012 WNBA Draft on April 16, 2012. Re-signed with the Shock, renamed the Dallas Wings in

2016. Re-signed with the Wings on February 1, 2019. Signed as a free agent with the Atlanta Dream on February 13, 2020.

2019 WNBA SEASON (DAL): Has scored at least 200 points in all of her seven seasons...She set a career-high with 35 threes made...She recorded a season-high 20 points versus PHX (8/10) and WAS (8/31)...Grabbed her season-high 9 rebounds 4 times this season...Passed the 1,500 rebounding mark for her career and the 100 block mark.

2018 WNBA SEASON (DAL): Returned to action after being out with a hamstring injury on 6/8... Recorded a new season high in total and defensive boards on 7/5 against Indiana... Scored a new season high against Las Vegas on 6/27 with 14 points... Tied her career high and recorded a new season high with five steals against Phoenix on 7/10... Recorded a new season high in total boards with 14.

2017 WNBA SEASON (DAL): Started and played in 33 of 34 games this season... Sat out one game due to suspension... Averaged 14.9 points per game with 9.1 rebounds per game... Led the team in total rebounds with 9.1... Was the second highest scorer for the team... Tied a season high in minutes played with 37 against the Connecticut Sun on 8/12... Broke season highs in points against Washington on 6/18 with 27... Recorded five consecutive double-doubles, tying a career high for most consecutive double-doubles in a season. Posted 13 double-doubles overall... Highest double-double of the season 25 points and 15 rebounds on 8/10... Finished fifth in the league in total rebounds... Recorded her first double-double of the season against San Antonio on 5/25... Started her 100th career WNBA game on 6/2... Recorded her 1000th career rebound on 5/30.

2016 WNBA SEASON (DAL): Appeared in 18 games and started in six for the Dallas Wings....Missed 16 games due to league suspension and injury....Averaged 11.3 points per game, 8.9 rebounds per game and 1.3 assists per game....Returned on 6/8 after serving a seven game league suspension.... Ranked second for the Wings with a .442 field goal percentage.... Finished third in total rebounds with 161 recorded in 18 games....Among the top 10 for the team in free throw percentage at .753....Scored a season high of 23 points and a career high of 22 rebounds on 7/5 vs. Phoenix....Became first WNBA player to be part of the 20-20 club since 2013 on 7/5Recorded six double-doubles....Suffered a toe injury in Atlanta on 7/8....Suffered an MCL injury on 9/4 vs. Washington, which was a season ending injury.

2015 WNBA SEASON: Missed the 2015 season to give birth to her twins, Ava Simone and Solei Diem

2014 WNBA SEASON (TUL): Appeared and started in 33 games for the Tulsa Shock... Averaged 14.7 points per game, a careerhigh 9.2 rebounds per game, a career-high 1.4 assists and a career-high 32.4 minutes per game... Shot 44.9 percent from the field... Scored a total of 485 points and grabbed a total of 305 rebounds... Earned a career-high 17 double-doubles tying the Shock record (Cheryl Ford in 2006) for most double-doubles in a season... Scored in double-figures in 27 games... Scored a season-high 22 points twice and grabbed a season-high 13 rebounds twice... Tied a career-high five assists in vs. Seattle on June 15...Ranked third in the league in rebounds (9.2)... Ranked eighth in the league in minutes per game (32.4)... Ranked first in the league in double-doubles (17)... Named a 2014 All-Star.

2013 WNBA SEASON (TUL): Appeared in 29 games for the Tulsa Shock, starting in 28... Averaged 15.0 points per game, 8.9 rebounds per game, and 30.2 minutes per game... Shot 44.6 percent from the field... Scored a career-high 32 points, 12 field goals made, 23 field goals attempted, grabbed 12 offensive rebounds and hit her first three point shot vs. Phoenix June 16... Grabbed a career-high 17 rebounds vs. Connecticut on July 19... Earned 12 double-doubles... Scored in double figures in 24 out of the 29 games she played in... Led the Shock in rebounds (8.9)... Ranked sixth in the league in rebounds (8.9)... Named a 2013 All-Star... Named to All-Defensive Second Team... Named the WNBA Western Conference Player of the Week on June 24, the first honor by a Shock player since the team relocated to Tulsa.

2012 WNBA SEASON (TUL): Appeared in all 34 games, starting 28 for the Tulsa Shock... Averaged 11.5 points, 6.8 rebounds, 1.1 assists and 2.2 steals per game... Became one of 13 players in history to have a double-double in her WNBA debut with eleven points and ten rebounds vs. San Antonio on May 19... Scored then career-high 30 points, went 14-of-15 at the free throw line and attempted 19 field goals at Minnesota on July 12, it is the Shock's first 30 point performance in a game since the team moved to Tulsa in 2010, and contributed 14 rebounds, three steals and two blocks... Scored then career-high 15 rebounds at Connecticut on August 21... Named to the All-Rookie Team... Ranked fourth in the WNBA in steals (2.15)... Led the Shock and ranked 13th in the WNBA in rebounds [6.8]... Ranked third among rookies with 11.5 points per game... Ranked second among rookies with 6.8 rebounds per game... Ranked fourth among rookies in field goal percentage with 48.2... Led all rookies in steals with 2.15 per game.

WNBA STATS

JOHNSON CAREER REGULAR SEASON AVERAGES

YEAR	TEAM	G	GS	MPG	FG%	3P%	FT%	OFF	DEF	RPG	APG	SPG	BPG	TO	PF	PPG
2012	TUL	34	28	28.2	48.2	0.0	67.7	2.8	4.0	6.8	1.1	2.1	0.5	2.0	3.0	11.5
2013	TUL	29	28	30.2	44.6	33.3	74.7	3.3	5.6	8.9	1.1	1.0	0.4	2.0	2.4	15.0
2014	TUL	33	33	32.4	44.9	0.0	76.0	2.9	6.4	9.2	1.4	1.3	0.3	2.6	3.2	14.7
2016	DAL	18	6	27.9	44.2	28.6	75.3	2.7	6.3	8.9	1.3	0.9	0.6	1.4	2.2	11.3
2017	DAL	33	33	31.0	46.4	31.3	76.6	2.4	6.7	9.1	1.6	1.2	0.3	2.2	2.9	14.9
2018	DAL	29	17	22.5	41.7	31.5	78.0	1.6	4.3	6.0	1.3	1.0	0.4	1.3	2.1	8.0
2019	DAL	28	19	24.1	36.4	34.0	58.3	1.0	4.2	5.1	1.4	1.3	0.6	1.0	1.6	7.3
Career		204	164	28.2	44.3	32.0	73.5	2.4	5.3	7.7	1.3	1.3	0.5	1.9	2.6	12.0

JOHNSON CAREER PLAYOFF AVERAGES

YEAR	TEAM	G	GS	MPG	FG%	3P%	FT%	OFF	DEF	RPG	APG	SPG	BPG	TO	PF	PPG
2017	DAL	1	1	36.8	37.5	0.0	75.0	4.0	10.0	14.0	0.0	1.0	1.0	1.0	2.0	15.0
2018	DAL	1	1	22.1	50.0	33.3	0.0	2.0	3.0	5.0	2.0	1.0	0.0	1.0	0.0	7.0
Career		2	2	29.4	40.9	25.0	75.0	3.0	6.5	9.5	1.0	1.0	0.5	1.0	1.0	11.0

JOHNSON CAREER HIGHS

Points Field Goals Made Field Goals Attempted Three Point Field Goals Made Three Point Field Goals Attempted Free Throws Made Free Throws Attempted Offensive Rebounds **Defensive Rehounds** Total Rebounds Assists

Steals Blocks Minutes Played

32 vs. Phoenix. 6/16/13 12 vs. Phoenix. 6/16/13 12 vs. Phoenix. 6/16/13 6 vs. Washington, 8/31/19 11 vs. Washington, 8/31/19 14 at Minnesota, 7/12/12 15 at Minnesota, 7/12/12 12 vs. Phoenix, 6/16/13 13 (2 times) 22 vs. Phoenix, 6/16/13 5 (4 times) 5 (5 times) 3 (4 times) 42 at Los Angeles, 8/25/13

Career

Playoffs 15 at Washington, 9/6/17 6 at Washington, 9/6/17 16 at Washington, 9/6/17 1 at Phoenix, 8/21/18 3 at Phoenix, 8/21/18 3 at Washington, 9/6/17 4 at Washington, 9/6/17 4 at Washington, 9/6/17 10 at Washington, 9/6/17 14 at Washington, 9/6/17 2 at Phoenix, 8/21/18 1 (2 times) 1 at Washington, 9/6/17

37 at Washington, 9/6/17



#7 ALEXIS JONES

Pos.	Ht.	Wt.	Birth Date	College	Ехр.
Guard	5-9	173	5/8/94	Baylor	3

WNBA TRANSACTIONS: Selected by Minnesota in the 1st round (12th overall) of the 2017 WNBA Draft. Signed with Minnesota on April 20. Traded to the Los Angeles Sparks for Odyssey Sims during 2019 offseason. Waived by Los Angeles on February 14, 2020. Signed with the Atlanta Dream on February 18, 2020.

2019 WNBA SEASON (LAS): Appeared in 20 games and totaled 79 points ... Career-high 15 points against Minnesota on August 20, 2019 ... Appeared in three playoff games ... Averaged

4.0 points, 1.1 rebounds, and 1.8 assists per game in 12.2 minutes of action.

2018 WNBA SEASON (MIN): Appeared in 26 games in her second season in the WNBA, totaling 86 points ... Off the bench, she shot .332 from the field and .350 from beyond the arch ... Averaged a .750 free-throw percentage ... Grabbed 23 total rebounds and dished out 18 total assists on the season ... Averaged 3.2 points in 8.8 minutes per game.

2017 WNBA SEASON (MIN): Appeared in 29 games ... Averaged 2.6 points, 0.8 rebounds and 0.8 assists in 7.3 minutes per game ... Shot 34.2% from the floor, 37.9% (11-for-29) from three-point range and 85.7% from the FT line ... Dished a season-high five assists vs. Chicago on Sept. 1 ... Scored all of her 11 points in the 4th quarter Aug. 22 vs. Phoenix, and swiped a season-high three steals (adding four assists) Aug. 18 vs. Indiana ... Saw action in five postseason games, including each of the last three vs. Los Angeles ... Totaled 12 points, four rebounds and seven assists in 30 minutes, highlighted by a nine-point, four-assist performance in Game 3 at Los Angeles on Sept. 29 (playoffs).

OVERSEAS COMPETITION: 2018–19: Hatay BSB, Turkey ... 2017–18: Elitzur Ramla, Israel.

COLLEGE: Big 12 Newcomer of the Year (2016) ... All-Big 12 First Team (2016, 17) ... Big 12 Championship Most Outstanding Player (2016) ... All-Tournament Team NCAA Dallas Regional (2016) ... WBCA All-American Honorable Mention (2016) ... WBCA All-Region (2016) ... All-ACC Second Team with Duke (2014) ... Became the second player in Baylor history to record a triple-double in a game (Brittney Griner, 5x) and the first to record a points-rebounds-assists triple-doubl in 2016-17.

PERSONAL: Full name: Alexis Michelle Jones ... Born in Midland, Texas ... Daughter of David Jones and Carla Seldon ... Has two brothers, Anthony and Andrew ... Mother, Carla, was an All-American track athlete at Angelo State and Texas A&M, and was inducted into the United States Track & Field and Cross Country Coaches Association Division II Athletes Hall of Fame in 2003 ... Played AAU ball for Texas Express ... Majored in Health, Kinesiology and Leisure Studies.

WNBA STATS

JONES CAREER REGULAR SEASON AVERAGES

YEAR	TEAM	G	GS	MPG	FG%	3P%	FT%	OFF	DEF	RPG	APG	SPG	BPG	TO	PF	PPG
2017	MIN	29	0	7.3	34.2	37.9	85.7	0.1	0.6	8.0	8.0	0.2	0.0	0.7	8.0	2.6
2018	MIN	26	0	8.8	35.2	32.0	75.0	0.2	0.7	0.9	0.7	0.1	0.0	0.6	1.0	3.3
2019	LAS	20	1	12.2	40.0	33.3	80.0	0.1	1.0	1.1	1.8	0.3	0.2	1.3	1.5	4.0
Career		75	1	9.1	36.3	33.9	81.1	0.1	0.7	0.9	1.0	0.2	0.0	0.9	1.0	3.2

JONES CAREER PLAYOFF AVERAGES

YEAR	TEAM	G	GS	MPG	FG%	3P%	FT%	OFF	DEF	RPG	APG	SPG	BPG	TO	PF	PPG
2017	MIN	5	0	5.9	33.3	66.7	0.0	0.0	0.8	8.0	1.4	0.0	0.0	0.4	0.2	2.4
2018	MIN	1	0	0.2	0.0	0.0	0.0	0.0	0.0	0.0	0.0	0.0	0.0	1.0	1.0	0.0
2019	LAS	3	0	9.3	37.5	33.3	75.0	0.0	1.0	1.0	0.7	0.3	0.0	1.0	0.0	3.3
Career		9	0	6.4	35.0	55.6	50.0	0.0	0.8	8.0	1.0	0.1	0.0	0.7	0.2	2.4

JONES CAREER HIGHS

	Career	Playoffs
Points	15 vs. Minnesota, 8/20/19	9 at Los Angeles, 9/29/17
Field Goals Made	5 vs. Minnesota, 8/20/19	3 (2 times)
Field Goals Attempted	9 (4 times)	10 at Los Angeles, 9/29/17
Three Point Field Goals Made	3 (3 times)	3 at Los Angeles, 9/29/17
Three Point Field Goals Attempted	6 (3 times)	5 at Los Angeles, 9/29/17
Free Throws Made	3 (2 times)	2 at Connecticut, 9/19/19
Free Throws Attempted	4 (2 times)	2 (3 times)
Offensive Rebounds	1 (11 times)	None
Defensive Rebounds	3 (6 times)	2 at Los Angeles, 9/29/17
Total Rebounds	4 (2 times)	2 at Los Angeles, 9/29/17
Assists	5 vs. Chicago, 9/1/17	4 at Los Angeles, 9/29/17
Steals	3 vs. Indiana, 8/18/17	1 at Connecticut, 9/19/19
Blocks	1 (6 times)	None
Minutes Played	28 at Los Angeles, 6/3/18	20 vs. Connecticut, 9/22/19



#44 BETNIJAH LANEY

Pos.	Ht.	Wt.	Birth Date	College	Ехр.
Guard	6-0	160	10/29/93	Rutgers	4

Betnijah Laney – buh-NAW-jah

WNBA TRANSACTIONS: Selected 17th overall (second round) by the Chicago Sky in the 2015 WNBA Draft ... Waived by Chicago on February 5, 2017. Signed as a free agent with Connecticut on February 7, 2018. Signed as a free agent with Indiana on February 5, 2019. Waived by Indiana on June 17, 2020. Signed by the Atlanta Dream as a free agent on June 24, 2020.

2019 WNBA SEASON (IND): Appeared in all 34 games with the Fever and started in 27, averaging 5.6 points, 4.2 rebounds and 1.7 assists per game – all career-high records ... Put up career-best numbers against Dallas on June 13, pulling down 11 rebounds (6 offensive) with three attempted three-pointers.

2018 WNBA SEASON (CON): Laney appeared in 29 games with the Sun, averaging 2.7 points and 1.7 rebounds...her 33-of-70 (.471) field goal shooting was the best of her career...she scored a season-high 11 points at Seattle, 7/1, and added a season-best six rebounds in the same game...also in the same game, she scored the first 3-point field goal of her career.

2017 WNBA SEASON (CHI): Waived by Chicago.

2016 WNBA SEASON (CHI): Laney played just eight games with the Sky in her second pro season, succumbing to a torn left ACL injury against Washington, 6/3...she scored eight points during 21 minutes of action in the season opener against Connecticut.

2015 WNBA SEASON [CHI]: Laney's rookie campaign with Chicago produced 2.9 points and 2.1 rebounds per game...her scoring high was 12 points in a home win over Indiana, 8/4...she played in 32 games with a pair of starts, collecting 19 total assists, 16 steals and six blocked shots...she pulled down a season-high eight rebounds against Connecticut, 6/11...she was drafted by the Sky with the 17th overall pick of the 2015 WNBA Draft.

OVERSEAS: 2018-19: Laney played for the Dandenong Rangers in the Australian League where she was named the league's defensive player of the year. **2017-18:** With the Bendigo Spirit in Australia, Laney averaged 14.7 points, 5.1 rebounds, 3.6 assists and 1.6 steals per game in 19 outings...she shot 48.8 percent from the floor. **2015-16:** In 27 games with the Perth Lynx in Australia, she averaged 15.2 points and 7.8 rebounds per game.

INTERNATIONAL: Laney played with USA Basketball's U17 and U16 World Championships in 2010 and 2009, respectively...both teams earned goal medals, finishing a combined 13–0 over two seasons...she participated in the 2011 USA Women's U19 World Championship Team Trials...she also was invited to USA team trials for the World University Games in May 2013.

COLLEGE: Laney excelled at Rutgers during a four-year career which saw her start in 107 of 129 games...she averaged 10.9 points, 7.1 rebounds, 2.2 assists and 1.2 steals per game for her career...averaging 15.8 points and 10.7 rebounds per game as a senior, she paced the Scarlet Knights to the second round of the NCAA Tournament...she ranked 10th nationally in double-doubles with 20, and totaled double-figure scoring in all but two games as a senior...she was an honorable mention AP All-American as a senior and was named first team All-Big Ten and All-Met...she was a three-time Big Ten Player of the Week.

PERSONAL: First name is pronounced buh-NAW-juh...born October 29, 1993 in Clayton, Delaware, she is the daughter of Yolanda Laney...Yolanda was an All-America guard at Cheney State leading the Wolves to a pair of Final Fours, including a national championship appearance in 1982...Betnijah has a brother, Shakaris...she starred at Smyna High School where she earned McDonald's, Parade and WBCA prep All-America honors in 2011...she was the consensus player of the year in the state of Delaware as a senior and a three-time first team all-state selection...she was a two-time Gatorade Girls' Basketball Player of the Year for Delaware.

WNBA STATS

LANEY CAREER REGULAR SEASON AVERAGES

YEAR	TEAM	G	GS	MPG	FG%	3P%	FT%	OFF	DEF	RPG	APG	SPG	BPG	TO	PF	PPG
2015	CHI	32	2	12.9	39.4	0.0	69.6	0.6	1.6	2.1	0.6	0.5	0.1	0.5	1.3	2.9
2016	CHI	8	1	5.3	16.7	0.0	100	0.1	0.5	0.6	0.1	0.1	0.0	0.2	8.0	1.0
2018	CON	29	0	9.3	47.1	11.1	90.9	0.7	1.0	1.7	0.7	0.3	0.0	0.5	0.7	2.7
2019	IND	34	27	25.8	36.2	30.3	58.1	0.9	3.3	4.2	1.7	1.4	0.1	1.4	1.6	5.6
Career		103	30	15.6	38.3	25.6	69.6	0.7	1.9	2.6	1.0	0.7	0.1	8.0	1.2	3.6

LANEY CAREER HIGHS

Points
Field Goals Made
Field Goals Attempted
Three Point Field Goals Made
Three Point Field Goals Attempted
Free Throws Made
Free Throws Attempted
Offensive Rebounds
Defensive Rebounds
Total Rebounds
Assists
Steals

Blocks Minutes Played Career
12 (2 times)
6 (2 times)
11 (2 times)
3 vs. Las Vegas, 6/29/19
6 vs. Dallas, 6/13/19
4 vs. Washington, 7/19/19
5 vs. Washington, 7/19/19
6 at Dallas, 6/13/19
9 at Las Vegas, 7/10/19
11 at Dallas, 6/13/19
7 vs. Connecticut, 9/8/19
4 (2 times)
2 at Atlanta, 6/19/15

39 at Dallas, 6/13/19



#24 ERICA McCALL

Pos.	Ht.	Wt.	Birth Date	College	Ехр.
Forward	6-2	184	08/21/95	Stanford	3

DRAFTED: By Indiana, second round, 2017 WNBA Draft (17th overall)

2019 WNBA SEASON (IND): A

2018 WNBA SEASON (IND): McCall averaged 2.9 points and 2.7 rebounds while playing in all 34 Fever games...she made a pair of starts in June while Candice Dupree nursed a sore left knee...she scored a season-high nine points on three occasions...one point shy of her first

career double-double, she scored nine points with 11 rebounds in her first starting assignment, at Dallas, 6/8...she finished second on the team with 16 blocked shots.

2017 WNBA SEASON (IND): McCall appeared in 30 games for Indiana with a single start at Connecticut, 7/30, in which she pulled down a season-high nine rebounds...she averaged 3.3 points and 2.3 rebounds in limited action overall, and posted a season-high 12 points at Washington, 8/12...the rookie shot 41 percent from the floor, including 1-of-3 from 3-point range.

OVERSEAS: 2018-19: McCall returned to action with Atomeromu in Hungary where she averaged 13.1 points and 7.9 rebounds... she averaged 18.6 points and 9.2 rebounds in EuroCup play...Atomeromu advanced to the Hungarian Finals...McCall earned honorable mention All-EuroCup honors by EuroBasket.com. **2017-18:** Playing her first pro season overseas, McCall helped Atomeromu to a regular season championship in the Hungarian League by averaging 13.6 points and 7.0 rebounds per game.... Atomeromu lost to Sopron in the Hungarian Finals.

INTERNATIONAL: 2015: McCall co-captained the United States to a perfect 6-0 record and gold at the 2015 World University Games in Gwangju, South Korea...she tied for eighth at the event in scoring (15.2), was eighth in rebounds (8.5) and tied for third in blocks (1.8)...she led all players in South Korea in field goal percentage, converting 37 of her 62 attempts from the floor (.597). 2012: She was a member of the 2012 USA 3×3 U18 World Championship Team that captured the FIBA U18 3×3 World Championship gold medal with a 7-1 record in Alcobendas, Spain...also on the team were Kaela Davis, Diamond DeShields and Brianna Turner. 2012: McCall also was a member of the 2012 USA U17 World Championship Team that captured the gold medal with an 8-0 record in Amsterdam, the Netherlands...she played in all eight contests and averaged 3.8 points per game. 2011: McCall helped the 2011 USA U16 National Team claim the gold medal with a 5-0 record at the FIBA Americas U16 Championship in Merida, Mexico...the USA won all five contests by an average victory margin of 43 points per game.

COLLEGE: In four years at Stanford, the two-time All-Pac-12 performer led Stanford to a pair of Final Fours, three Elite Eights, three Pac-12 championships and a 118-28 overall record...McCall's career totals of 1,376 points, 976 rebounds and 200 blocks made her one of six players in Pac-12 history with 1,350/950/200...she was a Stanford co-captain as a junior and senior...she was named a second-team CoSIDA Academic All-American as a senior, completing her academic work in psychology a quarter early with the completion of finals at the end of the winter term.

PERSONAL: Erica McCall was born Aug. 21, 1995, in Bakersfield, Calif...she is the daughter of Greg and Sonya McCall...she has two siblings, DeWanna Bonner and Justin McCall...DeWanna is a WNBA All-Star and two-time WNBA champion with the Phoenix Mercury who starred at Auburn and was the WNBA's No. 5 overall draft pick in 2009...Justin was a California prep all-star who has committed to play at Cal State Bakersfield...father Greg was a former player at CSUB and now the women's basketball coach of the Roadrunners...he guided CSUB to the NCAA Division II Final Four in 1991...mother Sonya was a track athlete at Northern Arizona University.

McCall was the California Gatorade Player of the Year in 2013 ... a four-year letterwinner at Ridgeview High School, she captained the basketball team for three seasons [2011-13], and was named a WBCA All-American and McDonald's All-American as a senior...she also was named Cal-Hi Sports CIF Central Section Division II Player of the Year...a four-time All-Area Most Valuable Player [2010-13], she helped lead Ridgeview to the CIF Central Section Division II title and to the CIF Division II title game in 2013...overall, she helped capture three Central Section titles at Ridegview [2010, 2011, 2013]...McCall set RHS career records of 2,655 points (second all-time in Central Section record book), 1,986 rebounds (third all-time in state history) and



983 blocked shots (state record)...she played club ball for Cal Sparks, helping her club team to three FILA national titles from 2010-12.

Upon leaving Stanford, she penned a letter to future Stanford players, imploring them to know that: "Basketball doesn't last forever so when you get the chance to play, do so with passion."... Since her freshman year in college, McCall has embraced the nickname "Bird." Why? "McCall, McCall" ... sounds like a bird's call, right? She embraced the nickname and it stuck...she is a fervent karaoke participant.

WNBA STATS

McCall Career regular season averages

YEAR	TEAM	G	GS	MPG	FG%	3P%	FT%	OFF	DEF	RPG	APG	SPG	BPG	TO	PF	PPG
2017	IND	30	1	10.7	40.6	33.3	68.2	0.7	1.6	2.3	0.2	0.1	0.3	0.6	1.2	3.3
2018	IND	34	2	12.3	38.5	12.5	68.4	1.4	1.4	2.7	0.4	0.3	0.4	0.3	1.6	2.9
2019	IND	15	0	6.9	13.6	0.0	100	0.7	1.1	1.8	0.4	0.0	0.4	0.2	0.9	0.9
Career		79	3	10.7	37.1	18.2	73.5	1.0	1.4	2.4	0.3	0.2	0.3	0.4	1.3	2.7

McCALL CAREER HIGHS

Points

Field Goals Made

Field Goals Attempted

Three Point Field Goals Made

Three Point Field Goals Attempted

Free Throws Made

Free Throws Attempted

Offensive Rebounds

Defensive Rebounds

Total Rebounds

Assists Steals

Blocks

DIUCKS

Minutes Played

Career

12 vs. Washington, 8/12/17

5 vs. Washington, 8/12/17

13 vs. Dallas, 6/8/18

1 (2 times)

2 (2 times)

3 (3 times)

6 at Phoenix, 8/10/18

5 (2 times)

8 vs. Connecticut, 7/30/17

11 vs. Dallas, 6/8/18

2 (4 times)

2 vs. Connecticut, 6/27/18

4 at Phoenix, 8/10/18

32 vs. Dallas, 6/8/18



#40 SHEKINNA STRICKLEN

Pos.	Ht.	Wt.	Birth Date	College	Ехр.
Forward	6-2	211	7/30/90	Tennessee	8

Shekinna Stricklen – sheh-KEE-nuh

WNBA TRANSACTIONS: Selected second overall by the Seattle Storm in the 2012 WNBA Draft. Traded to the Connecticut Sun on January 28, 2015. Re-signed to a two-year contract with Connecticut on February 5, 2016. Re-signed to a multi-year contract with Connecticut on February 1, 2018. Signed a two-year contract with the Atlanta Dream as an unrestricted free agent on February 16, 2020.

2019 WNBA SEASON (CON): Started in all 34 regular season and all 8 Playoff games for the Sun ... tallied a career-high 76 made three-pointers (38.2 percent) in the regular season and 12 (34.3 percent) in the postseason ... Winner of 2019 WNBA All-Star Three-Point Contest

2018 WNBA SEASON (CON): Appeared in 34 games with 30 starts...Tied a WNBA record with eight made three pointers at Dallas on July 22, setting a new franchise record...The previous record as seven, held by Stricklen and Nykesha Sales...Had 58 made threes in 2018 for her fourth season with at least 50 made three-pointers...Had a season-high 24 points in the win at Dallas on July 22...Pulled down a season-high seven rebounds at Los Angeles on July 3.

2017 WNBA SEASON (CON): Appeared in 34 games with a career-high 29 starts ... Led the Sun with a career-high 71 three-pointers ... Third Sun player to make at last 70 threes in a season ... Total was third most in franchise history behind Kara Lawson (74 in 2012) and Katie Douglas (73 in 2006) ... Tied a franchise record with seven made threes at Seattle (7/12) ... Scored season-high 21 points in that game ... Ranked sixth in the WNBA in three-point shooting percentage (.410) ... Had 19 multiple three-point games, including eight with four or more made threes ... Had a single-season career-high 42 steals ... Ranked fifth in scoring (8.6 ppg) ... Scored in double-figures 14 times ... Scored 1,500th career point at Washington (8/29) ... Collected 500th career rebound against Dallas (8/23) ... Had 107 rebounds, most since career-high 147 as a rookie in 2012 ... Had 37 assists, most since 40 in 2012 ... Played a career-high 926 minutes.

2016 WNBA SEASON (CON): Appeared in 28 games without a start ... Third on Sun with 27 made threes ... Made 200th career three-pointer at Phoenix (6/29) ... Collected 100th career steal against Dallas (9/16) ... Had season-high three made threes four times ... Reached double figures three times ... Scored season-high 12 points at Seattle (6/24) ... Missed four games with right knee injury (5/28-6/5).

2015 WNBA SEASON (CON): Acquired by the Connecticut Sun on January 28, 2015 along with Camille Little in exchange for Renee Montgomery and two first round picks in the 2015 WNBA Draft ... Appeared in 34 games without a start ... Strong candidate for WNBA Sixth Player of the Year Award ... Led the Sun with 51 made three-pointers ... Had 24 games with at least one made three, 14 games with at least two made threes, eight with at least three, four with at least four, and was a season-best 5 of 10 from three-point range at Washington (7/19) ... Was 41 of 96 (42.7 percent) from three-point range during 17-game stretch from July 14th against Minnesota to August 27th against Phoenix ... Scored game-winning basket on buzzer-beating put-back against Seattle (7/31) ... Reached 1,000 career points against Washington (8/7) ... Collected 100th career assist against Indiana (7/28) ... Had 15 double-figure scoring games ... Had a season-high 19 points at Washington (7/19).

2014 WNBA SEASON (SEA): Appeared in 33 games with 10 starts for Seattle ... Established career-highs for field goal (43), three-point (38.5) and free throw (73.1) shooting percentages ... Scored a season-high 20 points against Indiana (7/31), tying a career high with six made threes on nine attempts.

2013 WNBA SEASON (SEA): Appeared in 34 games with 21 starts for Seattle ... Started last 21 games ... Averaged 10.0 points per game ... Scored a career-high 26 points against Tulsa (9/12), hitting a career-best six three-point field goals ... Scored in double figures 16 times ... Had five points, five rebounds and five assists in two playoff games.

2012 WNBA SEASON (SEA): Appeared in 34 games with three starts for Seattle ... Scored five points in her WNBA debut ... Averaged 8.1 points per game, the most by any Storm rookie since Sue Bird in 2002 ... Led the Storm with 13 points in their first

playoff game ... Appeared in all three playoff games, collecting 20 points and 13 rebounds in 52 minutes.

COLLEGE: Wooden Award and Wade Trophy finalist ... All-SEC First Team pick during 2011-2012 season ... SEC's No. 2 scorer and top 10 finisher in rebounds and three-point field goal percentage ... Named SEC Player of the Year by the league's coaches and to the All-SEC First Team by the coaches and AP as a junior ... Named a State Farm All American becoming the 20th Lady Volunteer to earn the honor ... Named a USBWA All-American and a Third Team All-American by the Associated Press ... Was the SEC Tournament MVP after recording 16 points per game and 5 rebounds per game ... Named Associated Press Second Team All-SEC as a sophomore ... Named Freshman of the Year by the U.S. Basketball Writers Association ... Selected to the SEC All-Freshman Team by the league's coaches as a unanimous selection ... Scored a career-high 27 points against Stanford [12/20/11].

WNBA STATS

STRICKLEN CAREER REGULAR SEASON AVERAGES

YEAR	TEAM	G	GS	MPG	FG%	3P%	FT%	OFF	DEF	RPG	APG	SPG	BPG	TO	PF	PPG
2017	ATL	34	23	25.4	40.8	33.6	72.9	0.8	3.3	4.1	1.9	0.5	0.5	1.7	2.5	13.9
2018	ATL	29	7	20.7	41.1	26.8	66.3	0.6	2.9	3.5	2.3	0.3	0.6	1.0	1.8	9.7
2019	ATL	34	27	25.9	36.5	25.9	70.3	0.7	3.7	4.4	2.5	0.5	0.4	2.0	1.7	10.2
Career		97	57	24.2	39.3	29.0	70.1	0.7	3.3	4.1	2.2	0.5	0.5	1.6	2.0	11.3

STRICKLEN CAREER PLAYOFF AVERAGES

YEAR	TEAM	G	GS	MPG	FG%	3P%	FT%	OFF	DEF	RPG	APG	SPG	BPG	TO	PF	PPG
2018	ATL	5	5	27.0	47.3	41.2	50.0	0.2	3.4	3.6	1.6	8.0	0.2	1.8	3.0	12.6
Career		5	5	27.0	47.3	41.2	50.0	0.2	3.4	3.6	1.6	8.0	0.2	1.8	3.0	12.6

STRICKLEN CAREER HIGHS

Points
Field Goals Made
Field Goals Attempted
Three Point Field Goals Made
Three Point Field Goals Attempted
Free Throws Made
Free Throws Attempted
Offensive Rebounds

Defensive Rebounds Total Rebounds Assists Steals

Blocks Minutes Played Double-Doubles

Career 26 at Tulsa, 9/12/13 10 (2 times) 17 at Minnesota, 8/4/13 8 at Dallas, 7/22/18 13 vs. Seattle, 8/16/19 6 at Washington, 8/9/15

6 (3 times) 4 (3 times) 8 (3 times) 11 vs. Phoenix, 7/13/12

6 vs. Chicago, 7/30/19 5 vs. Seattle, 8/8/17 3 vs. San Antonio, 8/9/13

37 (2 times)

1 (at Phoenix, 7/13/12)

Playoffs

16 vs. Washington, 10/6/19

5 (2 times)

12 vs. Washington, 10/8/19

3 (2 times) 6 (2 times) 2 (3 times)

3 vs. Washington, 9/29/19 2 vs. Los Angeles, 9/19/19 5 vs. Los Angeles, 9/17/19

7 at Minnesota, 9/28/12

3 (2 times)

1 (6 times)

1 at Minnesota, 9/28/12

38 at Washington, 9/10/19 N/A

MEET THE TERM



#10 COURTNEY WILLIAMS

Pos.	Ht.	Wt.	Birth Date	College	Ехр.
Guard	5-8	133	5/11/94	South Florida	4

WNBA TRANSACTIONS: Selected eighth overall in the 2016 WNBA Draft by the Phoenix Mercury on April 14, 2016. Traded to Connecticut Sun in June 2016. Drafted eighth overall in the 2016 WNBA Draft by the Phoenix Mercury on April 14th. Traded to the Connecticut Sun along with the draft rights to Jillian Alleyne and Phoenix's second round pick in the 2017 WNBA Draft, from the San Antonio Stars for Kelsey Bone. Traded to the Atlanta Dream in February 2020 as a part of a multi-team trade with Phoenix.

2019 WNBA SEASON (CON): Started in all 34 regular season games and all eight postseason games...Her 13.2 points per game, 450 total points, 3.8 assists per game, 129 total assists, 29 minutes per game and 45.7 three-point shooting percentage were all career high records...Helped the Sun reach the WNBA Finals, averaging 17.9 points, 5.8 rebounds and 4.4 assists in the postseason.

2018 WNBA SEASON (CON): Appeared in 30 games with 29 starts ... Ranked third on the team in scoring (12.6 ppg), third in assists (90) and fourth in rebounds (178) ... Set franchise record with 15 made field goals while scoring the most points in regulation (34) in Sun history against Washington (6/13) ... Her scoring (12.6 ppg), rebound (5.9) and assist (3.0) averages were all career highs ... Tallied three double-doubles and 18 double-figure scoring games ... Had a career-high four made three-pointers against Washington (6/13) ... Pulled down a career-high 10 rebounds four times in 2018. It was the fifth time in her WNBA career she has had that many rebounds ... Led the Sun in rebounds eight times and in scoring four times ... Set new single-season career highs for rebounds (178), assists (90) and made threes (20).

2017 WNBA SEASON (CON): Appeared in 34 games with 28 starts ... Was fourth on the Sun with a career-high scoring average (12.3 ppg), and third in total rebounds (142), made field goals (185) and assists (71) ... Registered career highs in all of those categories ... Also career highs for minutes (884), made threes (12), made free throws (36) and steals (19) ... Had career-high 12 made field goals and 27 points, including 15 in the fourth quarter, of a comeback win against Seattle (8/8) ... Had 23 double-figure scoring games ... Led the Sun in scoring six times ... Had a career-high 10 rebounds with 23 points on 10 of 11 shooting at San Antonio (6/3) ... Had five or more rebounds in 17 games ... Scored S00th career point at Atlanta (8/15) ... Pulled down 200th career rebound against Chicago (8/23) ... Recorded 100th assist at Los Angeles (9/3).

2016 WNBA SEASON (CON): Traded to the Connecticut Sun along with the draft rights to Jillian Alleyne and Phoenix's second round pick in the 2017 WNBA Draft, from the San Antonio Stars for Kelsey Bone ... Appeared in 19 games without a start for Connecticut ... Appeared in 25 games overall, including six with Phoenix ... Reached double figures in seven games with Sun Had career-high 20 points and eight made field goals at New York [9/9] ... Had career-high seven rebounds twice ... Had eight games with at least five rebounds ... Averaged 11 points, 6.5 rebounds and four assists over the last two games of season ... Averaged 10.1 points per game in September.

OVERSEAS:

COLLEGE: Completed four-year career ranked second in points (2,304), third in rebounds (931), sixth in assists (318), seventh in blocks (93) and 12th in steals (163) ... Owns top two single-season totals (763 as a senior, 710 as a junior) in USF history ... Fifth all-time in three-point shooting percentage (.426) ... Highest WNBA draft pick in USF program history ... Reached double-figures in 33 of 34 games as a senior ... Had 23 games with 20 or more points ... Had five games with 30 or more points Set program NCAA Tournament record with 31 points in 48-45 win over Colorado State in first round of 2016 tournament ... Averaged 22.4 points as a senior ... Averaged 21.3 points over the last two seasons at USF.

PERSONAL: Daughter of Michele and Donald Williams ... Has one sister, Doniece Williams ... At Charlton County High, scored 42 points, breaking single-game school record set by her mother 22 years earlier ... Named All Region Player of the Year and All State as a senior ... Was a first team All-Region selection as a freshman ... Graduated high school with honors ... Also recruited by Auburn ... Selected as one of 12 players to compete for the United States in the 2015 World University Games in South Korea ... Williams helped the USA win gold by posting double-doubles against Japan and Canada in the semis and finals, respectively.

WNBA STATS

C. WILLIAMS CAREER REGULAR SEASON AVERAGES

YEAR	TEAM	G	GS	MPG	FG%	3P%	FT%	OFF	DEF	RPG	APG	SPG	BPG	TO	PF	PPG
2016	TOT	25	0	14.0	41.0	29.6	57.1	1.1	1.9	3.0	1.2	0.4	0.1	8.0	1.2	6.2
2017	CON	34	28	26.0	47.4	32.4	87.8	1.3	2.9	4.2	2.1	0.5	0.2	1.4	1.6	12.3
2018	CON	30	29	27.1	45.6	37.7	68.0	1.5	4.4	5.9	3.0	0.7	0.0	1.8	1.6	12.6
2019	CON	34	34	29.0	43.5	45.7	80.0	1.4	4.1	5.6	3.8	1.3	0.3	1.6	1.4	13.2
Career		123	91	24.7	44.9	36.8	77.2	1.4	3.4	4.8	2.6	8.0	0.2	1.5	1.5	11.4

C. WILLIAMS CAREER PLAYOFF AVERAGES

TEAM	G	GS	MPG	FG%	3P%	FT%	OFF	DEF	RPG	APG	SPG	BPG	TO	PF	PPG
CON	1	1	30.6	45.5	0.0	0.0	2.0	4.0	6.0	2.0	1.0	1.0	3.0	4.0	10.0
CON	1	1	32.8	47.8	80.0	33.3	3.0	5.0	8.0	3.0	0.0	0.0	1.0	3.0	27.0
CON	8	8	34.4	42.8	41.4	81.3	1.0	4.8	5.8	4.4	8.0	0.1	1.7	1.4	17.9
	10	10	33.9	43.6	45.7	73.7	1.3	4.7	6.0	4.0	8.0	0.2	1.8	1.8	18.0
	CON CON	CON 1 CON 1 CON 8	CON 1 1 CON 1 1 CON 8 8	CON 1 1 30.5 CON 1 1 32.8 CON 8 8 34.4	CON 1 1 30.6 45.5 CON 1 1 32.8 47.8 CON 8 8 34.4 42.8	CON 1 1 30.6 45.5 0.0 CON 1 1 32.8 47.8 80.0 CON 8 8 34.4 42.8 41.4	CON 1 1 30.6 45.5 0.0 0.0 CON 1 1 32.8 47.8 80.0 33.3 CON 8 8 34.4 42.8 41.4 81.3	CON 1 1 30.6 45.5 0.0 0.0 2.0 CON 1 1 32.8 47.8 80.0 33.3 3.0 CON 8 8 34.4 42.8 41.4 81.3 1.0	CON 1 1 30.6 45.5 0.0 0.0 2.0 4.0 CON 1 1 32.8 47.8 80.0 33.3 3.0 5.0 CON 8 8 34.4 42.8 41.4 81.3 1.0 4.8	CON 1 1 30.6 45.5 0.0 0.0 2.0 4.0 6.0 CON 1 1 32.8 47.8 80.0 33.3 3.0 5.0 8.0 CON 8 8 34.4 42.8 41.4 81.3 1.0 4.8 5.8	CON 1 1 30.6 45.5 0.0 0.0 2.0 4.0 6.0 2.0 CON 1 1 32.8 47.8 80.0 33.3 3.0 5.0 8.0 3.0 CON 8 8 34.4 42.8 41.4 81.3 1.0 4.8 5.8 4.4	CON 1 1 30.6 45.5 0.0 0.0 2.0 4.0 6.0 2.0 1.0 CON 1 1 32.8 47.8 80.0 33.3 3.0 5.0 8.0 3.0 0.0 CON 8 8 34.4 42.8 41.4 81.3 1.0 4.8 5.8 4.4 0.8	CON 1 1 30.6 45.5 0.0 0.0 2.0 4.0 6.0 2.0 1.0 1.0 CON 1 1 32.8 47.8 80.0 33.3 3.0 5.0 8.0 3.0 0.0 0.0 CON 8 8 34.4 42.8 41.4 81.3 1.0 4.8 5.8 4.4 0.8 0.1	CON 1 1 30.6 45.5 0.0 0.0 2.0 4.0 6.0 2.0 1.0 3.0 CON 1 1 32.8 47.8 80.0 33.3 3.0 5.0 8.0 3.0 0.0 0.0 1.0 CON 8 8 34.4 42.8 41.4 81.3 1.0 4.8 5.8 4.4 0.8 0.1 1.7	CON 1 1 32.8 47.8 80.0 33.3 3.0 5.0 8.0 3.0 0.0 0.0 1.0 3.0 CON 8 8 34.4 42.8 41.4 81.3 1.0 4.8 5.8 4.4 0.8 0.1 1.7 1.4

C. WILLIAMS CAREER HIGHS

Pnints Field Field Goals Made Field Goals Attempted Three Point Field Goals Made Three Point Field Goals Attempted

Free Throws Made Free Throws Attempted Offensive Rebounds Defensive Rebounds

Total Rebounds Assists Steals

Minutes Played

Blocks

Career

34 vs. Washington, 6/13/18 15 vs. Washington, 6/13/18 29 vs. Washington, 6/13/18 6 at Washington, 9/29/19 10 vs. Washington, 6/13/18 5 vs. New York, 6/14/17 6 vs. New York, 6/14/17 4 (4 times)

10 vs. Washington, 7/14/18 10 (6 times)

9 vs. Chicago, 9/6/19 6 vs. Seattle, 8/16/19 2 (2 times)

41 vs. Chicago, 9/6/19

Plavoffs

27 vs. Phoenix, 8/23/18 11 vs. Phoenix, 8/23/18 23 vs. Phoenix, 8/23/18 6 at Washington, 9/29/19 9 at Washington, 9/29/19 2 (3 times) 3 at Los Angeles, 9/22/19 3 vs. Phoenix, 8/23/18

12 at Los Angeles, 9/22/19 13 at Los Angeles, 9/22/19

6 (2 times) 2 (3 times) 1 (2 times)

38 at Washington, 9/29/19



#1 ELIZABETH WILLIAMS

Pos.Ht.Wt.Birth DateCollegeExp.Center-Forward6-320006/23/93Duke5

WNBA TRANSACTIONS: Drafted fourth overall by Connecticut in the 2015 WNBA Draft. Traded to the Atlanta Dream on February 3, 2016 from the Connecticut Sun for the No. 4 pick in the 2016 WNBA draft. Signed a multi-year contract with Atlanta on April 3, 2018.

2019 WNBA SEASON (ATL): Started in all 32 games played ... Reached 800 career rebounds against Las Vegas (6/6) ... Her career-high eight blocks against Las Vegas (9/5) ties the franchise record for most blocks in a game (last: by Alison Bales, vs. Chicago, July 16. 2011) ...

Posted her only double-double of the season and 11th of her career at Phoenix (8/16) with 15 points and 11 rebounds ... Led the team with a season-high 20 points, a career-high eight blocks, a season-high six offensive rebounds, and eight total rebounds against Las Vegas (9/5) ... Pulled down 10 or more rebounds three times, with a season-high 11 boards twice ... With 53 blocks in 2019, continues to hold the franchise record for most career blocks per game with 1.93 (258 blocks in 133 games) ... Led the team in rebounding eight times and in scoring seven times.

2018 WNBA SEASON (ATL): Started in 32 of 33 games played ... Averaged 26.8 minutes, 5.8 rebounds, 1.7 blocks and 9.1 points per game ... Had a career high of 22 points (11-12 FGM) against Las Vegas (8/7) ... Had a career high of 6 assists against Chicago (5/23) ... Had a season high of 10 rebounds against Connecticut (6/22) and six blocks against Phoenix (7/8) ... Recorded three steals twice during the season ... Finished in double-digit scoring in 14 regular season games and four playoff games ... Recorded 2 double-doubles during the playoffs ... Playoff averages: 31.3 minutes, 51.1 FG%, 8.8 rebounds, 1.2 blocks, 10.8 points.

2017 WNBA SEASON (ATL): Started all 34 games for the Atlanta Dream in 2017...Averaged 10.4 points and 7.2 rebounds per game...Her 7.2 rebounds ranked 10th in the WNBA...Finished tied for second in the league with 2.0 blocks per contest...Her 31.4 minutes per game was the ninth most in the WNBA in 2017...Grabbed a season-high 15 rebounds to go with 15 points in win over Indiana on Aug. 26...Finished with a season-high 20 points vs. Chicago on June 23...Recorded five double-doubles during the season...Was selected as a reserve for the 2017 WNBA All-Star game.

2016 WNBA SEASON [ATL]: Played and started all 34 games for the Dream...Named 2016 WNBA Most Improved Player... Averaged 11.9 points and 8.1 rebounds...2nd the league in blocks at 2.3 per game...Tied for most minutes played per game at 34.7 minutes...Recorded career-high 21 points two times...Recorded career-high 16 rebounds vs. Phoenix [9/11]... Recorded career-high seven blocks vs. Seattle [7/5]...Grabbed 16 rebounds and scroed nine points in 38 minutes in 1st round playoff victory over Storm [9/21]...Scored 14 points and grabbed nine rebounds in 2nd round playoff lose to Chicago [9/25].

2015 WNBA SEASON (CON): Played 21 games off the bench for the Connecticut Sun...Scored 3.3 points and grabbed 3.2 rebounds...Season ended early due to a knee contusion.

OVERSEAS: 2019–20: Fenerbahce Spor Kulubu, Istanbul, Turkey; 2018–19: Botaş SK, Turkey; 2017–18: Liaoning, China; 2016–17: Nadezhda Orenburg, Russia; 2015–16: Istanbul University SK, Turkey.

COLLEGE: First Four-Time AP All-America in ACC history...Eighth ever in NCAA history...Only second Duke player to be named 2015 WBCA National Defensive Player of the Year...The second ACC player in history to be named First Team All-ACC four straight years...Four-time ACC Defensive Player of the Year...First ACC player ever to reach 1,900 points, 1,000 rebounds and 400 blocks...Became only the second Duke player to post 1,000 career rebounds...Had a block in her first 91 games at Duke, which set an ACC record...Scored 1,000 points in just 69 games, the fourth-quickest in program history...One of a six Blue Devils ever to post a triple-double...Ranked ninth in the NCAA history, second in ACC history with 426 career blocks...Was fifth in NCAA Tournament history with 44 career blocks...Holds an ACC freshman record with 116 blocked shots, the sixth highest single-season total in NCAA history...Had an ACC single-game record 12 blocks as a freshman at Wake Forest...Graduated from Duke ranked fourth in points (1,955), sixth in scoring average (14.4), second in rebounds (1,078), third in rebound average (7.9), second in offensive rebounds (494), fi fth in defensive rebounds (584), third in field goals made (791), fourth in field goals attempted (1,575), fifth in free throws made (372), fifth in free throws attempted (601), second in blocks (426), second in blocks average (3.1), third in double-figure scoring games (10), third in double-doubles (29), seventh in games with 20 or more points (20), eighth in charges taken (28), tied ninth in games played (136), second in games started (132) and second in minutes played (4,162)...Owns four of the top seven single-season block records in school history, ranking 4th as a freshman (116), 5th as a junior (108), 6th as a sophomore (107), and 7th as a senior (95)...Was 10-of-10 from the fi eld against USC

Upstate as a freshman, the second-best output in Duke history.

PERSONAL: Born Elizabeth Olatayo Williams in Colchester, Essex, England...Daughter of Dr. Alex and Margaret Williams...Has one younger brother, Mark, who has committed to play basketball at Duke, and one older sister, Victoria.

WNBA STATS

E. WILLIAMS CAREER REGULAR SEASON AVERAGES

YEAR	TEAM	G	GS	MPG	FG%	3P%	FT%	OFF	DEF	RPG	APG	SPG	BPG	TO	PF	PPG
2015	CON	21	0	11.7	52.8	0.0	56.0	1.0	2.2	3.2	0.4	0.2	0.9	0.5	1.0	3.3
2016	ATL	34	34	34.7	44.2	0.0	69.2	3.1	5.0	8.1	1.2	0.7	2.3	1.2	3.1	11.9
2017	ATL	34	34	31.4	48.7	0.0	65.9	3.1	4.1	7.2	1.4	1.0	1.9	1.3	2.4	10.4
2018	ATL	33	32	26.8	54.8	0.0	56.3	2.2	3.6	5.8	1.4	0.7	1.7	1.2	2.7	9.1
2019	ATL	32	32	28.4	45.5	0.0	73.2	3.1	3.4	6.5	1.2	0.7	1.6	1.2	2.2	9.3
Career		154	132	27.8	48.0	0.0	65.9	2.6	3.8	6.4	1.2	8.0	1.8	1.2	2.4	9.2

E. WILLIAMS CAREER PLAYOFF AVERAGES

YEAR	TEAM	G	GS	MPG	FG%	3P%	FT%	OFF	DEF	RPG	APG	SPG	BPG	TO	PF	PPG
2016	ATL	2	2	38.5	38.1	0.0	77.8	4.5	8.0	12.5	1.5	0.5	2.5	0.5	5.0	11.5
2018	ATL	5	5	31.3	51.1	0.0	54.5	3.4	5.4	8.8	1.0	0.6	1.2	1.0	2.4	10.8
Career		7	7	33.3	47.1	0.0	65.0	3.7	6.1	9.9	1.1	0.6	1.6	0.9	3.1	11.0

E. WILLIAMS CAREER HIGHS

FUIILO
Field Field Goals Made
Field Goals Attempted
Three Point Field Goals Made
Three Point Field Goals Attempted
Free Throws Made
Free Throws Attempted
Offensive Rebounds
Defensive Rebounds
Total Rebounds

Assists Steals

Pnints

Minutes Played

Blocks

Career

22 vs. Las Vegas, 8/7/18 11 vs. Las Vegas, 8/7/18 16 (4 times)

1 (2 times) 7 (2 times) 10 (2 times)

8 at Minnesota, 8/8/17 13 at Indiana, 8/26/17 16 at Phoenix 9/11/16 6 vs. Chicago, 5/23/18

4 vs Dallas 7/9/17 8 vs. Las Vegas, 9/5/19

45 vs. New York 6/22/16

Playoffs

15 vs. Washington, 8/26/18 7 at Washington, 8/31/18 14 at Chicago, 9/25/16

4 at Chicago, 9/25/16

5 (2 times) 5 (2 times)

12 vs. Seattle, 9/21/16 16 vs. Seattle, 9/21/16

2 (2 times)

2 vs. Washington, 9/4/18 3 vs. Seattle, 9/21/16 39 at Chicago, 9/25/16



OCTOBER 17, 2007: WNBA COMES TO ATLANTA

WNBA President Donna Orender announces that the city of Atlanta has been awarded a WNBA franchise, becoming the 14th team in the WNBA. The team will be owned by Atlanta businessman J. Ronald Terwilliger.

NOVEMBER 28, 2007: MEADORS SELECTED AS COACH & GM

Marynell Meadors is announced as the team's first Head Coach & General Manager, her fourth stop in the WNBA. Meadors was one of the eight original head coaches in WNBA history, serving as the first head coach of the Charlotte Sting from 1997 – 1999.

JANUARY 23, 2008: THE DREAM IS OFFICIAL

The franchise unveiled its team name, logo, and colors. The team is officially named the Atlanta Dream with a sky blue and red color scheme. Fans voted for their favorite choice of four team names (Dream, Flight, Sizzle and Surge) and five color schemes (hot pink/silver/black, mint green/silver/black, sky blue/red, navy blue/gold, and green/gold).

FEBRUARY 6, 2008: BUILDING A FRANCHISE

The Dream builds its inaugural roster, choosing 13 players in the 2008 WNBA Expansion Draft. After orchestrating several trades, the Dream's roster consists of: Chantelle Anderson, Iziane Castro Marques (via trade), Erika de Souza, Katie Feenstra, Kristin Haynie, Jennifer Lacy, Ivory Latta (via trade), Betty Lennox, Yelena Leuchanka, Kristen Mann, Ann Strother, Carla Thomas, and Ann Wauters.

APRIL 3, 2008: UNIFORM UNVEILING

Dream players Katie Feenstra and Ivory Latta help officially unveil the team uniform. The home uniform is white with sky blue piping, bright red stars on the sides and the Dream logo in blue and red across the front. The away uniform is sky blue with bright red piping, white stars on the sides and the Atlanta logo in white and red across the front.

APRIL 9, 2008: DRAFT DAY

The Dream selects guard Tamera Young from James Madison University with their first draft pick (No. 8 overall) in franchise history.

APRIL 20, 2008: TRAINING CAMP

The Dream opens its inaugural training camp in Atlanta.

APRIL 30, 2008: TEAM MASCOT INTRODUCED

The Dream's official mascot, Star, is unveiled at Zoo Atlanta. The Dream held a "Name the Mascot" contest for youth. The final name selections were Dazzle, Dash, Dreamer and Star. Season ticket holders voted to select "Star" as the official mascot.

MAY 3, 2008: FIRST PRESEASON GAME

The Los Angeles Sparks defeat the Atlanta Dream, 86-80, in the first preseason game in front of 7,932 fans at Philips Arena.

MAY 17, 2008: FIRST REGULAR SEASON GAME

The Dream opens up its inaugural season on the road against the Connecticut Sun, losing 100-67.

MAY 23, 2008: HOME OPENER IS A SELLOUT

The Dream falls to the Detroit Shock, 88-76, in the home opener at Philips Arena in front of a sellout crowd of 11,609 fans.

JULY 5, 2008: FIRST VICTORY

After starting the 2008 season with 17 straight losses, the Dream earns its first victory in franchise history with a 91-84 victory over the Chicago Sky.

JULY 9, 2008: FIRST WIN ON THE ROAD

The Dream earns its first road victory in franchise history, defeating the Minnesota Lynx 73-67.

NOVEMBER 18, 2008: CAROL ROSS JOINS STAFF

Carol Ross is announced as the Dream's new assistant coach.





APRIL 9, 2009: NUMBER ONE PICK

The Dream selects forward Angel McCoughtry from the University of Louisville with the No. 1 overall pick in the 2009 WNBA Draft.

APRIL 20, 2009: HOLDSCLAW JOINS DREAM

Forward Chamique Holdsclaw officially comes out of retirement to join the Atlanta Dream. A WNBA All-Decade team honorable mention, Holdsclaw averaged 17.7 points, 8.3 rebounds and 2.6 assists per game at the time of her return.

JULY 20, 2009: FIRST ALL-STARS

Center Erika de Souza and forward Sancho Lyttle are the first Dream players in franchise history to be selected to compete in the WNBA All-Star game. Both are voted in as reserves for the Eastern Conference.

SEPTEMBER 11, 2009: PLAYOFF BOUND

The Dream clinches its first playoff berth in franchise history. The team completed the second-greatest single season turnaround in league history. Atlanta secured the No. 2 seed in the Eastern Conference.

OCTOBER 1, 2009: ROOKIE & COACH OF THE YEAR

Dream forward Angel McCoughtry is named the 2009 WNBA Rookie of the Year and Head Coach Marynell Meadors earns 2009 WNBA Coach of the Year honors.

OCTOBER 29, 2009: KATHY BETTY ANNOUNCED AS NEW OWNER

Atlanta businesswoman Kathy Betty is introduced as the new owner of the Atlanta Dream, heading the investment group Dream Too LLC.

AUGUST 14, 2010: DREAM BACK IN PLAYOFFS

The Dream clinched its second consecutive playoff berth, finishing the regular season with a 19-15 record.

SEPTEMBER 7, 2010: EASTERN CONFERENCE CHAMPIONS

The Dream completes a sweep of the New York Liberty to win the WNBA Eastern Conference Championship on their home court.

SEPTEMBER 16, 2010: DREAM FALLS IN FINALS

The Dream falls in three games to the Seattle Storm in the 2010 WNBA Finals. The three games are decided by a total of seven points.

JANUARY 18, 2011: BROCK AND LOEFFLER JOIN OWNERSHIP

The Dream announces the additions of Mary Brock and Kelly Loeffler to the team's ownership group, Dream Too LLC, forming the only all-female ownership group of a professional sports franchise in Atlanta. Kathy Betty remains the managing partner.

MAY 29, 2011- FIRST WNBA GAME IN EUROPE

The Dream faces the Great Britain National team in Manchester in the first ever WNBA game to be played in Europe.

JULY 15, 2011: MCCOUGHTRY NAMED ALL-STAR

Dream forward Angel McCoughtry is named a starter in the 2011 WNBA All-Star game.

SEPTEMBER 3, 2011: OWNERSHIP TRANSITION

Mary Brock and Kelly Loeffler become sole owners of the Atlanta Dream.

SEPTEMBER 4, 2011: BACK IN PLAYOFFS

The Dream clinches a third consecutive playoff berth and goes on to finish the season with a 20-14 record, setting the franchise win mark.

SEPTEMBER 27, 2011: BACK-TO-BACK CONFERENCE CHAMPS

The Dream clinches a second straight Eastern Conference Championship, defeating the Indiana Fever in a best of three series.





OCTOBER 4, 2011: MCCOUGHTRY EARNS ALL-WNBA HONORS

Dream forward Angel McCoughtry is selected to the 2011 All-WNBA First Team.

OCTOBER 7, 2011: DREAM FALLS IN FINALS

For a second straight season, the Dream falls in the WNBA Finals, losing to the Minnesota Lynx in three games.

JANUARY 10, 2012: CIAMPI JOINS STAFF

Joe Ciampi, a member of the Women's Basketball Hall of Fame, is announced as the Dream's new assistant coach.

JANUARY 20, 2012: MEADORS NAMED OLYMPIC ASSISTANT COACH

Dream Head Coach Marynell Meadors is named as an assistant coach for the 2012 U.S. Olympic team.

MARCH 30, 2012: MCCOUGHTRY NAMED TO OLYMPIC TEAM

Dream forward Angel McCoughtry is announced as a member of the 2012 U.S. Olympic team.

AUGUST 11, 2012: MCCOUGHTRY, MEADORS HELP TEAM USA TO GOLD MEDAL

Angel McCoughtry and Marynell Meadors help Team USA win the gold medal in London with a 36-point win over France. McCoughtry finishes the Olympics as the team's second-leading scorer.

AUGUST 27, 2012: FRED WILLIAMS NAMED HEAD COACH/GM

Fred Williams, an assistant coach since the Dream's first season, is promoted to Head Coach/General Manager.

SEPTEMBER 14, 2012: DREAM CLINCHES FOURTH CONSECUTIVE PLAYOFF BIRTH

A loss by Chicago one night after Atlanta's win over Seattle clinches the team's fourth consecutive playoff berth.

OCTOBER 1, 2012: ASHLEY PREISINGER NAMED CEO

Ashley Preisinger, a 17-year Atlanta-based business executive, is named the team's Chief Executive Officer.

FEBRUARY 25, 2013: PLANK JOINS STAFF

Julie Plank, former Washington Mystics head coach, is announced as the Dream's new assistant coach.

JULY 18 & 26, 2013: MCCOUGHTRY/DE SOUZA NAMED TO ALL-STAR TEAM

Dream forward Angel McCoughtry is named a starter on the All-Star team on July 18, and eight days later, center Erika de Souza is named to the squad as a reserve.

SEPTEMBER 4, 2013: BACK IN PLAYOFFS

The Dream clinches a fifth consecutive playoff berth with an overtime win against the Indiana Fever, and goes on to finish the season with a 17-17 record, earning the No. 2 seed in the East.

SEPTEMBER 9, 2013: ALTON BYRD NAMED CHIEF REVENUE OFFICER

Alton Byrd, a former Columbia University and British basketball league standout, is named the team's Chief Revenue Officer.

SEPTEMBER 25, 2013: MCCOUGHTRY EARNS ALL-WNBA HONORS

Dream forward Angel McCoughtry is selected to the 2013 All-WNBA Second Team.

SEPTEMBER 27, 2013: THIRD CONFERENCE CHAMPIONSHIP

The Dream claims its third Eastern Conference Championship in four seasons, sweeping the defending champion Indiana Fever in a best of three series.

OCTOBER 10, 2013: DREAM DROPPED IN FINALS

The Dream falls in the WNBA Finals, losing to the Minnesota Lynx in three games.

NOVEMBER 21, 2013: MICHAEL COOPER NAMED HEAD COACH

Michael Cooper, a former two-time WNBA champion head coach with the Los Angeles Sparks and five-time NBA champion as a player with the Los Angeles Lakers, is named the team's head coach.





DECEMBER 17, 2013: THOMPSON JOINS STAFF

Karleen Thompson, former Houston Comets head coach/GM, is announced as the Dream's new assistant coach.

JANUARY 22, 2014: TAYLOR NAMED EXECUTIVE VICE PRESIDENT/GENERAL MANAGER

Angela Taylor, the former Vice President and General Manager of the Washington Mystics, is named the Dream's Executive Vice President and General Manager.

MARCH 4, 2014: EDWARDS ADDED TO STAFF

Five-time Olympian and Hall of Famer Teresa Edwards rounds out Michael Cooper's staff, joining the team as an assistant coach.

MAY 19, 2014: TAYLOR NAMED PRESIDENT

Four months after being named the team's Executive Vice President and General Manager, Angela Taylor is promoted to President and General Manager.

JULY 8 & 15, 2014: MCCOUGHTRY, SCHIMMEL AND DE SOUZA NAMED TO ALL-STAR TEAM

Dream forward Angel McCoughtry and guard Shoni Schimmel are named starters on the All-Star team on July 8, and one week later, center Erika de Souza is named to the squad as a reserve. They join head coach Michael Cooper and the Dream coaching staff at the All-Star Game, and de Souza is later named a starter as an injury replacement as well.

JULY 19, 2014: SCHIMMEL NAMED ALL-STAR GAME MVP

Dream rookie guard Shoni Schimmel is named MVP of the All-Star Game after scoring an All-Star record 29 points and dishing out eight assists while leading the East to a 125-124 overtime victory.

AUGUST 3, 2014: SIXTH STRAIGHT PLAYOFFS

The Dream clinches a sixth consecutive playoff berth just 26 games into the season, and goes on to finish the season with a 19-15 record, earning the No. 1 seed in the East for the first time in team history.

JUNE 2, 2015: DREAM FINALIZES ROSTER

The Dream finalized its roster on June 1, with the opening night roster of 12 players including nine players who were on the team last year, including the entire front court. Holdovers from the 2014 season include Matee Ajavon, Nadia Colhado, Erika de Souza, Tiffany Hayes, Aneika Henry, Sancho Lyttle, Angel McCoughtry, DeLisha Milton-Jones and Shoni Schimmel. The lone newcomers are veteran guard Roneeka Hodges and rookie guards Samantha Logic and Erica Wheeler.

JUNE 18, 2015: NEW FACES JOIN DREAM

The Dream added a pair of new players on June 17 following the temporary suspensions of Tiffany Hayes and Aneika Henry, who are competing in the 2015 European Games, signing fourth-year guard Sydney Carter and rookie forward Cierra Burdick. Carter has now played for four Eastern Conference teams in four years (also Chicago, Connecticut and Indiana) and her career high of 14 points came while playing against the Dream in Philips Arena last May for the Fever. Burdick was the No. 14 overall pick in the 2015 WNBA Draft by Los Angeles before being waived during camp. In her WNBA debut, Burdick scored 11 points off the bench to help the Dream defeat the Sky on June 19.

JULY 6, 2015: LOGIC DEALT

The Atlanta Dream traded rookie Samantha Logic to San Antonio in exchange for the Silver Stars' 2016 second round draft pick on July 5. Logic, a graduate of the University of Iowa, appeared in four games during her rookie season for the Dream after being selected No. 10 overall in the 2015 WNBA Draft. The 5-9 guard averaged 0.8 points and 0.5 assists while seeing 5.8 minutes of action per contest.

JULY 6, 2015: HAYES RETURNS AS SHE LEFT

Tiffany Hayes returned to action for the Dream on July 5 vs. Seattle for the first time in five games after competing in the 2015 European Games alongside teammate Aneika Henry in Baku, Azerbaijan. In the win over Seattle, Hayes recorded 12 points, which marked the sixth straight game this season she has hit double-figures. The streak ended on July 7 as Hayes finished with seven points in the home loss against Tulsa. Hayes has posted double-figure points in 21 of 26 games for which she has been active.





JULY 12, 2015: BURDICK, CARTER SPARK DREAM AGAINST NEW YORK

Newcomer Sydney Carter and rookie Cierra Burdick each made their first starts of the season in a lineup shake up that sparked the Dream to a 84-76 victory over New York at Philips Arena on July 12. Carter opened at the point and recorded 12 points and four assists, while Burdick registered 12 points, four rebounds and two assists in the win. Both players joined the squad on July 17 as replacements for Tiffany Hayes and Aneika Henry, who missed five contests while competing at the 2015 European Games.

JULY 15, 2015: CHARITY STRIPE DISCREPANCY IN PHOENIX

Possibly the most telling stat from Atlanta's 80-71 setback in Phoenix (7/14) was the totals for each team from the free throw line. The Dream attempted a season-low seven attempts (making six), while the Mercury were rewarded with a total of 30 charity stripe attempts and connected on 27. Phoenix attempted an average of 4.3 free throw attempts for every one by Atlanta in the Dream loss.

JULY 26, 2015: ALL-STAR RECAP

Atlanta's Angel McCoughtry and Shoni Schimmel both started the 2015 Boost Mobile WNBA All-Star Game on July 25 at Mohegan Sun Arena in Uncasville, Conn. Schimmel, who was named MVP of last season's All-Star contest, posted 13 points and six assists, while McCoughtry tallied nine points in the East's 117-122 loss to the West.

JULY 22, 2015: ANGEL MCCOUGHTRY - SECOND FASTEST ALL-TIME TO 4,000-POINT CLUB

Angel McCoughtry became the second-fastest player in WNBA history to reach the 4,000-point milestone on July 21 at Chicago - taking just 206 games. Only Diana Taurasi reached the figure faster - needing just 197 games.

Fastest to 4,000 Points in WNBA History

# Games	Player	Date Reached
197	Taurasi, Diana	9/05/2009
206	McCoughtry, Angel	7/21/2015
208	Pondexter, Cappie	6/19/2012
209	Jackson, Lauren	7/27/2007
213	Augustus, Seimone	8/16/2013

AUGUST 10, 2015: ATLANTA BACK IN THE WIN COLUMN

Atlanta's 98-90 win at Tulsa on August 9th snapped a streak of six consecutive losses - the longest losing streak in franchise history since dropping 10 consecutive games from July 18 - Sept. 8, 2008.

AUGUST 15, 2015: HODGES ON THE MEND

Roneeka Hodges left the August 14 game 1:16 into the first quarter with a left calf injury – she did not return and is been ruled out for the remainder of the season.

AUGUST 15, 2015: LYTTLE RETURNS - NOTCHES 2,000TH REBOUND

Sancho Lyttle returned to active duty on August 14 vs. Minnesota after missing the previous 10 games due to a foot injury. Arguably Atlanta's best defensive court presence, Lyttle's presence was missed as the Dream posted a mark of 2-8 during her absence. Lyttle pulled down her 2000th career rebound in the August 14 game vs. Minnesota – Lyttle is the 17th player in WNBA history to tally 2,000 rebounds in a career.

AUGUST 24, 2015: AJAVON RECORDS 2,000TH POINT

Atlanta's Matee Ajavon scored the 2,000th career point of her career in the Aug. 23 win at Connecticut.

SEPTEMBER 9, 2015: MICHAEL COOPER JOINS 200-WIN CLUB

Atlanta head coach Michael Cooper became the fifth coach in WNBA history to reach 200 wins on Sept. 9 vs. Los Angeles. Cooper currently owns 200-119 career mark.

WNBA Coaches with 200 or More Wins

Mike Thibault	256
Dan Hughes	229
Van Chancellor	211
Anne Donovan	204
Michael Cooper	200



FEBRUARY 3, 2016: DREAM SEND NO. 4 PICK TO CONNECTICUT FOR ELIZABETH WILLIAMS

The Dream sent the rights to the No. 4 pick in the 2016 WNBA Draft to the Connecticut Sun in exchange for secondyear forward/center Elizabeth Williams. The Duke product was the No. 4 overall pick in the 2015 WNBA Draft.

FEBRUARY 10, 2016: LISA BORDERS NAMED WNBA PRESIDENT

Lisa Borders, who brings more than 25 years of experience in operations, marketing, government relations and public service, was named WNBA President.

MARCH 2, 2016: THERESA WENZEL NAMED TEAM PRESIDENT

Theresa Wenzel, a 21-year sports-industry veteran, took over as the Atlanta Dream team president.

APRIL 14, 2016: DREAM ADDS FOUR PLAYERS AT 2016 WNBA DRAFT

The Atlanta Dream selected four players in the 2016 WNBA Draft, including West Virginia standout Bria Holmes with the No. 11 overall selection.

APRIL 18, 2016: MILES COOPER ADDED TO ATLANTA DREAM COACHING STAFF

Miles Cooper was named an assistant coach for the Atlanta Dream, joining his father and the second active father/son coaching duo in the WNBA.

MAY 10, 2016: ATLANTA DREAM AQUIRES LAYSHIA CLARENDON FROM FEVER

The Dream acquired guard Layshia Clarendon from the Indiana Fever in a trade between the franchises. In return, the Dream sent the Fever a second-round selection in the 2017 WNBA Draft it received from the New York Liberty on May 2, 2016 in exchange for guard Shoni Schimmel.

JUNE 3, 2016: DREAM OPEN SEASON 6-1

The Atlanta Dream started the season 6-1, the franchises best since opening the 2013 season 10-1 when it went on to advance to the WNBA Finals.

JUNE 5, 2016: SANCHO HITS 3,000 POINTS FOR CAREER

Sancho Lyttle registered the 3,000th point of her career in the June 5 loss vs. Washington.

JUNE 27, 2016: DREAM SIGNS MARKEISHA GATLING, WAIVES CIERRA BURDICK

The Atlanta Dream signed center Markeisha Gatling to a contract after claiming her off waivers. The Dream also waived forward Cierra Burdick to finalize the roster move.

AUGUST 20, 2016: ANGEL GRABS SECOND OLYMPIC GOLD MEDAL

Angel McCoughtry helped lead the U.S. Olympic Team to a perfect 8-0 mark and the gold medal. McCoughtry won her second gold medal, also winning the medal in 2012.

SEPTEMBER 21, 2016: WILLIAMS NAMED WNBA'S MOST IMPROVED PLAYER

Atlanta Dream center Elizabeth Williams, who enjoyed a breakthrough sophomore season in the WNBA, was named the 2016 WNBA's Most Improved Player. She finished the 2016 season averaging 11.9 PPG, 8.1 RPG and 2.3 BPG.

SEPTEMBER 21, 2016: DREAM RETURN TO THE PLAYOFFS

After missing the 2015 WNBA Playoffs, the Atlanta Dream returned to the postseason as the No. 6 seed. The Dream would go on to defeat the seventh-seeded Seattle Storm in the first round before falling to the fourth-seeded Chicago Sky in the second round.

SEPTEMBER 30, 2016: MCCOUGHTRY NAMED TO WNBA ALL-DEFENSIVE FIRST TEAM

Atlanta Dream Forward Angel McCoughtry was named to the WNBA All-Defensive First Team for the sixth time in her illustrious career. She received 37 votes to earn her spot.

OCTOBER 8, 2016: MCCOUGHTRY NAMED TO ALL-WNBA SECOND TEAM

With a tremendous 2016 season behind her, Angel McCoughtry was named to the All-WNBA Second Team with 122 total points.



JUNE 13, 2017: TIFFANY HAYES SCORES 2,000TH CAREER POINT

The Dream broke a three-game losing streak in overtime against the Seattle Storm 91-86. Tiffany Hayes had 13 points and scored her 2,000th career point.

SEPTEMBER 5, 2017: DREAM PART WAYS WITH MICHAEL COOPER

After four seasons with Atlanta Dream, the franchise decided to part ways with head coach Michael Cooper.

OCTOBER 30, 2017: NICKI COLLEN NAMED ATLANTA DREAM HEAD COACH

Former WNBA assistant coach for the Connecticut Sun was named the Dream's new head coach.

APRIL 12, 2018: DREAM ADDS THREE PLAYERS AT 2018 WNBA DRAFT

The Atlanta Dream selected three players in the 2018 WNBA Draft, including UCLA standout Monique Billings with the No. 15 overall selection.

MAY 20, 2018: ANGEL SCORES 5,000TH CAREER POINT

After taking the 2016 season off to rest her body, Angel had 13 points in her first game back and scored her 5,000th career point.

MAY 23, 2018: NICKI COLLEN WINS FIRST CAREER GAME

Nicki Collen earned her first career win against Chicago, 81-63 on the road.

JUNE 14, 2018: JESSICA BRELAND GRABS 1,000TH CAREER REBOUND

Jessica Breland scored six points and grabbed 13 rebounds against Indiana to earn her 1,000th career rebound.

JUNE 29, 2018: RENEE MONTGOMERY SCORES 3,000TH CAREER POINT

Renee Montgomery dished out six assists and scored two points to give her 3,000 career points at Minnesota.

JULY 22, 2018: RENEE MONTGOMERY DISHES OUT 1,000TH CAREER ASSIST

Renee Montgomery recorded four assists against Seattle to earn her 1,000th career assist.

Renee Montgomery becomes 18th player all-time to record 3,000 points, 1,000 assists and 300 steals

JULY 24, 2018: ELIZABETH WILLIAMS SCORES 1,000TH CAREER POINT

Elizabeth Williams had 12 points and scored her 1,000th career point at Los Angeles

AUGUST 5, 2018: ALEX BENTLEY SCORES 2,000TH CAREER POINT

Alex Bentley had 19 points and scored her 2,000th career point at Minnesota.

SEPTEMBER 12, 2018: HAYES NAMED TO 2018 ALL-WNBA FIRST TEAM

Tiffany Hayes made her debut on an ALL-WNBA team by earned a First Team selection after her incredible 2018 season.

OCTOBER 11, 2018: CHRIS SIENKO NAMED TEAMED PRESIDENT

Atlanta Dream co-owners Mary Brock and Kelly Loeffler announced that Chris Sienko's role has been expanded to Team President and General Manager.

OCTOBER 11, 2018: CHRIS SIENKO NAMED ATLANTA DREAM PRESIDENT

Atlanta Dream co-owners Mary Brock and Kelly Loeffler announced Sienko's role would be expanded to Team President and General Manager.

DECEMBER 18, 2018: DREAM ANNOUNCE 2019 HOME GAMES TO BE PLAYED AT STATE FARM ARENA

After playing its last two seasons at McCamish Pavilion on the Georgia Tech campus, the Atlanta Dream return to the court on which it played from 2008-2016 and reached three WNBA Finals.

FEBRUARY 2, 2019: ATLANTA DREAM RE-SIGN BLAKE DIETRICK TO CONTRACT

Blake Dietrick was re-signed to a training camp contract after competing in 26 games off the bench for the Dream in the 2018 season.

FEBRUARY 6, 2019: ATLANTA DREAM SIGN FORWARD HALEY PETERS

Haley Peters was signed to a training camp contract after most recently playing abroad for Carolo Basket in the Ligue Féminine de Basketball in France.

FEBRUARY 11, 2019: ATLANTA DREAM SIGN FORWARD LYNETTA KIZER

The Dream signed Lynetta Kizer to a training camp contract after playing for the Minnesota Lynx during the 2018 season.

APRIL 8, 2019: AT&T AND WNBA ANNOUNCE LANDMARK MARQUEE PARTNERSHIP

The WNBA announced a multi-year marquee partnership with AT&T, making the global communications and technology company the first non-apparel partner to have its logo featured on the front of all 12 team jerseys throughout the league.

APRIL 10, 2019: ATLANTA DREAM SELECT THREE IN 2019 DRAFT

The Atlanta Dream picked up Phoenix Mercury center Marie Gülich after an orchestrated trade of First Round pick Brianna Turner. In addition to Gülich, the team selected Oregon guard Maite Cazorla in the second round and Chinese center Li Yueru in the third round.

APRIL 11, 2019: ATLANTA DREAM ACQUIRE NIA COFFEY IN TRADE

The Dream traded its 2020 Second Round pick for Las Vegas forward and 2017 WNBA Draft First Round selection Nia Coffey.

APRIL 17, 2019: ATLANTA DREAM SIGN JACKSON TO TRAINING CAMP CONTRACT

The Dream signed free agent Meme Jackson from the University of Tennessee to a training camp contract.

APRIL 22, 2019: WNBA AND CBS SPORTS AGREE TO MULTI-YEAR TELEVISION PARTNERSHIP

Seven Dream games will be televised on CBS Sports Network in the 2019 season. The network will feature national coverage of 40 live WNBA games in primetime and on weekends.

MAY 15, 2019: ATLANTA DREAM WAIVE MEME JACKSON

Jackson signed a training camp contract with Atlanta on April 17 after going undrafted during the 2019 WNBA Draft out of Tennessee but was waived on May 15.

MAY 16, 2019: ATLANTA DREAM ACQUIRE 2020 PICK FROM DALLAS FOR IMANI MCGEE STAFFORD

The Atlanta Dream finalized a trade that sent center Imani McGee-Stafford to the Dallas Wings in exchange for a 2020 third-round pick.

MAY 21, 2019: ATLANTA DREAM WAIVE LYNETTA KIZER

The Dream signed Kizer to a training camp contract in February. Kizer played in all three preseason games for the Dream and averaged 5.7 points in 13.7 minutes per game.

MAY 22, 2019: ATLANTA DREAM AND WSB-TV ANNOUNCE MULTIMEDIA PARTNERSHIP

Veteran basketball announcer Andy Demetra and former University of Miami star Amy Audibert will be on the call for the Dream during the 2019 WNBA season.

MAY 22, 2019: ATLANTA DREAM WAIVE BLAKE DIETRICK

Atlanta finalized its 12-player roster on May 22, waiving guard Blake Dietrick. Dietrick played in all three preseason games with the Dream this season, averaging 4.7 points and 1.7 assists per game.

JULY 17, 2019: ATLANTA DREAM WAIVE HALEY PETERS

Peters, who signed with the Dream as a free agent prior to the 2019 season, saw action in four games for Atlanta in 2019, playing 6.5 minutes per contest.

JULY 18, 2019: ATLANTA DREAM SIGN ALAINA COATES

Coates joined the Dream mid-season after being waived from the Minnesota Lynx. Coates was drafted second overall by the Chicago Sky in the 2017 WNBA Draft after she left South Carolina as their career leader in field goal percentage.



SEPTEMBER 17, 2019: DREAM TO SELECT NO. 4 IN 2020 WNBA DRAFT

The Atlanta Dream received the No. 4 overall pick in the 2020 WNBA Draft Lottery presented by State Farm, marking the team's second top-four pick in franchise history.

OCTOBER 18, 2019: DREAM ANNOUNCES NEW HOME ARENA, UNVEILS NEW BRAND

The Dream announced it will play its 2020 home games at Gateway Center Arena @ College Park. The franchise also unveiled a bold new brand for the first time since its inception in 2008, featurning new colors, logos, uniforms and court design.

JANUARY 14, 2020: WNBA AND WNBPA REACH AGREEMENT ON EIGHT-YEAR CBA

The new eight-year Collective Bargaining Agreement (CBA), which commences with the 2020 season and runs through 2027, aims directly at increasing player salary and compensation, improvements to the overall player experience, resources specifically designed with the professional female athlete in mind, as well as a commitment to implement an integrated marketing plan league-wide.

FEBRUARY 10, 2020: ATLANTA DREAM ACQUIRE KALANI BROWN FROM LOS ANGELES

The Dream traded Brittney Sykes and Marie Gülich to the Los Angeles Sparks in exchange for Kalani Brown, seventh overall Draft pick out of Baylor by the Sparks in 2019.

FEBRUARY 13, 2020: ATLANTA DREAM SIGN FREE-AGENT GLORY JOHNSON

Johnson, a 6-3 forward out of Tennessee, was chosen fourth overall in the 2012 WNBA Draft. She is a two-time WNBA All-Star (2013, 2014) and was named to the 2012 WNBA All-Rookie Team.

FEBRUARY 16, 2020: SHEKINNA STRICKLEN SIGNS MULTI-YEAR DEAL WITH ATLANTA

The winner of the 2019 WNBA All-Star Three-Point Contest, Stricklen finished the 2019 regular season with the third-most made three-pointers (76) and three-pointers attempted (199) in the league. She went on to lead the Connecticut Sun to the WNBA Finals.

FEBRARY 18, 2020: ATLANTA DREAM CLAIM ALEXIS JONES OFF WAIVERS

Jones appeared in 20 games for the Los Angeles Sparks i n2019, where she averaged 4.0 points and 1.8 assists in 12.2 minutes per game. She was drafted 12th overall by the Lynx in the 2017 WNBA Draft out of Baylor, and earned a WNBA Championship ring with Minnesota as a rookie.

FEBRUARY 19, 2020: DREAM ACQUIRE COURTNEY WILLIAMS IN THREE-TEAM TRADE

Atlanta acquired guard Courtney Williams from the Connecticut Sun and a 2020 Second Round pick from the Phoenix Mercury in exchange for Jessica Breland and Nia Coffey. The Mercury will also send veteran guard Briann January and a 2021 second round pick to the Connecticut Sun.

FEBRUARY 24, 2020: BLAKE DIETRICK RETURNS TO THE DREAM

Guard Blake Dietrick signed a training camp contract with Atlanta prior to the 2020 season. Dietrick played her first full WNBA season with Atlanta in 2018, helping the Dream advance to the semifinals of the WNBA Playoffs.

FEBRUARY 26, 2020: ATLANTA DREAM SIGNS ELĪNA BABKINA TO TRAINING CAMP CONTRACT

A 10-year veteran, Babkina has played throughout Europe and also represents her country with the Latvian women's national team.

APRIL 3, 2020: WNBA DELAYS START OF 2020 SEASON DUE TO COVID-19 PANDEMIC

WNBA Commissioner Cathy Engelbert released the following statement: "As developments continue to emerge around the COVID-19 pandemic, including the extension of the social distancing guidelines in the United States through April 30, the WNBA will postpone the start of its training camps and tip of the regular season originally scheduled for May 15."

APRIL 16, 2020: INSPIRE BRANDS TEAMS UP WITH THE ATLANTA DREAM FOR 2020 SEASON

The Atlanta Dream and Inspire Brands announced that Inspire will become the team's first-ever official jersey badge partner. Beginning with the 2020 season, Inspire's brands will be featured on the upper-left shoulder of all editions of the Dream's jerseys. Inspire is a multi-brand restaurant company whose portfolio includes more than 11,100 Arby's, Buffalo Wild Wings, SONIC Drive-In, Rusty Taco, and Jimmy John's locations worldwide.

APRIL 17, 2020: ATLANTA DREAM SELECT FOUR IN 2020 WNBA DRAFT



The Atlanta Dream selected guard Chennedy Carter out of Texas A&M with the fourth overall pick in the 2020 WNBA Draft. Head Coach Nicki Collen also picked forward Brittany Brewer out of Texas Tech 17th overall (second round), Oregon State guard Mikayla Pivec 25th overall and Clemson forward Kobi Thornton 27th overall (third round). The Draft was held virtually for the first time in league history due to the COVID-19 pandemic.

MAY 26, 2020: ATLANTA DREAM ROSTER CUT DOWN TO 12

The Dream's first 12-player roster for the season included four returners and eight newcomers after Maite Cazorla, Mikayla Pivec and Kobi Thornton elected to sit out the 2020 WNBA Season.

JUNE 15, 2020: WNBA ANNOUNCES SINGLE SITE SEASON FOR 2020

The WNBA and WNBPA announced elements to start the 2020 season in late July, with all 12 teams training, living and competing at IMG Academy in Bradenton, Fla. The 22-game regular season schedule will be played without fans.

ALL-TIME COACHES

Coach	Years	W-L	Percentage
Marynell Meadors	2008-12	73-87	0.456
Fred Williams	2012-13	24-20	0.545
Michael Cooper	2014-17	63-73	0.463
Nicki Collen	2018-Present	31-37	0.456

WINS-LOSSES BY YEAR

Year	Overall	Home	Away	Conference Place
2008	4-30	1-16	3-14	7th
2009	18-16	12-5	6-11	2nd
2010	19-15	10-7	9-8	4th
2011	20-14	11-6	9-8	3rd
2012	19-15	11-6	8-9	3rd
2013	17-17	13-4	4-13	2nd
2014	19-15	13-4	6-11	1st
2015	15-19	9-8	6-11	5th
2016	17-17	11-6	6-11	4th
2017	12-22	9-8	3-14	5th
2018	23-11	13-4	10-7	1st
2019	8-26	5-12	3-14	6th

DREAM RECORD VS. OPPONENT

Team	2008	2009	2010	2011	2012	2013	2014	2015	2016	2017	2018	2019	Overall
Chicago	1-3	0-3	2-3	3-1	3-2	1-3	2-3	1-3	2-1	1-3	2-1	0-3	18-29
Connecticut	0-3	3-1	3-1	2-2	1-3	3-2	2-2	3-2	4-0	1-2	3-0	1-3	27-21
Dallas	N/A	N/A	N/A	N/A	N/A	N/A	N/A	N/A	3-0	1-2	1-2	2-1	7-5
Detroit	0-3	3-1	IN/ A	N/A	N/A	N/A	N/A	N/A	7-J 3-4				
_													
Houston	0-2							N/A	N/A	N.A	N/A	N/A	0-2
Indiana	1-3	1-2	2-3	4-0	2-3	3-1	3-2	1-3	1-2	2-1	3-1	1-2	24-23
Las Vegas											3-0	1-2	4-2
Los Angeles	1-1	1-1	2-0	2-0	1-1	1-1	1-1	2-0	2-1	1-2	2-1	0-3	16-12
Minnesota	1-1	1-1	1-1	0-2	0-2	1-1	1-1	0-2	0-3	0-3	2-1	1-2	8-20
New York	0-3	1-3	2-2	2-3	2-2	2-2	1-3	1-4	1-2	1-2	2-1	1-2	16-29
Phoenix	0-2	1-1	2-0	0-2	2-0	0-2	1-1	0-2	1-2	1-2	1-2	0-3	9-19
Sacramento	0-2	2-0						N/A	N/A	N/A	N/A	N/A	2-2
San Antonio	0-2	2-0	2-0	0-2	1-1	1-1	2-0	1-1	1-2	2-1	N/A	N/A	12-8
Seattle	0-2	1-1	0-2	2-0	2-0	1-1	1-1	1-1	1-2	2-1	2-1	1-2	14-14
Tulsa			2-0	2-0	1-1	1-1	2-0	1-1	N/A	N/A	N/A	N/A	9-3
Washington	0-3	2-2	1-3	3-2	4-0	3-2	3-1	4-0	1-2	0-3	2-1	0-3	22-20
TOTALS	4-30	18-16	19-15	20-14	19-15	17-17	19-15	15-19	17-17	12-22	23-11	8-26	191-217

ANNUAL/ REGULAR SEASON HOME ATTENDANCE FIGURES

LARGEST HOME CROWDS

2008: 141,829	Average/Game: 8,343
2009: 120,737	Average/Game: 7,102
2010: 104,469	Average/Game: 6,145
2011: 110,278	Average/Game: 6,487
2012: 92,708	Average/Game: 5,453
2013: 99,493	Average/Game: 5,853
2014: 99,687	Average/Game: 5,864
2015: 104,080	Average/Game: 6,122
2016: 95,431	Average/Game: 5,614
2017: 75,684	Average/Game: 4,452
2018: 71,305	Average/Game: 4,194
2019: 72,596	Average/Game: 4,270

11,543 on 10/7/11 vs. Minnesota (WNBA Finals) 11,442 on 8/29/08 vs. Connecticut 10,522 on 9/16/10 vs. Seattle (WNBA Finals) 10,431 on 7/22/08 vs. Sacramento 10,345 on 6/22/16 vs. New York 10,155 on 6/25/13 vs. Indiana



All-Time Atlanta Dream Playoff Results 17-19 (Overall) 8-9 (Home)

9-10 (Away)

WNBA Semifinals -	Washington	
8/26/18	Н	L, 84-87
8/28/18	Н	W, 78-75
8/31/18	Α	W, 81-76
9/2/18	Α	L, 76-97
9/4/18	Н	L, 81-86

ist Ruuliu – Seattle		
9/21/16	Н	W, 94-87
2nd Round - Chicago		
9/25/16	Α	L, 98-108

Eastern Conference	e Semifinals:	: – Chicago
8/22/13	Н	L, 77-80
8/24/13	Α	W, 92-83
8/26/13	Н	L, 80-81

Eastern	Conference Semifi	nals – Washingto
9/19/13	Н	L, 56-71
9/21/13	Α	W, 63-45
9/23/13	Н	W, 80-72

Eastern Conference Finals - Indiana		
9/26/13	Н	W, 84-79
9/29/13	Α	W, 67-53

WNBA Finals - Minnesota	

10/6/13	Α	L, 59-84
10/8/13	Α	L, 63-88
10/10/13	Н	L, 77-86

Eastern Conference	Semifinal	s – Indiana
9/28/12	Α	W, 75-66
9/30/12	Н	L, 88-103
10/2/12	Α	L, 64-75

Eastern Conference	ce Semifinals	- Connecticut
9/16/11	Α	W, 89-84
9/28/11	Н	W, 69-64

Eastern Conference Finals - Indiana		
9/22/11	Α	L, 74-82
9/25/11	Н	W, 94-77
9/27/11	Α	W, 83-67

WNBA Finals - N	linnesota	
10/2/11	Α	L, 74-88
10/5/11	Α	L, 95-101
10/7/11	Н	L, 67-73

Eastern Conference	Semifina	ls - Washington
8/25/10	Α	W, 95-90
8/27/10	Н	W, 101-77

Eastern Lonferenc	e Finals – N	ew York
9/5/10	Α	W, 81-75
9/7/10	Н	W, 105-93

WNBA Finals - Seattle		
9/12/10	Α	L, 77-79
9/14/10	Α	L, 84-87
9/16/10	Н	L, 84-87

Eastern Conference	Semifinal	s – Detroit
9/16/09	Α	L, 89-94
9/18/09	Н	L, 79-94

2020 WNBA DRAFT

Player	Pick	Position	From
Chennedy Carter	4	Guard	Texas A&M
Brittany Brewer	17	Forward	Texas Tech
Mikayla Pivec	25	Guard	Oregon State
Kobi Thornton	27	Forward	Clemson

2019 WNBA DRAFT

Player	Pick	Position	From
Brianna Turner*	11	Forward	Notre Dame
Maite Cazorla	23	Guard	Oregon
Li Yueru	35	Forward	China

^{*} Traded to Phoenix Mercury in exchange for Marie Gülich (2018 No. 12 pick)

2018 WNBA DRAFT

Player	Pick	Position	From
Monique Billings	15	Forward	UCLA
Kristy Wallace	16	Guard	Baylor
Mackenzie Engram	27	Forward	Georgia

2017 WNBA DRAFT

Player	Pick	Position	From
Brittney Sykes	7	Guard	Syracuse
Jordan Reynolds	19	Guard	Tennessee
Oderah Chidom	31	Forward	Duke

2016 WNBA DRAFT

Player	Pick	Position	From
Bria Holmes	11	Guard	West Virginia
Rachel Hollivay	13	Center	Rutgers
Courtney Walker	16	Guard	Texas A&M
Niya Johnson	28	Guard	Baylor

2015 WNBA DRAFT

Player	Pick	Position	From
Samantha Logic	10	Guard	Iowa
Ariel Massengale	29	Guard	Tennessee
Lauren Okafor	34	Center	James Madison

2014 WNBA DRAFT

Pick	Position	From
8	G	Louisville
18	G	South Florida
20	F	Southern California
	8	8 G

2013 WNBA DRAFT

Player	Pick	Position	From
Alex Bentley	13	Guard	Penn State
Anne Marie Armstrong	31	Guard/Forward	Georgia

2012 WNBA DRAFT

Player	Pick	Position	From
Tiffany Hayes	14	Guard	Connecticut
Isabelle Yacoubou *	32	Center	France
* Pick voided - player ineligible fo	r draft.		

2011 WNBA DRAFT

Player	Pick	Position	From
Ta'Shia Phillips*	8	Center	Xavier
Rachel Jarry **	18	Forward	Australia
Kelsey Bolte	32	Guard	Iowa State

^{*} The Dream traded guard Kelly Miller, the team's 2011 No. 8 overall draft pick Ta'Shia Phillips and a first round pick in 2012 to the Mystics in exchange for Lindsey Harding and a second round pick in 2012.

2010 WNBA DRAFT

Player	Pick	Position	From
Chanel Mokango	9	Forward	Mississippi State
Brigitte Ardossi	21	Forward	Georgia Tech
Brittainey Raven	33	Guard	Texas

2009 HOUSTON COMETS DISPERSAL DRAFT

Player	Pick	Position	From
Sancho Lyttle	1	Forward/Center	Houston Comets

2009 WNBA DRAFT

Player	Pick	Position	From
Angel McCoughtry	1	Forward	Louisville
Shalee Lehning	25	Guard	Kansas State
Jessica Morrow	27	Guard	Baylor

2008 WNBA DRAFT

Player	Pick	Position	From
Tamera Young	8	Guard	James Madison
Morenike Atunrase*	24	Guard/Forward	Texas A&M
Danielle Hood	32	Guard	Hartford

^{*} The Dream acquired forward Camille Little, guard Chioma Nnamaka (originally selected in the second round by San Antonio; 21st overall) and San Antonio's first round draft pick in 2009. In exchange, San Antonio obtained center Ann Wauters, guard/forward Morenike Atunrase (originally selected in the second round by Atlanta; 24th overall) and Atlanta's second round draft pick in 2009.

2008 WNBA EXPANSION DRAFT **

Player	Position	From
Carla Thomas	Forward	Chicago Sky
Erika De Souza	Forward/Center	Connecticut Sun
Katie Feenstra	Center	Detroit Shock
Roneeka Hodges	Guard	Houston Comets
Ann Strother	Guard/Forward	Indiana Fever
LaToya Thomas	Forward	L.A. Sparks
Kristen Mann	Forward	Minnesota Lynx
Ann Wauters	Center	N.Y. Liberty
Jennifer Lacy	Forward	Phoenix Mercury
Kristin Haynie	Guard	Sacramento Monarchs
Chantelle Anderson	Center	San Antonio Silver Stars
Betty Lennox	Guard	Seattle Storm
Yelena Leuchanka	Center	Washington Mystics

^{**}Additionally, Atlanta immediately orchestrated three trades involving players in the expansion draft. The Dream traded the fourth overall pick in the 2008 WNBA Draft and guard Roneeka Hodges to Seattle in exchange for the eighth pick in the draft and guard Iziane Castro Marques. They also traded the 18th draft pick and forward LaToya Thomas to Detroit in exchange for second-year guard Ivory Latta. In the third trade, the Dream acquired the 24th overall pick from Indiana in exchange for agreeing not to select specific unprotected Fever players.



^{**} Traded to Minnesota Lynx with 2012 second round pick in exchange for Felicia Chester (No. 14 pick)

Player	#	Pos.	Ht.	Birth Date	College
Matee Ajavon Acquired: In a trade with the Washington M	10 lystics on Marc	G :h 12, 2014; Re-:	5–8 signed by the Dream (05/07/1986 on May 6, 2015.	Rutgers '08
Anne Marie Armstrong Acquired: Drafted with the 31st overall pick Departed: Waived on July 5, 2013; Terminat				01/24/1991 atract on Aug. 28, 2013.	Georgia '13
Alison Bales Acquired: In a trade with the Indiana Fever Departed: Announced retirement from WN			6-7	04/04/1985	Duke '07
Alex Bentley Acquired: Drafted with the 13th overall pick Departed: Traded to the Washington Mystic			5–7 ed in exchange for La	10/27/1990 yshia Clarendon and a 2019 secon	Penn State '13 nd round pick on July 9, 2018.
Monique Billings Acquired: Drafted with the fifteenth overall	25 pick in the 20	F 18 WNBA Draft.	6-4	05/02/1996	UCLA '18
Jessica Breland Acquired: Signed by the Dream as an unres Departed: Traded to the Phoenix Mercury a				02/23/1988 e on February 19, 2020.	North Carolina
Brittany Brewer Acquired: Drafted by the Dream with the No	20 o. 17 overall (se	F cond round) se	6–5 election in the 2020 W	11/6/1997 /NBA Draft.	Texas Tech '20
Kalani Brown Acquired: Traded to the Dream from Los An	22 Igeles in excha	C nge for Brittne	6–7 y Sykes and Marie Gü	03/21/1997 lich on February 10, 2020.	Baylor '19
Cierra Burdick Acquired: Signed with Atlanta in April 2015. Departed: Waived on June 28, 2016.	11	F	6-2	09/30/93	Tennessee
Chennedy Carter Acquired: Selected by the Dream with the fo	3 ourth overall p	G ick in the 2020	5-9 I WNBA Draft	11/14/1998	Texas A&M
Sydney Carter Acquired: Signed a training camp contract v Departed: Waived prior to the 2015 regular		С Мау 2015.	5-6	11/18/1990	Texas A&M
Swin Cash Acquired: In a trade with the Chicago Sky or Departed: Traded to the New York Liberty o		F	6-1	09/22/1979	Connecticut '02
Iziane Castro Marques Acquired: In a trade with the Seattle Storm Departed: Unrestricted free agent in 2012 a			6-0	03/13/1982	Brazil
Maite Cazorla Acquired: Drafted with the 23rd overall pick	5 in the 2019 W	G NBA Draft.	5-10	06/18/1997	Oregon '19
Felicia Chester Acquired: In a draft day trade with the Minr Departed: Waived on June 1, 2011.	41 nesota Lynx on	F April 11, 2011.	6-3	03/24/1988	DePaul '11
Layshia Clarendon Acquired: Traded from Indiana to Atlanta fo Departed: Traded to the Connecticut Sun a				05/02/1991 ex Bentley on July 9, 2018.	California '13



ALL-TIME ROSTE	R				
Courtney Clements Acquired: Signed to a training camp contra Departed: Traded to the Chicago Sky on Ma		G 13.	6-0	11/12/1989	San Diego State '13
Alaina Coates Acquired: Signed to the team on July 18, 20 Departed: Waived prior to the 2020 WNBA		С	6-4	04/07/1995	South Carolina '17
Nia Coffey Acquired: From Las Vegas in a multi-team Departed: Sent to the Phoenix Mercury alo					Northwestern '17
Carla Cortijo Acquired: Signed to team at the end of the Departed: Waived in February 2017.	8 2015 season.	G	5-8	07/21/1987	Puerto Rico
Damiris Dantas Acquired: From Minnesota along with Resh	12 nanda Gray in a	F three-team tr	6–3 ade on July 27, 2015.	11/17/1992	Brazil
Erika de Souza Acquired: From the Connecticut Sun in the Departed: Traded to the Chicago Sky in a th			6–5 miris Dantas and Resl	03/03/1982 nanda Gray to Atlanta on July	Brazil 27, 2015.
Blake Dietrick Acquired: Signed by the Dream to a training	11 g camp contrac	G et on March 9, 2	5–10 2018. Signed by the Dr	07/19/1993 ream prior to the 2020 season	Princeton 1.
Adaora Elonu Acquired: Signed by the Dream to a training	2 g camp contrad	F et on February	6–1 13, 2018; Resigned for	04/28/1990 remainder of 2018 season or	Texas A&M '18 August 17, 2018.
Mackenzie Engram Acquired: Drafted with the 27th overall pict Departed: Waived prior to the 2018 regular			6-2	11/29/1995	Georgia '18
Katie Feenstra Acquired: From the Detroit Shock in the 20 Departed: Waived by the Dream on April 8,		C draft.	6-8	11/17/1982	Liberty '05
Reshanda Gray Acquired: From Minnesota by Atlanta in Ju Departed: Traded to Connecticut in Januar		F	6-2	06/01/1993	California
Marie Gülich Acquired: From Phoenix in a draft-day trad Departed: Traded to the Los Angeles Spark					Oregon State '18
Lindsey Harding Acquired: In a sign-and-trade deal on Apri Departed: Unrestricted free agent in 2013 (5–8 Mystics.	06/12/1984	Duke '07
Alexa Hart Acquired: Signed by the Dream to a trainin, Departed: Waived by the Dream on may 4,		F ct on April 16, 21	6-3 118.	12/4/1995	Penn State

Tiffany Hayes Acquired: Drafted with the 14th overall pick in the 2012 WNBA Draft. Kristin Haynie

G

15

5-10

5-9

09/20/1989 06/17/1983

Michigan State '05

Connecticut '12

Acquired: From the Sacramento Monarchs in the 2008 expansion draft. Departed: Waived by the Dream on April 15, 2009.

Aneika Henry Acquired: Signed by the Dream to a trainin	13 g camp contra	F/C ct on Feb. 13, 20	6-3 112.	02/13/1986	Florida '09
Armintie (Price) Herrington Acquired: In a trade with the Chicago Sky o Departed: Unrestricted free agent in 2014			5-9	04/03/1985	Mississippi '07
Natisha Hiedeman Acquired: Signed by the Dream on June 19, Departed: Waived on June 30, 2019.	2 2019	G	5-7	02/10/1997	Marquette '19
Roneeka Hodges Acquired: In the 2008 expansion draft on I	4 February 6, 20	G 08; Signed by tl	5–11 ne Dream on Feb. 24, 2	07/19/1982 2015.	Florida State '05
Chamique Holdsclaw Acquired: Rights acquired from Los Angele Departed: Waived by the Dream on May 19		F change for the '	6–2 13th pick in the 2009 \	08/09/1977 WNBA Draft. Signed with Dre	Tennessee '99 am on April 20, 2009.
Rachel Hollivay Acquired: Drafted 13th overall in 2016 by Ar	14 :lanta.	С	6-4	10/24/1993	Rutgers '16
Bria Holmes Acquired: Drafted 11th overall in 2016 by At Departed: Traded to the Connecticut Sun p		F 8 season.	6-1	4/19/1994	West Virginia '16
Sandora Irvin Acquired: Signed by the Dream to a trainin Departed: Unrestricted free agent in 2012			6-3 2011.	02/23/1982	Texas Christian '05
Glory Johnson Acquired: Signed as a free agent on Februa	O ary 13, 2020.	F	6-3	07/27/1990	Tennessee '12
Alexis Jones Acquired: Claimed off waivers on February	7 18, 2020.	G	5-9	05/08/1994	Baylor '17
Laurie Koehn Acquired: Signed by the Dream to a trainin Departed: Not re-signed for 2013 season.	12 g camp contra	F ct on Feb. 14, 20	5-8 112.	05/13/1982	Kansas State '05
Cathrine Kraayeveld Acquired: Signed by the Dream on Feb. 8, 2 Departed: Waived by the Dream on May 22		F	6-3	09/30/1981	Oregon '05
Jennifer Lacy Acquired: From the Phoenix Mercury in the Departed: Not re-signed for 2010 season.	21 2008 expans	F ion draft.	6-3	03/21/1983	Pepperdine '05
Ivory Latta Acquired: From the Detroit Shock in the 2C Departed: Waived by the Dream on March		G draft.	5-6	09/25/1984	North Carolina '07
Betty Lennox Acquired: From the Seattle Storm in the 20 Departed: Waived by the Dream on Febura		G draft.	5-8	12/04/1976	Louisiana Tech '00
Shalee Lehning Acquired: Drafted with the 25th overall pic Departed: Announced retirement from WN			5-9	10/27/1986	Kansas State



Yelena Leuchanka Acquired: By the Atlanta Dream in the 2008 Departed: Unrestricted free agent in 2014 a			6–5 the Washington Mys	04/30/1983 tics. Signed on May 19, 201	West Virginia 10.
Sancho Lyttle Acquired: From the Houston Comets in the Departed: Signed with the Phoenix Mercury			6-4	09/20/1983	Houston '05
Camille Little Acquired: In a trade with the San Antonio S Departed: Traded to the Seattle Storm on J		F April 9, 2008.	6-2	01/18/1985	North Carolina '07
Samantha Logic Acquired: Drafted with the 10th overall pick Departed: Signed with the Phoenix Mercury	22 in the 2015 W on Februrary	G NBA Draft. 1, 2018	5-9	10/22/1992	lowa '15
Stacey Lovelace Acquired: Signed as a free agent on March: Departed: Waived by the Dream on July 8, 2		F/C	6-4	12/05/1974	Purdue '96
Maggie Lucas Acquired: Signed by the Dream to a training Departed: Waived on June 30, 2018.	33 { camp contrac	G t on February	5–10 6, 2018.	11/29/1991	Penn State '14
Kristen Mann Acquired: From the Minnesota Lynx in the 2 Departed: Traded to the Indiana Fever on J		F n draft.	6-1	08/10/1983	UC Santa Barbara '05
Kelly Mazzante Acquired: Signed by the Dream as a free ag Departed: Waived by the Dream on July 3, 2		G 2011.	6-0	02/02/1982	Penn State '04
Angel McCoughtry Acquired: Drafted with the first overall pick	35 in the 2009 W	G/F INBA Draft.	6-1	10/11/1994	Texas '16
Imani McGee-Stafford Acquired: In a trade with the Chicago Sky or Departed: Traded to the Dallas Wings in exc		C 020 third roun	6–7 d pick on May 16, 2019	09/10/1986	Louisville '07
Coco Miller Acquired: Signed by the Dream as a free ag Departed: Waived by the Dream on May 16,		G 2009.	5-9	09/06/1978	Georgia '01
Kelly Miller Acquired: Signed by the Dream as a free ag Departed: Traded to the Washington Mystic			5-10	09/06/1978	Georgia '01
Delisha Milton–Jones Acquired: In a trade with the New York Libe	1 rty on July 9, 2	F 014.	6-1	09/11/1974	Florida '97
Renee Montgomery Acquired: Signed with the Dream from the I	21 Minnesota Lyn	G x on February	5–7 1, 2018.	12/2/1986	Connecticut '09
Jessica Moore Acquired: Signed by the Dream as a free ag Departed: Waived by the Dream on Aug. 13,		F/C 2012.	6-3	07/09/1982	Connecticut '05
Chioma Nnamaka Acquired: Drafted and traded from the San Departed: Waived by the Dream on January		G Stars on April	6-0 9, 2008.	06/15/1985	Georgia Tech '08



Inga Orekhova Acquired: Drafted with the 18th overall pic Departed: Waived by the Dream on May 3		G /NBA Draft.	6-2	11/10/1989	South Florida '14
Courtney Paris Acquired: Signed on June 18, 2011. Departed: Waived by the Dream on June 3	3 , 2012.	С	6-4	09/21/1987	Oklahoma '09
Haley Peters Acquired: Signed to a training camp contro Departed: Waived on July 17, 2019.	17 act on Feburar	F y 6, 2019	6-3	09/17/1992	Duke
Alexis Prince Acquired: Signed to 7-day contract on July	3 4, 2018. Signe	G d for remainde	6–2 r of season on July 25	02/05/1994 5, 2018.	Baylor '16
Brittainey Raven Acquired: Drafted by the Dream in the thin Departed: Waived on June 6, 2011.	O d round of the	G 2010 WNBA DI	6–0 raft with the 33rd ove	08/01/1988 rall pick.	Texas '10
Ruth Ritey Acquired: Signed as a free agent on June Departed: Unrestricted free agent in 2014		C e-signed.	6-5	08/28/1979	Notre Dame '01
Shoni Schimmel Acquired: Drafted with the eighth overall p Departed: Traded to the New York Liberty	23 nick in the 2014 for a 2017 2nd	G I WNBA Draft. round pick pric	5–9 or to the 2016 season.	05/04/1992	Louisville '14
Meighan Simmons Acquired: Signed a training camp contract Departed: Waived on July 6, 2017.	O on March 3, 20	G 016.	5-9	1/25/1992	Tennessee '14
Michelle Snow Acquired: Signed as a free agent on Febru Departed: Traded to the San Antonio Silve		C ch 11, 2010.	6-5	03/20/1980	Tennessee
Shekinna Stricklen Acquired: Signed as an unrestricted free a	40 gent on Febru	F ary 16, 2020.	6-2	07/30/1990	Tennessee '12
Ann Strother Acquired from the Indiana Fever in the 20 Departed: Waived by the Dream on Janua		G/F draft.	6-3	12/11/1983	Connecticut '06
Ketia Swanier Acquired: Signed by the Dream on March Departed: Waived by the Dream on May 14		G	5-7	08/10/1986	Connecticut '08
Brittney Sykes Acquired: Drafted with the 7th overall pick	7 in the 2017 W	G NBA Draft.	5-9	02/07/1994	Syracuse '17
Kasha Terry Acquired: Signed as a free agent on June : Departed: Waived by the Dream on Febru		F/C	6-3	10/21/1983	Georgia Tech '06
Jasmine Thomas Acquired: In a trade with the Washington Departed: Traded to the Connecticut Sun			5-9	09/30/1989	Duke '11
Amanda Thompson Acquired: Signed to a training camp contra	21 act on April 25,	F 2014.	6-1	11/18/1987	Oklahoma 10

Erica Wheeler Acquired: In a trade with the Connecticut S Departed: Waived during the 2015 season.	3 un on April 16,	G 2015.	5-7	05/02/1991	Rutgers '13
Courtney Williams Acquired: Acquired from Connecticut in a tl	10 nree-team tra	G de that sent Je	5–8 sssica Breland and Nia	05/11/1994 a Coffey to Phoenix.	South Florida '16
Elizabeth Williams Acquired: Atlanta traded 4th pick to acquire	51/1 e rights to Will	C iams in 2016.	6-3	6/23/1993	Duke '15
Le'Coe Willingham Acquired: Signed by the Dream on March 1, Departed: Waived by the Dream on April 10		F	6-0	02/10/1981	Auburn '04
Tamera Young Acquired: Drafted with the eighth overall pi Departed: Traded to the Chicago Sky on Au		G 3 WNBA draft.	6-2	10/30/86	James Madison '08

February 10, 2020: Acquired C Kalani Brown from Los Angeles in exchange for Brittney Sykes and Marie Gulich.

February 13, 2020: Signed F Glory Johnson.

February 16, 2020: Signed F Shekinna Stricklen to a multi-year contract.

February 18, 2020: Claimed G Alexis Jones off waivers from Los Angeles

February 19, 2020: Acquired G Courtney Williams from Connecticut and a 2020 second round pick from Phoenix, sent Jessica Breland and Nia Coffey to Phoenix.

February 24, 2020: Signed G Blake Dietrick to a training camp contract.

February 26, 2020: Signed G Elina Babkina to a training camp contract.

May 26: Signed G Chennedy Carter and F Brittany Brewer.

2019 TRANSACTIONS

February 2, 2019: Re-signed Blake Dietrick to a training camp contract.

February 6, 2019: Signed Haley Peters to a training camp contract.

February 11, 2019: Signed Lynetta Kizer to a training camp contract.

April 11, 2019: Aquired Nia Coffey from Las Vegas in exchange for a 2020 second round pick.

April 17, 2019: Signed Meme Jackson to a training camp contract.

May 15, 2019: Waived Meme Jackson.

May 16, 2019: Traded Imani McGee-Stafford to Dallas for 2020 third round pick.

May 21, 2019: Waived Lynetta Kizer.

May 23, 2019: Waived Blake Dietrick.

June 16, 2019: Temporarily suspended Alex Bentley (Eurobasket)

June 19, 2019: Signed Natisha Hiedeman.

June 30, 2019: Waived Natisha Hiedeman.

July 17, 2019: Waived Haley Peters.

July 18, 2019: Signed Alaina Coates.

2018 TRANSACTIONS

January 16, 2018: Bria Holmes announces pregnancy and plans to miss 2018 season due to pregnancy.

February 1, 2018: Sign G Renee Montgomery.

February 5, 2018: Sign F Jessica Breland.

February 6, 2018: Sign Maggie Lucas to training camp contract.

February 8, 2018: Signed F Angel McCoughtry to a multi-year contract.

February 13, 2018: Sign Adaora Elonu to training camp contract.

February 14, 2018: Re-signed Damiris Dantas.

March 9, 2018: Sign Blake Dietrick to training camp contract.

April 3, 2018: Elizabeth Williams signs multi-year contract extension.

April 13, 2018: Signed Alexa Hart and Julien Rosemarie.

June 30, 2018: Waived Maggie Lucas.

July 4, 2018: Signed Alexis Prince to 7-day contract.

July 9, 2018: Traded Layshia Clarendon and 2019 second-round pick to Connecticut for Alex Bentley.

August 9, 2018: Signed Tiffany Hayes to multi-year extension.

August 10, 2018: Signed Adaora Elonu to 7-day contract.



February 1, 2017: Re-signed G Layshia Clarendon to a multi-year contract. February 2, 2017: Signed G Brianna Kiesel to a multi-year contract.

March 20, 2017: Signed G Darxia Morris to a training camp contract.

June 25, 2017: Waived C Rachel Hollivay and G Brianna Kiesel.

June 8, 2017: Traded 2018 second-round draft pick to Connecticut for F Jordan Hopper.

July 17, 2017: Signed G Chelsea Hopkins to a seven-day contract.

October 31, 2017: Named Nicki Collen head coach.

2016 TRANSACTIONS

May 12, 2016: Released F DeLisha Milton-Jones, G Roneeka Hodges, G Courtney Walker and G Jordan Jones. Announced F Damiris Dantas will be suspended for the entire season while playing with the Brazilian national team heading into the Rio Olympics.

April 22, 2016: Signed G Tina Roy. Agreed to terms with G Bria Holmes and C Rachel Hollivay.

March 3, 2016: Re-signed Amanda Thompson. Signed F DeLisha Milton-Jones, F Kara Braxton and G Meighan Simmons to training camp contracts.

March 2, 2016: Re-signed F Cierra Burdick and G Ariel Massengale.

February 4, 2016: Signed G Carla Cortiio.

February 3, 2016: Re-signed G Tiffany Haves to a mult-year contract, Acquired F/C Elizabeth Williams from the Connecticut Sun for the rights to the No. 4 pick in the 2016 WNBA draft.

2015 TRANSACTIONS

September 11, 2015: Signed Carla Cotijo to a contract for rest of season.

August 21, 2015: Signed DeLisha Milton-Jones to a contract for rest of season.

August 15, 2015: Signed DeLisha Milton-Jones to a 3rd 7-day contract. August 6, 2015: Signed DeLisha Milton-Jones to a 2nd 7-day contract.

July 30, 2015: Signed DeLisha Milton-Jones to 7-day contract.

July 27, 2015: Traded Erika de Souza to Chicago for the rights to Minnesota's 2016 1st round draft pick, Reshanda Gray and Damiris Dantas. Waived Erika Wheeler.

July 5, 2015: Traded Samantha Logic to San Antonio for the rights to the Silver Stars' 2016 2nd round draft pick. July 3, 2015: Waived Nadia Colhado.

June 17, 2015: Signed Cierra Burdick and Sydney Carter.

June 14, 2015: Temporarily suspended Tiffany Hayes and Aneika Henry.

June 1, 2015: Waived Martha Alwal and Seguoia Holmes.

May 29, 2015: Waived Ify Ibekwe.

May 25, 2015: Signed Erica Wheeler and waived Chucky Jeffery, Monique Oliver and Lauren Okafor.

May 21, 2015: Re-signed DeLisha Milton-Jones.

May 6, 2015: Re-signed Matee Ajavon and signed Martha Alwal.

April 23, 2015: Re-signed Aneika Henry and signed Chucky Jeffery and Monique Oliver to training camp contracts. April 16, 2015: Traded Jasmine Thomas to the Connecticut Sun for the rights to the Sun's Second-Round pick in the 2015 WNBA Draft (No. 19 overall), Brittany Hrynko.

April 16, 2015: Selected the following players in the WNBA Draft: Samantha Logic (First Round, No. 10 overall), Ariel Massengale (Third Round, No. 29 overall) and Lauren Okafor (Third Round, No. 34 overall).

March 20, 2015: Re-signed Jasmine Thomas.

February 24, 2015: Re-signed Nadia Colhado, signed Roneeka Hodges and signed Ify Ibekwe and Sequoia Holmes to training camp contracts.

February 23, 2015: Re-signed Erika de Souza.



July 9, 2014: Traded Swin Cash to the New York Liberty for Delisha Milton-Jones.

June 2, 2014: Removed Céline Dumerc from the suspended list.

May 31, 2014: Waived Inga Orekhova.

May 15, 2014: Temporarily suspended Céline Dumerc.

May 12, 2014: Waived Cassie Harberts, Jhasmin Player and Samantha Prahalis.

May 4, 2014: Traded Courtney Clements and Atlanta's second-round pick in the 2015 WNBA Draft to the Chicago Sky for Swin Cash and Chicago's third-round pick in the 2015 WNBA Draft.

May 4, 2014: Waived Rebekah Gardner and Khaalidah Miller.

April 29, 2014: Waived Ashley Corral, Jacki Gemelos and Danielle Wilson.

April 25, 2014: Signed Ashley Corral, Rebekah Gardner, Khaalidah Miller, Amanda Thompson and Danielle Wilson to training camp contracts.

April 14, 2014: Selected the following players in the WNBA Draft: Shoni Schimmel (First Round, No. 8 overall), Inga Orekhova (Second Round, No. 18 overall) and Cassie Harberts (Second Round, No. 20 overall)

April 10, 2014: Waived Le'Coe Willingham.

April 4, 2014: Signed Courtney Clements, Nadia Gomes Colhado, Jhasmin Player, Jacki Gemelos and Samantha Prahalis to training camp contracts.

April 3, 2014: Signed Céline Dumerc.

March 31, 2014: Re-signed Erika de Souza.

March 12, 2014: Traded Alex Bentley and the No. 32 pick in the 2014 WNBA Draft to the Washington Mystics for guard Matee Ajavon and the No. 18 pick in the 2014 WNBA Draft.

2013 TRANSACTIONS

September 3, 2013: Terminated the contract of Anne Marie Armstrong.

August 28, 2013: Signed Anne Marie Armstrong to a seven-day contract.

July 5, 2013: Removed Sancho Lyttle from the Suspended List.

July 5, 2013: Waived Anne Marie Armstrong,

June 18, 2013: Signed Ruth Riley.

June 17, 2013: Temporarily suspended Sancho Lyttle.

May 22, 2013: Waived Cathrine Kraayeveld and Sydney Carter, and suspended Yelena Leuchanka.

May 13, 2013: Waived Ketia Swanier and Blanche Alverson.

May 1, 2013: Signed Courtney Clements to a training camp contract.

April 25, 2013: Signed Blanche Alverson to a training camp contract.

April 15, 2013: Selected the following players in the WNBA Draft: Alex Bentley (Second Round, No. 13 overall) and Anne Marie Armstrong (Third Round, No. 31 overall)

March 18, 2013: Signed Sydney Carter to a training camp contract.

February 19, 2013: Traded the No. 7 and 19 picks in the 2013 WNBA Draft to the Washington Mystics for guard Jasmine Thomas and the No. 13 pick in the 2013 WNBA Draft.

February 14, 2013: Re-signed Aneika Henry and signed Le'Coe Willingham.

February 7, 2013: Re-signed Angel McCoughtry.

2012 TRANSACTIONS

August 13, 2012: Terminated the seven-day contract of Jessica Moore.

July 5, 2012: Signed Jessica Moore.

July 2, 2012: Waived Jessica Moore.

June 4, 2012: Signed Jessica Moore.

June 3, 2012: Waived Courtney Paris.



63

May 16, 2012: Waived Coco Miller.

May 8, 2012; Waived Romina Ciappina, Brittany Johnson, Chelsea Regins and Aishah Sutherland.

April 26, 2012: Signed Brittany Johnson, Chelsea Regins and Aishah Sutherland to training camp contracts.

April 16, 2012: Selected the following players in the WNBA Draft: Tiffany Hayes (Second Round, No. 14 overall) and Isabelle Yacoubou (Third Round, No. 32 overall, pick later voided)

April 9, 2012: Signed Romina Ciappina to a training camp contract.

March 8, 2012: Re-signed Erika de Souza and Armintie Price

March 1, 2012: Signed Ketia Swanier.

February 15, 2012: Re-signed Coco Miller and Courtney Paris.

February 14, 2012: Signed Laurie Koehn to a training camp contract.

February 13, 2012: Signed Aneika Henry to a training camp contract.

February 9, 2012: Re-signed Yelena Leuchanka.

February 8, 2012: Signed Cathrine Kraaveveld.

2011 TRANSACTIONS

July 2, 2011: Waived Kelly Mazzante.

June 18, 2011: Signed Courtney Paris.

June 6, 2011: Waived Brittainey Raven and signed Kelly Mazzante.

June 1, 2011: Waived Felicia Chester.

May 31, 2011: Waived Shannon McCallum.

May 21, 2011: Waived Kelsey Bolte and Ashley Paris.

April 28, 2011: Signed Shannon McCallum to training camp contract.

April 26, 2011: Signed guard Kelsey Bolte to a training camp contract.

April 11, 2011: [WNBA Draft Day] Traded Ta'Shia Phillips [No. 8 pick], Kelly Miller, and a 2012 first round draft pick

for Lindsey Harding and 2012 second round draft pick.

Traded Rachel Jarry (No. 18 pick) and a 2012 2nd round draft pick for Felicia Chester (No. 14 pick).

April 1, 2011: Re-signed Alison Bales.

March 25, 2011: Signed Ashley Paris to training camp contract.

March 23, 2011: Signed Sandora Irvin.

2010 TRANSACTIONS

May 19, 2010: Waived forward Chamique Holdsclaw, Signed center Yelena Leuchanka.

May 14, 2010: Waived forward Chanel Mokango and Demetress Adams.

May 13 2010: Waived Shawn Goff.

May 10, 2010: Waived guard Erica White and forward Brigitte Ardossi.

May 5, 2010: Waived guard Brittany Miller.

May 2, 2010: Waived Tatum Brown and Chandi Jones.

April 28, 2010: Signed Brittany Miller and Chandi Jones to training camp contracts.

April 26, 2010: Released forward Jennifer Lacv.

April 8, 2010: Selected the following players in the WNBA Draft: Chanel Mokango (First Round, No. 9 overall), Brigitte Ardossi (Second Round, No. 21 overall) and Brittainey Raven (Third Round, No. 33 overall).

March 22, 2010: Waived guard Ivory Latta.

March 17, 2010: Signed free agent Kelly Miller and re-signed guard Coco Miller.

March 16, 2010: Re-signed forward Erika de Souza.

March 11, 2010: Traded Michelle Snow to the San Antonio Silver Stars for Dalma Ivanvi and the right to swap second round picks in the 2011 WNBA Draft.

March 10, 2010: Signed Demetress Adams to a training camp contract.

February 25, 2010: Signed guards Ivory Latta and Erica White to training camp contracts.

February 4, 2010: Signed center Yelena Leuchanka.



August 12, 2009: Traded guard Tamera Young to the Chicago Sky in exchange for guard Armintie Price.

July 3, 2009: Signed guard Ivory Latta and waived guard Nikki Teasley.

June 3, 2009: Waived guard Ivory Latta.

May 31, 2009: Waived center Chantelle Anderson.

May 29, 2009: Waived forward Marlies Gipson.

May 15, 2009: Signed free agent guard Coco Miller.

May 12, 2009: Signed forward Marlies Gipson to a training camp contract.

May 11, 2009: Waived forward Jessica Morrow.

April 28, 2009: Waived guard Ashley Shields.

April 20, 2009: Signed forward Chamique Holdsclaw.

April 15, 2009: Waived guard Kristin Haynie.

April 9, 2009: Selected the following players in the WNBA Draft: Angel McCoughtry (First Round, No. 1 overall),

Shalee Lehning (Second Round, No. 25 overall) and Jessica Morrow (Third Round, No. 27 overall)

Traded the No. 18 pick in the 2009 WNBA Draft to the Detroit Shock for guard Ashley Shields.

April 8, 2009: Waived center Katie Feenstra.

February 18, 2009: Signed free agent center Michelle Snow.

February 17, 2009: Re-signed forward Jennifer Lacy.

February 11, 2009: Signed Chantelle Anderson to a training camp contract.

February 3, 2009: Withdrew core qualifying offer and waived Betty Lennox.

January 21, 2009: Traded Alison Bales to the Phoenix Mercury for their second-round pick in the 2009 draft.

January 14, 2009: The Atlanta Dream waived Chioma Nnamaka and Ann Strother.

January 12, 2009: Re-signed free agent Nikki Teasley.

2008 TRANSACTIONS

December 17, 2008: Traded the 13th pick in the 2009 draft to the Los Angeles Sparks in exchange for the exclusive negotiating rights to Chamique Holdsclaw.

December 8, 2008: Acquired forward Sancho Lyttle in the Houston Comets Dispersal Draft.

September 12, 2008: Signed guard/forward Iziane Castro Marques to a three-year extension.

August 15, 2008; Signed free agent point guard Nikki Teasley.

July 8, 2008: Waived center Stacey Lovelace.

July 4, 2008: Traded forward Kristen Mann to the Indiana Fever in exchange for Alison Bales.

June 23, 2008: Signed free agent forward Kasha Terry.

June 22, 2008: Traded Camille Little to the Seattle Storm in exchange for a second-round pick in the 2009 draft.

May 28, 2008: Waived center Chantelle Anderson.

May 16, 2008: Waived forward Carla Thomas and changed the status of center Yelena Leuchanka and center Chantelle Anderson to suspended.

May 14, 2008: Waived forward Danielle Hood, guard Jill Ingram and guard Jessica Dickson.

May 5, 2008: Waived guard Tasha Butts.

May 4, 2008: Waived forward Dalila Eshe and guard Brittany Jackson.

April 9, 2008: Selected the following players in the WNBA Draft: Tamera Young (First Round, No. 8 overall), Morenike Atunrase (Second Round, No. 24 overall), Danielle Hood (Third Round, No. 32 overall) Signed and traded forward Ann Wauters, the draft rights to Morenike Atunrase and the 2009 second-round draft pick to the San Antonio Silver Stars in exchange for Camille Little, the draft rights to Chioma Nnamaka and San Antonio's 2009 first-round draft pick.



March 27, 2008: Signed free agent forward Stacey Lovelace. March 24, 2008: Signed guard Brittany Jackson to a training camp contract.

February 25, 2008: Signed guard Tasha Butts to a training camp contract.

February 6, 2008: Selected the following players in the 2008 Expansion Draft: Carla Thomas (Chicago Sky), Erika De Souza (Connecticut Sun), Katie Feenstra (Detroit Shock), Roneeka Hodges (Houston Comets), Ann Strother (Indiana Fever), LaToya Thomas (Los Angeles Sparks), Kristen Mann (Minnesota Lynx), Ann Wauters (New York Liberty), Jennifer Lacy (Phoenix Mercury), Kristin Haynie (Sacramento Monarchs), Chantelle Anderson (San Antonio Silver Stars), Betty Lennox (Seattle Storm), Yelena Leuchanka (Washington Mystics).

Traded forward LaToya Thomas and the 18th pick in the 2008 WNBA Draft to the Detroit Shock for guard Ivory Latta. Traded the fourth pick in the 2008 WNBA Draft and Roneeka Hodges to Seattle for Iziane Castro Marques and the eighth pick in the draft. Acquired the 24th overall pick from Indiana in exchange for agreeing not to select specific unprotected Fever players.

BLK

29

2019

2019 REGULAR SEASON STATISTICS (23-11)

-FIELD GOALS3-POINT FGFREE THROWSREBOUNDS
PLAYER G GS MIN FG FGA PCT FG FGA PCT FTFTA PCT OFF DEF TOT AST PF STL TO
PTS AVG
Hayes 29 29 817 147 374 .393 36 117 .308 97 127 .764 21 66 87 82 71 0
70 8 427 14.7
Sykes 34 27 880 128 351 .365 28 108 .259 64 91 .703 25 126 151 85 59 0 20 68 16 348 10.2
Montgomery 34 34 949 107 289 .370 68 210 .324 42 51 .824 9 65 74 90 51 0 31 64 6 324 9.5
Williams 32 32 909 107 235 .455 0 0 82 112 .732 99 109 208 37 71 1 24 41 53 296 9.3
Bentley 29 4 634 99 323 .307 32 136 .235 30 35 .857 10 44 54 86 56 1 21 44 9 260 9.0
Breland 33 33 767 104 275 .378 9 38 .237 29 33 .879 42 198 240 55 65 0 42 38 35 246 7.5
Billings 29 2 553 56 144 .389 1 1 1.000 47 60 .783 61 140 201 16 66 0 17 45 12 160 5.5
Coffey 28 6 389 47 139 .338 22 58 .379 23 42 .548 23 55 78 12 52 1 14 21 13 139 5.0
Gulich 31 1 349 39 108 .361 8 25 .320 16 22 .727 35 50 85 19 62 1 5 32 24 102 3.3
Cazorla 31 1 477 29 93 .312 13 55 .236 21 24 .875 2 19 21 49 22 0 18 29 1 92 3.0
Coates (TOT) 23 0 167 24 45 .533 0 0 12 21 .571 21 39 60 2 37 1 5 9 11 60 2.6
Coates (ATL) 9 0 75 9 14 .643 0 0 7 13 .538 8 19 27 1 20 1 2 4 6 25 2.8
Peters 4 0 26 0 7 .000 0 0 2 21.000 1 1 2 1 3 0 1 4 1 2 0.5
McCoughtry 1 1 0 0 0 0 0 0 0 0 0 0 0 0
DREAM 34 - 6825 872 2352 .371 217 748 .290 460 612 .752 336 892 1228 533 598 5 224 491 184 2421 71.2

OPPONENTS 34 - 6825 996 2394 .416 223 685 .326 466 612 .761 371 973 1344 652 633 2 266 462 170 2681 78.9

2019 GAME BY GAME RESULTS (17-17)

Date MAY 24	Opponent DALLAS	Team/Opp W 76- 72	Home 1-0	Road 0-0	Total 1-0	High Scoring BRELAND-17	High Rebounds WILLIAMS-6	High Assists SYKES-4	Opponent Scoring GRAY-14	Atten. 3,070
MAY 31	SEATTLE	L 66- 82	1-1	0-0	1-1	SYKES-12	BRELAND-6 COFFEY-8 BILLINGS-8 BRELAND-8	BENTLEY-4	N. HOWARD-19	2,119
JUN 1	@WASHINGTON	L 75- 96	1-1	0-1	1-2	BENTLEY-11 HAYES-11	BRELAND-7	BENTLEY-4	ATKINS-21	4,200
JUN 6	LAS VEGAS	L 69- 92	1-2	0-1	1-3	SYKES-15 HAMBY-15	BRELAND-9	MONTGOMERY-5	CAMBAGE-15	2,630
JUN 9	CONNECTICUT	L 59- 65	1-3	0-1	1-4	SYKES-14 HAYES-14	BILLINGS-10	HAYES-3 MONTGOMERY-3	J. JONES-17	3,082
JUN 15	@DALLAS	L 61- 71	1-3	0-2	1-5	WILLIAMS-16	WILLIAMS-8	HAYES-3	OGUNBOWALE-17	5,220
JUN 19	INDIANA	W 88- 78	2-3	0-2	2-5	HAYES-28	BILLINGS-8	MONTGOMERY-9	DUPREE-19	6,474
JUN 21	@CONNECTICUT	L 76- 86	2-3	0-3	2-6	SYKES-18	BRELAND-8	HAYES-6	STRICKLEN-24	6,608
JUN 23	WASHINGTON	L 73- 89	2-4	0-3	2-7	HAYES-18	BILLINGS-14	CAZORLA-6	DELLE DONNE-21	4,136
JUN 30	NEW YORK	L 58- 74	2-5	0-3	2-8	SYKES-18	WILLIAMS-8	SYKES-4 HAYES-4	CHARLES-24	4,359
JUL 2	@MINNESOTA	L 68- 85	2-5	0-4	2-9	WILLIAMS-14	BRELAND-5	BENTLEY-5	TALBOT-24	8,208
JUL 5	@SEATTLE	W 77- 66	2-5	1-4	3-9	HAYES-21	WILLIAMS-9	BENTLEY-5 SYKES-5	N. HOWARD-20	8,111
JUL 7	@PHOENIX	L 63- 65	2-5	1-5	3-10	SYKES-29	SYKES-10	BENTLEY-3 SYKES-3 WILLIAMS-3	GRINER-31	9,850
JUL 10	CONNECTICUT	W 78- 75	3-5	1-5	4-10	HAYES-18	BRELAND-13	SYKES-4 MONTGOMERY-4	WILLIAMS-13	3,866
JUL 12	MINNESOTA	W 60-53	4-5	1-5	5-10	WILLIAMS-17	BRELAND-9	HAYES-4	ROBINSON-14	4,001
JUL 14	LOS ANGELES	L 71- 76(OT)	4-6	1-5	5-11	HAYES-24	BILLINGS-16	HAYES-4	WILLIAMS-23	5,083
JUL 17	@CHICAGO	L 76- 77	4-6	1-6	5-12	MONTGOMERY-23	BRELAND-11	SYKES-6 MONTGOMERY-6	DESHIELDS-22	10,143
JUL 19	@CONNECTICUT	L 69- 98	4-6	1-7	5-13	SYKES-26	COFFEY-7	SYKES-4	HOLMES-17	6,733
JUL 21	@WASHINGTON	L 65- 93	4-6	1-8	5-14	WILLIAMS-14	GULICH-8	CAZORLA-4	DELLE DONNE-28	4,200
JUL 23	LOS ANGELES	L 66- 78	4-7	1-8	5-15	BILLINGS-16	WILLIAMS-8 BILLINGS-8	BENTLEY-5	N. OGWUMIKE-24	7,047
JUL 31	@INDIANA	L 59- 61	4-7	1-9	5-16	WILLIAMS-17	BILLINGS-12	HAYES-4 BRELAND-4	WHEELER-15	5,702
AUG 3	CHICAGO	L 75- 87	4-8	1-9	5-17	BENTLEY-21	BRELAND-7	HAYES-4	DOLSON-16	5,427
AUG 6	MINNESOTA	L 69- 85	4-9	1-9	5-18	MONTGOMERY-19	SYKES-8	BENTLEY-3 HAYES-3	COLLIER-22	3,395
AUG 10	@INDIANA	L 82- 87	4-9	1-10	5-19	HAYES-34	SYKES-9	SYKES-5	WHEELER-19	7,923
AUG 13	@LAS VEGAS	L 90- 94	4-9	1-11	5-20	BRELAND-18	GULICH-12	BENTLEY-7	HAMBY-23	3,532
AUG 16	@PHOENIX	L 68- 77	4-9	1-12		MONTGOMERY-17	WILLIAMS-11	WILLIAMS-4	BONNER-27	8,480
AUG 20	CHICAGO	L 83- 87	4-10	1-12	5-22	HAYES-27	BILLINGS-9	BENTLEY-5	DESHIELDS-17	4,662
AUG 23	@NEW YORK	W 90- 87	4-10	2-12	6-22	HAYES-19	BRELAND-12	SYKES-6	HARTLEY-17	1,831
AUG 25	@DALLAS	W 77- 73	4-10	3-12	7-22	HAYES-23	BRELAND-12	BENTLEY-4	OGUNBOWALE-29	4,715
AUG 29	PHOENIX	L 58- 65	4-11	3-12	7-23	MONTGOMERY-20	BRELAND-11	WILLIAMS-3 SYKES-3 GULICH-3	GRINER-21	3,727
SEP 1	@SEATTLE	L 75- 92 BILLINGS-	4-11 15	3-13	7-24	MONTGOMERY-15	WILLIAMS-6	BENTLEY-5	CANADA-21	9,000
SEP 3	@LOS ANGELES		4-11	3-14	7-25	BENTLEY-15	BILLINGS-10	MONTGOMERY-4	PARKER-21	9,889
SEP 5	LAS VEGAS	W 78- 74	5-11	3-14	8-25	WILLIAMS-20	BILLINGS-14	BENTLEY-8	WILSON-19	4,023
SEP 8	NEW YORK	L 63- 71	5-12	3-14	8-26	BENTLEY-17	BRELAND-12	BRELAND-4	CHARLES-14	5,495

85 2.9

2018

2018 REGULAR SEASON STATISTICS (23-11)

-				-FIE	LD GC	ALS-	3-1	POINT	FG	FRE	E THR	OWS	RE	BOUN	NDS							
PLAYER	G	GS	MIN	FG	FGA	PCT	FG	FGA	PCT	FT	FTA	PCT	OFF	DEF	TOT	AST	PF	STL	ТО	BLK	PTS	AVG
Tiffany Hayes	31	29	897	177	401	44.1	42	131	32.1	138	169	81.7	28	84	112	83	65	36	50	7	534	17.2
Angel McCoughtry	29	28	799	170	405	42.0	21	76	27.6	117	140	83.6	46	128	174	86	74	38	75	16	478	16.5
Renee Montgomery	34	34	935	107	275	38.9	78	210	37.1	59	67	88.1	4	54	58	125	57	45	54	2	351	10.3
Elizabeth Williams	33	32	885	121	221	54.8	0	0	0.0	58	103	56.3	71	119	190	46	88	26	41	59	300	9.1
Jessica Breland	34	34	899	124	290	42.8	0	0	0.0	33	44	75.0	58	211	269	68	86	39	58	65	281	8.3
Brittney Sykes	29	7	600	97	236	41.1	22	82	26.6	65	98	66.3	18	84	102	68	52	10	31	18	281	9.7
Alex Bentley (ATL)	16	0	332	56	149	37.6	18	58	31.0	9	17	52.9	0	24	24	54	32	15	27	1	139	8.7
Alex Bentley (TOT)	35	0	744	128	331	38.7	39	127	30.7	34	47	72.3	10	41	51	115	76	40	58	3	329	9.4
Monique Billings	32	0	353	41	93	44.1	0	0	0.0	24	32	75.0	37	51	88	12	37	14	14	1	106	3.3
Damiris Dantas	19	0	255	42	97	43.3	5	21	23.8	13	18	72.2	17	28	45	16	32	8	10	0	102	5.4
Imani McGee-Stafford	1 29	2	305	39	86	45.3	0	0	0.0	7	15	46.7	39	60	99	18	44	13	23	11	85	2.9
Blake Dietrick	26	0	186	12	35	34.3	9	23	39.1	4	6	66.7	2	12	14	11	21	7	12	0	37	1.4
Alexis Prince	2	0	6	3	5	60.0	1	1	100	0	0	0.0	1	1	2	0	1	0	0	0	7	3.5
Adaora Elonu	1	0	1	0	0	0.0	0	0	0.0	0	0	0.0	0	0	0	0	0	0	0	0	0	0.0
DREAM	34	-	1360	1016	2383	42.6	199	626	31.8	551	739	74.6	332	885	1217	618	620	259	456	180	2782	81.8
OPPONENTS	34	-	1360	1004	2375	42.3	213	664	32.1	483	620	77.9	332	908	1240	655	669	232	511	138	2704	79.5

2018 PLAYOFFS STATISTICS (23-11)

				–																
PLAYER	G	GS N	1IN	FG	FGA	PCT	FG FG	A PCT	FT	FTA	PCT	OFF DEF	TOT	AST	PF	STL	TO	BLK	PTS	AVG
Tiffany Hayes																				
Renee Montgomery																				
Elizabeth Williams																				
Jessica Breland																				
Brittney Sykes																				
Alex Bentley																				
Monique Billings																				
Damiris Dantas																				

Imani McGee-Stafford 29 2 305 39 86 45.3 0 0 0.0 7 15 46.7 39 60 99 18 44 13 23 11

-FIELD GOALS- -- 3-POINT FG-- FREE THROWS -- REBOUNDS--

Date	Opponent	Team/Opp	Home	Road	Total	High Scoring	High Rebounds	High Assists	Opponent Scoring	Atten.
MAY 20	@DALLAS	L 78-101	0-0	0-1	0-1	MONTGOMERY-14 SYKES-14 HAYES-14	SYKES-7	MONTGOMERY-4	DIGGINS-SMITH-25	
MAY 23	@CHICAGO	W 81- 63	0-0	1-1	1-1	HAYES-22	BRELAND-10	WILLIAMS-6	QUIGLEY-13	6,147
MAY 26	DALLAS	L 70- 78	0-1	1-1	1-2	MCCOUGHTRY-19	BRELAND-10	HAYES-4	DIGGINS-SMITH-24	4,749
MAY 29	MINNESOTA	W 76- 74	1-1	1-1	2-2	HAYES-20	WILLIAMS-7 BRELAND-7	MONTGOMERY-5 SYKES-5	MOORE-18	3,785
JUN 3	PHOENIX	L 71- 78	1-2	1-1	2-3	MCCOUGHTRY-21	MCCOUGHTRY-10 BRELAND-10	CLARENDON-3	BONNER-20 TAURASI-20	3,796
JUN 5	CONNECTICUT	W 82-77	2-2	1-1	3-3	HAYES-22	BRELAND-9	MCCOUGHTRY-4 HAYES-4	A. THOMAS-19	2,830
JUN 8	@LAS VEGAS	W 87-83	2-2	2-1	4-3	HAYES-24	MCCOUGHTRY-9 BRELAND-9	MCCOUGHTRY-6	WILSON-20	5,913
JUN 10	@SEATTLE	W 67- 64	2-2	3-1	5-3	HAYES-23	BRELAND-13	MCCOUGHTRY-3	HOWARD-15	6,345
JUN 12	@LOS ANGELES	L 64- 72	2-2	3-2	5-4	HAYES-16	BRELAND-6	HAYES-3	PARKER-18	9,215
JUN 14	INDIANA	W 72-67	3-2	3-2	6-4	HAYES-23	BRELAND-13	MCCOUGHTRY-4	DUPREE-17	6,561
JUN 16	@INDIANA	L 64- 96	3-2	3-3	6-5	MCCOUGHTRY-19	MCCOUGHTRY-8	CLARENDON-4	VIVIANS-21	6,234
JUN 19	@NEW YORK	L 72- 79	3-2	3-4	6-6	MCCOUGHTRY-39	MCCOUGHTRY-14	MCCOUGHTRY-4	CHARLES-29	1,627
JUN 22	CONNECTICUT	W 75-70	4-2	3-4	7-6	MCCOUGHTRY-25	WILLIAMS-10	SYKES-4	BENTLEY-18	4,047
JUN 27	@CHICAGO	L 80- 93	4-2	3-5	7-7	MONTGOMERY-19	BRELAND-7	MONTGOMERY-5	DESHIELDS-23	8,521
JUN 29	@MINNESOTA	L 74- 85	4-2	3-6	7-8	MCGEE-STAFFORD-15	BRELAND-10	MONTGOMERY-6	MOORE-24	9,209
JUL 1	@INDIANA	W 87-83	4-2	4-6	8-8	SYKES-20	BILLINGS-6 HAYES-6	SYKES-7	VIVIANS-27	5,277
JUL 6	SEATTLE	L 86- 95	4-3	4-6	8-9	MCCOUGHTRY-26	SYKES-6	DANTAS-5	STEWART-29	3,935
JUL 8	PHOENIX	W 76-70	5-3	4-6	9-9	HAYES-18	BRELAND-12	MCCOUGHTRY-4	TAURASI-19	3,952
JUL 11	@WASHINGTON	W106-89	5-3	5-6	10-9	MCCOUGHTRY-24	BRELAND-10	BRELAND-7	CLOUD-17	11,354
JUL 13	INDIANA	W 98-74	6-3	5-6	11-9	HAYES-16	BRELAND-8	MCCOUGHTRY-7	T. MITCHELL-17	3,807
JUL 15	WASHINGTON	W 80- 77	7-3	5-6	12-9	SYKES-17	BRELAND-10	BENTLEY-4	DELLE DONNE-23	3,880
JUL 17	@CONNECTICUT	W 86-83	7-3	6-6	13-9	MCCOUGHTRY-24	BRELAND-11	MCCOUGHTRY-5	J. JONES-19	5,555
JUL 19	NEW YORK	W 82- 68	8-3	6-6	14-9	MONTGOMERY-24	MCGEE-STAFFORD-12 BRELAND-12	MCCOUGHTRY-6	CHARLES-11	3,074
JUL 22	SEATTLE	W 87- 74	9-3	6-6	15-9	WILLIAMS-17	WILLIAMS-8 BRELAND-8	HAYES-5	STEWART-31	4,916
JUL 24	@LOS ANGELES	W 81-71	9-3	7-6	16-9	MCCOUGHTRY-19	MCCOUGHTRY-7	MONTGOMERY-6	GRAY-18	9,324
JUL 31	WASHINGTON	L 71-86	9-4	7-6	16-10	HAYES-18	WILLIAMS-9	SYKES-5	DELLE DONNE-28	3,648
AUG 3	CHICAGO	W 89-74	10-4	7-6	17-10	MCCOUGHTRY-21	BRELAND-9	BENTLEY-7	VANDERSLOOT-24	5,120
AUG 5	@MINNESOTA	W 86-66	10-4	8-6	18-10	HAYES-28	MCCOUGHTRY-8 MCGEE-STAFFORD	SYKES-6 -8	FOWLES-17	9,333
AUG 7	LAS VEGAS	W109-100	11-4	8-6	19-10	BENTLEY-22 WILLIAMS-22	BRELAND-11	BENTLEY-8	PLUM-20	4,033
AUG 9	LOS ANGELES	W 79-73	12-4	8-6	20-10	BRELAND-19	BRELAND-9	BENTLEY-8	PARKER-20	4,235
AUG 11	DALLAS	W 92-82	13-4	8-6	21-10	MONTGOMERY-24	WILLIAMS-9	MONTGOMERY-5 SYKES-5 HAYES-5	DIGGINS-SMITH-26	4,937
AUG 12	@NEW YORK	W 86- 77	13-4	9-6	22-10	MONTGOMERY-30	SYKES-7 HAYES-7	SYKES-4	CHARLES-26	2,362
AUG 17	@PHOENIX	L 95-104	13-4	9-7	22-11	BENTLEY-24	WILLIAMS-8	BENTLEY-6	GRINER-33	11,177
AUG 19	@LAS VEGAS	W 93- 78	13-4	10-7	23-11	WILLIAMS-20	WILLIAMS-7	MONTGOMERY-9	WILSON-21	5,737
PLAYO	FFS									
	WASHINGTON	L 84- 87	0-1	0-0	0-1	BENTLEY-19	WILLIAMS-14	TIED WITH-2	DELLE DONNE-32	5,086
	WASHINGTON	W 78- 75	1-1	0-0	1-1	BENTLEY-22	BRELAND-14	HAYES-6	DELLE DONNE-27	3,813
	@WASHINGTON		1-1	1-0	2-1	HAYES-23	HAYES-11	TIED WITH-3	POWERS-18 BRELAND-11	3,867
SEP 2	@WASHINGTON	L 76- 97	1-1	1-1	2-2	TIED WITH-12	BRELAND-8	MONTGOMERY-10	TOLIVER-22	3,722
SEP 4	WASHINGTON	L 81- 86	1-2	1-1	2-3	BENTLEY-16	BRELAND-12	HAYES-4	ATKINS-20	4,435

2017

2017 REGULAR SEASON STATISTICS (12-22)

-				-FIFI	LD GC	ΔΙ S-	3-F	ГИІО	FG	FRE	F THE	ROWS	RF	BOUI	NDS						-	
PLAYER	G	GS	MIN	FG		PCT			PCT		FTA		OFF		TOT	AST	PF	STL	TO	BI K	PTS	ΑV
Hayes	33	33	989	166	381	.436	48	129	.372	158	185	.854	31	96	127	80	102	41	62	8	538	16.
Sykes	34	23	863	170	417	.408	37	110	.336	94	129	.729	28	113	141	65	86	19	58	18	471	13.
Clarendon	34	33	1014	137	362	.378	11	61	.180	80	91	.879	30	98	128	226	97	32	90	2	365	10.
Williams	34	34	1069	150	308	.487	0	1	.000	54	82	.659	107	139	246	46	81	36	46	67	354	10.4
Young (TOT)	35	22	863	109	307	.355	25	73	.342	48	71	.676	23	94	117	67	70	36	61	15	291	8.3
Young (ATL)	11	1	167	18	58	.310	3	9	.333	8	13	.615	5	20	25	8	15	3	8	5	47	4.3
Holmes	32	13	711	91	241	.378	10	53	.189	57	89	.640	32	60	92	56	45	23	35	7	249	7.8
Dantas	34	2	614	102	260	.392	26	98	.265	33	43	.767	33	88	121	23	79	17	28	19	263	7.7
Lyttle	29	28	820	81	186	.435	2	8	.250	22	29	.759	49	158	207	46	82	45	38	18	186	6.4
Boyette (TOT)	32	4	430	57	123	.463	1	3	.333	15	23	.652	45	80	125	14	63	9	24	24	130	4.1
Boyette (ATL)	10	0	90	13	24	.542	0	0		3	6	.500	12	17	29	2	10	1	3	7	29	2.9
Hooper	15	0	101	16	41	.390	12	28	.429	3	4	.750	2	11	13	3	6	4	4	0	47	3.1
Ajavon	31	2	250	22	76	.289	0	4	.000	31	39	.795	9	29	38	30	31	11	28	0	75	2.4
Morello	6	0	31	6	7	.857	0	0		0	0		1	5	6	2	7	2	3	0	12	2.0
Simmons	11	0	42	6	24	.250	2	14	.143	5	7	.714	1	3	4	0	4	0	3	1	19	1.7
Kiesel	9	0	75	3	15	.200	1	9	.111	7	10	.700	0	4	4	10	9	3	2	1	14	1.6
Hollivay	7	1	34	4	6	.667	0	0		1	2	.500	3	6	9	0	7	0	1	2	9	1.3
Morris	5	0	21	2	6	.333	1	1	1.000	0	0		0	3	3	1	2	0	6	0	5	1.0
Hopkins (TOT)	3	0	9	0	1	.000	0	0		0	0		0	0	0	0	0	0	0	0	0	0.0
Hopkins (ATL)	2	0	8	0	1	.000	0	0		0	0		0	0	0	0	0	0	0	0	0	0.0
DREAM	34	-	6900	987	2413	.409	153	5252	.291	556	729	.763	343	850	1193	598	663	237	447	155	2683	78.9
OPPONENTS	34	-	6900	1014	2314	.438	191	608	.314	592	740	.800	293	931	1224	651	675	237	499	177	2811	82.7

2017 GAME BY GAME RESULTS (17-17)

Date	Opponent	Team/Opp	Home	Road	Total	High Scoring	High Rebounds	High Assists	Opponent Scoring	Atten.
May 13	@Connecticut	W 81- 74	0-0	1-0	1-0	Hayes- 19	Williams-9	Kiesel- 3 Dantas-3	Tuck-21	6,444
May 19	@Chicago	W 91- 83	0-0	2-0	2-0	Hayes-23	Williams- 11	Clarendon- 7	Pondexter-22	6,631
May 21	CHICAGO	L 71- 75	0-1	2-0	2-1	Clarendon- 17	Williams-13	Clarendon-9	Dolson-23	4,859
						Hayes-17				
May 27	LOS ANGELES	W 75- 73	1-1	2-0	3-1	Hayes-24	Williams-9	Clarendon-12	Gray-25	4,253
May 31	SAN ANTONIO	W 77- 70	2-1	2-0	4-1	Hayes-16	Williams-9	Clarendon-8	Currie-14	3,813
June 4	@Washington	L 72- 78	2-1	2-1	4-2	Hayes-24	Williams-9 Lyttle-9	Clarendon-5	Delle Donne-23	5,320
Jun 7	@New York	L 61-76	2-1	2-2	4-3	Sykes-14 Hayes-14	Lyttle-12	Lyttle-3	Charles-18	14,816
Jun 10	@Connecticut	L 71- 104	2-1	2-3	4-4	Dantas-16	Williams-9	Clarendon-4	J. Jones-20	5,327
Jun 13	@Seattle	W 91- 86(OT)	2-1	3-3	5-4	Dantas-22	Clarendon-8	Clarendon-6	Loyd-27	4,352
Jun 15	@Indiana	L 74- 85	2-1	4-3	5-5	Holmes-17 Hayes-17	Dantas-8	Clarendon-8	Wheeler-20	5,830
Jun 23	CHICAGO	L 78- 82	2-2	3-4	5-6	Williams-20	Williams-10	Clarendon-5	Quigley-22	4,237
Jun 30	LOS ANGELES	L 76- 85	2-3	3-4	5-7	Hayes-18	Williams-5	Hayes-6	Parker-21	4,119
							Dantas-5	Claredon-6		
Jul 2	NEW YORK	W 81-72	3-3	3-4	6-7	Sykes-19	Sykes-9	Clarendon-9	Charles-21	3,521
Jul 5	@Dallas	L 84- 94	3-3	3-5	6-8	Hayes-16	Dantas-9	Claredon-8	Diggins-Smith-21	3,555
Jul 7	INDIANA	W 89- 68	4-3	3-5	7-8	Clarendon-27	Clarendon-8	Clarendon-6	Johnson-15	3,359
Jul 9	DALLAS	W 98- 78	5-3	3-5	8-8	Hayes-19	Sykes-8	Clarendon-8	DIggins-Smith-22	4,019
Jul 12	@Phoenix	L 84- 89	5-3	3-6	9-9	Clarendon-21	Williams-10	Clarendon-10	Griner-28	9,342
Jul 15	@Seattle	L 84- 90	5-3	3-7	8-10	Hayes-19	Dantas-9	Clarendon-8	Stewart-24	6,993
Jul 18	SAN ANTONIO	W 88- 75	6-3	3-7	9-10	Hayes-25	Lyttle-10	Clarendon-7	Harrison-22	7,413
Jul 19	@Washington	L 96- 100 (OT)	6-3	3-8	9-11	Sykes-27	Lyttle-11	Clarendon-8	Toliver-29	15,597
Jul 25	PHOENIX	W 99- 91 (OT)	7-3	3-8	10-11	Sykes-20	Sykes-13	Clarendon-9	Taurasi-31	4,053
Jul 28	MINNESOTA	L 80- 90	7-4	3-8	10-12	Hayes-25	Lyttle-6	Clarendon-8	Fowles-29	4,197
Jul 30	WASHINGTON	L 70- 77	7-5	3-8	10-13	Williams-18	Lyttle-9	Clarendon-10	Meesseman-30	4,185
Aug 3	@Minnesota	L 54- 69	7-5	3-9	10-14	Clarendon-18	Lyttle-10	Clarendon-5	Fowles-25	9,622
Aug 5	@Chicago	L 86- 91	7-5	3-10	10-15	Sykes-13 Hayes-13	Williams-12	Clarendon-5	Vandersloot-26	5,757
Aug 8	MINNESOTA	L 72- 81	7-6	3-10	10-16	Williams-16	Williams-11	Holmes-5	Fowles-27	4,006
Aug 11	NEW YORK	L 77-83	7-7	3-10	10-17	Sykes-16	Williams-6	Clarendon-8	Zellous-20	5,158
Aug 12	@San Antonio	L 68- 84	7-7	3-11	10-18	Sykes-28	Young-6 Boyette-6	Clarendon-5	Harrison-23	6,953
Aug 15	CONNECTICUT	L 86-81	7-8	3-11	10-19	Sykes-23	Lyttle-9	Clarendon-11	J. Jones-20	4,585
Aug 19	@Dallas	L 86- 90	7-8	3-12	10-20	Hayes-22	Dantas-8	Ajavon-4	Johnson-23	4,962
Aug 23	SEATTLE	W 89-93	8-8	3-12	11-20	Lyttle-18	Lyttle-9	Clarendon-14	Stewart-18	4,878
Aug 26	INDIANA	W 79- 74 (OT)	9-8	3-12	12-20	Hayes-24	Williams-15	Hayes-4 Clarendon-4	Wheeler-23	5,029
Sept 1	@Los Angeles	L, 56-81	9-8	3-13	12-21	Hayes-19	Williams-6	Clarendon-2	Parker-15	12,163
Sept 3	@Phoenix	L, 70-84	9-8	3-14	12-22	Sykes-33	Sykes-5 Lyttle-5	Sykes-2	Griner-30	11,222

2016 REGULAR SEASON STATISTICS (17-17)

			-F	ELD (GOALS	3-P	TMIC	FGF	REE T	'HRO	WSF	REBOU	NDS	-								
PLAYER	G	GS	MIN	FG	FGA	PCT	FG	FGA	PCT	FT	FTA	PCT	OFF	DEF	TOT	AST	PF	STL	TO	BLK	PTS	AVG
McCoughtry	33	32	989	223	514	.434	26	86	.302	171	217	.788	37	150	187	91	79	52	96	23	643	19.5
Hayes	33	33	1,016	153	347	.441	32	117	.274	156	194	.804	33	79	112	78	94	40	59	8	494	15.0
Williams	34	34	1,179	157	355	.442	0	1	0	92	133	.692	106	170	276	42	105	26	42	79	406	11.9
Clarendon	34	32	959	124	266	.466	18	52	.346	88	115	.765	43	104	147	119	79	25	75	3	354	10.4
Holmes	33	10	702	91	209	.435	17	62	.274	48	62	.774	24	61	85	41	26	30	39	5	247	7.5
Lyttle	19	18	571	62	149	.416	2	9	.222	19	25	.760	42	107	149	35	43	39	23	19	145	7.6
Cortijo	27	1	294	45	127	.405	13	45	.289	25	32	.781	4	38	42	43	32	8	28	1	128	4.7
Ajavon	32	2	338	36	118	.305	3	13	.231	30	40	.750	19	33	52	38	52	12	33	8	105	3.3
Gray	28	5	269	38	73	.521	0	1	0	20	36	.556	24	47	71	4	63	4	18	4	96	3.4
Simmons	25	0	148	26	90	.289	16	56	.286	10	12	.833	1	9	10	8	17	2	10	3	78	3.1
Gatling	16	2	168	17	38	.447	0	0		8	9	.889	16	22	38	7	31	4	10	5	42	2.6
Hollivay	32	1	284	12	38	.316	0	0		15	32	.469	20	46	66	4	51	3	11	13	39	1.2
DREAM	34	-	1390	985	2334	.422	127	442	.287	683	909	.751	372	868	1,240	510	680	245	471	171	2780	81.8
OPPONENTS	34	-	1390	1043	2396	.435	166	532	.312	603	768	.785	339	846	1,185	668	733	256	473	179	2855	84.0

2016 GAME BY GAME RESULTS (17-17)

Gray-18 Aug 21 @New York L, 67-78 6-6 3-10 9-16 Hayes-17 Lyttle-8 Schimmel-4 Charles-25 9,303	Date May 14	Opponent @San Antonio	Team/Op w 73- 63	o-o 0-0	Road 1-0	Total 1-0	High Scoring McCoughtry-15	High Rebounds Williams-7	Cortijo-3	Opponent Scor McBride-24	ing Atter 7,572
New York	May 20	INDIANA	L85-94	0-1	1-0	1-1		McCoughtry-8	McCoughtry-2	Catchings-14	7,608
May 24 Bellew York W 65-79 1-1 2-0 3-1 Hayes-27 Lyttle-12 Hayes-3 Chardend-3 Stricklen-18 5-20	May 22	CHICAGO	W 81-87	1-1	1-0	2-1			Schimmel-3	Delle-Donne-16	6,152
May 27	May 24	@New York	W 85-79	1-1	2-0	3-1	Hayes-27		Hayes-3	Charles-29	14,503
Misser M	May 27	@Dallas	W 102-93	1-1	3-0	4-1	McCoughtry-24	Lyttle-10	Wheeler-4		5,520
MASHINGTON L79-86 2-2 4-0 6-2 McCoughtry-28 Lyttle-II Cortip-5 Hill-17 3.516	May 29	INDIANA	W 76-85	2-1	3-0	5-1	McCoughry-22	Williams-7			5,233
MASHINGTON L79-86 2-2 4-0 6-2 McCoughtry-28 Lyttle-II Cortip-5 Hill-17 3.516	Jun 3	@Connecticut	W 83-77	2-1	4-0	6-1	Haves-23	Lvttle-11	McCoughtry-4	Bentlev-16	4.541
MINNESCITA 178-110 2-3 4-0 6-3 Hayes-25 Clarendon-7 McCoughtny-4 Moore-19 5-368 Moore-19 178-110 Moore-19 Moore-19											
Line Land											
MITHING MITHINGS											
Lord Competing List											
No. 22 NEWYORK L. 79-90 4-4 4-1 8-5 McCoughtry-22 McCoughtry-8 McCoughtry-4 Charles-23 10.345											
Hayes-4 Hayes-4 Hayes-4 Hayes-5 McCoughtry-23 Williams-10 Hayes-4 Hayes-5 McCoughtry-3 McCoughtry-4 McCoughtry-4 McCoughtry-4 McCoughtry-4 McCoughtry-4 McCoughtry-6 McCo											
									Hayes-4		
PHOENIX L87-95 4-4 4-4 8-8 Hayes-32 Williams-10 Clarendon-7 Ogwumike-38 10.215									Cortijo-3		
Hayes-26		@Seattle	L 81- 84	4-4	4-3		McCoughtry-22	Hollivay-9		Stewart-38	4,648
Juli SEATILE		_								_	
Dalla Dall	Jul 3	PHOENIX	L 87-95	4-5	4-4	8-9	Hayes-26	Williams-9	Hayes-5	Griner-27	6,557
McCoughtry-27	Iul 5	SEATTLE	W 77-64	5-5	4-4	9-9	Lyttle-22	Lyttle-11		Loyd-13	3,983
Duli Gennecticut W67-63 6-5 5-4 11-9 McCoughtry-26 Lyttle-14 Ajavon-5 Thomas-19 5.857	Jul 8	DALLAS	W 90-95	6-5	4-4	10-9		Lyttle-14		Christmas-18	6,745
Juli 13	Jul 10	@Connecticut	W 67- 63	6-5	5-4	11-9		lyttle-14	Aiavnn-5	Thomas-19	5.857
Mode											
LOS ANGELES W 74-9 7-5 S-6 12-11 McCoughtry-17 Williams-12 Clarendon-6 Ogwumike-26 7,551										Catchings-18	
Jul 20	Jul 17	LOS ANGELES	W 74- 91	7-5	5-6	12-11		Williams-12	Clarendon-6		7,551
Juli	Jul 20	@Minnesota	L 65-83	7-5	5-7	12-12		Williams-8		Augustus-19	16,132
Aug 28	Jul 22	DALLAS	W 88-93	8-5	5-7	13-12	Gray-22	Williams-11		Diggins-29	4,749
Aug 28 CONNECTICUT W, 73-87 9-5 5-8 Id-13 McCoughtry-19 (Larendon-19) Williams-9 (Larendon-4) McCoughtry-4 (Darendon-4) Ogwumike-24 7,055 Sep 4 SEATILE L, 91-82 9-6 5-8 Id-14 McCoughtry-32 Williams-6 Williams-4 Bird-23 5,695 Sept 6 PHOENIX W, 87-91 10-6 5-8 15-14 McCoughtry-27 McCoughtry-8 Clarendon-6 Taurasi-23 3,625 Sept 8 Glos Angeles W, 86-81 10-6 6-8 16-14 McCoughtry-32 Williams-12 Clarendon-6 Gray-16 6,152 Carson-16 Garson-16 Parker-16	Aug 26	@Chicago	L, 82-90	8-5	5-8	13-13	McCoughtry-22	Williams-8	McCoughtry-5	Delle Donne-26	6,016
SEATILE L. 91-82 9-6 5-8 14-14 McCoughtry-32 Williams-6 Williams-4 Bird-23 5,695	Aug 28	CONNECTICUT	W, 73-87	9-5	5-8	14-13		Williams-9	McCoughtry-4	Ogwumike-24	7,055
Sept 6	Sep 4	SEATTLE	L, 91-82	9-6	5-8	14-14	McCoughtry-32	Williams-6	Williams-4		5,695
Sept 18 QLos Angeles W, 86-81 10-6 6-8 16-14 McCoughtry-32 Williams-12 Clarendon-6 Gray-16 Carson-16 Parker-16 Sept 11 QPhoenix L, 75-86 10-6 6-9 16-15 Hayes-22 Williams-16 Clarendon-4 Griner-21 9,877 Sept 13 SAN ANTONIO L, 71-67 10-7 6-9 16-16 Holmes-20 Williams-12 Hayes-4 Ndour-20 5,312 Sept 15 WASHINGTON W, 91-94 11-7 6-9 17-16 McCoughtry-31 Williams-10 Clarendon-9 Meesseman-20 4,404 Hill-20	Sept 6	PHOENIX	W, 87-91	10-6	5-8	15-14	McCoughtry-27	McCoughtry-8	Clarendon-6		3,625
Sept 13 SAN ANTONIO L, 71-67 10-7 6-9 16-16 Holmes-20 Williams-12 Hayes-4 Ndour-20 5,312 Sept 15 WASHINGTON W, 91-94 11-7 6-9 17-16 McCoughtry-31 Williams-10 Clarendon-9 Meesseman-20 4,404 Sept 17 @Minnesota L, 87-95 11-7 6-10 17-17 McCoughtry-18 Williams-9 Clarendon-7 Fowles-30 11,663 Date Opponent Team/Opp Home Road Total High Scoring High Rebounds High Assists Opponent Scoring Atten. Aug 9 @Tulsa W 98-90 5-5 3-9 8-14 McCoughtry-23 McCoughtry-9 McCoughtry-4 Williams-35 5,345 Aug 14 MINNESOTA L 82-84 5-6 3-9 8-15 McCoughtry-8 Cray-8 Schimmel-8 Moore-36 5,890 Aug 16 CONNECTICUT W 90-77 6-6 3-9 9-15 McCoughtry-18 Lyttle-7 Ajavon-7										Gray-16 Carson-16	
Sept 15 WASHINGTON W, 91-94 11-7 6-9 17-16 McCoughtry-31 Williams-10 Clarendon-9 Hill-20 Meesseman-20 4,404 Sept 17 @Minnesota L, 87-95 11-7 6-10 17-17 McCoughtry-18 Williams-9 Clarendon-7 Fowles-30 11,663 Date Opponent Team/Opp Home Road Total High Scoring High Rebounds High Assists Opponent Scoring Atten. Aug 9 @Tulsa W 98-90 5-5 3-9 8-14 McCoughtry-23 McCoughtry-9 McCoughtry-4 Williams-35 5,345 Aug 14 MINNESOTA L 82-84 5-6 3-9 8-15 McCoughtry-32 Gray-8 Schimmel-8 Moore-36 5,890 Aug 16 CONNECTICUT W 90-77 6-6 3-9 9-15 McCoughtry-18 Lyttle-7 Ajavon-7 Lacy-21 5,661 Gray-18 Glusa Glusa Glusa Glusa Glusa Glusa Glusa Glusa Glusa<	Sept 11	@Phoenix	L, 75-86	10-6	6-9	16-15	Hayes-22	Williams-16	Clarendon-4	Griner-21	9,877
Sept 15 WASHINGTON W, 91-94 11-7 6-9 17-16 McCoughtry-31 Williams-10 Clarendon-9 Meesseman-20 4,404	Sept 13	SAN ANTONIO	L, 71-67	10-7	6-9	16-16	Holmes-20	Williams-12	Hayes-4	Ndour-20	5,312
Sept 17 @Minnesota L, 87-95 11-7 6-10 17-17 McCoughtry-18 Williams-9 Clarendon-7 Fowles-30 11,663 Date Opponent Team/Opp Home Road Total High Scoring High Rebounds McCoughtry-9 McCoughtry-4 Williams-35 5,345 Aug 14 MINNESOTA L 82-84 5-6 3-9 8-15 McCoughtry-32 Gray-8 Schimmel-8 Moore-36 5,890 Dantas-8 October Convecticut W 90-77 6-6 3-9 9-15 McCoughtry-18 Lyttle-7 Ajavon-7 Lacy-21 5,661 Gray-18 Gray-8 Schimmel-4 Charles-25 9,303									Clarendon-9		
Aug 14 MINNESOTA L 82-84 5-6 3-9 8-15 McCoughtry-22 McCoughtry-9 McCoughtry-4 Williams-35 5,345 Aug 14 MINNESOTA L 82-84 5-6 3-9 8-15 McCoughtry-32 Gray-8 Schimmel-8 Moore-36 5,890 Aug 16 CONNECTICUT W 90-77 6-6 3-9 9-15 McCoughtry-18 Lyttle-7 Ajavon-7 Lacy-21 5,661 Gray-18 Gray-18 Gray-18 Schimmel-4 Charles-25 9,303	Sept 17	@Minnesota	L, 87-95	11-7	6-10	17-17	McCoughtry-18	Williams-9		Fowles-30	11,663
Aug 14 MINNESOTA L 82-84 5-6 3-9 8-15 McCoughtry-32 Gray-8 Schimmel-8 Moore-36 5,890 Aug 16 CONNECTICUT W 90-77 6-6 3-9 9-15 McCoughtry-18 Lyttle-7 Ajavon-7 Lacy-21 5,661 Gray-18 Aug 21 @New York L, 67-78 6-6 3-10 9-16 Hayes-17 Lyttle-8 Schimmel-4 Charles-25 9,303									McCoughtry-4		
Aug 16 CONNECTICUT W 90-77 6-6 3-9 9-15 McCoughtry-18 Lyttle-7 Ajavon-7 Lacy-21 5,661 Gray-18 Aug 21 @NewYork L, 67-78 6-6 3-10 9-16 Hayes-17 Lyttle-8 Schimmel-4 Charles-25 9,303	Aug 14	MINNESOTA	L 82- 84	5-6	3-9	8-15	McCoughtry-32			Moore-36	5,890
Aug 21 @New York L, 67-78 6-6 3-10 9-16 Hayes-17 Lyttle-8 Schimmel-4 Charles-25 9,303	Aug 16	CONNECTICUT	W 90-77	6-6	3-9	9-15			Ajavon-7	Lacy-21	5,661
								Lyttle-8 McCoughtry-8		Charles-25 Lacy-25	

2015 REGULAR SEASON STATISTICS (15-19)

			-F	IELD (GOALS	33-P	OINT	FGF	REE T	'HRO	WSF	REBOU	NDS									
PLAYER	G	GS	MIN	FG	FGA	PCT	FG	FGA	PCT	FT	FTA	PCT	OFF	DEF	TOT	AST	PF	STL	TO	BLK	PTS	AVG
McCoughtry	34	26	1021	235	569	.413	37	102	.363	178	221	.805	64	116	180	94	115	72	107	18	685	20.1
Hayes	28	27	836	115	293	.392	31	113	.274	99	123	.805	29	55	84	62	97	29	47	11	360	12.9
Lyttle	24	24	721	104	219	.475	1	5	.200	39	53	.736	67	131	198	52	70	54	38	14	248	10.3
Schimmel	32	16	634	85	225	.383	49	128	.378	24	28	.857	12	67	79	101	34	24	76	5	243	7.6
Ajavon	33	11	580	66	163	.378	3	18	.167	60	73	.822	21	61	82	79	80	47	60	5	195	5.9
Henry	29	11	518	63	130	.556	0	0		24	32	.750	42	93	135	11	73	9	45	25	150	5.2
Dantas	16	16	396	46	120	.405	4	12	.333	36	37	.973	32	54	86	11	34	15	17	9	132	8.3
Gray	17	1	251	34	69	.483	0	0		33	45	.733	19	29	48	4	51	6	16	6	101	5.9
Carter	26	7	295	15	72	.485	5	30	.167	16	20	.800	5	18	23	30	16	9	15	2	51	2.0
Milton-Jones	18	1	161	16	47	.340	1	10	.100	5	9	.556	10	23	33	8	30	7	13	2	38	2.1
Cortijo	2	0	32	5	9	.208	1	2	.500	3	4	.750	0	33	1	2	3	2	1	0	14	7.0
DREAM	34	-	1370	571	725	.411	166	519	.320	571	725	.788	374	803	1177	548	744	314	545	125	2645	77.8
OPPONENTS	3/1	_	1370	640	705	136	178	5/5	327	640	705	805	207	840	1001	586	682	200	5//	1 160	2712	70.8

DOTE CAME BY CAME DECITITE (15-10)

		AME RESULT			Total	High Cooring	Widh Dohouada	High Acciete Ope	onent Scoring Atten.	
Date	Opponent	Team/Opp H			otal					
Jun 5	@New York	L 73- 82	0-0	0-1	0-1	McCoughtry-27	Schimmel-8 McCoughtry-8	Schimmel-4	Charles-17	8,910
Jun 7	CONNECTICUT	L 70- 75	0-1	0-1	0-2	Lyttle-16	Lyttle-14	Schimmel-3	Bentley-17	8,358
Jun 11	SAN ANTONIO	W 72- 69	1-1	0-1	1-2	McCoughtry-21	Lyttle-10	Schimmel-3	McBride-29	4,308
Jun 12	@Washington	W 64- 61	1-1	1-1	2-2	McCoughtry-21	McCoughtry-6	Ajavon-3	Meesseman-21	7,248
							de Souza-6	Schimmel-3 McCoughtry-3		
Jun 14	@Connecticut	L 64-82	1-1	1-2	2-3	McCoughtry-24	Lyttle-10	Wheeler-4	Stricklen-18	5,520
Juli 14	econnecticut	L 04-02	1-1	1-2	2-3	MICCOUGHT y-24	Lyttle-10	Lyttle-4	Bone-18	J,J20
Jun 16	INDIANA	L 79- 90	1-2	1-2	2-4	Lyttle-19	de Souza-9	McCoughtry-4 de Souza-4	Coleman-18	9,814
Jun 19	CHICAGO	W 74- 73	2-2	1-2	3-4	McCoudhtor 10	de Souza-11	McCoughtry-6	Delle Donne-26	5,166
						McCoughtry-18			Boyd-18	
Jun 21	NEW YORK	L 64- 73	2-3	1-2	3-5	McCoughtry-17	de Souza-9	McCoughtry-4	,	5,805
Jun 24	@Chicago	L 96-100(OT)	2-3	1-3	3-6	McCoughtry-34	McCoughtry-10 Lyttle-10	McCoughtry-6 Ajavon-6	Delle Donne-45	9,893
Jun 26	WASHINGTON	W 72- 69	3-3	1-3	4-6	McCoughtry-18	Lyttle-10	Ajavon-4 Wheeler-4	Latta-18	5,861
Jul 5	SEATTLE	W 72- 64	4-3	1-3	5-6	McCoughtry-23	Lyttle-15	McCoughtry-4 Hayes-4	Loyd-12	5,385
Jul 7	TULSA	L 75- 85	4-4	1-3	5-7	McCoughtry-25	Lyttle-13	Ajavon-4	Pierson-24	6,744
Jul 12	NEW YORK	W 84- 76	5-4	1-3	6-7	McCoughtry-32	de Souza-8	McCoughtry-6	Charles-22	6,028
Jul 14	@Phoenix	L 71-80	5-4	1-4	6-8	Hayes-19	Burdick-8	Burdick-6	Griner-22 Dupree-22	10,472
Jul 16	@Los Angeles	W 76-72	5-4	2-4	7-8	McCoughtry-22	de Souza-8	Wheeler-3	Lavender-20	12,567
								McCoughtry-3		
Jul 18	@Seattle	L 73- 86	5-4	2-57	-9	McCoughtry-16	Milton-Jones-5 de Souza-5	Schimmel-3	Tokashiki-14 Clark-14	9,686
Jul 21	@Chicago	L 92- 9	75-4	2-6	7-10	Ajavon-21	de Souza-9	McCoughtry-6	Delle Donne-27	5,967
Jul 29	@San Antonio	L 85-102	5-4	2-7	7-11	McCoughtry-14	Henry-9	Schimmel-7	McBride-25	3,613
Jul 31	@Minnesota	L 70-86	5-4	2-8	7-12	Hayes-15	Henry-8	Schimmel-10	Moore-21	9,134
Aug 2	PHOENIX	L 68-71	5-5	2-8	7-13	McCoughtry-16	Henry-9 Dantas-9	Hodges-4	Dupree-27	7,352
Aug 7	@Indiana	L 77-106	5-5	2-9	7-14	McCoughtry-23	McCoughtry-8	McCoughtry-3	Coleman-19	7,869
Aug 9	@Tulsa	W 98-90	5-5	3-9	8-14	McCoughtry-23	Henry-6	McCoughtry-4	Williams-35	,,005
Aug 14	MINNESOTA	L 84-82	6-5	3-9	9-14	McCoughtry-32	Dantas-8	Schimmel-8	Moore-36	
Aug 16	CONNECTICUT	W 90-77	6-5	3-10	9-15	McCoughtry-18	Lyttle-7	Ajavon-7	Lacy-21	
						Gray-18				
Aug 21	@New York	L 67-78	6-5	4-10	10-15	Hayes-17	Lyttle-8	Schimmel-4	Charles-25	
Aug 23	@Connecticut	W102-92	6-6	4-10	10-16	McCoughtry-33	McCoughtry-8	Ajavon-9	Lacy-25	
Aug 25	CONNECTICUT	W 71-57	7-6	4-10	11-16	Lyttle-17	Hayes-9	Ajavon-5	Stricklen-14	
Date	Opponent	Team/Opp	Home	Road	Total	High Scoring	High Rebounds	High Assists	Opponent Scoring	Atten.
Aug 28	@Indiana	W 90-84	8-6	4-10	12-16	Hayes-28	Lyttle-8	McCoughrty-2 Ajavon-2	Catchings-24	
								Schimmel-2		
Aug 29	CHICAGO	L 96-98	8-6	5-10	13-16	McCoughtry-33	McCoughtry-11	Lyttle-3	Pondexter-22	
Sept 1	@New York	L75-80	8-7	5-10	13-17	McCoughtry-25	Henry-9	Hayes-6	Rodgers-23	
Sept 6	WASHINGTON	W 73-67	8-7	5-11	13-18	Hayes-19	Lyttle-10 Henry-10	Lyttle-6	Latta-22	
Sept 9	LOS ANGELES	W 90-60	9-7	5-11	14-18	McCoughtry-23	Dantas-12	Hayes-5 Schimmel-5 Ajavon-5	Lavender-14	
Sept 11	INDIANA	L 67-75	10-7	5-11	15-18	Lyttle-19	Lyttle-6	Lyttle-6 Hayes-6	Zellous-14	
Sept 13	@Washington	W 73-71	10-8	5-11	15-19	McCoughtry-24	Lyttle-12	Schimmel-3	Latta-14	
								Lyttle-3		

2014 REGULAR SEASON STATISTICS (19-15)

	-FIELD GOALS3-POINT FGFREE THROWSREBOUNDS																						
PLAYER	G	GS	MIN	FG	FGA	PCT	FG	FGA	PCT	FT	FTA	PCT	OFF	DEF	TOT	AST	PF	DQ	STL	TO	BLK	PTS	AVG
McCoughtry	31	29	972	206	491	.420	31	105	.295	131	162	.809	53	109	162	113	93	3	74	116	12	574	18.5
de Souza	33	33	986	192	352	.545	0	0		72	102	.706	97	189	286	39	93	0	37	58	49	456	13.8
Hayes	34	32	966	143	308	.464	40	112	.357	111	146	.760	31	70	101	86	83	0	34	40	9	437	12.9
Lyttle	34	34	1064	179	391	.458	3	11	.273	53	80	.663	84	221	305	82	91	1	75	49	20	414	12.2
Schimmel	34	2	725	104	278	.374	53	155	.342	21	25	.840	18	58	76	124	38	0	26	83	3	282	8.3
Milton-Jones (ATL)	2	0	23	2	7	.286	1	2	.500	4	4	1.000	0	2	2	0	3	0	1	3	3	9	4.5
Thomas	34	23	594	61	189	.323	12	47	.255	30	42	.714	18	52	70	55	46	0	16	38	5	164	4.8
Henry	34	4	435	64	110	.582	0	0		25	37	.676	47	68	115	9	59	0	7	32	23	153	4.5
Dumerc	28	11	527	28	95	.295	12	52	.231	25	36	.694	16	40	56	112	54	0	30	58	2	93	3.3
Colhado	16	0	127	21	42	.500	0	0		2	7	.286	4	25	29	1	23	0	5	8	6	44	2.8
Ajavon	24	1	220	15	54	.278	1	9	.111	21	29	.724	10	8	18	16	29	0	11	22	1	52	2.2
Thompson	21	0	174	13	36	.361	0	0		10	12	.833	20	25	45	10	25	0	5	12	10	36	1.7
Cash	17	1	149	10	43	.233	0	9	.000	6	15	.400	2	14	16	12	21	0	6	13	3	26	1.5
Orekhova	2	0	14	0	5	.000	0	3	.000	0	0		0	1	1	0	1	0	0	0	2	0	0.0
DREAM	34	-	6975	1038	2401	.432	153	505	.303	511	697	.733	400	882	1282	659	659	4	327	546	148	2740	80.6
OPPONENTS	34	-	6975	985	2302	.428	177	498	.355	523	688	.760	328	840	1168	634	672	3	306	585	115	2670	78.5

2014 PLAYOFFS / ALL ROUNDS COMBINED (1-2)

			-F	IELD	GOALS	53-P	JINI	FGF	KEE I	HRU	WSI	KEROU	NDS	-									
PLAYER	G	GS	MIN	FG	FGA	PCT	FG	FGA	PCT	FT	FTA	PCT	OFF	DEF	TOT	AST	PF	DQ	STL	TO	BLK	PTS	AVG
McCoughtry	3	3	106	26	60	.433	4	9	.444	24	26	.923	8	10	18	10	11	0	8	4	1	80	26.7
de Souza	3	3	83	17	30	.567	0	0		4	8	.500	12	4	16	2	13	0	1	3	2	38	12.7
Hayes	3	3	93	13	27	.481	3	9	.333	9	10	.900	2	7	9	6	8	1	1	4	1	38	12.7
Lyttle	3	3	109	13	33	.394	0	2	.000	2	3	.667	6	28	34	10	7	0	3	8	3	28	9.3
Thomas	3	2	67	8	19	.421	1	3	.333	5	8	.625	2	7	9	10	6	0	2	4	0	22	7.3
Henry	3	0	49	8	11	.727	0	0		3	4	.750	1	6	7	1	8	0	2	4	0	19	6.3
Schimmel	3	0	59	7	19	.368	3	8	.375	2	2	1.000	0	8	8	17	7	0	3	6	0	19	6.3
Dumerc	1	1	28	2	3	.667	1	2	.500	0	0		0	3	3	5	2	0	1	3	0	5	5.0
Ajavon	2	0	7	0	2	.000	0	1	.000	0	0		0	2	2	1	0	0	0	1	0	0	0.0
DREAM	3	-	600	94	204	.461	12	34	.353	49	61	.803	31	75	106	62	62	1	21	37	7	249	83.0
OPPONENTS	3	-	600	88	195	.451	13	48	.271	55	70	.786	20	69	89	56	58	0	17	42	11	244	81.3

2014 GAME BY GAME RESULTS (19-15)

Date	Opponent	Team/Opp Ho			otal		-	ligh Assists Opp	-	Atten.
May 16	SAN ANTONIO	W 79-75	1-0	0-0	1-0	de Souza-23	de Souza-11	Schimmel-11	Robinson-23	4,5
May 17	@Indiana	W 90-88(20T)	1-0	1-0	2-0	McCoughtry-27	Lyttle-21	Schimmel-10	Howard-21	8,2
Лау 24	@Chicago	L 73- 87	1-0	1-1	2-1	de Souza-18	de Souza-12	Schimmel-8	Delle Donne-27	4,
Лау 25	INDIANA	L 77- 82(OT)	1-1	1-1	2-2	McCoughtry-19	de Souza-9	Schimmel-8	January-16	5,
Лау 30	SEATTLE	W 80- 69	2-1	1-1	3-2	Hayes-20	Lyttle-10	McCoughtry-8	Langhorne-21	5,4
lun 1	@Connecticut	L 76- 85	2-1	1-2	3-3	Hayes-17	de Souza-8	Lyttle-3	Ogwumike-18 Montgomery-18	6,1
un 3	LOS ANGELES	W 93-85	3-1	1-2	4-3	de Souza-27	Lyttle-12	Schimmel-7	Lavender-21	5,4
un 7	CHICAGO	W 97- 59	4-1	1-2	5-3	de Souza-20 McCoughtry-20	Lyttle-12	Dumerc-5	Quigley-11	5,4
un 13	MINNESOTA	W 85-82	5-1	1-2	6-3	McCoughtry-23	Lyttle-12	Dumerc-7	Whalen-22	6,6
un 15	@Washington	W 75- 67	5-1	2-2	7-3	McCoughtry-16 de Souza-16	de Souza-9	McCoughtry-5	Hartley-13	7,2
un 18	WASHINGTON	W 83-73	6-1	2-2	8-3	McCoughtry-27	Lyttle-10	McCoughtry-4	Hartley-16	8,8
un 20	NEW YORK	W 85- 64	7-1	2-2	9-3	McCoughtry-18	Henry-7 de Souza-7	McCoughtry-6	Montgomery-11	6,1
un 22	@New York	L 78-85	7-1	2-3	9-4	McCoughtry-33	de Souza-14	Lyttle-3 Dumerc-3	Pondexter-23	8
un 26	@San Antonio	W 81-79	7-1	3-3	10-4	McCoughtry-18	Lyttle-11	Dumerc-7	Perkins-17	6
un 29	@Indiana	W 76- 68	7-1	4-3	11-4	McCoughtry-20	de Souza-13	Lyttle-4 McCoughtry-4 Dumerc-4	Zellous-18	8,
ul 1	INDIANA	L70-77	7-2	4-3	11-5	de Souza-23	Lyttle-8 McCoughtry-8 de Souza-8	Hayes-5	Christmas-18	5,
ul 5	WASHINGTON	W 86-73	8-2	4-3	12-5	Lyttle-18	de Souza-9	McCoughtry-5 Hayes-5.	Meesseman-18	6,
ul 8	CONNECTICUT	W 83-71	9-2	4-3	13-5	McCoughtry-22	Henry-8	Lyttle-4 Schimmel-4 McCoughtry-4	Bentley-19 Ogwumike-19	3,4
ul 12	@Indiana	W 93-74	9-2	5-3	14-5	Hayes-21	de Souza-12	Dumerc-6	Catchings-14	8,5
ul 13	CHICAGO	W 81- 79(OT)	10-2	5-3	15-5	McCoughtry-33	Lyttle-13	Lyttle-5	Quigley-27	4
ul 16	@New York	L 75- 77	10-2	5-4	15-6	McCoughtry-20	McCoughtry-9 Lyttle-9	McCoughtry-9	Charles-18	17,2
ul 22	@Minnesota	L108-112(20T)	10-2	5-5	15-7	Lyttle-26	Lyttle-12	Schimmel-8	M. Moore-48	9,
ul 25	CHICAGO	L 75-79	10-3	5-5	15-8	Lyttle-15 Hayes-15	Lyttle-9	Hayes-7	Prince-21	4,5
ul 27	@Washington	L 67-77	10-3	5-6	15-9	Lyttle-19	Lyttle-8	McCoughtry-6	Latta-21	8,
ul 29	CONNECTICUT	W 89-80	11-3	5-6	16-9	McCoughtry-25	Lyttle-14	Dumerc-8	Bone-18	4,3
ul 31	@Tulsa	W 85-75	11-3	6-6	17-9	Hayes-27	de Souza-12	Dumerc-8	Sims-22	6,
ug 3	NEW YORK	L 76-83	11-4	6-6	17-10	McCoughtry-28	McCoughtry-6 Lyttle-6	Dumerc-9	Charles-29	6,
ug 5	@Phoenix	L 67-75	11-4	6-7	17-11	McCoughtry-19	Lyttle-12	Schimmel-5	Dupree-16	12,3
ug 7	@Seattle	L 68-88	11-4	6-8	17-12	Hayes-16	de Souza-8	Schimmel-6	Little-21	9,6
ug 8	@Los Angeles	L 77-80(OT)	11-4	6-9	17-13	de Souza-21	Lyttle-12	Lyttle-8	Parker-26	8,1
ug 10	@Chicago	L 69-80	11-4	6-10	17-14	Lyttle-16	Lyttle-10	Dumerc-6	Quigley-17	6,
ug 13	PHOENIX	W 96-82	12-4	6-10	18-14	Schimmel-24	Henry-12	Dumerc-5	Phillips-21	7,1
ug 15	TULSA	W 92-76	13-4	6-10	19-14	de Souza-21	Henry-12 de Souza-12	Schimmel-9	Diggins-24	9,
Aug 17	@Connecticut	L 55- 84	13-4	6-11	19-15	McCoughtry-10	Thomas-7 Colhado-7 de Souza-7	Dumerc-3	Bentley-19	7,6

2014 PLAYOFFS

Date	Opponent	Team/Opp	Home	Road	Total	High Scoring Hig	h Rebounds	High Assists	Opponent Scorii	ng Atten.
Aug 22	CHICAGO	L77-80	0-1	0-0	0-1	McCoughtry-24	Lyttle-14	Schimmel-6	Delle Donne-21	5,985
Aug 24	@Chicago	W 92-83	0-1	1-0	1-1	McCoughtry-39	Thomas-7	Thomas-6	Delle Donne-22	4,546
							Lyttle-7			
Aug 26	CHICAGO	L 80-81	0-2	1-0	1-2	de Souza-18	Lyttle-13	Schimmel-6	Delle Donne-34	4,829

2013 REGULAR SEASON STATISTICS (17-17)

-FIELD GOALS---3-POINT FG--FREE THROWS---REBOUNDS---

PLAYER	G	GS	MIN	FG	FGA	PCT	FG	FGA	PCT	FT	FTA	PCT	OFF	DEF	TOT	AST	PF	DQ	STL	TO	BLK	PTS AV	G
McCoughtry	33	32	1036	246	596	.413	23	113	.204	196	238	.824	58	118	176	146	90	1	89	134	24	711 21.	5
Lyttle	6	6	180	37	70	.529	2	5	.400	10	15	.667	14	37	51	15	17	0	14	13	8	86 14.	3
de Souza	34	34	1016	187	338	.553	0	0		63	93	.677	90	247	337	43	90	0	45	55	61	437 12.	9
Hayes	23	4	513	80	197	.406	23	61	.377	76	102	.745	20	66	86	39	52	0	27	40	3	259 11.3	3
Thomas	34	29	935	120	334	.359	16	74	.216	32	46	.696	24	79	103	106	63	1	29	71	9	288 8.5	5
Bentley	34	10	753	113	284	.398	28	85	.329	27	38	.711	11	37	48	95	77	1	34	39	3	281 8.3	3
Herrington	28	26	838	78	167	.467	0	0		39	66	.591	43	52	95	67	55	0	65	52	3	195 7.0)
Willingham	34	28	755	56	132	.424	14	46	.304	15	21	.714	45	97	142	27	83	0	27	42	11	141 4.1	ĺ
Henry	34	1	434	54	120	.450	0	0		26	34	.765	44	90	134	16	41	0	9	26	17	134 3.9)
Clements	26	0	244	20	99	.202	9	39	.231	9	12	.750	11	13	24	8	25	0	4	7	2	58 2.2	2
Riley	16	0	121	6	19	.316	2	5	.400	4	6	.667	3	9	12	3	25	0	3	8	4	18 1.1	1
Armstrong	9	0	25	2	4	.500	2	4	.500	0	0		1	3	4	0	2	0	1	1	0	6 0.7	1
DREAM	34	-	6850	999	2360	.423	119	432	.275	497	671	.741	364	848	1212	565	620	3	347	515	145	2614 76.	9
OPPONENTS	34	-	6850	948	2256	.420	135	417	.324	532	675	.788	344	869	1213	533	588	4	278	579	130	2563 75.	4

2013 PLAYOFFS / ALL ROUNDS COMBINED (4-4)

-FIELD GOALS---3-POINT FG--FREE THROWS---REBOUNDS---

PLAYER	G	GS	MIN	FG	FGA	PCT	FG	FGA	PCT	FT	FTA	PCT	OFF	DEF	TOT	AST	PF	DQ	STL	TO	BLK	PTS	AVG
McCoughtry	8	8	246	48	153	.314	8	32	.250	39	47	.830	15	14	29	30	32	2	16	28	8	143	17.9
Hayes	8	6	227	32	82	.390	12	34	.353	23	30	.767	7	29	36	15	19	1	4	12	0	99	12.4
de Souza	8	8	246	39	83	.470	0	0		10	17	.588	26	53	79	10	29	0	8	18	6	88	11.0
Herrington	8	5	219	25	49	.510	0	0		12	19	.632	13	23	36	18	11	0	15	6	1	62	7.8
Thomas	8	8	232	22	71	.310	0	11	.000	7	10	.700	8	15	23	16	10	0	7	20	6	51	6.4
Henry	8	3	182	22	40	.550	0	0		5	6	.833	17	36	53	2	15	0	5	7	7	49	6.1
Bentley	8	0	140	17	60	.283	4	21	.190	8	9	.889	5	9	14	16	20	0	9	7	2	46	5.8
Riley	4	0	26	3	4	.750	1	1	1.000	1	2	.500	2	0	2	1	7	0	0	2	0	8	2.0
Willingham	4	2	71	1	10	.100	0	5	.000	0	2	.000	3	4	7	4	12	0	3	3	1	2	0.5
Clements	4	0	10	0	5	.000	0	1	.000	1	2	.500	1	1	2	0	0	0	1	0	1	1	0.3
TEAM	8	-	1600	209	557	.375	25	105	.238	106	144	.736	97	184	281	112	155	3	68	110	32	549	68.6
OPPONENTS	8	-	1600	215	495	.434	30	100	.300	118	161	.733	77	203	280	134	154	1	50	130	35	578	72.3

2013 GAME BY GAME RESULTS (17-17)

Date	Opponent	Team/Opp	Home R	oad T	otal	High Scoring	High Rebounds	High Assists	Opponent Scorii	ng Atter
May 25	TULSA	W 98-81	1-0	0-0	1-0	Hayes-21	Lyttle-10	Thomas-6	Williams-22	7,519
May 31	@Indiana	W 86-77	1-0	1-0	2-0	McCoughtry-29	-	Bentley-6	Catchings-20	10,756
Jun 2	@Washington	W 73- 63	1-0	2-0	3-0	McCoughtry-15	-	McCoughtry-5	Langhorne-15	8,938
Jun 7	NEW YORK	W 75- 56	2-0	2-0	4-0	Lyttle-18	Hayes-7	McCoughtry-10	Braxton-14	6,173
Jun 9	@New York	L 67-76	2-0	2-1	4-1	Lyttle-18	Lyttle-11	McCoughtry-5	Pierson-17	5,933
									Pondexter-17	
Jun 14	SEATTLE	W 68-59	3-0	2-1	5-1	McCoughtry-23	McCoughtry-9	McCoughtry-7	Johnson-11	4,960
									Thompson-11	
Jun 16	CHICAGO	W 88-74	4-0	2-1	6-1	McCoughtry-23	de Souza-11	Hayes-8	Delle Donne-25	5,552
Jun 23	@Connecticut	W 78-77	4-0	3-1	7-1	McCoughtry-34	Willingham-7	McCoughtry-2	Charles-19	7,557
Jun 25	INDIANA	W 76- 60	5-0	3-1	8-1	de Souza-17	de Souza-10	Herrington-4	Zellous-18	10,155
								McCoughtry-4		
Jun 28	WASHINGTON	W 86-75	6-0	3-1	9-1	McCoughtry-21	de Souza-9	Hayes-6	Currie-20	5,512
Jun 30	SAN ANTONIO	W 93- 67	7-0	3-1	10-1	Hayes-19	de Souza-7	McCoughtry-9	Perkins-19	5,359
Jul 9	@Minnesota	L 72- 94	7-0	3-2	10-2	McCoughtry-16	de Souza-13	McCoughtry-5	Wright-22	8,623
Jul 14	@Seattle	L 65-73	7-0	3-3	10-3	de Souza-16	de Souza-14	Bentley-5	Wright-21	6,479
						Bentley-16				
Jul 17	@Los Angeles	L 73-77	7-0	3-4	10-4	McCoughtry-24	de Souza-18	McCoughtry-5	Toliver-15	10,876
Jul 21	@Tulsa	L 63-90	7-0	3-5	10-5	McCoughtry-21	de Souza-16	Bentley-3	Johnson-24	4,107
Jul 24	CONNECTICUT	W 74- 65	8-0	3-5	11-5	McCoughtry-22	de Souza-10	McCoughtry-6	Greene-14	4,434
									Charles-14	
Aug 3	@Phoenix	L 76-82	8-0	3-6	11-6	McCoughtry-33	de Souza-11	McCoughtry-8	Taurasi-28	8,138
Aug 10	@Indiana	L 66-80	8-0	3-7	11-7	McCoughtry-17	de Souza-5	Bentley-5	Catchings-21	9,271
Aug 11	NEW YORK	L 82-88	8-1	3-7	11-8	McCoughtry-30	de Souza-10	McCoughtry-5	Pondexter-33	4,576
								Thomas-5		
Aug 14	@Connecticut	L 86-88	8-1	3-8	11-9	McCoughtry-33	de Souza-8	Herrington-6	Charles-25	5,206
							McCoughtry-8			
Aug 16	CONNECTICUT	W 88-57	9-1	3-8	12-9	McCoughtry-30	de Souza-15	McCoughtry-8	Castro Marques-18	4,435
Aug 18	WASHINGTON	W 76-58	10-1	3-8	13-9	Hayes-23	de Souza-8	Thomas-4	Latta-12	4,873
Aug 20	MINNESOTA	W 88-75	11-1	3-8	14-9	Hayes-23	de Souza-16	Bentley-6	M. Moore-23	4,855
Aug 23	@Washington	L 64-74	11-1	3-9	14-10	McCoughtry-17	de Souza-12	McCoughtry-8	Currie-15	7,088
Aug 24	CHICAGO	L 56- 67	11-2	3-9	14-11	McCoughtry-20	de Souza-16	McCoughtry-3	Delle Donne-25	7,412
Aug 28	WASHINGTON	L 80- 85(OT)	11-3	3-9	14-12	McCoughtry-23	de Souza-14	Bentley-7	Currie-15	4,415
									Hill-15	
									Latta-15	
Aug 31	@Chicago	L 68-85	11-3	3-10	14-13	Bentley-19	de Souza-9	Thomas-6	Fowles-18	6,047
Sep 2	LOS ANGELES	W 92-82	12-3	3-10	15-13	de Souza-27	Thomas-8	Bentley-11	Ogwumike-17	5,504
Sep 4	INDIANA	W 89-80(OT)	13-3	3-10	16-13	McCoughtry-30		McCoughtry-8	Catchings-22	4,019
Sep 6	@New York	W 70- 57	13-3	4-10	17-13	McCoughtry-16		McCoughtry-3	Braxton-17	7,021
Sep 8	PHOENIX	L 71- 79	13-4	4-10	17-14	McCoughtry-25		Herrington-5	Taurasi-25	9,740
Sep 11	@Connecticut	L77-78	13-4	4-11	17-15	McCoughtry-23		McCoughtry-7	Bass-15	5,724
Sep 13	@Chicago	L 82- 87	13-4	4-12	17-16	McCoughtry-29		Thomas-6	Prince-29	7,679
Sep 15	@San Antonio	L 68- 97	13-4	4-13	17-17	Bentley-17	Henry-10	Thomas-6	Adams-39	7,486
•						,	, -			•
2013	PLAYOFFS									
Date	Opponent	Team/Opp	Home	Road	Total	High Scoring	High Rebounds	High Assists	Opponent Scorii	ng Atten
Sep 19	WASHINGTON	L 56-71	0-1	0-0	0-1	McCoughtry-20	-	McCoughtry-3	Latta-14	3,862
Sep 21	@Washington	W 63-45	0-1	1-0	1-1	McCoughtry-20		Thomas-6	Hill-11	7,065
Sep 23	WASHINGTON	W 80-72	1-1	1-0 1-0	2-1	de Souza-18	de Souza-15 de Souza-14		Currie-22	4,078
סבן עס	NUIUNIITEAW	W OU- /2	1-1	I-U	Z-I		ue 3002d-14	McCoughtry-7	Luille-22	4,078
Son 75	INDIANA	W 84- 79	2-1	1-0	3-1	Hayes-18	Unrington 7	Unrrington F	Catchings 31	4,238
Sep 26	INDIANA	W 84- /9	∠-1	I-U	2-1	Hayes-23	Herrington-7	Herrington-5	Catchings-21	4,238
								McCoughtry-5		7.051

Sep 29

Oct 6

Oct 8

Oct 10

@Indiana

@Minnesota

@Minnesota

MINNESOTA

W 67-53

L 59-84

L 63-88

L77-86

2-0 4-1

2-2 4-3

2-2 4-4

2-1

2-1 2-1 4-2

2-1

2-2

McCoughtry-27

McCoughtry-17

McCoughtry-15

Hayes-20

Herrington-9

Henry-14

de Souza-8

de Souza-9

McCoughtry-3

Herrington-3

McCoughtry-4

Bentley-6

Catchings-24

M. Moore-23

Augustus-20

M. Moore-23

7,051

13.804

12,313

5,040

2012 REGULAR SEASON STATISTICS (19-15)

-FIELD GOALS---3-POINT FG--FREE THROWS---REBOUNDS---

PLAYER	G	GS	MIN	FG	FGA	PCT	FG	FGA	PCT	FT	FTA	PCT	OFF	DEF	TOT	AST	PF	DQ	STL	TO	BLK	PTS A	WG
McCoughtry	24	17	718	177	396	.447	28	83	.337	132	165	.800	50	69	119	69	56	0	60	95	27	514 2	21.4
Lyttle	34	34	1074	199	482	.413	28	110	.255	50	66	.758	46	212	258	85	100	1	82	88	23	476 1	4.0
Harding	34	32	1040	157	369	.425	14	58	.241	90	110	.818	16	79	95	153	47	0	46	70	7	418 1	2.3
de Souza	15	15	449	79	151	.523	0	0		16	23	.696	48	75	123	24	45	1	20	31	23	174 1	1.6
Hayes	34	17	787	90	231	.390	21	77	.273	92	117	.786	24	81	105	73	89	1	28	51	12	293	8.6
Price	34	33	904	108	212	.509	0	2	.000	71	118	.602	63	62	125	85	75	1	39	59	10	287	8.4
Henry	34	14	613	65	139	.468	0	0		32	42	.762	53	87	140	15	70	0	16	28	30	162	4.8
Kraayeveld	33	1	507	56	133	.421	35	87	.402	5	15	.333	17	75	92	28	32	0	14	26	16	152	4.6
Leuchanka	19	5	260	24	63	.381	0	1	.000	10	14	.714	16	36	52	12	34	0	9	28	9	58	3.1
Swanier	34	2	389	26	82	.317	5	30	.167	19	26	.731	5	41	46	66	24	0	15	41	0	76	2.2
Moore	8	0	43	6	9	.667	0	0		3	4	.750	5	5	10	0	8	0	0	6	0	15	1.9
Koehn	23	0	112	14	41	.341	13	39	.333	0	0		2	8	10	3	4	0	2	6	0	41	1.8
Paris	4	0	29	3	6	.500	0	0		0	4	.000	3	5	8	0	5	0	2	1	2	6	1.5
DREAM	34	-	6925	1004	2314	.434	144	487	.296	520	704	.739	348	835	1183	613	589	4	333	559	159	2672 7	8.6
OPPONENTS	34	-	6925	947	2282	.415	205	571	.359	477	616	.774	343	831	1174	573	654	5	313	600	123	2576 7	5.8

2012 PLAYOFFS / ALL ROUNDS COMBINED (1-2)

-FIELD GOALS---3-POINT FG--FREE THROWS---REBOUNDS---

PLAYER	G	GS	MIN	FG	FGA	PCT	FG	FGA	PCT	FT	FTA	PCT	OFF	DEF	TOT	AST	PF	DQ	STL	ТО	BLK	PTS AVG
Harding	3	3	114	23	54	.426	3	12	.250	8	9	.889	6	8	14	16	4	0	8	11	1	57 19.0
McCoughtry	3	3	100	21	51	.412	3	12	.250	9	11	.818	8	9	17	10	8	0	7	6	4	54 18.0
Lyttle	3	3	103	17	47	.362	0	5	.000	3	4	.750	7	14	21	2	11	0	9	5	2	37 12.3
de Souza	3	3	89	12	29	.414	0	0		2	2	1.000	7	12	19	1	14	0	2	4	2	26 8.7
Price	3	3	90	8	22	.364	0	0		8	11	.727	5	6	11	10	7	0	7	5	1	24 8.0
Hayes	3	0	49	4	11	.364	1	3	.333	4	4	1.000	2	5	7	5	10	0	5	5	1	13 4.3
Henry	3	0	30	3	4	.750	0	0		2	2	1.000	1	4	5	0	5	0	0	3	2	8 2.7
Swanier	2	0	6	2	3	.667	1	2	.500	0	0		0	0	0	0	1	0	0	0	0	5 2.5
Kraayeveld	3	0	19	1	1	1.000	1	1	1.000	0	0		2	1	3	1	5	0	0	1	1	3 1.0
DREAM	3	-	600	91	222	.410	9	35	.257	36	43	.837	38	59	97	45	65	0	38	42	14	227 75.7
OPPONENTS	3	-	600	87	188	.463	14	47	.298	56	78	.718	38	73	111	39	50	1	24	59	16	244 81.3

2012 GAME BY GAME RESULTS (19-15)

Date	Opponent	Team/Opp H			Total		-	_	Opponent Scori	-
May 19	@Indiana	L 84- 92	0-0	0-1	0-1	McCoughtry-26		Harding-6	Douglas-21	9,403
1 Aay 25	NEW YORK	W100-74	1-0	0-1	1-1	McCoughtry-23		McCoughtry-7	Pondexter-18	6,802
May 27	INDIANA	L 62-78	1-1	0-1	1-2	McCoughtry-21	Lyttle-9	Swanier-2 Price-2	Catchings-25	7,282
May 31	PHOENIX	W 81- 65	2-1	0-1	2-2	Kraayeveld-12 Lyttle-12	Kraayeveld-9	Price-6	Bonner-22	4,887
un 2	CHICAGO	L 92- 94(OT)	2-2	0-1	2-3	McCoughtry-33	Lyttle-4 Swanier-4	Harding-6	Prince-33	4,503
						Price-4				
un 5	@New York	L 74- 79	2-2	0-2	2-4	McCoughtry-21		Price-4	Pondexter-26	4,823
un 8	SAN ANTONIO	W 60-57	3-2	0-2	3-4	McCoughtry-16	Lyttle-9	McCoughtry-5	Young-21	4,501
un 10	@Connecticut	L73-92	3-2	0-3	3-5	McCoughtry-23	Lyttle-8	Harding-5	Charles-22	6,526
un 15	LOS ANGELES	W 92- 59	4-2	0-3	4-5	McCoughtry-31	Henry-9	Harding-6 Lyttle-6	Ogwumike-13	8,872
un 17	CONNECTICUT	L 73-75	4-3	0-3	4-6	Price-20	Lyttle-9	Price-6	Charles-23	4,323
un 19	NEW YORK	L 60-73	4-4	0-3	4-7	Harding-13 Lyttle-13	Lyttle-13	Price-5	Carson-14 Pondexter-14	4,134
un 24	@New York	W 74- 64	4-4	1-3	5-7	McCoughtry-23	McCoughtry-8	Swanier-9	Mitchell-16	6,754
lun 26	INDIANA	W 70- 58	5-4	1-3	6-7	McCoughtry-22	! Kraayeveld-10 Catchings-8 Douglas-8	Harding-5	Davenport-8	8,388
un 29	@Tulsa	W102-92	5-4	2-3	7-7	McCoughtry-24	Lyttle-8 Latta-16	Harding-7	G. Johnson-16	4,235
ul 1	@Chicago	L 69-71	5-4	2-4	7-8	McCoughtry-21	Lyttle-7	Hayes-3 Harding-3	Fowles-21	6,093
ul 7	@Phoenix	W100-93(20T)	5-4	3-4	8-8	Lyttle-31	Lyttle-10	Swanier-5	Bonner-27	7,948
ul 8	@Los Angeles	L 63-79	5-4	3-5	8-9	Lyttle-17	Henry-8	Harding-5	Toliver-19	11,019
ul 11	@Seattle	W 70- 59	5-4	4-5	9-9	Lyttle-21	Hayes-8	Harding-5	Stricklen-16	9,686
ul 13	@San Antonio	L 70- 91	5-4	4-6	9-10	Lyttle-21	Lyttle-12	Harding-6	Perkins-21	13,426
Aug 17	@Chicago	W 82-76	5-4	5-6	10-10	McCoughtry-25	McCoughtry-8	Lyttle-7	Prince-16	5,593
Aug 18	@Indiana	L 72- 86	5-4	5-7	10-11	McCoughtry-22 Price-6	de Souza-6 Lyttle-2	Harding-2	Douglas-29	9,302
								Swanier-2		
Aug 22	CHICAGO	W 82-71	6-4	5-7	11-11	Lyttle-24 Lyttle-7	Kraayeveld-7 Lyttle-5	Hayes-5	Fowles-22	4,010
								Swanier-5		
Aug 24	@Washington	W 81- 69	6-4	6-7	12-11	Price-19	de Souza-8	Harding-5 Hayes-5	Ajavon-20	9,697
Aug 25	MINNESOTA	L 74-84	6-5	6-7	12-12	Lyttle-14 McCoughtry-14	Lyttle-9	Harding-9	Augustus-23	7,224
Aug 28	TULSA	L 80- 84	6-6	6-7	12-13	de Souza-16 Lyttle-9	de Souza-9	Harding-7	Hodges-20	2,813
Aug 30	WASHINGTON	W 82- 59	7-6	6-7	13-13	de Souza-21	de Souza-10	Harding-5	Currie-14	3,381
Sep 2	CONNECTICUT	W 87-80	8-6	6-7	14-13	McCoughtry-24	Lyttle-13	Harding-4 Hayes-4 Lyttle-4	Lawson-16	5,020
Sep 5	INDIANA	W 71- 64	9-6	6-7	15-13	Harding-20	Lyttle-12	Harding-3	Douglas-23	4,112
ер 7	@Minnesota	L 93- 97(20T)	9-6	6-8	15-14	McCoughtry-30	Lyttle-11	Harding-7	Moore-23	9,308
iep 9	WASHINGTON	W 93- 68	10-6	6-8	16-14	Harding-15 Price-15	de Souza-10	Harding-9	Langhorne-12 Quinn-12	6,898
Sep 11	SEATTLE	W 77- 61	11-6	6-8	17-14	McCoughtry-23	de Souza-8	Harding-5 Hayes-5	Jackson-14	5,558
Бер 14	@Washington	W 82-74	11-6	7-8	18-14	McCoughtry-26	de Souza-8	McCoughtry-8	Currie-20	7,368
Sep 20	@Chicago	W 75- 66	11-6	8-8	19-14	McCoughtry-21	de Souza-10	Harding-8	Swords-16	4,188
Sep 23	@Connecticut	L 72- 92	11-6	8-9	19-15	Harding-16	Hayes-9	Harding-3	Lawson-21	9,143
								Hayes-3		

2012 PLAYOFFS

Date	Opponent	Team/Opp	Home	Road	Total	High Scoring H	ligh Rebounds	High Assists	Opponent Scori	ng Atten.
Sep 28	@Indiana	W 75- 66	0-0	1-0	1-0	Harding-23	Lyttle-9	Harding-7	Douglas-13	7,776
						McCoughtry-9				
Sep 30	INDIANA	L 88-103	0-1	1-0	1-1	McCoughtry-22	de Souza-9	Harding-6	Catchings-25	6,890
Oct 2	@Indiana	L 64-75	0-1	1-1	1-2	Harding-17	Harding-7	Price-4	Douglas-24	6,840
						do Sourza-7				

2011 REGULAR SEASON STATISTICS (20-14)

			-F	IELD (GOALS	33-P	OINT	FGF	REE T	HRO	NSF	REBOU	NDS										
PLAYER	G	GS	MIN	FG	FGA	PCT	FG	FGA	PCT	FT	FTA	PCT	OFF	DEF	TOT	AST	PF	DQ	STL	TO	BLK	PTS AVG	
McCoughtry	33	30	921	235	554	.424	19	72	.264	223	287	.777	53	120	173	84	99	0	72	104	32	712 21.6	
de Souza	32	32	877	171	343	.499	0	1	.000	36	55	.655	83	157	240	31	94	0	38	57	43	378 11.8	
Harding	34	33	1037	141	310	.455	10	33	.303	66	90	.733	17	92	109	162	60	0	34	81	6	358 10.5	
Lyttle	22	19	577	90	201	.448	2	7	.286	39	55	.709	41	97	138	47	46	0	52	44	12	221 10.0	
Price	34	21	797	108	208	.519	0	2	.000	73	120	.608	51	50	101	96	61	0	52	49	2	289 8.5	
Castro Marques	34	14	672	99	275	.360	17	80	.213	44	71	.620	15	43	58	57	38	0	13	54	4	259 7.6	
C. Miller	31	5	538	96	222	.432	15	45	.333	20	37	.541	22	37	59	43	64	0	18	31	1	227 7.3	
Bales	34	15	687	70	144	.486	6	17	.353	24	32	.750	35	125	160	42	56	1	15	16	53	170 5.0	
Paris	28	0	269	40	77	.519	0	1	.000	16	31	.516	38	50	88	10	45	0	8	8	11	96 3.4	
Lehning	18	0	218	13	27	.481	4	9	.444	8	13	.615	4	20	24	41	23	0	8	27	2	38 2.1	
Irvin	30	1	248	20	59	.339	0	5	.000	14	20	.700	32	44	76	14	48	0	6	16	15	54 1.8	
Mazzante	6	0	34	1	12	.083	1	12	.083	0	0		0	2	2	0	2	0	1	1	0	3 0.5	
DREAM	34	-	6875	1084	2432	.446	74	284	.261	563	811	.694	391	837	1228	627	636	1	317	511	181	2805 82.5	
OPPONENTS	34	_	6875	1006	2333	431	191	530	360	544	690	788	351	827	1178	588	694	3	269	593	183	2747 80 8	

2011 PLAYOFFS / ALL ROUNDS COMBINED (4-4)

	-FIELD GOALS3-POINT FGFREE THROWSREBOUNDS																						
PLAYER	G	GS	MIN	FG	FGA	PCT	FG	FGA	PCT	FT	FTA	PCT	OFF	DEF	TOT	AST	PF	DQ	STL	TO	BLK	PTS	AVG
McCoughtry	8	8	233	60	142	.423	6	20	.300	59	79	.747	13	31	44	12	30	1	24	22	7	185	23.1
Harding	8	8	302	43	110	.391	4	16	.250	26	35	.743	4	20	24	47	19	0	15	13	2	116	14.5
Castro Marques	8	3	205	43	95	.453	15	28	.536	8	18	.444	2	14	16	8	17	0	5	7	0	109	13.6
de Souza	5	5	167	25	59	.424	0	0		5	10	.500	21	36	57	7	20	0	3	7	6	55	11.0
Lyttle	8	8	234	34	87	.391	0	2	.000	12	16	.750	22	38	60	8	19	1	18	15	5	80	10.0
Price	8	8	241	22	47	.468	0	3	.000	16	24	.667	19	23	42	28	24	0	13	8	2	60	7.5
Bales	8	0	128	10	26	.385	3	7	.429	1	2	.500	9	31	40	7	13	0	2	10	6	24	3.0
C. Miller	8	0	64	4	20	.200	1	5	.200	1	2	.500	1	9	10	7	4	0	4	4	0	10	1.3
Irvin	3	0	8	1	1	1.000	1	1	1.000	0	0		0	2	2	0	2	0	0	0	1	3	1.0
Paris	5	0	18	1	2	.500	0	0		1	2	.500	4	1	5	0	3	0	2	2	1	3	0.6
TEAM	8	-	1600	243	589	.413	30	82	.366	129	188	.686	95	205	300	124	151	2	86	94	30	645	80.6
OPPONENTS	8	-	1600	227	543	.418	43	109	.394	139	174	.799	87	210	297	137	160	0	53	130	48	636	79.5

2011 GAME BY GAME RESULTS (20-14)

Date	Opponent	Team/Opp H	lome Roa	ad	Total	High Scoring H	ligh Rebounds	High Assists	Opponent Scori	ng Atten
Jun 5	NEW YORK	L 88-94(OT)	0-1	0-0	0-1	Castro Marques-i	19 Lyttle-11	Harding-9	Pierson-25	8,038
Jun 9	WASHINGTON	L 90-98 (OT)	0-2	0-0	0-2	de Souza-20	de Souza-15	Castro Marques-	5 Langhorne-30	5,020
Jun 11	@San Antonio	L74-86	0-2	0-1	0-3	McCoughtry-19	de Souza-14	Harding-4	Adams-32	9,140
Jun 14	@New York	W 79-58	0-2	1-1	1-3	McCoughtry-18	Bales-7 Irvin-7	Lehning-6	Carson-21	5,725
Jun 17	@Minnesota	L 85-96	0-2	1-2	1-4	McCoughtry-27	de Souza-11	Castro Marques-	4 Augustus-25	7,556
Jun 19	MINNESOTA	L 64-77	0-3	1-2	1-5	Harding-14	de Souza-12	Harding-3 C. Miller-3	Augustus-19	7,274
Jun 21	CHICAGO	W 71-68	1-3	1-2	2-5	McCoughtry-14	Paris-8 McCoughtry-8	Harding-6	Fowles-21	6,154
Jun 24	PHOENIX	L 83-92	1-4	1-2	2-6	McCoughtry-24	Paris-8	Harding-4	Taurasi-20	5,492
Jun 26	SAN ANTONIO	L 86-92	1-5	1-2	2-7	C. Miller-19	Paris-11	Price-5	Perkins-25	5,718
Jun 30	NEW YORK	W 87-81	2-5	1-2	3-7	de Souza-27	de Souza-15	McCoughtry-4 C. Miller-4	Pondexter-24	4,423
Jul 9	@Chicago	L 69-81	2-5	1-3	3-8	McCoughtry-17	McCoughtry-8	McCoughtry-6	Prince-24	5,679
Jul 13	@New York	L 69-91	2-5	1-4	3-9	McCoughtry-17	de Souza-7	Lehning-3	Powell-20	14,314
Jul 16	CHICAGO	W 76-68	3-5	1-4	4-9	McCoughtry-24	de Souza-8 Bales-8	Price-10	Fowles-20	7,413
Jul 19	INDIANA	W 84-74	4-5	1-4	5-9	Harding-19	de Souza-11	Harding-5	Catchings-22	7,645
Jul 20	@Washington	W 86-79	4-5	2-4	6-9	McCoughtry-33	Irvin-11	McCoughtry-3 Price-3	Langhorne-24	13,954
Jul 26	@Tulsa	W 76-68	4-5	3-4	7-9	McCoughtry-37	Bales-9	Harding-3 Lehning-3	Cambage-16	3,435
Jul 28	LOS ANGELES	W 89-80	5-5	3-4	8-9	McCoughtry-22	McCoughtry-11	McCoughtry-7	Hoffman-16	6,701
Jul 31	@Connecticut	L 92-99	5-5	3-5	8-10	McCoughtry-36	de Souza-9	Castro Marques-6	5 Montgomery-19	6,955
Aug 2	NEW YORK	L75-85	5-6	3-5	8-11	McCoughtry-24	McCoughtry-6 Price-6	Harding-9	Pierson-20	4,573
Aug 7	SEATTLE	W 70-53	6-6	3-5	9-11	McCoughtry-17	de Souza-7 Lyttle-7	Harding-7	Cash-16	7,337
Aug 9	@Washington	W 72-70	6-6	4-5	10-11	McCoughtry-19	de Souza-12	McCoughtry-5	Ajavon-28	9,536
Aug 11	@Phoenix	L 95-109	6-6	4-6	10-12	McCoughtry-25	de Souza-7	Bales-4	Bonner-25	7,940
Aug 13	@Seattle	W 92-63	6-6	5-6	11-12	Castro Marques- McCoughtry-17	17 McCoughtry-6	Price-4	Smith-15	9,686
Aug 16	@Los Angeles	W 84-79	6-6	6-6	12-12	McCoughtry-23	de Souza-13	Price-8	Milton-Jones-19	7,522
Aug 19	CONNECTICUT	W 94-88 (OT)	7-6	6-6	13-12	McCoughtry-26	McCoughtry-12	Harding-5	Jones-21	7,225
Aug 21	@Connecticut	L 87-96	7-6	6-7	13-13	McCoughtry-22	de Souza-10	Harding-9	Montgomery-21	6,636
Aug 23	@Chicago	W 83-80	7-6	7-7	14-13	McCoughtry-22	McCoughtry-7	Harding-9	Fowles-20	2,876
Aug 27	@Indiana	W 86-80	7-6	8-7	15-13	McCoughtry-20		Castro Marques-	3 Catchings-22	9,242
Aug 30	INDIANA	W 92-90	8-6	8-7	16-13	McCoughtry-28	Lyttle-11	Harding-6	Phillips-21	6,467
Sep 1	@Washington	L 81-85	8-6	8-8	16-14	McCoughtry-30	Irvin-7	Harding-8	Langhorne-25	7,954
Sep 2	WASHINGTON	W 95-73	9-6	8-8	17-14	Price-19	Lyttle-8	Harding-7	Thomas-19	6,579
Sep 4	TULSA	W 73-52	10-6	8-8	18-14	McCoughtry-19	Bales-6 Price-6	Harding-10	Jackson-15	7,661
Sep 6	CONNECTICUT	W 85-74	11-6	8-8	19-14	McCoughtry-35	Lyttle-12	Harding-8	Charles-17	6,558
Sep 11	@Indiana	W 93-88	11-6	9-8	20-14	McCoughtry-32	Bales-11	Tied with-4	Douglas-30	11,521

2011 PLAYOFFS

Date	Opponent	Team/Opp	Home	Road	Total	High Scoring	High Rebounds	High Assists	Opponent Scoring	Atten.
SEP 16	@CONNECTICUT V	V 89-84	0-0	1-0	1-0	HARDING-21	LYTTLE-11	PRICE-5	JONES-16 MONTGOMERY-16	7,373
SEP 18	CONNECTICUT	W 69-64	1-0	1-0	2-0	TIED WITH-12	DE SOUZA-10	HARDING-6	JONES-15	6,887
SEP 22	@INDIANA	L 74-82	1-0	1-1	2-1	HARDING-17	DE SOUZA-13	HARDING-7	SMITH-25	8,253
SEP 25	INDIANA	W 94-77	2-0	1-1	3-1	CASTRO MARQUES-30	LYTTLE-7 PRICE-7	HARDING-7	DOUGLAS-25	8,052
SEP 27	@INDIANA	W 83-67	2-0	2-1	4-1	MCCOUGHTRY-26	LYTTLE-11	HARDING-6	DOUGLAS-16	9,036
OCT 2	@MINNESOTA	L 74-88	2-0	2-2	4-2	MCCOUGHTRY-33	BALES-9	HARDING-5	BRUNSON-26	15,258
OCT 5	@MINNESOTA	L 95-101	2-0	2-3	4-3	MCCOUGHTRY-38	DE SOUZA-10	HARDING-7	AUGUSTUS-36	15,124
OCT 7	MINNESOTA	L 67-73	2-1	2-3	4-4	MCCOUGHTRY-22	DE SOUZA-15	HARDING-7	AUGUSTUS-16	11,543



2010 REGULAR SEASON STATISTICS (19-15)

-FIELD GOALS3-POINT FGFREE THROWSREE	BOUNDS
--------------------------------------	--------

PLAYER G GS MIN FG FGA PCT FG FGA PCT FT FTA PCT OFF DEF TOT AST PF DQ STL TO BLK PTS AVG McCoughtry .408 .262 .803 716 21.1 Castro Margues 34 .444 .295 .659 575 16.9 Lyttle .484 .725 411 12.8 de Souza .484 .547 421 12.4 Price .000 .387 .594 166 4.9 Leuchanka .476 .200 .744 133 4.2 Bales .433 .417 .796 132 3.9 Lehning .453 .361 .467 123 3.7 K. Miller .880 107 3.6 C. Miller .400 .192 .857 3.1 Raven .244 .278 .875 1.5 DREAM 6850 1087 2449 .444 131 453 .289 598 843 .709 1319 666 304 569 2903 85.4 **OPPONENTS** 6850 1019 2345 .435 163 509 .320 625 823 .759 1161 630 323 578 2826 83.1

2010 PLAYOFFS / ALL ROUNDS COMBINED (4-3)

PLAYER	G	GS	MIN	FG%	3p%	FT%	OFF	DEF	TOT	APG	SPG	BPG	TO	PF	PPG
McCoughtry	7	7	30.9	.462	.455	.797	2.00	3.40	5.40	2.3	2.00	.57	3.14	4.40	26.7
Castro Marques	7	7	32.1	.471	.407	.478	.30	2.10	2.40	2.0	.14	.14	2.00	2.60	16.9
Lyttle	7	7	25.4	.500	.000	.889	2.70	6.90	9.60	1.7	2.00	1.14	1.86	4.00	10.6
de Souza	7	1	25.7	.500	.000	.800	2.00	6.30	8.30	1.1	.71	2.29	1.00	4.10	10.3
Price	7	6	25.7	.342	.000	.600	1.70	1.00	2.70	3.6	.86	.00	1.57	2.60	5.0
Leuchanka	7	0	9.6	.556	.500	.500	.60	1.40	2.00	.4	.43	.14	.29	2.10	3.4
Lehning	7	0	13.1	.368	.250	.500	.10	1.70	1.90	2.6	.43	.00	.43	.60	2.9
K. Miller	4	0	6.8	.750	.500	1.000	.30	.30	.50	1.5	.25	.00	.75	.50	2.5
C. Miller	7	7	25.7	.391	.263	.789	1.30	1.40	2.70	3.3	1.29	.00	2.00	2.10	10.6
Bales	7	0	7.3	.625	.000	.000	.40	1.30	1.70	.4	.29	1.00	.29	1.30	1.4
Raven	4	0	1.0	.000	.000	.750	.30	.00	.30	.0	.00	.00	.25	.50	.8
DREAM	7	0	200.0	.457	.366	.720	11.4	25.7	37.1	18.3	8.3	5.3	13.4	24.4	89.6
Opponents	7	0	200.0	.435	.328	.745	9.4	21.4	30.9	16.0	7.0	3.3	15.1	23.4	84.0

2010 GAME BY GAME RESULTS (19-15)

Date	Opponent	Team/Opp H			Total		sh Rebounds	-	Opponent Scori	-
May 15	@San Antonio	W 75-70	0-0	1-0	1-0	Castro Marques-23	de Souza-15	Lehning-6	Hammon-20	9,409
May 16	INDIANA	W 66-62	1-0	1-0	2-0	de Souza-14 Price-14	de Souza-11	K. Miller-6	Catchings-18	7,337
May 21	CONNECTICUT	W 97-82	2-0	1-0	3-0	McCoughtry-32	Lyttle-17	Lehning-10	Charles-22	4,092
May 23	@New York	W 86-77	2-0	2-0	4-0	McCoughtry-21	Bales-10 de Souza-10	McCoughtry-6	Pondexter-21	9,548
May 28	@Phoenix	W 96-93	2-0	3-0	5-0	McCoughtry-28	Lyttle-17	Lehning-5	Taurasi-30	7,986
May 30	@ Los Angeles	W 101-82	2-0	4-0	6-0	McCoughtry-32	de Souza-13	Castro Marques- Lehning-5	5 Parker-33	8,404
Jun 1	@Seattle	L 72-90	2-0	4-1	6-1	McCoughtry-16	Lyttle-6	McCoughtry-3	Jackson-32	7,586
Jun 4	CHICAGO	L 70-80	2-1	4-1	6-2	Castro Marques-18	de Souza-7	Lehning-6	Fowles-19	5,655
Jun 5	@Washington	W 86-79 (OT)	2-1	5-1	7-2	de Souza-23 McCoughtry-23	Lyttle-17	Castro Marques- K. Miller-6	5 Langhorne-23	8,986
Jun 11	@New York	L 79-91	2-1	5-2	7-3	de Souza-21	Lyttle-14	K. Miller-6	Pondexter-25	8,332
Jun 13	SAN ANTONIO	W 90-83	3-1	5-2	8-3	Lyttle-24	Lyttle12	Lehning-8	Young-24	6,050
Jun 15	@Chicago	W 93-86	3-1	6-2	9-3	Castro Marques-31	de Souza-13	Lehning-9	Perkins-25	3,292
Jun 19	@Indiana	L 91-94	3-1	6-3	9-4	Castro Marques-21 McCoughtry-21	Lyttle-20	McCoughtry-5	Catchings-17 Douglas-17	8,187
Jun 23	TULSA	W 96-90	4-1	6-3	10-4	McCoughtry-29	Lyttle-12	Castro Marques-I	B Robinson-17	9,598
Jun 27	LOS ANGELES	W 89-81	5-1	6-3	11-4	Castro Marques-25	Lyttle-11	Lehning-5 McCoughtry-5	Milton-Jones-19 Toliver-19	7,855
Jun 29	PHOENIX	W 94-88	6-1	6-3	12-4	McCoughtry-18	Leuchanka-9	K. Miller-8	Taylor-31	4,073
Jul 1	MINNESOTA	W 76-58	7-1	6-3	13-4	Castro Marques-22	Lyttle-14	Lehning-5	Augustus-17	4,020
Jul 3	CHICAGO	L 82-88	7-2	6-3	13-5	McCoughtry-20	de Souza-15	Lyttle-3 K. Miller-3	Fowles-22	6,920
Jul 7	CONNECTICUT	W 108-103 (OT)	8-2	6-3	14-5	Castro Marques-32 McCoughtry-32	de Souza-13	Lehning-8	Charles-27	5,305
Jul 14	@Minnesota	L 81-83	8-2	6-4	14-6	McCoughtry-25	de Souza-20	Lehning-6	Augustus-22	12,311
Jul 16	@Indiana	L70-89	8-2	6-5	14-7	McCoughtry-27	Leuchanka-7	Lehning-3	Catchings-23	7,532
Jul 17	@Connecticut	L 80-96	8-2	6-6	14-8	McCoughtry-27	Lyttle-11	Castro Marques- Price-5	5 Charles-22	7,378
Jul 21	@Washington	L 72-82	8-2	6-7	14-9	McCoughtry-23	Lyttle-8	Castro Marques-	5 Langhorne-24	14,347
Jul 25	NEW YORK	W 82-75	9-2	6-7	15-9	McCoughtry-28	de Souza-10	McCoughtry-6	Pondexter-26	7,030
							McCoughtry-10			
Jul 27	@Tulsa	W105-89	9-2	7-7	16-9	Castro Marques-23	Lyttle-14	Lehning-6	Latta-23	3,800
Jul 30	@Connecticut	W 94-62	9-2	8-7	17-9	McCoughtry-20	de Souza-13	Price-5 K. Miller-5	Jones-16	7,003
Aug 1	INDIANA	W 90-74	10-2	8-7	18-9	Castro Marques-22	Lyttle8	Lehning-7 McCouhgtry-7	Catchings-24	6,270
Aug 3	WASHINGTON	L78-86	10-3	8-7	18-10	McCoughtry-30	Lyttle-9	Lehning-6	K. Smith-18	9,072
Aug 6	@Indiana	L 93-95	10-3	8-8	18-11	McCoughtry-31	Lyttle-8	Lehning-6	Catchings-30	9.214
Aug 10	SEATTLE	L70-80	10-4	8-8	18-12	McCoughtry-16	Lyttle-17	Lehning-6	Jackson-14 Wright-14	6,042
Aug 13	NEW YORK	L 83-90	10-5	8-8	18-13	McCoughtry-22	Lyttle-13	Lehning-8	Pondexter-31	6,025
Aug 14	@ Chicago	W 98-74	10-5	9-8	19-13	de Souza-17	Bales-12	C. Miller-6 Price-6	Prince-18	4,214
Aug 17	CHICAGO	L79-84	10-6	9-8	19-14	Castro Marques-19	Leuchanka-11	Lehning-4 Lyttle-4 C. Miller-4	Fowles-18	5,209
Aug 22	WASHINGTON	L 81-90	10-7	9-8	19-15	McCoughtry-19	Lyttle-11	Lyttle-6	Currie-20	9,570
Aug 22	WASHINGTON	L 81-90	10-7	9-8	19-15	McCoughtry-19	Lyttle-11			Currie-20

88

2010 PLAYOFFS / ALL ROUNDS COMBINED (4-3)

Date	Opponent	Team/Opp	Home	Road	Total	High Scoring	High Rebounds	High Assists	Opponent Scoring	Atten
AUG 25	@WASHINGTON	W 95-90	0-0	1-0	1-0	MCCOUGHTRY-28	LYTTLE-9	PRICE-8	COLEMAN-18	10,322
							DE SOUZA - 9			
AUG 27	WASHINGTON	W 101-77	1-0	1-0	2-0	CASTRO MARQUES-21	LYTTLE-10	LEHNING-9	AJAVON-20	7,890
						MCCOUGHTRY - 21				
SEP 5	@NEW YORK	W 81-75	1-0	2-0	2-0	MCCOUGHTRY-21	LYTTLE-13	LEHNING-5	PONDEXTER-24	14,248
SEP 7	NEW YORK	W 105-93	2-0	2-0	4-0	MCCOUGHTRY-42	DE SOUZA-6	CASTRO MARQUE	S-5 PONDEX	TER-36
9,045										
SEP 12	@SEATTLE	L 77-79	2-0	2-1	4-1	MCCOUGHTRY-19	LYTTLE-14	PRICE-3	JACKSON-26	15,084
						CASTRO MARQUES-19				
SEP 14	@SEATTLE	L 84-87	2-0	2-2	4-2	MCCOUGHTRY-21	MCCOUGHTRY-9	C. MILLER-8	JACKSON-26	13,898
						CASTRO MARQUES-21				
SEP 15	SEATTLE	L 84-87	2-1	2-2	4-3	MCCOUGHTRY-35	DE SOUZA-14	C. MILLER-5	CASH-18	10,522

2009 REGULAR SEASON STATISTICS (18-16)

-FIELD GOALS3-POINT FGFREE THROWSREBOUNDS	
---	--

PLAYER	G	GS	MIN	FG	FGA	PCT	FG	FGA	PCT	FT	FTA	PCT	OFF	DEF	TOT	AST	PF	DQ	STL	TO	BLK	PTS AVG
Castro Marques	34	33	915	184	445	.413	49	142	.345	71	91	.780	20	55	75	67	75	0	36	83	2	488 14.4
Holdsclaw	25	25	708	132	319	.414	6	30	.200	78	93	.839	29	80	109	56	60	0	34	74	7	348 13.9
Lyttle	34	31	931	184	363	.507	0	1	.000	75	101	.743	72	182	254	51	105	2	68	64	22	443 13.0
McCoughtry	34	10	735	160	336	.476	15	51	.294	100	135	.741	35	70	105	71	92	2	74	72	12	435 12.8
de Souza	34	34	928	170	322	.528	0	0		62	95	.653	119	190	309	38	117	1	32	70	44	402 11.8
Latta	24	0	350	45	110	.409	18	50	.360	38	46	.826	3	13	16	34	32	0	13	26	1	146 6.1
Snow	34	2	503	67	140	.479	0	2	.000	51	67	.761	40	105	145	17	73	0	15	39	17	185 5.4
Teasley	10	10	234	12	30	.400	7	17	.412	8	10	.800	2	15	17	35	28	0	9	12	1	39 3.9
Miller	34	5	407	50	122	.410	8	27	.296	23	26	.885	20	30	50	33	37	0	12	31	2	131 3.9
Lacy	32	0	362	35	107	.327	4	19	.211	22	33	.667	32	38	70	9	57	0	9	24	7	96 3.0
Lehning	34	20	707	36	93	.387	6	30	.200	24	31	.774	19	60	79	127	44	0	18	54	3	102 3.0
Price (TOT)	33	0	422	32	84	.381	0	0		29	50	.580	32	43	75	30	44	0	15	27	3	93 2.8
Price (ATL)	11	0	98	5	14	.357	0	0		6	10	.600	7	9	16	4	12	0	3	9	2	16 1.5
Young	11	0	72	9	27	.333	1	5	.200	11	17	.647	6	8	14	5	9	0	6	9	1	30 2.7
DREAM	34	-	6950	1089	2428	.449	114	374	.305	569	755	.754	404	855	1259	547	741	5	329	590	121	2861 84.1
OPPONENTS	34	-	6950	996	2363	.421	181	530	.342	624	807	.773	353	821	1174	615	700	4	347	601	133	2797 82.3

2009 PLAYOFFS / ALL ROUNDS COMBINED (0-2)

PLAYER	G	GS	MIN	FG%	3P%	FT%	OFF	DEF	TOT	APG	SPG	BPG	TO	PF	PPG
MCCOUGHTRY	2	2	29.0	.484	.571	.667	.50	5.00	5.50	3.0	1.00	.00	6.00	3.50	19.0
CASTRO MARQUES	2	2	25.5	.500	.500	.706	.50	1.00	1.50	4.5	.00	.00	2.00	2.50	16.0
LATTA	2	2	37.5	.400	.333	.889	1.00	1.00	2.00	2.5	.50	.00	1.50	2.50	13.5
DE SOUZA	2	2	27.0	.556	.000	.750	2.50	4.50	7.00	1.0	2.00	1.00	5.00	5.00	11.5
LYTTLE	2	2	25.5	.412	.000	.429	1.50	3.50	5.00	2.0	2.00	.00	2.00	4.00	8.5
PRICE	2	0	15.5	.333	.000	.571	1.50	1.50	3.00	2.0	2.00	.00	1.00	1.00	5.0
SNOW	2	0	16.5	.300	.000	.600	1.50	2.50	4.00	.5	.00	1.00	1.00	1.50	4.5
C. MILLER	2	0	6.5	.600	1.000	.000	.00	.00	.00	1.0	.00	.00	.50	.00	3.5
HOLDSCLAW	1	0	13.0	.250	.000	1.000	2.00	1.00	3.00	.0	.00	.00	3.00	2.00	3.0
LACY	2	0	11.5	.000	.000	.500	.50	.50	1.00	.0	.00	.00	.00	1.50	1.0
DREAM	2	0	200.0	.430	.414	.667	10.5	20.0	30.5	16.5	7.5	2.0	21.0	22.5	84.0
OPPONENTS	2	0	200.0	.500	.385	.829	8.5	25.0	33.5	23.0	8.5	3.0	17.0	28.0	94.0

2009 GAME BY GAME RESULTS (18-16)

Date	Opponent	Team/Opp	Home	Road	Total	High Scoring	High Rebounds	High Assists	Opponent Scorin	g Atten.	
JUN 6	INDIANA	W 87-86 (20T)	1-0	0-0	1-0	HOLDSCLAW-23	DE SOUZA-17	HOLDSCLAW-4 TEASLEY-4	DOUGLAS-22	8,709	
JUN 7	@WASHINGTON	L 71- 77	1-0	0-1	1-1	MILLER-17	DE SOUZA-6	LEHNING-4	BEARD-27	11,759	
JUN 12	@CHICAGO	L 73-81	1-0	0-2	1-2	C. MARQUES-20	DE SOUZA-8	MILLER-4	DUPREE-23	5,689	
JUN 14	@CONNECTICUT	W 67-62	1-0	1-2	2-2	LYTTLE-20	LYTTLE-15	TEASLEY-5	WHALEN-16	6,429	
JUN 19	WASHINGTON	W 93-81	2-0	1-2	3-2	LYTTLE-20	LYTTLE-13	TEASLEY-4	BEARD-20	6,050	
JUN 21	NEW YORK	L 81-93	2-1	1-2	3-3	HOLDSCLAW-17	LYTTLE-9	TEASLEY-5	CHRISTON-17	5,624	
JUN 23	CHICAGO	L 98-99 (OT)	2-2	1-2	3-4	MCCOUGHTRY-26	DE SOUZA-7	MCCOUGHTRY-8		10,351	
JUN 26	DETROIT	W 96-86	3-2	1-2	4-4	HOLDSCLAW-28	DE SOUZA-13	TEASLEY-11	ZELLOUS-25	5,935	
JUN 27	@CONNECTICUT	L 68-82	3-2	1-3	4-5	C. MARQUES-16	SNOW-9	LEHNING-4	JONES-24	6,264	
JUN 30	MINNESOTA	L 85-91	3-3	1-3	4-6	C. MARQUES-31	DE SOUZA-10	LEHNING-4	WIGGINS-23	7,686	
JUL 3	WASHINGTON	W 72-65	4-3	1-3	5-6	HOLDSCLAW-18	LACY-8	HOLDSCLAW-8	BEARD-16	5,456	
						SNOW-8				-,	
JUL 5	@INDIANA	L74-78	4-3	1-4	5-7	LYTTLE-18	DE SOUZA-8	LEHNING-4 MCCOUGHTRY-4	SUTTON-BROWN-22	7,024	
JUL7	CONNECTICUT	W 72-67	5-3	1-4	6-7	HOLDSCLAW-19	DE SOUZA-17	LEHNING-7	JONES-14 WHITE-14	6,225	
JUL 11	@NEW YORK	L 69-71	5-3	1-5	6-8	C. MARQUES-18	DE SOUZA-8 C. MARQUES-8 HOLDSCLAW-8	C. MARQUES-6	CHRISTON-18	8,732	
JUL 15	@MINNESOTA	W 91-77	5-3	2-5	7-8	HOLDSCLAW-28	LYTTLE-10	LEHNING-5	ANOSIKE-22	11,245	
JUL 17	@INDIANA	L 79-84	5-3	2-6	7-9	DE SOUZA-23	DE SOUZA-14	C. MARQUES-3 LEHNING-3	DOUGLAS-25	7,975	
JUL 19	@NEW YORK	L 86-89	5-3	2-7	7-10	HOLDSCLAW-26	DE SOUZA-10	DE SOUZA-3	CHRISTON-32	8,560	
JUL 22	@DETROIT	W 98-95 (OT)	5-3	3-7	8-10	LATTA-22	SNOW-12	HOLDSCLAW-4	BRAXTON-25	14,439	
JUL30	PHOENIX	W106-76	6-3	3-7	9-10	MCCOUGHTRY-17	DE SOUZA-14	LEHNING-5	T. SMITH-15	7,827	
AUG 1	NEW YORK	W 89-83	7-3	3-7	10-10	HOLDSCLAW-18 LEHNING-3	HOLDSCLAW-7 LYTTLE-7	LATTA-3	CHRISTON-23	6,103	
AUG 6	@SAN ANTONIO	W 92-84	7-3	4-7	11-10	HOLDSCLAW-21	LYTTLE-10	LEHNING-7	HAMMON-26	5,042	
AUG 8	CHICAGO	L 80-82	7-4	4-7	11-11	LATTA-18	DE SOUZA-15	LATTA-3 MILLER-3	THORN-20	5,424	
AUG 13	DETROIT	W 80-75	8-4	4-7	12-11	C. MARQUES-16	DE SOUZA-13	LEHNING-5	NOLAN-20	5,641	
AUG 15	SEATTLE	W 88-79	9-4	4-7	13-11	LYTTLE-20	DE SOUZA-12	LEHNING-6	JACKSON-25	8,751	
AUG 20	SAN ANTONIO	W 93-87	10-4	4-7	14-11	MCCOUGHTRY-34	DE SOUZA-11	LEHNING-6	HAMMON-23	5,848	
AUG 23	LOS ANGELES	L 87-91	10-5	4-7	14-12	C. MARQUES-26	DE SOUZA-9	C. MARQUES-4 LEHNING-4	PARKER-23	11,304	
AUG 25	SACRAMENTO	W 103-83	11-5	4-7	15-12	C. MARQUES-30	LYTTLE-9	LEHNING-10	BRUNSON-15	5,159	
AUG 27	@DETROIT	L 83-87	11-5	4-8	15-13	C. MARQUES-19	DE SOUZA-13	MCCOUGHTRY-5	NOLAN-29	5,695	
AUG 29	@SEATTLE	L 84-91 (20T)	11-5	4-9	15-14	MCCOUGHTRY-16	LYTTLE-11	LEHNING-4 MCCOUGHTRY-4	WRIGHT-25	9,089	
SEP1	@LOS ANGELES	W 84-79	11-5	5-9	16-14	C. MARQUES-27	DE SOUZA-7 LYTTLE-7	DE SOUZA-3 LATTA-3	LESLIE-24	8,756	
SEP 4	@SACRAMENTO	W 98-90	11-5	6-9	17-14	DE SOUZA-27	DE SOUZA-13	MCCOUGHTRY-10	POWELL-23	6,517	
SEP 5	@PHOENIX	L 82-100	11-5	6-10	17-15	DE SOUZA-23	SNOW-7	LEHNING-10	BONNER-20	10,424	
SEP 11	CONNECTICUT	W 88-64	12-5	6-10	18-15	MCCOUGHTRY-18	DE SOUZA-14	LYTTLE-5	GRUDA-16	8,644	
SEP 12	@WASHINGTON	L 64-82	12-5	6-11	18-16	MCCOUGHTRY-19	MCCOUGHTRY-13	DE SOUZA-3 C. MARQUES-3	HARDING-25	11,987	
2009	C.MARQUES-3 2009 PLAYOFFS / ALL ROUNDS COMBINED (0-2)										

Date	Opponent	Team/Opp	Home	Road	Total	High Scoring	High Rebounds	High Assists	Opponent Scoring	Atten.
SEP 16	@DETROIT	L 89-94	0-0	0-1	0-1	C. MARQUES-25	LYTTLE-9	C. MARQUES-7	NOLAN-25	6,122
SEP 18	DETROIT	L 79-94	0-1	0-1	0-2	LATTA-21	DE SOUZA-7	LATTA-3	NOLAN-22	4,780
							PRICE-3			

2008 REGULAR SEASON STATISTICS (4-30)

			-F	IELD	GOALS	S3-P	OINT	FGF	REE T	'HRO'	WSF	REBOU	NDS									
PLAYER	G	GS	MIN	FG	FGA	PCT	FG	FGA	PCT	FT	FTA	PCT	OFF	DEF	TOT	AST	PF	DQ	STL	TO	BLK	PTS AVG
Lennox	34	33	1010	207	499	.415	63	176	.358	118	138	.855	36	107	143	81	92	0	45	114	3	595 17.5
Latta	34	31	960	124	343	.362	55	160	.344	85	106	.802	13	59	72	123	83	0	45	61	1	388 11.4
de Souza	12	8	277	48	82	.585	0	0		16	26	.615	39	40	79	8	48	2	17	20	21	112 9.3
Castro Marques	29	20	671	96	272	.353	29	94	.309	48	59	.814	10	55	65	52	39	0	27	57	6	269 9.3
Young	33	15	745	80	240	.333	13	40	.325	67	97	.691	44	95	139	41	97	2	30	59	10	240 7.3
Feenstra	33	4	462	77	144	.535	0	0		66	88	.750	43	87	130	10	91	1	3	58	27	220 6.7
Lovelace	15	7	258	36	89	.404	10	24	.417	9	13	.692	20	34	54	15	34	2	17	18	10	91 6.1
Lacy	33	22	605	74	190	.389	4	21	.190	37	55	.673	35	54	89	27	97	1	18	37	6	189 5.7
Little	13	2	221	21	50	.420	4	10	.400	16	27	.593	18	22	40	9	34	0	10	18	7	62 4.8
Terry (TOT)	22	8	299	37	81	.457	0	0		20	33	.606	28	41	69	12	55	0	10	43	11	94 4.3
Terry (ATL)	20	8	275	36	76	.474	0	0		20	33	.606	27	37	64	10	52	0	10	37	11	92 4.6
Bales (TOT)	31	9	515	44	110	.400	3	8	.375	28	40	.700	27	97	124	13	55	0	20	13	43	119 3.8
Bales (ATL)	17	9	389	30	74	.405	1	3	.333	21	31	.677	20	82	102	11	37	0	15	10	29	82 4.8
Mann	13	8	223	18	44	.409	4	8	.500	5	5	1.000	9	10	19	14	23	0	8	14	4	45 3.5
Haynie	33	3	486	30	95	.316	10	32	.313	24	32	.750	15	41	56	82	41	0	30	47	4	94 2.8
Strother	21	0	160	12	34	.353	7	19	.368	8	12	.667	5	8	13	7	17	0	5	3	3	39 1.9
Nnamaka	12	0	84	6	26	.231	2	11	.182	2	3	.667	6	6	12	2	11	0	5	4	0	16 1.3
DREAM	34		6825	895	2258	.396	202	598	.338	542	725	.748	340	737	1077	492	796	8	285	593	142	2534 74.5
OPPONENTS	34		6825	1014	2254	.450	172	502	.343	679	918	.740	401	864	1265	684	726	2	310	561	134	2879 84.7

2008 GAME BY GAME RESULTS (4-30)

Date	Opponent	Team/Opp	Home	Road	Total	High Scoring	High Rebounds	High Assists	Opponent Scori	ng Atten
MAY 17	@CONNECTICUT	L 67-100	0-0	0-1	0-1	LENNOX-17	LENNOX-7 HAYNIE-7	LOVELACE-5	WHITMORE-22	7,420
MAY 23	DETROIT	L 76-88	0-1	0-1	0-2	LENNOX-21	DE SOUZA-18	LATTA-3	NOLAN-33	10,185
MAY 25	LOS ANGELES	L 56-74	0-2	0-1	0-3	C.MARQUES-17	DESOUZA-6	HAYNIE-4	MILTON-JONES-15	10,039
							FEENSTRA-6	LATTA-4		
MAY 27	@WASHINGTON	L 74-80	0-2	0-2	0-4	LENNOX-29	TIED WITH-3	LATTA-6	BEARD-25	6,231
JUN 3	MINNESOTA	L81-85	0-3	0-2	0-5	LENNOX-28	FEENSTRA-9	LENNOX-8	WIGGINS-22	5,844
JUN 6	CHICAGO	L 72-86	0-4	0-2	0-6	LATTA-17	LITTLE-7	LENNOX-5	CANTY-16	7,418
								LATTA-5	PERKINS-16	
JUN7	@CHICAGO	L 70-91	0-4	0-3	0-7	LACY-18	LACY-10	LENNOX-4	DUPREE-20	3,182
JUN 11	NEW YORK	L 77-81	0-5	0-3	0-8	LENNOX-28	LENNOX-7	LATTA-6	MCCARVILLE-25	5,936
JUN 13	INDIANA	L 67-76	0-6	0-3	0-9	LATTA-14	LACY-5	LATTA-6	WHITE-21	8,167
						YOUNG-14	YOUNG-5			
JUN 16	@HOUSTON	L 79-88	0-6	0-4	0-10	LENNOX-29	LENNOX-11	YOUNG-3	SNOW-18	6,139
JUN 18	SAN ANTONIO	L 66-81	0-7	0-4	0-11	LOVELACE-18	YOUNG-13	YOUNG-7	HAMMON-25	6,225
JUN 20	@WASHINGTON	L 61-72	0-7	0-5	0-12	LENNOX-18	LENNOX-9	LATTA-4	BEARD-18	7,448
JUN 22	DETROIT	L 76-97	0-8	0-5	0-13	LATTA-26	YOUNG-11	LATTA-10	FORD-20	7,865
JUN 27	@CONNECTICUT	L101-109 (OT)	0-8	0-6	0-14	LENNOX-44	LENNOX-9	LENNOX-7	JONES-30	7,612
JUN 29	@DETROIT	L 92-100	0-8	0-7	0-15	YOUNG-26	LENNOX-8	LATTA-5	BRAXTON-26	8,798
JUL1	PHOENIX	L 79-97	0-9	0-7	0-16	LENNOX-18	LOVELACE-7 YOUNG-7	LATTA-5	TAURASI-28	9,795
JUL 3	HOUSTON	L 65-72	0-10	0-7	0-17	LENNOX-15	FEENSTRA-9	HAYNIE-3 STROTHER-3	SNOW-17	7,430
JUL 5	CHICAGO	W 91-84	1-10	0-7	1-17	Latta-18 Lacy-18	YOUNG-8	HAYNIE-11	PERKINS-24	8,468
JUL 9	@MINNESOTA	W 73-67	1-10	1-7	2-17	LENNOX-24	BALES-11	HAYNIE-5	AUGUSTUS-17	5,893
JUL 11	@SAN ANTONIO	L 74-82	1-10	1-8	2-18	LENNOX-22	BALES-9	LENNOX-4	HAMMON-26	10,943
JUL 13	@CHICAGO	L 66-79	1-10	1-9	2-19	FEENSTRA-21	FEENSTRA-8	FEENSTRA-2 HAYNIE-2 LENNOX-2	DUPREE-18 PERKINS-18	2,907
JUL 16	@INDIANA	W 81-77	1-10	2-9	3-19	C.MARQUES-24	BALES-11	HAYNIE-7	CATCHINGS-18	9,303
JUL 18	@SACRAMENTO	L 73-77	1-10	2-10	3-20	HAYNIE-12	FEENSTRA-8	HAYNIE-4	KELLY-15	7,236
JUL 19	@PH0ENIX	L 84-110	1-10	2-11	3-21	LATTA-18	TERRY-11	LATTA-3	TAURASI-21	7,913
JUL 22	SACRAMENTO	L 66-79	1-11	2-11	3-22	LATTA-15 TERRY-15	TERRY-9	HAYNIE-4	ROBINSON-17	10,431
JUL 25	WASHINGTON	L 75-81	1-12	2-11	3-23	C.MARQUES-23	BALES-7	HAYNIE-3	MCWFRANK-1	8,729
JUL 27	NEW YORK	L 76-86	1-13	2-11	3-24	LENNOX-18	DESOUZA-11	LATTA-5	CHRISTON-24	8,759
AUG 29	CONNECTICUT	L 72-98	1-14	2-11	3-25	LENNOX-19	FEENSTRA-6 DESOUZA-6	HAYNIE-6	WHITMORE-27	11,442
AUG 30	@INDIANA	L 72-87	1-14	2-12	3-26	LENNOX-27	BALES-5	HAYNIE-5	CATCHINGS-23	9,280
SEP 2	SEATTLE	L 69-83	1-15	2-12	3-27	LENNOX-25	DESOUZA-8	LATTA-4	BIRD-21	7,390
SEP 5	@NEW YORK	L 71-82	1-15	2-13	3-28	LENNOX-28	LENNOX-7	C.MARQUES-4	MCCARVILLE-21	7,039
SEP 8	INDIANA	L 77-81	1-16	2-13	3-29	LENNOX-19	BALES-9	C.MARQUES-6	WHITE-24	7,706
SEP 11	@LOS ANGELES	W 83-72	1-16	3-13	4-29	C.MARQUES-23	BALES-9	LATTA-10	PARKER-23	9,060
SEP 12	@SEATTLE	L 72-77	1-16	3-14	4-30	YOUNG-20	FEENSTRA-5	LATTA-4	LITTLE-21	9,686

PEAK PERFORMER AWARD

2013 - Angel McCoughtry (Scoring)

2012 - Angel McCoughtry (Scoring)

ALL-WNBA TEAM

2018 - Tiffany Hayes (First Team)

2016 - Angel McCoughtry (Second Team)

2015 - Angel McCoughtry (First Team)

2014 - Angel McCoughtry (Second Team)

2013 - Angel McCoughtry (Second Team)

2011 - Angel McCoughtry (First Team)

2010 - Angel McCoughtry (Second Team)

ALL-DEFENSIVE TEAM

2018 - Jessica Breland (First Team)

2018 - Tiffany Hayes (Second Team)

2016 - Angel McCoughtry (First Team)

2015 - Angel McCoughtry (First Team), Sancho Lyttle (Second Team)

2014 - Sancho Lyttle (First Team), Angel McCoughtry (First Team)

2013 - Armintie Herrington (First Team), Angel McCoughtry (First Team), Erika de Souza (Second Team)

2012 - Sancho Lyttle (First Team), Armintie Price (Second Team)

2011 - Angel McCoughtry (First Team), Sancho Lyttle (Second Team), Armintie Price (Second Team)

2010 - Angel McCoughtry (Frist Team), Sancho Lyttle (Second Team)

2009 - Sancho Lyttle (Second Team), Angel McCoughtry (Second Team)

ALL-ROOKIE TEAM

2017 - Brittney Sykes

2013 - Alex Bentley

2012 - Tiffany Hayes

2009 - Angel McCoughtry

WNBA MOST IMPROVED PLAYER

2016 - Elizabeth Williams

WNBA COACH OF THE YEAR

2018 – Nicki Collen

2009 - Marynell Meadors

WNBA ROOKIE OF THE YEAR

2009 - Angel McCoughtry

EASTERN CONFERENCE PLAYER OF THE MONTH

2018 - Tiffany Hayes (July)

2017 - Tiffany Hayes (May)

2014 - Angel McCoughtry (June)

2013 - Angel McCoughtry (June)

2011 - Angel McCoughtry (July)

2010 - Angel McCoughtry (May)

ROOKIE OF THE MONTH

2017 - Brittney Sykes (July, August)



EASTERN CONFERENCE PLAYER OF THE WEEK

2018 - Tiffany Hayes (August 5, July 22, June 11), Jessica Breland (July 16)

2017 - Layshia Clarendon (May 22)

2016 - Angel McCoughtry (Twice: May 29, July 10)

2014 - Erika de Souza (June 8), Angel McCoughtry (Twice: June 22, July 13), Sancho Lyttle (June 29), Shoni Schimmel (Aug. 19)

2013 - Angel McCoughtry (Four times: June 3. June 17. June 24. Sept. 9)

2012 - Angel McCoughtry (July 1), Sancho Lyttle (Aug. 26), Lindsey Harding (Sept. 9)

2011 - Angel McCoughtry (Four times: July 25, Aug. 1, Aug. 21, Sept. 11)

2010 - Angel McCoughtry (Twice: May 24, June 2), Iziane Castro Marques (July 12)

2009 - Sancho Lyttle (Aug. 16)

* date in parantheses indicates date the week ended

ALL-STAR SELECTIONS

2018 - Angel McCoughtry (starter)

2017 - Tiffany Hayes (starter), Layshia Clarendon, Elizabeth Wlliams

2015 - Angel McCoughtry (starter), Shoni Schimmel (starter)

2014 - Angel McCoughtry (starter), Shoni Schimmel (starter), Erika de Souza (starter*)

2013 - Angel McCoughtry (starter), Erika de Souza

2011 - Angel McCoughtry (starter)

2009 - Erika de Souza, Sancho Lyttle

Note: Though not an All-Star game, the following Dream players were named to the squads for the 2010 "WNBA vs. USA Basketball: The Stars at the Sun" game: Angel McCoughtry (USA), Iziane Castro Marques (WNBA), Sancho Lyttle (WNBA) * de Souza was named an injury replacement starter for the 2014 game

OLYMPIANS

2016 - Angel McCoughtry (USA), Damiris Dantas (Brazil)

2012 - Erika de Souza (Brazil), Angel McCoughtry (USA), Marynell Meadors (Ast. Coach - USA)

SCORING

Highest average, points per game, season

- 85.4 2010 (2,903/34)
- 84.2 2009 (2,861/34)
- 82.5 2011 (2,805/34)
- 81.8 2018 (2,782/34)
 - 2016 (2,780/34)

Most points, game

- 109 vs. Las Vegas, August 7, 2018
- 108 vs. Connecticut, July 7, 2010 (OT) at Minnesota, July 22, 2014 (2OT)
- 106 vs. Phoenix, July 30, 2009
 - at Washington, July 7, 2018

Largest margin of victory, game

- 38 vs. Chicago, June 7, 2014 (97-59)
- 33 vs. Los Angeles, June 15, 2012 (92-59)
- 32 at Connecticut, July 30, 2010 (94-62)
- 31 vs. Connecticut, Aug. 16, 2013 (88-57)

Lowest average, points per game, season

- 71.2 2019 (2,421/24)
- 74.5 2008 (2,534/34)
- 76.9 2013 (2,614/34)
- 77.8 2015 (2,645/34)
- 78.6 2012 (2,672/34)

Fewest points, game

- 54 at Minnesota, Aug 3, 2017
- 55 at Connecticut, Aug. 17, 2014
- 56 vs. Los Angeles, May 25, 2008
 - vs. Chicago, Aug. 24, 2013

Largest margin of defeat, game

- 33 at Connecticut, June 10, 2017 (71-104) at Connecticut, May 17, 2008 (67-100)
- 32 vs. Minnesota, June 10, 2016 (78-110)
- at Indiana, June 16, 2018 (64-96)
- 29 at Connecticut, July 19, 2019 (69-98)
 - at San Antonio, Sept. 15, 2013 (68-97)
 - at Connecticut, Aug. 17, 2014 (55-84)
 - at Indiana, August 7, 2015 (77-106)

BY HALF

Most points, first half

- 65 at Phoenix, May 28, 2010
- 63 at Connecticut, August 23, 2015

Largest lead at halftime

- 30 vs. Phoenix, July 30, 2009 (led 59-29; won 106-76)
- 25 at Tulsa, July 27, 2010
 - (led 59-34; won 105-89)
- at Chicago, Aug. 14, 2010
 - (led 57-32; won 98-74)
 - vs. Chicago, June 7, 2014
 - (led 56-31; won 97-59)

Most points, second half

- 59 at Los Angeles, May 30, 2010
- 57 vs. Minnesota, June 3, 2008 at New York, July 19, 2009

Fewest points, first half

- 17 at Chicago, July 13, 2008
- 21 vs. Los Angeles, May 25, 2008

Largest deficit at halftime overcome to win game

- 12 at Minnesota, July 9, 2008
 - (trailed 26-38; won 73-67)
- 11 vs. Los Angeles, June 27, 2010 (trailed 38-49; won 89-81)
- - at New York, August 12, 2018
 - (trailed 37-48; won 86-77)

Fewest points, second half

- 19 at Connecticut, Aug. 17, 2014
- 23 at Phoenix, July 14, 2015
 - at New York, July 13, 2016

OVERTIME

Most points, overtime period

- 16 vs. Dallas, July 8, 2016
- 16 vs. Connecticut, Aug. 19, 2011
- 15 at Phoenix, July 7, 2012

Largest margin of victory, overtime period

- 10 at San Antonio, May 14, 2016 (73-63)
- 9 vs. Indiana, Sept. 4, 2013 (89-80)

Fewest points, overtime period

- 3 vs. New York, June 22, 2016
- 4 at Seattle, Aug. 29, 2009
 - vs. Washington, Aug. 28, 21013
- 5 vs. Washington, June 9, 2011





7 - at Washington, June 5, 2010 (86-79) at Phoenix, July 7, 2012 (100-93, 2OT)

FIELD GOALS

Most field goals per game, season	n
32.03- 2009 (1,089/34)	

31.97-2010 (1.087/34) 30.5 - 2014 (1,038/34)

29.9 - 2018 (1,016/34)

Most field goals, game

45 - at Sacramento, Sept. 4, 2009 44 - at Los Angeles, May 30, 2010

Fewest field goals per game, season

16.9 - 2015 (571/34) 25.6 - 2019 (872/34) 26.3 - 2008 (895/34) 28.97 - 2016 (985/34)

Fewest field goals, game

17 - at Los Angeles, Sept 1, 2017 19 - vs. New York, June 30, 2019 vs. Houston, July 3, 2008 vs. Indiana, May 27, 2012

FIELD GOAL ATTEMPTS

Most field-goal attempts per game, season

72.0 - 2010 (2.449/34) 71.5 - 2011 (2,432/34) 71.4 - 2009 (2,428/34) 71.0 - 2017 (2,413/34)

Fewest field-goal attempts per game, season 21.3 - 2015 (725/34)

66.4 - 2008 (2,258/34) 68.1 - 2012 (2,314/34) 68.6 - 2016 (2,334/34)

Most field-goal attempts, game

96 - at Phoenix, May 28, 2010 94 - at Minnesota, Sept. 7, 2012 (2OT)

Fewest field-goal attempts, game

45 - vs. Indiana, May 27, 2012 51 - at Connecticut, June 27, 2009

FIELD GOAL PERCENTAGE

Highest field-goal percentage, season

.449 - 2009 (1,089/2,428) .446 - 2011 (1,084/2,432) .444 - 2010 (1,087/2,449) .434 - 2012 (1,004/2,314) .432 - 2014 (1,038/2,401)

Lowest field-goal percentage, season

.371 - 2019 (872/2,352) .396 - 2008 (895/2,258) .409 - 2017 (987/2,413) .411 - 2015 (571/725) .422 - 2016 (985/2,334)

Highest field-goal percentage, game

.643 - at Sacramento, Sept. 4, 2009 (45/70) .609 - at Tulsa, June 29, 2012 (39/64)

Lowest field-goal percentage, game

.260 - vs. Phoenix, August 29, 2019 (20/77) .286 - vs. Chicago, Aug. 24, 2013 (20/70) .282 - vs. Dallas, May 26, 2018 (24/85) .292 - vs. Los Angeles, May 25, 2008 (21/72)

THREE-POINT FIELD GOALS

Most three-point field goals per game, season

6.4 - 2019 (217/34) 5.9 - 2008 (202/34) 5.8 - 2018 (199/34) 4.9 - 2015 (166/34)

Fewest three-point field goals per game, season

2.2 - 2011 (74/34) 3.4 - 2009 (114/34) 3.5 - 2013 (119/34) 3.7 - 2016 (127/34)

Most three-point field goals, game

14 - at Seattle, September 1, 2019 at Connecticut, June 27, 2008 (OT) at Detroit, June 29, 2008 12 - at Minnesota, August 5, 2018

Fewest three-point field goals, game

0 - Seven times Last at Tulsa, July 21, 2013



11 - at Washington, May 27, 2008 at Washington, July 11, 2018

THREE-POINT FIELD GOAL ATTEMPTS

Most three-point field goal attempts per game, season	Fewest three-point field goal attempts per game, season
22.0 - 2019 (748/34)	8.4 - 2011 (284/34)
18.4 - 2018 (626/34)	11.0 - 2009 (374/34)
17.6 - 2008 (598/34)	12.7 - 2013 (432/34)
15.4 - 2017 (525/34)	13.0 - 2016 (442/34)

Most three-point field goal attempts, game

33 - at Minnesota, July 22, 2014 (2OT) 32 - at Connecticut, June 27, 2008 (OT)

Fewest three-point field goal attempts, game

2 - at Tulsa, July 26, 2011 4 - vs. Washington, July 3, 2009 vs. Chicago, July 16, 2011 at Chicago, Aug. 23, 2011

THREE-POINT FIELD-GOAL PERCENTAGE

Most free throws made per game, season

Lowest three-point field-goal percentage, season
.261 - 2011 (74/284)
.275 - 2013 (119/432)
.287 - 2016 (127/442)
.289 - 2010 (131/453)
.290 - 2019 (217/748)

FREE THROWS MADE

20.1 - 2016 (683/34)

17.6 - 2010 (598/34)

FREE THROW ATTEMPTS

Mo	st free	throw	attempts	per game	, season

26.7 - 2016 (909/34) 24.8 - 2010 (843/34) 23.9 - 2011 (811/34) 22.2 - 2009 (755/34) 21.7 - 2018 (739/34)

Most free throw attempts, game

49 - at Dallas, May 27, 2016
41 - vs. Connecticut, June 22, 2018
39 - at Detroit, July 22, 2009 (OT) vs. Chicago, July 3, 2010

Fewest free throw attempts per game, season

Fewest free throws made per game, season

18.0 - 2019 (612/34) 19.7 - 2013 (671/34) 20.5 - 2014 (697/34) 20.7 - 2012 (704/34) 21.3 - 2008 (725/34)

13.5 - 2019 (460/34)

14.6 - 2013 (497/34)

Fewest free throw attempts, game

7 - at Phoenix, July 14, 2015 8 - at Washington, May 27, 2008



38 - vs. Washington, Aug. 22, 2010

FREE THROW PERCENTAGE

Highest free-throw percentage, season

.788 - 2015 (571/725)

.763 - 2017 (556/729)

.754 - 2009 (569/755) .752 - 2019 (460/612)

.751 - 2016 (683/909)

Highest free-throw percentage, game

1.000 - at New York, July 19, 2009 (24/24)

.950 - vs. Washington, July 25, 2008 (19/20)

.941 - at Chicago, July 17, 2019 (16/17)

Lowest free-throw percentage, season

.694 - 2011 (563/811)

.709 - 2010 (598/843)

.733 - 2014 (511/697)

.739 - 2012 (520/704)

.741 - 2013 (497/671)

Lowest free-throw percentage, game

.500 - at Connecticut, May 17, 2008 (8/16) at Minnesota, July 9, 2008 (9/18)

.520 - at San Antonio, May 15, 2010 (13/25)

REBOUNDS

Most rebounds per game, season

38.8 - 2010 (1,319/34)

37.7 - 2014 (1,282/34)

37.0 - 2009 (1,259/34)

36.5 - 2016 (1,240/34)

36.1 - 2019 (1,228/34)

Most rebounds, game

54 - at New York, May 24, 2016 (OT)

vs. Los Angeles, September 9, 2015

51 - at Phoenix, May 28, 2010

vs. Connecticut, July 7, 2010 (OT)

vs. Chicago, June 7, 2014

Fewest rebounds per game, season

31.7 - 2008 (1,077/34)

34.6 - 2015 (1,177/34)

34.8 - 2012 (1,183/34)

35.1 - 2017 (1,193/34)

35.6 - 2013 (1,212/34)

Fewest rebounds, game

19 - at Indiana, Aug. 10, 2013

20 - at Washington, May 27, 2008

OFFENSIVE REBOUNDS

Most offensive rebounds per game, season

12.8 - 2010 (436/34)

11.9 - 2009 (404/34)

11.8 - 2014 (400/34)

11.5 - 2011 (391/34)

11.0 - 2015 (374/34)

Most offensive rebounds, game 22 - vs. Chicago, July 3, 2010

vs. Seattle, Aug. 10, 2010

21 - vs. Chicago, July 13, 2014

- vs. New York, July 19, 2018

Most defensive rebounds, game

Fewest offensive rebounds per game, season

9.8 - 2018 (332/34)

9.9 - 2019 (336/34)

10.0 - 2008 (340/34)

10.1 - 2017 (343/34)

10.2 - 2012 (348/34)

Fewest offensive rebounds, game

2 - at Indiana, Aug. 10, 2013

3 - at Washington, May 27, 2008

- at Indiana, Aug. 30, 2008

- vs. Chicago, June 2, 2012

- vs. Minnesota, May 29, 2018

DEFENSIVE REBOUNDS

Most defensive rebounds per game, season

26.2 - 2019 (892/34)

26.0 - 2010 (883/34)

2018 (885/34)

25.9 - 2014 (882/34)

25.5 - 2016 (868/34)

Fewest defensive rebounds per game, season - build out 21.7 - 2008 (737/34)

23.6 - 2015 (803/34)

24.6 - 2012 (835/34)

24.6 - 2011 (837/34) 24.9 - 2013 (848/34)

Fewest defensive rebounds, game



Regulation game:

36 - vs. New York, Sept. 8, 2019 35 - vs. Connecticut, Sept. 11, 2009 at Minnesota, July 14, 2010

vs. Tulsa, Aug. 15, 2014

vs Los Angeles, September 9, 2015

13 - vs. Indiana. June 13. 2008 14 - at Seattle, June 1, 2010

ASSISTS

Most assists per game, season

19.6 - 2010 (666/34)

19.4 - 2014 (659/34) 18.4 - 2011 (627/34)

18.18 - 2018 (618/34)

18.03 - 2012 (613/34)

Most assists, game

32 - at Sacramento, Sept. 4, 2009

31 - at Washington, July 11, 2018

29 - vs. Washington, Sept. 9, 2012

- vs. Indiana, July 13, 2018

15.0 - 2016 (510/34)

15.7 - 2019 (533/34)

16.1 - 2015 (548/34)

- 2009 (547/34)

Fewest assists, game

5 - at Connecticut, June 23, 2013

vs. Indiana, May 27, 2012

vs. Chicago, Aug. 24, 2013

PERSONAL FOULS

Most personal fouls per game, season - build out

23.4 - 2008 (796/34)

21.9 - 2015 (744/34)

21.8 - 2009 (741/34)

20.9 - 2010 (709/34)

20.0 - 2016 (680/34)

34 - at Connecticut, June 27, 2008 (OT)

Most personal fouls, game 32 - at Houston, June 16, 2008

- at Dallas, May 20, 2018

Fewest assists per game, season

14.5 - 2008 (492/34)

7 - vs. Detroit. May 23, 2008

Fewest personal fouls per game, season

17.3 - 2012 (589/34)

17.6 - 2019 (598/34)

18.2 - 2013 (620/34)

2018 (620/34)

18.7 - 2011 (636/34)

Fewest personal fouls, game

8 - vs. New York, June 19, 2012

10 - vs. Seattle, June 14, 2013

vs. New York, June 20, 2014

at Connecticut, June 14, 2015

DISQUALIFICATIONS

Most disqualifications per game, season

0.24 - 2008 (8/34)

0.15 - 2009 (5/34)

Most disqualifications, game

2 - at Connecticut, June 27, 2008 (OT) at Washington, June 7, 2009

1 - Many times

Fewest disqualifications per game, season

0.03 - 2011 (1/34)

0.09 - 2013 (3/34)

STEALS

Most steals per game, season

10.2 - 2013 (347/34)

9.8 - 2012 (333/34)

9.7 - 2009 (329/34)

9.6 - 2014 (327/34) 9.3 - 2011 (317/34)

Fewest steals per game, season

6.6 - 2019 (224/34)

7.0 - 2017 (237/34)

7.2 - 2016 (245/34)

7.6 - 2018 (259/34) 8.4 - 2008 (285/34)



Most steals, game

21 - at Seattle, Aug. 29, 2009 (2OT) 18 - vs. Washington, July 3, 2009

Fewest steals, game

2 - vs. Washington, June 23, 2019 2016 (two times)
 at Phoenix, Sept. 5, 2009
 at Chicago, Aug. 31, 2013
 vs. Washington, July 15, 2018

BLOCKED SHOTS

Most blocked shots per game, season

5.41 - 2019 (184/34) 5.32 - 2011 (181/34) 5.29 - 2018 (180/34) 5.02 - 2016 (171/34) 4.68 - 2012 (159/34)

Fewest blocked shots per game, season

3.56 - 2009 (121/34) 3.68 - 2015 (125/34) 4.15 - 2010 (141/34) 4.18 - 2008 (142/34) 4.26 - 2013 (145/34)

Most blocked shots, game

14 - vs. Las Vegas, August 7, 2018
12 - vs. Sacramento, July 22, 2008 vs. Washington, July 25, 2008
11 - vs. Dallas, May 24, 2019 at New York, May 24, 2016 (OT)

vs. Chicago, July 16, 2011 vs. Tulsa, Sept. 4, 2011 vs. Indiana, June 26, 2012

Fewest blocked shots, game

0 - at Detroit, June 29, 2008 at Connecticut, July 17, 2010 at Phoenix, Aug. 3, 2013 at Washington, June 15, 2014

TURNOVERS

Most turnovers per game, season

17.44 - 2008 (593/34) 17.35 - 2009 (590/34) 16.74 - 2010 (569/34) 16.44 - 2012 (559/34) 16.06 - 2014 (546/34)

Fewest turnovers per game, season

13.15 - 2017 (447/34) 13.41 - 2018 (456/34) 13.85 - 2016 (471/34) 14.44 - 2019 (491/34) 15.03 - 2011 (511/34)

Most turnovers, game

27 - vs. Indiana, June 6, 2009 (2OT) at New York, July 11, 2009 at Connecticut, Sept. 11, 2013 at Indiana, May 17, 2014 at Connecticut June 14, 2015 25 - at Washington, June 7, 2009

Fewest turnovers, game 5 - vs. Chicago, May 22, 2016

6 - vs. Indiana, June 19. 2019
vs Minnesota, August 14, 2015
at New York, August 12, 2018
7 - at San Antonio, July 11, 2008
at Los Angeles, Sept. 1, 2009
vs. Washington, Sept. 2, 2011

POINTS

Fewest points allowed per game, season

75.4 - 2013 (2,563/34)

75.8 - 2012 (2,576/34)

Fewest points allowed, game

52 - vs. Tulsa, Sept. 4, 2011

53 - vs. Minnesota, July 12, 2019 vs. Seattle, Aug. 7, 2011

Fewest points allowed, second half

21 - vs. Minnesota, July 12, 2019 at Seattle, Aug. 13, 2011 vs. Washington, Aug. 18, 2013

at New York, Sept. 6, 2013

Most points allowed per game, season

84.7 - 2008 (2,879/34)

84.0 - 2016 (2,855/34)

83.1 - 2010 (2,826/34)

Fewest points allowed, first half

18 - vs. Connecticut, August 25, 2015 20 - vs. Connecticut, July 24, 2013

Fewest points allowed, overtime period

2 - at New York, May 24, 2016 at San Antonio, May 14, 2016

4 - at Washington, June 5, 2010 vs. Indiana, Sept. 4, 2013

6 - vs. New York, June 22, 2014 vs. Chicago, July 13, 2014 at Minnesota, Sept. 7, 2012

FIELD GOAL PERCENTAGE

Lowest opponents' field-goal percentage, season

.415 - 2012 (947/2,282)

.416 - 2019 (996/2,394)

.420 - 2013 (948/2,256)

Lowest opponents' field goal percentage, game

.281 - vs. Tulsa, Sept. 14, 2011 (18/64)

.284 - vs. Connecticut, June 19, 2019 (21/74)

.286 - vs. Los Angeles, June 15, 2012 (22/77)

Highest opponents' field-goal percentage, season

.450 - 2008 (1,014/2,254)

.435 - 2016 (1,043/2,396)

2010 (1,019/2,345)

TURNOVERS

Most opponents' turnovers per game, season

17.7 - 2009 (601/34)

17.6 - 2012 (600/34)

Fewest opponents' turnovers per game, season

Most opponents' turnovers, game

29 - vs. Washington, June 9, 2011 (OT)

vs. Seattle, Aug. 7, 2011

28 - vs. Washington, July 3, 2009 at Seattle, Aug. 29, 2009 (2OT)

vs. Phoenix, Sept. 8, 2013

13.6 - 2019 (463/34)

13.9 - 2016 (473/34)

15.0 - 2018 (511/34)

16.5 - 2008 (561/34)





GAMES WON AND LOST

Highest winning percentage, season

.676 (24-11) - 2018

.588 (20-14) - 2011

.559 (19-15) - 2010, 2012, 2014

Most consecutive games won

8 - July 8- 24, 2018

6 - May 15-30, 2010 June 14-30, 2013

June 3-20, 2014

5 - May 24-June 3, 2016

July 16-28, 2011

Most consecutive games lost

17 - May 17-July 3, 2008

12 - July 14-Aug. 20, 2019

10 - July 18-Sept. 8, 2008

Highest winning percentage, home games, season

.765 (13-4) - 2013, 2014, 2018

.706 - 2009 (12-5)

Most consecutive home games won

13 - Aug. 30, 2012-July 24, 2013

7 - Aug. 7, 2011-May 25, 2012

Highest winning percentage, road games, season .588 (10-7) - 2018

.529 (9-8) - 2010, 2011

Most consecutive road games won

6 - July 1-August 12, 2018

4 - Aug. 25, 2009-May 21, 2010

May 15-30, 2010

3 - May 24-June 3, 2016

June 26-July 12, 2014

OVERTIME GAMES

Most overtime games, season

5 - 20162014

4 - 2009

Most overtime games won, season

4 - 2016

2 - 2009, 2010, 2014

1 - 2011, 2012, 2013

Most consecutive overtime games won

3 - May 14-June 17, 2016

2 - June 5-July 7, 2010

Lowest winning percentage, season

.118 (4-30) - 2008

.235 (8/26) - 2019

.441 (17-19) - 2015

Most consecutive games won, one season

8 - July 8- 24, 2018

6 - May 15-30, 2010

June 14-30, 2013

June 3-20, 2014

5 - May 24-June 3, 2016 July 16-28, 2011

Most consecutive games lost, one season

17 - May 17-July 3, 2008

12 - July 14-Aug. 20, 2019 10 - July 18-Sept. 8, 2008

Lowest winning percentage, home games, season

.059 (1-16) - 2008

.294 (5-12) - 2019

.588 (10-7) - 2010

Most consecutive home games lost

10 - May 23-July 3, 2008

8 - Aug. 3, 2010-June 19, 2011

6 - July 14-Aug. 29, 2019

Lowest winning percentage, road games, season

.176 (3-14) - 2008, 2019

.235 (4-13) - 2013

Most consecutive road games lost

9 - July 9-Aug. 31, 2013 8 - July 7-Aug. 16, 2019

7 - May 17-June 29, 2008

Most consecutive overtime games, season

2 - June 5-9, 2011

Most overtime games won, no losses, season

2 - 2010

Most overtime games lost, season

3 - 2014

2 - 2009, 2011



Sept. 4, 2013-May 17, 2014

Most overtime games lost, no wins, season 1 - 2008, 2019

Most consecutive overtime games lost

2 - June 5-9, 2011 September 7, 2012-Aug. 28, 2013 July 22-Aug. 8, 2014

SEASONS

Most Seasons

- 10 Angel McCoughtry
- 9 Sancho Lyttle
- 8 Tiffany Hayes
- 7 Erika de Souza
- 6 Armintie Herrington
- 4 Iziane Castro Margues
- Elizabeth Williams

GAMES

Most games, career

- 286 Angel McCoughtry
- 245 Tiffany Haves
- 234 Sancho Lyttle
- 194 Erika de Souza
- 141 Armintie Price (Herrington)
- 133 Elizabeth Williams
- 131 Iziane Castro Marques

Most consecutive games, career

- 127 Iziane Castro Marques, June 16, 2008-Sept. 11, 2011
- 114 Armintie Price, Aug. 15, 2009-May 25, 2013
- 106 Erika de Souza, July 25, 2008-Aug. 30, 2011
- 102 Aneika Henry, May 19, 2012-June 14, 2015

MINUTES

Most minutes, career

- 8,235 Angel McCoughtry
- 6,868- Sancho Lyttle
- 6,822 Tiffany Hayes
- 5.406 Erika de Souza

Most minutes, season

- 1.179 Elizabeth Williams, 2016
- 1,074 Sancho Lyttle, 2012
- 1,069 Elizabeth Williams, 2017
- 1,064 Sancho Lyttle, 2014
- 1.044 Angel McCoughtry, 2010

Most minutes, game

- 49 Aneika Henry, at Phoenix, July 7, 2012 (2OT)

- 46 Chamique Holdsclaw, vs. Indiana, June 6, 2009 (2OT)

Highest average, minutes per game, career

(Minimum 75 games)

- 30.4 Elizabeth Williams (4,042/133)
- 29.4 Sancho Lyttle (6,868/234)
- 28.8 Angel McCoughtry (8,235/286)
- 27.9 Erika de Souza (5,406/194)
- 27.8 Tiffany Hayes (6,822/245)

Highest average, minutes per game, season

- 34.7 Elizabeth Williams, 2016 (1,179)
- 31.6 Sancho Lyttle, 2012 (1,074/34)
- 31.5 Elizabeth Williams, 2017 (1,069/34)
- 31.4 Angel McCoughtry, 2013 (1,036/33)
- 31.3 Angel McCoughtry, 2010 (1,044/34)

Regulation game:

40 - Elizabeth Williams, vs. San Antonio, Sept. 13, 2016 Lindsey Harding, at Indiana, Aug. 27, 2011

- 47 Sancho Lyttle, at Minnesota, July 22, 2014 (20T)
- 46 Sancho Lyttle, at Phoenix, July 7, 2012 (2OT)

SCORING

Most points, career

- 5,468 Angel McCoughtry
- 3,342 Tiffany Hayes
- 3,095 Sancho Lyttle
- 2,380 Erika de Souza

- Most points, season 716 - Angel McCoughtry, 2010
- 712 Angel McCoughtry, 2011

Highest average, points per game, career

(Minimum 75 games)

- 19.1 Angel McCoughtry (5,468/286)
- 13.6 Tiffany Hayes (3,342/245)
- 12.145 Iziane Castro Marques (1,591/131)
 - 12.143 Erika de Souza (2,380/196)
 - 11.24 Sancho Lyttle (2, 630/234)

Highest average, points per game, season

- 21.6 Angel McCoughtry, 2011 (712/33)
- 21.5 Angel McCoughtry, 2013 (711/33)



711 - Angel McCoughtry, 2013

21.4 - Angel McCoughtry, 2012 (514/24)

SCORING (CONTINUED)

Most points, game

- 44 Betty Lennox, at Connecticut, June 27, 2008 (OT)
- 39 Angel McCoughtry, at New York, June 19, 2018
- 37 Angel McCoughtry, at Tulsa, July 26, 2011
- 36 Angel McCoughtry, at Connecticut, July 31, 2011

Most games, 30 or more points, career

- 28 Angel McCoughtry
- 4 Iziane Castro Marques
- 2 Tiffany Hayes
- 1 Betty Lennox Sancho Lyttle

Most games, 20 or more points, career

- 123 Angel McCoughtry
- 34 Tiffany Hayes
- 22 Iziane Castro Marques
- 20 Erike de Souza
- 15 Sancho Lyttle

Most consecutive games, 20 or more points

- 8 Angel McCoughtry, June 10-Aug. 18, 2012
- 7 Angel McCoughtry, July 3-25, 2010 Angel McCoughtry, Aug. 16-Sept. 1, 2011
- 5 Angel McCoughtry, May 27-June 10, 2016 Angel McCoughtry, July 20-Aug. 2, 2011

Most consecutive games, 10 or more points 43 - Angel McCoughtry, July 9, 2011-Sept. 7, 2012

- 36 Angel McCoughtry, Sept. 11, 2009-Aug. 22, 2010 Angel McCoughtry, Sept. 11, 2012-Sept. 13, 2013

FIELD GOALS

Most field goals, career 1,728 - Angel McCoughtry

- 1,098 Sancho Lyttle
- 1,071 Tiffany Hayes
- 1.037 Erika de Souza

Most field goals, season

- 246 Angel McCoughtry, 2010
 - Angel McCoughtry, 2013
- 235 Angel McCoughtry, 2011
 - Angel McCoughtry, 2015

Most field goals, game

- 17 Betty Lennox, at Connecticut, June 27, 2008 (OT)
- 14 Angel McCoughtry, at Connecticut, July 31, 2011 Angel McCoughtry, at Connecticut, June 23, 2013

FIELD GOAL ATTEMPTS

Most field goal attempts, career

- 4,464 Angel McCoughtry
- 2,532 Tiffany Hayes
- 2.396 Sancho Lyttle
- 1.921 Erika de Souza

Most field goal attempts, season

- 603 Angel McCoughtry, 2010
- 596 Angel McCoughtry, 2013
- 554 Angel McCoughtry, 2011

Most field goal attempts, game

- 33 Angel McCoughtry, at Connecticut, June 23, 2013
- 32 Betty Lennox, at Connecticut, June 27, 2008 (OT)
- 30 Angel McCoughtry, at Phoenix, Aug. 3, 2013

FIELD GOAL PERCENTAGE

Highest field goal percentage, career

(Minimum 300 field goals)

- .540 Erika de Souza (1,037-1,921)
- .477 Armintie Price (Herrington) (352-738)
- .458 Sancho Lyttle (1,098-2,396)

Highest field goal percentage, season (qualifiers)

- .571 Erika de Souza, 2010 (190-333)
- .553 Erika de Souza, 2013 (187-338)
- .548 Elizabeth Williams, 2018 (121-221)
- .545 Erika de Souza, 2014 (192-352)



Highest field goal percentage, game

(Minimum 8 field goals made)

.917 - Elizabeth Williams, vs. Las Vegas, Aug. 7, 2018 (11-12)

- .889 Iziane Castro Marques, vs. Connecticut, May 21, 2010 (8-9)
- .818 Angel McCoughtry, vs. Connecticut, Aug. 16, 2013 (9-11)
- .800 Erika de Souza, at Chicago, Aug. 14, 2010 (8-10) Armintie Price, at Tulsa, June 29, 2012 (8-10) Sancho Lyttle, vs. New York, June 7, 2013 (8-10) Erika de Souza, at Chicago, May 24, 2014 (8-10)

Most field goal attempts, none made, game

- 8 Ivory Latta, vs. Los Angeles, May 25, 2008 Jasmine Thomas, vs. Chicago, Aug. 24, 2013 Alex Bentley, vs. Connecticut, July 19, 2019
- 7 Courtney Clements, vs. Washington, Aug. 28, 2013 Matee Ajavon, at Chicago, May 24, 2014

Most field goals, none missed, game

- 7 Aneika Henry, at Tulsa, June 29, 2012
- 6 Erika de Souza, at Indiana, Aug. 10, 2013
- 5 Erika de Souza, vs. Chicago, June 23, 2009 (OT) Ivory Latta, at Detroit, July 22, 2009 (OT) Coco Miller, at San Antonio, June 11, 2011 Yelena Leuchanka, vs. New York, May 25, 2012 Aneika Henry, vs. Connecticut, July 29, 2014

THREE-POINT FIELD GOALS

Most three-point field goals, career

- 273 Tiffany Hayes
- 233 Angel McCoughtry
- 146 Renee Montgomery
- 141 Iziane Castro Marques
- 102 Shoni Schimmel
- 84 Brittney Sykes
- 73 Ivory Latta
- 71 Alex Bentley

Most three-point field goals, season

- 78 Renee Montgomery, 2018
- 68 Renee Montgomery, 2019
- 63 Betty Lennox, 2008
- 55 Ivory Latta, 2008
- 53 Shoni Schimmel, 2014

Most three-point field goals, game

- 8 Renee Montgomery, at New York, Aug. 12, 2018
- 7 Renee Montgomery, vs New York, July 19, 2018
- 6 Renee Montgomery, at Chicago, July 17, 2019 Betty Lennox, at Washington, May 27, 2008 Betty Lennox, at New York, Sept. 5, 2008
- 5 Ivory Latta, vs. Detroit, June 22, 2008 Betty Lennox, at Connecticut, June 27, 2008 (OT) Betty Lennox, at Detroit, June 29, 2008 Iziane Castro Marques, vs. Los Angeles, Aug. 23, 2009 Iziane Castro Marques, at Los Angeles, Sept. 1, 2009 Shoni Schimmel, at Minnesota, July 22, 2014 (2OT) Shoni Schimmel, at Chicago, Aug. 10, 2014

Most consecutive games, three-point field goals made

- 24 Renee Montgomery, Aug. 9, 2018-July 21, 2019
- 14 Renee Montgomery, May 20-June 27
- 12 Angel McCoughtry, June 10-Sept. 7, 2012
- 10 Iziane Castro Marques, June 4-July 1, 2010
- 9 Ivory Latta, June 20-July 11, 2008 Tiffany Hayes, July 8-31, 2014 Shoni Schimmel, July 31-Aug. 17, 2014

THREE-POINT FIELD GOAL ATTEMPTS

Most three-point field goal attempts, career

857 - Tiffany Hayes

814 - Angel McCoughtry

472 - Iziane Castro Marques

420 - Renee Montgomery

Most three-point field goal attempts, season

210 - Renee Montgomery, 2018 Renee Montgomery, 2019

176 - Betty Lennox, 2008

160 - Ivory Latta, 2008

156 - Iziane Castro Margues, 2010



Most three-point field goal attempts, game

- 14 Betty Lennox, at New York, Sept. 5, 2008
- 13 Shoni Schimmel, at Minnesota, July 22, 2014 (2OT) Renee Montgomery, at New York, Aug. 12, 2018 Renee Montgomery, vs. New York, July 19, 2018 Renee Montgomery, at Chicago, July 17, 2019
- 12 Betty Lennox, at Connecticut, June 27, 2008 (OT) Betty Lennox, at Detroit, June 29, 2008 Renee Montgomery, at New York, June 19, 2018

THREE-POINT FIELD-GOAL PERCENTAGE

Highest three-point field goal percentage, career (Minimum 75 three-point field goals)

.375 - Angel McCoughtry (233-814)

.348 - Renee Montgomery (146-420)

.319 - Tiffany Hayes (273-857)

.299 - Iziane Castro Margues (141-472)

.358 - Betty Lennox, 2008 (63-176)

Most three-point field goal attempts, none made, game

Highest three-point field goal percentage, season (qualifiers)

8 - Tiffany Hayes, vs. Indiana, June 14, 2018

.402 - Cathrine Kraayeveld, 2012 (35-87)

.371 - Renee Montgomery, 2018 (78-210)

.372 - Tiffany Hayes, 2017 (48-129)

- 7 Angel McCoughtry, at Tulsa, July 21, 2013 Angel McCoughtry, at Washington, Aug. 23, 2013
- 6 Ivory Latta, vs. Detroit, May 23, 2008
 Iziane Castro Marques, at San Antonio, June 11, 2011
 Kelly Mazzante, vs. Minnesota, June 19, 2011
 Tiffany Hayes, vs. Washington, July 5, 2014
 Tiffany Hayes, vs. Dallas, Aug. 11, 2018

Most three-point field goals, none missed, game

3 - Tamera Young, at Detroit, June 29, 2008 Alison Bales, vs. Washington, Sept. 2, 2011 Cathrine Kraayeveld, vs. Phoenix, May 31, 2012 Alex Bentley, vs. Washington, June 28, 2013 Tiffany Hayes, at New York, Sept. 6, 2013 Angel McCoughtry, vs. Chicago, June 7, 2014

FREE THROWS MADE

Most free throws made, career

1,439 - Angel McCoughtry

927 - Tiffany Hayes

394 - Sancho Lyttle

306 - Erika de Souza

Most free throws made, season

223 - Angel McCoughtry, 2011

196 - Angel McCoughtry, 2013

191 - Angel McCoughtry, 2010

Most free throws made, game

- 19 Angel McCoughtry, vs. New York, June 19, 2018
- 17 Angel McCoughtry, vs. Chicago, June 2, 2012 (OT)
- 15 Angel McCoughtry, at Tulsa, July 26, 2011
- 14 Tiffany Hayes, at Indiana, August 28, 2015
- 12 Tiffany Hayes, at Dallas, August 25, 2019

FREE THROW ATTEMPTS

Most free throw attempts, career

1,663 - Angel McCoughtry

1,163 - Tiffany Hayes

544 - Sancho Lyttle

Most free throw attempts, season

287 - Angel McCoughtry, 2011

238 - Angel McCoughtry, 2010

Most free throw attempts, game

- 22 Angel McCoughtry, vs. New York, June 19, 2018
- 19 Angel McCoughtry, at Dallas, May 27, 2016 Angel McCoughtry, at Tulsa, July 26, 2011
- 18 Iziane Castro Marques, vs. Los Angeles, June 27, 2010
- 17 Angel McCoughtry, vs. San Antonio, Aug. 20, 2009





Angel McCoughtry, at Indiana, July 16, 2010 Angel McCoughry, at Washington, July 20, 2011 Angel McCoughtry, vs. Chicago, June 2, 2012 (OT)

FREE THROW PERCENTAGE

Highest free-throw percentage, career

(Minimum 150 free throws)

.797 - Tiffany Hayes (927-1163)

.795 - Angel McCoughtry (1322-1663)

.780 - Lindsey Harding (156-200)

Most free throws made, none missed, game

17 - Angel McCoughtry, vs. Chicago, June 2, 2012 (OT)

- 11 Katie Feenstra, at Chicago, July 13, 2008 Angel McCoughtry, vs. Connecticut, Aug. 16, 2013 10 - Chamique Holdsclaw, at New York, July 19, 2009
- Ivory Latta, at Detroit, July 22, 2009 (OT) Sancho Lyttle, at Indiana, June 19, 2010 Angel McCoughtry, vs. Indiana, Aug. 1, 2010 Tiffany Hayes, at Dallas, May 20, 2018

Highest free-throw percentage, season (qualifiers)

.881 - Renee Montgomery, 2018 (59-67)

.855 - Betty Lennox, 2008 (118-138)

.839 - Chamique Holdsclaw, 2009 (78-93)

.836 - Angel McCoughtry, 2018 (117-140)

Most free throw attempts, none made, game

4 - Shalee Lehning, vs. San Antonio, June 13, 2010 Sandora Irvin, at Tulsa, July 26, 2011 Armintie Price, vs. New York, Aug. 2, 2011 Armintie Herrington vs. Chicago, June 16, 2013 Alex Bentley, vs. Chicago, Aug. 3, 2018

REBOUNDS

Most rebounds, career

1, 876 - Sancho Lyttle

1,657 - Erika de Souza

1,443 - Angel McCoughtry

Most rebounds, season

337 - Erika de Souza, 2013

316 - Sancho Lyttle, 2010

309 - Erika de Souza, 2009

Most rebounds, game

- 21 Sancho Lyttle, at Indiana, May 17, 2014 20 - Sancho Lyttle, at Indiana, June 19, 2010
 - Erika de Souza, at Minnesota, July 14, 2010
- 18 Erika de Souza, vs. Detroit, May 23, 2008

- Erika de Souza, at Los Angeles, July 17, 2013

Most consecutive games, 10+ rebounds

- 6 Erika de Souza, July 9-Aug. 3, 2013 4 - Erika de Souza, Aug. 8-20, 2009
- Erika de Souza, Aug. 20-28, 2013

OFFENSIVE REBOUNDS

Most offensive rebounds, career

572 - Erika de Souza

517 - Sancho Lyttle

459 - Angel McCoughtry

Most offensive rebounds, season

119 - Erika de Souza, 2009

107 - Elizabeth Williams, 2017

Highest average, rebounds per game, career

(Minimum 75 games)

8.5 - Erika de Souza (1,657/194)

8.2 - Sancho Lyttle (1927/234)

4.8 - Angel McCoughtry (902/189)

Highest average, rebounds per game, season (qualifiers)

9.91 - Erika de Souza, 2010 (337/34)

9.88 - Sancho Lyttle, 2010 (316/32)

9.1 - Erika de Souza, 2009 (309/34)

Most games, 10+ rebounds, career

74 - Erika de Souza

51 - Sancho Lyttle

20 - Elizabeth Williams

19 - Jessica Breland

14 - Angel McCoughtry

Highest average, offensive rebounds per game, career (Minimum 75 games)

2.9 - Erika de Souza (572/194)

2.2 - Sancho Lyttle (517/234)

1.6 - Angel McCoughtry (459/285)

Most offensive rebounds, game

12 - Sancho Lyttle, vs. Seattle, Aug. 10, 2010

9 - Erika de Souza, vs. Detroit, May 23, 2008





106 - Flizabeth Williams 2016

102 - Sancho Lyttle, 2010

99 - Elizabeth WIlliams, 2019

DEFENSIVE REBOUNDS

Most defensive rebounds, career

1,359 - Sancho Lyttle

1,085 - Erika de Souza

984 - Angel McCoughtry

597 - Tiffany Hayes

537 - Elizabeth Williams

Most defensive rebounds, season

247 - Erika de Souza, 2013

221 - Sancho Lyttle, 2014

214 - Sancho Lyttle, 2010

Highest average, defensive rebounds per game, career

Erika de Souza, at Los Angles, July 17, 2013

(Minimum 75 games)

5.8 - Sancho Lyttle (1359/234)

5.6 - Erika de Souza (1,085/194)

4.0 - Elizabeth Williams (537/133)

3.6 - Alison Bales (303/85)

Most defensive rebounds, game

16 - Sancho Lyttle, at Indiana, June 19, 2010

14 - Sancho Lyttle, at Connecticut, June 14, 2009 Erika de Souza, at Minnesota, July 14, 2010 Erika de Souza, vs. Connecticut, Aug. 16, 2013 Sancho Lyttle, at Indiana, May 17, 2014

ASSISTS

Most assists, career

859 - Angel McCoughtry

583 - Tiffany Hayes

483 - Sancho Lyttle

345 - Layshia Clarendon

327 - Shalee Lehning

Highest average, assists per game, career (Minimum 75 games)

3.8 - Shalee Lehning (327/85)

3.0 - Angel McCoughtry (859/285)

2.4 - Tiffany Hayes (583/245)

2.2 - Armintie Price (247/113)

Most assists, season

226, Layshia Clarendon, 2017 162 - Lindsey Harding, 2011

159 - Shalee Lehning, 2010

153 - Lindsey Harding, 2012

Most assists, game

14 - Layshia Clarendon vs. Seattle, Aug. 23, 2017

12 - Layshia Clarendon vs. Los Angeles, May 27, 2017

11 - Layshia Clarendon vs. Connecticut, Aug. 15, 2017 Kristin Haynie, vs. Chicago, July 5, 2008 Nikki Teasley, vs. Detroit, June 26, 2009 Alex Bentley, vs. Los Angeles, Sept. 2, 2013

Layshia Clarendon at Phoenix, July 12, 2017 10 other times in franchise history

Shoni Schimmel, vs. San Antonio, May 16, 2014

10 - Layshia Clarendon vs. Washington, July 30, 2017

PERSONAL FOULS

Most personal fouls, career

805 - Angel McCoughtry

653 - Tiffany Hayes

650 - Sancho Lyttle 596 - Frika de Souza

Most personal fouls, season

117 - Erika de Souza, 2009

109 - Erika de Souza, 2010

107 - Angel McCoughtry, 2010

DISQUALIFICATIONS

Most disqualifications, career

7 - Angel McCoughtry

110

Highest percentage, games disqualified, career (Minimum 75 games)

2.1 - Sancho Lyttle (483/234)

Highest average, assists per game, season (qualifiers)

6.6 - Lavshia Clarendon, 2017 (226/34)

4.82- Shalee Lehning, 2010 (159/33)

4.76- Lindsey Harding, 2011 (162/34)

4.5 - Lindsey Harding, 2012 (153/34)

Most games, 10+ assists, career

5 - Layshia Clarendon

3 - Shalee Lehning

2 - Ivory Latta

Angel McCoughtry

Shoni Schimmel

1 - By many

- 5 Sancho Lyttle
- 4 Erika de Souza

Lowest percentage, games disqualified, career

(Minimum 75 games)

0.0 - Aneika Henry (0/102) Coco Miller (0/92)

0.7 - Armintie Price (1/141)

Most disqualifications, season

- 3 Angel McCoughtry, 2014
- 2 Erika de Souza, 2008 Stacey Lovelace, 2008

Tamera Young, 2008 Sancho Lyttle, 2009

Angel McCoughtry, 2009

STEALS

Most steals, career

597 - Angel McCoughtry

484 - Sancho Lyttle

264 - Tiffany Hayes

Most steals, season

89 - Angel McCoughtry, 2013

82 - Sancho Lyttle, 2012

75 - Sancho Lyttle, 2014

Most steals, game

- 8 Sancho Lyttle vs. New York, June 22, 2016 (OT)
- 7 Angel McCoughtry, vs. New York, Aug. 1, 2009 Angel McCoughtry, at New York, June 5, 2012 Angel McCoughtry, vs. Indiana, June 25, 2013 Sancho Lyttle, at Phoenix, Aug. 5, 2014
- 6 12 times (last by Sancho Lyttle, at Dallas, May 27, 2016)

3.7 - Angel McCoughtry (7/189) 3.1 - Sancho Lyttle (5/162)

2.1 - Erika de Souza (4/194)

Most consecutive games without disqualification, career

107 - Armintie Price, Aug. 15, 2009-Sept. 5, 2012

102 - Aneika Henry, May 19, 2012-Aug. 17, 2014 (current)

100 - Erika de Souza, June 12, 2009-Aug. 18, 2012

Fewest minutes, disqualified, game

- 10 Alison Bales, vs. Washington, June 9, 2011 (OT)
- 15 Katie Feenstra, at Washington, June 20, 2008
- 16 Sancho Lyttle, vs. Indiana, July 1, 2014

Highest average, steals per game, career

(Minimum 75 games)

2.1 - Angel McCoughtry (559/256)

Sancho Lyttle (484/234)

1.3 - Armintie Price (189/141)

Highest average, steals per game, season (qualifiers)

2.70 - Angel McCoughtry, 2013 (89/33)

2.50 - Angel McCoughtry, 2012 (60/24) 2.41 - Sancho Lyttle, 2012 (82/34)

BLOCKED SHOTS

Most blocked shots, career 281 - Erika de Souza

258 - Elizabeth Williams

185 - Angel McCoughtry

121 - Alison Bales

Highest average, blocked shots per game, career (Minimum: 75 games)

1.94 - Elizabeth Williams (258/133) 1.45 - Erika de Souza (281/194)

1.42 - Alison Bales (121/85)

0.686 - Aneika Henry (102/70)

0.67 - Angel McCoughtry (185/285)

Most blocked shots, season Highest average, blocked shots per game, season (qualifiers) 79 - Elizabeth Williams, 2016

2.3 - Elizabeth Williams, 2016 (79/34)

1.9 - Erika de Souza, 2013 (67/34)

1.91 - Jessica Breland, 2018 (65/34)

1.79 - Erika de Souza, 2013 (61/34)

1.79 - Erika de Souza, 2013 (61/34)

1.79 - Elizabeth Williams, 2018 (59/33)

Most blocked shots, game

67 - Elizabeth Williams, 2017 65 - Jessica Breland, 2018

59 - Elizabeth Williams, 2018

61 - Erika de Souza, 2013



- 8 Elizabeth Williams vs. Las Vegas, Sept. 5, 2019 Alison Bales, vs. Chicago, July 16, 2011
- 7 Elizabeth Williams vs. Seattle, July 5, 2016
- 6 Elizabeth Williams at Chicago, August 26, 2016 Elizabeth Williams vs. Dallas, July 8, 2016 Erika de Souza, at Seattle, Aug. 29, 2009 (2OT) Alison Bales, vs. Indiana, May 16, 2010 Elizabeth Williams, vs. Phoenix, July 8, 2018 Elizabeth Williams, vs. Dallas, Aug. 11, 2018
- 5 Nine times (last by Jessica Breland, vs. Las Vegas, Aug. 11, 2018)

TURNOVERS

Most turnovers, career

907 - Angel McCoughtry 420 - Sancho Lyttle

419 - Tiffany Hayes

353 - Erika de Souza

Most turnovers, game

- 11 Angel McCoughtry, at New York, June 22, 2014
- 8 Betty Lennox, at Houston, June 16, 2008 Erika de Souza, at Washington, Sept. 12, 2009 Angel McCoughtry, at Connecticut, June 10, 2012

DOUBLE-DOUBLES

Most double-doubles, career

67 - Erika de Souza

47 - Sancho Lyttle

19 - Angel McCoughtry

Most double-doubles, season

18 - Erika de Souza, 2013 15 - Erika de Souza, 2010

13 - Sancho Lyttle, 2010

Most turnovers, season

134 - Angel McCoughtry, 2013 116 - Angel McCoughtry, 2014 114 - Betty Lennox, 2008

Most consecutive games, double-double

5 - Erika de Souza (July 9-24, 2013)



ATLANTA DREAM

PR Contact: Kelsey Bibik Email: kelsev.bibik@atlantadream.net

Office: 404-920-2545 Cell: 858-361-9855

CHICAGO SKY

PR Contact: Kelly Kane Email: kkane@chicagosky.net Office: 312-828-9550

Cell: 708-945-8324

CONNECTICUT SUN

PR Contact: Annette Hogan Email: ahogan@connecticutsun.com

Cell: 845-807-6185

DALLAS WINGS

PR Contact: Sterling Randle Email: srandle@dallaswings.com

Office: 817-900-3440 Cell: 801-319-6153

INDIANA FEVER

PR Contact: Ryan Stevens

Email: rstevens@feverbasketball.com

Cell: 309-846-4766

LOS ANGELES SPARKS

PR Contact: Eli Horowitz

Email: EHorowitz@la-sparks.com

Office: 323–431–3108 Cell: 847–644–9932

LAS VEGAS ACES

PR Contact: John Maxwell

Email: jmaxwell@lasvegasaces.com

Cell: 702-883-8478

MINNESOTA LYNX

PR Contact: Aaron Freeman

Email: aaron.freeman@lvnxbasketball.com

Office: 612-673-8413 Cell: 612-257-1437

NEW YORK LIBERTY

PR Contact: Alesia Howard
Email: ahoward@nyliberty.com

Office: 914-908-5835

PHOENIX MERCURY

PR Contact: Bryce Marsee Email: bmarsee@suns.com Office: 602–379–7930 Cell: 765–618–0897

SEATTLE STORM

PR Contact: Riley Foreman

Email: rforeman@stormbasketball.com

Office: 206-272-2706 Cell: 425-246-2614

WASHINGTON MYSTICS

PR Contact: Ketsia Colimon

Email: Kcolimon@monumentalsports.com

Office: 202–292–1936 Cell: 202–369–7620



COMMUNICATIONS

DINA SKOKOS

Associate Vice President, WNBA Communications

dskokos@nba.com 212-407-8840 (Office) 201-682-9443 (Cell)

RON HOWARD

Director, WNBA Communications

Email: rhoward@nba.com 212-407-8641 (office) 212-407-8044 (office fax) 917-574-7114 (cell)

SAM TAGER

Senior Manager, WNBA Communications

Email: stager@nba.com 212-407-8358 (office) 212-407-8044 (office fax) 914-882-1474 (cell)

COMMUNITY RELATIONS

TARA SCHWARTZ

Vice President, Social Responsibility

tgutkowski@nba.com 212-407-8241 (office) 201-654-2889 (cell)

WNBA.COM

ANTHONY OLIVA

Senior Manager, Content

aoliva@nba.com 201-974-6506 (office)



2019

MOST VALUABLE PLAYER

Forward, Elena Delle Donne (Washington)

ALL-WNBA FIRST TEAM

Forward, Elena Delle Donne (Washington) Guard, Courtney Vandersloot (Chicago) Center, Brittney Griner (Phoenix) Guard, Chelsea Gray (Los Angeles) Forward, Natasha Howard (Seattle)

ALL-WNBA SECOND TEAM

Center, Jonquel Jones (Connecticut) Forward, Nneka Ogwumike (Los Angeles) Center, Liz Cambage (Las Vegas) Guard, Diamond DeShields (Chicago) Guard, Odyssey Sims (Minnesota)

DEFENSIVE PLAYER OF THE YEAR

Forward, Natasha Howard (Seattle)

ALL-DEFENSIVE TEAM FIRST TEAM

Forward, Natasha Howard (Seattle)
Center, Jonquel Jones (Connecticut)
Forward, Nneka Ogwumike (Los Angeles)
Guard, Jasmine Thomas (Connecticut)
Guard, Jordin Canada (Seattle)

ALL-DEFENSIVE TEAM SECOND TEAM

Center, Brittney Griner (Phoenix) Guard, Ariel Atkins (Washington) Forward, Alysha Clark (Seattle) Forward, Alyssa Thomas (Connecticut) Guard, Natasha Cloud (Washington)

ROOKIE OF THE YEAR

Forward, Napheesa Collier (Minnesota)

ALL-ROOKIE TEAM

Forward, Napheesa Collier (Minnesota) Center, Teaira McCowan (Indiana) Guard, Arike Ogunbowale (Dallas) Guard, Jackie Young (Las Vegas) Forward, Brianna Turner (Phoenix)

MOST IMPROVED PLAYER

Guard, Leilani Mitchell (Phoenix)

SIXTH WOMAN OF THE YEAR

Forward, Dearica Hamby (Las Vegas)

COACH OF THE YEAR





James Wade (Chicago)

KIM PERROT SPORTSMANSHIP AWARD

Forward, Nneka Ogwumike (Los Angeles)

PEAK PERFORMERS (Statiscal per game leaders for points, rebounds, assists)

Center, Brittney Griner (Phoenix) – Scoring Center, Jonquel Jones (Connecticut) – Rebounding Guard, Courtney Vandersloot (Chicago) – Assists

2018

MOST VALUABLE PLAYER

Forward, Breanna Stewart (Seattle)

ALL-WNBA FIRST TEAM

Forward, Breanna Stewart (Seattle)
Center, Liz Cambage (Dallas)
Forward, Elena Delle Donne (Washington)
Guard, Diana Taurasi (Phoenix)
Guard, Tiffany Hayes (Atlanta)

ALL-WNBA SECOND TEAM

Forward, Candace Parker (Los Angeles) Guard, Skylar Diggins-Smith (Dallas) Forward, Maya Moore (Minnesota) Center, Brittney Griner (Phoenix) Guard, Courtney Vandersloot (Chicago)

DEFENSIVE PLAYER OF THE YEAR

Guard, Alana Beard (Los Angeles)

ALL-DEFENSIVE TEAM FIRST TEAM

Guard, Alana Beard (Los Angeles)
Center, Brittney Griner (Phoenix)
Guard, Jasmine Thomas (Connecticut)
Forward, Natasha Howard (Seattle)
Forward, Jessica Breland (Atlanta)

ALL-DEFENSIVE TEAM SECOND TEAM

Center, Sylvia Fowles (Minnesota)
Guard, Tiffany Hayes (Atlanta)
Forward, Rebekkah Brunson (Minnesota)
Forward, Nneka Ogwumike (Los Angeles)

ROOKIE OF THE YEAR

Forward/Center, A'ja Wilson (Las Vegas)

ALL-ROOKIE TEAM

Forward/Center, A'ja Wilson (Las Vegas) Guard, Ariel Atkins (Washington) Guard, Diamond DeShields (Chicago) Forward/Center, Azurá Stevens (Dallas)





Guard, Kelsey Mitchell (Indiana)

MOST IMPROVED PLAYER

Forward, Natasha Howard (Seattle)

SIXTH WOMAN OF THE YEAR

Center, Jonquel Jones (Connecticut)

COACH OF THE YEAR

Nicki Collen (Atlanta)

KIM PERROT SPORTSMANSHIP AWARD

Guard, Sue Bird (Seattle)

PEAK PERFORMERS (Statiscal per game leaders for points, rebounds, assists)

Center, Liz Cambage (Dallas) – Scoring Center, Sylvia Fowles (Minnesota) – Rebounding Guard, Courtney Vandersloot (Chicago) – Assists

2017

MOST VALUABLE PLAYER

Center, Sylvia Fowles (Minnesota)

ALL-WNBA FIRST TEAM

Center, Sylvia Fowles (Minnesota)
Center, Tina Charles (New York)
Guard, Skylar Diggins-Smith (Dallas)
Forward, Candace Parker (Los Angeles)
Guard, Maya Moore (Minnesota)

ALL-WNBA SECOND TEAM

Forward, Nneka Ogwumike (Los Angeles) Guard, Diana Taurasi (Phoenix) Center, Brittney Griner (Phoenix) Center, Jonquel Jones (Connecticut) Guard, Chelsea Gray (Los Angeles)

DEFENSIVE PLAYER OF THE YEAR

Guard, Alana Beard (Los Angeles)

ALL-DEFENSIVE TEAM FIRST TEAM

Guard, Alana Beard (Los Angeles)
Center, Sylvia Fowles (Minnesota)
Forward, Nneka Ogwumike (Los Angeles)
Guard, Jasmine Thomas (Connecticut)
Forward, Tina Charles (New York)

ALL-DEFENSIVE TEAM SECOND TEAM

Center, Brittney Griner (Phoenix)
Forward, Alyssa Thomas (Connecitcut)
Forward, Rebekkah Brunson (Minnesota)
Guard, Maya Moore (Minnesota)



Guard, Briann January (Indiana)

ROOKIE OF THE YEAR

Guard, Allisha Gray (Dallas)

ALL-ROOKIE TEAM

Guard, Allisha Gray (Dallas)

Guard, Brittney Sykes (Atlanta)

Guard, Kelsey Plum (San Antonio)

Guard, Kaela Davis (Dallas)

Guard, Shatori Walker-Kimbrough (Washington)

MOST IMPROVED PLAYER

Center, Jonquel Jones (Connecticut)

SIXTH WOMAN OF THE YEAR

Guard, Sugar Rodgers (New York)

COACH OF THE YEAR

Curt Miller (Connecticut)

KIM PERROT SPORTSMANSHIP AWARD

Sue Bird (Seattle)

PEAK PERFORMERS (Statiscal per game leaders for points, rebounds, assists)

Center, Brittney Griner (Phoenix) – Scoring Center, Jonquel Jones (Connecticut) – Rebounding Guard, Courtney Vandersloot (Chicago) – Assists

2016

MOST VALUABLE PLAYER

Forward, Nneka Ogwumike (Los Angeles)

ALL-WNBA FIRST TEAM

Forward, Nneka Ogwumike (Los Angeles) Forward, Elena Delle Donne (Chicago) Center, Tina Charles (New York) Guard, Maya Moore (Minnesota) Guard, Sue Bird (Seattle)

ALL-WNBA SECOND TEAM

Forward, Angel McCoughtry (Atlanta)

Forward, Breanna Stewart (Seattle) Center, Sylvia Fowles (Minnesota) Guard, Diana Taurasi (Phoenix) Guard, Jewell Lloyd (Seattle)

DEFENSIVE PLAYER OF THE YEAR

Center, Sylvia Fowles (Minnesota)

ALL-DEFENSIVE TEAM FIRST TEAM

Forward, Nneka Ogwumike (Los Angeles)





Forward, Angel McCoughtry (Atlanta)

Center, Sylvia Fowles (Minnesota) Guard, Alana Beard (Los Angeles) Guard, Briann January (Indiana)

ALL-DEFENSIVE TEAM SECOND TEAM

Forward, Tamika Catchings (Indiana) Forward, Breanna Stewart (Seattle) Center, Brittney Griner (Phoenix) Guard, Tanisha Wright (New York) Guard, Jasmine Thomas (Connecticut)

ROOKIE OF THE YEAR

Forward, Breanna Stewart (Seattle)

ALL-ROOKIE TEAM

Forward, Breanna Stewart (Seattle)
Guard, Moriah Jefferson (San Antonio)
Forward, Aerial Powers (Dallas)
Center, Imani Boyette (Chicago)
Guard, Tiffany Mitchell (Indiana)

MOST IMPROVED PLAYER

Center, Elizabeth Williams (Atlanta)

SIXTH WOMAN OF THE YEAR

Forward, Jantel Lavender (Los Angeles)

COACH OF THE YEAR

Cheryl Reeve (Minnesota)

KIM PERROT SPORTSMANSHIP AWARD

Tamika Catchings (Indiana)

PEAK PERFORMERS (Statiscal per game leaders for points, rebounds, assists)

Center, Tina Charles (New York) – Scoring Center, Tina Charles (New York) – Rebounding Guard, Sue Bird (Seattle) – Assists

2015

MOST VALUABLE PLAYER

Forward, Elena Delle Donne (Chicago)

ALL-WNBA FIRST TEAM

Forward, Maya Moore (Minnesota)
Forward, Elena Delle Donne (Chicago)
Center, Tina Charles (New York)
Guard, Angel McCoughtry (Atlanta)
Guard, DeWanna Bonner (Phoenix)

ALL-WNBA SECOND TEAM

Forward, Tamika Catchings (Indiana)





Forward, Candace Parker (Los Angeles) Center, Brittney Griner (Phoenix) Guard, Courtney Vandersloot (Chicago) Guard, Epiphanny Prince (New York)

DEFENSIVE PLAYER OF THE YEAR

Center, Brittney Griner (Phoenix)

ALL-DEFENSIVE TEAM FIRST TEAM

Forward, Nneka Ogwumike (Los Angeles)
Forward, Tamika Catchings (Indiana)
Center, Brittney Griner (Phoenix)
Guard, Angel McCoughtry (Atlanta)
Guard, Briann January (Indiana)

ALL-DEFENSIVE TEAM SECOND TEAM

Forward, Tina Charles (New York)

Forward, Sancho Lyttle (Atlanta)

Center, Kia Stokes (New York) Guard, DeWanna Bonner (Phoenix) Guard, Tanisha Wright (New York)

ROOKIE OF THE YEAR

Guard, Jewel Lloyd (Seattle)

ALL-RUUKIE TEAM

Guard, Jewel Lloyd (Seattle) Guard, Ana Dobovic (Los Angeles) Guard, Brittany Boyd (New York) Forward, Ramu Tokashiki (Seattle) Forward, Natalie Achonwa (Indiana) Center, Kiah Stokes (New York)

MOST IMPROVED PLAYER

Center, Kelsey Bone (Connecticut)

SIXTH WOMAN OF THE YEAR

Guard, Allie Quigley (Chicago)

COACH OF THE YEAR

Bill Laimbeer (New York)

KIM PERROT SPORTSMANSHIP AWARD

DeLisha Milton-Jones (Atlanta)

PEAK PERFORMERS (Statiscal per game leaders for points, rebounds, assists)

Forward, Elena Delle Donne (Chicago) – Scoring Center, Courtney Paris (Tulsa) – Rebounding Guard, Courtney Vandersloot (Chicago) – Assists



2014

MOST VALUABLE PLAYER

Forward, Maya Moore (Minnesota)

ALL-WNBA FIRST TEAM

Forward, Maya Moore (Minnesota)
Forward, Candace Parker (Los Angeles)
Center, Brittney Griner (Phoenix)
Guard, Diana Taurasi (Phoenix)
Guard, Skylar Diggins (Tulsa)

ALL-WNBA SECOND TEAM

Forward, Angel McCoughtry (Atlanta)
Forward, Nneka Ogwumike (Los Angeles)
Center, Tina Charles (Connecticut)
Guard, Lindsay Whalen (Minnesota)
Guard, Danielle Robinson (San Antonio)
Guard, Seimone Augustus (Minnesota)

DEFENSIVE PLAYER OF THE YEAR

Center, Brittney Griner (Phoenix)

ALL-DEFENSIVE TEAM FIRST TEAM

Forward, Sancho Lyttle (Atlanta)
Forward, Angel McCoughtry (Atlanta)
Center, Brittney Griner (Phoenix)
Guard, Briann, January (Indiana)

Guard, Briann January (Indiana) Guard, Tanisha Wright (Seattle)

ALL-DEFENSIVE TEAM SECOND TEAM

Forward, Tamika Catchings (Indiana) Forward, Maya Moore (Minnesota) Center, Sylvia Fowles (Chicago) Guard, Alana Beard (Los Angeles) Guard, Danielle Robinson (San Antonio)

ROOKIE OF THE YEAR

Forward, Chiney Ogwumike (Connecticut)

ALL-ROOKIE TEAM

Forward, Chiney Ogwumike (Connecticut)
Guard, Odyssey Sims (Tulsa)
Guard/Forward, Kayla McBride (San Antonio)
Guard, Bria Hartley (Washington)
Forward, Alyssa Thomas (Connecticut)

MOST IMPROVED PLAYER

Guard, Skylar Diggins (Tulsa)

SIXTH WOMAN OF THE YEAR

Guard, Allie Quigley (Chicago)



COACH OF THE YEAR

Sandy Brondello (Phoenix)

KIM PERROT SPORTSMANSHIP AWARD

Becky Hammon (San Antonio)

PEAK PERFORMERS (Statiscal per game leaders for points, rebounds, assists)

Forward, Maya Moore (Minnesota) – Scoring Center, Courtney Paris (Tulsa) – Rebounding Guard, Diana Taurasi (Phoenix) – Assists

2013

MOST VALUABLE PLAYER

Forward, Candace Parker (Los Angeles)

ALL-WNBA FIRST TEAM

Forward, Maya Moore (Minnesota)
Forward, Candace Parker (Los Angeles)
Center, Sylvia Fowles (Chicago)
Guard, Diana Taurasi (Phoenix)
Guard, Lindsay Whalen (Minnesota)

ALL-WNBA SECOND TEAM

Forward, Tamika Catchings (Indiana) Forward, Elena Delle Donne (Chicago) Center, Tina Charles (Connecticut) Guard, Angel McCoughtry (Atlanta) Guard, Seimone Augustus (Minnesota)

DEFENSIVE PLAYER OF THE YEAR

Center, Sylvia Fowles (Chicago)

ALL-DEFENSIVE TEAM FIRST TEAM

Forward, Tamika Catchings (Indiana)
Forward, Angel McCoughtry (Atlanta)
Center, Sylvia Fowles (Chicago)
Guard, Armintie Herrington (Atlanta)
Guard, Tanisha Wright (Seattle)

ALL-DEFENSIVE TEAM SECOND TEAM

Forward, Rebekkah Brunson (Minnesota)
Forward, Glory Johnson (Tulsa)
Center, Erika de Souza (Atlanta)
Guard, Briann January (Indiana)
Guard, Jia Perkins (San Antonio)
Guard Danielle Robinson (San Antonio)

ROOKIE OF THE YEAR

Forward Elena Delle Donne (Chicago)



ALL-ROOKIE TEAM

Forward/Guard Elena Delle Donne (Chicago)
Center Brittney Griner (Phoenix)

Guard Alex Bentley (Atlanta)

Center Kelsey Bone (New York) Guard Skylar Diggins (Tulsa)

MOST IMPROVED PLAYER

Guard Shavonte Zellous (Indiana)

SIXTH WOMAN OF THE YEAR

Guard Riguna Williams (Tulsa)

COACH OF THE YEAR

Mike Thibault (Washington)

KIM PERROT SPORTSMANSHIP AWARD

Swin Cash (Chicago)

PEAK PERFORMERS (Statiscal per game leaders for points, rebounds, assists)

Guard/forward Angel McCoughtry (Atlanta) - Scoring

Center Sylvia Fowles (Chicago) – Rebounding
Guard Danielle Robinson (San Antonio) – Assists

2012

MOST VALUABLE PLAYER

Center Tina Charles (Connecticut)

ALL-WNBA FIRST TEAM

Forward Candace Parker (Los Angeles) Forward Tamika Catchings (Indiana) Center Tina Charles (Connecticut) Guard Cappie Pondexter (New York) Guard Seimone Augustus (Minnesota)

ALL-WNBA SECOND TEAM

Forward, Maya Moore (Minnesota)
Forward, Sophia Young (San Antonio)
Center, Sylvia Fowles (Chicago)
Guard, Kristi Toliver (Los Angeles)
Guard, Lindsay Whalen (Minnesota)

DEFENSIVE PLAYER OF THE YEAR

Forward, Tamika Catchings (Indiana)

ALL-DEFENSIVE TEAM FIRST TEAM

Forward, Tamika Catchings (Indiana)

Forward, Sancho Lyttle (Atlanta)

Center, Sylvia Fowles (Chicago)
Guard, Alana Beard (Los Angeles)
Guard, Briann January (Indiana)



ALL-DEFENSIVE TEAM SECOND TEAM

Forward, Sophia Young (San Antonio)
Forward, Candace Parker (Los Angeles)

Center, Tina Charles (Connecticut)

Guard, Armintie Price (Atlanta)

Guard, Danielle Robinson (San Antonio)

ROOKIE OF THE YEAR

Forward, Nneka Ogwumike (Los Angeles)

ALL-ROOKIE TEAM

Forward, Glory Johnson (Tulsa)

Forward, Nneka Ogwumike (Los Angeles)

Guard, Tiffany Hayes (Atlanta)

Guard, Samantha Prahalis (Phoenix)

Guard, Riguna Williams (Tulsa)

MOST IMPROVED PLAYER

Guard, Kristi Toliver (Los Angeles)

SIXTH WOMAN OF THE YEAR

Guard, Renee Montgomery (Connecticut)

COACH OF THE YEAR

Carol Ross (Los Angeles)

KIM PERROT SPORTSMANSHIP AWARD

Kara Lawson (Connecticut)

PEAK PERFORMERS (Statiscal per game leaders for points, rebounds, assists)

Guard/forward, Angel McCoughtry (Atlanta) - Scoring

Center, Tina Charles (Connecticut) – Rebounding Guard, Lindsay Whalen (Minnesota) – Assists

2011

ALL-WNBA FIRST TEAM

Forward, Tamika Catchings (Indiana)

Forward, Angel Mccoughtry (Atlanta)

Center, Tina Charles (Connecticut)

Guard, Diana Taurasi (Phoenix)

Guard, Lindsay Whalen (Minnesota)

ALL-WNBA SECOND TEAM

Forward, Penny Taylor (Phoenix)

Forward, Seimone Augustus (Minnesota)

Center, Sylvia Fowles (Chicago)

Guard, Sue Bird (Seattle)

Guard, Cappie Pondexter (New York)

ALL-DEFENSIVE TEAM FIRST TEAM

Forward, Tamika Catchings (Indiana)

Forward, Rebekkah Brunson (Minnesota)



Center, Sylvia Fowles (Chicago)
Guard, Tanisha Wright (Seattle)
Guard, Angel McCoughtry (Atlanta)

ALL-DEFENSIVE TEAM SECOND TEAM

Forward, Sancho Lyttle (Atlanta)

Forward, Swin Cash (Seattle)

Center, Tina Charles (Connecticut)

Guard, Armintie Price (Atlanta)

Guard, Katie Douglas (Indiana)

ALL-ROOKIE TEAM

Maya Moore (Minnesota)

Danielle Robinson (San Antonio)

Courtney Vandersloot (Chicago)

Danielle Adams (San Antonio)

Liz Cambage (Tulsa)

COACH OF THE YEAR

Cheryl Reeve (Minnesota)

DEFENSIVE PLAYER OF THE YEAR

Center, Sylvia Fowles (Chicago)

KIM PERROT SPORTSMANSHIP AWARD

Tied vote produce co-winners: Sue Bird (Seattle) and Ruth Riley (San Antonio)

MOST IMPROVED PLAYER

Center, Kia Vaughn (New York)

MOST VALUABLE PLAYER

Forward, Tamika Catchings (Indiana)

ROOKIE OF THE YEAR

Forward, Maya Moore (Minnesota)

SIXTH WOMAN OF THE YEAR

Guard/Forward, Dewanna Bonner (Phoenix)

PEAK PERFORMERS (Statiscal per game leaders for points, rebounds, assists)

Guard, Diana Taurasi (Phoenix) - Scoring

Center, Tina Charles (Connecticut) - Rebounding

Guard, Lindsay Whalen (Minnesota) - Assists

2010

WNBA Most Valuable Player presented by Kia Motors: Lauren Jackson (Seattle Storm)

Kim Perrot Sportsmanship Award: Tamika Catchings (Indiana Fever)

WNBA Coach of the Year: Brian Agler (Seattle Storm)

WNBA Defensive Player of the Year: Tamika Catchings (Indiana Fever)

WNBA adidas Rookie of the Year: Angel McCoughtry (Atlanta Dream)

WNBA Most Improved presented by Kia Motors: Leilani Mitchell (New York Liberty)



WNBA Sixth Woman of the Year presented by Kia Motors: DeWanna Bonner (Phoenix Mercury) WNBA adidas Rookie of the Year: Tina Charles (Connecticut Sun)

WNBA PEAK PERFORMERS

Scoring: Diana Taurasi (Phoenix Mercury) Rebounding: Candace Parker (Los Angeles) Assists: Sue Bird (Seattle Storm)

WNBA ALL-DEFENSIVE FIRST TEAM

Tamika Catchings (Indiana Fever) Forward Angel McCoughtry (Atlanta Dream) Forward Sylvia Fowles (Chicago Sky) Center Tanisha Wright (Seattle Storm) Guard Cappie Pondexter (New York Liberty) Guard

WNBA ALL-DEFENSIVE SECOND TEAM

Lauren Jackson (Seattle Storm) Forward/Center Rebekkah Brunson (Minnesota Lynx) Forward Sancho Lyttle (Atlanta Dream) Forward Lindsey Harding (Washington Mystics) Guard Tully Bevilaqua (Indiana Fever) Guard Katie Douglas (Indiana Fever) Guard

ALL-WNBA FIRST TEAM

Lauren Jackson (Seattle Storm) Forward-Center Tamika Catchings (Indiana Fever) Forward Sylvia Fowles (Chicago Sky) Center Cappie Pondexter (New York Liberty) Guard Diana Taurasi (Phoenix Mercury) Guard

ALL-WNBA SECOND TEAM

Crystal Langhorne (Washington Mystics) Forward-Center Angel McCoughtry (Atlanta Dream) Forward-Center Tina Charles (Connecticut Sun) Center

Tina Charles (Lonnecticut Sun) Lenti Sue Bird (Seattle Storm) Guard Katie Douglas (Indiana Fever) Guard

ALL-ROOKIE TEAM

Tina Charles (Connecticut Sun) Center Monica Wright (Minnesota Lynx) Guard/Forward Epiphanny Prince (Chicago Sky) Guard Kalana Greene (New York Liberty) Guard Kelsey Griffin (Connecticut Sun) Forward

2009

ALL-WNBA FIRST TEAM (SELECTED BY POSITION)

Forward Diana Taurasi (Phoenix Mercury)
Forward Tamika Catchings (Indiana Fever)
Forward/Center Lauren Jackson (Seattle Storm)
Guard Becky Hammon (San Antonio Silver Stars)
Guard Cappie Pondexter (Phoenix Mercury)



ALL-WNBA SECOND TEAM (SELECTED BY POSITION)

Guard/Forward Candace Parker (Los Angeles Sparks)
Forward Sophia Young (San Antonio Silver Stars)
Center Lisa Leslie (Los Angeles Sparks)
Guard Katie Douglas (Indiana Fever)
Guard Deanna Nolan (Detroit Shock)

WNBA Most Valuable Player presented by Kia Motors: Diana Taurasi (Phoenix Mercury)

Kim Perrot Sportsmanship Award: Kara Laweson (Sacramento Monarchs)

WNBA Coach of the Year: Marynell Meadors (Atlanta Dream)

WNBA Defensive Player of the Year: Tamika Catchings (Indiana Fever)
WNBA adidas Rookie of the Year: Angel McCoughtry (Atlanta Dream)

WNBA Most Improved presented by Kia Motors: Crystal Langhorne (Washington Mystics)
WNBA Sixth Woman of the Year presented by Kia Motors: DeWanna Bonner (Phoenix Mercury)

PEAK PERFORMERS

Scoring: Diana Taurasi (Phoenix Mercury) Rebounding: Candace Parker (Los Angeles Sparks) Assists: Sue Bird (Seattle Storm)

ALL-DEFENSIVE FIRST TEAM (SELECTED BY POSITION)

Forward Tamika Catchings (Indiana Fever)
Forward/Center Lauren Jackson (Seattle Storm)
Center/Forward Nicky Anosike (Minnesota Lynx)
Guard Tanisha Wright Seattle (Storm)
Guard Tully Bevilagua Indiana (Fever)

ALL-DEFENSIVE SECOND TEAM (SELECTED BY POSITION)

Forward Sancho Lyttle (Atlanta Dream)
Forward Angel McCoughtry (Atlanta Dream)

Center Lisa Leslie (Los Angeles Sparks)

Guard/Forward Candace Parker (Los Angeles Sparks)

Guard Alana Beard (Washington Mystics)

Guard Deanna Nolan (Detroit Shock)

ALL-ROOKIE TEAM PRESENTED BY HANNS-G

Forward Angel McCoughtry (Atlanta Dream)

Guard/Forward DeWanna Bonner (Phoenix Mercury)
Guard Shavonte Zellous (Detroit Shock)
Guard Renee Montgomery (Minnesota Lynx)
Guard Marissa Coleman (Washington Mystics)

2008

ALL-WNBA FIRST TEAM (SELECTED BY POSITION)

Forward Candace Parker (Los Angeles Sparks)
Forward Sophia Young (San Antonio Silver Stars)
Center Lisa Leslie (Los Angeles Sparks)
Guard Diana Taurasi (Phoenix Mercury)
Guard Lindsay Whalen (Connecticut Sun)



ALL-WNBA SECOND TEAM (SELECTED BY POSITION)

Forward Asjha Jones (Connecticut Sun)

Forward Deanna Nolan (Detroit Shock)

Center Lauren Jackson (Seattle Storm)

Guard Becky Hammon (San Antonio Silver Stars)

Guard Sue Bird (Seattle Storm)

WNBA Most Valuable Player presented by T-Mobile: Candace Parker (Los Angeles Sparks)

Kim Perrot Sportsmanship Award: Vickie Johnson (San Antonio Silver Stars)

WNBA Coach of the Year presented by AOL.com: Mike Thibault (Connecticut Sun)

WNBA Defensive Player of the Year: Lisa Leslie (Los Angeles Sparks)

WNBA Rookie of the Year presented by HANNS-G: Candace Parker (Los Angeles Sparks)

WNBA Most Improved: Ebony Hoffman (Indiana Fever)

WNBA Sixth Woman of the Year: Candice Wiggins (Minnesota Lynx)

PEAK PERFORMERS

Scoring: Diana Taurasi (Phoenix Mercury)
Rebounding: Candace Parker (Los Angeles Sparks)

Assists: Lindsay Whalen (Connecticut Sun)

ALL-DEFENSIVE FIRST TEAM (SELECTED BY POSITION)

Forward Tamika Catchings (Indiana Fever)

Forward Sophia Young (San Antonio Silver Stars)

Center Lisa Leslie (Los Angeles Sparks)

Guard Tully Bevilaqua (Indiana Fever)

Guard Ticha Penicheiro (Sacramento Monarchs)

ALL-DEFENSIVE SECOND TEAM (SELECTED BY POSITION)

Forward Lauren Jackson (Seattle Storm)

Forward Rebekkah Brunson (Sacramento Monarchs)

Center Sylvia Fowles (Chicago Sky)

Guard Katie Smith (Detroit Shock)

Guard Deanna Nolan (Detroit Shock)

ALL-ROOKIE TEAM PRESENTED BY HANNS-G

Forward Candace Parker (Los Angeles Sparks)

Guard Candice Wiggins (Minnesota Lynx)

Center Sylvia Fowles (Chicago Sky)

Center Nicky Anosike (Minnesota Lynx)

Guard Matee Ajavon (Houston Comets)

Forward Amber Holt (Connecticut Sun)

2007

ALL-WNBA FIRST TEAM (SELECTED BY POSITION)

Forward Diana Taurasi (Phoenix Mercury)

Forward Penny Taylor (Phoenix Mercury)

Center Lauren Jackson (Seattle Storm)

Guard Becky Hammon (San Antonio Silver Stars)

Guard Deanna Nolan (Detroit Shock)

ALL-WNBA SECOND TEAM (SELECTED BY POSITION)

Forward Tamika Catchings (Indiana Fever)

WNBA AWARD WINNERS



Forward Sophia Young (San Antonio Silver Stars)

Center Tina Thompson (Houston Comets)

Guard Kaite Douglas (Connecticut Sun)

Guard Seimone Augustus (Minnesota Lynx)

WNBA MVP: Lauren Jackson (Seattle Storm)

Kim Perrot Sportsmanship Award: Tully Bevilaqua (Indiana Fever)

WNBA Coach of the Year presented by AOL.com: Dan Hughes (San Antonio Silver Stars)

WNBA Defensive Player of the Year: Lauren Jackson (Seattle Storm)

WNBA Rookie of the Year: Armintie Price (Chicago Sky)
WNBA Most Improved: Janel McCarville (New York Liberty)
WNBA Sixth Woman of the Year: Plenette Pierson (Detroit Shock)

PEAK PERFORMERS

Scoring: Lauren Jackson (Seattle Storm)
Rebounding: Lauren Jackson (Seattle Storm)
Assists: Becky Hammon (San Antonio Silver Stars)

ALL-DEFENSIVE FIRST TEAM (SELECTED BY POSITION)

Forward Alana Beard (Washington Mystics)

Forward Tamika Catchings (Indiana Fever)

Center Lauren Jackson (Seattle Storm)

Guard Deanna Nolan (Detroit Shock)

Guard Katie Douglas (Connecticut Sun)

ALL-DEFENSIVE SECOND TEAM (SELECTED BY POSITION)

Forward Rebekkah Brunson (Sacramento Monarchs)

Center Margo Dydek (Connecticut Sun)

Guard Loree Moore (New York Liberty)

Guard Tully Bevilaqua (Indiana Fever)

Guard Chelsea Newton (Sacramento Monarchs)

ALL-ROOKIE TEAM

Guard Armintie Price (Chicago Sky)

Forward Sidney Spencer (Los Angeles Sparks)

Guard Lindsey Harding (Minnesota Lynx)

Forward Camille Little (San Antonio Silver Stars)

Guard Marta Fernandez (Los Angeles Sparks)

2006

ALL-WNBA FIRST TEAM (SELECTED BY POSITION)

Forward Tamika Catchings (Indiana Fever)

Forward Lauren Jackson (Seattle Storm)

Center Lisa Leslie Los (Angeles Sparks)

Guard Katie Douglas (Connecticut Sun)

Guard Diana Taurasi (Phoenix Mercury)

ALL-WNBA SECOND TEAM (SELECTED BY POSITION)

Forward Cheryl Ford (Indiana Fever)

Forward Sheryl Swoopes (Los Angeles Sparks)

Center Taj McWilliams-Franklin (Connecticut Sun)

Guard Alana Beard (Washington Mystics)

Guard Seimone Augustus (Minnesota Lynx)

WNBA AWARD WINNERS



WNBA MVP: Lisa Leslie (Los Angeles Sparks)

Kim Perrot Sportsmanship Award: Dawn Staley (Houston Comets)

WNBA Coach of the Year presented by AOL.com: Mike Thibault (Connecticut Sun)

WNBA Defensive Player of the Year: Tamika Catchings (Indiana Fever) WNBA Rookie of the Year: Seimone Augustus (Minnesota Lynx)

WNBA Most Improved: Erin Buescher (Sacramento Monarchs)

PEAK PERFORMERS

Scoring: Diana Taurasi (Phoenix Mercury) Rebounding: Cheryl Ford (Detroit Shock) Assists: Nikki Teasley (Washington Mystics)

ALL-DEFENSIVE FIRST TEAM (SELECTED BY POSITION)

Forward Sheryl Swoopes (Houston Comets)
Forward Tamika Catchings (Indiana Fever)
Center Lisa Leslie (Los Angeles Sparks)
Fund Tully Populagua (Indiana Found)

Guard Tully Bevilaqua (Indiana Fever)
Guard Katie Douglas (Connecticut Sun)

ALL-DEFENSIVE SECOND TEAM (SELECTED BY POSITION)

Forward Cheryl Ford (Detroit Shock)
Forward Yolanda Griffith (Sacramento Monarchs)
Center Margo Dydek (Connecticut Sun)
Guard Alana Beard (Washington Mystics)
Guard Deanna Nolan (Detroit Shock)

ALL-ROOKIE TEAM

Sophia Young (San Antonio Silver Stars) Monique Currie (Charlotte Sting) Candice Dupree (Chicago Sky) Seimone Augustus (Minnesota Lynx) Cappie Pondexter (Phoenix Mercury)

ALL-WNBA FIRST TEAM PRESENTED BY BUD LIGHT (SELECTED BY POSITION)

Forward Sheryl Swoopes (Houston Comets)
Forward Lauren Jackson (Seattle Storm)
Center Yolanda Griffith (Sacramento Monarchs)
Guard Deanna Nolan (Detroit Shock)
Guard Sue Bird (Seattle Storm)

ALL-WNBA SECOND TEAM PRESENTED BY BUD LIGHT (SELECTED BY POSITION)

Forward Tamika Catchings (Indiana Fever)
Forward Taj McWilliams-Franklin (Connecticut Sun)
Center Lisa Leslie (Los Angeles Sparks)
Guard Becky Hammon (New York Liberty)
Guard Diana Taurasi (Phoenix Mercury)

WNBA MVP: Sheryl Swoopes (Houston Comets)

Kim Perrot Sportsmanship Award presented by Secret: Taj McWilliams-Franklin (Connecticut Sun)

WNBA Coach of the Year: John Whisenant (Sacramento Monarchs)

WNBA Defensive Player of the Year by Tampax: Tamika Catchings (Indiana Fever)

WNBA Rookie of the Year: Temeka Johnson (Washington Mystics)



WNBA Most Improved: Nicole Powell (Sacramento Monarchs)

BUD LIGHT PEAK PERFORMERS:

Scoring: Sheryl Swoopes (Houston Comets)
Rebounding: Cheryl Ford (Detroit Shock)

Cascade Dish and Assist: Sue Bird (Seattle Storm)

ALL-DEFENSIVE FIRST TEAM (SELECTED BY POSITION)

Forward Sheryl Swoopes (Houston Comets)
Forward Tamika Catchings (Indiana Fever)
Center Yolanda Griffith (Sacramento Monarchs)
Guard Tully Bevilaqua (Indiana Fever)
Guard Katie Douglas (Connecticut Sun)

ALL-DEFENSIVE SECOND TEAM (SELECTED BY POSITION)

Forward Lauren Jackson (Seattle Storm)
Forward Taj McWilliams-Franklin (Connecticut Sun)
Center Lisa Leslie (Los Angeles Sparks)
Guard Alana Beard (Washington Mystics)
Guard Deanna Nolan (Detroit Shock)

ALL-ROOKIE TEAM

Temeka Johnson (Washington Mystics)
Tan White (Indiana Fever)
Katie Feenstra (San Antonio Silver Stars)
Chelsea Newton (Sacramento Monarchs)
Kara Braxton (Detroit Shock)

2004

ALL-WNBA FIRST TEAM PRESENTED BY BUD LIGHT (SELECTED BY POSITION)

Forward Lauren Jackson (Seattle Storm)
Forward Tina Thompson (Houston Comets)
Center Lisa Leslie (Los Angeles Sparks)
Guard Diana Taurasi (Phoenix Mercury)
Guard Sue Bird (Seattle Storm)

ALL-WNBA SECOND TEAM PRESENTED BY BUD LIGHT (SELECTED BY POSITION)

Forward Tamika Catchings (Indiana Fever)
Forward Swin Cash (Detroit Shock)
Center Yolanda Griffith (Sacramento Monarchs)
Guard Nikki Teasley (Los Angeles Sparks)
Guard Nykesha Sales (Connecticut Sun)

WNBA MVP presented by General Motors: Lisa Leslie (Los Angeles Sparks)

Kim Perrot Sportsmanship Award presented by Secret: Teresa Edwards (Minnesota Lynx)

WNBA Coach of the Year: Suzie McConnell Serio (Minnesota Lynx)

WNBA Defensive Player of the Year by Tampax: Lisa Leslie (Los Angeles Sparks)

WNBA Rookie of the Year: Diana Taurasi (Phoenix Mercury)

WNBA Most Improved Player: Kelly Miller/Wendy Palmer (Indiana Fever/Connecticut Sun)



BUD LIGHT PEAK PERFORMERS

Scoring: Lauren Jackson (Seattle Storm)
Rebounding: Lisa Leslie (Los Angeles Sparks)

2003

ALL-WNBA FIRST TEAM PRESENTED BY BUD LIGHT (SELECTED BY POSITION)

Forward Lauren Jackson (Seattle Storm)
Forward Tamika Catchings (Indiana Fever)
Center Lisa Leslie (Los Angeles Sparks)
Guard Katie Smith (Minnesota Lynx)
Guard Sue Bird (Seattle Storm)

ALL-WNBA SECOND TEAM PRESENTED BY BUD LIGHT (SELECTED BY POSITION)

Forward Sheryl Swoopes (Houston Comets)
Forward Swin Cash (Detroit Shock)
Center Cheryl Ford (Detroit Shock)
Guard Nikki Teasley (Los Angeles Sparks)
Guard Deanna Nolan (Detroit Shock)

WNBA MVP presented by Chevy: Lauren Jackson [Seattle Storm]

Kim Perrot Sportsmanship Award presented by Secret: Edna Campbell (Sacramento Monarchs)

WNBA Coach of the Year: Bill Laimbeer (Detroit Shock)

WNBA Defensive Player of the Year: Sheryl Swoopes (Houston Comets)

WNBA Rookie of the Year: Cheryl Ford (Detroit Shock)

WNBA Most Improved Player: Michelle Snow (Houston Comets)

BUD LIGHT PEAK PERFORMERS

Scoring: Lauren Jackson (Seattle Storm)
Rebounding: Chamique Holdsclaw (Washington Mystics)

2002

ALL-WNBA FIRST TEAM PRESENTED BY BUD LIGHT (SELECTED BY POSITION)

Forward Tamika Catchings (Indiana Fever)
Forward Sheryl Swoopes (Houston Comets)
Center Lisa Leslie (Los Angeles Sparks)
Guard Sue Bird (Seattle Storm)
Guard Mwadi Mabika (Los Angeles Sparks)

ALL-WNBA SECOND TEAM PRESENTED BY BUD LIGHT (SELECTED BY POSITION)

Forward Tina Thompson (Houston Comets)
Forward Chamique Holdsclaw (Washington Mystics)
Center Tari Phillips (New York Liberty)
Guard Katie Smith (Minnesota Lynx)
Guard Shannon Johnson (Orlando Miracle)

WNBA MVP presented by Buick Rendezvous: Sheryl Swoopes (Houston Comets)

Kim Perrot Sportsmanship Award presented by AIG VALIC: Jennifer Gillom (Phoenix Mercury)

WNBA Coach of the Year: Marianne Stanley (Washington Mystics)
WNBA Defensive Player of the Year: Sheryl Swoopes (Houston Comets)
WNBA Rookie of the Year: Tamika Catchings (Indiana Fever)





WNBA Most Improved Player: Coco Miller (Washington Mystics)

BUD LIGHT PEAK PERFORMERS

Scoring: Chamique Holdsclaw (Washington Mystics)
Rebounding: Chamique Holdsclaw (Washington Mystics)

2001

ALL-WNBA FIRST TEAM PRESENTED BY BUD LIGHT (SELECTED BY POSITION)

Forward Katie Smith (Minnesota Lynx)
Forward Natalie Williams (Utah Starzz)
Center Lisa Leslie (Los Angeles Sparks)

Guard Janeth Arcain (Houston Comets)

Guard Merlakia Jones (Cleveland Rockers)

ALL-WNBA SECOND TEAM PRESENTED BY BUD LIGHT (SELECTED BY POSITION)

Forward Tina Thompson (Houston Comets)

Forward Chamique Holdsclaw (Washington Mystics)

Center Yolanda Griffith (Sacramento Monarchs)

Guard Ticha Penicheiro (Sacramento Monarchs)

Guard Tamecka Dixon (Los Angeles Sparks)

WNBA MVP presented by Buick Rendezvous: Lisa Leslie (Los Angeles Sparks)

Kim Perrot Sportsmanship Award presented by American General Financial Group: Sue Wicks (New York Liberty)

WNBA Coach of the Year: Dan Hughes (Cleveland Rockers)
WNBA Defensive Player of the Year: Debbie Black (Miami Sol)
WNBA Rookie of the Year: Jackie Stiles (Portland Fire)
WNBA Most Improved Player: Janeth Arcain (Houston Comets)

BUD LIGHT SHOOTING CHAMPIONS

Field Goal Percentage: Latasha Byears (Los Angeles Sparks)

Free Throw Percentage: Elena Baranova (Miami Sol)

2000

ALL-WNBA FIRST TEAM PRESENTED BY BUD LIGHT (SELECTED BY POSITION)

Forward Sheryl Swoopes (Houston Comets) Forward Natalie Williams (Utah Starzz) Center Lisa Leslie (Los Angeles Sparks) Guard Cynthia Cooper (Houston Comets)

Guard Ticha Penicheiro (Sacramento Monarchs)

ALL-WNBA SECOND TEAM PRESENTED BY BUD LIGHT

Forward Katie Smith (Minnesota Lynx)
Forward Tina Thompson (Houston Comets)
Center Yolanda Grifith (Sacramento Monarchs)
Guard Teresa Weatherspoon (New York Liberty)
Guard Betty Lennox (Minnesota Lynx)
Shannon Johnson (Orlando Miracle)

WNBA Defensive Player of the Year: Sheryl Swoopes (Houston Comets)
WNBA Coach of the Year: Michael Cooper, [Los Angeles Sparks]



WNBA MVP presented by Buick: Sheryl Swoopes (Houston Comets)

Kim Perrot Sportsmanship Award presented by American General: Suzie McConnell Serio (Cleveland Rockers)

WNBA Most Improved Player: Tari Phillips (New York Liberty)
WNBA Rookie of the Year: Betty Lennox (Minnesota Lynx)

American Express Small Business Services WNBA Entrepreneurial Achievement Award: Monica Lamb (Houston Comets)

BUD LIGHT SHOOTING CHAMPIONS

Field Goal Percentage: Muriel Page (Washington Mystics) Free Throw Percentage: Jennifer Azzi (Utah Starzz)

1999

ALL-WNBA FIRST TEAM (SELECTED BY POSITION)

Forward Sheryl Swoopes (Houston Comets)

Forward Natalie Williams (Utah Starzz)

Center Yolanda Griffith (Sacramento Monarchs)
Guard Cynthia Cooper (Houston Comets)

Guard Ticha Penicheiro (Sacramento Monarchs)

ALL-WNBA SECOND TEAM

Forward Chamique Holdsclaw (Washington Mystics)

Forward Tina Thompson (Houston Comets)

Center Lisa Leslie (Los Angeles Sparks)

Guard Teresa Weatherspoon (New York Liberty)

Guard Shannon Johnson (Orlando Miracle)

WNBA Defensive Player of the Year: Yolanda Griffith (Sacramento Monarchs)

WNBA Coach of the Year: Van Chancellor (Houston Comets)

WNBA MVP: Yolanda Griffith (Sacramento Monarchs)

WNBA Sportsmanship Award: Dawn Staley (Charlotte Sting)

WNBA Newcomer of the Year: Yolanda Griffith (Sacramento Monarchs)
WNBA Rookie of the Year: Chamique Holdsclaw (Washington Mystics)

American Express Small Business Services: WNBA Entrepreneurial Award: Dawn Staley [Charlotte Sting]

BUD LIGHT SHOOTING CHAMPIONS

Field Goal Percentage: Muriel Page (Washington Mystics)
Free Throw Percentage: Eva Nemcova (Cleveland Rockers)

1998

ALL-WNBA FIRST TEAM (SELECTED BY POSITION)

Forward Tina Thompson (Houston Comets)

Forward Sheryl Swoopes (Houston Comets)

Center Jennifer Gillom (Phoenix Mercury)

Guard Suzie McConnell Serio (Cleveland Rockers)

Guard Cynthia Cooper (Houston Comets)

ALL-WNBA SECOND TEAM

Forward Eva Nemcova (Cleveland Rockers)
Forward Cindy Brown (Detroit Shock)



Center Lisa Leslie (Los Angeles Sparks) Guard Teresa Weatherspoon (New York Liberty) Guard Andrea Stinson (Charlotte Sting)

WNBA Defensive Player of the Year: Teresa Weatherspoon (New York Liberty)

WNBA Coach of the Year: Van Chancellor (Houston Comets)

WNBA MVP: Cynthia Cooper (Houston Comets)

WNBA Sportsmanship Award: Suzie McConnell Serio (Cleveland Rockers)

WNBA Newcomer of the Year: Suzie McConnell Serio (Cleveland Rockers)

WNBA Rookie of the Year: Tracy Reid (Charlotte Sting)

BUD LIGHT SHOOTING CHAMPIONS

Field Goal Percentage: Isabelle Fijalkowski (Cleveland Rockers)
Free Throw Percentage: Sandy Brondello (Detroit Shock)

1997

ALL-WNBA FIRST TEAM (SELECTED BY POSITION)

Forward Eva Nemcova (Cleveland Rockers)
Forward Tina Thompson (Houston Comets)
Center Lisa Leslie (Los Angeles Sparks)
Guard Cynthia Cooper (Houston Comets)
Guard Ruthie Bolton-Holifield (Sacramento Monarchs)

ALL-WNBA SECOND TEAM

Forward Wendy Palmer (Utah Starzz)
Forward Rebecca Lobo (New York Liberty)
Center Jennifer Gillom (Phoenix Mercury)
Guard Teresa Weatherspoon (New York Liberty)
Guard Andrea Stinson (Charlotte Sting)

WNBA Defensive Player of the Year: Teresa Weatherspoon (New York Liberty)

WNBA Coach of the Year: Van Chancellor (Houston Comets)

WNBA MVP: Cynthia Cooper (Houston Comets)

WNBA Sportsmanship Award: Haixia Zheng (Los Angeles Sparks)

BUD LIGHT SHOOTING CHAMPIONS

Eastern Conference: Andrea Congreaves (Charlotte Sting) Western Conference: Haixia Zheng (Los Angeles Sparks)



2019 WNBA OFFICIALS

Last	First	Uniform #	Last	First	Uniform #
Barnett	Issac	16	Lukanich	Katie	36
Bird	Tiffany	25	Mauer	Tom	45
Blauch	Sue	4	Moyer-Gleich	Ashley	75
Brewton	Eric	55	Pantoja	Brenda	73
Cissoko-Stephens	Fatou	15	Patillo	Toni	76
Cruse	Tiara	19	Price	Michael	39
Dawkins	Tony	24	Richardson	Randy	11
Fahy	Kevin	43	Sago	Natalie	5
Flores	Cheryl	41	Schroeder	Jenna	78
Forsberg	Maj	24	Smith	Billy	7
Graham	Janetta	44	Smith	Jeffrey	53
Greene	Tim	46	Sparrock	Kevin	49
Gulbeyan	Roy	42	Tobin	Karleena	6
Hudson	Don	57	Walker	Kurt	18
Humphrey	Daryl	8	Wooten	Jeff	62
Jarrett	Byron	21			





2301 S. Lake Shore Dr. Chicago, IL 60616

Tel: 312-828-9550 Fax: 847-676-4303

Official Website: www.chicagosky.net

Conference: Eastern

Arena: Wintrust Arena (10,387) **Television:** WCIU, The U Too



Owner	Michael Alter
Chairman & Minority Owner	Margaret Stender
President/CEO	Adam Fox
Chief Financial Officer	Stephanie Hedrick
General Manager/Head Coach	James Wade
Assistant Coach	Bridget Pettis
Assistant Coach	Olaf Lange
Assistant Coach	Emre Vatansever
Strength & Conditioning Coach/Director of Basketball Operations	Ann Crosby
Athletic Trainer	Jodie Jeneke
Director of Public Relations and Communications	Kelly Kane



1 Mohegan Sun Blvd. Uncasville, CT 06382

Tel: 860-862-4000 Fax: 860-862-4010

Official Website: www.connecticutsun.com

Conference: Eastern

Arena: Mohegan Sun Arena (9,518)

Radio: Webcast TV: NESN



Owner	The Mohegan Tribe
Chief Executive Officer/Governor	
Vice President	Amber Cox
Head Coach/GM	Curt Miller
Assistant Coach	Brandi Poole
Assistant Coach	Chris Koclanes
Head Athletic Trainer	Rosemary Ragle
Strength and Conditioning Coach	Analisse Rios
Player Development Coach	Awvee Storey
PR/Community Relations Specialist	



Team Colors

Team Colors



125 S. Pennsylvania Street Indianapolis, Ind. 46204


Tel: 317-917-2500 Fax: 317-917-2799

Official Website: www.FeverBasketball.com

Conference: Eastern

Arena: Bankers Life Fieldhouse (9,643 | 18,165 with balcony)

Radio: 1070 The Fan | TV: FOX Sports Indiana



865 S. Figueroa St. Suite 104 Los Angeles, CA 90017


Tel: 213-929-1300 Fax: 213 929-1325

Official Website: www.LASparks.com

Conference: Western

Arena: Staples Center (13,141)

TV: KDOC and Time Warner Cable SoCal 101





Target Center 600 First Avenue North Minneapolis, MN 55403

Tel: 612-673-1600 Fax: 612-673-8407

Official Website: www.lynxbasketball.com

Conference: Western Arena: Target Center

Radio: KLČI106.1 FM (BOB 106)

TV: Fox Sports North



Team Colors

Owner	Glen Taylor
Chief Executive Officer	Ethan Casson
President	Carley Knox
Executive Vice President	Roger Griffith
Head Coach	Cheryl Reeve
Assistant Coach	Shelley Patterson
Assistant Coach	James Wade
Assistant Coach	Walt Hopkins
Head Athletic Trainer	Chuck Barta
Basketball Operations Coordinator	Clare Duwelius
Public Relations Manager	Alex King

Madison Square Garden Two Pennsylvania Plaza New York, New York 10121-0091

Tel: 212-465-6000 Fax: 212-465-6250

Official Website: www.nyliberty.com

Conference: Eastern

Arena: Westchester County Center

TV: MSG Network



Team

Owner & Executive Chairman, Madison Square Garden	James L. Dolan
President & CEO, Madison Square Garden	Andrew Lustgaren
Team President	
VP, Liberty Team Business Development	Daakeia Clarke
Head Coach	Katie Smith
Assistant Coach	Herb Williams
Director of Player & Franchise Development	Teresa Weatherspoon
Athletic Trainer	TBD
Assistant Head Trainer	Bandele Talib
Manager, Communications	Ajah Hawley-Alexander





201 E. Jefferson Street Phoenix, AZ 85004

Tel: 602-379-2000 **Fax:** 602-379-7540

Official Website: www.PhoenixMercury.com

Conference: Western

Arena: US Airways Center (9,629)

TV: FOX Sports Arizona



Managing Partner	Robert Sarver
President	
Executive Vice President, General Manager	Jim Pitman
Vice President, Operations	Vince Kozar
Head Coach and Vice President, Player Personnel	Sandy Brondello
Assistant Coach	Julie Hairgrove
Assistant Coach	Todd Troxel
Director of Player Development	Penny Taylor
Athletic Trainer	Alicia Yamamoto
Strength and Conditioning Coach	Jonathan Mak
Manager, Basketball Communications	Brvce Marsee



3950 Las Vegas Blvd Las Vegas, NV 89119

Tel: 702-692-2237 **Fax**: TBD

Official Website: www.lasvegasaces.com

Conference: Western

Arena: Freeman Coliseum (9,000) **TV:** FOX Sports Southwest



Owner	MGM Resorts International
Chairman/CEO	Jim Murren
President/CEO	Bill Hornbuckle
Assistant General Manager/Strength Coach	Laura Ramus
Head Coach	Bill Laimbeer
Assistant Coach	Kelly Raimon
Assistant Coach	Vickie Johnson
Head Athletic Trainer	Laura Ramus
Public Relations Director	



Team Colors

OPPONENTS | SEATTLE STORM & DALLAS WINGS


3421 Thorndyke Ave. W. Seattle, WA 98119

Tel: 206-217-9622 Fax: 206-281-5817

Official Website: www.StormBasketball.com

Conference: Western Arena: Key Arena (9,686) Television: KONG 6/16

Radio: KPTK 1090 AM





500 E Border, Suite 250 Arlington, Texas 76010

Tel: 817-469-9464

Official Website: www.dallaswingsbasketball.com

Conference: Western

Arena: College Park Center (7,000)

TV: FOX Sports Southwest



Owner/Chairman	Bill Cameron
President/CEO	Greg Bibb
VP, Basketball Operations	Ashley Miller
Head Coach	
Assistant Coach	Taj McWilliams-Franklin
Assistant Coach	Erin Phillips
Athletic Trainer and Director of Basketball Operations	Allison Russell
Strength and Conditioning Coach	Danny Wardell
Basketball Communications Director	



OPPONENTS | WASHINGTON MYSTICS



601 F Street NW Washington D.C., 20004

Tel: 202-628-3200 Fax: 202-661-5111

Official Website: www.WashingtonMystics.com

Conference: Eastern Television: TBD

Arena: Verizon Center (10,100)



Owner	Monumental Sports & Entertainment
Chairman	Ted Leonsis
President & Managing Partner	Sheila C. Johnson
General Manager & Head Coach	
Assistant Coach	
Assistant Coach	Marianne Stanley
Director of Basketball Operations	Maria Giovannetti
Athletic Trainer	
Director of Corporate & Mystics Communications	Ketsia Colimon