

MEDIA GUIDE

GET UP





In June 2015, the Timberwolves opened their state-of-the-art training center that features cutting-edge technology and equipment. At 107,000 sq. ft., the facility is twice the size of the average NBA training center and continues to play a significant role in recruiting free agents and giving players the ability to develop to their full potential.

The facility, a \$25 million all private investment, is home to the team's training center, basketball and business operations, the Mayo Clinic Sports Medicine Center and the Timberwolves and Lynx Basketball Academy. Occupying the third and fourth floors of Mayo Clinic Square in downtown Minneapolis, the facility includes expanded training areas and two basketball courts, with the Timberwolves and Lynx each having a primary court.

The team's medical provider, the world-renowned Mayo Clinic, operates a sports medicine center directly connected to the courts, giving players convenient access to one of the most sophisticated and respected medical systems in the world.

FACILITY BY THE NUMBERS:

107,000 total square feet. Finished spaces include:

- 52,000 sq. ft. Timberwolves and Lynx basketball operations
- 23,000 sq. ft. Timberwolves and Lynx corporate headquarters
- 20,000 sq. ft. Mayo Clinic Sports Medicine Center
- 7,500 sq. ft. Mayo Clinic and Timberwolves & Lynx shared space

PLAYER/TEAM AMENITIES:

- Three plunge treatment pools and one therapy pool
- . Consist of more than 8,400 gallons of water
- . Three steam rooms and two saunas
- · Five locker rooms and two film rooms
- 9 ft. doors and 8 ft. showerheads to accommodate tall athletes
- · Player lounge and nutrition center
- 24/7, 365 access to the court and training areas









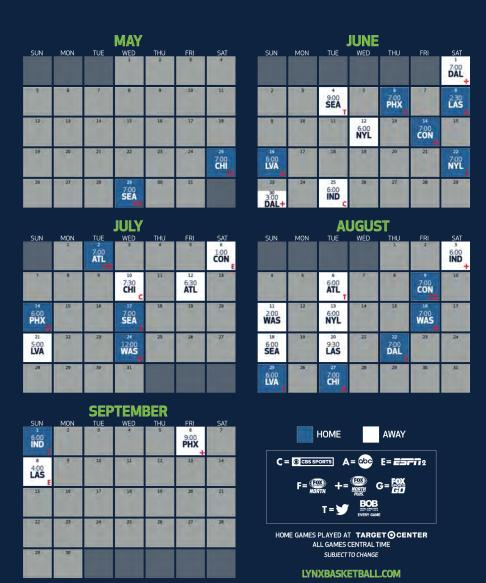




TABLE OF CONTENTS

The Courts at Mayo Clinic Square	2018 SEASON	2004 Schedule and Results 107	2013 Playoffs
2019 Schedule	2018 Roster/Season Stats72	2003 Team Roster	2012 Playoffs
2019 Roster	Finals Stats	2003 Schedule and Results 109	2011 Playoffs
	Day-by-Day Stats	2002 Team Roster	2004 Playoffs
PLAYERS	Season Summary	2002 Schedule and Results	2003 Playoffs
Seimone Augustus 6	· · · · · · · · · · · · · · · · · · ·	2001 Team Roster	
Lexie Brown	2018 PLAYOFFS	2001 Schedule and Results	PRESEASON
Karima Christmas-Kelly	Player Postseason Stats	2000 Team Roster	2019 Preseason Information
Alaina Coates	WNBA Finals	2000 Schedule and Results	
Napheesa Collier	WINDA FIIIdis	1999 Team Roster	WNBA
Damiris Dantas		1999 Schedule and Results	Atlanta Dream
Sylvia Fowles	HISTORY	All-Time Record vs. Eastern Conference 118	Chicago Sky
Maya Moore	2017 Team Roster80	All-Time Record vs. Western Conference 120	Connecticut Sun
Danielle Robinson	2017 Schedule and Results81	Former Player Stats	Dallas Wings (Tulsa Shock)
Jessica Shepard	2016 Team Roster82	Lynx Draft History/Lynx Firsts 131	Indiana Fever
Odyssey Sims	2016 Schedule and Results83	All-Time Transactions	Las Vegas Aces228
Stephanie Talbot	2015 Team Roster84	Historical Dates	Los Angeles Sparks
Shao Ting	2015 Schedule and Results85		New York Liberty
Additional Rights	2014 Team Roster	RECORDS	Phoenix Mercury
Additional Hights	2014 Schedule and Results87	Lynx Individual Records	Seattle Storm
EDON'T OFFICE	2013 Team Roster	Lynx Team Highs	Washington Mystics
FRONT OFFICE	2013 Schedule and Results89	Lynx Team Lows	2018 WNBA Final Standings
Staff Directory	2012 Team Roster90	Opponents Individual Records	2018 WNBA Individual Leaders 235
Glen Taylor/Limited Partners	2012 Schedule and Results91	Opponents Team Highs	2018 WNBA Team Leaders
Ethan Casson	2011 Team Roster92	Opponents Team Lows	
Cheryl Reeve	2011 Schedule and Results93	Two-Team Records	SOCIAL RESPONSIBILITY
Shelley Patterson/Walt Hopkins/Plenette Pierson 55	2010 Team Roster	Target Center Records	Lynx Community Initiatives
Clare Duwelius/Will Dunn	2010 Schedule and Results95	Miscellaneous Records	2,1.11 2011
Medical Staff	2009 Team Roster	Year-By-Year Leaders	
Mayo Clinic Staff	2009 Schedule and Results97	Individual Season Highs	
Lynx Front Office57	2008 Team Roster	Career Leaders	
Prowl	2008 Schedule and Results	Top Games By Lynx	
Arena Map & Pricing	2007 Team Roster	Top Games By Opponents	
	2007 Schedule and Results 101	., , ., , , , , , , , , , , , , , ,	
MEDIA	2006 Team Roster	PLAYOFFS	
Media Information/Key Dates 66	2006 Schedule and Results	Individual Playoff Records	
Public Relations Staff 67	2005 Team Roster	Lynx Playoff Highs/Lows	
Radio/TV Broadcast Staff	2005 Schedule and Results	Opponents Individual Playoff Records 186	
WNBA PR Contacts	2004 Team Roster	Opponents Team Playoff Highs/Lows 188	
2019 Travel Party		2015 Playoffs	
•		2014 Playoffs	

600 Hennepin Avenue North, Suite 300, Minneapolis, MN 55403 • Phone: 612.673.8400

Executive Editor: Aaron Freeman · **Editorial Contributors:** Paul Swanson, Sara Perez and Caleigh Ryan · **CMO:** Mike Grahl **Director of Creative Services:** Henry Moore · **Art Direction and Design:** Lauren Kuznia · **Photography:** David Sherman, NBA Photos

Copyright © 2018 Minnesota Lynx. All WNBA and team insignias depicted in this publication are the property of WNBA Properties, Inc., and the respective teams and may not be reproduced for commercial purposes without the prior written consent of WNBA Properties, Inc. The information contained in this publication was compiled by the Minnesota Lynx and is provided as a courtesy to our fans and the media.

The information may be used for personal or editorial purposes only. Any commercial use of this information is prohibited without the prior written consent of the Minnesota Lynx.

2019 ROSTER

SEIMONE **AUGUSTUS** #33

LEXIE BROWN

KARIMA CHRISTMAS-KELLY

ALAINA COATES

#81

NAPHEESA COLLIER

#24

DAMIRIS DANTAS

#92

SYLVIA FOWLES

#34



GUARD HEIGHT · 6-0 WEIGHT · 174 BIRTHDAY · 4/30/84 YEARS ·13 LOUISIANA STATE



GUARD HEIGHT · 5-9 WEIGHT · 158 BIRTHDAY · 10/27/94 YEARS · 1 **DUKE**



FORWARD HEIGHT ·6-0 WEIGHT · 209 BIRTHDAY · 9/11/89 YEARS · 8 DUKE

#3



CENTER HEIGHT · 6-4 WEIGHT · 226 BIRTHDAY · 4/7/95 YEARS · 1 **SOUTH CAROLINA**



FORWARD HEIGHT · 6-2 WEIGHT · 182 BIRTHDAY · 9/23/96 YEARS · R CONNECTICUT



FORWARD HEIGHT · 6-3 WEIGHT · 208 BIRTHDAY · 11/17/92 YEARS · 4 **BRAZIL**



CENTER HEIGHT · 6-6 WEIGHT · 227 **BIRTHDAY** · 10/6/85 YEARS · 11 **LOUISIANA STATE**

MAYA MOORE #23

DANIELLE ROBINSON

JESSICA SHEPARD #10

ODYSSEY SIMS

STEPHANIE TALBOT

SHAO #8 TING

#7

Q MAYO

FORWARD HEIGHT · 6-0 WEIGHT · 175 BIRTHDAY · 6/11/89 YEARS · 8 CONNECTICUT



GUARD HEIGHT · 5-9 WEIGHT · 137 BIRTHDAY · 5/10/89 YEARS · 7 **OKLAHOMA**



FORWARD HEIGHT · 6-3 WEIGHT · 199 BIRTHDAY - 9/11/96 YEARS · R **NOTRE DAME**



GUARD HEIGHT · 5-8 WEIGHT · 163 BIRTHDAY · 7/13/92 YEARS · 5

BAYLOR



FORWARD HEIGHT · 6-2 WEIGHT · 192 BIRTHDAY · 6/15/94 YEARS · 2

AUSTRALIA



FORWARD HEIGHT · 6-1 WEIGHT · 170 BIRTHDAY · 12/10/89 YEARS · R **CHINA**

Head Coach and General Manager: Cheryl Reeve (La Salle) · Assistant Coach: Shelley Patterson (Washington State) Assistant Coach: Walt Hopkins (Nevada) Assistant Coach: Plenette Pierson (Texas Tech University) Assistant General Manager: Clare Duwelius (Wayne State College) Athletic Trainers: Chuck Barta (Wisconsin La Crosse) and Kate Taber (Iowa) · Video Coordinator: Will Dunn (St. Thomas)





HEIGHT: 6-0 WEIGHT: 174 lbs

BIRTHDATE: April 30, 1984 in Baton Rouge, Louisiana

COLLEGE: Louisiana State '06

HIGH SCHOOL: Capital High School (Baton Rouge, Louisiana)

EXPERIENCE: 13 years ACQUIRED: 2006 WNBA Draft

DRAFTED: 2006 1st Round / 1st Overall (Minnesota)

NOTABLE

- WNBA Champion (2011, 2013, 2015, 2017)
- WNBA Finals MVP (2011)
- WNBA Rookie of the Year (2006)
- All-WNBA First Team (2012)
- All-WNBA Second Team (2006, 2007, 2011, 2013, 2014)
- Western Conference All-Star (2006, 2007, 2011, 2013, 2014, 2015, 2017, 2018)
- Named to the WNBA's Top 20@20 Team
- Olympic Gold Medalist (2008, 2012, 2016)
- FIBA World Championship Gold Medalist (2014)
- Lynx franchise leader in points (5,836), field goals (2,381) and games played (358)
- One of three players in WNBA history to post a 50/45/85 season (2011)
- 109 20+ point games, most in franchise history
- First overall pick in 2006 WNBA Draft

CAREER HIGHS

43, June 20, 2008 at Detroit Minutes: FGM: 16, July 29, 2007 at Sacramento 28, June 24, 2006 vs. New York FGA: 3-FGM: 6, September 4, 2012 vs. Los Angeles 3-FGA: 10 (2x), September 4, 2012 vs. Los Angeles

14, July 9, 2006 vs. San Antonio FTM: 15, July 9, 2006 vs. San Antonio 4(4x), MR: August 7, 2011 at Los Angeles FTA:

Off Rebs: **Def Rebs:** 8(3x), MR: August 10, 2010 at San Antonio 9(5x), MR: August 31, 2012 vs. Tulsa 10 (2x), MR: July 28, 2010 at Atlanta Rebounds: Assists: 4, July 3, 2008 at Los Angeles 3(2x), MR: June 14, 2013 at Tulsa Steals: Blocks: 39, July 29, 2007 at Sacramento Points:



ITY STA

SEIMONE AUGUSTUS

GUARD · #33 · HEIGHT - 6-0 · WEIGHT - 174

			F	FIELD GOA	LS		3-POINT F	-G	FR	EE THRO	WS		REBOUNI	os						
YEAR	G-GS	MIN	FG	FGA	PCT	FG	FGA	PCT	FT	FTA	PCT	OFF	DEF	TOT	AST	STL	TO	BLK	PTS	PPG
06/MIN	34-34	1124	283	620	.456	30	85	.353	148	165	.897	15	113	128	50	21	71	18	744	21.9
07/MIN	34-33	1093	296	583	.508	26	62	.419	151	173	.873	37	99	136	79	41	83	21	769	22.6
08/MIN	31-31	1042	233	496	.470	20	63	.317	105	118	.890	28	92	120	83	32	52	12	591	19.1
09/MIN	6-6	178	49	86	.570	9	14	.643	19	21	.905	4	21	25	9	12	13	3	126	21.0
10/MIN	25-25	832	176	410	.429	36	107	.336	34	51	.667	9	72	81	47	17	35	7	422	16.9
11/MIN	34-34	997	231	458	.504	25	60	.417	64	74	.865	19	101	120	75	30	45	15	551	16.2
12/MIN	29-29	826	192	391	.491	45	103	.437	52	61	.852	16	89	105	72	27	50	6	481	16.6
13/MIN	31-31	922	213	413	.516	20	69	.290	58	66	.879	24	74	98	76	18	45	18	504	16.3
14/MIN	24-24	749	170	333	.511	12	36	.333	44	52	.846	13	74	87	58	10	39	2	396	16.5
15/MIN	16-16	481	96	218	.440	3	23	.130	26	26	1.000	9	37	46	39	9	19	5	221	13.8
16/MIN	29-29	765	138	300	.460	13	39	.333	37	46	.804	14	70	84	71	15	55	11	326	11.2
17/MIN	32-32	886	148	295	.502	19	44	.432	33	38	.868	13	81	94	127	18	45	3	348	10.9
18/MIN	33-33	865	156	334	.467	21	66	.318	24	34	.706	5	55	60	85	14	40	8	357	10.8
TOTALS	358-358	10763	2381	4937	.482	279	771	.362	795	925	.859	206	978	1184	871	263	593	130	5836	16.3
TOTALS	358-358	10763	2381	4937	.482	279	771	.362	795	925	.859	206	978	1184	871	263	593	130	5836	16.3
TOTALS	358-358	10763				279						206			871	263	593	130	5836	16.3
			I	FIELD GOA	LS		3-POINT F	-G	FR	EE THRO	WS		REBOUNI)S						
YEAR	G-GS	MIN	FG	FIELD GOA FGA	LS PCT	FG	3-POINT F	F.G PCT	FR FT	EE THRO	WS PCT	OFF	REBOUNI DEF)S TOT	AST	263 STL	то	BLK	PTS	PPG
YEAR 11/MIN	G-GS 8-8	MIN 264	FG 69	FIELD GOA FGA 131	PCT .527	FG 7	3-POINT F FGA 16	PCT .438	FR FT 31	EE THRO FTA 35	ws PCT .886	OFF 4	REBOUND DEF 32	TOT 36	AST 30	STL 7	TO 13	BLK 5	PTS 176	PPG 22.0
YEAR 11/MIN 12/MIN	G-GS 8-8 9-9	MIN 264 315	FG 69 61	FIELD GOA FGA 131 143	PCT .527 .427	FG 7 10	3-POINT F FGA 16 34	PCT .438 .294	FR FT 31 29	EE THRO FTA 35 36	WS PCT .886 .806	OFF	REBOUND DEF 32 39	70T 36 45	AST 30 19	STL 7 14	TO 13 14	BLK 5 3	PTS 176 161	PPG 22.0 17.9
YEAR 11/MIN 12/MIN 13/MIN	G-GS 8-8 9-9 7-7	MIN 264 315 224	FG 69 61 53	FIELD GOA FGA 131 143 98	PCT .527 .427 .541	FG 7 10 3	3-POINT F FGA 16 34 9	PCT .438 .294 .333	FR FT 31 29 13	EE THRO FTA 35 36 19	PCT .886 .806 .684	OFF 4 6 1	REBOUND DEF 32 39 26	705 TOT 36 45 27	AST 30 19 10	STL 7 14 8	TO 13 14 12	BLK 5	PTS 176 161 122	PPG 22.0 17.9 17.4
YEAR 11/MIN 12/MIN 13/MIN 14/MIN	G-GS 8-8 9-9 7-7 5-5	MIN 264 315 224 171	FG 69 61 53 35	FIELD GOA FGA 131 143 98 79	PCT .527 .427 .541 .443	FG 7 10 3 3	3-POINT F FGA 16 34 9 12	PCT .438 .294 .333 .250	FR FT 31 29 13 20	EE THRO FTA 35 36 19 24	PCT .886 .806 .684 .833	OFF 4 6 1 6	REBOUND DEF 32 39 26 10	70T 36 45 27 16	AST 30 19 10 12	STL 7 14 8 5	TO 13 14 12 5	BLK 5 3 5	PTS 176 161 122 93	PPG 22.0 17.9 17.4 18.6
YEAR 11/MIN 12/MIN 13/MIN 14/MIN 15/MIN	G-GS 8-8 9-9 7-7 5-5 10-10	MIN 264 315 224 171 36	FG 69 61 53 35 55	FIELD GOA FGA 131 143 98 79 145	PCT .527 .427 .541 .443 .379	FG 7 10 3 3 2	3-POINT F FGA 16 34 9 12 14	PCT .438 .294 .333 .250 .143	FT 31 29 13 20 16	FTA 35 36 19 24 21	PCT .886 .806 .684 .833 .762	OFF 4 6 1 6 9	REBOUND DEF 32 39 26 10 21	36 45 27 16 30	AST 30 19 10 12 25	STL 7 14 8	TO 13 14 12 5 13	BLK 5 3 5 1	PTS 176 161 122 93 128	PPG 22.0 17.9 17.4 18.6 12.8
YEAR 11/MIN 12/MIN 13/MIN 14/MIN 15/MIN 16/MIN	G-GS 8-8 9-9 7-7 5-5 10-10 8-8	MIN 264 315 224 171 36 215	FG 69 61 53 35 55 33	FIELD GOA FGA 131 143 98 79 145 84	PCT .527 .427 .541 .443 379 .393	FG 7 10 3 3 2 3	3-POINT F FGA 16 34 9 12 14	PCT .438 .294 .333 .250 .143 .250	FR FT 31 29 13 20 16 20	FTA 35 36 19 24 21 23	PCT .886 .806 .684 .833 .762 .870	OFF 4 6 1 6 9 5	REBOUND DEF 32 39 26 10 21 18	707 36 45 27 16 30 23	AST 30 19 10 12 25 26	STL 7 14 8 5 9 7	TO 13 14 12 5 13 16	BLK 5 3 5 1 3 2	PTS 176 161 122 93 128 89	PPG 22.0 17.9 17.4 18.6 12.8 11.1
YEAR 11/MIN 12/MIN 13/MIN 14/MIN 15/MIN 16/MIN 17/MIN	G-GS 8-8 9-9 7-7 5-5 10-10 8-8 8-8	MIN 264 315 224 171 36 215 254	FG 69 61 53 35 55 33 48	FIELD GOA FGA 131 143 98 79 145 84 98	PCT .527 .427 .541 .443 .379 .393 .490	FG 7 10 3 3 2 3 10	3-POINT F FGA 16 34 9 12 14	PCT .438 .294 .333 .250 .143 .250 .526	FT 31 29 13 20 16	FTA 35 36 19 24 21 23 10	PCT .886 .806 .684 .833 .762 .870 .500	OFF 4 6 1 6 9 5 5	REBOUND DEF 32 39 26 10 21 18 33	707 36 45 27 16 30 23 38	AST 30 19 10 12 25 26 28	STL 7 14 8 5 9 7	TO 13 14 12 5 13	BLK 5 3 5 1 3 2 4	PTS 176 161 122 93 128 89 111	PPG 22.0 17.9 17.4 18.6 12.8 11.1 13.9
YEAR 11/MIN 12/MIN 13/MIN 14/MIN 15/MIN 16/MIN	G-GS 8-8 9-9 7-7 5-5 10-10 8-8	MIN 264 315 224 171 36 215	FG 69 61 53 35 55 33	FIELD GOA FGA 131 143 98 79 145 84	PCT .527 .427 .541 .443 379 .393	FG 7 10 3 3 2 3	3-POINT F FGA 16 34 9 12 14	PCT .438 .294 .333 .250 .143 .250	FR FT 31 29 13 20 16 20	FTA 35 36 19 24 21 23	PCT .886 .806 .684 .833 .762 .870	OFF 4 6 1 6 9 5	REBOUND DEF 32 39 26 10 21 18	707 36 45 27 16 30 23	AST 30 19 10 12 25 26	STL 7 14 8 5 9 7	TO 13 14 12 5 13 16	BLK 5 3 5 1 3 2	PTS 176 161 122 93 128 89	PPG 22.0 17.9 17.4 18.6 12.8 11.1



SEIMONE AUGUSTUS

GUARD · #33 · HEIGHT · 6-0 · WEIGHT · 174

CAREER TRANSACTIONS

Selected by Minnesota in the 1st round (1st overall) of the 2006 WNBA Draft. Signed on April 19, 2006. Re-signed to a four-year contract on February 9, 2010. Re-signed to a three-year contract on September 13, 2013. Signed a two-year contract extension on September 15, 2016. Re-signed to a one-year contract on February 2, 2019.

WNBA CAREER CAPSULE

2018: Finished her 13th season in Minnesota by starting 33 games... Averaged a career-low 10.8 ppg, 1.8 rpg and 2.6 apg in 26.2 mpg... Ranked 3rd among guards in FG accuracy (46.7%) while shooting 31.8% from threepoint range and 70.6% from the FT line... Tallied 10+ points on 22 occasions, boosting her career total to 299... Dealt a season-high six assists Aug. 12 vs. Seattle; she totaled 45 assists and just 14 TOs over the final 16 games (3.21-to-1)... Scored 14 points in the 2018 All-Star Game, held July 28 at Target Center... Passed Katie Douglas and DeLisha Milton-Jones into 11th place on the WNBA's career scoring list June 7 at Washington... Registered season highs with five rebounds and four steals May 29 in Atlanta and led all scorers with 21 points May 25 at New York, her 109th career 20+ effort.

2017: Wrapped up her 12th season with the Lynx by starting 32 games, her top total since playing all 34 in 2011... Missed a pair of contests (July 30-Aug.) for personal reasons... Led the Lynx with a career-high 127 assists, shattering her previous best of 83 set in 2008; she ranked 11th in the WNBA in assists (4.0 apg) and 6th in ast/T0 ratio (2.82-to-1)... Averaged a career-low 10.9 ppg but topped 50% from the field for the fifth time in her career; the 50.2% accuracy was good for 12th in the league (4th among guards)... Also netted 2.9 rpg in 27.7 mpg while shooting 43.2% (19-for-44) from three-point range and 86.8% from the line... Reached double figures on 18 occasions, including a season-high 19 points July 14 at Phoenix... Tied her career high with 10 assists July 28 at Atlanta (also June 10, 2008 vs. Connecticut), en route to her second career double-double; she collected 108 ast/31 T0s in her final 25 outings (4.3 apg, 3.48-to-1 ratio)... Chipped in four points in the 2017 All-Star Game, held July 22 in Seattle... Claimed a game- and season-high seven rebounds June 3 at Seattle, and swiped a season-best three steals June 17 vs. Connecticut... Sank the tie-breaking jumper with :04.3 to play May 20 at Dallas, capping an 18-point effort.

2016: Concluded her 11th season in Minnesota by starting 29 games, her top total since 2013. Was sidelined for two games (July 9-12) due to a sore left knee and drew three DNP-CDs. Averaged a career-low 11.2 ppg, 2.9 rpg and 2.4 apg in 26.4 mpg, shooting 46.0% from the floor, 33.3% (13-for-39) from beyond the arc and 80.4% from the FT line. Boosted her accuracy to 51.8% (72-for-139) in her last 13 outings, and hit 45.0% (9-for-20) from beyond the arc over her last 12. Signed a two-year contract extension on September 15. Netted 20 points September 11 at San Antonio, her fourth 20+ point night of the season and extending her franchise-record career total to 108. Sank the game-winner with :15.3 left in OT on July 17 at Dallas; she also scored the 5000th point of her WNBA career in that game. Scored 20 points July 15 vs. New York, adding a season-best seven rebounds – including the 1000th of her career. Tallied a season-high 21 points June 11 at Washington, one of six times she was the Lynx' top scorer. Saw her string of made FTs halted at 43 on May 27 vs. Indiana, one shy of Candice Wiggins' club record. Dished a season-high six assists May 18 at Chicago.

2015: Saw her 10th season with the Lyrx interrupted by injuries. Started 16 games, missing 10 (July 17-August 11) after undergoing arthroscopic surgery on her right knee and the final eight (August 21-September 11) with a sprained left foot. Averaged a career-low 13.8 ppg, 2.9 rpg and 2.4 apg in 30.0 mpg, shooting 44.0% from the floor. Made all 26 of her FT attempts on the season, running her string of makes to 35, nine short of Candice Wiggins' franchise record. Chosen for the 2015 WNBA All-Star Game, held July 25 in Connecticut, but did not play due to injury. Had 21 points and a season-high five assists July 14 at Connecticut, her third 20+ effort of the year and 104th of her career (extending her own franchise record). Tallied a season best 24 points (in a season-high 37:21) June 25 at Seattle, helping the Lynx overcome an 18-point deficit to win. The June 6 game at Indiana was the 250th of her WNBA career.

2014: Finished her ninth season with Minnesota averaging 16.5 ppg and 3.6 rpg. Started 24 games, missing 10 due to soreness in her left knee. Averaged 16.5 ppg, 3.6 rpg and 2.4 apg in 31.2 mpg, the latter her highest figure since 2010. Led all guards (12th overall) in FG accuracy at 51.1%, the third time she's topped 50%; she also shot 84.6% from the FT line and 33.3% from three-point range. Converted 11 of her final 23 trey attempts, following a 1-for-13 start. Tallied 20+ points on five occasions, pushing her club-record career total to 101 such games, and was Minnesota's top scorer five times. Sank the game-winning basket as time expired on August 5 at Indiana, her first career buzzer-beater. Hauled in a season-best eight rebounds July 31 vs. Phoenix; she dished a season-high six assists July 25 vs. San Antonio, one of three times she led. Selected for the 2014 WNBA All-Star Game, held July 19 in Phoenix, but did not play due to injury. Tallied a game and season-high 26 points June 8 at Los Angeles. Led all scorers with 25 points June 1 at San Antonio; she averaged 19.9 ppg (on 55.6% shooting) during Minnesota's season-opening seven-game winning streak. Dished her 500th career assist May 30 at Chicago. Sank the game-tying FG with :02.3 left in regulation May 18 vs. Connecticut; the minute total (41:37) is her

high since 2010.

2013: Averaged 16.3 ppg and shot a career-best 51.6% from the floor. Started 31 games, missing three (July 9-13) due to a sprained left ankle suffered July 7 vs. Phoenix. Ranked 9th in the WNBA in scoring, 7th in FG accuracy and 8th in FT accuracy (87.9%) while logging 29.7 mpg. Shot a career-low 29.0% from three-point range, but converted 35.1% (13-for-37) from beyond the arc in her final 16 contests after a 7-for-32 (21.9%) start. Tallied 20+ points on eight occasions, pushing her club-record career total to 96 such outings, and was Minnesota's top scorer six times. Her nine FT attempts September 12 at Los Angeles are a season high, and her most in a road game since July 24, 2008 at Indiana. Grabbed a season-high eight rebounds August 27 at New York; she pulled in 6+ boards five times in August. Dished a season-high six assists August 22 at Connecticut, one of five times she's led; her 2.5 apg this year is the second-best of her career (2.7 in 2008). Scored the 4000th point of her WNBA career August 16 vs. Tulsa, becoming the 19th player in league history to do so; only Diana Taurasi, Cappie Pondexter and Lauren Jackson required fewer games to reach that mark. Finished with a season-high 29 points in that August 16 vs. Tulsa; she had a team-best 26 points and six assists (in a season-high 39:20) August 11 at Chicago. Started the 2013 WNBA All-Star Game on July 27 in Connecticut, scoring 12 points. Matched her career best with three blocks June 14 at Tulsa; her 27 FG attempts June 8 at Washington were one short of her career high.

2012: Again led the Lynx in scoring. Played in 29 games, missing two (June 6-9) due to a strained right quadriceps and three more (September 9-14) with a sprained right foot. Ranked 9th in the league in scoring (16.6 ppg), 27th in assists (2.5 apg) and among the top 15 in all three shooting categories - 13th in FG accuracy (49.1%), 4th in three-point accuracy (a career-best 43.7%) and 11th in FT accuracy (85.2%) -- while logging a career-low 28.5 mpg. Her 45 treys made are also a career high; she ran her string of consecutive made three-pointers to eight June 27 vs. Phoenix, one shy of the WNBA record. Closed the year by making 20 consecutive free throws (and 35 of her final 37), but dipped to 39.0% (46-for-118) from the floor over her last eight contests. The September 17 win vs. Indiana halted her run of double-figure scoring nights at 29 games. Drilled a career-high six three-pointers September 4 vs. Los Angeles, part of a game-high 23-point performance; it was her franchise-record 88th career 20+ outing (8th this year, with Minnesota going 8-0). Moved past Katie Smith (3605) into 1st place on the Lynx' career scoring list in the September 4 game, as well, ending be season with 3684 points. Her nine rebounds August 31 vs. Tulsa tied a career best. Tallied a game-high 23 points August 25 at Atlanta, one of 13 times she was the Lynx' leading scorer. Totaled a season-high 26 points June 21 vs. New York, adding seven rebounds and a season-best eight assists; the latter figure is her high since dealing nine vs. New York on June 24, 2008. Collected a game-high 25 points and a season-high three steals May 24 vs. Los Angeles.

2011: Started all 34 games for the first time since 2007 (third total). Again, led the Lynx in scoring, averaging 16.2 ppg to rank 8th in the WNBA, while logging a team-high 29.3 mpg (18th in the league). Also placed among the top 12 in all three shooting categories -- FG accuracy (50.4%, 12th), three-point accuracy (41.7%, 9th) and FT accuracy (86.5%, 10th) -- to become only the third player in league history to post a 50/40/85 season (Lauren Jackson, 2007; Penny Taylor, 2010). Named Western Conference Player of the Month for July, the first such honor of her career; she tallied 19.0 ppg (54.9%) and 3.6 rpg in eight July outings. Earned Western Conference Player of the Week recognition three times (July 25, August 8, August 29), hiking her career total to seven. Was Minnesota's leading scorer on 17 occasions, reaching double figures 30 times. Went over the 3000-point mark August 9 at Phoenix, doing so in her 151st WNBA game to tie Diana Taurasi for the fastest ever to 3000. Finished with a season-high 26 points in that Phoenix game, one of nine 20+ efforts. Collected nine points and three assists in the 2011 WNBA All-Star Game, held July 23 in San Antonio.

2010: Averaged 16.9 ppg (ranking 8th in the WNBA) and shot a career-low 42.9% from the floor. Started the final 25 games, having missed the first nine after undergoing abdominal surgery on April 24; Minnesota went 11-14 with her in the lineup, following a 2-7 start. Ranked 3rd in the league in minutes played (33.3 mpg) and 32nd in three-point accuracy (33.6%). Tallied 20+ points on 10 occasions (the Lynx were 8-2), hiking her career total to 71. Made her 1000th career FG on August 10 at San Antonio. Scored the 2500th point of her career August 1 vs. Seattle, reaching that mark in her 120th career game; only Cynthia Cooper (117) required fewer contests. Tallied 36 points July 24 vs. Phoenix, her lone 30+ effort of the year and the 13th of her career; Katie Smith held the previous club record with 12. The 36 points (and 14 FGM) are also Target Center records; Smith scored 34 points on three occasions. Matched her career high with five treys July 24 vs. Phoenix (also June 18 vs. Tulsa). Named the WNBA's Western Conference Player of the Week for June 14-20.

2009: Saw her season cut short after suffering a torn anterior cruciate ligament in her left knee June 17 at Phoenix. She underwent surgery on July 7, and was sidelined for the final 28 games. Appeared in six games prior to the injury, averaging 21.0 ppg and 4.2 rpg while shooting a blistering 57.0% from the floor -- including 64.3% (9-for-14) from three-point range -- and 90.5% from the FT line in 29.7 mpg. Named a member of USA Basketball's 2009-12 Women's National Team on August 17. Racked up a pair of 30-point nights (June 10 vs. Los Angeles, June 16 at Sacramento), boosting her career tally to 12 games with 30+ and matching Katie Smith's franchise record in that category. Named the Western Conference Player

SEIMONE AUGUSTUS

GUARD · #33 · HEIGHT - 6-0 · WEIGHT - 174

of the Week on June 15, the third such honor of her career.

2008: Finished as the WNBA's 3rd-leading scorer at 19.1 ppg. Started all 31 of her appearances, missing the first game of her WNBA career when a sprained toe on her right foot sidelined her June 28 at San Antonio. Also missed the season's final two games (September 12-14) after sustaining a mild concussion September 9 vs. Indiana, Left that contest in the first quarter, snapping her streak of 88 consecutive double-figure scoring nights, the second-longest such run in WNBA history (Cynthia Cooper, 92), Scored her 2000th career point July 27 vs. Los Angeles, reaching the mark in her 93rd contest; only Cooper (90) accomplished that feat in fewer games, Earned Western Conference Player of the Week honors on June 2, her second career award. Was Minnesota's top scorer 19 times, with 15 games of 20+ points and nine of 25+, and also led in assists on seven occasions. Poured in a season-high 30 points July 19 at San Antonio, her 10th career 30+ night; she sank 11 straight FG attempts during the game, one short of her own franchise record.

2007: Earned Second Team All-WNBA honors and finished eighth in the league's Most Valuable Player balloting. Started all 34 games, ranking 2nd (behind only Lauren Jackson) in scoring at 22.6 ppg; her 769 total points surpass her own franchise record (744 in 2006) and mark the second-highest total in league annals (Diana Taurasi 860, 2006). Became the first player since 1997 (Cynthia Cooper and Eva Nemcova) to finish among the league's top 10 in scoring and all three shooting categories -- 4th in FG accuracy (50.8%), 5th in three-point accuracy (41.9%) and 7th in FT accuracy (87.3%). Tallied 20+ a club-record 23 times, breaking Katie Smith's previous mark (21 in 2001). Erupted for a career-high 39 points July 29 at Sacramento, her third 30+ effort of the season and equaling the 9th-best single-game total in WNBA history; the 16 FGM also broke the club record she shared with Smith. Contributed eight points, seven rebounds, two assists and two steals in the 2007 WNBA All-Star Game, played July 15 in Washington, D.C. Scored her 1000th career point June 16 vs. Los Angeles (doing so in her 46th game), and crossed the 1500-point plateau in the August 19 finale vs. San Antonio. Set a WNBA single-game record for FG accuracy with her 11-for-11 effort June 8 at L.A.

2006: Capped off her first season in Minnesota by garnering Rookie of the Year honors and being named to the All-WNBA Second Team. Started all 34 games, tallying 21.9 ppg; she ranked 2nd in the league in scoring, becoming one of just 10 players in WNBA history to average 20+ ppg over a season. Broke Katie Smith's franchise single-season scoring record (739 points, 2001) in the August 13 finale at Los Angeles. Also set club records for FGs made (283) and attempted (620). Was Minnesota's top scorer 27 times, tallying 20+ points on 20 occasions. Registered six games with 30 or more, making her the third player in WNBA history to accomplish that feat (Taurasi, Cynthia Cooper). Scored a season-high 32 points (including a franchise-record 17 in the 3rd quarter) July 30 at New York; she also tallied 32 points vs. San Antonio (July 9), vs. Phoenix (June 18) and vs. Seattle (June 14). Was the Western Conference's top scorer with 16 points in the 2006 WNBA All-Star Game, held July 12 in New York. Her 28 FGAs June 24 vs. New York are a club single-game high, eclipsing her own mark (26 vs. Seattle, June 14). Named WNBA Player of the Week on June 5, the first Minnesota player to be honored since Smith.

PLAYOFFS

2018: Started the Lynx only playoff game against Los Angeles, finishing with five points on 2-of-7 shooting, three rebounds and two assists. 2017: Started all eight postseason games, averaging 13.9 ppg (49.0%), 4.8 rpg and 3.5 apg to help the Lynx claim their fourth WNBA championship. She tied a playoff career high with eight rebounds twice in the Finals vs. Los Angeles (Game 1 on Sept. 24, Game 4 on Oct. 1). 2016: Started all eight playoff games averaging 11.1 points, 2.9 rebounds and 3.3 assists. 2015: Captured her third WNBA Championship with the Lynx, started all 10 playoff games, averaging 12.8 points, 3.0 rebounds and 2.5 assists. 2014: Averaged 18.6 points, 3.2 rebounds and 2.4 assists in five games. Capped her 14th career 20-point playoff effort on Sunday, August 31, Combined with Maya Moore and Lindsay Whalen to tally 57 points on 26-of-59 shooting for the Lynx in game three of the Western Conference Finals 2013: Started all seven playoff games Averaged 17.4 points and 3.9 rebounds in 32.0 minutes per game. In Game 2 of the Finals, scored 20 points points on 9-of-12 shooting to help the Lynx go up 2-0 in the series over Atlanta. 2012: Averaged 17.9 points and 5.0 rebounds in 35.0 minutes per game while leading the Lynx to a second consecutive WNBA Finals appearance. In Game 2 of the Finals, scored 23 of her 27 points in the second half to help the Lynx finish off a 83-71 win to even the series. 2011: In her first career postseason appearance, led the Lynx to the first WNBA Championship in franchise history, averaging a team-best 22.0 points per game in eight postseason games. Was named 2011 WNBA Finals MVP after averaging 24.7 ppg as the Lynx swept the Atlanta Dream to win the championship. Scored a single-game franchise postseason high 36 points on 11-of-14 shooting in Game 2 of the WNBA Finals against the Dream.

INTERNATIONAL

2016: Captured her third Olympic gold medal at the 2016 Summer Games in Rio de Janeiro alongside teammates Sylvia Fowles, Maya Moore and Lindsay Whalen... Averaged 6.8 points on 56.3% shooting, 3.3 rebounds and 3.3 assists. 2015: Participated in USA Basketball's Women's National Team mini-camp in Las Vegas, Nevada alongside teammates Maya Moore and Monica Wright. 2014: Earned gold at the 2014 FIBA World Championship, averaging 9.3 points, 3.7 rebounds and 1.7 assists per game in the tournament. 2012: Won gold at the 2012 Summer Olympics in London; she averaged 7.8 ppg (43.1%) and 2.5 rpg in eight contests for Team USA, 2011: Participated in the USA Basketball-Women's National Team May Training Camp in Las Vegas. 2010: Trained with the USA Basketball Women's National Team in preparation for the 2010 FIBA World Championship for Women. Did not make the final roster. 2009: Named to 2009-12 USA Basketball Women's National Team on August 17, 2009. Forced to sit out fall training camp session due to injury. 2008: A member of the gold medal-winning Team USA at the 2008 Summer Olympics in Beijing, China where she averaged 7.9 ppg (.466 percent), 2.3 rpg and 1.4 apg in eight appearances (17.8 mpg). Appeared in 22 games for USA Basketball during the 2007-08 winter campaign, scoring 11.1 ppg (.559 percent) with 2.8 rpg. 2007: Won a gold medal at the 2007 FIBA Americas Championship last September in Valdivia, Chile, tallying 10.6 ppg (57.1%) and 2.2 rpg in five appearances. 2006: Earned a bronze medal at the 2006 FIBA World Championships in Sao Paulo, Brazil, scoring 4.8 ppg (51.6%) in eight contests. 2005: Member of USA Basketball's gold-medal-winning 2005 World University Games squad (held in Izmir, Turkey). 2003: A member of the 2003 United States World Championship for Young Women Gold Medal team... Earned MVP of the 2003 FIBA World Championship for Young Women by leading the United States to the Gold Medal by averaging 10.6 ppg, 3.8 rpg and 2.4 spg.

2015-16: Returned for her third consecutive season with Dynamo Kursk in Russia, averaging 9.5 points, 4.5 rebounds and 2.1 in 13 Premier League games played in 12 EuroLeague games, averaging 10.3 points, 3.3 assists and 3.2 rebounds. 2014-15: Returned to Dynamo Kursk in Russia, averaging 13.1 points, 4.1 rebounds and 2.8 assits in 18 Premier League games played 17 EuroLeague games with Dynamo Kursk, averaging 13.6 points, 4.7 rebounds and 2.9 assists per game. 2013-14: Played for Dynamo Kursk in Russia, averaging 14.9 points, 3.4 rebounds and 2.6 assists in 22 Premier League games. Appeared in 12 EuroCup games with Dynamo Kursk, averaging 14.1 points, 4.7 rebounds and 1.8 assists per game. 2012-13: Played with Sparta&K Moscow Region for the second straight season, averaging 14.6 points, 3.9 rebounds and 2.5 assists in 25 Premier League games. Appeared in 15 EuroLeague games with Sparta&K, averaging 13.6 points, 3.5 rebounds and 2.7 assists per game, 2011-12; Played for Sparta&K Moscow Region in the Russian League, Appeared in 19 EuroLeague games with Sparta&K, averaging 16.9 points on 48.7 percent shooting, Grabbed 4.6 rebounds and dished out 2.0 assists per game. Led Sparta&K to a 6th place finish in EuroLeague play. Appeared in 26 games during Russian League play. Averaged 13.1 points, 3.8 rebounds and 1.7 assists in 26.1 minutes per game. Led Sparta&K to second place finish in Russian League play. 2010-11: Returned to Galatasaray, in 12 EuroLeague games, averaged 13.8 points and 3.1 rebounds per game. Played in 34 games in the Turkish League, averaging 14.5 points per game while shooting 49.0 percent from the floor. 2009-10: Did not play overseas in order to rehabilitate knee injury suffered during 2009 WNBA season. 2008-09: Appeared in 41 games for Istanbul-based Galatasaray. In 26 games in the Turkish League, averaged 16.2 ppg and 4.1 rpg while shooting 51.0 percent from the floor. Led Galatasaray to the EuroCup Championship, averaging 20.0 ppg and 4.6 rpg in 15 games. Named EuroCup Player of the Year for her efforts, 2007-08; Played for Dynamo Moscow in the Superleague and EuroLeague, posting 16.8 ppg, 5.0 rpg and 2.1 apg in 11 EuroLeague contests while shooting 49.4% from the floor and 15.5 ppg, 3.7 rpg and 1.9 apg while shooting 50.9% in 17 Superleague games. 2006-07: Played for Dynamo Moscow in the Superleague and EuroCup, tallying 13.6 ppg and 3.7 rpg while shooting 54.6% from the floor and 40.3% from long range in 39 outings, Sparked Dynamo to the EuroCup championship on April 11, as well as a second-place finish in the Russian Superleague's regular season.

Became the first female athlete at LSU to have iersev retired when on January 24, 2010, the program hung her #33 iersey from the rafters of the Maravich Center, joining the likes of Pete Maravich, Bob Pettit, Rudy Macklin, Shaquille O'Neal and recently teammate Sylvia Fowles. Scored in double digits in 132 of 140 career games (the most in NCAA history), including a school-record 97 straight games. Ended her career at LSU as the school's 2nd-leading scorer (5th in the SEC) all time with 2,702 points. 2005-06: Named the National Player of the Year by the Associated Press. Won the State Farm Wade Trophy, the Naismith Award and the John R. Wooden Award as the nation's top player, Named first-team All-American by the AP, the USBWA and the Wooden Award, and earned Kodak All-America honors for the third straight year. Received the Senior C.L.A.S.S. Award.Named the SEC Player of the Year and earned first-team All-SEC honors by the coaches and the A.P. Finished the season as the NCAA scoring leader with 22.7 ppg. 2004-05: Won the State Farm Wade Trophy, the Naismith Award and the John R. Wooden Women's Award as the nation's top player, Named National Player of the Year by the USBWA and the A.P. Named the 2004-05 Honda Sports Award winner for basketball. Received the Victor Award as the top female collegiate basketball player. Earned WBCA/Kodak All-America for the second straight year, and was a first-team All-America selection by the Wooden Award, the USBWA and the A.P. Named the SEC Player of the Year by the coaches and the A.P. A unanimous first-team All-SEC selection by the coaches and the AP. Finished the year ranked 2nd in the SEC (10th in the NCAA) in scoring (20.1 ppg), 6th in FG percentage (.539) and 2nd in FT percentage (.869). 2003-04: Named Kodak All-American by the WBCA and third-team All-American by the A.P. Named first-team All-SEC by the coaches and the A.P. Named the USA Basketball Female Athlete of the Year 2002-03: Named the National Freshman of the Year by the USBWA.



SEIMONE AUGUSTUS

GUARD · #33 · HEIGHT - 6-0 · WEIGHT - 174

Basketball Times, www.WOMENSCOLLEGEHOOPS.com and Gballmag.com. SEC Freshman of the Year by both the coaches and the A.P. Second-Team All-American by Basketball Times. Her 88.8% FT percentage was the best single-season mark in school history.

PERSONAL

Born on April 30, 1984, in Baton Rouge, LA. The daughter of Kim and Seymore Augustus. Ranked 6th among 214 student in the senior class at Capitol H.S. in Baton Rouge, carrying a 3.71 GPA in accelerated classes. Volunteered at the Gus Young Center in Baton Rouge. Received the "Community Service Award" during the 2001 NAACP Freedom Fund Banquet. Enjoys video games, fashion and classic cars, including Chevy Impalas from the 1960s. Amende Star Tribune's Sportsperson of the Year for 2011 after leading the Lynx to their first championship in franchise history.



HEIGHT: 5-9 WEIGHT: 158 lbs

BIRTHDATE: October 27, 1994

COLLEGE: Duke '18

HIGH SCHOOL: North Gwinnett High School (Suwanee, GA)

EXPERIENCE: 1 year

ACQUIRED: Trade with Connecticut on April 10

DRAFTED: 2018 1st Round / 9th Overall (Connecticut)

CAREER HIGHS

16, July 1, 2018 at Seattle Minutes: 3, July 5, 2018 at Phoenix FGM: FGA: 6, June 15, 2018 vs. Seattle 3, July 5, 2018 at Phoenix 3-FGM:

5, September 4, 2012 vs. Los Angeles 2, May 20, 2018 vs. Las Vegas 2 (3x), MR: August 14, 2018 vs. Dallas 1, June 1, 2018 at Chicago 3-FGA: FTM: FTA:

Off Rebs: 5, July 3, 2018 at Los Angeles 5, July 3, 2018 at Los Angeles Def Rebs: Rebounds: 4, May 20, 2018 vs. Las Vegas Assists: 2 (2x), MR: June 15, 2018 at Seattle Steals:

1, May 26, 2018 vs. Indiana Blocks: 9, July 5, 2018 at Phoenix Points:





LEXIE BROWN

GUARD · #4 · HEIGHT - 5-9 · WEIGHT - 158

			F	IELD GOA	LS		3-POINT F	G	FR	EE THRO	WS		REBOUND	15						
YEAR	G-GS	MIN	FG	FGA	PCT	FG	FGA	PCT	FT	FTA	PCT	OFF	DEF	TOT	AST	STL	TO	BLK	PTS	PPG
18/CON	22-0	124	12	44	.273	9	29	.310	4	7	.571	1	16	17	12	6	10	1	37	1.7
TOTALS	22-0	124	12	44	.273	9	29	.310	4	7	.571	1	16	17	12	6	10	1	37	1.7



LEXIE BROWN

GUARD · #4 · HEIGHT - 5-9 · WEIGHT - 158

CAREER TRANSACTIONS

Selected by Connecticut in the 1st round (9th overall) of the 2018 WNBA Draft. Acquired from Connecticut on Apr. 10 in return for the rights to guard Natisha Hiedeman.

WNBA CAREER CAPSULE

2018: Saw action in 22 games with Connecticut during her rookie WNBA season, averaging 1.7 ppg, 0.8 rpg and 0.5 apg in 5.6 mpg while hitting 27.3% from the field, 31.0% (9-for-29) from three-point range and 57.1% from the FT line... Chipped in a season-high nine points (going 3-for-4 from beyond the arc) July 5 at Phoenix and grabbed a season-best five rebounds July 3 at Los Angeles... Logged a season-high 15:47 at Seattle on July 1, one of only five games in which she logged 10+minutes... Made her WNBA debut on May 20 vs. Las Vegas, dishing a season-high four assists and swiping two steals in 10:00...Chosen by Connecticut in the 1st round (9th overall) of the 2018 WNBA Draft... Signed to a three-year contract on Apr. 16.

INTERNATIONAL

OVERSEAS

2018-19: Spent the winter playing for Hungarian club CMB Cargo Uni Györ, tallying 14.7 ppg, 2.9 rpg, 2.9 apg and 2.00 spg in 20 Nöi A outings while shooting 50.2% from the floor, 39.3% (33-for-84) from long distance and 87.9% (51-for-58) from the FT line... Tacked on 13.8 ppg, 3.0 rpg, 2.5 apg and 1.67 spg in six EuroCup appearances, hitting 49.2% from the floor.

COLLEGE

Earned A.P. All-America honors for the third time in 2017-18, following a senior season that saw her average 19.4 ppg (on 46.3% shooting), 4.4 rpg and 4.4 apg while leading Duke to a 24-9 record and a trip to the NCAC's Sweet 16... Named the ACC's Defensive Player of the Year as a senior, averaging a conference-best 3.70 spg... Scored a career-high 34 points Jan. 7 vs. North Carolina State and picked off a career-best eight steals Dec. 31 at Miami (Fla.)... Helped Duke compile a 28-6 record in 2016-17 by averaging 18.3 ppg, 3.7 rpg and 3.9 apg... Ranked 3rd nationally in FT accuracy at 92.8% (129-for-139), highlighted by a school- and ACC-record string of 56 consecutive made FTs... Began her career at Maryland, where she appeared in back-to-back Final Fours in 2014 and 2015... Named the Big Ten Tournament's Most Outstanding Player in 2015, the Terps' conference debut.

PERSONAL

Full name is Lexie Kiah Brown ... born October 27, 1994 in Boston, Mass. ... daughter of Dee and Tammy Brown ... has two sisters, Alyssa (20) and Alanni (15), and one brother, Anakin (12) ... her father, Dee, played at Jacksonville (1986-90), then for the Boston Celtics (1990-98), Toronto Raptors (1998-2000) and Orlando Magic (2000-02) in the NBA ... he also won the 1991 NBA Dunk Contest...her father is currently General Manager of the Agua Caliente Clippers and Director of Player Programs with the Los Angeles Clippers ... he also spent time on the staff of the Sacramento Kings (2013-16) and was an assistant with the Detroit Pistons (2011-13) ... he was also the head coach of the Orlando Miracle (2002) ... mother, Tammy, played college basketball as well at American International (1989-92) ... Brown was an ACC Honor Roll selection in 2013-14 (at Maryland) and 2016-17 (at Duke) ... received a degree in sociology along with a markets and management certificate from Duke in May of 2017 ... graduated from the Duke Fuqua School of Business for 2018.



HEIGHT: 6-0 WEIGHT: 209 lbs

BIRTHDATE: September 11, 1989 in Long Beach, California

COLLEGE: Duke '11

HIGH SCHOOL: Frank Dobie H.S

EXPERIENCE: 8 years

ACQUIRED: By Minnesota as a free agent on February 1, 2019 **DRAFTED:** 2011 2nd Round / 23rd Overall (Washington)

NOTABLE

• WNBA Champion (2012)

• Scored 1500th point on May 25, 2017

CAREER HIGHS

Minutes: 45, June 18, 2016 vs. Phoenix 10, May 30, 2017 vs. Indiana 19, September 15, 2013 vs. Connecticut FGM:

FGA:

4, June 14, 2016 vs. New York 3-FGM: 3-FGA: 9, June 18, 2016 vs. Phoenix FTM: 12, June 21, 2017 vs. San Antonio

14 (2x), MR: June 21, 2017 vs. San Antonio FTA:

8, June 25, 2016 vs. Indiana 9, July 8, 2016 vs. Atlanta Off Rebs: Def Rebs: 15, July 8, 2016 vs. Atlanta Rebounds: 6, May 29, 2016 vs. Chicago Assists: Steals: 5, June 22, 2014 vs. Minnesota Blocks: 3 (3x), MR: June 25, 2016 vs. Indiana Points: 27, May 30, 2017 vs. Indiana





KARIMA CHRISTMAS-KELLY

FORWARD · #0 · HEIGHT - 6-0 · WEIGHT - 209

			I	FIELD GOA	LS		3-POINT F	-G	FR	EE THRO)WS		REBOUND)5						
YEAR	G-GS	MIN	FG	FGA	PCT	FG	FGA	PCT	FT	FTA	PCT	OFF	DEF	TOT	AST	STL	TO	BLK	PTS	PPG
11/WSH/	TUL 31-0	309	30	88	.341	9	40	.225	32	43	.744	20	17	37	7	14	25	4	101	3.3
12/TUL/IN	ND 30-6	335	30	93	.323	12	38	.316	24	37	.649	28	35	63	16	27	14	8	96	3.2
13/IND	34-28	913	101	271	.373	30	100	.300	60	74	.811	64	77	141	37	63	42	11	292	8.6
14/IND	34-3	736	69	201	.343	27	70	.386	71	94	.755	47	74	121	29	30	25	9	236	6.9
15/TUL	32-32	919	101	255	.396	32	83	.386	104	133	.782	72	87	159	54	34	39	9	338	10.6
16/DAL	34-34	1075	128	320	.400	38	120	.317	129	162	.796	82	118	200	71	41	51	23	423	12.4
17/DAL	34-34	1011	100	263	.380	26	89	.292	126	148	.851	58	85	143	75	43	57	8	352	10.4
18/DAL	6-6	167	13	29	.448	4	9	.444	26	32	.813	11	22	33	9	2	9	2	56	9.3
TOTALS	235-143	5465	572	1520	.376	178	549	.324	572	723	.791	382	515	897	298	254	262	74	1894	8.1
			ı	FIELD GOA	LS		3-POINT F	-G	FR	EE THRO)WS		REBOUND	05						
YEAR	G-GS	MIN	FG	FGA	PCT	FG	FGA	PCT	FT	FTA	PCT	OFF	DEF	TOT	AST	STL	TO	BLK	PTS	PPG
12/IND	3-0	32	2	8	.250	1	6	.167	4	4	1.000	3	5	8	1	1	2	1	9	3.0
13/IND	4-4	123	18	45	.400	2	7	.286	5	8	.625	12	12	24	9	4	14	2	43	10.8
14/IND	5-0	125	10	30	.333	3	9	.333	14	17	.824	15	8	23	8	2	3	2	37	7.4
15/TUL	2-2	65	4	19	.211	0	2	.000	7	8	.875	6	4	10	2	3	3	1	15	7.5
17/DAL	1-1	34	2	9	.222	0	4	.000	2	2	1.000	3	2	5	3	1	0	1	6	6.0
TOTALS	15-7	379	36	111	.324	6	28	.214	32	39	.821	39	31	70	23	11	22	7	110	7.3



KARIMA CHRISTMAS-KELLY

FORWARD • #0 • HEIGHT - 6-0 • WEIGHT - 209

CAREER TRANSACTIONS

Selected in the 1st round (2nd overall) of the 2008 WNBA Draft by Chicago... Re-signed to a three-year contract on Apr. 12, 2012... Acquired by Minnesotia on July 27, 2015, along with Chicago's 2nd-round pick in the 2016 WNBA Draft, in a three-team deal that sent Damiris Dantas, Reshanda Gray and Minnesotia's 1st-round pick in the 2016 WNBA Draft to Atlanta... Re-signed to a two-year contract on Feb. 2, 2016... Re-signed to a two-year contract extension on Sept. 1, 2017.

WNBA CAREER CAPSULE

2018: Started the Wings' first six games before being sidelined for the rest of the year; she underwent surgery on June 13 to repair an osteochondral defect in her right knee... Averaged 9.3 ppg (on 44.8% shooting) and 5.5 rpg while logging 27.8 mpg... Re-signed by Dallas to a one-year contract on Feb. 27...

2017: Again started all 34 contests for Dallas, then tacked on six points and five rebounds in the Sept. 6 playoff loss at Washington... Averaged 10.4 ppg, 4.2 rpg and a career-high 2.2 apg in 29.7 mpg, shooting 38.0% from the field, 29.2% (26-for-89) from long distance and a career-best 85.1% (126-for148) from the FT line... Erupted for a career-high 27 points May 30 vs. Indiana and added 24 points vs. Connecticut on June 25... Claimed a season-high-tying nine rebounds June 2 at New York...

2016: Started all 34 games for Dallas following the franchise's relocation from Tulsa... Registered career bests with 12.4 ppg and 5.9 rpg in 31.6 mpg, shooting 40.0% from the field, 31.7% (38-for120) from long range and 79.6% from the FT line... Reached double figures on 25 occasions, including four 20+ efforts... Netted a season-high 23 points Sept. 11 vs. New York and collected 21 points, 12 rebounds and a career-best three blocks June 25 vs. Indiana... Racked up 18 points and a career-high 15 rebounds July 8 at Atlanta, the last of four double-doubles on the year... Dished a career-best six assists May 29 vs. Chicago...

2015: Returned to Tulsa as a restricted free agent after signing a three-year contract on Feb. 5... Made 32 starts but was sidelined for the regular season's final two contests, ending her consecutive-games-played streak at 104... Returned for both of the Shock's playoff games, adding 7.5 ppg and 5.0 rpg... Averaged 10.6 ppg, 5.0 rpg and 1.7 apg and 2.7 mpg while shooting 39.6% from the floor, 38.6% (32-for-83) from three-point range and 78.2% from the line... Scored a season-high 24 points July 11 vs. Los Angeles and hauled down a season-best 10 rebounds July 2 at Phoenix...

2014: Appeared in all five of Indiana's playoff games, averaging 7.4 ppg (33.3%) and 4.6 rpg in 25.0 mpg... Again played in all 34 games during the regular season (three starts), contributing 6.9 ppg and 3.6 rpg in 21.6 mpg... Shot 34.3% from the field, 38.6% (27-for-70) from beyond the arc and 75.5% from the line... Posted season highs with 18 points and nine rebounds July 1 at Atlanta, and tallied 18 points, eight rebounds and a career-high five steals (in a season-high 34:56) June 22 at Minnesota...

2013: Chipped in 10.8 ppg and 6.0 rpg in four postseason outings for Indiana... Played in all 34 regular-season games (including 28 starts), averaging 8.6 ppg and 4.1 rpg in 26.9 mpg... Shot 37.3% from the field, 30.0% (30-for-100) from long range and 81.1% from the FT line... Ranked 5th in the WNBA in steals (a career-best 1.85 spg)... Scored a season-high 21 points Sept. 15 at Connecticut and posted her first career double-double with 16 points and 10 rebounds June 25 at Atlanta...

2012: Began the season with Tulsa before being dealt to Indiana on July 2 in exchange for Roneeka Hodges... Saw action in 30 games overall, 14 (including six starts) with the Shock and 16 following the trade; she averaged 3.2 ppg (32.3%) and 2.1 rpg in 11.2 mpg...

2011: Split her rookie season between Washington and Tulsa, having been selected by the Mystics in the 2nd round (23rd overall) of the 2011 WNBA Draft... Appeared in 14 games before being waived on July 21; she was claimed by the Shock on July 22 and saw action in 17 games... In total, she averaged 3.3 ppg (34.1%) and 1.2 rpg while logging 10.0 mpg in 31 outings... Reached double figures three times, topped by a 13-point effort vs. Indiana on June 21.

PLAYOFFS

2017: In Dallas' only playoff game, Christmas-Kelly logged 34 minutes and finished with six points and five rebounds. **2016:** Played in only two playoff games with the Tulsa Shock and totaled 15 points, 10 rebounds and two assists. **2015:** Averaged 7.4 points on 33.3% shooting and 4.6 rebounds in five games with Indiana. **2013:** In four playoff games with the Fever, she averaged 10.8 points on 40.0% shooting, 6.0 rebounds and 2.3 assists. **2012:**Appeared in three games vs. Minnesota during

the WNBA Finals, netting seven points and five rebounds in the Fever's championship-clinching Game 4 victory on Oct. 21...

OVERSEAS

Joined team Bnot Hasharon starting five in 2012... Played 18 games averaging 20.0 points, 10.3 rebounds with a .710 percentage from the free throw line... Later joined the Maccabi Ramat Hen for two seasons (2013-14)... Was named Eurobasket. com AllIsraeli League 2nd Team in 2013 and Eurobasket.com All-Israeli League Forward of the Year in 2014... Reached the Israeli Cup Semis both seasons and the Israel League Semis in 2014... In November of 2014 was signed by Shinhan Bank S-Birds of the WKBL... Was part of the starting five where she was named Asia-Basket.com All-Korean WKBL Player of the Year, Forward of the Year, Import Player of the Year, 1st Team and All-Imports Team...Her team was the runner-up during the WKBL Regular Season and reached the semifinals that year... During the 2015-16 overseas season, she joined Reyer Venezia Mestre of Italy and was part of the starting five... Played in 27 games and 10 in the Eurocup... Was named Eurobasket.com All-EuroCup Honorable Mention, All-Italian A1 2nd Team, and Italian A1 All-Imports Team...In the 2016 overseas season, was drafted by Winnus Guri of the WKBL in the first round... Played in 34 games and averaged 14.7 points, 7.9 rebounds and shot 74.3 % at the free throw line...Named Asia-Basket.com All-Korean WKBL Honorable Mention.

COLLEGE

Became the 27th player in Duke history to score over 1.000 points in her career (1.052)... Averaged 4.7 rebounds per contest in her four years and tallied 204 steals and 160 assists... Helped Duke to back-to-back ACC regular season and tournament titles... Finished her career ranked 10th in school history in steals. 2010-11: Selected to the Philadelphia Regional All-Tournament Team and to the All-ACC Tournament First Team... Played in 36 games with 35 starts, averaging 9.5 points per game and pulling down 6.3 rebounds, 1.7 assists and 1.6 steals... Scored double-digits in 16 games including four games with 20 points or more... Scored a season-high 23 points in a 70-63 win over 10th-ranked DePaul in the NCAA Tournament regional semifinal, including hitting 7-of-16 in field goals and 9-of-14 free throws... Earned four double-doubles on the year... She went over 1,000 career points in the ACC Championship game against 19th-ranked North Carolina, 2009-10: As a junior, Christmas started 18-of-36 games, averaging 9.6 points, 5.3 rebounds, 1.5 assists and 2.2 steals with a field goal percentage of 43.1... Reached double-figures in 18 contests... Was a Memphis Regional All-Tournament Team honoree and selected to the All-ACC Tournament first team... Scored a career-high 25 points in a win over Maryland... Posted her second double-double of the season against Baylor in the NCAA Tournament with ten points and 12 rebounds... Started three straight games during the ACC Tournament, averaging 13.0 points, 3.7 rebounds and 3.3 steals... Grabbed a career-high 14 rebounds against Temple. 2008-09: As a sophomore, she earned a starting spot in two of the 33 contests and averaged 7.5 points, 4.2 rebounds, 1.0 assists and 1.4 steals... Shot 49.4 percent from the field, posting a season scoring high against Miami collecting 21 points, six steals, and hitting three three-pointers... She pulled down 13 rebounds versus Michigan State in the NCAA Tournament... She hit 17-of-37 from 3-point land for a 45.9 percentage, which ranked fifth alltime on Duke's season charts. 2007-08: Coming off the bench in 30 games, Christmas averaged 4.1 points and 2.6 rebounds as a freshman... Reached double-figure scoring on two occasions against Penn State and N.C. Central, and pulled down a season-high seven boards against Virginia Tech... Shot 52.1 percent of her field goals.

PERSONAL

Karima Brittany Christmas was born September 11, 1989 in Long Beach, Calif... She is the daughter of Byron and Jennita Christmas, and has one brother, David, and three sisters, Shelly, Krishma and Kristy... Was married to Austin Kelly on April 13, 2017... Her AAU coaches. Fred and Lola Reed were like second parents... Has a god-brother. Fred Reed, Jr.... Majored in sociology at Duke... Christmas was a four-year letterwinner at J. Frank Dobie H.S. under Head Coach Doug Gibson, where she was a 2007 Parade Magazine fourth team All-America... Played in the WBCA H.S. All-America game and scored four points while pulling down five rebounds... Was a three-time All-District selection and TABC All-Region honoree... Received two-time All-District 23-5A honors and was MVP of her H.S. squad in 2005 and 2007... As a senior, she averaged 18.7 points, 9.6 rebounds, 4.1 steals and 3.2 assists while leading her squad to a 32-7 record... Was a three-time Street & Smith's Honorable Mention All-America... In final recruiting rankings. Christmas was listed 13th by the All-Star Girls Report. 21st by BBALLX.com. 31st by Hoopgurlz and 38th by Blue Star Report ... Sidelined with an injury during her junior campaign, she averaged 10.8 points, 4.7 rebounds, 2.8 assists and 4.3 steals in eight contests... As a sophomore, she averaged 13.3 points, 7.4 rebounds, 3.0 steals and 2.7 assists and earned District MVP honors... She posted averages of 9.8 points, 5.4 rebounds. 1.9 steals and 1.7 assists as a freshman... She was a member of the CY Fair Elite AAU team that placed fifth nationally and was knocked out of the tournament by Duke teammate Jasmine Thomas' team... She was also a four-year letterwinner in track & field, finishing third in the regional qualifier for the triple jump as a senior... Was the district championin the triple jump... Lettered in volleyball as a freshman and sophomore and was a member of the Superintendent's Student Council.



HEIGHT: 6-4 WEIGHT: 225 lbs

BIRTHDATE: April 7, 1995 in Irmo, South Carolina

COLLEGE: South Carolina

HIGH SCHOOL: Dutch Fork High School

EXPERIENCE: 1 year

DRAFTED: By Chicago in the 1st round (2nd overall) of the 2017 WNBA Draft

CAREER HIGHS

Minutes: 30, August 18, 2018 at Indiana

FGM: 5, July 3, 2018

9, August 22, 2017 vs. Phoenix FGA:

3-FGM: N/A N/A 3-FGA:

3, August 6, 2017 vs. Indiana 4, August 6, 2017 vs. Indiana FTM: FTA:

1 (4x) MR: August 30, 2017 at Indiana 3 (3x) MR: August 30, 2017 at Indiana 4, August 30, 2017 at Indiana Off Rebs: Def Rebs: Rebounds: 5, September 1, 2017 vs. Chicago 3, August 18, 2017 vs. Indiana Assists: Steals:

Blocks:

11 (2x) MR: August 30, 2017 at Indiana Points:





ALAINA COATES

CENTER · #81 · HEIGHT - 6-4 · WEIGHT - 226

CAREER TRANSACTIONS

Selected in the 1st round (2nd overall) of the 2017 WNBA Draft by Chicago... Acquired by Minnesota on May 21, 2019 in exchange for a 3rd-round pick in the 2020 WNBA Draft.

WNBA CAREER CAPSULE

2018: Coates appeared in 32 games as a rookie for the Sky in 2018, averaging 3.4 points (on 56.8% shooting) and 3.2 rebounds in 11.4 minutes per contest. She scored a season-high 10 points on two occasions (July 3 at Dallas, July 10 vs. Las Vegas) and produced a pair of 10-rebound games (Aug. 10 vs. Connecticut, Aug. 18 at Indiana). The Irmo, South Carolina native missed the 2017 season due to ankle surgery.

INTERNATIONAL

2015: Participated in the Pan Am Games and won a silver medal with Team USA.

COLLEGE

2016-17: First-Team All-SEC and SEC All-Defensive Team... Team captain... Threetime SEC Player of the Week... Led the SEC and was fourth in the nation in field goal percentage ... was 13th nationally and second in the conference in rebounds... Led the league with 11.1 rebounds in conference play ... averaged a double-double in SEC play -- 12.7 ppg, 11.1 rpg... Finished with 15 double-doubles. 2015-16: First-Team All-SEC selection by both the league's coaches and the Associated Press...Ranked ninth in the nation in double-doubles (20) and 19th in rebounding average (10.3); leading the SEC in both... Averaged a double-double in overall and in SEC play... Became the 31st player in program history to net 1,000 career points and the fifth to do it with 900 rebounds... Recorded a double-double in each of South Carolina's NCAA Tournament games and was named to the Sioux Falls Regional All-Tournament Team.

PERSONAL

Daughter of Pamela and Gary Coates, has an older brother, Gary...Uncle Ben Coates played in the NFL in the 1990s for the New England Patriots and one season for the Baltimore Ravens...Majored in sociology.



ALAINA COATES

CENTER · #81 · HEIGHT - 6-4 · WEIGHT - 226

		IELD GOAL	.5		3-POINT F	G	FR	EE THRO	WS		REBOUND)5								
YEAR	G-GS	MIN	FG	FGA	PCT	FG	FGA	PCT	FT	FTA	PCT	OFF	DEF	TOT	AST	STL	TO	BLK	PTS	PPG
18/CHI	32-0	364	42	74	.568	0	0		25	40	.625	39	63	102	13	6	17	7	109	3.4
TOTALS	32-0	364	42	74	.568	0	0		25	40	.625	39	63	102	13	6	17	7	109	3.4



HEIGHT: 6-1 WEIGHT: 182 lbs

BIRTHDATE: September 23, 1996 in Jefferson City, MO

COLLEGE: Connecticut

HIGH SCHOOL: Incarnate Word High School

EXPERIENCE: Rookie

DRAFTED: By Minnesota in the 1st round (6th overall) of the 2019 WNBA Draft





NAPHEESA COLLIER

FORWARD · #24 · HEIGHT - 6-2 · WEIGHT - 182

CAREER TRANSACTIONS

Signed to a three-year contract on Apr. 24... Selected by Minnesota in the 1st round (6th overall) of the 2019 WNBA Draft on Apr. 10

COLLEGE

Helped Connecticut advance to the NCAA Final Four in each of her four seasons on campus, highlighted by the 2016 national championship that capped a 38-0 campaign... Overall, the Huskies won 145 of 150 games during her career (36-1 in 2016-17. 36-1 in 2017-18, 35-3 in 2018-19)... Finished her career ranked 3rd in school history in points scored (2401), 4th in rebounds (1219), 7th in blocks (251) and 3rd in FG accuracy (61.3%)... Chosen as the 2019 winner of the Katrina McClain Award, given to the nation's best power forward... Garnered First Team All-America accolades from the A.P., USBWA and Wooden Award as a senior, following a season that saw her average 20.8 ppg (61.2%), 10.8 rpg, 3.5 apg, 1.47 spg and 1.68 bpg in 38 starts... Registered 25 doubledoubles, including five games with 30+ points and 10+ rebounds... Totaled a season-high 37 points vs. East Carolina in the opening round of the AAC Tournament on Mar. 9 and snared a career-best 17 rebounds Dec. 19 at Oklahoma... Averaged 16.1 ppg (58.3%), a team-high 7.4 rpg, 3.3 apg, 1.62 spg and 1.70 bpg in 38 games as a junior... Collected 25 points and a career-high nine assists vs. Saint Francis (Pa.) on Mar. 17, 2018... Earned First Team All-America honors from the A.P., USBWA and WBCA in her sophomore season after netting 20.4 ppg, 9.1 rpg, 2.2 apg, 1.73 spg and 2.08 bpg in 37 outings... Ranked 3rd in the nation in FG accuracy at 67.8% -- the 4th-best single-season percentage in Connecticut history and shot a career-best 43.1% (22-for-51) from three-point range and 81.8% from the FT line... Scored a career-bigh 39 points at South Florida on Feb. 27, 2017 and grabbed a season-best 16 rebounds at SMU on Jan. 14, 2017... Played in all 38 games as a freshman in 2015-16; she averaged 6.8 ppg (53.3%) and 5.2 rpg in 17.2 mpg... Chipped in six points and five rebounds in Connecticut's title-game win over Syracuse on Apr. 5, 2016.

INTERNATIONAL

Listed as one of 16 finalists for the 2018 FIBA World Cup team, averaging 5.6 ppg (39.1%), 5.8 rpg and 2.6 apg in five exhibition outings... Won a gold medal at the 2015 FIBA U19 World Championship in Russia, earning All-Star Five honors after averaging 12.7 ppg (on 54.2% shooting), 9.3 rpg, 2.0 apg and 2.43 spg in seven appearances.

PERSONAL

Daughter of Sarah and Gamal Collier ... has two siblings, Kai and Wanza ... father played rugby at Buckingham University on England.



HEIGHT: 6-3 WEIGHT: 206 lbs

BIRTHDATE: November 17, 1992 in Ferraz de Vasconcelos, Brazil

EXPERIENCE: 4 years

ACQUIRED: Signed as a restricted free agent to a two-year contract on Feb. 8

DRAFTED: 2012 1st Round / 12th Overall (Minnesota)

CAREER HIGHS

34, July 15, 2016 vs. Atlanta 10: July 21, 2016 at New York Minutes: FGM: FGA:

10: July 21, 2016 at New York
16 (2x) MR: July 15, vs. Atlanta
1 (3x) MR: September 21, 2012 vs. Minnesota
1, (11x) MR: May 23, 2017 at Minnesota
7, (2x) MR: September 6, 2016 at San Antonio
7, (2x) MR: September 6, 2016 at San Antonio
5 (2x) MR: August 18, 2015 at Los Angeles
7 (2x) MR: July 17, 2015 at Washington
11: August 18, 2015 at Los Angeles
3 (2x) MR: July 19, 2016 vs. Los Angeles
5: July 15, 2016 at Atlanta
2 (3x) MR: May 20, 2017 vs. Atlanta
21: July 21, 2016 at New York 3-FGM: 3-FGA: FTM: FTA: Off Rebs: Def Rebs: Rebounds: Assists: Steals:

Blocks: Points:





DAMIRIS DANTAS

FORWARD · #92 · HEIGHT - 6-3 · WEIGHT - 208

CAREER TRANSACTIONS

Selected by Minnesota in the 1st round (12th overall) of the 2012 WNBA Draft... Signed with Minnesota on Apr. 2, 2014. Acquired by Atlanta on July 27 as part of a three-team trade that saw the Lynx receive Sylvia Fowles from Chicago.

WNBA CAREER CAPSULE

2018: Saw her fourth WNBA season curtailed by injury, playing in 19 of Atlanta's first 20 games before missing the final 14 and eventually undergoing right ankle surgery on Aug. 16... Posted career lows with 5.4 ppg and 2.4 rpg in 13.4 mpg, shooting 43.3% from the floor... Reached double figures on five occasions, including a season-high 15-point effort June 5 vs. Connecticut... Handed out a career-high five assists July 6 vs. Seattle... 2017: Appeared in all 34 games for Atlanta, including a pair of starts... Averaged 7.7 ppg (39.2%) and 3.6 rpg while logging 18.1 mpg, shooting 26.5% (26-for-98) from beyond the arc and 76.7% (33-for-43) from the FT line... Matched her career high with 22 points (in a season-best 37:20) June 13 at Seattle, one of 13 double-figure efforts overall... Hauled down a season-high nine rebounds July 15 at Seattle... 2016: Did not play in the WNBA... 2015: Split the summer between Minnesota and Atlanta, having been acquired by the Dream on July 27 as part of a three-team trade that saw the Lynx receive Sylvia Fowles from Chicago... Played in 32 games, starting all 16 contests after arriving in Atlanta (20 starts overall)... Averaged 6.9 ppg (on 45.1% shooting) and 4.3 rpg in 20.7 mpg while ranking 2nd in the WNBA in FT accuracy at 91.1% (51-for-56)... Added a season-high 18 points Aug. 9 at Tulsa, one of seven double-digit scoring nights, and totaled 15 points and a career-high 12 rebounds Sept. 9 vs. Los Angeles (her fourth career double-double)... 2014: Finished her rookie season as the youngest player to don a Lynx uniform since Candice Wiggins in 2008... Saw action in 30 games, missing the final four due to personal reasons... Returned to play in three postseason contests... Netted 6.0 ppg, 5.1 rpg and 1.2 apg in 21.8 mpg, shooting 51.1% from the floor and 76.0% from the line... Started the first 23 contests (with Minnesota going 17-6); she contributed 7.2 ppg (50.4%) and 5.8 rpg in 25.7 mpg as a starter... Totaled 10 points and a season-high 12 rebounds June 15 vs. Phoenix: she netted 15 points and 11 rebounds June 8 at L.A.... Scored a season-high 17 points May 30 vs. San Antonio... Swiped three steals May 24 vs. New York, and logged a season-high 40:15 vs. Connecticut... Hauled in 12 rebounds May 16 at Washington: she's the second player in league history to collect 10+ rebounds and 5+ assists in her WNBA debut (Candace Parker, 2008)... Signed on Apr. 2: she was originally selected by Minnesota in the 1st round (12th overall) of the 2012. WNBA Draft.

PLAYOFFS

2014: Appeared in three playoff games, averaging 0.7 points and .3 assists per game.

INTERNATIONAL

Ranked as the 4th-leading scorer at the 2016 Rio de Janeiro Olympics, netting 16.8 ppg (46.6%), 7.6 rpg and 2.20 spg in five games... Represented Brazil at the 2014 FIBA World Championship in Turkey; she added 3.5 ppg and 3.2 rpg in four starts... Led Brazil to the gold medal at the 2013 FIBA South American Championship, held in Argentina; she was named tournament MVP after averaging 16.2 ppg and 10.0 rpg in five contests... Member of Brazil's entry at the 2012 London Olympics, where she collected 4.0 ppg and 4.8 rpg in five games... Named Most Valuable Player at the 2011 FIBA U19 World Championship, held in Chile... Averaged 20.9 ppg (43.7%) and 12.6 rpg in nine games, capped by a 26-point, 13-rebound, four-steal effort in the bronze-medalgame victory over Australia on July 31... Chosen to represent Brazil as a 17-year-old at the 2010 FIBA World Championship, held in the Czech Republic... Contributed 10 points and 10 rebounds vs. Spain on Sept. 25, her debut with the senior national team

OVERSEAS

2014-15: Helped Americana in the Brazilian League win the LBF Championship series, 2-1, averaging 17.4 points per game, 7.4 rebounds and 1.8 assists in 24 games played. 2013-14: Played with Americana in the Brazilian League... Played in 18 games, averaging 11.8 points, 6.8 rebounds and 1.7 steals per game... Shot 51.4% from the field and 83% from the free throw line... 2012-13: Played with Maranhao in the Brazilian league... Appeared in 10 games in the LBF, averaging 12.4 points, 8.7 rebounds per game while shooting 49.5% from the floor... Appeared in 11 games in Paulista play, averaging 11.9 points and 6.9 rebounds per game... 2011-12: Appeared in 25 games with RC Celta Vigo in the Spanish League... Averaged 13.1 points and 7.0 rebounds in 27.2 minutes per game... Shot 38.7 percent from the floor, as well as 62.5 percent from the free throw line... Led the team in both points and rebounds.



DAMIRIS DANTAS

FORWARD · #92 · HEIGHT - 6-3 · WEIGHT - 208

			F	IELD GOA	LS		3-POINT	FG	FR	EE THRO	WS		REBOUND)5							
YEAR	G-GS	MIN	FG	FGA	PCT	FG	FGA	PCT	FT	FTA	PCT	OFF	DEF	TOT	AST	STL	TO	BLK	PTS	PPG	
14/MIN	30-23	655	71	139	.511	1	1	1.000	38	50	.760	46	106	152	36	15	24	11	181	6.0	
15/MIN-AT	TL 32-20	663	82	182	.451	6	15	.400	51	56	.911	42	97	139	30	19	35	14	221	6.9	
17/ATL	34-2	614	102	260	.392	26	98	.265	33	43	.767	33	88	121	23	17	28	19	263	7.7	
18/ATL	19-0	255	42	97	.433	5	21	.238	13	18	.722	17	28	45	16	8	10	0	102	5.4	
TOTALS	115-45	2187	297	678	.438	38	135	.281	135	167	.808	138	319	457	105	59	97	44	767	6.7	

	G-GS MIN	F	IELD GOAL	.5		3-POINT F	G	FR	EE THRO	WS		REBOUND	S							
YEAR	G-GS	MIN	FG	FGA	PCT	FG	FGA	PCT	FT	FTA	PCT	OFF	DEF	TOT	AST	STL	TO	BLK	PTS	PPG
14/MIN	3-0	25	1	2	.500	0	0	.000	0	0	.000	0	2	2	1	0	1	0	2	0.7
TOTAL S	3-0	25	1	2	500	0	0	000	0	0	000	0	2	2	1	0	1	0	2	0.7



HEIGHT: 6-6 **WEIGHT:** 227 lbs

BIRTHDATE: October 6, 1985 in Miami, Florida

COLLEGE: Louisiana State '08

HIGH SCHOOL: Gulliver Preparatory

EXPERIENCE: 10 years

ACQUIRED: By Minnesota on July 27, 2015

NOTABLE

• WNBA Champion (2015. 2017)

• WNBA Finals MVP (2015, 2017)

• WNBA Most Valuable Player (2017)

• WNBA Defensive Player of the Year (2011, 2013, 2016)

• All-WNBA First Team (2010, 2013, 2017)

• All-WNBA Second Team (2011, 2012, 2016)

• WNBA All-Defensive First Team (2008, 2010, 2011, 2012, 2013, 2016, 2017)

• WNBA All-Defensive Second Team (2008, 2014)

• Eastern Conference All-Star (2009, 2011, 2013)

• Western Conference All-Star (2017)

• Eastern Conference Player of the Month (Aug. 2011, May 2012, July 2013, Aug. 2013, Sept. 2013)

• Western Conference Player of the Month (May 2017, June 2017, July 2017)

• Eastern Conference Player of the Week (2010:2, 2011:3, 2013:2)

• Western Conference Player of the Week (2017:5)

• WNBA single-season rebounding record (404, 2018)

• Olympic Gold Medalist (2008, 2012, 2016)

CAREER HIGHS

46, June 23, 2011 vs. Connecticut Minutes: 14 (2x) MR: June 11, 2017 at Dallas FGM: 23, August 1, 2010 at Phoenix FGA: 1, July 24, 2010 at San Antonio 3-FGM: 1, July 24, 2010 at San Antonio 3-FGA: FTM: 14, July 5, 2011 vs. Washington 17, July 5, 2011 vs. Washington FTA: Off Rebs: 10, July 10, 2013 vs. Washington 17, July 11, 2010 at New York Def Rebs: 22, May 31, 2013 vs. Connecticut Rebounds:

Assists: 5 (4x) MR: September 3, 2017 vs. Washington Steals: 5(2x) MR: September 4, 2016 vs. Connecticut

Blocks: 8, July 16, 2011 at Atlanta Points: 35, August 1, 2010 at Phoenix





SYLVIA FOWLES

CENTER · #34 · HEIGHT - 6-6 · WEIGHT - 227

			ı	FIELD GOA	LS		3-POINT	FG	F	REE THRO)WS		REBOUNI	DS						
YEAR	G-GS	MIN	FG	FGA	PCT	FG	FGA	PCT	FT	FTA	PCT	OFF	DEF	TOT	AST	STL	TO	BLK	PTS	PPG
08/CHI	17-14	430	77	150	.513	0	0		24	41	.585	28	99	127	5	19	37	36	178	10.5
09/CHI	24-20	692	103	172	.599	0	0		64	99	.646	52	136	188	19	21	76	35	270	11.3
10/CHI	34-34	1087	228	392	.582	1	1	1.000	149	196	.760	74	264	338	51	39	82	88	606	17.8
11/CHI	34-34	1175	263	445	.591	0	0		154	201	.766	100	247	347	22	41	96	68	680	20.0
12/CHI	25-25	778	157	246	.638	0	0		92	133	.692	94	166	260	21	33	53	30	406	16.2
13/CHI	32-32	1001	198	338	.586	0	0		124	181	.685	117	252	369	12	29	66	78	520	16.3
14/CHI	20-18	596	101	185	.546	0	0		65	83	.783	45	158	203	11	28	57	41	267	13.4
15/MIN	18-18	521	103	203	.507	0	0		69	94	.734	41	109	150	15	18	32	28	275	15.3
16/MIN	34-34	971	182	306	.595	0	0		109	152	.717	84	206	290	42	45	63	61	473	13.9
17/MIN	34-34	1048	254	388	.655	0	0		136	177	.768	123	231	354	52	44	83	67	644	18.9
18/MIN	34-34	1086	237	383	.619	0	0	.000	128	169	.757	122	282	404	74	49	103	42	602	17.7
TOTALS	306-297	9383	1903	3208	.593	1	1	1.000	1114	1526	.730	880	2150	3030	324	366	748	574	4921	16.1

			F	IELD GOA	LS		3-POINT F	G	FR	EE THRO)WS		REBOUND	05							
YEAR		FG	FGA	PCT	FG	FGA	PCT	FT	FTA	PCT	OFF	DEF	TOT	AST	STL	TO	BLK	PTS	PPG		
13/CHI	2-2	71	12	26	.462	0	0		6	11	.545	6	18	24	1	4	8	4	30	15.0	
14/CHI	9-9	325	56	104	.538	0	0		34	44	.773	28	59	87	2	15	19	14	146	16.2	
15/MIN	10-10	309	51	82	.622	0	0		24	32	.750	26	71	97	12	9	25	16	126	12.6	
16/MIN	8-8	251	44	72	.611	0	0		15	20	.750	26	52	78	10	7	12	14	103	12.9	
17/MIN	8-8	283	65	103	.631	0	0		19	34	.559	33	72	105	12	13	23	16	149	18.6	
18/MIN	1-1	38	7	11	.636	0	0	.000	4	4	1.000	3	9	12	3	0	5	1	18	18.0	
TOTALS	38-38	1277	235	398	.590	0	0	.000	102	145	.703	122	281	403	40	48	92	65	572	15.1	

SYLVIA FOWLES

CENTER • **#34** • **HEIGHT** • **6-6** • **WEIGHT** • **227**

CAREER TRANSACTIONS

Selected in the 1st round (2nd overall) of the 2008 WNBA Draft by Chicago... Re-signed to a three-year contract on Apr. 12, 2012... Acquired by Minnesota on July 27, 2015, along with Chicago's 2nd-round pick in the 2016 WNBA Draft, in a three-team deal that sent Damiris Dantas, Reshanda Gray and Minnesota's 1st-round pick in the 2016 WNBA Draft to Atlanta... Re-signed to a two-year contract on Feb. 2, 2016... Re-signed to a two-year contract extension on Sept. 1, 2017.

WNBA CAREER CAPSULE

2018: Concluded a record-setting fourth year with the Lynx (11th in the WNBA) by again starting 34 games; she's played in all 120 contests since arriving in Minnesota in 2015... Tallied 17.7 ppg, a league-record 11.9 rpg and a career-best 2.2 apg in 31.9 mpg, shooting 61.9% from the floor and 75.7% from the line... Led the WNBA in FG accuracy and rebounding while ranking 12th in scoring, 5th in steals (1.44 spg) and 9th in blocks (1.24 bpg)... Dealt 74 assists on the year, shattering her previous best of 52 set in 2017... Collected 26 points and 14 rebounds vs. Washington on Aug. 19 to run her season total to 404 rebounds and break Jonquel Jones' WNBA record of 403 set in 2017... It was her league-leading 22nd double-double of the year (149th career) and her 11th 20/10 effort (63rd career)... Claimed her 3000th career rebound Aug. 14 vs. Chicago and moved past Taj McWilliams-Franklin into 5th on the WNBA's all-time list Aug. 17 at Connecticut... Played in the 2018 All-Star Game, held July 28 at Target Center... Tallied 30 points July 18 vs. Indiana, tying her high in a Lynx uniform (ninth career 30+ effort), and dealt a career-high seven assists July 11 at Indiana... Picked off a career-high five steals June 19 vs. Dallas and hauled in a club-record 20 rebounds May 23 vs. Dallas, part of her third career 20/20 outing.

2017: Started all 34 games in her third season with the Lynx (10th in the WNBA) – running her ironwoman streak to 86 games, eight shy of her career best... Averaged a double-double for the fifth time in her career, collecting 18.9 ppg and a franchise-record 10.4 rpg while adding a career-best 1.5 apg, 1.29 spg and 1.97 bpg in 30.8 mpg... Shot a career-high 65.5%, the 4th-best F6 percentage in league history and 2nd-highest ever by a Lynx player behind Tamika Williams' WNBA-record 66.8% in 2003... Her FT percentage (76.8%) is the 2nd-best of her career; she went to the line just 29 times over the final 10 contests, having averaged 6.2 trips per game in the first 24... Led the league in FG accuracy while ranking 5th in scoring, 2nd in rebounding, 2nd in blocks, 12th in steals and 15th in minutes... Was named Western Conference Player of the Month three times (May, June, July) and earned Western Conference Player of the Week honors on five occasions (May 22, May 30, June 12, July 24, Aug. 14)... Contributed 27 points and 13 rebounds Aug. 8 in Atlanta, one of a league-best dozen 20/10 efforts on the season (52 career); the 13 FTs are the most by any Lynx player since 2008... Also pulled down her 2500th career rebound in that game; she scored the 4000th point of her WNBA career July 16 vs. Phoenix... Became the seventh player in league history to reach the 500-block plateau July 25 vs. New York; she blocked 3+ shots 12 times this year ... Scored eight points in the 2017 All-Star Game on July 22 in Seattle... Totaled 21 points, a season-high 15 rebounds and five blocks June 23 vs. Washington, her second 20+ pts/10+ reb/5+ blk game this year (sixth career) and the third in Lynx history; she had 21 points, 13 rebounds and five blocks May 23 vs. Connecticut... Collected a season-high 30 points June 11 at Dallas. her eighth career 30+ night.

2016: Wrapped up her ninth WNBA season and second with the Lynx by starting all 34 games for the first time since 2011. Averaged 13.9 ppg, 8.5 rpg, 1.32 spg and 1.79 bpg in 28.5 mpg; she ranked 4th in rebounding, 4th in blocks and 11th in steals—the league's only player to finish in the top 12 of all three categories. Shot 59.5% from the field (the 2nd-best percentage in franchise history) to rank 4th in the WNBA and hit 71.7% from the line. Pumped in a season-high 30 points September 17 vs. Atlanta, her seventh career 30+ point night; she becomes the sixth player in Lynx history to score 30 in a game. Her 18 FT attempts vs. Atlanta are both a career high and a franchise record for a regulation game. Tied her career high with five steals September 4 vs. Connecticut. Had 15 points and 17 rebounds on September 2 vs. Washington, her eighth double-double of 2016 and raising her career total to 107. Collected 20 points and 12 rebounds July 22 vs. Seattle, her second 20/10 effort of the year and the 40th of her career. Hauled down a season-high 19 rebounds July 17 at Dallas; she tallied 15.9 ppg, 9.5 rpg, 1.83 spg and 2.08 bpg in 29.4 mpg over her final 12 starts, shooting 64.0% from the floor. Led Minnesota with a season-high 24 points and 13 rebounds May 18 at Chicago.

2015: Started all 18 games following the All-Star Break in her debut season with the Lynx. Averaged 15.3 ppg, 8.3 rpg and 1.56 bpg in 28.9 mpg, shooting a career-low 50.7% from the floor (still good for 8th in the league) and 73.4% from the FT line. Notched double-doubles in seven of her final 10 outings to pass Tamika Catchings for 3rd place on the WNBA's career list. Posted a season-high 21 points with 12 rebounds and three blocks (in a season-best 35:11) in the September 11 finale at Seattle. The September 6 game vs. New York ended her string of double-doubles at five, one shy of the franchise record held by Rebekkah Brunson (June 3-19, 2011). Led all scorers with 18 points while grabbing a season-high 14 rebounds September 4 vs. Indiana. The August 30 game vs. Phoenix was the 200th of her WNBA career; she scored her 3000th point on August 9 vs. Los Angeles. Had five blocks on August 14 in Atlanta, becoming the sixth player in Lynx history to block 5+ shots in a game.

2014: Had a delayed start to her seventh season in Chicago, missing the first 13 games after undergoing arthroscopic surgery to repair a torn hip labrum and impingement. Made her season debut June 25 at Connecticut, totaling 17 points, nine rebounds and five blocks in 31:54. Played in 20 games overall (18 starts), tallying 13.4 ppg and 10.2 rpg — the fourth consecutive season she'd averaged a double-double — in 29.8 mpg. Shot 54.6% from the floor (good for 5th in the WNBA) and a career-best 78.3% from the FT line; she also ranked 2nd in the league in blocks (2.05 bpg). Named to the All-Defensive Second Team, the seventh time she's earned All-Defensive honors (fifth in a row). Registered 12 point/rebound double-doubles (including a run of seven in a row from July 5-25), hiking her career to total to 92; she ranks 4th on the WNBA's all-time list in that category behind Lisa Leslie, Tina Charles and Tamika Catchings. Put in a season-high 23 points July 11 vs. Phoenix, one of three 20+ outings; she had 21 points and 16 rebounds (in a season-high 37:28) at Washington on August 13. Hauled in a season-high 17 rebounds July 9 vs. Washington. Swiped a career-high five steals July 25 at Atlanta, and had a season-best five blocks July 22 vs. Indiana.

2013: Earned her second WNBA Defensive Player of the Year award after helping Chicago to a franchise-best 24-10 record, Eastern Conference regular season title and first-ever postseason berth. Also named All-WNBA First Team and All-Defensive First Team. Averaged 16.3 ppg and a career-high (and league-best) 11.5 rpg in 32 games; she also led the WNBA in FG accuracy (58.6%) and ranked 2nd in blocks (a career-best 2.44 bpg). Named Eastern Conference Player of the Month three times (July, August, September) and was also selected Eastern Conference Player of the Week twice. Had 24 points and a career-high 22 rebounds May 31 vs. Connecticut, and added 20 points and 21 boards vs. the Sun on August 18 to become the first player in WNBA history to notch two 20+ point/20+ rebound games in the same year. Erupted for a season-high 32 points August 2 vs. Washington and tallied 31 points vs. Minnesota on August 11. Chipped in six points and four rebounds in the 2013 WNBA All-Star Game.

2012: Named to the All-WNBA Second Team and All-Defensive First Team, following a season in which she averaged 16.2 ppg and 10.4 rpg in 31.1 mpg while shooting a career-best 63.8% from the floor. Saw action in 25 games, missing the final seven due to a lower leg injury. Led the league in FG accuracy while ranking 2nd in rebounds and 4th in blocks (1.20 bpg). Named Eastern Conference Player of the Month in May. Posted 15 double-doubles, including eight games with 20+ points/10+ rebounds. Saw her string of 83 consecutive double-figure scoring games ended July 11 vs. San Antonio. Grabbed a season-bigh 21 rebounds June 8 vs. Tulsa, and netted a season-best 26 points June 16 at Indiana.

2011: Named WNBA Defensive Player of the Year while earning All-WNBA Second Team and All-Defensive First Team honors. Started all 34 games, averaging a career-best 20.0 ppg, 10.2 rpg and 2.00 bpg in a career-high 34.6 mpg to become just the second player in league history to tally 20+ ppg/10+ rpg for a full season (Chamique Holdsclaw, 2003). Led the WNBA in FG accuracy (59.1%), blocks and minutes while ranking 2nd in rebounds and 3rd in scoring. Chosen as the Eastern Conference's Player of the Month in August and earned Eastern Conference Player of the Week accolades three times. Finished with 22 double-doubles, the second-highest total in the WNBA history. Poured in a season-high 34 points with 16 rebounds July 5 vs. Washington and closed out the season with a 30-point, 13-board effort September 11 at Seattle; she grabbed her 1000th career rebound in the latter contest. Blocked a career-high eight shots July 16 at Atlanta. Added six points andsix rebounds in the 2011 WNBA All-Star Game.

2010: Started all 34 games en route to being named All-WNBA First Team and All-Defensive First Team for the first time. Tallied 17.8 ppg and 9.9 ppg while leading the league in blocks (a career-best 2.59 bpg) and ranking 3rd in FG accuracy (58.2%). Pumped in a career-high 35 points August 1 at Phoenix and dealt a career-high five assists July 30 at Seattle. Had 15 double-doubles, highlighted by a season-high 21-rebound effort July 11 at New York.

2009: Saw action in 24 games (20 starts), missing 10 due to injury. Averaged 11.3 ppg and 7.8 rpg in 28.8 mpg, leading the WNBA in FG accuracy (59.9%) and ranking 6th in blocks (1.46 bpg). Made her first All-Star Game appearance, tallying 17 points on July 25 in Connecticut.

2008: Named to the WNBA's All-Rookie Team and All-Defensive Second Team despite being limited to 17 games. Suffered a sprained left knee June 3 at L.A. and was sidelined until July 22 vs. Indiana. Averaged 10.5 ppg and 7.5 rpg in 25.3 mpg while hitting 51.3%.

PLAYOFFS

2017: Named the Most Valuable Player of the WNBA Finals for the second time in three years, following a Game 5 performance that saw her collect 17 points, a franchise playoff- and WNBA Finals-record 20 rebounds, four assists and three blocks vs. Los Angeles on Oct. 4... Averaged 18.6 ppg (63.1%), 13.1 rpg and 2.00 bpg in eight playoff games overall, closing with a string of six consecutive double-doubles.

2016: Started all eight games, averaging 15.6 ppg (61.1%), 9.8 rpg and 1.3 apg... Had a playoff career-high and franchise

SYLVIA FOWLES

CENTER · #34 · HEIGHT - 6-6 · WEIGHT - 227

playoff record five blocks on Oct. 14 vs. Los Angeles... Her rebound (15) and assist (4) totals on Oct. 11 vs. Los Angeles tied playoff career bests.

2015: Captured her first WNBA Championship with the Lynx, named WNBA Finals MVP after averaging 15.6 points and 9.4 rebounds in five games against Indiana. Started all 10 postseason games, averaging 12.6 points and 9.7 rebounds.

2014: Started all nine postseason games, helping Chicago reach the WNBA Finals for the first time in franchise history; she averaged 16.2 ppg (53.8%), 9. 7 rpg and 1.56 bpg in 36.2 mpg.

2013: Averaged 15.0 ppg (46.2%), 12.0 rpg, 2.00 spg and 2.00 bpg in two playoff outings.

INTERNATIONAL

2016: Earned her third Olympic gold medal with Team USA on August 20 in Rio de Janeiro; she averaged 9.1 ppg (69.0%) and 5.6 rpg in eight contests.

2012: Won gold at the 2012 Summer Olympics in London, averaging 6.0 ppg (61.1%) and 3.6 rpg in five appearances for Team USA.

2010: Won gold with Team USA at the 2010 FIBA World Championship in the Czech Republic; she averaged 8.9 ppg (61.9%) and 4.3 rpg over nine contests.

2008: Won gold with Team USA at the 2008 Summer Olympics in Beijing, tallying 13.4 ppg (64.3%) and 8.4 rpg in eight outings.

OVERSEAS

2017-18: Helped lead Beijing to its third consecutive WCBA title (fourth overall) by averaging 21.1 ppg (61.8%) and 12.9 rpg in 22 starts overall, including 21.7 ppg (60.2%) and 13.5 rpg in 10 postseason appearances.

2016-17: Played a fourth season with Beijing, averaging 21.7 points, 11.5 rebounds and 1.27 blocks in 33 games... Helped lead Beijing to a second consecutive WCBA title and was named Finals MVP while averaging 29.0 ppg (86.4%), 11.7 rpg in 29.8 mpg in the finals.

2015-16: Played her third season with Beijing, averaging 21.9 points and 12.0 rebounds helped lead Beijing to the WCBA title, recording a double-double in the final game.

2014-15: Played a second season with Shanghai over the winter, averaging 28.4 ppg (63.2%) and 13.6 rpg in 30 WCBA outings. Signed with Turkish club Samsun Canik Belediye in March and netted 15.3 ppg (62.0%) and 6.7 rpg in three contests.

2010-13: Played for Galatasaray Medical Park in Turkey.

COLLEGE

During her four years at LSU, Fowles helped lead the Lady Tigers to a 125-21 record, three Southeastern Conference regular season titles (twice with perfect league records), and four NCAA Final Four appearances. Named the 2008 WBCA National Defensive Player of the Year. First-team AP, State Farm and ESPN.com All-American selection. Finalist for the John R. Wooden Award and the State Farm Wade Trophy for the third consecutive year. One of four finalists for the Naismith Trophy and finalist for the Lowes' Senior CLASS Award. Named the 2008 SEC Player of the Year, SEC Defensive Player of the Year and unanimous first-team All-SEC (for the third year in a row). Became the SEC's all-time rebounding leader on March 24. Collected a school and SEC record 86 double doubles. Became the fifth player in school history to reach the 2,000 point milestone and finished fifth on the career scoring list with 2,234 points. Owns the school records for career rebounds with 1,570, career blocked shots with 321, career free throws made with 494 and career free throws attempted with 822. Scored in double figures in 124 of her 144 career games and grabbed at least 10 rebounds in 90 games. Became the first player in SEC history to record a double-double in every conference game as a junior. Missed two games after knee surgery on December 2, 2007.

PERSONAL

Full name is Sylvia Shaqueria Fowles and her mother is Arrittio Fowles. Has three brothers: Walter, Morris and Jeremy, and one sister, Dorothy. Enjoys drawing and sewing in her spare time. Plays the saxophone and is learning the guitar. Was born and raised in Miami, FL. Originally dreamed of following in her mother's footsteps by running track before being introduced to basketball by her brothers. Did not play organized basketball until eighth grade. First high school player to dunk in a game, using two hands to



HEIGHT: 6-0 **WEIGHT:** 177 lbs

BIRTHDATE: June 11, 1989 in Jefferson City, Missouri

COLLEGE: Conneticut '11

HIGH SCHOOL: Collins Hill High School (Suwanee, Georgia)

EXPERIENCE: 7 years

ACQUIRED: 2011 WNBA Draft

DRAFTED: 2011 1st Round / 1st Overall (Minnesota)

NOTABLE

• WNBA Champion (2011, 2013, 2015, 2017)

- WNBA Finals MVP (2013)
- WNBA Most Valuable Player (2014)
- WNBA Rookie of the Year (2011)
- All-WNBA First Team (2013, 2014, 2015, 2016, 2017)
- All-WNBA Second Team (2012)
- WNBA All-Defensive Second Team (2014, 2017)
- Western Conference All-Star (2011, 2013, 2014, 2015-MVP, 2017-MVP)
- WNBA Player of the Week (2016: 3),(2015: 4),(2014: 5),(2013: 3),(2012: 2)
- WNBA Player of the Month (2016: 2),(2015: 1),(2014: 2),(2013: 2)
 Single-season franchise record holder for points (812 2014)
- And the MANDA and the Control points (012 2017)
- Matched WNBA record with five three-pointers in a quarter (September 17, 2012)
- 2011 WNBA Rookie of the Year
- First overall pick in 2011 WNBA Draft
- Olympic Gold Medalist (2012, 2016)
- Lynx career leader in three-point FGs (464), steals (392) and blocks (164)

CAREER HIGHS

Minutes: 46, July 22, 2014 vs. Atlanta
FGM: 16, July 22, 2014 vs. Atlanta
FGA: 32, July 22, 2015 vs. Connecticut
3-FGM: 7, July 22, 2014 vs. Atlanta
3-FGA: 14, July 10, 2015 at Chicago

FTM: 12, September 2, 2016 vs. Washington FTA: 16, September 11, 2016 at San Antonio

Off Rebs: 7, June 19, 2013 at Phoenix
Def Rebs: 10(6x), MR: July 10, 2014 vs. Tulsa
Rebounds: 16, June 19, 2013 at Phoenix
Assists: 10, May 14, 2016 vs. Phoenix
7, September 4, 2012 vs. Los Angeles

Blocks: 4, June 29, 2014 vs. Seattle Points: 48, July 22, 2014 vs. Atlanta





MAYA MOORE

FORWARD · #23 · HEIGHT - 6-0 · WEIGHT - 175

	FIELD GOALS						3-POINT F	-G	FR	EE THRO)WS		REBOUN	DS						
YEAR	G-GS	MIN	FG	FGA	PCT	FG	FGA	PCT	FT	FTA	PCT	OFF	DEF	TOT	AST	STL	TO	BLK	PTS	PPG
05/SEA	34-8	528	49	106	.462	0	1	.000	24	36	.667	20	37	57	53	18	40	3	122	3.6
06/SEA	33-0	507	42	119	.353	2	14	.143	38	45	.844	19	41	60	41	11	53	2	124	3.8
07/SEA	34-5	547	50	125	.400	6	22	.273	33	39	.846	17	26	43	69	31	55	2	139	4.1
08/SEA	34-14	808	108	250	.432	4	24	.167	48	61	.787	32	84	116	84	31	78	8	268	7.9
09/SEA	33-33	1,072	150	324	.463	8	30	.267	96	106	.906	44	73	117	129	50	85	10	404	12.2
10/SEA	34-34	988	107	261	.410	23	56	.411	76	90	.844	27	85	112	154	41	71	9	313	9.2
11/SEA	33-32	953	118	240	.492	18	49	.367	78	87	.897	25	81	106	97	40	90	1	332	10.1
12/SEA	32-32	953	88	236	.373	10	52	.192	67	78	.859	23	74	97	140	38	85	4	253	7.9
13/SEA	34-34	1,050	146	332	.440	13	46	.283	100	117	.855	29	98	127	138	38	98	7	405	11.9
14/SEA	29-29	740	80	192	.417	5	18	.278	66	83	.795	14	54	68	103	27	61	4	231	8.0
15/NYL	34-34	805	89	212	.420	12	33	.364	60	71	.845	22	59	81	119	28	73	3	250	7.4
16/NYL	29-28	668	79	197	.401	4	17	.235	33	46	.717	23	44	67	104	26	67	5	195	6.7
TOTALS	393-283	9,619	1,106	2,594	.426	105	362	.290	719	859	.837	295	756	1,051	1,231	379	856	58	3,036	7.7
				FIELD GOA	LS		3-POINT F	-G	FR	EE THRO)WS		REBOUN	DS						
YEAR	G-GS	MIN	FG	FIELD GOA FGA	PCT	FG	3-POINT F	PCT	FR FT	EE THRO	PCT	OFF	REBOUNI DEF	TOT	AST	STL	то	BLK	PTS	PPG
05/SEA	3-0	38			PCT .200						PCT 1.000	OFF 1			AST 7	STL 3	TO 2	BLK 0	PTS 9	3.0
05/SEA 06/SEA			FG	FGA	PCT	FG	FGA	PCT	FT	FTA	PCT 1.000 .000	OFF 1 0	DEF	TOT						
05/SEA 06/SEA 07/SEA	3-0	38	FG 1	FGA 5 3 15	.200 .000 .467	FG 0	FGA	PCT .000	FT 7	FTA 7	PCT 1.000 .000 1.000	1	DEF 4	TOT 5	7	3	2	0	9	3.0
05/SEA 06/SEA 07/SEA 08/SEA	3-0 2-0 2-0 3-3	38 12 42 103	FG 1 0 7 14	FGA 5 3 15 34	.200 .000 .467 .412	FG 0 0	FGA 0 1	.000 .000 .000 .000	FT 7 0	FTA 7 0	1.000 .000 1.000 .750	1 0	DEF 4 0	TOT 5 0 5 17	7 1 5 8	3	2	0	9	3.0 0.0 9.0 13.7
05/SEA 06/SEA 07/SEA 08/SEA 09/SEA	3-0 2-0 2-0	38 12 42	FG 1 0 7	FGA 5 3 15	.200 .000 .467	FG 0 0 0	FGA 0 1 2	.000 .000 .000	FT 7 0 4	FTA 7 0 4	PCT 1.000 .000 1.000	1 0 5	DEF 4 0 0	TOT 5 0 5	7 1 5	3 0 1	2 2 6	0 0 1	9 0 18	3.0 0.0 9.0 13.7 11.7
05/SEA 06/SEA 07/SEA 08/SEA 09/SEA 10/SEA	3-0 2-0 2-0 3-3	38 12 42 103	FG 1 0 7 14	FGA 5 3 15 34	.200 .000 .467 .412 .342 .446	FG 0 0 1	FGA 0 1 2 2	.000 .000 .000 .000	FT 7 0 4 12	7 0 4 16	1.000 .000 1.000 .750	1 0 5 4	DEF 4 0 0 13	5 0 5 17 16 18	7 1 5 8 16 20	3 0 1 6	2 2 6 11	0 0 1 0	9 0 18 41	3.0 0.0 9.0 13.7
05/SEA 06/SEA 07/SEA 08/SEA 09/SEA	3-0 2-0 2-0 3-3 3-3	38 12 42 103 98	FG 1 0 7 14 13	5 3 15 34 38	.200 .000 .467 .412 .342	FG 0 0 0 1 1 1	FGA 0 1 2 2 4	.000 .000 .000 .500	FT 7 0 4 12 8	7 0 4 16 8	PCT 1.000 .000 1.000 .750 1.000	1 0 5 4 9	DEF 4 0 0 13 7	5 0 5 17 16	7 1 5 8 16	3 0 1 6 5	2 2 6 11 9	0 0 1 0	9 0 18 41 35	3.0 0.0 9.0 13.7 11.7
05/SEA 06/SEA 07/SEA 08/SEA 09/SEA 10/SEA 11/SEA 12/SEA	3-0 2-0 2-0 3-3 3-3 7-7	38 12 42 103 98 201	FG 1 0 7 14 13 25	FGA 5 3 15 34 38 56	.200 .000 .467 .412 .342 .446	FG 0 0 0 1 1 1 5	FGA 0 1 2 2 4 14	PCT .000 .000 .000 .500 .250 .357	7 0 4 12 8 12	7 0 4 16 8 21	1.000 .000 1.000 .750 1.000 .571	1 0 5 4 9 3	DEF 4 0 0 13 7 15	5 0 5 17 16 18	7 1 5 8 16 20	3 0 1 6 5	2 2 6 11 9	0 0 1 0 0	9 0 18 41 35 67	3.0 0.0 9.0 13.7 11.7 9.6
05/SEA 06/SEA 07/SEA 08/SEA 09/SEA 10/SEA 11/SEA 12/SEA 13/SEA	3-0 2-0 2-0 3-3 3-3 7-7 3-3 3-3 2-2	38 12 42 103 98 201 84	FG 1 0 7 14 13 25 20 12 14	FGA 5 3 15 34 38 56 34	PCT .200 .000 .467 .412 .342 .446 .588 .462 .583	FG 0 0 0 1 1 5 6	FGA 0 1 2 2 4 14 10	PCT .000 .000 .000 .500 .250 .357 .600 .400	FT 7 0 4 12 8 12 10	7 0 4 16 8 21 12 9	PCT 1.000 .000 1.000 .750 1.000 .571 .833 .889	1 0 5 4 9 3	DEF 4 0 0 13 7 15 9 8 3	5 0 5 17 16 18 12 11	7 1 5 8 16 20 7 18 6	3 0 1 6 5 9 5 3 4	2 2 6 11 9 19 9 7 6	0 0 1 0 0 1	9 0 18 41 35 67 56	3.0 0.0 9.0 13.7 11.7 9.6 18.7 11.3 14.5
05/SEA 06/SEA 07/SEA 08/SEA 09/SEA 10/SEA 11/SEA 12/SEA 13/SEA 15/NYL	3-0 2-0 2-0 3-3 3-3 7-7 3-3 3-3	38 12 42 103 98 201 84 112 70 164	FG 1 0 7 14 13 25 20 12 14 16	FGA 5 3 15 34 38 56 34 26 24 31	PCT .200 .000 .467 .412 .342 .446 .588 .462	FG 0 0 0 1 1 5 6 2	FGA 0 1 2 2 4 14 10 5	.000 .000 .000 .500 .250 .357 .600 .400	FT 7 0 4 12 8 12 10 8	7 0 4 16 8 21 12 9	1.000 .000 1.000 .750 1.000 .571 .833 .889 .000 .714	1 0 5 4 9 3 3	DEF 4 0 0 13 7 15 9 8	5 0 5 17 16 18 12 11	7 1 5 8 16 20 7 18 6 23	3 0 1 6 5 9 5 3	2 2 6 11 9 19 9	0 0 1 0 0 1 1	9 0 18 41 35 67 56 34	3.0 0.0 9.0 13.7 11.7 9.6 18.7 11.3 14.5 6.5
05/SEA 06/SEA 07/SEA 08/SEA 09/SEA 10/SEA 11/SEA 12/SEA 13/SEA	3-0 2-0 2-0 3-3 3-3 7-7 3-3 3-3 2-2	38 12 42 103 98 201 84 112 70	FG 1 0 7 14 13 25 20 12 14	FGA 5 3 15 34 38 56 34 26 24	PCT .200 .000 .467 .412 .342 .446 .588 .462 .583	FG 0 0 0 1 1 5 6 2 1	FGA 0 1 2 2 4 14 10 5 3	PCT .000 .000 .000 .500 .250 .357 .600 .400	FT 7 0 4 12 8 12 10 8 0	7 0 4 16 8 21 12 9	PCT 1.000 .000 1.000 .750 1.000 .571 .833 .889	1 0 5 4 9 3 3 3	DEF 4 0 0 13 7 15 9 8 3	5 0 5 17 16 18 12 11	7 1 5 8 16 20 7 18 6	3 0 1 6 5 9 5 3 4	2 2 6 11 9 19 9 7 6	0 0 1 0 0 1 1 0	9 0 18 41 35 67 56 34 29	3.0 0.0 9.0 13.7 11.7 9.6 18.7 11.3 14.5



MAYA MOORE

FORWARD • #23 • HEIGHT - 6-0 • WEIGHT - 175

CAREER TRANSACTIONS

Selected by Seattle in the 1st round (12th overall) of the 2005 WNBA Draft... Re-signed to a three-year contract extension on Jan. 7, 2009... Re-signed to a three-year contract extension on Feb. 6, 2012... Signed by New York as an unrestricted free agent to a two-year contract on Feb. 2, 2015... Signed by Minnesota as an unrestricted free agent to a two-year contract on Mar. 13, 2018.

WNBA CAREER CAPSULE

2016: Appeared in 29 games, making 28 starts... Named to WNBA All-Defensive Second Team for a 2nd straight season... Averaged 6.7 ppg and 3.6 apg, ranking 16th in the WNBA in the latter category... Missed five games (Sept. 1-11) due to a knee injury, returning Sept. 13 vs. Washington... Scored the 3000th point of her career July 8 at Chicago and pulled down her 1000th career rebound June 14 vs. Dallas... Scored a season-high 18 points (on 7-of-13 shooting) July 6 vs. Seattle; she tallied 16 points and six assists July 1 at Phoenix... Picked off a season-high four steals June 29 at Minnesota, and handed out a season-high eight assists June 22 at Atlanta.

2015: Named to 2015 WNBA All-Defensive Second Team... Started all 34 games, averaging 7.4 ppg, 2.4 rpg and 3.5 apg in 23.7 mpg... Ranked 9th in the WNBA in assists and 35th in steals (0.82 spg); she led New York in assists on 20 occasions... Scored a season-high 16 points (7-10 FG, 2-3 3FG) to go along with seven assists Sept. 6 at Minnesota... Dished a Liberty season-high nine assists Aug. 14 at Connecticut... Hit two free throws with 3.1 seconds remaining to force overtime and finished with 12 points in the July 9 win at Washington... Scored 14 points while handing out five assists in the season-opening win vs. Atlanta (June 5).

2014: Played in 29 games, starting in all 29... Averaged 8.0 points, 2.3 rebounds and 3.6 assists... Scored a season high 24 points at Tulsa (6/15)... Registered five rebounds in four different games, most recent against Phoenix (7/22)... Scored double digits in nine games... Went 9-10 in free throws at Tulsa (6/15).

2013: Named to the WNBA All-Defensive First Team for the fourth time in her career... Scored her 2,000th career point June 14, 2013 vs. Atlanta... Recorded a double-double with 11 points and 10 assists on Aug. 31 at Minnesota... Scored a season-high 22 points vs. Minnesota on Sept. 7, 2013 – three points shy of her career-high (25)... Scored double-digits a team-high 21 times... One of three Storm players to start all 34 regular season games (Tina Thompson, Camille Little)... Played her 300th career game on Sept. 14 vs. Tulsa.

2012: Averaged 7.9 ppg, 3.0 rpg, 4.4 apg, 1.2 spg, 29.8 mpg in 32 games played... Dished out a season high six assists in a loss at San Antonio, June 9... Scored her 1,750th career point against San Antonio (6/9/12) on a lay-up late in the fourth quarter... On June 17, contributed to snapping Minnesota's record setting 10-game win streak with eight assists and 12 points... Topped the 250 games played plateau with the Storm July 1 at Connecticut... Topped her season high of 20 points with 21 points in a defeat versus the Sparks August 1... Dished out a season high eight assists at home against Connecticut (9/16)... Led the team in assists on 16 occasions...No. 9 in the WNBA in apg (4.4) and second on the team in apg.

2011: Named to the WNBA All-Defensive First Team... Reached 200 steals in her WNBA career vs. San Antonio on July 21... Broke out with 17 points on 6-of-11 shooting at Washington, added 5 boards and 5-of-6 from the line... Scored a season-high 21 on July 9th vs. Los Angeles... Ranked fourth in the WNBA in free throw percentage (.897)... One of four starters in double floures when she scored 18 vs. Connecticut. her ninth game in double digits.

2010: Averaged 9.2 ppg, 3.3 rpg, 4.5 apg and 29.1 mpg in 34 games... Named to the WNBA All-Defensive First Team... Scored a season-high 20 points on July 14 at Phoenix... Recorded a career-high 12 assists, her second straight double-double, and her third straight double-figure assists game on June 29 vs. San Antonio... Hit the game-winning 3-pointer on July 17 at Minnesota... Collected her 500th career rebound on August 17 vs. Minnesota... Started in all 34 games played.

2009: Named to the WNBA All-Defensive First Team... Led the team in scoring six times... Led the team in rebounds three times... Led the team in assists 11 times... Scored 20-plus points five times... Handed out five-plus assists 10 times... Started in all 33 games played.

2008: Appeared in all 34 games and was in the starting lineup 14 times... Averaged 7.9 ppg, 3.4 rpg, 2.5 apg and 23.8 mpg... Tallied 10-plus points 14 times... Scored 17 points on 6-for-11 shooting vs. Minnesota on 9/6... Led team in assists four times... Second on the team in assists per game (2.5) and total assists (84).

2007: Averaged 4.1 ppg, 1.3 rpg, 2.0 apg and 16.1 mpg... One of four Storm players to appear in all 34 games... Posted career highs in scoring (4.1 ppg), assists (2.0 apg) and free-throw percentage (.846)... Started five games in place of the injured Sue Bird (7/6-17) and averaged 9.0 ppg and 4.8 apg as a starter and surpassed 20 points once... Led the team in scoring once and in assists four times... Recorded her 100th career assist vs. San Antonio on 6/2... Scored the 100th field goal of her career vs. Chicago on 6/26... Scored a career-high 23 points in a career-high 38 minutes at San Antonio.

2006: Averaged 3.8 ppg, 1.8 rpg, 1.2 apg and 15.4 mpg in 33 games... Scored in double figures once and led the team in assists three times... Handed out a season-high four assists vs. San Antonio on 6/23, at Phoenix on 7/25 and at Minnesota on 8/1... Hit the first three-pointer of her WNBA career at Los Angeles no 6/28... Grabbed her 100th career rebound vs. Sacramento on 7/18... Scored a season-high 11 points vs. Sacramento on 7/18...

2005: Shot 58.8% from the field and averaged 7.8 points in August... Averaged 3.6 ppg, 1.7 rpg, 1.6 apg and 15.5 mpg in 34 games... One of just four Seattle players to appear in every game... Started eight games, averaging 6.9 ppg, 3.3 rpg and 3.0 apg in 27.8 mpg... Tallied at least five assists three times and led the Storm in assists four times... Scored a career-high 17 vs. Phoenix on 8/27... Reached the 100-point mark for her career at San Antonio on 8/23.

PLAYOFFS

2016: Matched her playoff career high in scoring with 21 points (10-of-14 FG) while handing out five assists Sept. 24 vs. Phoenix. 2015: Averaged 6.5 ppg, 2.7 rpg and 3.8 apg... Led the Liberty with five assists to go with nine points in the seriesclinching win vs. Washington (Sept. 22). 2013: Tallied 14.5 ppg (58.3%) and 3.0 apg in two games vs. Minnesota. 2012: Averaged 11.3 ppg, 3.7 rpg and 6.0 apg in 37.0 mpg over three games vs. Minnesota. 2011: Pumped in 18.7 ppg (on 58.8% shooting) with 4.0 rpg and 2.3 apg in three games vs. Phoenix. 2010: Collected 9.6 ppg, 2.6 rpg, 2.9 apg and 28.7 mpg in seven games while helping Seattle claim its second WNBA title... Scored 17 points with five steals Sept. 14 vs. Atlanta. 2009: Averaged 11.7 ppg, 5.3 rpg, 1.7 spg and 32.7 mpg in three games against Los Angeles. 2013: Averaged 13.7 ppg, 5.7 rpg, 2.7 apg, 2.0 spg and 34.3 mpg in three games... Scored a game-high 20 points with six rebounds Sept. 23 vs. Los Angeles 2012: Averaged 11.3 ppg, 3.7 rpg and 6.0 apg in 37.0 mpg over three games vs. Minnesota. 2011: Pumped in 18.7 ppg (on 58.8% shooting) with 4.0 rpg and 2.3 apg in three games vs. Phoenix. 2010: Collected 9.6 ppg, 2.6 rpg, 2.9 apg and 28.7 mpg in seven games while helping Seattle claim its second WNBA title... Scored 17 points with five steals Sept. 14 vs. Atlanta. 2009: Averaged 11.7 ppg, 5.3 rpg, 1.7 spg and 32.7 mpg in three games against Los Angeles. 2008: Averaged 13.7 ppg, 5.7 rpg, 2.7 apg, 2.0 spg and 34.3 mpg in three games... Scored a game-high 20 points with six rebounds Sept. 23 vs. Los Angeles. 2007: Contributed 9.0 ppg, 2.5 rpg and 2.5 apg in two games vs. Phoenix. 2006: Scoreless in two games (12 minutes) vs. Los Angeles. 2005: Averaged 3.0 ppg, 1.5 rpg, 2.7 apg, 2.0 apg in two games vs. Phoenix. 2006: Scoreless in two games (12 minutes) vs. Los Angeles. 2005: Averaged 3.0 ppg, 2.5 rpg, 2.0 apg, 2.0 apg in two games vs. Phoenix. 2006: Scoreless in two games (12 minutes) vs. Los Angeles. 2005: Averaged 3.0 ppg, 2.5 rpg, 2.0 apg, 2.0 apg and 2.7 mpg

INTERNATIONAL

2003: Earned a gold medal with Team USA at the 2003 FIBA World Championships For Young Women (U21) in Sibenik, Croatia, where her teammates included Seimone Augustus and Lindsay Whalen... Averaged 4.4 ppg in eight contests.

OVERSEAS

2016-17: Played for AGÜ Spor (Turkey). 2015-16: Played for Maccabi Ashdod (Israel). 2014-15: Played for AGÜ Spor (Turkey). 2013-14: Played for Kayseri Kaski (Turkey)... 2011-12: Played for Elitzur Ramla (Israel). 2009-10: Played for Lotos Gdynia (Poland) and K.V. Imperial AEL (Cyprus). 2008-09: Played for Tarbes (France). 2007-08: Played for Raanana Hertzeliya (Israel). 2006-07: Played for Hapoel Tel Aviv (Israel).

COLLEGE

Selected three times as the Big Ten Defensive Player of the Year (2003, 2004 and 2005). Led the Big Ten in scoring with 19.3 points per game. Named a first-team USBWA All-American, an Associated Press third-team All-American and a Kodak All-American honorable mention selection. Won unprecedented back-to-back Big Ten Defensive Player of the Year Awards. Also named First-Team All-Big Ten by both the coaches and the media. Recognized by the AP as Honorable Mention All-America.

PERSONAL

Majored in elementary education with a minor in sociology. Teamed with future WNBA players Kelly Mazzante and Jessica Brungo at Penn State. First Lady Lion ever selected in the 1st round of the WNBA Draft. Lists Napoleon Dynamite as her favorite movie to quote, her favorite line being, "Girls only want boyfriends who have great skills. You know, like nunchuck skills, bowhunting skills, computer hacking skills."



HEIGHT: 5-9 WEIGHT: 128 lbs

BIRTHDATE: May 10, 1989 in San Jose, California

COLLEGE: Oklahoma '11 **EXPERIENCE:** 6 years

ACQUIRED: Trade with Phoenix on March 6, 2018 DRAFTED: 2011 1st Round / 64th Overall (San Antonio)

NOTABLE

• All-WNBA Second Team (2014)

• WNBA All-Defensive Second Team (2012, 2013, 2014)

WNBA All-Rookie Team (2011)

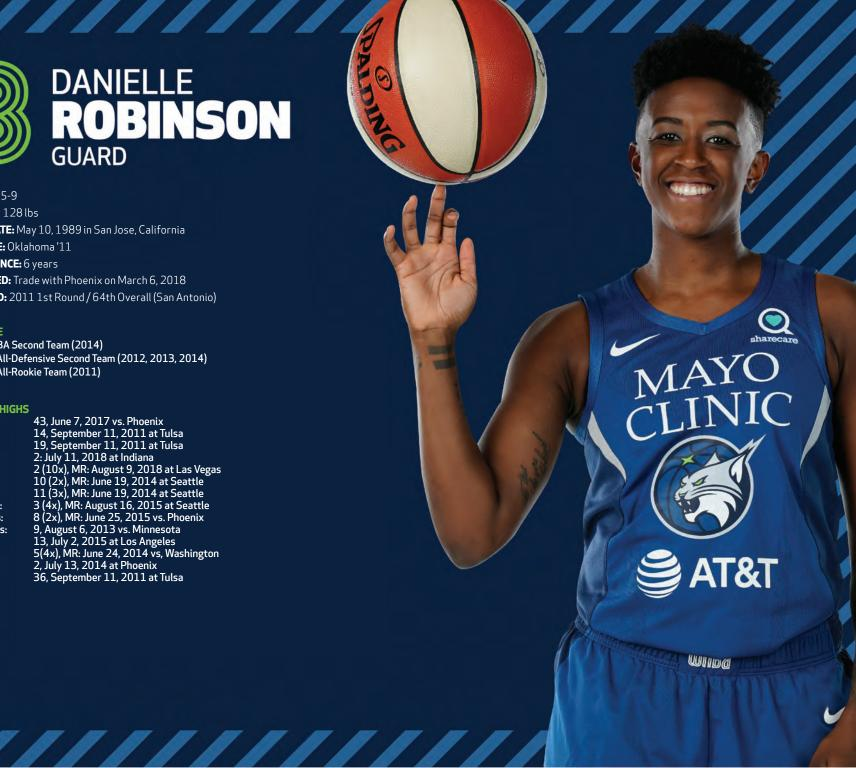
CAREER HIGHS

Minutes: 43, June 7, 2017 vs. Phoenix FGM: 14, September 11, 2011 at Tulsa 19, September 11, 2011 at Tulsa FGA: 3-FGM: 2: July 11, 2018 at Indiana

2 (10x), MR: August 9, 2018 at Las Vegas 3-FGA: 10 (2x), MR: June 19, 2014 at Seattle FTM: 11 (3x), MR: June 19, 2014 at Seattle FTA: Off Rebs: 3 (4x), MR: August 16, 2015 at Seattle 8 (2x), MR: June 25, 2015 vs. Phoenix Def Rebs: 9, August 6, 2013 vs. Minnesota Rebounds: 13, July 2, 2015 at Los Angeles 5(4x), MR: June 24, 2014 vs, Washington Assists:

Steals:

2, July 13, 2014 at Phoenix Blocks: 36, September 11, 2011 at Tulsa Points:





DANIELLE ROBINSON

GUARD · #3 · HEIGHT - 5-9 · WEIGHT - 137

			F	FIELD GOA	LS		3-POINT F	G	FR	EE THRO)WS		REBOUND	S						
YEAR	G-GS	MIN	FG	FGA	PCT	FG	FGA	PCT	FT	FTA	PCT	OFF	DEF	TOT	AST	STL	TO	BLK	PTS	PPG
11/SAN	34-9	786	98	213	.460	0	1	.000	84	93	.903	24	55	79	132	28	60	4	280	8.2
12/SAN	34-34	984	146	270	.541	0	7	.000	43	55	.782	19	66	85	146	46	54	4	335	9.9
13/SAN	25-25	812	115	259	.444	0	6	.000	51	64	.797	19	59	78	168	34	64	4	281	11.2
14/SAN	33-33	1,091	165	361	.457	0	7	.000	96	102	.941	22	93	115	174	55	79	5	426	12.9
15/SAN	30-30	902	105	269	.390	0	5	.000	65	72	.903	14	60	74	149	22	78	2	275	9.2
17/PHX	32-29	752	83	192	.432	0	7	.000	55	65	.846	14	79	93	110	35	61	5	221	6.9
18/MIN	28-2	521	69	155	.445	3	19	.158	41	48	.854	8	42	50	92	26	49	1	182	6.5
TOTALS	216-162	5848	781	1719	.454	3	52	.058	435	499	.872	120	454	574	971	246	445	25	2000	9.3
			F	FIELD GOA	LS		3-POINT F	-G	FR	EE THRO)WS		REBOUND	S						
YEAR	G-GS	MIN	FG	FGA	PCT	FG	FGA	PCT	FT	FTA	PCT	OFF	DEF	TOT	AST	STL	TO	BLK	PTS	PPG
11/SAN	3-3	90	7	27	.259	0	1	.000	2	2	1.000	2	7	9	7	5	6	0	16	5.3
12/SAN	2-2	65	9	20	.450	0	1	.000	6	6	1.000	1	7	8	9	1	3	0	24	12.0
14/SAN	2-2	61	8	22	.364	0	1	.000	3	4	.750	1	6	7	12	1	7	1	19	9.5
17/PHX	5-0	53	6	14	.429	0	0	.000	2	2	1.000	1	3	4	5	1	3	0	14	2.8
TOTALS	12-7	269	30	83	.361	0	3	.000	13	14	.929	5	23	28	33	8	19	1	73	6.1



DANIELLE ROBINSON

GUARD · #3 · HEIGHT - 5-9 · WEIGHT - 137

CAREER TRANSACTIONS

Selected by San Antonio in the 1st round (6th overall) of the 2011 WNBA Draft... Signed to a three-year contract on Apr. 22, 2011... Re-signed to a four-year contract extension on Feb. 9, 2015... Acquired by Phoenix from San Antonio on Jan. 31, 2017 in exchange for Isabelle Harrison and a 1st-round pick (5th overall) in the 2017 WNBA Draft... Acquired by Minnesota from Phoenix on Mar. 6, 2018, along with a 2nd-round pick in the 2019 WNBA Draft, in exchange for a 1st-round pick (12th overall) in the 2018 WNBA Draft.

WNBA CAREER CAPSULE

2018: Sidelined for the final four games of her first season with the Lynx (seventh in the WNBA) after suffering a high left ankle sprain in the Aug. 9 game at Las Vegas; she underwent surgery on Aug. 13... Signed a one-year contract extension on Aug. 19... Appeared in 28 games, sitting out two (July 1-3) due to a sore left hamstring; she averaged 6.5 ppg, 1.8 rpg, a team-leading 3.3 apg and 0.93 spg in 18.6 mpg... Shot 44.5% from the field, 15.8% (3-for19) from long range and 85.4% from the FT line; she sank her first two career 3-pointers July 11 at Indiana... Made her first start in a Lynx uniform Aug. 7 at Chicago, posting her fourth career double-double (12 points, 11 assists) along with a season-high four steals in a season-best 33:59... The 11 assists are the most by any Minnesota player since Lindsay Whalen dealt a club-record-tying 14 vs. Los Angeles on Sept. 4, 2013... Collected a season-high 16 points July 21 at Phoenix, one of six double-figure scoring nights... Added 15 points June 19 vs. Dallas; the 11 FTs made are a career best... Acquired from Phoenix on Mar. 6, with a 2nd-round pick in the 2019 WNBA Draft, in return for a 1st-round pick in the 2018 WNBA Draft.

2017: Appeared in 32 games for the Mercury, starting in 29 of them... Averaged 6.9 points and 3.4 assists in 23.5 minutes per game... Ranked second on the team in assists per game, trailing only Leilani Mitchell (3.6 apg)... Only player on the Mercury to average over one steal per game (1.09)... Ranked second on the team in free throw percentage (84.6%) behind Diana Taurasi... Dished four or more assists on 14 occasions, including seven games with six or more... Had five or more assists in the first six games of the season, averaging 6.3 assists per game during that stretch (May 14-June 1)... Scored in double-figures 11 times... Posted a season-high 17 points to go along with seven assists Aug. 10 at Dallas... Nearly recorded a double-double in her first game with the Mercury, finishing with a season-high nine assists and eight points in the season opener May 14 vs. Dallas. 2016: Missed the entire season after undergoing surgery on her right Achilles' tendon on Mar. 25.

2015: Selected to her third straight WNBA All-Star game... Scored in double figures 13 times and finished with six 15+ scoring performances on the year... Recorded seven games with eight or more assists, highlighted by a pair of point/assist double-doubles... Ranked 2nd in the WNBA in total assists with 149 (5.0 apg), her third straight season averaging 5+ assists per game; she led San Antonio in assists for seven consecutive games (June 15-25)... Ranked 8th in the league in free throw percentage (90.3%)... Scored a season-high 22 points to go along with eight assists July 8 vs. Los Angeles... Recorded her first double-double of the season July 2 at Los Angeles, totaling 12 points and 13 assists to match the San Antonio franchise single-game record for assists... Contributed 10 points and 12 assists July 29 vs. Atlanta... Handed out eight assists vs. Phoenix on June 25, while also tying a career high in defensive rebounds (8).

2014: Played in and started 33 of 34 games in 2014...ranked second on the Stars in scoring (12.9) and first in assists (5.3).. ranked third in the WNBA in assists per game, and ranked first in free throw percentage (.941, 96-102)... Selected to play in her second consecutive All-Star Game... was named to the WNBA All-Defensive Second Team after she ranked 8th in the WNBA with 1.67 steals per game... Led the Stars in scoring six times and in assists 16 times... Scored in double-figures 26 times during the season... Scored 15 or more points for the fourth consecutive game vs. Indiana (7/26)... Scored 21 points, adding seven assists and five rebounds vs. Tulsa (7/22)... Recorded a career-high two blocks at Phoenix (7/13)... Scored 16 points while lying a career-high with five steals vs. Washington (6/24)... Scored 20 points, making 10-11 free throws while adding eight assists at Seattle (6/19)... Scored a season-high 24 points vs. Los Angeles (6/14)... Recorded 1,000th career point and career high 500th assist in a career-high 43 minutes vs. Phoenix (6/7)... Set a career high with 12 assists in her 100th career game vs. Minnesota (6/1)... Tied career high with five steals while adding seven rebounds and seven assists vs. Tulsa (5/28)... Scored 17 points, adding six rebounds and five assists vs. Vulsa (5/17)... Led team in scoring with 23 points on 8-9 shooting at Atlanta (5/16).

2013: Was named to the Western Conference All-Star team and was the WNBA assist leader... Was named to the 2013 WNBA all-defensive second team... Injured her right knee in August, ending her season prematurely... Tied for a team-high 20 points to go along with a game-high 8 assists in a win vs. Phoenix on 8/17... Led the team with 8 assists at Seattle on 8/9 while adding 14 points and 4 rebounds... Tallied 9 rebounds and 10 assists vs. Minnesota on 8/6, both individual season highs... Led the team with 19 points and nine assists against Tulsa on August 4... Led the team with seven assists at Minnesota on August 2... Selected by the Western Conference Head Coaches as a 2013 WNBA All-Star reserve... Led the team with eight assists at Washington on July 16... Led the team with eight assists at Connecticut on July 14... Led

the team with nine assists vs. Washington on July 12... Led the team with nine assists at Phoenix on July 10... Led the team with five assists at Los Angeles on July 6... Notched her first career double-double and the 15th all-time points/ assists double-double in franchise history with 15 points and 10 assists against Phoenix on June 25... Led the team with 8 points, four assists and five steals while tying a career-high with seven rebounds at New York on June 23... Ranked second on the team with 20 points while dishing out a team-high six assists against Seattle on June 21... Had 12 points and a team-best seven assists at Minnesota on June 11... Led the team with seven assists at Chicago on June 9... Led the team with 18 points, seven rebounds and four steals against Chicago on June 7... Second on the team with 18 points, including a career-high eight made free throws against Los Angeles on June 1... Led the team with nine assists and three steals in the season opener against Indiana on May 24... Voted fastest with the ball in the 2013 WNBA General Managers Survey for the second consecutive season.

2012: Earned WNBA All-Defensive second team honors... Named to the Silver Stars All-Decade Team... Started all 34 regular-season games... Averaged 9.9 points, 4.3 assists, 2.5 rebounds and 1.4 steals per game... Led the WNBA in assist to turnover ratio (2.7) and ranked 10th in assists per game... Ranked second on the team in assists per game and field goal percentage (54.1) and ranked third in steals per game... Notched 17 double-figure scoring performances... Led the team in assists 15 times, steals 10 times and scoring on three occasions... Had at least one assist in all 34 games... Notched at least two field goals through the final 22 games of the regular season beginning July 3... Voted fastest with the ball and most likely to have a breakout season in 2012 in the WNBA General Managers survey... Went 5-for-5 in the second half in the season opener at Tulsa on May 19... Dished out a career-high 11 assists against Phoenix on June 1... One of five double-digit scorers against Seattle on June 9... Led the team with five assists and was one of four double-digit scorers at Indiana on July 5... Led the team with nine assists at New York on July 8... Had 16 points and four steals at Chicago on July 11... Led the team with seven assists against Atlanta on July 13... Led the team with four assists at Phoenix on Aug. 19... Had 16 points against Washington on Aug. 21... Led the team with a season-high 22 points, five rebounds, two steals and a block at Los Angeles on Aug. 23... Notched a team-high-tying six assists against Tulsa on Aug. 25... One of five players in double-figures against Indiana while leading the team in assists and five assists against Row York on Sept. 18... Led the team with 52 points and 52 points and 52 points and 52 points and 53 points and 54 points and 55 point

2011: Unanimously selected to the WNBA All-Rookie Team along with Rookie of the Year Maya Moore... Played in 34 regular season games with nine starts... Averaged 8.2 points per game with 3.9 assists, 2.3 rebounds and 0.8 steals... Ranked second in the WNBA in free throw percentage (90.0), sixth in assists per 40 minutes (6.7) and seventh in assist to turnover ratio (2.2)... Led all WNBA rookies in assists per game (3.9) and free throw percentage while ranking third in minutes per game (23.1) and field goal percentage (46.0) and fourth in scoring average... Ranked second on the team in assists per game and fifth in scoring average... Notched 14 double-digit scoring performances... Led the team in scoring on three occasions, assists eight times and steals six times... Had eight points and a team-high tying five assists in her professional debut against Tulsa on June 4... Recorded her first career defensive rebound and had five assists and a pair of steals against Atlanta on June 11... Dished out six assists at Phoenix on June 17... Ranked second on the team with six assists against Los Angeles on June 24... Had 11 points, including 7-for-7 from the charity stripe at Atlanta on June 26... Posted her second-consecutive double-digit scoring game with 10 points at Chicago on June 28... Recorded a season-best three rebounds at New York on July 1... Had 11 points against New York on July 8... Posted 12 points against Seattle, including four free throws in the final 14.7 seconds to secure the win for San Antonio on July 14... Led the team with six assists at Los Angeles on July 18... Ranked fourth on the team with 11 points at Indiana on Aug. 9... Had 12 points at Connecticut on Aug. 11... Led the team with 10 points against Indiana on Aug. 16... Notched career-highs in defensive (5) and total rebounds (7) in her first career start at Seattle on Aug. 23... Led the team with 11 points, including her 200th career, in her second career start at Minnesota on Aug. 26... Notched 15 points and five steals with a team-best seven steals versus Phoenix on Sept. 1... Led the team with six assists against Seattle on Sept. 3... Set a franchise rookie record with 36 points at Tulsa on Sept. 11

PLAYOFFS

2017: Appeared in all five of the Mercury's playoff games, averaging 2.8 points and 1.0 assist in 10.5 minutes per game.
2014: Scored eight points and grabbed six assists in Game 1 of the Western Conference Semifinals...Scored 11 points
while recording six assists and five rebounds in Game. 2012:Started both Western Conference semifinal games against Los
Angeles... Averaged 12.0 points, 4.5 assists and 4.0 rebounds per game through the two playoff games... Ranked second
on the team in rebounds (5) and assists (4) and third in points (16) in Game 1 at Los Angeles on Sept. 27... Led the team with
five assists in Game 2 against Los Angeles on Sept. 29. 2011: Started all three Western Conference semifinal games against
Minnesota... Averaged 5.3 points per game with 3.0 rebounds. 2.3 assists and 1.67 steals.



DANIELLE ROBINSON

GUARD · #3 · HEIGHT - 5-9 · WEIGHT - 137

INTERNATIONAL

2009: Member of USA Basketball's gold-medal-winning entry at the World University Games.

OVERSEAS

2017-18: Played 12 games for Hungarian club Uni Györ, averaging 7.6 ppg (36.3%), 3.6 apg and 1.67 spg in 22.6 mpg. 2016-17: Played for Mersin, where she averaged 13.3 points, 4.8 assists and 2.0 steals in 15 games in the Turkish League. 2014-15: Played for USK Praha in the Czech Republic. 2013-14: Joined USK Praha midseason and averaged 11.5 points in 23.5 minutes per game. 2012-13: Played for Tarsus, seeing action in 24 Turkish League games and 11 EuroLeague games... Averaged 13.5 points, 4.7 rebounds and a league-best 4.9 assists per game in Turkish League games, and 15.4 points, 4.6 rebounds and 4.3 assists in EuroLeague contests. 2011-12: Played in 20 games for Israel's Maccabi Ramat Hen, averaging 16.2 points, 4.9 rebounds, 4.8 assists and 1.9 steals per game.

COLLEGE

Finished her career at Oklahoma with 2,138 points, 726 assists and 309 steals, joining Nancy Lieberman and Dawn Staley (and later Courtney Vandersloot) as the only players in NCAA history to cross the 2,000-point, 700-assist and 300-steal benchmarks in a career... Top-scoring guard in Oklahoma history and finished second at OU in career assists, steals and free throw percentage (.852).

PERSONAL

Born May 10, 1989 in San Jose, Calif. to Albert and Denise Robinson. Has one brother, Jonathan. Mother played basketball at Hampton University in Hampton, Va. Brother also played basketball at Hampton University. Graduated from Oklahoma with a degree in sociology.



HEIGHT: 6-3 WEIGHT: 198 lbs

BIRTHDATE: September 11, 1996 in Fremont, NE

COLLEGE: Notre Dame '19 **EXPERIENCE:** Rookie

DRAFTED: 2nd Round / 16th Overall (Minnesota) in the 2019 WNBA Draft





JESSICA SHEPARD

FORWARD · #10 · HEIGHT - 6-3 · WEIGHT - 199

CAREER TRANSACTIONS

Signed to a three-year contract on Apr. 24... Chosen by Minnesota in the 2nd round (16th overall) of the 2019 WNBA Draft on Apr. 10.

COLLEGE

Helped Notre Dame reach the NCAA championship game for a second straight season in 2018-19, earning A.P. Third Team All-America honors and again being named to the All-Final Four team... Averaged 16.7 ppg (on 59.4% shooting), 10.3 rpg and 3.3 apg in 38 starts, hiking those figures to 17.8 ppg (53.9%), 12.2 rpg and 4.2 apg during the Irish's six-game NCAA Tournament run... Handed out a season-high seven assists in the semifinal victory over Connecticut on Apr. 5 and scored a season-high 30 points (on 13-for-17 shooting) in the ACC Tournament title-game win over Louisville on May 10... Notched seven double-doubles in her final eight contests and 19 for the year (59 career); she grabbed a season-high 18 rebounds Dec. 22 at Marquette... Part of Notre Dame's national championship team in 2017-18, tallying 15.6 ppg (56.5%), 8.1 rpg and 2.4 apg in 38 appearances; the Irish went 70-7 during her two seasons on campus... Scored a team-high 19 points in the title-game victory over Mississippi State on Apr. 1, 2018, helping Notre Dame erase a 15-point, 3rd-quarter deficit; she tallied 19.0 ppg (58.1%) and 9.3 rpg in six NCAA Tournament outings... Poured in a career-high 39 points vs. DePaul on Dec. 17, 2017... Spent her first two seasons at Nebraska, tallying 18.6 ppg and 9.8 rpg in 29 games as a sophomore in 2016-17 while hitting 31.5% (28-for-89) from three-point range... Earned First Team All-Big Ten accolades and was chosen as the Big Ten Freshman of the Year in 2015-16 after averaging 18.5 ppg (51.0%) and 8.6 rpg in 31 appearances... Scored 35 points and hauled down a career-high 20 rebounds at Michigan on Jan. 24, 2016, the first 30/20 effort in school history.



HEIGHT: 5-8 WEIGHT: 163 lbs

BIRTHDATE: July 13, 1992 in Irving, TX

COLLEGE: Baylor '14 **EXPERIENCE:** 5 Years

ACQUIRED: via trade with the Los Angeles Sparks on April 22, 2019 in exchange for guard Alexis Jones

DRAFTED: 2014 1st Round / 2nd Overall (Tulsa)

NOTABLE

•WNBA All-Rookie Team (2014)

CAREER HIGHS

Minutes: 47, June 18, 2016 vs. Phoenix FGM: 15, July 22, 2014 vs. San Antonio FGA: 27, August 16, 2014 vs. Minnesota 5 (2x), MR: June 29, 2018 at Las Vegas 3-FGM: 12, August 16, 2014 vs. Minnesota 3-FGA: 15, August 12, 2015 at New York FTM: 16, August 12, 2015 at New York FTA: 3 (3x), MR: July 22, 2018 at Chicago 7 (2x), MR: June 10, 2018 vs. Chicago Off Rebs: Def Rebs: 7 (5x), MR: June 10, 2018 vs. Chicago Rebounds: 10 (2x), MR: August 18, 2017 at Chicago Assists: 5, June 19, 2014 vs. Los Angeles 2 (3x), MR: September 11, 2016 vs. New York Steals: Blocks:

39, July 22, 2014 vs. San Antonio Points:





ODYSSEY SIMS

GUARD · #1 · HEIGHT - 5-8 · WEIGHT - 163

			I	FIELD GOA	_5		3-POINT F	-G	FR	EE THRO	WS		REBOUND)5						
YEAR	G-GS	MIN	FG	FGA	PCT	FG	FGA	PCT	FT	FTA	PCT	OFF	DEF	TOT	AST	STL	TO	BLK	PTS	PPG
14/TUL	34-31	1169	201	495	.406	47	136	.346	120	143	.839	28	68	96	142	44	70	10	569	16.7
15/TUL	23-19	723	114	309	.369	18	87	.207	122	144	.847	16	62	78	88	25	64	1	368	16.0
16/DAL	34-30	1074	153	433	.353	42	150	.280	128	145	.883	20	66	86	131	37	86	7	476	14.0
17/LA	31-14	752	113	253	.447	11	58	.190	62	70	.886	14	45	59	108	45	44	5	299	9.6
18/LA	34-24	867	104	268	.388	15	55	.273	57	79	.722	14	70	84	95	20	52	1	280	8.2
TOTALS	156-118	4585	685	1758	.390	133	486	.274	489	581	.842	92	311	403	564	171	316	24	1992	12.8

			F	IELD GOA	LS		3-POINT F	-G	FR	EE THR (DWS		REBOUND	15							
YEAR	G-GS	MIN	FG	FGA	PCT	FG	FGA	PCT	FT	FTA	PCT	OFF	DEF	TOT	AST	STL	TO	BLK	PTS	PPG	
15/TUL	2-2	67	13	39	.333	3	11	.273	11	14	.786	2	6	8	10	4	4	0	40	20.0	
17/LA	8-8	279	46	104	.442	9	26	.346	26	28	.929	8	11	19	29	11	25	0	127	15.9	
18/LA	2-0	29	3	8	.375	1	2	.500	2	2	1.000	0	5	5	3	2	0	0	9	4.5	
TOTALS	12-10	375	62	151	.411	13	39	.333	39	44	.886	10	22	32	42	17	29	0	176	14.7	



ODYSSEY SIMS

GUARD · #1 · HEIGHT - 5-8 · WEIGHT - 163

CAREER TRANSACTIONS

Signed by Minnesota as an unrestricted free agent for the rest of the season on Aug. 28, 2017...Acquired from Los Angeles on Apr. 22 in exchange for guard Alexis Jones.

WNBA CAREER CAPSULE

2018 (Los Angeles): Sims appeared in all 34 games for the Sparks in 2018, starting 24 contests. Scored a season high 21 points in the Sparks opening game at the Minnesota Lynx on May 20. Sims finished the season averaging 8.2 ppg, 2.5 rpg and 2.8 apg.

2017 (Los Angeles): Played 31 games and started in 14 games... Averaged 24.3 mpg, 1.9 rpg, 3.5 apg and 1.2 spg... Fourth on the team in scoring, averaging 9.6 ppg... Scored in double figures in 11 of her last 13 games... Scored a season high 28 points at Phoenix on 8/24... Had a season high 10 assists @ Chicago on 8/18... Led the game with a season-high 12 field goals made, 28 points and season high 6 rebounds @ Phoenix on 8/24... Shot a season high perfect 9-9 from the free-throw line against Minnesota on 8/27.

2016 (Dallas): Appeared in 34 games for the Dallas Wings, starting 30... Averaged 14.0 ppg, 2.5 rpg, 3.9 apg and 1.0 spg... Scored the 1,000th point of her career vs. San Antonio on 5/21... Ranked ninth in the WNBA in assists... Led the Wings in scoring and assists... Scored in double figures on 23 occasions, including seven games of 20 or more points.

2015 (Tulsa): Appeared in 24 games for the Tulsa Shock, starting in 19...Missed 10 games after suffering a knee injury on June 9 at home against Seattle...Averaged 16.0 points per game, 3.8 assists per game, 3.4 rebounds per game, 1.1 steals per game, and 31.4 minutes per game...Shot 36.8 percent from the field and 84.7 percent from the free throw line...Led the team in scoring and finished fifth in the WNBA with 16 points per game...Ranked sixth in the WNBA in assists with 3.8 assists per game...Ranked sixth in the league in minutes played averaging 31.4 per game...Scored in double figures in 19 of 23 games...Hit a career-high 15 free throws in New York on August 15...Scored 20 or more points in six games...Also averaged 20 points over two games in the Tulsa Shock's first ever playoff appearance...Also averaged 5 assists in the two playoff games... Named the WNBA Western Conference Player of the Week for the eleventh week of the season.

2014 (Tulsa): Appeared in all 34 games for the Tulsa Shock, starting in 31... Averaged 16.7 ppg. 4.2 apg. 2.8 rpg, 1.3 spg and 34.4 mpg... Shot 40.6 percent from the field, 34.6 percent from the three and 83.9 percent from the free throw line... Finished the regular season first amongst rookies in points (sixth in the WNBA) with 16.7 ppg... Ranked first amongst rookies (seventh in the WNBA) in assists per game with 4.2... Finished ranked first amongst rookies (third in the WNBA) in minutes played averaging 34.4 per game... Ranked eighth amongst rookies in field goal percentage (40.6), fourth in three-point percentage (34.6) and second in steals per game (1.3)... Scored in double figures in 27 of 34 games, four of which were 30 plus point performances... Scored a career-high of 39 points in San Antonio on July 22, which is the second highest points in a game scored by a rookie... Hit a career-high of 10 assists vs. Los Angeles on June 28 and earned her first career double-double with 10 assists and 17 points... Named to WNBA All-Rookie Team... Named the Rookie of the Month for July after leading all rookies in points (18.3 ppg) and minutes played (35.7 mpg), while placing third in assists (4.0 apg) and free throw percentage (54-of-62, .871) for games played in July... Named the Rookie of the Month for August after leading the league in scoring (23.5 ppg), minutes played (36.6 mpg), placed seventh in three-point field goal percentage (.410) and tied for ninth in assists (4.0 apg). Sims scored 20 or more points in five out of the six games and 25 or more in three of those contests in games played in August... Finished the season with a total of 569 points, which ranks second in Shock history for the most points scored in a season... Ranks third in Shock history for the best scoring average in a single-season with 16.7... Finished the season with a total of 142 assists, which ranks third in Shock history for the most assists in a

INTERNATIONAL

Played on the USA Basketball's 2011 World University Games gold medal winning team in Shenzhen, China... Averaged 6.2 points, 2.0 rebounds and 18.2 minutes a game... Earned a World University Games gold medal and was named the tournament's most valuable player at the 2013 World University games in Russia... Averaged 12.7 points and 5.3 assists per game while leading the team in assists (32) and steals (12). 2014 FIBA World Championship (Istanbul): Gold.

COLLEGE

Named ESPNW National Player of the Week (Nov. 25, Jan. 6), WBCA All-American (2012, 2013), USBWA All-American (2012, 2013), AP All-American, first team (2013), All Big 12 First Team (2011, 2012, 2013), All Big 12 Defensive Team (2012, 2013) and Lieberman Award Winner (2014)... During her Senior year (2013-2014), career-high 48 points and career-high ten rebounds at West Virginia to record sixth career double-double but first by points and rebounds... Averaged 28.5 points per game, shot 44.6 percent from the field and shot 39.8 percent from the three... During her Junior year (2012-2013), honored with team Co-MVP honors for the second straight year with Brittney Griner... Played in 32 (missed four due to injury) of 36 games this season, starting in 31... In Big 12 statistics, ranked No. 1 in assist/turnover ratio (2.7), No. 3 in steals (2.8), No. 4 in assists (5.8), No. 5 in free throw percentage (.832), No. 13 in field goal percentage (.477) and No. 14 in scoring (12.9)... No. 2 nationally in assist/turnover ratio, No. 25 in assists and No. 36 in steals... Averaged 12.9 points per game, shot 47.7 percent from the field and shot 33.7 percent from the three... During her Sophomore year (2011-2012). earned team Co-MVP honors with Brittney Griner... Scored in double-digits in 30 of 40 games, including eight 20-point outings... In NCAA Championship title game victory vs. No. 4 Notre Dame, recorded 19 points, seven rebounds, four assists and two steals... Averaged 14.9 points per game, shot 44.7 percent from the field and shot 39.9 percent from the three... During her Freshman year (2010-2011), came off the bench the first nine games but started last 24... Named National Freshman of the Year (USBWA)... Earned State Farm/WBCA All-America honorable mention status... Named Big 12 Freshman of the Year and All-Big 12 first team... Poured in a career-high 37 points, including the go-ahead basket in the closing second, that lifted Baylor past No. 16 Oklahoma in Norman (Feb. 27)... Led the Big 12 Conference in 3-point FG percentage at 45.3 percent (67-148)... Recorded 24 double-digit scoring efforts, including six 20-point games and one 30-point outing... Averaged 13.1 points per game, shot 47.5 percent from the field and 45.3 from the three.

PERSONAL

Nickname is "0"... Daughter of Pamela Thompson of Irving, Texas... Born July 13, 1992, in Irving, Texas... Has two older brothers, Oscar and Onaye... Started four years of varsity basketball at Irving's MacArthur High School... Averaged 22.5 points, 4.6 assists and 4.4 rebounds as a senior... Led MacArthur to a No. 4 national ranking and a No. 1 state ranking... Rated the No. 1 point guard in the class of 2010 and No. 3 player overall... Earned the WBCA/State Farm National High School Player of the Year award... Named a WBCA, Parade magazine and McDonald's All-American... Naismith High School Player of the Year finalist... Two-time Gatorade Player of the Year nominee... Named to the All-USA Girls Basketball team by USA Today ... High school jersey hangs in the Women's Basketball Hall of Fame's Ring of Honor... Led MacArthur HS to a four-year record of 120-25 and was named District 7-5A's Most Valuable Player all four years... Three-time all-state selection by the Texas Association of Basketball Coaches and Texas Girls Coaches Association... On May 21, 2010, Sims' No. 3 jersey was retired, marking the first time that any athletic jersey, boys or girls, had been retired in the 47 year history of the school.



HEIGHT: 6-2 WEIGHT: 175 lbs

BIRTHDATE: June 15, 1994

FROM: Australia **EXPERIENCE:** 2 Years

ACQUIRED: Via trade on May 21, 2019 with the Phoenix Mercury

DRAFTED: 2014 3rd Round / 33rd Overall (Phoenix)

CAREER HIGHS

37, July 25, 2018 vs. Chicago 6, August 7, 2018 vs. New York 11, July 25, 2018 vs. Chicago 3 (3x), MR: August 19, 2018 vs. New York 6, July 25, 2018 vs. Chicago Minutes: FGM: FGA:

3-FGM:

3-FGA: 6, July 21, 2018 vs. Minnesota FTM:

6 (2x), MR: July 21, 2018 vs. Minnesota FTA: 4 (3x), MR: August 1, 2018 at Las Vegas 5 (2x), MR: July 9, 2017 vs. New York Off Rebs: Def Rebs: 7, May 19, 2017 vs. San Antonio Rebounds: 6, August 7, 2018 vs. Washington 2 (7x), MR: August 7, 2018 vs. Washington Assists: Steals:

3, August 12, 2018 vs. Los Angeles 18, August 19, 2018 vs. New York Blocks: Points:





STEPHANIE TALBOT

FORWARD · #8 · HEIGHT - 6-2 · WEIGHT - 192

			F	IELD GOA	LS		3-POINT F	G	FR	EE THRO	WS		REBOUND	S						
YEAR	G-GS	MIN	FG	FGA	PCT	FG	FGA	PCT	FT	FTA	PCT	OFF	DEF	TOT	AST	STL	TO	BLK	PTS	PPG
17/PHX	34-24	609	51	123	.415	16	42	.381	30	46	.652	29	62	91	55	24	30	9	148	4.4
18/PHX	31-8	453	39	84	.464	17	44	.386	19	21	.905	25	35	60	41	14	27	10	114	3.7
TOTALS	65-32	1062	90	207	.435	33	86	.384	49	67	.731	54	97	151	96	38	57	19	262	4.0

			F	IELD GOAI	S		3-POINT F	G	FR	EE THRO)WS		REBOUND	S							
YEAR	G-GS	MIN	FG	FGA	PCT	FG	FGA	PCT	FT	FTA	PCT	OFF	DEF	TOT	AST	STL	TO	BLK	PTS	PPG	
17/PHX	4-0	23	3	4	.750	1	2	.500	1	1	1.000	1	1	2	1	0	2	0	8	2.0	
18/PHX	4-4	108	9	19	.474	4	12	.333	3	5	.600	9	12	21	11	4	9	0	25	6.3	
TOTALS	8-4	131	12	23	.522	5	14	.357	4	6	.667	10	13	23	12	4	11	0	33	4.1	



STEPHANIE TALBOT

FORWARD · #8 · HEIGHT - 6-2 · WEIGHT - 192

CAREER TRANSACTIONS

Selected 33rd overall (third round) by the Mercury in the 2014 WNBA Draft when she was 19 years old. Aquired via trade on May 22 with Phoenix in exchange for a second round pick in the 2020 WNBA Draft.

WNBA CAREER CAPSULE

2018: Appeared in all but three games for the Mercury in 2018...started in the final seven games of the season, and eight of the final nine. Averaged 3.7 points, 1.9 rebounds and 1.3 assists per game. Scored a career-high 18 points in the Mercury's final game of the 2018 regular season on August 19 against New York...matched her career high in three-pointers made (three) in the game. Scored in double figures three times on the season, two of which came in the final four games of the season. Shot 46.4-percent (39-of-54) from the field after shooting 41.5-percent in 2017. Ranked second on the team in three-point percentage at 38.6-percent (14-of-44) behind only Briann January. Ranked second on the team in free throw percentage at 90.5-percent (19-of-21) behind Diana Taurasi... Talbot and Taurasi were only two Mercury players who shot over 90-percent from the free throw line. Averaged 8.2 points, 3.8 rebounds and 2.9 assists in the final 10 games of the season, eight of which were starts. Suffered a broken nose in the final game of the season against New York on August 19. Started in all four playoff games she appeared in during 2018 WNBA Playoffs, averaging career bests in scoring (6.3 ppg), rebounds (5.3 rpg) and assists (2.8 apg)...missed final three games of playoffs with a concussion.

2017: One-of-five Mercury players to appear in all 34 games...earned the start in 24 games, including the first 21 games of the season. Became the 11th rookie in franchise history to record at least 20 starts in a season (had 24). Averaged 4.4 point, 2.7 rebounds and 1.6 assists per game. Finished second among all WNBA rookies in field goal percentage (41.5-percent)...Mercury teammate Emma Cannon finished first while other Mercury teammate Yvonne Turner finished third. Finished third among all rookies in steals per game (0.7), fourth in rebounding (2.7 rpg), fourth in minutes per game (17.9) and ninth in scoring (4.4 ppg). Scored a career-high 12 points twice (May 23 vs. New York and August 18 at Washington). Knocked down a season-high three three-pointers twice on the season, finishing three-of-four from long range on July 4 vs. Washington and going a perfect three-forthree from deep on August 18 at Washington. Scored 10+ points four times on the season. Grabbed a career-high seven rebounds at San Antonio on May 19, four of which were offensive boards. Appeared in four of the Mercury's five Playoff games, averaging 2.0 points and 0.5 rebounds per game.

INTERNATIONAL

Member of Australia's national team that won the silver medal at the 2018 Women's World Cup. Helped guide Australia to a perfect 5-0 record and the gold medal in the 2018 Commonwealth Games. Played for Mondeville in France during the 2017-18 WNBA offseason...averaged 11.7 points, 4.0 rebounds and 4.1 assists in 14 games. Member for the Australian National Team that competed in the 2016 Rio Olympics. Spent the 2016-17 season playing for AZS PWSZ Gorzow Wielkopolski in Poland...averaged 15.5 points, 6.9 rebounds 4.0 assists and 2.6 steals in 26 games...was the only player in the Polish league to rank in the top 10 in scoring, rebounding and assists. Named the 2013 Betty Watson Rookie of the Year in the WNBL. Began international and professional career in 2009 when she was a member of Australia's FIBA Oceanic Championships gold-medal team.



HEIGHT: 6-1 WEIGHT: 170 lbs

BIRTHDATE: December 10, 1989 in Shanghai, China

EXPERIENCE: Rookie

ACQUIRED: Signed as a free agent on April 24, 2019





SHAO TING

FORWARD • #7 • HEIGHT - 6-1 • WEIGHT - 170

CAREER TRANSACTIONS

Signed as a free agent on Apr. 24.

INTERNATIONAL

Averaged a team-best 11.7 ppg (on 55.0% shooting), 3.4 rpg and 3.1 apg in six contests, leading China to a 6th-place finish at the 2018 FIBA Women's World Cup in Spain... Dealt a game-high six assists in the Sept. 29 win over Canada and cored a game-high 16 points vs. France on Sept. 30... Averaged 8.8 ppg (52.3%), 2.5 rpg and 4.3 apg in six games as China garnered a bronze medal at the 2017 FIBA Asia Cup in India... Made her Olympic debut at the 2016 Games in Rio de Janeiro, netting 9.6 ppg (38.6%) and 2.6 rpg in five contests... Had 17 points vs. Sénégal on Aug. 8 and added a team-best 14 points vs. Spain on Aug. 10... Helped China reach the Games by tallying a team-best 13.7 ppg (on 53.6% shooting) and 2.7 rpg over three starts in the Olympic Qualifying Tournament, held in France... Led host China to a silver medal at the 2015 FIBA Asia Championship, contributing 11.6 ppg (50.0%) and 4.0 rpg in seven outings... Was China's leading scorer at the 2014 FIBA World Championship in Turkey, netting 12.3 ppg and 3.1 rpg in 20.7 mpg while shooting 55.7% over seven games.

OVERSEAS

China: 2017-18: Averaged 13.1 ppg, 4.9 rpg and 2.6 apg in 36 outings as Beijing won its third straight WCBA title, shooting 50.0% from the floor and 66.7% from the line... Boosted her scoring to 16.0 ppg with 5.0 rpg in the three-game Finals sweep of Shanxi... 2016-17: Helped Beijing capture its second consecutive WCBA championship, tallying 12.8 ppg, 3.4 rpg and 2.7 apg while logging 24.7 mpg in 41 games... Shot 55.2% from the floor and 65.0% from the line... 2015-16: Named Finals MVP as Beijing won the WCBA title in 2015-16; she averaged 13.6 ppg, 3.1 rpg and 2.7 apg in 37 contests, hitting 47.4% from the field, 29.5% (28-for-95) from beyond the arc and 62.6% from the line... 2014-15: Averaged 13.6 ppg (on 49.6% shooting) and 4.0 rpg in 36 games for Beijing... 2013-14: Saw action in 32 games for Beijing in her WCBA debut, averaging 14.6 ppg (on 57.2% shooting) and 3.3 rpg.

ADDITIONAL RIGHTS



GUARD HEIGHT · 5'9 **FRANCE**

CAREER TRANSACTIONS

Selected by Minnesota in the second round (24th overall) of the 2017 WNBA Draft.

NOTABLE

- •Silver medal at the U18 2015 European Championship
- •French Champion LFB 2015, LFB 2016
- •gold medal French Cup 2016 13

INTERNATIONAL

Averaged 12.4 points, 4.7 rebounds and 3.0 assists per game with her club team USO Modeville in France this past season. The team most recently completed their season after falling in the guarter-finals of the LFB (Lique Féminine de Basketball) playoffs as she finished with 11 points, four rebounds and four assists on Apr. 4. The Beaumont, France native was part of the 2015-16 LFB league championship team that was coached by new Lynx assistant coach James Wade.



GUARD HEIGHT · 5'9 **AUSTRALIA**

CAREER TRANSACTIONS

Selected by Minnesota in the third round (36th overall) of the 2017 WNBA Draft.

NOTABLE

- •Only Australian drafted in the 2017 draft, and the first from the country since Carley Mijovic (30th overall pick, Washington Mystics) and Stephanie Talbot (33rd overall pick, Phoenix Mercury) were selected in 2014.
- WNBL champion (2017)

INTERNATIONAL

Currently plays for the Sydney Uni Flames in the Women's National Basketball League. She won the WNBL championship this spring with the Flames and earned bronze medals at both the 2013 and 2015 FIBA U19 World Championships. She was limited to just 15 games in the 2016-17 campaign due to an injury early in the season but returned to average 8.2 points and 3.8 assists in the those games.



FRONT OFFICE

Basketball Communications Manager.



FRONT OFFICE

OWNERSHIP			Sara Perez
	O. T. I		Paul Swansor
			Alan Hortor
	Ethan Casson		
	Pete Stene Mike Grahl	Lynx Radio Play-By-Play Broadcaster	Sloane Martir
	Ted Johnson	BOX OFFICE	
	Sianneh Mulbah		
	Suzanne Spellacy		Eric Caulfield
donoral oddisor	Ouzumo oponaoy		Tony Nguyer
		Assistant Box Office Manager	Tyler Swansor
BASKETBALL OPERATIONS		Ticketing Specialists	Louis Baheriy, Zac Roland
	Cheryl Reeve	BUSINESS INTELLIGENCE	
Assistant General Manager			
Assistant Coaches	Shelley Patterson, Walt Hopkins, Plenette Pierson	Vice President of Business Intelligence	Laura Meye
		Database and CRM Manager	Amanda Scot
	Kate Taber	Data Architect-Administrator	
video Coordinator			
LYNX SALES AND SERVICE			Sam Hubble
LINA SALES AND SERVICE			Ferheen Khan, Carter Burkhar
Vice President of Lyny Rusiness Operations		Data and ODM Considiat	I GITIGGIT KITALI, GALGI DURKITAL
	Erin Henning		Abdullah Arshac
	Tige Hutcheson	Business Research Strategist	Akash Chaudhry
	Ashlev Ellis-Milan, Ailee Norton, Corev Scaturro		
		CORPORATE PARTNERSHIPS	
	Amanda Zanghi		
		Vice President of Corporate Partnerships	Mike Welch
ACCOUNTING /FINANCE			Michael Resnick
ACCOUNTING/FINANCE			
Director of Einance	Ben Jahnke		Libby Kruse, Karl Inoferio, Nate Racela
		Partnership Activation Manager	Dobby Armetrona Ally Corr Joonna Ctona Dovid Monlay
		Partiership Activation Manager	Robby Armstrong, Ally Carr, Joanna Stang, David Manley
	Erich Heber	Partnership Activation Executive	Shannon Buckner, Katie Hazelbach
	Tom Schalk		
	Michael Schroeder	CREATIVE SERVICES	
Accounting Manager	Marci Schwen	Director of Creative Carvines	Henry Moore
A DIAMINICAD ATION			
ADMINISTRATION			Jared Hughes
Proceedings of the Control of the Co	0 51-1	Granhic Designers	Lauren Kuznia, Kim Gleffe
	Susan Eitel		Benny Nguyer
Executive Assistant	Laura Janquart		
BASKETBALL ACADEMY		DIGITAL CONTENT	
Vice President of Basketball Development	John Thomas	DIGINE CONTENT	
		Executive Producer of Digital Content	Erik Nelsor
			Shahbaz Khai
			Kyle Ratkı
wanaya u daskanan maduaniy	Diedilid Salley		
BASKETBALL COMMUNICATIONS			Joe Kronenberg
DASKETBALL COMMUNICATIONS			
Was Basside of Green and Stalling	2 12 "		
	Brad Ruiter		
	Bri Bauer		
		Social Media Coordinator	Taylor Nardinge
Basketball Communications and Publications Manage	er Dan Bell		

......Aaron Freeman



FRONT OFFICE

Manager of Digital Innovation Email Marketing Specialist Jena Mage Web Developer James Brun FACILITIES AND DEVELOPMENT Facilities Manager Facilities Coordinator Graphics Production Manager Graphics Production Manager John Schisss Senior Project Manager Otice Manager Vicky Reynold FAN EXPERIENCE Vice President of Fan Experience Senior Manager of Fan Experience Fan Experience Coordinator Fan Experience Coordinator Fan Experience Manager Fan Experience Fan E	DICITAL INNOVATION	
Web Developer	Manager of Digital Innovation	Sam Flood
Facilities Manager David Harpe Facilities Coordinator Elmer Tenecora-Jar Graphics Production Manager John Schiss Senior Project Manager Carolyn Warde Office Manager Vicky Reynold Office Manager Vicky Reynold FAN EXPERIENCE Vice President of Fan Experience Jeff Munnek Senior Manager of Fan Experience Greg Vanderwi Fan Experience Coordinator Katie Spoone GROUP EVENTS Director of Group Events Account Executive Alan Branch, Jacqueline Blackwoo Group Events Manager Jared Hensc Group Events Account Executive Alan Branch, Jacqueline Blackwoo Group Events Account Executive Kelley Wollak, Jeremy Kof HUMAN RESOURCES HUMAN RESOURCES Human Resources Generalist Kayla Bellow Human Resources Coordinator Alyssa Rile Receptionist Leah Hazle INFORMATION TECHNOLOGY Vice President of Technology Justin Butte Information Technology Department of Technology Aric Carpente Help Desk Support Specialist Martesa Patton, Tim Taylk Information Technology Specialist Martesa Patton, Tim Taylk Jones Production Coordinator Sheridan Wes Martesa Patton, Tim Taylk Jones Production Coordinator Sheridan Wes Martesan Martesan Martesan Martesan Patton, Tim Taylk Jones Production Coordinator Sheridan Wes Martesan Martesa		
Facilities Coordinator	FACILITIES AND DEVELOPMENT	
Graphics Production Manager		
Senior Project Manager Carolyn Warde Office Manager Vicky Reynold FAN EXPERIENCE Vice President of Fan Experience Jeff Munnek Senior Manager of Fan Experience Greg Vanderwi Fan Experience Coordinator Katie Spoone GROUP EVENTS Director of Group Events Kate Johnso Group Events Manager Jared Henso Group Events Manager Emma Hasse Group Events Account Executive Alan Branch, Jacqueline Blackwoo Group Events Account Executive Kelley Wollak, Jeremy Kof HUMAN RESOURCES Human Resources Generalist Kayla Bellow Human Resources Coordinator Alyssa Rile Receptionist Leath Hazle INFORMATION TECHNOLOGY Vice President of Technology Jack Bullet Bullet Help Desk Support Specialist Martesa Patton, Tim Taylo Help Desk Support Specialist Martesa Patton, Tim Taylo Information Technology Specialist Martesa Patton, Tim Taylo Information Technology Specialist Alex Frase Broadcast Systems Content Coordinator Timothy Jones LIVE PROGRAMMING & ENTERTAINMENT Executive Producer Chadwick Folkesta Director of Live Programming Chris Vandershow Mascot Entertainment Manager Jave Marsoul Alyse Danikows! Also Ballows Jack Billo Alack Bi		
Office Manager Vicky Reynold FAN EXPERIENCE Vice President of Fan Experience		
Vice President of Fan Experience		
Senior Manager of Fan Éxperience Greg Vanderwi Fan Experience Coordinator Katie Spoone GROUP EVENTS Director of Group Events Kate Johnso Group Experience Manager Jared Hense Group Events Manager Emma Hasse Group Events Manager Emma Hasse Group Events Account Executive Alan Branch, Jacqueline Blackwoo Group Events Account Executive Kelley Wollak, Jeremy Kof HUMAN RESOURCES Human Resources Generalist Kayla Bellow Human Resources Coordinator Alyssa Rile Receptionist Leah Hazle INFORMATION TECHNOLOGY Vice President of Technology Justin Butle Director of Technology Dan LaCoursier Manager of Technology Aric Carpente Help Desk Support Specialist Derek Scheer Help Desk Support Specialist Martesa Patton, Tim Taylc Information Technology Specialist Alex Frase Broadcast Systems Content Coordinator Timothy Jones LIVE PROGRAMMING & ENTERTAINMENT Executive Producer Chadwick Folkesta Dave Warnes Dave	FAN EXPERIENCE	
Fan Experience Coordinator Katie Spoone GROUP EVENTS Director of Group Events Kate Johnso Group Experience Manager Jared Hensc Group Events Manager Emma Hasse Group Events Account Executive Alan Branch, Jacqueline Blackwoo Group Events Account Executive Kelley Wollak, Jeremy Kof HUMAN RESOURCES Human Resources Generalist Kayla Bellow Human Resources Coordinator Alyssa Rile Receptionist Leah Hazle INFORMATION TECHNOLOGY Vice President of Technology Justin Butle Director of Technology Aric Carpente Help Desk Support Specialist Derek Schere Help Desk Support Specialist Martesa Patton, Tim Taylc Information Technology Specialist Martesa Patton, Tim Taylc Information Technology Specialist Martesa Patton, Tim Taylc Information Technology Specialist Martesa Patton, Tim Taylc Director of Live Programming Timothy Jones LIVE PROGRAMMING & ENTERTAINMENT Executive Producer Chadwick Folkesta Director of Live Programming Chris Vanderbee Production Coordinator Sheridan Wes Mascot Entertainment Manager Dave Warne Jynx Mascot Jack Billo Alex Faise Alex Billo Alex Faise Sheridan Wes Mascot Entertainment Manager Dave Warne Jack Billo Alex Billo Ale		
Director of Group Events Kate Johnso Group Experience Manager Jared Hense Group Events Manager Emma Hasse Group Events Account Executive Alan Branch, Jacqueline Blackwoo Group Events Account Executive Alan Branch, Jacqueline Blackwoo Group Events Account Executive Kelley Wollak, Jeremy Kof HUMAN RESOURCES Human Resources Generalist Kayla Bellow Human Resources Coordinator Alyssa Rile Receptionist Leah Hazle INFORMATION TECHNOLOGY Vice President of Technology Justin Butle Director of Technology Dan LaCoursier Manager of Technology Aric Carpente Help Desk Support Specialist II Derek Schere Help Desk Systems Content Coordinator Timothy Jones LIVE PROGRAMMING & ENTERTAINMENT Executive Producer Chadwick Folkesta Director of Live Programming Chris Vanderbee Production Coordinator Sheridan Wes Mascot Entertainment Manager Jack Billio Alimation and Video Feature Producer Josh Harm Producer Josh		
Director of Group Events	Fan Experience Coordinator	Katie Spooner
Group Experience Manager Emma Hasse Group Events Manager Emma Hasse Group Events Account Executive Alan Branch, Jacqueline Blackwoo Group Events Account Executive Kelley Wollak, Jeremy Kof HUMAN RESOURCES Human Resources Generalist Kayla Bellow Human Resources Coordinator Alyssa Rile Receptionist Leah Hazle INFORMATION TECHNOLOGY Vice President of Technology Justin Butle Director of Technology Dan LaCoursier Manager of Technology Aric Carpente Help Desk Support Specialist II Derek Schere Help Desk Support Specialist II Derek Schere Help Desk Support Specialist II Alex Frase Broadcast Systems Content Coordinator Timothy Jones LIVE PROGRAMMING & ENTERTAINMENT Executive Producer Chadwick Folkesta Director of Live Programming Chris Vanderbee Production Coordinator Sheridan Wes Mascot Entertainment Manager Dave Warne Lynx Mascot Jack Billio Animation and Video Feature Producer Josh Harm Producer – Video Features Alyse Danikowsl	GROUP EVENTS	
Group Events Manager		
Group Events Account Executive		
Group Events Account Executive		
Human Resources Generalist Kayla Bellow Human Resources Coordinator Alyssa Rile Receptionist Leah Hazle Receptionist Leah Hazle INFORMATION TECHNOLOGY Vice President of Technology Justin Butle Director of Technology Dan LaCoursier Manager of Technology Aric Carpente Help Desk Support Specialist II Derek Schere Help Desk Support Specialist II Derek Schere Help Desk Support Specialist Alex Frase Broadcast Systems Content Coordinator Timothy Jones LIVE PROGRAMMING & ENTERTAINMENT Executive Producer Chadwick Folkesta Director of Live Programming Chris Vanderbee Production Coordinator Sheridan Wes Mascot Entertainment Manager Dave Warne Lynx Mascot Intertainment Manager Jose Halm Producer Josh Harm Producer Video Features Alyse Danikowsl		
Human Resources Coordinator Alyssa Rile Receptionist Leah Hazle INFORMATION TECHNOLOGY Vice President of Technology Justin Butle Director of Technology Dan LaCoursier Manager of Technology Aric Carpents Help Desk Support Specialist II Derek Schere Help Desk Support Specialist II Martesa Patton, Tim Taylo Information Technology Specialist Martesa Patton, Tim Taylo Information Technology Specialist Alex Frase Broadcast Systems Content Coordinator Timothy Jones LIVE PROGRAMMING & ENTERTAINMENT Executive Producer Charlows Chris Vanderbee Production Coordinator Sheridan Wes Mascot Entertainment Manager Dave Warne Lynx Mascot Union Fraducer Josh Harm Producer Josh Harm Producer Video Feature Producer Josh Harm Producer Video Features Alyse Danikowsl	HUMAN RESOURCES	
Human Resources Coordinator Alyssa Rile Receptionist Leah Hazle INFORMATION TECHNOLOGY Vice President of Technology Justin Butle Director of Technology Dan LaCoursier Manager of Technology Aric Carpents Help Desk Support Specialist II Derek Schere Help Desk Support Specialist II Martesa Patton, Tim Taylo Information Technology Specialist Martesa Patton, Tim Taylo Information Technology Specialist Alex Frase Broadcast Systems Content Coordinator Timothy Jones LIVE PROGRAMMING & ENTERTAINMENT Executive Producer Charlows Chris Vanderbee Production Coordinator Sheridan Wes Mascot Entertainment Manager Dave Warne Lynx Mascot Union Fraducer Josh Harm Producer Josh Harm Producer Video Feature Producer Josh Harm Producer Video Features Alyse Danikowsl	Human Resources Generalist	Kayla Bellows
Vice President of Technology	Human Resources Coordinator	Alyssa Riles
Vice President of Technology Justin Butle Director of Technology Dan LaCoursier Manager of Technology Aric Carpente Help Desk Support Specialist II Derek Schere Help Desk Support Specialist II Martesa Patton, Tim Taylo Information Technology Specialist Alex Frase Broadcast Systems Content Coordinator Timothy Jones LIVE PROGRAMMING & ENTERTAINMENT Executive Producer Chadwick Folkesta Director of Live Programming Chris Vanderbee Production Coordinator Sheridan Wes Mascot Entertainment Manager Dave Warne Lynx Mascot Intertainment Monager Josh Harm Producer Josh Harm Producer Video Feature Producer Alyse Danikowsl	Receptionist	Leah Hazlett
Director of Technology	INFORMATION TECHNOLOGY	
Manager of Technology		
Help Desk Support Specialist II		
Help Desk Support Specialist Martesa Patton, Tim Taylo Information Technology Specialist Alex Frase Broadcast Systems Content Coordinator Timothy Jones LIVE PROGRAMMING & ENTERTAINMENT Executive Producer Chadwick Folkesta Director of Live Programming Chris Vanderbee Production Coordinator Sheridan Wes Mascot Entertainment Manager Dave Warne Lynx Mascot Animation and Video Feature Producer Josh Harm Producer Video Features Alyse Danikowsl		
Broadcast Systems Content Coordinator Timothy Jones LIVE PROGRAMMING & ENTERTAINMENT Executive Producer Chadwick Folkesta Director of Live Programming Chris Vanderbee Production Coordinator Sheridan Wes Mascot Entertainment Manager Dave Warne Lynx Mascot — Jack Billio Animation and Video Feature Producer Josh Harm Producer — Video Features Alyse Danikowsl		
Executive Producer Chadwick Folkesta Director of Live Programming Chris Vanderbee Production Coordinator Sheridan Wes Mascot Entertainment Manager Dave Warne Lynx Mascot Mascot Sheridan Wes Animation and Video Feature Producer Josh Harm Producer – Video Features Alyse Danikowsl		
Executive Producer Chadwick Folkesta Director of Live Programming Chris Vanderbee Production Coordinator Sheridan Wes Mascot Entertainment Manager Dave Warne Lynx Mascot Jack Billio Animation and Video Feature Producer Josh Harm Producer – Video Features Alyse Danikowsl	Broadcast Systems Content Coordinator	Timothy Jones I
Director of Live Programming Chris Vanderbee Production Coordinator Sheridan Wes Mascot Entertainment Manager Dave Warne Lynx Mascot Jack Billio Animation and Video Feature Producer Josh Harm Producer Video Features Alyse Danikowsl	LIVE PROGRAMMING & ENTERTAINMENT	
Production Coordinator Sheridan Wes Mascot Entertainment Manager Dave Warne Lynx Mascot Jack Billio Animation and Video Feature Producer Josh Harm Producer – Video Features Alyse Danikowsl		
Mascot Entertainment Manager Dave Warne Lynx Mascot Jack Billio Animation and Video Feature Producer Josh Harm Producer – Video Features Alyse Danikowsl		
Lynx Mascot		
Ánimation and Video Feature Producer		
	Animation and Video Feature Producer	Josh Harms
	Producer – Video Features	

MADIVETING	
MARKETING	
Creative Projects Manager	
Marketing Manager	
3 111 3	Addle Dlack
MEMBERSHIP SALES	
Vice President of Ticket Sales and Service	Jake Vernon
Director of Membership Sales	
Manager of Inside Sales	
Membership Sales Manager Membership Sales Senior Account Executive	
Membership Sales Account Executive	David Bergren, Joseph DeBella
Membership Sales Account Executive	
Membership Sales Account Executive	
Sales and Service Coordinator	
MEMBERSHIP SERVICE	
	Ashley Heinlein
Director of Membership Services	
Director of Membership Services Membership Account Manager Membership Services Senior Account Executive	Annie Eversman, Chris Palaia Jim Heinmiller, Dan Chapman, Grace Connor
Director of Membership Services Membership Account Manager	Annie Eversman, Chris Palaia Jim Heinmiller, Dan Chapman, Grace Connor
Director of Membership Services Membership Account Manager Membership Services Senior Account Executive	Annie Eversman, Chris Palaia Jim Heinmiller, Dan Chapman, Grace Connor
Director of Membership Services	Annie Eversman, Chris Palaia Jim Heinmiller, Dan Chapman, Grace Connor Matt Dullea, Emily Pelant, Megan Skelly, Alee Xiong
Director of Membership Services	Annie Eversman, Chris Palaia Jim Heinmiller, Dan Chapman, Grace Connor Matt Dullea, Emily Pelant, Megan Skelly, Alee Xiong
Director of Membership Services Membership Account Manager Membership Services Senior Account Executive Membership Services Account Executive PREMIUM SALES Manager of Premium Seating Premium Sales Manager	Annie Eversman, Chris Palaia Jim Heinmiller, Dan Chapman, Grace Connor Matt Dullea, Emily Pelant, Megan Skelly, Alee Xiong
Director of Membership Services	Annie Eversman, Chris Palaia Jim Heinmiller, Dan Chapman, Grace Connor Matt Dullea, Emily Pelant, Megan Skelly, Alee Xiong
Director of Membership Services Membership Account Manager Membership Services Senior Account Executive Membership Services Account Executive PREMIUM SALES Manager of Premium Seating Premium Sales Manager SOCIAL RESPONSIBILITY Vice President of Social Responsibility	
Director of Membership Services Membership Account Manager Membership Services Senior Account Executive Membership Services Account Executive PREMIUM SALES Manager of Premium Seating Premium Sales Manager SOCIAL RESPONSIBILITY Vice President of Social Responsibility Manager of Social Responsibility	
Director of Membership Services Membership Account Manager Membership Services Senior Account Executive Membership Services Account Executive PREMIUM SALES Manager of Premium Seating Premium Sales Manager SOCIAL RESPONSIBILITY Vice President of Social Responsibility	



GLEN TAYLOR - OWNER



The Minnesota Lynx team is owned by Glen Taylor and has been since their inaugural season in 1999.

During the 2009 off-season, Taylor appointed longtime successful WNBA assistant coach Cheryl Reeve as the franchise's head coach.

On March 23, 1995, Glen Taylor closed the deal that made him majority owner of the Minnesota Timberwolves. He added the title of NBA owner to a list that already included international businessman, state senator, entrepreneur, philanthropist and executive of the year.

Glen Taylor is chairman of the multinational Taylor Corporation, based in Mankato, MN. He earned a Bachelor of Science degree from Minnesota State University, Mankato. During this period, he worked part time at Carlson Wedding Service, a print shop specializing in formal invitations. After graduation, he continued to work at the company, developing strategies to cut delivery time, improve service and expand offerings. Taylor purchased the company in 1975, assembled a passionate leadership team and dramatically expanded the firm's capabilities. growing it into one of the largest privately held companies in the United States. Today Taylor Corporation, based in North Mankato, includes more than 80 subsidiaries providing business and personal communications products, technologies and marketing services. Other enterprises owned by Glen are in securities, agricultural, and medical fields.

He continued his education at the Harvard Graduate School of Business. In 1997, Mankato State University awarded Taylor their first honorary doctorate. Taylor received the degree of Honorary Doctor of Laws for his distinguished professional career and volunteer service. In October 2001, Taylor was inducted into the Minnesota State University, Mankato Hall of Distinction.

Taylor's business savvy has been recognized by Corporate Report magazine, which honored him as its Executive of the Year (1987), and the Sales and Marketing Executives of Minneapolis/ St. Paul, who awarded him with their Sales Executive of the Year Award (1999), He was also inducted into the Minnesota Hall of Fame (2002) by Twin Cities Monthly Magazine.

Taylor was elected to the Minnesota Senate in 1980, where he served until 1990. He became assistant Senate minority leader in 1982. From 1984 to 1986, he served as Senate minority leader. While in the Senate. Taylor was instrumental in providing leadership in the areas of higher education, child care and economic development policies. He has served on the NBA Planning Committee and has been Chairman of the Audit Committee. In October of 2008, Taylor was named chairman of the NBA's Board of Governors.

Through personal involvement, Taylor has remained active in many community, civic and charitable causes. He has also has served on his church's board of deacons and board of trustees and on the Mankato State University Foundation board of directors.

Taylor and his family have provided financial assistance and participated in missions to Africa, Turkey, Egypt and Central America to support the Starkey Hearing Foundation and Common Hope. Nationally, Taylor has provided expert testimony on business and child care issues to the U.S. Senate and House of Representatives and served as a committee chair on the 1991 Commission on Reform and Efficiency (CORE).

Taylor and his wife, Becky, live in Mankato. Their children and grandchildren enjoy attending many of the Timberwolves and Lynx games.

LIMITED PARTNERS

JOHN BOLLERO A retired commodity trader. A native of Decatur, Illinois, now resides in Palm Beach, Florida and Lake Geneva, Wisconsin.

R. WYNN KEARNEY, JR. Kearney is a retired orthopedic surgeon who resides in Mankato, Minnesota, his hometown.

MEYER ORBACH Chairman and Owner of The Orbach Group and Orbach Affordable Housing Solutions, real estate companies in New York City.

TERI E. POPP President of Minnesota Military Family Tribute and retired attorney residing in Orono, Minnesota.

WILLIAM J. (BILL) POPP Owner/President of POPP Communications, Golden Valley, Minnesota. A native of Minneapolis, Popp resides in Orono, Minnesota.

JOYCE SEXTON President of Sexton Family Foundation, Sexton resides in Las Vegas, Nevada,

WILLIAM SEXTON Retired President/Owner of Old Northwest Company, Sexton resides in Las Vegas, NV.



ETHAN CASSON - CHIEF EXECUTIVE OFFICER



Ethan Casson is finishing his third season as the Chief Executive Officer for the Minnesota Timberwolves, the Minnesota Lynx and the Iowa Wolves, the Timberwolves' G-League team. Adding to his extensive scope of responsibilities, Casson also serves on the NBA Board of Governors as the Timberwolves and Lynx Alternate Governor. Prior to his current role, he served as the Chief Operating Officer for the San Francisco 49ers of the National Football League.

As the CEO, Casson oversees the business operations, working closely with the executive team on setting the organization's strategic vision. In his tenure with the team, Casson has implemented several initiatives as part of an aggressive rebuild of the organization. In the Fall of 2016, Casson led a brand overhaul that included the rollout of a new logo and court, the unveiling of team uniforms, and the launch of a new marketing campaign. In an effort to re-establish Target Center's resurgence in downtown Minneapolis. Casson oversaw the completion of the building's \$150 million renovation, the first major facelift in the venue's 27-year history. The success of the project resulted in a nomination for the Sports Business Journal's 2018 Facility of the Year and was chosen as Minnesota's Finance & Commerce Top Project of 2017.

In the interest of growing the franchise's popularity, Casson worked with the NBA to secure the Timberwolves as a participant in the 2017 NBA Global Games in China, playing against the defending NBA Champion Golden State Warriors, Additionally, the franchise purchased the NBA's G-League team from Des Moines, now the lowa Wolves, expanding the organization's footprint throughout the Upper Midwest. On a local level, Casson partnered with the WNBA in bringing the 2018 WNBA All-Star Game to the Twin Cities, where the Minnesota Luxus played

Since Casson's arrival, the Timberwolves have seen tremendous growth in all key business metrics including season tickets, attendance, television viewership, corporate partnerships, merchandise, and social engagement. The Lynx remain the model franchise in the WNBA, having been recently named WNBA Franchise of the Year for the second straight the season. Further, Casson led the efforts in securing an NBA 2K team, T-Wolves Gaming, joining 21 other NBA franchises with a 2K eSports team.

Casson spent six seasons with the San Francisco 49ers, initially as the team's Vice President of Corporate Sales. He was promoted to Chief Revenue Officer in 2014 and Chief Operating Officer in 2016. Casson led a team focused on generating corporate revenue associated with the 49ers' new stadium project. He spearheaded the organization's effort in securing a 20-year, \$220 million naming rights partnership with Levi Strauss & Co., one of the largest naming rights deals in NFL history, Additionally, the team sold more than a dozen founding partnership deals, resulting in over \$600 million in committed corporate revenue prior to the opening of Levi's Stadium.

Under Casson's direction, Levi's Stadium saw record-breaking growth in several areas of the 49ers business, inclusive of ticket and premium sales and corporate partnerships. In addition, Casson helped procure some of the most prominent events in sports and entertainment, including Super Bowl 50, WrestleMania 31, the NHL Outdoor Stadium Series, Pac-12 Championship Football, various music headliners and was awarded the host site for the 2019 College Football Playoff National Championship. The success of Levi's Stadium resulted in several industry awards including the Sports Business Journal's 2015 Facility of the Year and Venue of the Year at the 2015 Stadium Business Awards in Barcelona, Spain. Leveraging technology with sustainability, Levi's Stadium generated international acclaim for its green efforts, becoming the first NFL stadium to be twice LEED Gold certified and was named the 2016 Green Sports Alliance Environmental Innovators of the Year.

Casson worked for 11 years with the Timberwolves and Lynx. As Senior Vice President of Corporate Partnerships and Game Presentation, Casson established many long-term partnerships with key Twin Cities brands while working to enhance the overall in-arena fan experience. Before his tenure with the organization. Casson served in sponsorship development at ESPN.

Casson has garnered industry-wide recognition for his accomplishments throughout his career, including being named to Minnesota Magazine's 2018 Minnesota 500, profiling the top business professionals in the state, C-Level Magazine's CEO of the Month in February 2017, featured in Profile Magazine's 2017 Q1 Executive Leadership Edition and Twin Cities Business Journal's list of "100 People to Know" in 2016. He was honored as a member of Sports Business Journal's Forty Under 40 class of 2014 and Minneapolis/St. Paul Business Journal's Forty Under 40 class of 2008.

Casson earned a Bachelor of Science in sports management from Colby-Sawyer College in New London, New Hampshire. A standout college basketball player, he was inducted into the New England Basketball Hall of Fame in 2013 and the Colby-Sawyer College Athletic Hall of Fame in 2015. Casson served on the Board of Directors for the Make-A-Wish Foundation Greater Bay Area and was previously a board member for the Make-A-Wish Foundation Minnesota during his first stint with the franchise. He currently serves on the Board of Directors for the Timberwolves and Lynx Fastbreak Foundation, the Board of Directors for YMCA of the Greater Twin Cities, and the Advisory Board for Positive Coaching Alliance. He is a member of the Twin Cities chapter of Young Presidents Organization (YPO) and a member of the Twin Cities Dunkers. He is also actively involved in Big Brothers Big Sisters Twin Cities and the Greater Twin Cities United Way.

Casson and his wife, Lisa, reside in Minneapolis.

CHERYL REEVE - HEAD COACH AND GENERAL MANAGER



Cheryl Reeve enters her 10th season as Lynx head coach and second in the dual role as head coach and general manager. In 2017, she led the Lynx to a 27-7 record and their fourth WNBA championship in the last seven years. Since taking over as Lynx head coach, Reeve owns a career 213-93 record, the most coaching wins in franchise history. She was initially named head coach on Dec. 8, 2009, taking over for former head coach Jennifer Gillom. On Dec. 6, 2012, Reeve signed a multi-year contract extension with the club. Prior to the 2016 season, the Lynx signed Reeve to a multi-year contract extension. On December 28, 2017, Reeve signed a multi-year contract extension and was also named general manager.

Reeve is the sixth dual Head Coach and General Manager currently in the WNBA, joining James Wade (Chicago), Curt Miller (Connecticut), Pokey Chatman (Indiana), Bill Laimbeer (Las Vegas) and Mike Thibault (Washinoton).

Under Reeve's tutelage, the Lynx have compiled 213 wins over the last nine seasons, the most prolific nine-year run in WNBA history. Finishing the 2017 season 27-7, Minnesota has registered its sixth 25-win campaign in the last seven years, becoming the first WNBA franchise to win 27+ games in a season four separate times. Since taking over in 2010, Reeve's .696 winning percentage (213-93) ranks first in league history; she's one of just two coaches to win more than 60% of their games (Van Chancellor, .655).

In 2018, Reeve registered her 200th career victory June 19 vs. Dallas, joining Chancellor and Thibault as the only WNBA coaches to win 200 games with one franchise. She passed the late Anne Donovan to become the league's winningest female head coach and passed Donovan for sixth on the all-time coaching wins list.

Reeve guided the Lynx to the first championship in franchise history in 2011, being named the WNBA Coach of the Year after leading Minnesota to a league-best 27-7 regular season record. The Lynx made a 14-game improvement from 2010, marking the second-largest single-season win increase in WNBA history. Reeve went on to lead the Lynx to WNBA championships in 2013, 2015 and 2017.

On May 12, 2014, USA Basketball named Reeve as an assistant coach to the 2014 USA Basketball Women's World Championship Team. After assisting head coach Geno Auriemma to the gold medal and a 6-0 record at the 2014 FIBA World Championship, USA Basketball announced on Feb. 9, 2014, that Reeve would return as an assistant for the USA National Team through the 2016 Olympic Games. She recently joined Dawn Staley's staff as a 2018 USA National Team assistant coach when Team USA went a perfect 6-0 to capture gold at the 2018 FIBA World Championship. Additionally, Reeve's coaching résumé includes 26 years as both an assistant and a head coach at the collegiate and WNBA levels. In 2009, Reeve served as an assistant coach with the WNBA's Detroit Shock, and was promoted to the team's general manager position just three games into the season. Hired by three-time WNBA



champion head coach Bill Laimbeer, Reeve joined the Shock coaching staff in 2006 and helped the franchise reach the WNBA Finals in each of her first three years, winning WNBA titles in 2006 and 2008. During her four years with Detroit, the team held an 87-49 win/loss record and won at least 18 games each season, including 24 in 2007. Reeve also served as the Shock's director of player personnel in 2008.

Reeve got her start in the WNBA with the Charlotte Sting in 2001 when she joined Anne Donovan's staff as an assistant coach. After posting an 8-24 record in 2000, Charlotte turned things around in Reeve's first year, going 18-14 route to advancing to the WNBA Finals. Reeve spent the 2002 season again in Charlotte before joining Dan Hughes' coaching staff in Cleveland for the 2003 season. Reeve returned to the Sting in 2004 and 2005 before joining Detroit in 2006. In Reeve's nine years as an assistant, she compiled a .543 winning percentage (163-137 W/L), including seven postseason appearances and advancing to the WNBA Finals four times.

Before joining the WNBA coaching ranks, Reeve spent 12 years coaching collegiately, including a five-year stint as head coach at Indiana State from 1995-2000. Reeve guided the Sycamores to the program's first postseason berth in 20 years following the 1998-99 campaign.

Reeve also spent five years as an assistant coach at George Washington. During that time, the Colonials posted five 20-win seasons, captured three Atlantic 10 Conference Championships and appeared in four NCAA Tournaments. Reeve got her start in coaching at her alma matter, La Salle, as an assistant coach for two seasons.

As a player at La Salle, Reeve led the nationally-ranked Explorers to a 25-5 record in 1987-1988. She was named All-Metro Atlantic Conference and was an All-Big 5 selection as a senior. Reeve holds the school record for most games started (110) and ranks fourth on La Salle's career assist leader board (420).

Reeve excelled athletically and academically at La Salle, graduating with a degree in computer science/management information systems. A Rhodes Scholar nominee, Reeve received both a MAAC Scholar-Athlete Post Graduate Award and a NCAA Post-Graduate Scholarship in 1988. She went on to earn her master's degree in business administration from her alma mater while also serving two years as an assistant coach for the Explorers.

WNBA COACHING CAREER

h
h
h
h
h/Director of Player Personnel
h/General Manager
eneral Manager



SHELLEY PATTERSON ASSISTANT COACH

The 2019 season will be Patterson's 10th year as an Assistant Coach with the Minnesota Lvnx.

With the Lynx, Patterson provides support in opponent scout preparation and game planning as well as individual player development.

Prior to coming to the Lynx, Patterson, a 22-year coaching veteran in both the professional and collegiate ranks, spent the previous three years on the coaching staff in Seattle, one under Anne Donovan in 2007 and the other two seasons on Brian Agler's staff. Prior to that, Patterson spent parts of eight years work-ing in different capacities with five WNBA organizations.

Patterson began her career in Houston where she served as Director of Basketball Operations and won a WNBA Championship with the Comets during the 1999 WNBA season. She then spent four years (2000-2003) working as an assistant coach with the Indiana Fever before joining the coaching staff of the Phoenix Mercury in 2004.

In addition to her work in the WNBA. Patterson served as head coach for the National Women's Basket-ball League's Chicago Blaze in 2005 and worked as an assistant coach under Donovan with the Philadelphia Rage of the ABL during the 1998-99 season.

Patterson began her coaching career in 1989 as a recruiting coordinator at Indiana State University and has held positions at Ohio University, the University of Arizona, Wake Forest and Dayton.



WALT HOPKINS ASSISTANT COACH

The 2019 season will be Walt Hopkins' third season as an assistant coach with the Minnesota Lynx, and this will be his first season at the front of the bench as a full-time assistant under head coach Chervl Reeve.

In addition to sharing in game planning responsibilities for upcoming opponents during the season, Hopkins, in the offseason scouts future WNBA talent at the college level, as well as developing and implementing plans for player skill development in the off-season. Hopkins uses a holistic approach in his coaching, combining his studies of psychology with his nuanced understanding of on-court skill work in an effort to maximize the Lynx players' basketball skills while also seeking to improve each player's mental resilience, focus, and response to failures and mistakes.

Hopkins started in the WNBA as the player development coach for the Tulsa Shock (2013), and he also served as an assistant women's basketball coach at Utah Valley University (2013-2014) before joining the Lynx prior to the start of their 2017 championship run. Hopkins earned his bachelor's degree from the University of Nevada, Reno, and also holds master's degrees from both Harvard and UC Berkeley. where his studies focused primarily on applying findings from Social, Developmental, and Educational Psychology to coaching settings.



PLENETTE PIERSON **ASSISTANT COACH**

The 2019 season will serve as Pierson's first year as an Assistant Coach with the Minnesota Lynx and first in WNBA.

The 15-year WNBA veteran returns to the Twin Cities where she won a championship in 2017, her last season playing in the league. after she spent the past college season as an assistant coach at Wayne State University. There, Pierson led post player development, prepared opponent scouting reports and evaluated and recruited prospective student-athletes.

With the Lynx, she will assist in the team's talent evaluation, scouting and assist in the team's player development. She is the 12th former WNBA player to currently be on a coaching staff in the league.

The Houston, Texas native played a total of 444 games with four different franchises (Minnesota, Phoenix, Detroit/Tulsa/Dallas, New York) and averaged 8.0 points on 44.4% shooting including 36.4% from deep, 4.2 rebounds and 1.4 assists per game. In her best season with the Detroit Shock, in 2007, Pierson averaged 11.6 points, 5.8 rebounds and 1.7 assists per game off the bench and was named WNBA Sixth Woman of the Year.

Pierson's playing career includes four trips to the WNBA Finals among her nine postseason appearances. She additionally won WNBA Championships in 2006 and 2008 with the Shock, where she played under then-assistant and current Lynx head coach Cheryl Reeve.



CLARE DUWELIUS ASSISTANT GENERAL MANAGER

The 2019 season will be Clare Duwelius' sixth season with the Minnesota Lynx, second as Assistant General Manager after serving the previous four seasons as the Basketball Operations Manager.

Duwelius is responsible for assisting General Manager and Head Coach Cheryl Reeve in all day-to-day tasks of the basketball operations department, including organizing and executing of team travel arrangements, scheduling of team practices at home and on the road, facility setup for the Lynx and visiting teams and managing inmarket player logistics. Her duties also include serving as a liaison between the business department and basketball operations and carrying out WNBA initiatives. During the WNBA offseason, Duwelius assists Reeve and the Lynx coaching staff in the scouting of WNBA prospects and player development.

A native of Des Moines, Iowa, Duwelius graduated from Wayne State College where she participated on the women's basketball team and earned her degree in Sports Management. While playing at Wayne State, Duwelius collected numerous accolades including the league's Freshman of the Year and being named to the All-Conference First Team her senior year. Duwelius' senior year team was inducted to the Wayne State College Athletic Hall of Fame in the fall of 2018.

Upon graduating, Duwelius went on to Southwest Minnesota State University and obtained her Master's in Business Administration while serving as the Graduate Assistant for the SMSU women's basketball team. During that time, Duwelius assisted in all operations of the program including practice planning, facility preparation, equipment managing, and team travel.



WILL DUNN VIDEO COORDINATOR

The 2019 season will be Will Dunn's first with the Minnesota Lynx.

In his role with the team, Dunn will provide video edits on opposing teams and statistical and analytical data on Lynx and opposition play calls. Additionally, he will assist the coaching staff in creating scout game plans for each opponent.

Dunn joins head coach Cheryl Reeve's staff after spending the 2018-19 NBA G League season with the Fort Wavne (Ind.) Mad Ants, serving as the team's Basketball Operations Intern.

Prior to his time in Fort Wayne, Dunn spent one season as a basketball coach at Benilde-St. Margaret's High School in St. Louis Park, Minn., where he also played during his high school career. The Edina, Minn., native played collegiately at the University of St. Thomas in St. Paul, where he was a member of the 2016 NCAA Division III championship team.

MEDICAL STAFF



SHELDON BURNS VICE PRESIDENT OF TEAM MEDICAL SERVICES

Dr. Sheldon Burns returns for his 21st season as the only Medical Director the Minnesota Lynx have ever had, and his 11th as Vice President, Team Medical Services, A physician at Edina Family Physicians, Allina, Burns has been a Board Certified Specialist in Family Practice, Emergency Medicine and Sports Medicine.

His duties with the Lynx include serving as team physician, coordinating medical care and assisting in other club medical matters. Burns also serves as the Vice President of Team Medical Services for the Timberwolves. For his work with numerous NBA teams. Burns was named the National Basketball Trainers Association 2005 NBA Physician of the Year. Burns was most recently awarded the 2019 Jerry "Hawk" Rhea Award for Outstanding NFL Team Physician. He has served in various capacities in 7 Olympic Games. He has headed up the medical staff of the United States Team in World University Games and been a Deputy Medical Commissioner in three Olympic Games. He has enjoyed having the special opportunity with USA Basketball to serve as the team physician for many WNBA/NBA players/coaches in World/ Olympic tournaments. Additionally, he has served as tournament physician for the Minnesota State High School League.

Burns is active in teaching sports medicine at Allina, Institute For Athletic Medicine, Tria, Twin City Orthopedics, and the University of Minnesota. He has lectured in four continents. In 2014 he was recognized as the Minnesota Family Physician of the Year and marked the 100th consecutive year his grandfather, aunt, and he have been family physicians to Minnesotans.

A native of Grand Meadow, Minn., he spent summers in Nisswa, Minn., Burns received his undergraduate degree from Hamline University and earned his medical degree in 1974 from the University of Minnesota Medical School.

Sheldon and Sharon reside in Edina, and together they have four daughters, a son, nine grandchildren and one great grandchild. They enjoy traveling to see their grandchildren, greatgrandchild and friends around the world.



CHUCK BARTA HEAD ATHLETIC TRAINER

Chuck Barta returns for his 13th season as Head Athletic Trainer for the Minnesota Lynx, Barta brings almost three decades of experience as an athletic trainer to the Lynx staff, including 18 seasons with the Minnesota Vikings.

After earning his athletic training degree from the University of Wisconsin-LaCrosse in 1988, Barta joined the Minnesota Vikings as an assistant athletic trainer. Barta had spent the previous four seasons as a student athletic trainer during Vikings training camp. He also worked event coverage for the Institute for Athletic Medicine in Eden Prairie, Minn, He volunteered as the Minnesota Junior Olympics' athletic trainer and was interim athletic trainer for the University of Minnesota football team in the spring of 1989.

In 1996, Barta was honored as the Vikings were named the NFL Athletic Training Staff of the Year. In 2004 Barta was instrumental in developing the Safety Committee for the Vikings and worked to make the organization OSHA compliant. Barta was also a member of the NFL's cardiovascular health subcommittee. In 18 NFL seasons, including seven as the team's Head Athletic Trainer, Barta revolutionized the care and treatment of one of the NFL's most successful franchises.

Barta worked with the Vikings until January 2006 when a coaching change prompted a change in athletic training staffs. Since that time he worked with the USA Gymnastics medical team, as a Clinic Supervisor at the Fairview Sports & Orthopedic clinic in Blaine. Minn and consulted for HQ. Inc., makers of the Cortemp core body temperature monitoring system. In 2014, Barta was honored with the Fred Zamberletti Outstanding Athletic Trainer Award from the National Football Foundation and College Hall of Fame. Barta was a Project Manager at Fairview Health Services until February 2015. Since then he has assumed a new role with Mayo Clinic Sports Medicine Center where he is involved in rehabilitation and return to sport, as well as the Director of Team Health and Performance for Minnesota Lynx.

A native of Columbia Heights, Minn. Barta is a member of the National Athletic Trainers Association and Minnesota Athletic Trainers Association. He was vice president of the MATA from 1990-92 and served on the MATA Golf Tournament committee from 1993-02. He enjoys traveling, boating and fishing with his family as well as attending his children's athletic events. Chuck, and his wife, Chris, have two children, Brandon and Mackenzie. They reside in Maple Grove, MN.

MEDICAL STAFF



KATE TABER ASSISTANT ATHLETIC TRAINER

The 2019 season will be Kate Taber's fifth year as Assistant Athletic Trainer for the Minnesota Lynx, Taber attended the University of Iowa where she received her Bachelor of Science degree in Athletic Training in May 2008. While at the lowa she was a part of the Hawkeye Soccer Team. From there, Taber worked for 1 year as a Certified Athletic Trainer at AthletiCo Physical Therapy in Illinois before coming to Minnesota to attend graduate school.

While attending graduate school at the University of Minnesota, Taber worked with the Golden Gopher Baseball team that won the Big Ten Regular Season and Tournament Championship in 2010. Through her time with the Gopher Baseball team, Kate developed an interest in hip FAI treatment and rehabilitation.

Taber earned a Masters of Education in Sports Management in May 2011. After completing her master's degree she began working with the University of Minnesota Women's basketball team where she staved for 4 years. Taber worked hand in hand with the Strength & Conditioning staff, Sports Psychologists, Physicians and other health care providers to create a cohesive sports medicine/performance group that was paramount in maintaining high quality health care for the student-athletes. While at Minnesota, Taber was instrumental in developing and implementing emergency preparedness plans and emergency kits for the Minnesota Athletic Department.

A native of Wheaton, Illinois, Taber is a member of the National Athletic Trainers Association. the Minnesota Athletic Trainers Association and the Athletic Trainers in the Physician Practice Society (ATPPS). She is currently on the PR committee for ATPPS and has served on the PR and Government Affairs Committee of the MATA since 2013. She enjoys traveling and recreational sports activities with family and friends.

Kate, her husband Brett and son Holden currently reside in Eagan, MN.



NANCY CUMMINGS TEAM DOCTOR

Nancy Cummings is in her 27th year of practice in orthopedic surgery and was recruited from Maine to join Mayo Clinic Sports Medicine to specifically become the Head Orthopedic Surgeon for the Lynx. She has an active surgical sports medicine practice at Mayo Clinic Square for athletes of all levels.

Dr. Cummings' interest in sports medicine began in high school where she was a standout basketball player. She went on to work as a student athletic trainer while also playing basketball at Bates College, and later graduated from Columbia University's College of Physicians and Surgeons where she was the re-cipient of the prestigious New York Orthopaedic Hospital Award. Dr. Cummings then went on to do an Orthopedic Surgery residency at Harvard University and was the first female chief Resident in Ortho-pedic Surgery at the Brigham and Women's Hospital. Residency was followed by a Sports Medicine Fellowship at the University of Massachusetts. She has served as President of the Maine Medical Asso-ciation, the head team physician for the University of Maine Farmington, Carrabassett Valley Academy and the Lowell Spinners, a minor-league affiliate of the Boston Red Sox. She has also served as Direc-tor of the Carrabassett Valley Medical Clinic at Sugarloaf USA, the largest ski area in New England, Additionally, she is an examiner for the American Board of Orthopaedic Surgery.

Dr. Cummings was raised in Wethersfield, Connecticut, She and her husband, Michael, have two children, Zachary and Sarah. She enjoys the great outdoors, fly fishing and continues to play basketball.



EXECUTIVE STAFF



MIKE GRAHL
CHIEF MARKETING OFFICER

Mike Grahl is entering his first season as Chief Marketing Officer for the Minnesota Timberwolves and Lynx. Prior to his current role, he was with the Milwaukee Bucks for 20 years, most recently as Chief Digital Officer where he oversaw all digital marketing efforts including web, mobile, social media, email and database platforms, both for the team and the new arena.

As Chief Marketing Officer, Grahl is responsible for overseeing all aspects of marketing, including branding, advertising, live programming and entertainment, creative services, events, merchandising, websites, email, mobile, digital content and video production. He will bring his expertise in digital to the team's recently expanded content department and look to build on the success of the "All Eyes North" branding campaign. Grahl began his career with the Bucks as an intern in the sales and marketing department. He led the team's digital marketing efforts for 18 years and grew the team's digital presence with a focus on content creation, fan engagement, brand building, creative partnerships and revenue generation. His team also enhanced the fan experience and grew team revenue through creative and innovate uses of cross-platform marketing automation.

Under his direction, the Bucks earned peer-voted NBA Digital Innovation Awards for three consecutive years and consistently ranked in the top five in the NBA for social media and app engagement metrics. Grahl graduated with a Bachelor of Business Administration in Marketing from University of Wisconsin-Whitewater. He was an active participant in the Milwaukee Bucks community programming and looks forward to being involved in the Timberwolves and Lynx FastBreak Foundation, as well as getting involved with other organizations in the Twin Cities community. Grahl and his wife, Aimee, have three children.



TED JOHNSON CHIEF STRATEGY OFFICER

Ted Johnson is entering his third season as Chief Strategy Officer with the Minnesota Timberwolves and Lynx and his 15th season with the organization. Johnson previously served as Chief Marketing Officer and as Vice President of Communications.

In his current role, Johnson is responsible for aligning company strategies and leads long-term growth initiatives. In addition, he oversees the communications, community engagement and technology functions, including the FastBreak Foundation, broadcast partnerships, the team's facilities and public affairs efforts. Johnson also oversees the team's new G-League franchise in Des Moines, lowa. In his role he spearheaded the development of The Courts at Mayo Clinic Square, the highly acclaimed training center and headquarters that opened in June of 2015. Johnson also led the team's efforts on the \$140 million Target Center renovation project that was completed prior to the 2017-18 season. Most recently, he led the team's rebranding efforts and the bid to secure the 2018 WNBA All-Star Game at Target Center. Johnson's work has been widely recognized in the industry including two regional Emmy awards, a PRSA Silver Anvil, numerous other industry awards and was listed by Social Media Marketing Magazine as one of the Top 100 CMO's (#50) on Twitter and by CEO World Magazine as one of the most influential CMO's on Twitter.

Prior to his joining the Timberwolves, Johnson spent more than a decade managing dynamic, multifaceted campaigns for clients, policy issues and political candidates. As a director with public relations agency Weber Shandwick, Johnson co-directed the Minnesota Department of Health's national award-winning teen anti-tobacco campaign. In politics, he spent eight years serving State Senator Sam Solon, Congressman James Oberstar, Clinton/Gore campaigns of 1992 and 1996, the Minnesota Attorney General and finally as deputy campaign manager for Hubert H. Humphrey Ill's 1998 gubernatorial campaign. Johnson also spent time between 1994 and 1996 on the White House advance staff organizing official visits for President Bill Clinton and First Lady Hillary Clinton.

Johnson is an honors graduate from the University of Minnesota-Duluth with degrees in political science and history. He is active in the Twin Cities community serving as the Board Chair for the Minneapolis Chamber of Commerce, and on the boards of the Warehouse Business District, Sports Minneapolis and 2020 Partners. He is also active in Twin Cities Dunkers, Norway House, Serving Our Troops and has previously served on the boards of Ronald McDonald House Charities and Athletes Committed to Educating Students (ACES.) A Coon Rapids native, Johnson currently resides in Vadnais Heiohts with his wife. Lisa. son. Thor. and daughter. Greta.



SIANNEH MULBAH CHIEF PEOPLE OFFICER

Sianneh Mulbah is entering her seventh season with the Timberwolves and Lynx, her third as Vice President of Human Resources. As Vice President of Human Resources, Mulbah oversees all aspects of the organization's human resources including recruitment, staffing, diversity and inclusion, organizational development, benefits administration, compensation, employee engagement, and training and development. She has also played a key role in the Minnesota Timberwolves and Lynx Women in Sports Leadership Council, which focuses on the professional growth and development of women in the workplace.

Mulbah is a graduate of Bemidji State University, receiving her Bachelor's Degree in Psychology. She also received her MBA and MA in Organizational Management-HR from Concordia University-St. Paul. Prior to joining the Timberwolves and Lynx in 2011, Mulbah was the Director of Human Resources with Opportunity Partners, a non-profit located in Minnetonka, MN. In the HR Director role, Mulbah oversaw the day-to-day human resources efforts, supporting nearly 600 employees. Mulbah's diverse background also includes progressive human resources experience in the telecommunications industry and tribal government. She was originally hired by the Timberwolves and Lynx in October 2011 as Director of Human Resources before a promotion to Vice President of Human Resources in November 2016. Mulbah is a currently on the board of directors of Clutch, a non-profit focused on providing support and guidance to non-traditional families. She is also a past member of the Minneapolis Downtown Council.

Sianneh and her family currently reside in Burnsville, MN.



EXECUTIVE STAFF



PETE STENE
CHIEF FINANCIAL OFFICER

Pete Stene is entering his 16th season with the Timberwolves & Lynx and first as Chief Financial Officer, having previously served as Vice President of Finance and Director of Finance. In his current role, Stene is responsible for overseeing finances for both teams. He leads all efforts for accounting, risk management, financial reporting, budgeting, insurance, cash management and investing. He also works alongside basketball operations in managing the salary cap.

Prior to joining the Timberwolves, Stene spent seven years working for Target Center's various management companies (Midwest Entertainment Group, Clear Channel Entertainment, sfx Entertainment and Ogden entertainment) as its Director of Finance. Prior to that, he spent time in private industry as a controller for a Minneapolis-based law firm.

Stene is an honors graduate from the University of Minnesota-Duluth with a degree in business administration and earned his MBA in finance from the University of St. Thomas. A native of Lindstrom, Minnesota, he resides in Minneapolis with his wife, Becki.



RYAN TANKE CHIEF REVENUE OFFICER

Ryan Tanke is entering his seventh season as Chief Revenue Officer for the Minnesota Timberwolves and Lynx and his 21st season with the organization. Prior to his current role, he served as the Senior Vice President of Ticket Sales and Premium Seating. In addition to his time with the Timberwolves and Lynx, Tanke also spent two seasons with the San Diego Chargers as their Director of Ticket and Suite Sales.

As the Chief Revenue Officer, Tanke is responsible for the organization's sales and service areas, inclusive of Timberwolves and Lynx ticket sales, corporate partnerships, premium seating, business intelligence and fan experience. Under Tanke's direction, 2017-18 was one of the franchise's most successful sales campaigns, finishing among the league leaders in attendance growth, including the most home sellouts (18) since the 1991-92 season. Tanke spearheaded the recent surge in corporate partnerships, including the efforts to secure six Founding Partnerships for the team as well as the industry recognized jersey patch partnerships with Fitbit for the Timberwolves, and Sharecare for the Lynx. The Target Center renovation has provided his leadership team new and expanded premium spaces, inclusive of the recently announced transformation of Club T.I. on Treasure Island Resort & Casino Premium Level, TCL 612 Lounge, the Lexus Courtside Club and the Grant Thornton Chairman's Club. Tanke has overseen the launch of these premium spaces and has played a key role in the renovation project.

In addition to his revenue-generating focus, Tanke has played an integral role in resetting the Timberwolves FastBreak Foundation and Lynx FastBreak Foundation's missions and community programs. He's led the emphasis on technology for the franchise, partnering to secure the quality and launch of the team's new mobile app, and stressing the role of analytics and insights for the business. Additionally, Tanke continues to lead the fan experience efforts through initiatives such as Disney's "1" Program and the team's partnership with local chef David Fhima.

Tanke's strong work and reputation within the Twin Cities business community earned him recognition as a member of Minneapolis/St. Paul's Business Journal's Forty Under 40 class of 2011. Tanke earned a business management degree from St. Mary's University in Winona, Minnesota. He serves on the board of Twin Cities Boys and Girls Club, is actively involved in the Timberwolves and Lynx FastBreak Foundation and is a longtime supporter of Big Brother Big Sisters. A La Crosse, Wisconsin native, Tanke currently resides in Minnetrista with his wife, Lindsey, their daughter, Charli and son, Tristan.

VICE PRESIDENTS



JUSTIN BUTLER
VICE PRESIDENT OF TECHNOLOGY

Justin Butler is entering his six season with the Timberwolves and Lynx, his second as Vice President of Technology. In his role, Butler is responsible for providing leadership and strategic direction to the technology and facilities departments for the organization, as well as overseeing technology on game days at the Target Center.

Butler is a graduate of Macalester College in St.Paul, MN. He was originally hired by the Timberwolves in August 2013 as Director of Technology before a promotion to Senior Director of Technology in October 2015 and a promotion to Vice President of Technology in August 2017. During his four years with the Timberwolves and Lynx, Butler and his team have overseen the buildout of the practice and corporate headquarters at Mayo Clinic Square from a technology standpoint, and have been heavily involved in the technology projects including scoring systems, cabling, wifi, and CiscoVision during the Target Center Renovation project.

Prior to his time with the Timberwolves and Lynx, Butler was Vice President of Operations with TBS office Automations for 12 years. A native of Smith, Nevada, Butler currently resides in Cottage Grove, Minnesota, with his wife, Manyveth Khieu.



VICE PRESIDENTS



CARLEY KNOX VICE PRESIDENT OF LYNX BUSINESS OPERATIONS

Carley Knox is entering her ninth season with the Minnesota Lynx and her 14th in the WNBA. In October 2016, Knox was named the Vice President of Lynx Business Operations and is responsible for developing and leading all Lynx strategic business initiatives. She will maintain her role as the primary liaison between the team and WNBA on league-wide business and marketing initiatives. Additionally, Knox oversees the day-to-day business operations, including business development, the Lynx President's Circle, budget management, scheduling, and arena logistics.

Prior to being named VP of Lynx Business Operations, Knox was the Lynx Director of Business Operations and served as the team representative and liaison to the WNBA league office and lead business operations and development. Knox was originally hired by the Minnesota Lynx in January 2010 as the Business Development Manager, where she focused on corporate partnerships and ticket sales. Knox came to Minnesota after spending five years with the WNBA's Detroit Shock where she was the Director of Sales and Marketing. Prior to that, she worked in operations, marketing and sales with the Jamie Farr Owens Corning Classic, a LPGA tournament.

Knox attended Ohio University and earned degrees in both sports administration and women's studies. She was also a member of the Ohio University Women's Soccer Team when they won the Mid-American Conference Championship in 1998. She then went on to coach women's soccer at St. Bonaventure University in Olean, New York. In the fall of 2002 she took a graduate assistantship at Bowling Green State University, where she obtained her M.A. in Sports Administration and Women's Studies.

In November, 2014 Knox and her wife welcomed their son Oliver into the world. Oliver is a wonderful addition to the family and they currently reside in Minneapolis, MN.



LAURA MEYER VICE PRESIDENT OF BUSINESS INTELLIGENCE

Laura Meyer is entering her 13th season with the Timberwolves & Lynx, her third as Vice President of Business Intelligence. Prior to her current role, she served as Sr. Director of Business Intelligence and Director of Revenue Strategy and Operations.

Meyer is responsible for the driving the organization's business objectives and strategic initiatives through data acquisition, analysis and visualization. She spearheaded the implementation of the team's data warehouse and its integration with all sales and marketing technologies to enable automation, optimize efficiency, and identify opportunities for revenue growth. With a focus on innovation and fan experience, Meyer has played an integral role in the team's conversion to digital tickets netting 80% mobile adoption and is also leading the development and launch of the new mobile app.

A native of Cincinnati, Ohio, Mever graduated magna cum laude from the University Scholars honors program at Xavier University with a degree in Sports Management and double minor in Business and Psychology. She is a founding member of the Timberwolves and Lynx Women's Leadership Council focusing on professional development and growth of women in the workplace. She also has a passion for animals and spends time volunteering with various local animal rescue groups. Meyer and her husband, Jon, live in the south metro with their three dogs.



JEFF MUNNEKE

VICE PRESIDENT OF FAN ENGAGEMENT

Jeff Munneke is the Timberwolves' employee with the longest tenure, having been hired on June 20, 1988. Munneke has risen through the ranks of the organization, serving in a number of different roles during his time with the Wolves, most recently becoming the organization's Vice President of Fan Experience in 2012. Previously he had become the team's vice president of client development in 2004 following a year as executive director of fan relations, 12 years as the organization's director of ticket sales and 26 years as the Director and Vice President of the Basketball Academy.

Munneke oversees all aspects of fan experiences, which includes serving as the primary contact for all fan interactions with a focus on Wolves and Lynx season ticket holders and being the liaison with all Target Center partners. Munneke developed the vision of the service department(s) that he now on boards and trains to provide superior customer service through personal touches in the Friendlies Building in Sports. Munneke has also overseen community youth basketball, now known as the Timberwolves and Lynx Basketball Academy, for 18 seasons, and earned a distinguished service award from the Minnesota Basketball Coaches Association (MBCA) in 2007, as well as being inducted into the MBCA Hall of Honor in October of 2011. He also serves as on the board of the Positive Coaching Alliance, which works to provide all youth and high school athletes a positive character-building youth sports experience, and BestPrep, which continues to bridge the business and education community.

A native of Lake City, Minn., Munneke graduated from Huron University, where he earned a degree in communications and was captain of the basketball team. Munneke broke into the sports industry as a sales representative in 1987 for the Minnesota Strikers, a Major Indoor Soccer League team.

Munneke and his wife, Julie (Briggs and Morgan Law), reside in Champlin, Minn., with their daughter, Megan (17) and wiener dogs Tiger, Phil. Their son, Ty (26), works for PXG Golf based out of Arizona.



VICE PRESIDENTS



JENNIFER RIDGEWAY

VICE PRESIDENT OF SOCIAL RESPONSIBILITY

Jennifer Ridgeway is in her first season as the team's Vice President of Social Responsibility. In her role, Ridgeway is responsible for overseeing the Timberwolves and Lynx Community Relations efforts and the FastBreak Foundation. Ridgeway also serves as a member of the Timberwolves and Lynx Women's Leadership Council.

Ridgeway joined the Timberwolves and Lynx after serving as the Executive Vice President and Chief Advancement Officer for The Sanneh Foundation, an organization whose mission is to serve the holistic youth development needs of the increasingly diverse Twin Cities Metro Area.

Ridgeway, a Minnesota native, earned her Bachelor of Arts in Economics from UNC-Chapel Hill, her MBA in Finance from University of St. Thomas, and recently completed the Sports Philanthropy Executive program at George Washington University and the Executive Leadership program at the University of Minnesota's Carlson School of Management. An avid cyclist and runner, Ridgeway resides with her two children, Greta & Gabriel, in Mendota Heights, MN.



BRAD RUITER

VICE PRESIDENT OF COMMUNICATIONS

Brad Ruiter is entering his fifth season as the team's Vice President of Communications. In this position, he is responsible for providing leadership and strategic direction to the public relations and corporate communications departments in addition to serving as a liaison between the team's business staff and basketball operations departments. Ruiter also has responsibility in leading day-to-day strategy and communication with the team's broadcast partners, FSN North and WCCO Radio.

Ruiter has more than two decades of experience in the public relations and sports industries. He began his career as an intern and ultimately the Associate Director of Media Relations for the University of Minnesota Athletics Department, a position he held for nearly eight years. Ruiter then served five years as Director of Communications for the Minnesota Twins where he led the team's media relations efforts and communications strategies.

Ruiter gained valuable non-sports leadership experience in tenures as Director of Communications and Marketing for the Minnesota Bankers Association and Group Manager for the public relations firm Weber Shandwick. In addition, Ruiter has worked as an independent media consultant, implementing public relations, communications, and media training programs for a variety of local and regional organizations. He has also done work for the Minnesota State High School League (MSHSL) at state football, basketball, hockey, and baseball tournaments.

A native of Clara City, Minn., Ruiter graduated from the University of Northwestern, St. Paul with a degree in sports management. Ruiter volunteers his time serving on the baseball board of directors for the Eagan Athletic Association, where he also coaches youth travel baseball and basketball. Ruiter also volunteers his time helping to mentor kids in the youth group at his local place of worship.

Ruiter and his wife Sara, son Griffin (14), and daughter Meredith (12), reside in Eagan, Minnesota.



SUZANNE SPELLACY

VICE PRESIDENT AND GENERAL COUNSEL

Suzanne Spellacy is Vice President and General Counsel for Taylor Corporation and its affiliates. Prior to joining Taylor Corporation in 2000, Suzanne was a shareholder with the Twin Cities law firm Winthrop & Weinstine, P.A. She received her undergraduate degree from the College of St. Benedict (B.A., English Literature) and her law degree from the University of Minnesota. Suzanne has been an active member of the community, serving on the boards of Loyola Catholic School, Greater Mankato Area YMCA and as board chair of the Greater Mankato Early Learning Initiative. Suzanne served on the Minnesota Job Skills Partnership Board from 2004-2011 as the Governor's business representative and is a member of the Board of Directors of New Ulm Telecom (MULM).



VICE PRESIDENTS



JOHN THOMAS

VICE PRESIDENT OF BASKETBALL DEVELOPMENT

John Thomas is entering his third season with the Minnesota Timberwolves and Lynx. As Vice President of Basketball Development, Thomas is responsible for managing and growing the organization's Basketball Academy, connecting current players to their community and business interests and developing a NBA/WNBA Alumni program.

Thomas came to the Timberwolves and Lynx after spending four years as the National Training Manager for Life Time Fitness. Among Thomas' duties during his tenure at Life Time was leading the basketball training division for Ultimate Hoops, which included the oversight of all programming, financials, operations, marketing and strategic partnerships for the program. Thomas has also worked in conjunction with the National Basketball Retired Players Association (NBRPA) to help former NBA, WNBA, ABA players and Harlem Globetrotters transition into life after the game.

This is Thomas' second stint with the Timberwolves after a professional playing career which included a season with his hometown Timberwolves (2004-05). A Minneapolis native and graduate of Roosevelt High School, Thomas was a four-year standout for the Golden Gophers (1993-97). Thomas logged a professional career that included NBA stops with Boston, Toronto, Minnesota, Memphis, Atlanta and New Jersey, in addition to playing professionally overseas in several countries. He was originally taken by the New York Knicks with the 25th overall pick in the 1997 NBA Draft. Thomas remains active in the Twin Cities community by volunteering his time to coach and mentor youth. He also serves on the board of Literacy Matters. Thomas and his family currently reside in Eden Prairie. MN.



JAKE VERNON

VICE PRESIDENT OF TICKET SALES AND SERVICE

Jake Vernon is entering his fifth season with the Timberwolves, his third as Vice President of Ticket Sales and Service. In his role, Vernon implements strategies and oversees all initiatives related to ticketing, membership service, premium sales and group events. Since joining the team in June 2013, Vernon has helped produce significant increases in the season membership base, partial plan sales and group ticket sales.

Prior to joining the Timberwolves, Vernon spent two years as President and Founder of Get Real Sport Sales, a sales consulting and outsourcing company that worked with collegiate and professional sports teams to increase ticket and corporate partnership revenue. Get Real Sports client list included Butler University, lowa St University, Xavier University, Charlotte Bobcats, Cincinnati Reds, Indianapolis Colts and the Indianapolis Motor Speedway. The majority of Vernon's career was spent with Pacers Sports and Entertainment, working with both the Indiana Pacers and Indiana Fever. He got his start as a ticket sales account executive for the Indiana Fever, before working his way up through various management positions, culminating with being named vice president of ticket sales and service in June of 2005. During his tenure he led franchise-best season and group ticket campaigns, while driving innovative business initiatives that included the creation of one of the first player sponsored sections in the NBA, Roy Hibbert's Area 55.

A native of Abington, PA, Vernon graduated from Xavier University with a degree in Communications and has held previous positions with the Cincinnati Reds, Indianapolis Indians and Chicago Wolves. Vernon volunteers his time serving as President of the Wayzata Boys Basketball Association and coaching youth baseball. Vernon and his wife Traci and two sons, Ashton and Avery, reside in Maple Grove, Minnesota.



MIKE WELCH

VICE PRESIDENT OF CORPORATE PARTNERSHIPS

Mike Welch is entering his second season as the Vice President of Corporate Partnerships after being promoted to the position on March 14, 2016. In this role, Welch leads the day-to-day operations of the Corporate Partnership Sales and Activation teams.

Welch previously served as Timberwolves and Lynx Director of Corporate Partnerships for nearly three years after a seven-year stint as Corporate Sales Executive. During his 11 years with the Timberwolves and Lynx, Welch has consistently hit revenue targets while building successful partner activation campaigns. This past summer, Welch and his Corporate Partnership team led the charge on securing final Founding and Legacy partners for the renovated Target Center, as well as the organization's first-ever jersey patch partner.

Prior to his time with the Timberwolves and Lynx, Welch held the position of Manager of Advertising Sales with Milwaukee Magazine for seven years. A Milwaukee, Wis., native, Welch currently resides in Blaine, Minn., with his wife, Andrea, and their four sons: Gavin (12), Colin (10), Merek (7) and Liam (5).

LYNX FRONT OFFICE STAFF



CARLEY KNOX
Vice President of
Lynx Business Operations



ERIN HENNINGDirector of Lynx Ticket
Sales & Service



AARON FREEMAN Basketball Communications Manager



TORI STEIN Marketing Manager



KRISTIN EDMUNDSON Manager of Social Responsibility



TIGE HUTCHESON Sr. Account Executive



ASHLEY ELLIS-MILAN Account Executive



CASSANDRA RIESER
Account Executive



COREY SCATURRO
Account Executive



AILEE NORTON Account Executive



WALTER HOLLAND Lynx Sales and Service Coordinator



AMANDA ZANGHI Lynx Business Operations Coordinator



PROWL







Prowl is a fun-loving character that entertains and energizes the crowd during Lynx games at Target Center. With zany antics and high-flying dunks, Prowl whips Lynx fans into a frenzy.

Prowl makes countless appearances throughout the year in all corners of Minnesota. Be it a birthday party, a classroom, retail promotions, school fundraiser, corporate events, parades, and even wedding receptions, Prowl is the perfect way to bring life to any event.

IF YOU WOULD LIKE TO SCHEDULE PROWL, PLEASE CALL THE PROWL COORDINATOR AT 612.673.8370, OR E-MAIL YOUR QUESTIONS TO PROWL@LYNXBASKETBALL.COM.

HEIGHT	5′ 12″
WEIGHT	75 LBS
VERTICAL LEAP	12' (WITH TRAMPOLINE)
FAVORITE MOVIE	THE LYNX MOVIE
FAVORITE BOOK	FOREST CATS OF NORTH AMERICA
FAVORITE DUNK	TWO-HANDED WINDMILL



MAP & MEMBERSHIP PRICING



For more information regarding membership or group tickets call **612.673.8400**For individual game tickets visit **LYNXBASKETBALL.COM/TICKETS**

FLOOR L	.EVEL	
\$250 \$175 \$160 \$140 \$115 \$85 \$80 \$75 \$70 \$65	TOTAL PER SEASON \$4,250 \$2,975 \$2,720 \$1,380 \$1,955 \$1,445 \$1,360 \$1,275 \$1,190 \$1,105	
\$00	\$ 1,105	

100 LE	VEL	
AVERAGE PER GAME	TOTAL PER SEASON	
\$55	\$935	
\$51	\$867	
\$48	\$816	
\$45	\$ <i>7</i> 65	
\$40	\$680	
\$37	\$629	
\$34	\$ <i>57</i> 8	
\$30	\$510	
\$25	\$425	
\$22	\$3 <i>7</i> 4	
\$16	\$272	

MEDIA







MEDIA INFORMATION

CREDENTIALS

Press seating at Lynx home games at Target Center is available to accredited media at tables located courtside, in the court-level auxiliary media section. Single-game credentials must be requested no later than noon the day before the game (Friday at 5:00 p.m. for Sunday and Monday games). Requests should be made via e-mail (aaron.freeman@lynxbasketball.com or sara.perez@lynxbasketball.com) or phone (612-673-8413) to Lynx Basketball Communications Manager Aaron Freeman and Lynx Basketball Communications Coordinator Sara Perez. Credentials are good for admittance to Target Center, the arena floor, the locker rooms, the media work room and the media dining room. Those requesting single-game credentials will be seated on a first-come, first-served basis. Those holding Lynx or WNBA season credentials may enter the building through the Target Center Media Entrance located at the corner of Sixth St. and Second Ave. Single-game credentials may also be picked up at the Media Entrance. ALL MEDIA WILL BE REQUIRED TO PRESENT A PHOTO IDENTIFICATION PRIOR TO RECEIVING THEIR CREDENTIALS. ALL BAGS ARE SUBJECT TO INSPECTION PRIOR TO RECEIVING A CREDENTIAL. Media members holding season passes should notify the public relations department if planning to cover a game in order to reserve seating. A media credential cannot be used to sit in spectator seating areas.

DINING ROOM

Accredited media is offered a \$10 concession stand voucher, redeemable at any of Target Center's concession stands. Dining room usage will be limited to members of the media with valid Lynx or WNBA media passes. It is impossible to accommodate family members, friends, quests or others. ANY ABUSE OF DINING ROOM PRIVILEGES WILL CAUSE FORFEITURE OF YOUR MEDIA PASS.

SERVICES

Complete statistics, along with pregame media notes, lineup information regarding injuries and other pertinent facts, will be furnished by the Lynx public relations department. Play-by-play sheets, halftime and final box scores and postgame coach/player quotes will be delivered to working media areas. There are sufficient electrical outlets available, and telephones are located at various points along press row and in the media work room. Preference for telephone use will be given to writers and broadcasters filing stories on deadline. The Lynx also provide one fax machine, which is available for complimentary use by working media.

PHOTOGRAPHERS

Only those photographers on assignment will be allowed space on the floor, and their media credentials must be worn prominently at all times. Credentials are good for admittance to Target Center, the arena floor, media work room and media dining room. Photographers are only allowed within the designated photographers area at each end of the court, unless permission is granted through the Lynx public relations department to shoot in other areas of the arena. Spaces will be reserved for local dailies and wire service photographers. Other spaces are available on a first-come, first-served basis. Positions may be switched or rotated upon agreement of all parties involved. Professional courtesy should apply in all cases. ALL BAGS ARE SUBJECT TO INSPECTION PRIOR TO RECEIVING A CREDENTIAL.

LOCKER ROOM

Both the Lynx and visitors locker rooms will be opened 90 minutes before game time and will remain open until 60 minutes before the contest begins. For example, locker rooms will be open from 5:30 p.m. - 6:00 p.m. for a 7:00 p.m. game. Both locker rooms will re-open 10 minutes after the game. Cell phone use inside WNBA locker rooms is prohibited.

COURTESY

Your cooperation is requested in maintaining a working atmosphere in the media room, at courtside and in the locker room areas. During postgame interviews, preference for obtaining players and coaches will be given to game broadcast crews conducting live postgame shows, newspapers writing on deadline and television stations conducting live reports.

2019 WNBA KEY DATES

May 5	Training Camp Begins
May 10	Preseason Games Begin
May 23	Final Roster Cut-Down Date (4:00 p.m. CDT)
May 24	Regular Season Begins
July 14	Mid-Season Cut Down Date
July 27	2019 WNBA All-Star Game (Las Vegas)
August 6	Trade Deadline, 7:00 p.m. CDT
September 8	Regular Season Ends
September 11	WNBA Playoffs Begin
October 10	Last Possible WNBA Finals Date





BRAD RUITER VICE PRESIDENT OF COMMUNICATIONS

Brad Ruiter is entering his fifth season as the team's Vice President of Communications. In this position, he is responsible for providing leadership and strategic direction to the public relations, broadcast and community relations departments.

Ruiter has more than 20 years of experience in the public relations and sports industries. He began his career as an intern and ultimately the Associate Director of Media Relations for the University of Minnesota Athletics Department, a position he held for nearly eight years. Ruiter then served five years as Director of Communications for the Minnesota Twins where he led the team's media relations efforts and communications strategies.

Ruiter has gained valuable non-sports leadership experience in tenures as Director of Communications and Marketing for the Minnesota Bankers Association and Group Manager for the public relations firm Weber Shandwick. In addition, Ruiter has worked as an independent media consultant, im plementing public relations, communications, and media training programs for a variety of local and regional organizations. He has also done work for the Minnesota State High School League (MSHSL) at Prep Bowl and state basketball, hockey, and baseball tournaments.

A native of Clara City, Minn., Ruiter graduated from the University of Northwestern, St. Paul with a degree in sports management. Ruiter volunteers his time serving on the Board of Directors of the Eagan Athletic Association, where he also coaches youth travel baseball and basketball. Ruiter represents the Timberwolves and Lynx organizations on the Board of Directors for ACES (Athletes Committed to Educating Students), an organization which works to help students in Minneapolis and St. Paul Public Schools overcome academic achievement and opportunity gaps.

Ruiter and his wife Sara, son Griffin (15), and daughter Meredith (13), reside in Eagan, Minnesota



AARON SEEHUSEN SR. BASKETBALL COMMUNICATIONS MANAGER

Aaron Seehusen finished his eighth season with the Timberwolves (12th overall with the Timberwolves and Lynx organization), and second as Public Relations Senior Manager following the 2016-17 NBA season. Seehusen manages the organization's day-today PR efforts and serves as the main contact for local and national media with regard to interview requests for players and front office personnel.

Prior to joining the Wolves. Seehusen worked for the WNBA's Minnesota Lynx for four seasons, serving as Public Relations Manager for the final two seasons. With the Lynx, he managed all of the team's publicity efforts, including all local and national media requests for players, coaches and front office personnel. Seehusen, a native of Plymouth, Minn., joined the Timberwolves and Lynx organization as an intern in the summer of 2007. He also has worked for the Dubuque Thunderbirds of the Central States Hockey League.

Seehusen graduated from Loras College in Dubuque, Iowa, with bachelor's degrees in sports management and business. Seehusen resides in Chaska with his wife, Anne, their son, Gordon and their dogs, Brando and Brinlee.



BRI BAUER DIRECTOR OF CORPORATE COMMUNICATIONS

Bri Bauer is the Director of Corporate Communications. In her current role, she handles leading strategic communications initiatives for the Timberwolves, Lynx and T-Wolves Gaming. Bauer works with crossfunctional partners to champion the pillars and strategic vision of the organization.

Bauer has more than 13 years of experience in communications leading corporate communications and partnerships at Caribou Coffee and Dairy Queen headquarters. In these roles she led communications strategy for her team, various PR agencies, and facilitated sports partnerships across all professional leagues and entertainment partnerships with film studios.

Bauer also has experience in publishing while leading public relations for lifestyle publications including Minnesota Monthly and Midwest Home. A native of Apple Valley, Minn., Bauer graduated from the University of Minnesota, Twin Cities with degrees in Communication Studies and English. Bauer volunteers her time with Dress For Success, a non-profit which empowers women to achieve economic independence. Bauer, her husband Joe, and sons JJ (8), Nolan (6) and Anders (3), reside in Edina, Minn.



AARON FREEMAN BASKETBALL COMMUNICATIONS MANAGER

Aaron Freeman is entering his second season as the Lynx Basketball Communications Manager, He joined the Timberwolves and Lynx organization in 2016, serving as a Public Relations Assistant for the Lynx for the 2016 season and the Timberwolves as the Public Relations Associate for the 2016-17 season. He then spent the 2017 championship Lynx season as the team's Interim Public Relations Manager. In his current position, he manages the Lynx day-to-day PR efforts and serves as the main contact for local and national media with regard to interview requests for players and front office personnel.

Prior to joining the Timberwolves and Lynx, he served as a Sports Information Intern at Bradley University in Peoria, III., where he assisted in compiling statistics and information for the 13 various athletic programs and for the department's website. His past WNBA experience includes serving as a Media and Communication Intern with the Chicago Sky for the 2015 season, focused primarily on maintaining the team's game notes document and assisting the day-to-day efforts of the media relations department.

Freeman graduated from Bradley University in Peoria, Illinois with a bachelor's degree in Sports Communication and a minor in marketing. He resides in Golden Valley.



SARA PEREZ BASKETBALL COMMUNICATIONS COORDINATOR

Sara Perez enters her second season with the Minnesota Lynx as the Basketball Communications Coordinator. In her current role, she handles credentialing, facilitates interviews at practices and games, assists media, composes press releases and various day-to-day basketball communication efforts for both the Timberwolves and Lvnx.

Prior to joining the Timberwolves and Lynx, she worked in the public relations departments for the Detroit Lions, New York Jets, Miami Dolphins, Super Bowl 50, Orange Bowl Committee, USA Football and ran all communications efforts for the 2016 Boca Raton Bowl. Her past NBA experience includes time with the Detroit Pistons public relations department.

Perez graduated from the University of Michigan-Dearborn with a bachelor's degree in Communications with a focus on journalism and screen studies, Hispanic Studies and a minor in Psychology. She was a two-year member of the women's basketball team after spending her first two seasons at Siena Heights University.

She currently resides in Minneapolis.



RADIO BROADCAST STAFF



SLOANE MARTIN LYNX RADIO PLAY-BY-PLAY ANNOUNCER

Sloane Martin is entering her first season as the radio play-by-play voice of the Minnesota Lynx. Martin was hired in May of 2019, becoming the first female radio play-by-play broadcaster for a professional team in the Twin Cities.

She originally covered the Lynx as a beat writer for The Athletic during the 2018 season. Martin joined WCCO Radio as a reporter and anchor in 2016. Martin has served as KSTC's play-by-play broadcaster for the Prep Bowl and girls hockey state tournament for more than two years.

A native of Los Angeles, Martin graduated from St. John Fisher College (Rochester, N.Y.) with a degree in broadcast journalism. After graduation, she became the full-time radio broadcaster for the University at Buffalo's women's basketball program. She led the broadcast during the Bulls' first-ever Mid-American Conference championship and NCAA tournament appearance in 2016.

Martin currently resides in Richfield, Minn. with her husband, Matthew and dog, Norah.



CAL SODERQUIST
LYNX STUDIO HOST AND PRODUCER

Cal is entering his ninth season with the Minnesota Lynx broadcast team. Soderquist joined the Timberwolves & Lynx Radio Network before the 2010-2011 season, and currently serves as a studio host for all pregame, halftime, and postgame coverage. He also serves as the host of the weekly "Lynx Line" Podcast, as a producer for the Lynx Radio Network, and as a producer and studio host during Timberwolves games.

Before joining the Wolves & Lynx, Soderquist served as the broadcast play-by-play voice for the University of St. Thomas in St. Paul, calling men's & women's basketball, as well as football & volleyball.

A native of Minnesota, Soderquist's radio experience includes a producer role with the Minnesota Twins, plus broadcasting other collegiate sports, as well as various high school tournaments. He graduated from the University of St. Thomas in 2012, and resides in Minneapolis with his wife Joann.

TV BROADCAST TEAM



MARNEY GELLNER
TELEVISION PLAY-BY-PLAY ANNOUNCER

For the ninth consecutive season, Marney Gellner will serve as the television play-by-play announcer during Fox Sports North's coverage of the Lynx in 2018.

Gellner joined FOX Sports North in October 2002 as the pregame show host and courtside reporter for the network's Minnesota Timberwolves telecasts. Gellner is also a sideline reporter and pregame/postgame host for an assortment of different Minnesota teams.

Gellner started her career as a weekend sports anchor/sports reporter for KXMBTV in Bismarck, ND in 1996. She held the same position at WDAZ-TV in Grand Forks, ND from 1997-99, and at WISC-TV in Madison, WI from 1999-2002.

Gellner is a North Dakota native who graduated from Bishop Ryan High School in 1992, and the University of Mary in 1996, as well as earning a Master's Degree in Communications from North Dakota State in 2012. Gellner currently lives with her husband, Matt, and their two children in Carver, MN.



LEA B. OLSEN
TELEVISION COLOR ANALYST

Olsen begins her 10th year as the Lynx television color analyst for Fox Sports North. Olsen previously served as the Wolves sideline reporter on KSTC broadcasts. Olsen also spent seasons working on ESPN's WNBA broadcasts. In addition, Olsen is the television analyst for the Minnesota State Girls High School Basketball Tournament and the host for the Minnesota Boys High School Basketball Tournament.

A former basketball player and tri-captain for the Golden Gophers, Olsen received the Patty Berg Award for Academics as well as the FastBreak Award and Coaches Award for her effort both on and off the court. She graduated with a B.A. in journalism and mass communications from the University of Minnesota in 1990.

A native Minnesotan, Olsen attended Minneapolis South High School and played one year of basketball earning all-city and all-conference honors while leading the team in rebounding. Olsen currently resides in southwest Minneapolis with her husband Elliot and their children, Jada and Will.

WNBA TEAM PUBLIC RELATIONS CONTACTS

ATLANTA DREAM

PR Contact: Kelsev Bibik Email: Kelsey.bibik@atlantadream.net Cell: 858-361-9855

Additional PR Contact: Dan Goldberger Email: Dan.Goldberger@atlantadream.net Office:404-920-2544 Cell: 646-872-7568

CHICAGO SKY

PR Contact: Kelly Kane Email: kkane@chicagosky.net Office: 312-828-9550 Cell: 708-945-8324

CONNECTICUT SUN

PR Contact: Jen Hildebrand Email: ihildebrand@connecticutsun.com Office: 860-862-4087 Cell: 860-961-2245

DALLAS WINGS

PR Contact: Sterling Randle Email: srandle@dallaswings.com Office: 817-900-3440 Cell: 801-319-6153

INDIANA FEVER

PR Contact: Kevin Messenger Email: kmessenger@pacers.com Office: 317-917-2844 Cell: 317-370-3437

LOS ANGELES SPARKS

PR Contact: Eli Horowitz Email: EHorowitz@la-sparks.com Office: 323-431-3108 Cell: 847-644-9932

Additional PR Contact: Brittany Stamoulis Email: bstamoulis@la-sparks.com Office: 323-431-3108 Cell: 551-556-2207

LAS VEGAS ACES

PR Contact: John Maxwell Email: jmaxwell@lasvegasaces.com Cell: 702-883-8478

MINNESOTA LYNX

PR Contact: Aaron Freeman Email: aaron.freeman@lynxbasketball.com Office: 612-673-8413 Cell: 612-257-1437

Additional PR Contact: Sara Perez Email: sara.perez@lynxbasketball.com Office: 612-673-1655 Cell: 612-257-3850

NEW YORK LIBERTY

PR Contact: Alesia Howard Email: ahoward@nyliberty.com Office: 914-908-5835

PHOENIX MERCURY

PR Contact: Brvce Marsee Email: bmarsee@suns.com Office: 602.379.7930 Cell: 765-618-0897

SEATTLE STORM

PR Contact: Riley Foreman Email: rforeman@stormbasketball.com Office: 206-272-2706 Cell: 425-246-2614

WASHINGTON MYSTICS

PR Contact: Ketsia Colimon Email: Kcolimon@monumentalsports.com Office: 202-292-1936 Cell: 202-369-7620

Additional PR Contact: Jackson Filyo Email: jfilyo@monumentalsports.com



2019 TRAVEL PARTY



CHERYL REEVE
HEAD COACH AND
GENERAL MANAGER



SHELLY PATTERSON
ASSISTANT COACH



WALT HOPKINS
ASSISTANT COACH



CHUCK BARTA
HEAD ATHLETIC TRAINER



ASSISTANT GENERAL MANAGER



BASKETBALL COMMUNICATIONS MANAGER



SLOANE MARTIN

RADIO PLAY-BY-PLAY
BROADCASTER



SEIMONE AUGUSTUS
GUARD



LEXIE BROWNGUARD



KARIMA CHRISTMAS-KELLY GUARD



ALAINA COATES

CENTER



NAPHEESA COLLIER
FORWARD



DAMIRIS DANTASFORWARD



SYLVIA FOWLES

CENTER



DANIELLE ROBINSON
GUARD



JESSICA SHEPARD FORWARD



ODYSSEY SIMS GUARD



STEPHANIE TALBOT FORWARD



SHAO TING FORWARD

2018 SEASON



2018 TEAM ROSTER



NO.	PLAYER	POS	НТ	WT	BIRTHDATE	COLLEGE	YEARS
33	Seimone Augustus	G	6-0	172	04/30/84	Louisiana State	12
32	Rebekkah Brunson	F	6-2	181	12/11/81	Georgetown	14
51	Sydney Colson	G	5-8	140	08/06/89	Texas A&M	4
14	Temi Fagbenle	F	6-4	180	09/08/92	USC	1
34	Sylvia Fowles	С	6-6	220	10/06/85	Louisiana State	10
12	Alexis Jones	G	5-9	166	05/08/94	Baylor	1
2	Erlana Larkins	F	6-2	200	04/02/86	North Carolina	8
23	Maya Moore	F	6-0	175	06/11/89	Connecticut	7
3	Danielle Robinson	G	5-9	128	05/10/89	Oklahoma	6
13	Lindsay Whalen	G	5-9	170	05/09/82	Minnesota	14
30	Tanisha Wright	G	5-11	166	11/29/83	Penn State	12
9	Cecilia Zandalasini	F	6-2	175	03/16/96	Italy	1

HEAD COACH: Cheryl Reeve (LaSalle) **ASSISTANT COACHES:** Shelley Patterson (Washington State), James Wade (Kennesaw State), Walt Hopkins (Nevada) **TRAINERS:** Chuck Barta (Wisconsin-La Crosse), Kate Taber (University of Iowa)



2018 FINAL STATISTICS

				F	IELD GOA	LS	3	B-POINT F	-G	FI	REE THI	ROWS	F	REBOUN	IDS								
PLAYER	G	GS	MIN	FG	FGA	PCT	FG	FGA	PCT	FT	FTA	PCT	OFF	DEF	TOT	AST	PF	DQ	STL	TO	BLK	PTS	AVG
Moore	34	34	1081	223	527	.423	66	181	.365	100	120	.833	47	127	174	88	62	1	57	60	12	612	18.0
Fowles	34	34	1086	237	383	.619	0	0		128	169	.757	122	282	404	74	103	1	49	103	42	602	17.7
Augustus	33	33	865	156	334	.467	21	66	.318	24	34	.706	5	55	60	85	32	0	14	40	8	357	10.8
Brunson	25	25	691	64	158	.405	18	48	.375	33	49	.673	37	132	169	60	60	0	20	37	13	179	7.2
Robinson	28	2	521	69	155	.445	3	19	.158	41	48	.854	8	42	50	92	38	1	26	49	1	182	6.5
Zandalasini	29	6	478	61	149	.409	23	60	.383	21	25	.840	6	48	54	32	51	1	8	31	1	166	5.7
Whalen	32	29	617	65	179	.363	15	42	.357	37	42	.881	10	72	82	99	42	0	21	41	3	182	5.7
Wright	33	4	586	51	133	.383	19	48	.396	20	27	.741	11	42	53	65	63	0	16	42	4	141	4.3
Colson	2	0	17	3	7	.429	0	2	.000	1	2	.500	1	1	2	4	2	0	0	4	1	7	3.5
Jones	26	0	229	32	91	.352	16	50	.320	6	8	.750	5	18	23	18	26	0	3	17	2	86	3.3
Fagbenle	30	2	283	39	77	.506	0	0		16	23	.696	28	32	60	17	35	0	8	22	9	94	3.1
Larkins	13	0	168	12	27	.444	0	0		3	3	1.000	13	22	35	17	21	0	9	9	2	27	2.1
Kizer	14	0	78	8	33	.242	0	3	.000	6	10	.600	6	15	21	8	15	0	2	5	0	22	1.6
Miyem	20	1	101	12	37	.324	2	10	.200	1	1	1.000	5	7	12	6	13	0	2	3	2	27	1.4
LYNX OPPONENTS	34 34	1	6800 6800	1032 1010	2290 2268	.451 .445	183 235	529 679	.346 .346	437 406	561 513	.779 .791	304 231	895 828	1199 1059	665 622	563 590	4	235 250	483 432	100 119	2684 2661	78.9 78.3



2018 DAY-BY-DAY STATISTICS

DATE	OPPONENT	SCORE	HOME	ROAD	TOTAL	HIGH SCORING	HIGH REBOUNDS	HIGH ASSISTS	OPPONENT SCORING	ATTEND.
May 20	LOS ANGELES	76- 77	0-1	0-0	0-1	Whalen-17	Fowles-12	Whalen-9	Sims-21	13,032
May 23	DALLAS	76- 68	1-1	0-0	1-1	Fowles-23	Fowles-20	Whalen-8	Cambage-14	7,834
May 25	@New York	78- 72	1-1	1-0	2-1	Augustus-21	Fowles-11	Robinson-5	Charles-18	2,319
May 27	@Washington	78- 90	1-1	1-1	2-2	Moore-18	Fowles-8	Augustus-4	Toliver-19	5,723
may 21	© Tradinington	70 00				1110010 10	100000	Wright-4	1011101 10	0,720
								Brunson-4		
May 29	@Atlanta	74- 76	1-1	1-2	2-3	Moore-18	Fowles-13	Robinson-6	Hayes-20	3,785
Jun 1	PHOENIX	85- 95	1-2	1-2	2-4	Moore-25	Fowles-11	Wright-4	Taurasi-29	8,830
Jun 3	@Los Angeles	69- 77	1-2	1-3	2-5	Moore-18	Fowles-8	Fowles-5	Parker-19	13,500
Jun 7	@Washington	88- 80	1-2	2-3	3-5	Fowles-21	Fowles-12	Robinson-5	Cloud-17	8,587
Jun 9	@Connecticut	75- 89	1-2	2-4	3-6	Fowles-20	Fowles-14	Jones-4	C. Williams-22	6.771
Jun 16	NEW YORK	85- 71	2-2	2-4	4-6	Fowles-25	Fowles-9	Robinson-8	Charles-12	9,114
Jun 19	DALLAS	91- 83	3-2	2-4	5-6	Moore-21	Fowles-17	Moore-7	Diggins-Smith-17	8,023
Jun 22	@Phoenix	83- 72	3-2	3-4	6-6	Moore-23	Brunson-11	Moore-5	Taurasi-23	11,349
Jun 24	@Las Vegas	88- 73	3-2	4-4	7-6	Moore-23	Fowles-10	Whalen-9	McBride-18	4,814
Jun 26	SEATTLE	91- 79	4-2	4-4	8-6	Moore-32	Fowles-17	Brunson-6	Stewart-27	8,634
Jun 29	ATLANTA	85- 74	5-2	4-4	9-6	Moore-24	Fowles-15	Whalen-7	McGee-Stafford-15	9,209
Jul 1	@Dallas	76- 72	5-2	5-4	10-6	Moore-26	Fowles-9	Whalen-6	Diggins-Smith-16	4,448
Jul 3	INDIANA	59- 71	5-3	5-4	10-7	Brunson-13	Brunson-12	Brunson-6	Achonwa-17	8,632
Jul 5	LOS ANGELES	83- 72	6-3	5-4	11-7	Fowles-27	Brunson-12	Fowles-7	Parker-22	9,303
Jul 7	@Chicago	63- 77	6-3	5-5	11-8	Moore-16	Fowles-13	Robinson-5	Quigley-15	6,139
Jul 11	@Indiana	87- 65	6-3	6-5	12-8	Fowles-20	Fowles-10	Fowles-7	Wheeler-12	10,006
Jul 13	LAS VEGAS	77- 85	6-4	6-5	12-9	Whalen-22	Fowles-17	Whalen-5	McBride-24	9,813
Jul 13	LAO VLUAG	11-05	0-4	0-0	12-3	WITAIGII-ZZ	10Wie3-17	Moore-5	WCDI IdC-24	3,013
Jul 15	CONNECTICUT	64- 83	6-5	6-5	12-10	Fowles-12	Fowles-8	Fagbenle-4	Tuck-15	9,234
Jul 18	INDIANA	89- 65	7-5	6-5	13-10	Fowles-30	Fowles-16	Larkins-8	Dupree-20	17,933
Jul 21	@Phoenix	80- 75	7-5 7-5	7-5	14-10	Moore-38	Brunson-11	Robinson-3	Bonner-29	11,473
Jul 24	NEW YORK	85- 82	8-5	7-5	15-10	Fowles-27	Fowles-11	Augustus-5	Charles-32	9,830
Jul 24	NEW TOTAL	03- 02	0-5	1-5	13-10	1 0 W163-27	10Wie3-11	Augustus-5	Brunson-5	3,000
Aug 2	@Los Angeles	57- 79	8-5	7-6	15-11	Fowles-14	Fowles-8	Robinson-6	Parker-23	9,542
Aug 3	@Seattle	75- 85	8-5	7-7	15-11	Fowles-20	Fowles-16	Brunson-5	Stewart-20	12,064
Aug 5	ATLANTA	66- 86	8-6	7-7	15-12	Fowles-17	Fowles-10	Moore-4	Hayes-28	9,333
Aug 7	@Chicago	85- 64	8-6	8-7	16-13	Moore-31	Fowles-11	Robinson-11	Quigley-22	6,388
Aug 9	@Las Vegas	89- 73	8-6	9-7	17-13	Moore-34	Fowles-19	Wright-6	Wilson-18	4,497
Aug 12	SEATTLE	72- 81	8-7	9-7	17-13	Fowles-28	Fowles-13	Augustus-6	Howard-21	9,123
Aug 12 Aug 14	CHICAGO	88- 91	8-8	9-7	17-14	Moore-21	Fowles-13	Wright-6	DeShields-28	9,730
Aug 14 Aug 17	@Connecticut	79- 96	8-8	9-7	17-15	Fowles-25	Fowles-8	Moore-8	J. Jones-26	7,089
Aug 17 Aug 19	WASHINGTON	79- 90 88- 83	9-8	9-8	18-16	Fowles-25 Fowles-26	Fowles-14	Whalen-6	J. 3011es-26 Toliver-17	13,013
Aug 19	WASHINGTON	00- 03	9-0	9-0	10-10	1 UWI62-50	1 UWIC5-14	wiidieii-u	IUIIVEI-I <i>I</i>	13,013



2018 SEASON SUMMARY

	RECORD	HOME	ROAD	ОТ
OVERALL	18-16	9-8	12-5	0-0
EASTERN	9- 9	5- 4	4-5	0-0
WESTERN	9- 7	4- 4	5- 3	0-0

MONTH	W/L	OFFENSE	DEFENSE	VS. OPPONENT	HOME ATTENDANCE
May	2-3	70 +: 18-10	70 +: 14-6	.500 +: 10-9	17 Games
June	7-3	70 <: 0-6	70 <: 4-0	.500 <: 8-6	Total: 170,620
July	6-4				Average: 10,036
August	3-6				17,933 High
September	0-0				

MARGINS	1	2	3	4	5	6	7	8	9	10	11	12	13	14	15	16	17	18	19	20	21	22	23	24	25	26	27	28	29	30
WON BY:			1	1	2	1		3			3	1		1	1	1					1	1		1						
LOST BY:	1	1	1					2	1	2		2		2			- 1		1	- 1		1		1						

AT START OF:		OVERALL	HOME	ROAD	FG%	OVERALL	HOME	ROAD
2nd Quarter	Ahead: Behind: Tied:	13- 7 4- 7 1- 2	7- 2 1- 5 1- 1	6- 5 3- 2 0- 1	-44% 45-49% 50-54%	6-9 4-6 6-1	3-5 2-3 3-0	3-4 2-3 3-1
3rd Quarter	Ahead: Behind: Tied:	17- 5 1-11 0-0	8- 2 1- 6 0-0	9- 3 0- 5 0-0	55-59% +60%	2-0 0-0	1-0 0-0	1-0 0-0
4th Quarter	Ahead: Behind: Tied:	14- 2 4-14 0- 0	7- 0 2- 8 0- 0	7- 2 2- 6 0- 0				

2018 PLAYOFFS



2018 PLAYER POSTSEASON STATISTICS

					FIELD GOA	LS		3-POINT	FG	F	REE THRO	OWS	ı	REBOUND	S								
PLAYER	G	GS	MIN	FG	FGA	PCT	FG	FGA	PCT	FT	FTA	PCT	OFF	DEF	TOT	AST	PF	DQ	STL	TO	BLK	PTS	AVG
Fowles	1	1	38	7	11	.636	0	0		4	4	1.000	3	9	12	3	4	0	0	5	1	18	18.0
Fagbenle	1	0	24	7	8	.875	1	1	1.000	0	0		3	1	4	1	4	0	1	0	0	15	15.0
Moore	1	1	35	6	15	.400	1	4	.250	1	5	.200	0	4	4	3	2	0	2	2	0	14	14.0
Whalen	1	1	30	4	12	.333	1	5	.200	0	0		1	4	5	5	0	0	2	2	1	9	9.0
Augustus	1	1	24	2	7	.286	0	1	.000	1	2	.500	1	2	3	2	1	0	0	1	0	5	5.0
Wright	1	0	23	2	6	.333	0	1	.000	0	0		2	1	3	2	1	0	0	2	0	4	4.0
Zandalasini	1	1	25	1	4	.250	1	3	.333	0	0		0	1	1	0	2	0	1	2	1	3	3.0
Jones	1	0	0	0	0		0	0		0	0		0	0	0	0	1	0	0	1	0	0	0.0
LYNX SPARKS	1 1		200 200	29 27	63 62	.460 .435	4 7	15 19	.267 .368	6 14	11 16	.545 .875	10 5	22 22	32 27	16 15	15 12	0	6 9	17 10	3 6	68 75	68.0 75.0

		5	INGLE-	GAME	HIGHS					AVER	AGE PER	GAME			CA	REER HIG	HS (C=	SET, T=	TIED TH	IS SEASC	N)
PLAYER	MIN	REB	AST	ST	TO	BL	PTS	MIN	REB	AST	STL	TO	BLK	PTS	FG	FGA	FT	FTA	REB	AST	PTS
Fowles	38	12	3	0	5	1	18	37.8	12.0	3.0	0.00	5.0	1.00	18.0	12	20	8	10	20	4	27
Moore	24	4	1	1	0	0	15	23.8	4.0	1.0	1.0	0.0	0.00	15.0	7C	8C	0T	0T	4C	1C	15C
Augustus	35	4	3	2	2	0	14	35.2	4.0	3.0	2.00	2.0	0.00	14.0	13	29	11	12	12	11	40
Brunson	30	5	5	2	2	1	9	30.4	5.0	5.0	2.00	2.0	1.00	9.0	11	23	15	17	10	11	31
Whalen	24	3	2	0	1	0	5	24.0	3.0	2.0	0.00	1.0	0.00	5.0	11	23	13	16	8	7	36
Montgomery	23	3	2	0	2	0	4	23.3	3.0	2.0	0.00	2.0	0.00	4.0	10	16	7	8	7	9	21
Zandalasini	25	1	0	1	2	1	3	25.2	1.0	0.0	1.00	2.0	1.00	3.0	1T	4C	OT	OT	1C	1	3C
Jones	0	0	0	0	1	0	0	0.2	0.0	0.0	0.00	1.0	0.00	0.0	3	10	OT	2	2	4	9
TEAM OPPONENTS	200 200	48 34	27 19	11 14	19 18	6	101 85	200.0 200.0	36.5 30.5	18.8 17.5	7.00 7.50	13.6 13.5	4.00 3.75	82.3 75.9	46 39	82 78	38 30	46 32	48C 45	30 27	113 96



2018 PLAYOFFS VS. LOS ANGELES

FIRST ROUND: LOS ANGELES WINS



ROUND ONE AT STAPLES CENTER - TUESDAY, AUGUST 21

LOS ANGELES 75, MINNESOTA 68

Sylvia Fowles tallied a team-high 18 points and 12 rebounds, and Temi Fagbenle added a career-best 15 points and four rebounds off the bench as the Lynx were eliminated from the playoffs by Los Angeles, 75-68, on Tuesday evening at Staples Center. The Lynx held the Sparks to 43.5 percent from the field, but turned the ball over 15 times and shot only 26.7 percent from beyond the arc to L.A.'s 36.8 percent. Minnesota led by as much as 11 points in the first half following a Fagbenle layup with 5:31 left in the second quarter. Los Angeles would then go on a 16-3 run over the final 4:05 in the first half to take a 40-37 lead into the halftime break. The Sparks would stretch their largest lead of 14, 57-43 with a Riquna Williams three-pointer in the final three minutes of the third quarter. Minnesota responded with a 9-1 run to close out the LA would close out the game with free throws. Chelsea Gray led the way for the Sparks with 26 points, five rebounds and six assists, while Nneka Ogwumike added 19 points and five rebounds.

ATTENDANCE - 8,598 TIME - 2:02

	1	2	3	4	FINAL	HIGH SCORER	HIGH REBOUNDS	HIGH ASSISTS
Minnesota	16	21	15	16	68	Fowles, 18	Fowles, 12	Whalen, 5
Los Angeles	15	25	18	17	75	Gray, 25	Parker, 6	Gray, 6





2017 TEAM ROSTER



NO.	PLAYER	P0:	S HT	WT	BIRTHDATE	COLLEGE	YEARS
33	Seimone Augustus	G	6-0	170	April 30, 1984	Louisiana State '06	11
32	Rebekkah Brunson	F	6-2	185	December 11, 1981	Georgetown '04	13
12	Temi Fagbenle	С	6-4	197	September 8, 1992	USC '16	R
34	Sylvia Fowles	С	6-6	212	October 6, 1985	Louisiana State '08	9
3	Natasha Howard	F	6-2	165	September 2, 1991	Florida State '14	3
12	Alexis Jones	G	5-8	173	May 8, 1994	Baylor '17	R
21	Renee Montgomery	G	5-7	139	December 2, 1986	Connecticut '09	8
23	Maya Moore	F	6-0	177	June 11, 1989	Connecticut '11	6
7	Jia Perkins	G	5-8	165	February 23, 1982	Texas Tech '04	13
22 P	lenette Pierson	F	6-2	195	August 31, 1981	Texas Tech '03	14
13	Lindsay Whalen	G	5-9	173	May 9, 1982	Minnesota '04	13
9	Cecilia Zandalasini	F	6-1	160	March 16, 1996	Italy	R

HEAD COACH: Cheryl Reeve (LaSalle)

ASSISTANT COACHES: Shelley Patterson (Washington State), James Wade (Kennesaw State), Walt Hopkins (Nevada)

TRAINERS: Chuck Barta (Wisconsin-La Crosse), Kate Taber (University of Iowa)

				F	FIELD GOAL	.5		3-POINT F	G	F	REE THE	ROWS		REBOUN	IDS								
PLAYER	G	GS	MIN	FG	FGA	PCT	FG	FGA	PCT	FT	FTA	PCT	OFF	DEF	TOT	AST	PF	DQ	STL	TO	BLK	PTS	AVG
Fowles	34	34	1048	254	388	.655	0	0		136	177	.768	123	231	354	52	93	1	44	83	67	644	18.9
Moore	34	34	1063	207	468	.442	65	158	.411	109	127	.858	51	120	171	119	80	0	64	61	14	588	17.3
Augustus	32	32	886	148	295	.502	19	44	.432	33	38	.868	13	81	94	127	32	0	18	45	3	348	10.9
Brunson	30	30	807	109	243	.449	23	66	.348	64	90	.711	51	150	201	44	69	0	33	48	13	305	10.2
Whalen	22	22	520	69	153	.451	12	34	.353	27	36	.750	8	46	54	90	37	0	11	44	2	177	8.0
Montgomery	34	12	743	92	217	.424	39	109	.358	48	57	.842	15	93	54	117	47	0	24	58	2	271	8.0
Pierson	34	4	465	70	164	.427	19	56	.339	19	24	.792	15	61	76	51	49	0	14	35	5	178	5.2
Howard	34	0	397	61	126	.484	3	14	.214	22	30	.733	31	50	81	25	56	0	18	26	21	147	4.3
Perkins	34	2	554	55	149	.369	12	38	.316	20	24	.833	11	57	68	47	42	0	37	28	1	142	4.2
Jones	29	0	211	26	76	.342	11	29	.379	12	14	.857	4	18	22	23	23	0	8	21	0	75	2.6
Fagbenle	21	0	89	9	18	.500	0	0		7	9	.778	5	16	21	1	13	0	3	8	4	25	1.2
Zandalasini	3	0	19	1	4	.250	0	0		0	0		0	1	1	0	2	0	0	2	0	2	0.7
LYNX OPPONENTS	34 34	-	6800 6800	1101 963	2301 2271	.478 .424	203 190	548 605	.370 .314	497 408	626 513	.794 .795	327 277	870 751	1197 1028	696 563	543 644	13	274 254	481 529	132 109	2902 2524	85.4 74.2



DATE	OPPONENT	SCORE	HOME	ROAD	TOTAL	HIGH SCORING	HIGH REBOUNDS	HIGH ASSISTS	OPPONENT SCORING A	TTENDANCE
May 14	CHICAGO	(W)70-61	1-0	0-0	1-0	Fowles (26)	Fowles (10)	Moore (6)	Young (14)	9,234
May 18	@ New York	(W) 90-71	1-0	1-0	2-0	Moore (16)	Moore (11)	Moore (6)	Rodgers (20)	7,004
May 20	@ Dallas	(W) 89-87	1-0	2-0	3-0	Fowles (27)	Fowles (13)	Whalen (6)	Diggins-Smith (22)	5,169
May 23	CONNECTICUT	(W) 80-78	2-0	2-0	4-0	Fowles (21)	Fowles (13)	Moore (5)	J. Thomas (18)	8,033
May 26	@ Connecticut	(W) 82-68	2-0	3-0	5-0	Fowles (20)	Moore (11)	Augustus/Montgomery (4)	Kizer (14)	6,333
May 28	SAN ANTONIO	(W) 80-66	3-0	3-0	6-0	Fowles (14)	Fowles (12)	Whalen (10	McBride (18)	9,034
June 3	@ Seattle	(W) 100-77	3-0	4-0	7-0	Fowles (26)	Augustus/Fowles (7)	Whalen (5)	Clark/Langhorne (16)	7,576
June 9	@ Washington	(W) 98-73	3-0	5-0	8-0	Fowles (21)	Fowles (11)	Moore/Whalen (6)	Hill (20)	6,518
June 11	@ Dallas	(W) 91-74	3-0	6-0	9-0	Fowles (30)	Brunson (14)	Augustus (9)	Christmas-Kelly (21)	3,998
June 17	CONNECTICUT	(L) 93-98	3-1	6-0	9-1	Moore (22)	Fowles (7)	Brunson (5)	A. Thomas/J. Thomas (2)	
June 23	WASHINGTON	(W) 93-76	4-1	6-0	10-1	Moore (22)	Fowles (15)	Moore (7)	Hill (21)	9, 723
June 25	SAN ANTONIO	(W) 87-78	5-1	6-0	11-1	Fowles/Moore (22)	Brunson/Fowles (10)	Augustus (5)	Jefferson (19)	9,013
June 30	@ Phoenix	(W) 91-83	5-1	7-0	12-1	Moore (21)	Brunson (10)	Moore (5)	Little (16)	11,330
July 6	LOS ANGELES	(W) 88-77	6-1	7-0	13-1	Fowles/Montgomery (20)	Fowles (13)	Montgomery (4)	Ogwumike (27)	9,821
July 8	@ Chicago	(L) 76-100	6-1	7-1	13-2	Brunson (22)	Fowles (6)	Whalen (5)	Vandersloot (26)	6,942
July 14	@ Phoenix	(W) 91-83	6-1	8-1	14-2	Augustus/Moore (19)	Fowles (10)	Moore (7)	Griner (15)	10,493
July 16	PHOENIX	(W) 88-71	7-1	8-1	15-2	Fowles (18)	Moore (9)	Augustus (3)	Turner (18)	10,022
July 19	DALLAS	(W) 100-74	8-1	8-1	16-2	Fowles (24)	Fowles (12)	Augustus (9)	Diggins-Smith (23)	17,834
July 25	NEW YORK	(W) 76-75	9-1	8-1	17-2	Moore (27)	Fowles (9)	Augustus/Brunson/Pierson ((3) Charles (24)	10,123
July 28	@ Atlanta	(W) 90-80	9-1	9-1	18-2	Fowles (29)	Brunson/Fowles (8)	Augustus (10)	Hayes (25)	4,197
July 30	SEATTLE	(W) 93-82	10-1	9-1	19-2	Fowles (29)	Fowles (12)	Perkins (7)	Loyd (26)	12,432
August 3	ATLANTA	(W) 69-54	11-1	9-1	20-2	Fowles (25)	Fowles (13)	Montgomery (7)	Clarendon (18)	9,622
August 6	@ Indiana	(L) 82-84	11-1	9-2	20-3	Moore (28)	Brunson (12)	Augustus (4)	Dupree (31)	8,226
August 8	@ Atlanta	(W) 81-72	11-1	10-2	21-3	Fowles (27	Fowles (13)	Montgomery (6)	Williams (16)	4,006
August 11	LOS ANGELES	(L) 64-70	11-2	10-2	21-4	Fowles (17)	Fowles (13)	Augustus (6)	Gray (23)	11,533
August 16	@ Seattle	(L) 61-62	11-2	10-3	21-5	Moore (15)	Fowles (13)	Montgomery (4)	Loyd (16)	7,876
August 18	INDIANA	(W) 111-52	12-2	10-3	22-5	Fowles (25)	Howard/Perkins (7)	Augustus (8)	Gwathmey (12)	9,621
August 20	@ New York	(L) 61-70	12-2	10-4	22-6	Moore (22)	Fowles (12)	Augustus/Montgomery/Pierson (Charles (19) 	10,007
August 22	PH0ENIX PH0ENIX	(W) 105-69	13-2	10-4	23-6	Moore (21)	Fowles (10)	Montgomery (7)	Currie (14)	10,723
August 25	@ San Antonio	(W) 89-70	13-2	11-4	24-6	Moore (24)	Fowles (10)	Montgomery (8)	Alexander/McBride (15)	6,638
August 27	@ Los Angeles	(L) 67-78	13-2	11-5	24-7	Fowles (17)	Fowles (14)	Augustus (6)	Parker (24)	19,282
August 30	@ Indiana	(W) 80-69	13-2	12-5	25-7	Moore (18)	Fowles (13)	Augustus/Howard/Moore (3)) Wheeler (17)	7,625
September 1	CHICAGO	(W) 110-87	14-2	12-5	26-7	Fowles (27)	Fowles (12)	Moore (9)	Copper (21)	9,709
September 3	WASHINGTON	(W) 86-72	15-2	12-5	27-7	Moore (26)	Fowles (8)	Fowles (5)	Toliver (20)	10,321





NO.	PLAYER	POS	HT	WT	BIRTHDATE	COLLEGE	YEARS
33	Seimone Augustus	G	6-0	166	April 30, 1984	Louisiana State '06	11
32	Rebekkah Brunson	F	6-2	185	December 11, 1981	Georgetown '04	13
51	Anna Cruz	G	5-9	136	October 27, 1986	Spain	3
34	Sylvia Fowles	С	6-6	212	October 6, 1985	Louisiana State '08	9
24	Keisha Hampton	F	6-1	171	February 22, 1990	DePaul '12	1
3	Natasha Howard	F	6-2	171	September 2, 1991	Florida State '14	3
4	Janel McCarville	С	6-2	225	November 3, 1982	Minnesota '05	9
21	Renee Montgomery	G	5-7	143	December 2, 1986	Connecticut '09	8
23	Maya Moore	F	6-0	178	June 11, 1989	Connecticut '11	6
7	Jia Perkins	G	5-8	168	February 23, 1982	Texas Tech '04	13
13	Lindsay Whalen	G	5-9	168	May 9, 1982	Minnesota '04	13

HEAD COACH: Cheryl Reeve (LaSalle)

ASSOCIATE HEAD COACH: Jim Petersen (Minnesota)

ASSISTANT COACHES: Shelley Patterson (Washington State)

TRAINERS: Chuck Barta (Wisconsin-La Crosse), Kate Taber (University of Iowa)

				F	IELD GOAL	_5	3	3-POINT F	G	F	REE THR	ROWS	F	REBOUN	DS								
PLAYER	G	GS	MIN	FG	FGA	PCT	FG	FGA	PCT	FT	FTA	PCT	OFF	DEF	TOT	AST	PF	DQ	STL	TO	BLK	PTS	AVG
Moore	34	34	1009	223	498	.448	65	161	.404	145	167	.868	43	132	175	142	88	0	53	79	25	656	19.3
Fowles	34	34	969	182	306	.595	0	0		109	152	.717	84	206	290	42	101	1	45	63	61	473	13.9
Augustus	29	29	765	138	300	.460	13	39	.333	37	46	.804	14	70	84	71	43	0	15	55	11	326	11.2
Whalen	32	32	786	123	240	.513	3	11	.273	66	74	.892	15	68	83	123	50	0	19	47	0	315	9.8
Montgomery	34	2	656	87	219	.397	27	84	.321	53	64	.828	6	25	31	94	47	1	33	59	2	254	7.5
Brunson	33	33	812	92	193	.477	0	1	.000	60	70	.857	73	167	240	58	84	0	30	28	9	244	7.4
Howard	34	1	495	93	162	.574	1	5	.200	42	62	.677	41	80	121	28	99	2	23	37	27	229	6.7
Perkins	34	5	705	83	227	.366	13	57	.228	40	48	.833	21	69	90	45	47	0	31	23	7	219	6.4
McCarville	33	0	417	48	105	.457	2	11	.182	12	20	.600	22	62	84	54	52	0	20	23	11	110	3.3
Cruz	6	0	60	5	11	.455	1	1	1.000	6	6	1.000	1	5	6	12	8	0	2	2	0	17	2.8
Hampton	27	0	183	19	57	.333	12	36	.333	20	23	.870	5	5	10	10	24	0	8	10	3	70	2.6
Graves	12	0	41	2	7	.286	0	0		0	0		3	1	4	2	4	0	0	3	0	4	0.3
LYNX OPPONENTS	34 34	1	6900 6900	1095 949	2325 2278	.471 .417	137 188	406 585	.337 .321	590 531	732 668	.806 .795	328 287	890 758	1218 1045	681 521	647 702	4	279 239	460 514	156 115	2917 2617	85.8 77.0

DATE	OPPONENT	SCORE	HOME	ROAD	TOTAL	HIGH SCORING	HIGH REBOUNDS	HIGH ASSISTS	OPPONENT SCORING	ATTENDANCE
May 14	PHOENIX	(W) 95-76	1-0	0-0	1-0	Moore (27)	Fowles (14)	Moore (10)	Taurasi (18)	9, 221
May 18	@ Chicago	(W) 97-80	1-0	1-0	2-0	Fowles (24)	Fowles (13)	Augustus/Moore (6)	Delle Donne (28)	5,034
May 22	@ Seattle	(W) 78-71	1-0	2-0	3-0	Moore (17)	Moore (9)	Moore (4)	Clark (20)	9,686
May 25	@ Phoenix	(W) 85-78	1-0	3-0	4-0	Moore (34)	Brunson (10)	Whalen (7)	Taylor (25)	9, 368
May 27	INDIANA	(W) 74-71	2-0	3-0	5-0	Augustus/Whalen (12)	McCarville (9)	Moore (8)	Mitchell (16)	7, 503
May 31	@ New York	(W) 79-69	2-0	4-0	6-0	Moore (25)	Brunson (7)	Montgomery (4)	Charles (23)	7,356
June 4	DALLAS	(W) 80-63	3-0	4-0	7-0	Fowles (16)	Brunson (8)	Whalen (8)	Powers (20)	7, 634
June 7	PHOENIX	(W) 89-81	4-0	4-0	8-0	Moore/Fowles (21)	Brunson (9), Brunson (4)	Montgomery/Moore (4)	Griner/Bonner (14)	7, 207
June 10	@ Atlanta	(W) 110-78	4-0	5-0	9-0	Moore (19)	Fowles (11)	Montgomery/Perkins (5)	Hayes (23)	5,368
June 11	@ Washington	(W) 83-76	4-0	6-0	10-0	Augustus (21)	Brunson (12)	Moore (5)	Meesseman (19)	7, 751
June 14	INDIANA	(W) 87-63	5-0	6-0	11-0	Moore (16)	Moore/Fowles (8)	Whalen (6)	Larkins (12)	7, 623
June 19	@ Seattle	(W) 96-84	5-0	7-0	12-0	Moore (18)	Moore (7)	Montgomery (10)	Stewart (21)	5,749
June 21	@ Los Angeles	(W) 72-69	5-0	8-0	13-0	Augustus (13)	Fowles (11)	Montgomery/McCarville (4)	Toliver (20)	9,112
June 24	LOS ANGELES	(L) 76-94	5-1	8-0	13-1	Moore (28)	Fowles (11)	Moore (4)	Toliver (25)	13,003
June 26	@ Washington	(L) 63-87	5-1	8-1	13-2	Montgomery (15)	Perkins (6)	Augustus (5)	Meesseman (20)	6,322
June 29	NEW YORK	(L) 92-95 (OT)	5-2	8-1	13-3	Moore (24)	Brunson (10)	Brunson (5)	Rodgers (30)	7,721
July 2	SAN ANTONIO	(W) 91-68	6-2	8-1	14-3	Howard (21)	Brunson (12)	Moore (5)	Alexander (11)	7, 534
July 5	CHICAGO	(W) 87-82	7-2	8-1	15-3	Moore (33)	Brunson (8)	McCarville (6)	Delle Donne (38)	7, 433
July 7	@ Connecticut	(L) 89-93 (OT)	7-2	8-2	15-4	Moore (40)	Moore (8)	Perkins (6)	Bentley (24)	6,739
July 9	DALLAS	(W) 93-56	8-2	8-2	16-4	Whalen (22)	Fowles (10)	Moore (7)	Powers/Phillips (9)	7,613
July 12	@ San Antonio	(W) 81-57	8-2	9-2	17-4	Moore (2)	Fowles (8)	Moore (7)	Jefferson (14)	11, 171
July 15	NEW YORK	(W) 88-70	9-2	9-2	18-4	Augustus (20)	Augustus (7)	Whalen (8)	Charles (15)	8,123
July 17	@ Dallas	(W) 98-97 (OT)	9-2	10-2	19-4	Moore (20)	Fowles (19)	Moore (6)	Pierson (21)	5,752
July 20	ATLANTA	(W) 83-65	10-2	10-2	20-4	Augustus (19)	Brunson (12)	Augustus (5)	Clarendon (11)	16,132
July 22	SEATTLE	(W) 79-72	11-2	10-2	21-4	Moore (21)	Fowles (12)	Montgomery (6)	Stewart (18)	12,124
August 26	@ Connecticut	(L) 80-84	11-2	10-3	21-5	Whalen/Fowles (16)	Brunson (11), Moore (3)	Whalen (3)	A. Thomas (15)	7,381
August 28	SEATTLE	(W) 92-80	12-2	10-3	22-5	Whalen (24)	Fowles (11)	Howard (4)	Loyd (20)	11,834
September 2	WASHINGTON	(W) 75-69	13-2	10-3	23-5	Moore (27)	Fowles (17)	Whalen/McCarville (4)	Hill (15)	7,523
September 4	CONNECTICUT	(W) 93-79	14-2	10-3	24-5	Moore (24)	Fowles (8)	Whalen (6)	Bentley (16)	7,632
September 6	@ Los Angeles	(W) 77-74	14-2	11-3	25-5	Fowles (21)	Brunson (11)	Whalen/Moore/Fowles (3)	Gray (20)	7,224
September 11	@ San Antonio	(W) 81-76	14-2	12-3	26-5	Augustus (20)	Brunson (11)	Moore (6)	Jefferson (26)	5,705
September 13	@ Chicago	(L) 97-98 (OT)	14-2	12-4	26-6	Moore (27)	Howard/Fowles (7)	Moore (5)	Pondexter (24)	6,050
September 16	@ Indiana	(W) 82-75	14-2	13-4	27-6	Moore (15)	Brunson (9)	Montgomery/Cruz (4)	Coleman (19)	8,663
September 17	ATLANTA	(W) 95-87	15-2	13-4	28-6	Fowles (30)	Howard (9)	Moore (8)	McCoughtry (18)	11,663

AUGUSTUS BROWN CHRISTMAS-KELLY COATES COLLIER DANTAS FOWLES MOORE ROBINSON SHEPARD



2015 SEASON



NO.	PLAYER	POS	HT	WT	BIRTHDATE	COLLEGE	YEARS
33	Seimone Augustus	G	6-0	166	April 30,1984	LSU	9
32	Rebekkah Brunson	F	6-3	184	December 11,1981	Georgetown	11
51	Anna Cruz	G	5-9	155	October 27,1986	Spain	1
34	Sylvia Fowles	С	6-6	200	October 6,1989	LSU	7
3	Kalana Greene	G	5-10	170	July 13,1987	Connecticut	6
15	Asjha Jones	F	6-2	187	July 1,1980	Connecticut	12
1	Shae Kelley	F	6-1	166	September 29, 1991	Minnesota	R
20	Tricia Liston	F	6-0	181	February 20, 1991	Duke	1
21	Renee Montgomery	G	5-7	143	December 2,1986	Connecticut	6
23	Maya Moore	F	6-0	176	June 11,1989	Connecticut	4
14	Devereaux Peters	F	6-2	167	October 8,1989	Notre Dame	3
13	Lindsay Whalen	G	5-9	161	May 9,1982	Minnesota	11

HEAD COACH: Cheryl Reeve (LaSalle)
ASSISTANT COACHES: Jim Petersen (Minnesota), Shelley Patterson (Washington State)
TRAINERS: Chuck Barta (Wisconsin-La Crosse), Kate Taber (University of Iowa)

					FIELD GO	ALS		3-POIN	TFG		FREE	THROWS		REB	OUNDS								
PLAYER	G	GS	MIN	FG	FGA	PCT	FG	FGA	PCT	FT	FTA	PCT	OFF	DEF	TOT	AST	PF	DQ	STL	TO	BLK	PTS	AVG
Moore	33	33	1102	238	566	.420	69	192	.359	136	159	.855	62	159	221	116	94	0	54	77	26	681	20.6
Fowles	18	18	521	103	203	.507	0	0		69	94	.734	41	109	150	15	43	0	18	32	28	275	15.3
Augustus	16	16	481	96	218	.440	3	23	.130	26	26	1.000	9	37	46	39	17	0	8	20	6	221	13.8
Whalen	29	29	874	121	262	.462	6	14	.429	67	76	.882	14	71	85	125	55	1	12	61	3	315	10.9
Cruz	22	17	640	73	154	.474	9	36	.250	22	28	.786	10	70	80	67	42	0	22	48	4	177	8.0
Brunson	34	34	945	105	230	.457	1	4	.250	54	65	.831	87	189	276	62	72	0	38	53	26	265	7.8
Montgomery (TOT)	36	7	644	83	223	.372	33	107	.308	30	37	.811	7	46	53	99	60	0	29	53	4	229	6.4
Montgomery (MIN)	19	5	341	43	117	.368	13	56	.232	10	14	.714	4	18	22	48	25	0	13	19	1	109	5.7
Dantas	16	4	267	36	62	.581	2	3	.667	15	19	.789	10	43	53	19	36	0	4	18	5	89	5.6
Jones	31	12	541	76	185	.411	0	4	.000	18	30	.600	25	61	86	51	69	0	16	36	15	170	5.5
Greene (TOT)	13	6	242	19	56	.339	2	14	.143	12	14	.857	6	29	35	11	19	0	9	3	3	52	4.0
Greene (MIN)	2	0	24	0	4	.000	0	1	.000	4	6	.667	1	2	3	3	1	0	1	0	0	4	2.0
Liston	31	2	372	34	81	.420	27	63	.429	10	10	1.000	5	27	32	24	24	0	8	8	1	105	3.4
Peters	33	0	481	44	98	.449	3	8	.375	13	15	.867	30	82	112	28	37	0	7	30	30	104	3.2
O'Neill	13	0	101	8	23	.348	5	9	.556	8	8	1.000	2	12	14	10	9	0	3	10	1	29	2.2
Wright	7	0	80	4	20	.200	1	6	.167	6	7	.857	1	5	6	8	7	0	2	7	1	15	2.1
Gray	10	0	37	3	7	.429	0	0		0	3	.000	2	8	10	1	5	0	2	4	2	6	0.6
Kelley	8	0	19	0	3	.000	0	0		1	2	.500	0	3	3	1	1	0	1	1	0	1	0.1
LYNX OPPONENTS	34 34	- 1	6825 6825	984 935	2233 2256	.441 .414	139 173	419 556	.332 .311	459 396	562 481	.817 .823	303 270	896 853	1199 1123	617 571	537 601	1 2	209 231	446 433	149 139	2566 2439	75.5 71.7

DATE	OPPONENT	SCORE	HOME	ROAD	TOTAL	HIGH SCORING	HIGH REBOUNDS	HIGH ASSISTS	OPPONENT SCORING	ATTENDANCE
June 5	TULSA	(W) 83-75	1-0	0-0	1-0	Whalen (26)	Brunson (18)	Whalen (6)	Pierson (18)	9,020
June 6	@Indiana	(W) 78-69	1-0	1-0	2-0	Whalen (17)	Moore (10)	Whalen (5), Brunson (10)	Coleman (16)	9,034
June 11	SEATTLE	(W) 94-70	2-0	1-0	3-0	Liston (15)	Brunson (8)	Whalen (7)	Bird (12)	8,132
June 14	@Phoenix	(L) 66-81	2-0	1-1	3-1	Augustus/Moore (17)	Moore (7)	Whalen (3)	Bonner (22)	9,294
June 16	@Los Angeles	(W) 67-52	2-0	2-1	4-1	Moore (22)	Brunson (7)	Whalen (7)	Lavender (12)	6,968
June 19	@San Antonio	(W) 74-59	2-0	3-1	5-1	Augustus (18)	Brunson (9)	Augustus (4)	Perkins (16)	3,968
June 21	TULSA	(L) 78-86	2-1	3-1	5-2	Brunson (18)	Brunson (9)	Moore (6)	Diggins (26)	8,823
June 25	@Seattle	(W) 76-73	2-1	4-1	6-2	Augustus (24)	Moore (7)	Whalen (6), Brunson (7)	O'Hea (17)	5,627
June 27	PHOENIX	(W) 71-56	3-1	4-1	7-2	Whalen/Moore (21)	Brunson (13)	Moore (6)	Bonner (18)	9,113
July 3	SEATTLE	(W) 82-57	4-1	4-1	8-2	Moore (23)	Moore (11)	Augustus/Whalen (4)	Langhorne/Bird (10)	7,523
July 10	@Chicago	(L) 83-90	4-1	4-2	8-3	Moore (29)	Moore (10)	Whalen (7)	Pondexter/ Delle Donne (24)	6.709
July 12	SAN ANTONIO	(W) 66-49	5-1	4-2	9-3	Moore (20)	Moore (9)	Whalen (5)	Hamby (13)	8,951
July 14	@Connecticut	(W) 85-79	5-1	5-2	10-3	Moore (26)	Moore (7)	Whalen (6)	Bentley (22)	6,246
July 17	CHICAGO	(W) 84-66	6-1	5-2	11-3	Moore (29)	Brunson (12)	Whalen (6)	Breland (17)	9,033
July 19	@Tulsa	(W) 79-72	6-1	6-2	12-3	Moore (32)	Brunson (13)	Moore/Cruz (5)	Williams (19)	5,987
July 22	CONNECTICUT	(L) 77-78 (OT)	6-2	6-2	12-4	Moore (25)	Brunson (15)	Moore/Jones (5)	Stricklen (15)	17,414
July 29	LOS ANGELES	(W) 82-76	7-2	6-2	13-4	Moore (27)	Moore (7)	Whalen (6), Brunson (7)	Lavender (15)	8,913
July 31	ATLANTA	(W) 86-70	8-2	6-2	14-4	Moore (21)	Moore (10)	Montgomery (9)	Hayes (15)	9,134
August 1	@Tulsa	(W) 86-80	8-2	7-2	15-4	Moore (20)	Brunson (12)	Whalen (4), Jones (4)	Williams (35)	4.776
August 4	@Los Angeles	(L) 61-83	8-2	7-3	15-5	Whalen/Moore (13)	Brunson (9)	Cruz (4)	Parker (18)	8.746
August 7	@Phoenix	(L) 66-73	8-2	7-4	15-6	Moore (17)	Moore (6)	Whalen (5), Brunson (6)	Xargay/Bonner (15)	10,120
August 9	LOS ANGELES	(W) 72-64	9-2	7-4	16-6	Moore (20)	Fowles (9)	Jones (4)	Ogwumike (18)	9,021
August 11	SAN ANTONIO	(W) 83-76	10-2	7-4	17-6	Moore (32)	Moore (9)	Whalen (9)	McBride (24)	8,851
August 14	@Atlanta	(W) 84-82	10-2	8-4	18-6	Moore (36)	Fowles (8)	Whalen (8)	McCoughtry (32)	5,890
August 16	@Washington	(L) 69-77	10-2	8-5	18-7	Fowles (15)	Fowles (11)	Whalen/Moore (4)	Latta (20)	7.400
August 19	WASHINGTON	(L) 61-79	10-3	8-5	18-8	Fowles (13)	Brunson (11)	Moore/Brunson (4)	Lawson (20)	9,032
August 21	@San Antonio	(W) 78-61	10-3	9-5	19-8	Moore (18)	Fowles (12)	Whalen (10)	Perkins (16)	4,298
August 23	@Phoenix	(L) 67-79	10-3	9-6	19-9	Moore (17)	Fowles (12)	Brunson (5)	Bonner (21)	9,492
August 28	@New York	(L) 68-81	10-3	9-7	19-10	Moore (25)	Fowles (10)	Whalen (4)	Prince (22)	10,059
August 30	PHOENIX	(W) 71-61	11-3	9-7	20-10	Moore (28)	Fowles (13)	Moore (5)	Bonner (15)	9,123
September 4	INDIANA	(W) 81-65	12-3	9-7	21-10	Fowles (18)	Fowles (14)	Montgomery (7)	Coleman (16)	9,034
September 6	NEW YORK	(L) 71-75	12-4	9-7	21-11	Moore (23)	Brunson (9)	Montgomery (7), Fowles (9)	Prince/Charles (18)	9,121
September 8	SEATTLE	(W) 73-67	13-4	9-7	22-11	Moore (20)	Brunson (8)	Cruz (8)	Langhorne (14)	8,951
September 11	@Seattle	(L) 64-78	13-4	9-8	22-12	Fowles (21)	Fowles (12)	Montgomery (4)	Mosqueda-Lewis (16)	7.012
- 50.0	_ 0000	(-) 0		0 0			. 3			.,







NO.	PLAYER	POS	HT	WT	BIRTHDATE	COLLEGE	YEARS
33	Seimone Augustus	G	6-0	166	April 30, 1984	LSU	8
32	Rebekkah Brunson	F	6-3	184	December 11, 1981	Georgetown	10
33	Damiris Dantas	F	6-4	190	November 17, 1992	Brazil	R
20	Tricia Liston	F	6-0	181	February 20, 1991	Duke	R
4	Janel McCarville	F/C	6-2	215	November 3, 1982	Minnesota	7
3	Nadirah McKenith	G	5-7	155	September 6, 1991	St. John's (NY)	1
23	Maya Moore	F	6-0	176	June 11, 1989	Connecticut	3
14	Devereaux Peters	F	6-2	167	October 8, 1989	Notre Dame	2
31	Asia Taylor	F	6-1	165	August 22, 1991	Louisville	R
13	Lindsay Whalen	G	5-9	161	May 9, 1982	Minnesota	10
5	Tan White	G	5-7	154	September 27, 1982	Mississippi State	9
22	Monica Wright	G/F	5-10	170	July 15,1988	Virginia	4

HEAD COACH: Cheryl Reeve (LaSalle)
ASSISTANT COACHES: Jim Petersen (Minnesota), Shelley Patterson (Washington State)
TRAINERS: Chuck Barta (Wisconsin-La Crosse), Keith Uzpen (Minnesota State-Mankato)

				F	IELD GOAL	.5	3	3-POINT F	G	F	REE THR	OWS	I	REBOUNI	DS								
PLAYER	G	GS	MIN	FG	FGA	PCT	FG	FGA	PCT	FT	FTA	PCT	OFF	DEF	TOT	AST	PF	DQ	STL	TO	BLK	PTS	AVG
M. Moore	34	34	1181	295	613	.481	62	185	.335	160	181	.884	72	204	276	116	87	0	64	81	28	812	23.9
Augustus	24	24	749	170	333	.511	12	36	.333	44	52	.846	13	74	87	58	23	0	10	39	2	396	16.5
Whalen	34	34	1040	180	375	.480	1	10	.100	117	152	.770	21	121	142	189	55	0	29	62	2	478	14.1
McCarville	34	34	920	107	234	.457	8	24	.333	48	65	.738	38	126	164	105	79	1	41	58	29	270	7.9
Brunson	11	11	303	32	81	.395	0	0		15	21	.714	27	63	90	17	20	0	3	10	8	79	7.2
Dantas	30	23	655	71	139	.511	1	1	1.000	38	50	.760	46	106	152	36	62	0	15	24	11	181	6.0
Wright	24	3	441	52	124	.419	5	18	.278	31	42	.738	6	46	52	50	51	1	17	36	8	140	5.8
White	34	1	604	64	160	.400	22	66	.333	17	23	.739	11	51	62	38	68	0	30	31	5	167	4.9
Peters	28	0	504	54	122	.443	0	0		14	19	.737	31	72	103	48	69	0	22	30	28	122	4.4
A. Taylor	22	0	173	21	40	.525	0	0		18	24	.750	12	18	30	10	34	0	4	16	0	60	2.7
Liston	25	0	181	18	45	.400	14	30	.467	4	6	.667	3	25	28	8	13	0	1	3	3	54	2.2
L. Moore	12	0	102	3	15	.200	3	9	.333	4	6	.667	0	9	9	14	9	0	4	3	0	13	1.1
McKenith	6	0	24	1	4	.250	0	0		2	2	1.000	0	4	4	1	2	0	1	1	0	4	0.7
LYNX OPPONENTS	34 34	-	6875 6875	1068 990	2285 2339	.467 .423	128 216	379 625	.338 .346	512 428	643 548	.796 .781	280 308	919 799	1199 1107	690 600	572 632	2 2	241 230	419 440	124 140	2276 2624	81.6 77.2

DATE	OPPONENT	SCORE	HOME	ROAD	TOTAL	HIGH SCORING	HIGH REBOUNDS	HIGH ASSISTS	OPPONENT SCORING	ATTENDANCE
May 16	@ Washington	(W) 89-77	0-0	1-0	1-0	M. Moore (34)	Dantas (12)	Whalen (8)	Latta (25)	7,395
May 18	CONNECTICUT	(W) 90-87 (OT)	1-0	1.0	2-0	M. Moore (33)	M. Moore (12)	Whalen (4)	Ogwumike (25)	9,434
May 23	@ Tulsa	(W) 94-93	1-0	2-0	3-0	M. Moore (38)	M. Moore (13)	Whalen (5)	Diggins (21)	7, 256
May 24	NEW YORK	(W) 87-82	2-0	2-0	4-0	M. Moore (30)	Dantas (8)	McCarville (6)	Charles (24)	8,323
May 26	@ Chicago	(W) 75-72	2-0	3-0	5-0	Whalen (22)	McCarville (12)	Whalen (4)	Breland/Delle Donne (16)	6,058
May 30	SAN ANTONIO	(W) 88-72	3-0	3-0	6-0	M. Moore (26)	M. Moore (9)	M. Moore/McCarville (5)	Perkins (15)	8,734
June 1	@ San Antonio	(W) 87-79	3-0	4-0	7-0	Augustus (25)	M. Moore (9)	Whalen (10)	Perkins (16)	5,098
June 6	@ Seattle	(L) 62-65	3-0	4-1	7-1	Augustus/M. Moore (12)	Dantas (8)	Tied with (2), Langhorne (13)	Wright (13)	6,836
June 8	@ Los Angeles	(W) 85-72	3-0	5-1	8-1	Augustus (26)	M. Moore (13)	Whalen (7)	Parker (24)	8,770
June 13	@ Atlanta	(L) 82-85	3-0	5-2	8-2	Whalen (22)	M. Moore (9)	Augustus (6)	McCoughtry (23)	6,684
June 15	PHOENIX	(L) 72-80	3-1	5-2	8-3	M. Moore (14)	Dantas (12)	Whalen (5)	Taurasi (21)	8,957
June 17	@ Los Angeles	(W) 94-77	3-1	6-2	9-3	M. Moore (31)	Peters (6)	McCarville (8)	Beard (18)	9,636
June 18	@ Phoenix	(L) 79-92	3-1	6-3	9-4	M. Moore (36)	Whalen/M. Moore (4)	Whalen (5)	Griner (27)	8,963
June 20	WASHINGTON	(W) 75-65	4-1	6-3	10-4	M. Moore (20)	M. Moore (10)	Whalen/M. Moore (7)	Lawson (14)	8,813
June 22	INDIANA	(W) 83-77	5-1	6-3	11-4	M. Moore (25)	Peters/M. Moore (6)	Whalen (5)	Christmas (18)	8,704
June 27	@ Seattle	(L) 71-81	5-1	6-4	11-5	M. Moore (20)	M. Moore (10)	Whalen (4)	Little (31)	6,547
June 29	SEATTLE	(W) 74-69	6-1	6-4	12-5	McCarville (22)	M. Moore (8)	M. Moore (7)	Bird (21)	8,814
July 3	SAN ANTONIO	(W) 91-84	7-1	6-4	13-5	Whalen (22)	McCarville (9)	Whalen (7)	McBride (17)	7,622
July 6	@ New York	(L) 80-87	7-1	6-5	13-6	M. Moore (25)	M. Moore (8)	Whalen (5)	Charles (32)	8,151
July 8	LOS ANGELES	(W) 83-72	8-1	6-5	14-6	M. Moore (30)	Whalen (9)	Peters (6)	Lavender (17)	7,920
July 10	@ Tulsa	(W) 91-85	8-1	7-5	15-6	M. Moore (33)	M. Moore (11)	Whalen (10)	Diggins (21)	4,961
July 13	SEATTLE	(W) 77 60	9-1	7-5	16-6	M. Moore (26)	M. Moore (12)	Whalen (7)	Little (17)	9,114
July 16	TULSA	(W) 93-82	10-1	7-5	17-6	M. Moore (32)	Dantas (11)	Whalen/M. Moore (5)	Diggins (19)	16,413
July 22	ATLANTA	(W) 112-108 (20T)	11-1	7-5	18-6	M. Moore (48)	Brunson (12)	Whalen (9)	Lyttle (26)	9,332
July 25	SAN ANTONIO	(W) 88-78	12-1	7-5	19-6	Augustus (17)	M. Moore (8)	Augustus (6)	Robinson (15)	9,104
July 27	@ Connecticut	(W) 76-65	12-1	8-5	20-6	M. Moore (17)	Brunson (10)	M. Moore (4)	Bone (15)	8,019
July 31	PHOENIX	(W) 75-67	13-1	8-5	21-6	M. Moore (20)	Brunson (12)	Whalen/McCarville (5)	Griner (18)	9,513
August 2	@Tulsa	(W) 84-75	13-1	9-5	22-6	M. Moore (40)	Brunson (9)	Whalen (7)	Sims (25)	6,339
August 5	@ Indiana	(W) 66-64	13-1	10-5	23-6	Augustus (18)	M. Moore (12)	M. Moore (6)	Christmas (15)	6,556
August 7	CHICAGO	(W) 74-64	14-1	10-5	24-6	M. Moore (17)	Brunson (6)	Augustus (5)	Quigley (20)	9,222
August 9	@ Phoenix	(L) 80-82	14-1	10-6	24-7	M. Moore (30)	Brunson (7)	Whalen/McCarville (4)	Taurasi (24)	12,370
August 12	LOS ANGELES	(L) 63-71	14-2	10-6	24-8	M. Moore (20)	M. Moore/Brunson (7)	Whalen (5)	Toliver (29)	9,132
August 15	@ San Antonio	(L) 76-92	14-2	10-7	24-9	M. Moore (20)	Peters/McCarville/Brunson (6)	Whalen (6)	Perkins (23)	12,659
August 16	TULSA	(W) 80- 63	15-2	10-7	25-9	M. Moore (19)	M. Moore (12)	Whalen (9)	Sims (31)	9,505





NO.	PLAYER	POS	HT	WT	BIRTHDATE	COLLEGE	YEARS
33	Seimone Augustus	G	6-0	166	April 30, 1984	LSU	7
32	Rebekkah Brunson	F	6-3	184	December 11,1981	Georgetown	9
6	Amber Harris	F	6-5	202	January 16,1988	Xavier	2
12	Rachel Jarry	G/F	6-1	176	December 21,1991	Australia	R
4	Janel McCarville	F/C	6-2	215	November 3,1982	Minnesota	6
00	Lindsey Moore	G	5-8	153	June 3,1991	Nebraska	R
23	Maya Moore	F	6-0	176	June 11,1989	Connecticut	2
14	Devereaux Peters	F	6-2	167	October 8, 1989	Notre Dame	1
15	Ta'Shauna Rodgers	G	5-9	160	December 8,1989	Georgetown	R
13	Lindsay Whalen	G	5-9	161	May 9,1982	Minnesota	9
22	Monica Wright	G/F	5-10	170	July 15,1988	Virginia	3

HEAD COACH: Cheryl Reeve (LaSalle)
ASSISTANT COACHES: Jim Petersen (Minnesota), Shelley Patterson (Washington State)
TRAINERS: Chuck Barta (Wisconsin-La Crosse), Keith Uzpen (Minnesota State-Mankato)

				FIELD GOALS				3-POINT	FG	1	FREE THRO)WS		REBOUN	DS								
PLAYER	G	GS	MIN	FG	FGA	PCT	FG	FGA	PCT	FT	FTA	PCT	OFF	DEF	TOT	AST	PF	DQ	STL	TO	BLK	PTS	AVG
M. Moore	34	34	1068	233	458	.509	72	159	.453	90	102	.882	59	151	210	101	97	2	59	57	33	628	18.5
Augustus	31	31	922	213	413	.516	20	69	.290	58	66	.879	24	74	98	76	33	0	18	45	18	504	16.3
Whalen	34	34	1005	198	407	.486	1	9	.111	108	138	.783	22	126	148	197	67	0	26	74	2	505	14.9
Brunson	33	33	965	147	296	.497	1	1	1.000	56	88	.636	89	205	294	50	70	1	42	39	29	351	10.6
Wright	33	3	743	110	257	.428	10	39	.256	68	86	.791	20	76	96	76	90	1	34	58	6	298	9.0
McCarville	32	32	700	79	162	.488	6	14	.429	37	46	.804	38	99	137	92	59	1	32	42	21	201	6.3
Peters	34	2	631	59	149	.396	0	0		23	37	.852	52	104	156	37	56	0	24	30	34	141	4.1
Harris	30	1	263	27	72	.375	2	14	.143	15	21	.714	11	33	44	20	26	0	4	15	6	71	2.4
Rodgers	28	0	212	19	60	.317	10	32	.313	4	7	.571	11	29	40	14	32	0	15	12	9	52	1.9
Jarry	27	0	184	16	36	.444	6	10	.600	7	9	.778	7	12	19	11	27	0	5	13	4	45	1.7
L. Moore	23	0	130	8	31	.258	3	12	.250	3	4	.750	0	13	13	24	5	0	3	12	0	22	1.0
LYNX OPPONENTS	34 34	1	6825 6825	1109 917	2341 2265	.474 .405	131 185	359 581	.365 .318	469 481	594 618	.790 .778	333 316	922 780	1255 1096	698 562	562 598	5 4	262 203	412 485	162 115	2818 2500	82.9 73.5





DATE	OPPONENT	SCORE	HOME	ROAD TOTA	L	HIGH SCORING	HIGH REBOUNDS	HIGH ASSISTS	OPPONENT SCORING	ATTENDANCE
June 1	CONNECTICUT	(W) 90-74	1-0	0-0	1-0	M. Moore (26)	M. Moore/Peters (7)	M. Moore/Wright (5)	Charles/Lawson(22)	9,223
June 6	PHOENIX	(W) 99-79	2-0	0-0	2-0	M. Moore (22)	Brunson (10)	Whalen (10)	Taurasi (21)	8,511
June 8	@ Washington	(L) 80-85	2-0	0-1	2-1	M. Moore (22)	Brunson (17)	Whalen (9)	Latta (24)	7,870
June 11	SAN ANTONIO	(W) 87-72	3-0	0-1	3-1	Whalen (23)	M. Moore (9)	Whalen (6)	Johnson (16)	7,913
June 14	@ Tulsa	(W) 83-74	3-0	1-1	4-1	Brunson (19)	Brunson (13)	Augustus/M. Moore (4)	Johnson (22)	5,273
June 19	@ Phoenix	(W) 80-69	3-0	2-1	5-1	M. Moore (26)	M. Moore (16)	M. Moore (5)	Taurasi (28)	8,464
June 21	@ Los Angeles	(L) 59-87	3-0	2-2	5-2	Wright (14)	Rodgers (6)	Harris/Wright (3)	Toliver (19)	6,490
June 23	TULSA	(W) 88-79	4-0	2-2	6-2	Augustus/M. Moore (22)	Brunson (11)	Whalen (9)	Johnson (24)	8,423
June 28	LOS ANGELES	(W) 88-64	5-0	2-2	7-2	Whalen (20)	Brunson /M. Moore /Peters (9)	Whalen (6)	Parker (17)	8,814
July 2	@ Los Angeles	(L) 66-96	5-0	2-3	7-3	Whalen (19)	Brunson (12)	Whalen (4)	Parker (27)	7,856
July 7	PHOENIX	(W) 91-59	6-0	2-3	8-3	M. Moore (23)	Peters (10)	M. Moore (5)	Dupree (12)	9,104
July 9	ATLANTA	(W) 94-72	7-0	2-3	9-3	Wright (22)	Brunson (12)	Wright/Whalen (5)	McCoughtry (16)	8,623
July 11	@ Indiana	(W) 69-62	7-0	3-3	10-3	Whalen (23)	Wright (9)	Wright (4)	Zellous (14)	10,230
July 13	@ Tulsa	(W) 86-75	7-0	4-3	11-3	Whalen (25)	Brunson (12)	Whalen (11)	Williams (22)	6,171
July 19	@ San Antonio	(W) 87-71	7-0	5-3	12-3	Whalen (21)	M. Moore (8)	Whalen (7)	Adams/Johnson/Perkins (13)	7,105
July 21	@ Phoenix	(W) 82-77	7-0	6-3	13-3	Brunson (18)	Brunson (13)	Augustus/McCarville (4)	Taurasi (26)	9,806
July 24	PHOENIX	(W) 81-69	8-0	6-3	14-3	Whalen (18)	Brunson (7)	Whalen (7)	Dupree (17)	16,404
August 2	SAN ANTONIO	(W) 85-63	9-0	6-3	15-3	Augustus (18)	Brunson (12)	Whalen (8)	Christon (15)	8,733
August 4	SEATTLE	(W) 90-72	10-0	6-3	16-3	Whalen (22)	Brunson (11)	McCarville/Whalen (7)	Stricklen (24)	9,032
August 6	@ San Antonio	(W) 93-80	10-0	7-3	17-3	M. Moore (26)	M. Moore (10)	Whalen (10)	Adams (31)	5,390
August 8	WASHINGTON	(L) 75-79	10-1	7-3	17-4	M. Moore (24)	Brunson (7)	Whalen (5)	Latta (24)	8,723
August 11	@ Chicago	(L) 86-94(OT)	10-1	7-4	17-5	Augustus (26)	Whalen (10)	Whalen/Augustus (6)	Delle Donne (32)	6,297
August 16	TULSA	(L) 77-83	10-2	7-4	17-6	Augustus (29)	Peters (8)	Whalen (6)	Cambage (27)	9,422
August 18	NEW YORK	(W) 88-57	11-2	7-4	18-6	M. Moore (28)	Brunson (8)	Whalen (7)	Montgomery/K. Smith (11)	9,004
August 20	@ Atlanta	(L) 75-88	11-2	7-5	18-7	M. Moore (23)	Brunson (14)	Whalen (6)	Hayes (23)	4,855
August 22	@ Connecticut	(W) 91-77	11-2	8-5	19-7	Brunson (24)	Brunson (11)	Augustus (6)	Charles (22)	7,088
August 24	INDIANA	(W) 84-77	12-2	8-5	20-7	M. Moore (35)	Whalen (9)	Whalen (7)	Catchings (22)	9,504
August 27	@ New York	(W) 73-47	12-2	9-5	21-7	Whalen (18)	M. Moore (10)	Augustus (3)	Pondexter (13)	5,997
August 31	SEATTLE	(W) 97-74	13-2	9-5	22-7	M. Moore (30)	Wright (6)	Wright (7)	Thompson (18)	9,123
September	4 LOS ANGELES	(W) 83-74	14-2	9-5	23-7	Augustus (23)	Brunson (11)	Whalen (14)	Parker (25)	9,314
September	7 @ Seattle	(W) 75-60	14-2	10-5	24-7	Brunson (19)	McCarville/Peters (10)	McCarville/Whalen (4)	Wright (22)	8,147
September 1	0 @ Seattle	(W) 73-60	14-2	11-5	25-7	M. Moore (20)	Brunson (8)	Whalen (4)	Wright (14)	5,486
September 1	2 @ Los Angeles	(L) 84-85	14-2	11-6	25-8	Augustus (23)	Brunson (11)	Wright/Whalen (4)	Ogwumike (25)	11,553
September 1	4 CHICAGO	(W) 79-66	15-2	11-6	26-8	Whalen (23)	M. Moore (11)	M. Moore/Whalen (6)	Fowles (17)	9,613





NO.	PLAYER	POS	HT	WT	BIRTHDATE	COLLEGE	YEARS
1	Jessica Adair	С	6-4	197	December 19,1986	George Washington	2
33	Seimone Augustus	G	6-0	165	April 30, 1984	LSU	6
32	Rebekkah Brunson	F	6-3	184	December 11, 1981	Georgetown	8
6	Amber Harris	F	6-5	202	January 16, 1988	Xavier	1
8	Taj McWilliams-Franklin	F/C	6-2	195	October 20,1970	St. Edward's	13
23	Maya Moore	F	6-0	175	June 11, 1989	Connecticut	1
14	Devereaux Peters	F	6-2	170	October 8, 1989	Notre Dame	R
5	Erin Thorn	G	5-10	145	May 19, 1981	Brigham Young	9
13	Lindsay Whalen	G	5-9	160	May 9, 1982	Minnesota	8
11	Candice Wiggins	G	5-11	147	February 14,1987	Stanford	4
22	Monica Wright	G/F	5-10	171	July 15,1988	Virginia	2

HEAD COACH: Cheryl Reeve (LaSalle)
ASSISTANT COACHES: Jim Petersen (Minnesota), Shelley Patterson (Washington State)
TRAINERS: Chuck Barta (Wisconsin-La Crosse), Keith Uzpen (Minnesota State-Mankato)

					FIELD GOAL	LS		3-POINT	FG	I	REE THRO	WS		REBOUN	DS									
PLAYER	G	GS	MIN	FG	FGA	PCT	FG	FGA	PCT	FT	FTA	PCT	OFF	DEF	TOT	AST	PF	DQ	STL	TO	BLK	PTS	AVG	
Augustus	29	29	826	192	391	.491	45	103	.437	52	61	.852	16	89	105	72	31	0	27	50	6	481	16.6	
Moore	34	34	1011	199	428	.465	73	188	.388	87	99	.879	71	134	205	124	86	2	50	62	22	558	16.4	
Whalen	33	33	891	148	293	.505	13	26	.500	72	99	.727	30	107	137	178	69	0	23	68	6	381	11.5	
Brunson	31	31	837	138	273	.505	0	0		76	112	.679	108	169	277	37	71	0	37	40	29	352	11.4	
Wright	34	7	660	103	225	.458	16	44	.364	71	96	.740	18	64	82	66	69	0	35	65	6	293	8.6	
McWilliams-F	33	33	879	122	235	.519	2	5	.400	30	40	.750	55	122	177	84	75	1	34	66	46	276	8.4	
Wiggins	34	1	741	71	197	.360	58	146	.397	32	37	.865	11	62	73	67	67	0	24	61	4	232	6.8	
Peters	30	2	424	61	109	.560	0	0		36	51	.706	44	69	113	33	74	1	14	39	23	158	5.3	
Harris	27	0	240	36	89	.404	7	18	.389	15	22	.682	10	40	50	15	27	0	9	15	13	94	3.5	
Adair	19	0	168	13	37	.351	0	0		20	35	.571	11	29	40	6	28	0	3	14	4	46	2.4	
Thorn	26	0	195	17	47	.362	12	34	.353	6	6	1.000	5	19	24	24	3	0	4	13	0	52	2.0	
Wojta	1	0	4	0	2	.000	0	1	.000	0	0		1	1	2	0	2	0	0	1	0	0	0.0	
LYNX OPPONENTS	34 34	1	6875 6875	1100 947	2326 2327	.473 .407	226 222	565 678	.400 .327	497 474	658 626	.755 .757	380 339	905 713	1285 1052	706 530	602 656	4	260 267	517 493	159 105	2923 2590	86.0 76.2	



May 20	DATE	OPPONENT	SCORE	HOME	ROAD	TOTAL	HIGH SCORING	HIGH REBOUNDS	HIGH ASSISTS	OPPONENT SCORING	ATTENDANCE
May 22	May 20	PHOENIX	(W) 105-83	1-0	0-0	1-0	Augustus (19)	Brunson (9)	Three Players (5)	Houston (24)	12.611
May 24		@ New York	(W) 80-62	1-0	1-0	2-0					
May 27		LOS ANGELES	(W) 92-84	2-0	1-0	3-0	Augustus (25)	McWilliams-Franklin (8)	McWilliams-Franklin (4)		7,923
May 30		SEATTLE	(W) 84-71	3-0	1-0	4-0					
June 1		@ Washington		3-0	2-0	5-0					
June 3 SAN ANTONIO W) 33-79 4-0 3-0 7-0 Brunson/Morie (17) Brunson/Malen (8) Whalen (7) Adams (21) 7-942		@ Connecticut	(W) 85-72	3-0	3-0	6-0					
June 6 SEATTLE (W) 79-55 5-0 3-0 8-0 McWilliams-Frank (T7) Wiggins (6) Whalen (5) Wright (14) S. 263 June 9 @ Tulsa (W) 93-73 5-0 4-0 9-0 Moore (28) Brunson/McWilliams-Franklin (6) Whalen (10) Lacy (15) 5.11 June 17 @ Seattle (L) 62-65 5-0 5-0 10-0 Whalen (29) Harris/Moore (7) Augustus/Wright (3) Bonner (18) 7.394 June 17 @ Seattle (L) 62-65 5-0 5-1 10-1 Moore (14) Brunson (11) Three Players (4) Bird (21) 8.349 June 23 CHICAGO (W) 79-67 7-0 5-1 12-1 Whalen (25) Brunson (7) Whalen (8) Fowles (22) 9.267 June 23 CHICAGO (W) 79-67 7-0 5-1 12-1 Whalen (25) Brunson (7) Whalen (8) Fowles (22) 9.267 June 27 PHOENIX (W) 96-80 8-0 5-1 13-1 Augustus/Brunson (16) Brunson (13) Moore (78) Moore (78) Moore (78) July 1 @ San Antonio (L) 84-93 8-0 5-2 13-2 Wright (18) Brunson (10) Brunson (10) Brunson (10) Moore (78) Moore (78) July 7 CONNECTICUT (L) 80-86 8-1 5-3 13-4 Moore (19) Brunson (10) Brunson (4) Hammon (23) 6.568 July 10 @ Tulsa (W) 107-86 8-1 6-3 15-4 Moore (28) McWilliams-Franklin (8) Whalen (5) Lawson (22) 10,882 July 11 Walshington (W) 98-69 10-1 6-3 15-4 Moore (28) McWilliams-Franklin (18) Whalen (18) C. Johnson (30) 15,318 August 17 Walshington (W) 98-69 10-1 6-3 16-4 Augustus (20) Brunson (7) Whalen (8) Whalen (9) Little (20) 6.169 August 25 @ Atlanta (W) 84-74 11-1 8-3 19-4 Augustus (23) Brunson (13) Whalen (8) Perkins/Young (19) 6.569 August 31 TULSA (W) 98-83 13-1 8-3 21-4 Augustus (23) Brunson (14) Whalen (8) Perkins/Young (19) 6.569 August 31 TULSA (W) 98-83 13-1 8-3 21-4 Augustus (23) Brunson (19) Whalen (8) Perkins/Young (19) 6.569 August 31 TULSA (W) 98-83 13-1 8-3 21-4 Augustus (23) Brunson (18) Whalen (18) Perkins/Young (19) 6.569 August 31 TULSA		SAN ANTONIO		4-0	3-0	7-0				Adams (21)	
June 9		SEATTLE		5-0	3-0	8-0	McWilliams-Frank (17)				
June 15		@ Tulsa		5-0	4-0	9-0					
June 27 NEW YORK (W) 102-70 6-0 5-1 11-1 Moore (14) Brunson (11) Three Players (4) Bird (21) 8,349 June 23 CHICAGO (W) 79-67 7-0 5-1 12-1 Whalen (25) Brunson (7) Whalen (8) Fowles (22) 9,267 June 27 PHOENIX (W) 96-80 8-0 5-1 13-1 Augustus (7) Brunson (16) Brunson (13) Moore (40) Brunson (7) Whalen (8) Fowles (22) 9,267 June 27 PHOENIX (W) 96-80 8-0 5-1 13-1 Augustus (8) Brunson (13) Moore (Whalen (6) Bonner (23) 9,674 July 1 @ San Antonio (L) 84-93 8-0 5-2 13-2 Wright (18) Brunson (16) Brunson (13) Moore (Whalen (6) Bonner (23) 6,568 July 5 @ Los Angeles (L) 90-96 8-0 5-3 13-3 Augustus (18) Brunson (WW Whalen (6) Brunson (10) Moore (10) July 10 @ Tulsa (W) 107-86 8-1 6-3 4-4 Wignis (25) McWilliams-Franklin (8) Whalen (7) Latta (25) 6,012 July 12 TULSA (W) 89-74 9-1 6-3 15-4 Moore (28) McWilliams-Franklin (8) Whalen (7) Latta (25) 6,012 July 12 TULSA (W) 89-74 9-1 6-3 15-4 Moore (28) McWilliams-Franklin (12) Whalen (8) G. Johnson (30) 15,318 August 19 TULSA (W) 83-59 11-1 6-3 17-4 Moore (22) Brunson (7) Whalen (8) G. Johnson (30) 15,318 August 19 TULSA (W) 83-75 11-1 7-3 18-4 Augustus (22) Brunson (7) Whalen (8) Little (20) G. Johnson (17) 10,223 August 25 Ø Atlanta (W) 86-73 11-1 7-3 18-4 Augustus (22) Brunson (14) Whalen (9) Little (20) G. Johnson (17) 10,223 August 28 SAN ANTONIO (W) 96-84 (07) 12-1 8-3 20-4 Augustus (28) Brunson (14) Whalen (8) Lyttle/McCoughtry (14) 7,224 August 28 SAN ANTONIO (W) 96-84 (07) 12-1 8-3 22-4 Augustus (28) Brunson (18) Brunson (18) Whalen (8) Perkins/Young (19) 8,532 August 28 September 7 ILANTA (W) 97-93 (27) 15-1 8-3 23-4 Moore (23) Brunson (18) Brunson (18) Whalen (6) McCoughtry (30) 9,308 September 9 @ San Antonio (W) 86-64 15-1 10-4 26-5 Moore (18) Brunson (18) Whalen (6) Catchings (19) 9,523 September 17 INDIANA (W) 86-79 16-1 10-4 26-5 Moore (29) Whalen (8) Whalen (6) Catchings (19) 9,523 September 17 INDIANA (W) 86-64 16-1 11-5 27-6 Moore (19) Peters (19) Peters (19) Peters (19) Peters (19) Pet				5-0	5-0						
June 21 NEW YORK (W) 102-70 6-0 5-1 11-1 Augustus (26) Brunson/Moore (10) Augustus (8) Prodexter (30) 9,050											
June 23											
June 27						12-1					
July 1		PHOENIX		8-0	5-1	13-1					
July 5	July 1	@ San Antonio		8-0	5-2	13-2					
July 7 CONNECTICUT (L) 80-86 8-1 5-3 13-4 Moore (19) Brunson/McWilliams-Franklin (8) Whalen (5) Lawson (22) 10,882		@ Los Angeles		8-0	5-3	13-3					
July 10 @ Tulsa (W) 107-86 8-1 6-3 4-4 Wiggins (25) McWilliams-Franklin (8) Whalen (7) Latta (25) 6,012 July 12 TULSA (W) 89-74 9-1 6-3 15-4 Moore (28) McWilliams-Franklin (12) Whalen (8) G. Johnson (30) 15,318 August 17 WASHINGTON (W) 98-69 10-1 6-3 16-4 Augustus (20) Brunson (7) Whalen (9) three Players (12) 10,933 August 19 TULSA (W) 83-59 11-1 6-3 17-4 Moore (22) Moore (10) Moore (6) G. Johnson (17) 10,223 August 21 @ Seattle (W) 86-73 11-1 7-3 18-4 Augustus (22) Brunson (14) Whalen (9) Little (20) 6,169 August 25 @ Atlanta (W) 84-74 11-1 8-3 20-4 Augustus/(23) Brunson (13) Whalen (8) Lyttle/McCoughtry (14) 7,224 August 28 SAN ANTONIO (W) 96-84 (0T) 12-1 8-3 20-4 Augustus/				8-1	5-3	13-4					
July 12 TULSA (W) 89-74 9-1 6-3 15-4 Moore (28) McWilliams-Franklin (12) Whalen (8) G. Johnson (30) 15,318 August 17 WASHINGTON (W) 98-69 10-1 6-3 16-4 Augustus (20) Brunson (7) Whalen (9) three Players (12) 10,933 August 19 TULSA (W) 83-59 11-1 6-3 17-4 Moore (22) Moore (10) Moore (6) G. Johnson (17) 10,223 August 21 @ Seattlle (W) 86-73 11-1 7-3 18-4 Augustus (22) Brunson (14) Whalen (9) Little (20) 6,169 August 25 @ Atlanta (W) 84-74 11-1 8-3 19-4 Augustus/McWilliam (19) Brunson (13) Whalen (8) Lyttle/McCoughtry (14) 7,224 August 31 TULSA (W) 96-84 (0T) 12-1 8-3 20-4 Augustus/McWilliam (19) Brunson (20) Whalen (8) Perkins/Young (19) 8,532 September 4 LOS ANGELES (W) 88-77 14-1 8-3 22-4				8-1	6-3	4-4					
August 17 WASHINGTON (W) 98-69 10-1 6-3 16-4 Augustus (20) Brunson (7) Whalen (9) three Players (12) 10,933 August 19 TULSA (W) 83-59 11-1 6-3 17-4 Moore (22) Moore (10) Moore (6) G. Johnson (17) 10,223 August 21 @ Seattle (W) 86-73 11-1 7-3 18-4 Augustus (22) Brunson (14) Whalen (9) Little (20) 6.169 August 25 @ Atlanta (W) 84-74 11-1 8-3 19-4 Augustus (23) Brunson (13) Whalen (8) Lyttle/McCoughtry (14) 7,224 August 28 SAN ANTONIO (W) 96-84 (0T) 12-1 8-3 20-4 Augustus/McWilliam (19) Brunson (20) Whalen (8) Perkins/Young (19) 8,532 August 31 TULSA (W) 92-83 13-1 8-3 21-4 Three Players (19) Brunson (11) Moore (8) Williams (21) 9,213 September 4 LOS ANGELES (W) 88-77 14-1 8-3 22-4 <		TULSA	(W) 89-74	9-1	6-3	15-4		McWilliams-Franklin (12)			
August 19 TULSA (W) 83-59 11-1 6-3 17-4 Moore (22) Moore (10) Moore (6) G. Johnson (17) 10,223 August 21 @ Seattle (W) 86-73 11-1 7-3 18-4 Augustus (22) Brunson (14) Whalen (9) Little (20) 6,169 August 25 @ Atlanta (W) 84-74 11-1 8-3 19-4 Augustus (23) Brunson (13) Whalen (8) Lyttle/McCoughtry (14) 7,224 August 28 SAN ANTONIO (W) 96-84 (0T) 12-1 8-3 20-4 Augustus/McWilliam (19) Brunson (20) Whalen (8) Perkins/Young (19) 8,532 August 31 TULSA (W) 92-83 13-1 8-3 21-4 Three Players (19) Brunson (11) Moore (8) Williams (21) 9,213 September 4 LOS ANGELES (W) 88-77 14-1 8-3 22-4 Augustus/Moore (23) Moore (9) McWilliams-Franklin (5) Beard (17) 8,123 September 7 ATLANTA (W) 97-93 (20T) 15-1 8-3 23-4 </td <td></td> <td>WASHINGTON</td> <td></td> <td>10-1</td> <td>6-3</td> <td>16-4</td> <td></td> <td>Brunson (7)</td> <td></td> <td></td> <td></td>		WASHINGTON		10-1	6-3	16-4		Brunson (7)			
August 21 @ Seattle (W) 86-73 11-1 7-3 18-4 Augustus (22) Brunson (14) Whalen (9) Little (20) 6,169 August 25 @ Atlanta (W) 84-74 11-1 8-3 19-4 Augustus (23) Brunson (13) Whalen (8) Lyttle/McCoughtry (14) 7,224 August 28 SAN ANTONIO (W) 96-84 (0T) 12-1 8-3 20-4 Augustus/McWilliam (19) Brunson (20) Whalen (8) Perkins/Young (19) 8,532 August 31 TULSA (W) 92-83 13-1 8-3 21-4 Three Players (19) Brunson (11) Moore (8) Williams (21) 9,213 September 4 LOS ANGELES (W) 88-77 14-1 8-3 22-4 Augustus/Moore (23) Moore (9) McWilliams-Franklin (5) Beard (17) 8,123 September 7 ATLANTA (W) 97-93 (20T) 15-1 8-3 23-4 Moore (23) Brunson (18) Whalen (5) McCoughtry (30) 9,308 September 9 @ San Antonio (W) 81-62 15-1 9-3		TULSA		11-1	6-3	17-4					
August 25 @ Atlanta (W) 84-74 11-1 8-3 19-4 Augustus (23) Brunson (13) Whalen (8) Lyttle/McCoughtry (14) 7,224 August 28 SAN ANTONIO (W) 96-84 (0T) 12-1 8-3 20-4 Augustus/McWilliam (19) Brunson (20) Whalen (8) Perkins/Young (19) 8,532 August 31 TULSA (W) 92-83 13-1 8-3 21-4 Three Players (19) Brunson (11) Moore (8) Williams (21) 9,213 September 4 LOS ANGELES (W) 88-77 14-1 8-3 22-4 Augustus/Moore (23) Moore (9) McWilliams-Franklin (5) Beard (17) 8,123 September 7 ATLANTA (W) 97-93 (20T) 15-1 8-3 23-4 Moore (23) Brunson (18) Whalen (5) McCoughtry (30) 9,308 September 9 @ San Antonio (W) 81-62 15-1 9-3 24-4 Moore (18) Brunson/More (12) Moore (6) Young (20) 6,025 September 10 @ Chicago (L) 70-83 15-1 9-4		@ Seattle		11-1	7-3	18-4					
August 28 SAN ANTONIO (W) 96-84 (OT) 12-1 8-3 20-4 Augustus/McWilliam (19) Brunson (20) Whalen (8) Perkins/Young (19) 8,532 August 31 TULSA (W) 92-83 13-1 8-3 21-4 Three Players (19) Brunson (11) Moore (8) Williams (21) 9,213 September 4 LOS ANGELES (W) 88-77 14-1 8-3 22-4 Augustus/Moore (23) Moore (9) McWilliams-Franklin (5) Beard (17) 8,123 September 7 ATLANTA (W) 97-93 (20T) 15-1 8-3 23-4 Moore (23) Brunson (18) Whalen (5) McCoughtry (30) 9,308 September 9 © San Antonio (W) 97-93 (20T) 15-1 9-3 24-4 Moore (18) Brunson/Moore (12) Moore (6) Young (20) 6,025 September 11 @ Chicago (L) 70-83 15-1 9-4 24-5 Moore (18) Brunson/Wright (5) Moore (7) Prince (26) 4,296 September 14 @ Indiana (W) 66-64 15-1 10-4		@ Atlanta	(W) 84-74	11-1	8-3	19-4			Whalen (8)	Lyttle/McCoughtry (14)	
August 31 TULSA (W) 92-83 13-1 8-3 21-4 Three Players (19) Brunson (11) Moore (8) Williams (21) 9,213 September 4 LOS ANGELES (W) 88-77 14-1 8-3 22-4 Augustus/Moore (23) Moore (9) McWilliams-Franklin (5) Beard (17) 8,123 September 7 ATLANTA (W) 97-93 (20T) 15-1 8-3 23-4 Moore (23) Brunson (18) Whalen (5) McCoughtry (30) 9,308 September 9 © San Antonio (W) 81-62 15-1 9-3 24-4 Moore (18) Brunson/Moore (12) Moore (6) Young (20) 6,025 September 11 © Chicago (L) 70-83 15-1 9-4 24-5 Moore (18) Brunson/Wright (5) Moore (7) Prince (26) 4,296 September 14 @ Indiana (W) 66-64 15-1 10-4 25-5 Moore (15) Moore (7) Moore (5) January (16) 8,819 September 20 @ Los Angeles (L) 76-92 16-1 10-4 26-5		SAN ANTONIO	(W) 96-84 (OT)	12-1	8-3	20-4					
September 4 LOS ANGELES (W) 88-77 14-1 8-3 22-4 Augustus/Moore (23) Moore (9) McWilliams-Franklin (5) Beard (17) 8,123 September 7 ATLANTA (W) 97-93 (20T) 15-1 8-3 23-4 Moore (23) Brunson (18) Whalen (5) McCoughtry (30) 9,308 September 9 © San Antonio (W) 81-62 15-1 9-3 24-4 Moore (18) Brunson/Moore (12) Moore (6) Young (20) 6,025 September 11 © Chicago (L) 70-83 15-1 9-4 24-5 Moore (18) Brunson/Wright (5) Moore (7) Prince (26) 4,296 September 14 @ Indiana (W) 66-64 15-1 10-4 25-5 Moore (15) Moore (7) Moore (5) January (16) 8,819 September 17 INDIANA (W) 86-79 16-1 10-4 26-5 Moore (29) Whalen (8) Whalen (6) Catchings (19) 9,523 September 20 @ Los Angeles (L) 76-92 16-1 10-5 26-6 <		TULSA		13-1	8-3	21-4					
September 7 ATLANTA (W) 97-93 (2OT) 15-1 8-3 23-4 Moore (23) Brunson (18) Whalen (5) McCoughtry (30) 9,308 September 9 @ San Antonio (W) 81-62 15-1 9-3 24-4 Moore (18) Brunson/Moore (12) Moore (6) Young (20) 6,025 September 11 @ Chicago (L) 70-83 15-1 9-4 24-5 Moore (18) Brunson/Wright (5) Moore (7) Prince (26) 4,296 September 14 @ Indiana (W) 66-64 15-1 10-4 25-5 Moore (15) Moore (7) Moore (5) January (16) 8,819 September 17 INDIANA (W) 86-79 16-1 10-4 26-5 Moore (29) Whalen (8) Whalen (6) Catchings (19) 9,523 September 20 @ Los Angeles (L) 76-92 16-1 10-5 26-6 Wright (19) Peters (13) Thorn (5) Ogwumike/Parker (22) 10,217 September 21 @ Phoenix (W) 89-66 16-1 11-5 27-6 Moore		LOS ANGELES		14-1	8-3	22-4					
September 9 @ San Antonio (W) 81-62 15-1 9-3 24-4 Moore (18) Brunson/Moore (12) Moore (6) Young (20) 6,025 September 11 @ Chicago (L) 70-83 15-1 9-4 24-5 Moore (18) Brunson/Wright (5) Moore (7) Prince (26) 4,296 September 14 @ Indiana (W) 66-64 15-1 10-4 25-5 Moore (15) Moore (7) Moore (5) January (16) 8,819 September 17 INDIANA (W) 86-79 16-1 10-4 26-5 Moore (29) Whalen (8) Whalen (6) Catchings (19) 9,523 September 20 @ Los Angeles (L) 76-92 16-1 10-5 26-6 Wright (19) Peters (13) Thorn (5) Ogwumike/Parker (22) 10,217 September 21 @ Phoenix (W) 89-66 16-1 11-5 27-6 Moore (21) Peters (9) Peters (6) Bonner (17) 7,217	September 7	ATLANTA	(W) 97-93 (20T)	15-1	8-3	23-4		Brunson (18)	Whalen (5)	McCoughtry (30)	9,308
September 11 @ Chicago (L) 70-83 15-1 9-4 24-5 Moore (18) Brunson/Wright (5) Moore (7) Prince (26) 4,296 September 14 @ Indiana (W) 66-64 15-1 10-4 25-5 Moore (15) Moore (7) Moore (5) January (16) 8,819 September 17 INDIANA (W) 86-79 16-1 10-4 26-5 Moore (29) Whalen (8) Whalen (6) Catchings (19) 9,523 September 20 @ Los Angeles (L) 76-92 16-1 10-5 26-6 Wright (19) Peters (13) Thorn (5) Ogwumike/Parker (22) 10,217 September 21 @ Phoenix (W) 89-66 16-1 11-5 27-6 Moore (21) Peters (9) Peters (6) Bonner (17) 7,217		@ San Antonio			9-3	24-4					
September 14 @ Indiana (W) 66-64 15-1 10-4 25-5 Moore (T) Moore (T) Moore (5) January (16) 8,819 September 17 INDIANA (W) 86-79 16-1 10-4 26-5 Moore (29) Whalen (8) Whalen (6) Catchings (19) 9,523 September 20 @ Los Angeles (L) 76-92 16-1 10-5 26-6 Wright (19) Peters (13) Thorn (5) Ogwumike/Parker (22) 10,217 September 21 @ Phoenix (W) 89-66 16-1 11-5 27-6 Moore (21) Peters (9) Peters (6) Bonner (17) 7,217		@ Chicago	(L) 70-83	15-1	9-4	24-5		Brunson/Wright (5)			
September 17 INDIANA (W) 86-79 16-1 10-4 26-5 Moore (29) Whalen (8) Whalen (6) Catchings (19) 9,523 September 20 © Los Angeles (L) 76-92 16-1 10-5 26-6 Wright (19) Peters (13) Thorn (5) Ogwumike/Parker (22) 10,217 September 21 @ Phoenix (W) 89-66 16-1 11-5 27-6 Moore (21) Peters (9) Peters (6) Bonner (17) 7,217			(W) 66-64	15-1	10-4	25-5					
September 20 © Los Angeles (L) 76-92 16-1 10-5 26-6 Wright (19) Peters (13) Thorn (5) Ogwumike/Parker (22) 10,217 September 21 @ Phoenix (W) 89-66 16-1 11-5 27-6 Moore (21) Peters (9) Peters (6) Bonner (17) 7,217		INDIANA	(W) 86-79	16-1	10-4	26-5					
September 21 @ Phoenix (W) 89-66 16-1 11-5 27-6 Moore (21) Peters (9) Peters (6) Bonner (17) 7,217											
50ptombol 20 C 5417 million (b) Million (c) 101 101 101 101 101 101 101 101 101 10	September 23	@ San Antonio	(L) 84-99	16-1	11-6	27-7	Augustus (18)	Peters (10)	Whalen (5)	Adams (28)	8,084





NO.	PLAYER	POS	HT	WT	BIRTHDATE	COLLEGE	YEARS
1	Jessica Adair	С	6-4	206	December 19, 1986	George Washington	1
33	Seimone Augustus	F/G	6-0	168	April 30, 1984	LSU	5
32	Rebekkah Brunson	F	6-3	177	December 11, 1981	Georgetown	7
6	Amber Harris	F	6-5	215	January 16, 1988	Xavier	R
14	Alexis Hornbuckle	G	5-11	155	October 16, 1985	Tennessee	3
24	Charde Houston	F	6-0	186	April 10, 1986	Connecticut	3
8	Taj McWilliams-Franklin	F/C	6-2	195	August 20, 1970	St. Edward's	13
23	Maya Moore	F	6-0	175	June 11, 1989	Connecticut	R
13	Lindsay Whalen	G	5-9	169	May 9, 1982	Minnesota	7
11	Candice Wiggins	G	5-11	152	February 14,1987	Stanford	3
22	Monica Wright	G/F	5-10	178	July 15,1988	Virginia	1

HEAD COACH: Cheryl Reeve (LaSalle)
ASSISTANT COACHES: Jim Petersen (Minnesota), Shelley Patterson (Washington State)
TRAINERS: Chuck Barta (Wisconsin-La Crosse), Keith Uzpen (Minnesota State-Mankato)

					FIELD GOAL	LS		3-POINT	FG		FREE THRO	DWS		REBOUN	DS								
PLAYER	G	GS	MIN	FG	FGA	PCT	FG	FGA	PCT	FT	FTA	PCT	OFF	DEF	TOT	AST	PF	DQ	STL	TO	BLK	PTS	AVG
Augustus	34	34	997	231	458	.504	25	60	.417	64	74	.865	19	101	120	75	41	0	30	45	15	551	16.2
Whalen	34	34	956	179	350	.511	17	42	.405	89	122	.730	30	89	119	199	64	0	37	75	5	464	13.6
Moore	34	34	951	164	374	.439	58	157	.369	63	80	.788	57	100	157	90	92	1	48	50	16	449	13.2
Brunson	34	34	938	137	268	.511	0	0		74	111	.667	96	205	301	40	72	0	28	51	18	348	10.2
McWilliams-Franklir	1 34	33	966	116	261	.444	2	9	.222	47	61	.770	74	131	205	81	81	1	35	53	24	281	8.3
Wiggins	34	0	582	68	176	.386	49	124	.395	15	24	.625	6	57	63	50	59	0	18	30	7	200	5.9
Wright	29	0	393	53	140	.379	7	27	.259	36	48	.750	6	41	47	31	46	0	23	28	5	149	5.1
Adair	31	1	321	50	103	.485	0	0		32	49	.653	43	47	90	10	51	1	8	27	18	132	4.3
Harris	27	0	278	33	83	.398	0	0		23	31	.742	24	36	60	11	33	0	3	13	11	89	3.3
Houston	27	0	210	31	85	.365	6	23	.261	9	12	.750	10	37	47	14	34	0	9	21	2	77	2.9
Hornbuckle	29	0	208	12	32	.375	5	17	.294	2	4	.500	6	27	33	16	30	0	10	21	3	31	1.1
LYNX OPPONENTS	34 34	- 1	6800 6800	1074 896	2330 2169	.461 .413	169 231	459 653	.368 .354	454 480	616 611	.737 .786	371 268	871 757	1242 1025	617 512	603 616	3	249 204	439 508	124 121	2771 2503	81.5 73.6

AUGUSTUS BROWN CHRISTMAS-KELLY COATES COLLIER DANTAS FOWLES MOORE ROBINSON SHEPARD SIMS TALBOT TING ADDITIONAL RIGHTS



DATE	OPP	SCORE	HOME	ROAD	TOTAL	HIGH SCORING	HIGH REBOUNDS	HIGH ASSISTS	OPPONENT SCORING	ATTENDANCE
June 3	@ Los Angeles	(L) 74-82	0-0	0-1	0-1	Moore (21)	Brunson (12)	Whalen (5)	Parker (19)	13,589
June 5	LOS ANGELES	(W) 86-69	1-0	0-1	1-1	Augustus (17)	Brunson (15)	Whalen (7)	Toliver (13)	10,123
June 7	TULSA	(W) 75-65	2-0	0-1	2-1	Brunson (17)	Brunson (15)	Whalen (4)	Cambage (16)	7,713
June 9	@ Seattle	(W) 81-74	2-0	1-1	3-1	Brunson (22)	Brunson (14)	Whalen (10)	Bird (24)	6,291
June 17	atlanta	(W) 96-85	3-0	1-1	4-1	Augustus (25)	Brunson (14)	Whalen (8)	McCoughtry (27)	7,556
June 19	@ Atlanta	(W) 77-64	3-0	2-1	5-1	Augustus (19)	McWilliams-Franklin (12)	Moore/Whalen (5)	Harding (14)	7,274
June 24	@ Seattle	(L) 55-65	3-0	2-2	5-2	Augustus (17)	McWilliams-Franklin (8)	Whalen (3)	Little (16)	7,914
June 26	INDIANA	(L) 75-78	3-1	2-2	5-3	Moore (21)	Brunson (11)	Whalen (4)	Douglas (22)	7,117
June 30	@ Tulsa	(W) 101-71	3-1	3-2	6-3	Whalen (21)	McWilliams-Franklin (9)	Whalen (5)	Latta (13)	3,970
July 9	CONNECTICUT	(W) 90-67	4-1	3-2	7-3	Moore (26)	Brunson/McWilliams (10)	Whalen (8)	Montgomery (14)	8,205
July 13	PHOENIX	(L) 105-112	4-2	3-2	7-4	Augustus (22)	Brunson (16)	Whalen (6)	Taurasi (27)	11,820
July 15	@ Indiana	(W) 80-70	4-2	4-2	8-4	Brunson (20)	McWilliams-Franklin (9)	Whalen (7)	Catchings (22)	7,538
July 16	SEATTLE	(W) 69-62	5-2	4-2	9-4	Augustus (19)	Moore (9)	McWilliams-Franklin (4)	Wright (18)	7,733
July 20	@ Phoenix	(W) 106-98		5-2	10-4	Augustus (25)	Augustus/Brunson (6)	Whalen (8)	Taurasi (24)	12,118
July 26	LOS ANGELES	(W) 85-72	6-2	5-2	11-4	Augustus (22)	McWilliams-Franklin (9)	Whalen (7)	Toliver (28)	8,044
July 29	SEATTLE	(W) 92-67	7-2	5-2	12-4	Augustus/Wiggins (16)	Augustus (5)	Moore (6)	Cash (18)	7,856
July 31	@ San Antonio	(W) 70-69	7-2	6-2	13-4	Whalen (23)	Brunson (13)	Whalen (6)	Perkins (18)	7,260
August 2	PHOENIX	(W) 90-73	8-2	6-2	14-4	Moore (22)	McWilliams-Franklin (10)	Whalen (5)	Taurasi (20)	7,126
August 4	SAN ANTONIO	(W) 62-60	9-2	6-2	15-4	McWilliams-Franklin (1)	Brunson (13)	Whalen (6)	Young (18)	8,123
August 7	@ Los Angeles	(W) 84-78	9-2	7-2	16-4	Whalen (24)	Augustus/Brunson (7)	Whalen (8)	Milton-Jones (18)	13,528
August 9	@ Phoenix	(L) 80-85	9-2	7-3	16-5	Moore (28)	Brunson (11)	Whalen (6)	Taurasi (26)	6,726
August 12	@ Chicago	(W) 79-76	9-2	8-3	17-5	Whalen (16)	Brunson (11)	Whalen (6)	Fowles (28)	6,289
August 14	TULSA	(W) 82-54	10-2	8-3	18-5	Augustus (16)	Brunson (6)	Whalen (9)	Swoopes (9)	8,388
August 16	@ Connecticut	(L) 79-108	10-2	8-4	18-6	Whalen (20)	Brunson/Moore (5)	McWilliams-Franklin (3)	Montgomery (17)	9,323
August 18	@ Washington	(W) 81-62	10-2	9-4	19-6	Augustus (18)	McWilliams-Franklin (7)	Whalen (7)	Ajavon (15)	9,483
August 20	LOS ANGELES	(W) 87-68	11-2	9-4	20-6	Augustus (17)	McWilliams-Franklin (8)	Whalen (5)	Parker (18)	8,816
August 23	@Tulsa	(W) 78-72	11-2	10-4	21-6	McWilliams-Franklin (18)	Brunson (10)	McWilliams/Whalen (4)	Holt (18)	3,750
August 26	SAN ANTONIO	(W) 85-75	12-2	10-4	22-6	Augustus (19)	Brunson (8)	Whalen (9)	D. Robinson (11)	9,212
August 28	@ San Antonio	(W) 72-61	12-2	11-4	23-6	Augustus (20)	Brunson (14)	Tied (3)	Hodges (12)	7,924
August 30	WASHINGTON	(W) 73-56	13-2	11-4	24-6	Whalen (21)	Brunson (7)	Whalen (5)	Langhorne (13)	8,065
September 2	NEW YORK	(L) 62-78	13-3	11-4	24-7	Augustus (17)	Brunson (8)	Augustus (6)	Mitchell (24)	8,929
September 4	@ New York	(W) 86-68	13-3	12-4	25-7	Moore (19)	3 Tied (6)	Whalen (7)	Pierson (17)	8,247
September 8	CHICAGO	(W) 78-69	14-3	12-4	26-7	Augustus (22)	Moore/Whalen (7)	Whalen (10)	Fowles/Thorn (17)	8,781
September 11	@ Phoenix	(W) 96-90	14-3	13-4	27-7	3 Tied (15)	Adair (13)	Wright (6)	Taurasi (19)	12,666

AUGUSTUS BROWN CHRISTMAS-KELLY COATES COLLIER DANTAS FOWLES MOORE ROBINSON SHEPARD SIMS TALBOT TING ADDITIONAL RIGHTS



2010 SEASON



NO.	PLAYER	POS	HT	WT	BIRTHDATE	COLLEGE	YEARS
1	Jessica Adair	С	6-4	210	December 19, 1986	George Washington	R
21	Nicky Anosike	F/C	6-3	210	February 27, 1986	Tennessee	2
33	Seimone Augustus	F/G	6-0	168	April 30, 1984	LSU	4
32	Rebekkah Brunson	F	6-3	177	December 11, 1981	Georgetown	6
9	Quanitra Hollingsworth	С	6-5	201	November 15, 1988	Virginia Commonwealth	R
14	Alexis Hornbuckle	G	5-11	155	October 16, 1985	Tennessee	2
24	Charde Houston	F	6-0	186	April 10,1986	Connecticut	2
99	Hamchetou Maiga-Ba	F	6-2	167	April 25, 1978	Old Dominion	8
44	Kristen Mann	F	6-1	185	August 10, 1983	UC Santa Barbara	5
13	Lindsay Whalen	G	5-9	169	May 9, 1982	Minnesota	6
11	Candice Wiggins	G	5-11	152	February 14, 1987	Stanford	2
22	Monica Wright	G/F	5-10	178	July 15,1988	Virginia	R

HEAD COACH: Cheryl Reeve (LaSalle)
ASSISTANT COACHES: Jim Petersen (Minnesota), Shelley Patterson (Washington State)
TRAINERS: Chuck Barta (Wisconsin-La Crosse), Keith Uzpen (Minnesota State-Mankato)

							3-POINT	FG	1	FREE THRO)WS		REBOUN	DS									
PLAYER	G	GS	MIN	FG	FGA	PCT	FG	FGA	PCT	FT	FTA	PCT	OFF	DEF	TOT	AST	PF	DQ	STL	TO	BLK	PTS	AVG
Augustus	25	25	832	176	410	.429	36	107	.336	34	51	.667	9	72	81	47	33	0	17	35	7	422	16.9
Wiggins	8	7	238	30	74	.405	21	46	.457	29	30	.967	7	15	22	17	21	1	14	19	0	110	13.8
Whalen	33	33	1110	134	327	.410	15	66	.227	133	148	.899	31	100	131	184	85	2	46	76	5	416	12.6
Houston	34	8	758	153	368	.416	46	126	.365	50	71	.704	32	106	138	46	70	0	43	68	20	402	11.8
Brunson	30	30	915	117	273	.429	0	1	.000	106	160	.663	120	190	310	23	91	0	36	49	29	340	11.3
Wright	34	24	866	139	376	.370	32	94	.340	68	83	.819	29	68	97	50	101	2	34	67	7	378	11.1
Anosike	31	30	928	83	223	.372	0	0		119	154	.773	82	130	212	60	91	1	62	66	32	285	9.2
McCants	17	4	268	33	84	.393	11	37	.297	18	29	.621	21	20	41	16	37	0	10	14	2	95	5.6
Adair	1	0	14	1	1	1.000	0	0		3	4	.750	4	4	8	0	4	0	0	0	0	5	5.0
Hornbuckle (TOT)	28	10	510	44	129	.341	14	49	.286	24	30	.800	21	51	72	57	71	1	41	39	13	126	4.5
Hornbuckle (MN)	13	0	194	13	46	.283	4	24	.167	9	12	.750	8	12	20	17	31	1	18	12	3	39	3.0
Maiga-Ba	34	9	467	43	112	.384	0	1	.000	22	33	.667	35	43	78	31	54	0	13	36	5	108	3.2
Martinez	15	0	128	6	33	.182	3	20	.150	12	18	.667	0	11	11	11	22	0	5	12	0	27	1.8
Hollingsworth	25	0	182	14	37	.378	0	0		15	25	.600	13	31	44	4	38	0	5	21	1	43	1.7
Mann	5	0	15	1	6	.167	1	4	.250	0	0		0	0	0	0	0	0	0	0	0	3	0.6
Marginean	4	0	12	1	5	.200	0	0		0	0		3	1	4	1	2	0	1	1	1	2	0.5
LYNX OPPONENTS	34 34		6925 6875	944 998	2375 2236	.397 .446	169 217	526 638	.321 .340	618 578	818 737	.756 .784	394 297	303 891	1197 1188	507 607	682 681	7 5	304 254	493 564	112 178	2675 2791	78.7 82.1



DATE	OPPONENT	SCORE	HOME	ROAD	TOTAL	HIGH SCORING	HIGH REBOUNDS	HIGH ASSISTS	OPPONENT SCORING	ATTENDANCE
May 15	@ Tulsa	(W) 80-74	0-0	1-0	1-0	Houston (21)	Anosike (9)	Whalen (6)	Holt (16)	7,806
May 16	WASHINGTON	(L) 76-87	0-1	1-0	1-1	Houston (19)	Tied with (4)	Whalen (7)	Currie (27)	9,985
May 19	@ Seattle	(L) 76-79	0-1	1-1	1-2	Wright (19)	Anosike (10)	Maiga-Ba (4)	Cash (24)	6,687
May 23	TULSA	(L) 82-94	0-2	1-1	1-3	Houston (23)	Anosike/Houston (9)	Maiga-Ba/Whalen (4)	Pierson/Zellous (14)	6,822
May 27	@ Connecticut	(L) 79-105	0-2	1-2	1-4	Houston/McCants (16)	Anosike/McCants (7)	Anosike (5)	Montgomery (23)	6,401
May 29	CHICAGO	(L) 58-73	0-3	1-2	1-5	Houston/McCants (12)	Brunson (9)	Houston (3)	Fowles (18)	6,129
June 1	PHOENIX	(W) 92-82	1-3	1-2	2-5	Wright (32)	Brunson (15)	Anosike/Whalen (5)	Taurasi (21)	6,854
June 4	@ Tulsa	(L) 79-92	1-3	1-3	2-6	Brunson (23)	Brunson (11)	Anosike/Whalen (5)	Robinson (20)	4,521
June 6	INDIANA	(L) 51-89	1-4	1-3	2-7	Wiggins (11)	Brunson (12)	Anosike/Wiggins (3)	Catchings (27)	6,444
June 10	@ Phoenix	(L) 88-99	1-4	1-4	2-8	Wright (21)	Brunson (12)	Whalen (6)	Taurasi (31)	5,506
June 13	@ Los Angeles	(L) 84-88	1-4	1-5	2-9	Houston (21)	Brunson (15)	Whalen (7)	Milton-Jones (22)	7,005
June 18	TULSA	(W) 78-67	2-4	1-5	3-9	Augustus (27)	Anosike (9)	Whalen (12)	Brown (14)	6,953
June 19	@ Tulsa	(W) 92-78	2-4	2-5	4-9	Wiggins (19)	Brunson (11)	Whalen (6)	Robinson (14)	5,013
June 22	@ New York	(W) 75-68	2-4	3-5	5-9	Brunson (21)	Brunson (13)	Maiga-Ba/Whalen (4)	Pondexter/Powell (16)	7,537
June 26	@ San Antonio	(L) 66-80	2-4	3-6	5-10	Augustus (14)	Brunson (9)	Whalen (4)	Snow (23)	10,184
July 1	@ Atlanta	(L) 58-76	2-4	3-7	5-11	Augustus (17)	Brunson (8)	Maiga-Ba/Whalen (2)	Castro Marques (22)	4,020
July 8	SAN ANTONIO	(W) 89-66	3-4	3-7	6-11	Brunson (24)	Brunson (10)	Augustus/Whalen (5)	Hodges (15)	7,182
July 14	ATLANTA	(W) 83-81	4-4	3-7	7-11	Augustus (22)	Brunson (9)	Whalen (7)	McCoughtry (25)	12,311
July 17	SEATTLE	(L) 71-73	4-5	3-7	7-12	Brunson (19)	Brunson (9)	Whalen (6)	Jackson (26)	7,216
July 22	SAN ANTONIO	(L) 72-74	4-6	3-7	7-13	Augustus (22)	Brunson (14)	Whalen (8)	Holdsclaw (17)	6,126
July 24	PHOENIX	(L) 124-127 (201	Γ) 4-7	3-7	7-14	Augustus (36)	Brunson (17)	Whalen (10)	Dupree (32)	8,518
July 27	LOS ANGELES	(L) 58-71	4-8	3-7	7-15	Wright/Whalen (12)	Brunson (11)	Wright (4)	Thompson (24)	6,215
July 29	@ Phoenix	(L) 92-110	4-8	3-8	7-16	Houston (26)	Houston (13)	Whalen (4)	Taylor (22)	7,037
August 1	SEATTLE	(W) 72-71	5-8	3-8	8-16	Augustus (24)	Brunson (8)	Whalen (7)	Bird (16)	7,312
August 3	CONNNECTICUT	(W) 111-103 (OT)	6-8	3-8	9-16	Whalen (27)	Anosike (12)	Whalen (12)	Montgomery (33)	5,954
August 7	@CHICAGO	(W) 87-82 (OT)	6-8	4-8	10-16	Augustus (27)	Anosike/Whalen (7)	Whalen (7)	Perkins (16)	4,992
August 8	NEW YORK	(L) 72-74	6-9	4-8	10-17	Whalen (18)	Brunson (18)	Wright/Whalen (3)	Powell (21)	9,016
August 10	@ San Antonio	(W) 73-66	6-9	5-8	11-17	Augustus (20)	Brunson (12)	Hornbuckle/Whalen (4)	Young (19)	5,142
August 12	LOS ANGELES	(L) 77-78	6-10	5-8	11-18	Houston (24)	Brunson (14)	Houston/Wright (3)	Milton-Jones (21)	7,867
August 13	@ Washington	(L) 58-61	6-10	5-9	11-19	Wright/Whalen (13)	Brunson (10)	Whalen (5)	Harding (15)	7,752
August 15	SAN ANTONIO	(W) 84-78	7-10	5-9	12-19	Whalen (21)	Brunson/Houston (8)	Whalen (12)	Hammon (30)	8,678
August 17	@ Seattle	(L) 64-68	7-10	5-10	12-20	Whalen (20)	Houston (9)	Whalen (5)	Jackson (24)	7,394
August 20	@ Los Angeles	(L) 91-98	7-10	5-11	12-21	Houston (21)	Brunson/Houston (7)	Whalen (7)	Thompson (26)	13,154
August 22	@ Indiana	(W) 83-79 (OT)	7-10	6-11	13-21	Augustus (25)	Adair (8)	Houston (4)	Catchings (17)	10,015
•		. , ,				• , ,	* /	* /	• • •	





PLAYERS: Seimone Augutus, Rebekkah Brunson, Anna Cruz, Sylvia Fowles, Keisha Hampton, Natasha Howard, Janel McCarville, Renee Montgomery, Maya Moore, Jia Perkins, Lindsay Whalen

FRONT ROW (L-R): Equipment Manager Greg Bittner, Strength and Conditioning Coordinator Sol Brandys, Scout Walt Perrin, Video Coordinator/Scout Chuck Davisson, Head Coach Jimmy Rodgers, Owner Marv Wolfenson, Owner Harvey Ratner, President Bob Stein, Trainer Jay Jensen, Dr. Sheldon Burns, Dr. David Fischer

				FIELD GOALS				3-POINT I	=G	1	FREE THRO	OWS		REBOUN	DS								
PLAYER	G	GS	MIN	FG	FGA	PCT	FG	FGA	PCT	FT	FTA	PCT	OFF	DEF	TOT	AST	PF	DQ	STL	TO	BLK	PTS	AVG
Augustus	6	6	178	49	86	.570	9	14	.643	19	21	.905	4	21	25	9	5	0	12	13	3	126	21.0
Anosike	30	29	896	130	265	.491	1	4	.250	135	194	.696	73	149	22	81	88	1	81	61	28	396	13.2
Wiggins	34	34	1017	135	360	.375	42	131	.321	134	150	.893	30	70	100	88	99	0	41	81	7	446	13.1
Houston	34	33	792	175	376	.465	23	69	.33	72	99	.727	44	142	186	59	107	2	43	64	21	445	13.1
Hodges	33	27	902	115	276	.417	68	171	.398	30	33	.909	20	79	99	64	54	0	21	36	15	328	9.9
Montgomery	34	9	764	102	250	.408	42	121	.347	60	72	.833	15	51	66	72	37	0	25	66	9	306	9.0
Humphrey	19	4	340	55	138	.399	19	59	.322	21	26	.808	9	50	59	8	54	0	12	14	6	150	7.9
Hollingsworth	34	1	434	50	120	.417	0	0		64	91	.703	47	63	110	5	65	0	12	34	8	164	4.8
Miller	34	25	675	54	149	.362	22	66	.333	20	22	.909	19	55	74	67	56	0	24	50	2	150	4.4
McCants	34	1	482	56	150	.373	11	38	.289	22	39	.564	30	38	68	26	74	1	15	36	10	145	4.3
Montanana	16	1	169	14	36	.389	5	15	.333	2	2	1.000	15	11	26	19	17	0	9	12	0	35	2.2
Pringle	17	0	159	13	30	.433	0	0		11	15	.733	14	23	37	8	22	0	3	14	14	37	2.2
Thomas	11	0	66	1	21	0.48	0	7	.000	1	2	.500	5	10	15	3	15	0	3	6	5	3	0.3
LYNX OPPONENTS	34 34		6875 6875	949 1041	2257 2260	.420 .461	242 195	695 510	.348 .382	591 550	766 711	.772 .774	325 317	762 848	1087 1165	509 589	693 694	4	301 250	513 543	128 140	2731 2827	80.3 83.1

DATE June 6	OPPONENT CHICAGO	SCORE (W) 102-85	HOME 1-0	ROAD 0-0	TOTAL 1-0	HIGH SCORING Augustus (23)	HIGH REBOUNDS Anosike/Houston (5)	HIGH ASSISTS Anosike (8)	OPPONENT SCORING Perkins (24)	ATTENANCE 8,708
June 7	@ Indiana	(W) 96-74	1-0	1-0	2-0	Houston (23)	3 Tied (5)	Houston (4)	Griffith (17)	9,234
June 10	LOS ANGELES	(W) 87-76	2-0	1-0	3-0	Augustus (30)	Augustus (9)	Anosike/Miller (5)	Lennox (25)	7,444
June 12	SEATTLE	(L) 71-88	2-1	1-0	3-1	Houston (18)	Anosike (7)	Augustus/Montgomery (3)	Jackson (22)	6,423
June 16	@ Sacramento	(W) 86-83	2-1	2-0	4-1	Augustus (30)	3 Tied (5)	Wiggins (6)	Powell (19)	7,736
June 17	@ Phoenix	(L) 80-104	2-1	2-1	4-2	Anosike/Houston (21)	Anosike (10)	McCants (4)	Taurasi (28)	6,524
June 19	@ Seattle	(L) 62-90	2-1	2-2	4-3	Wiggins (12)	Anosike (7)	Houston/Wiggins (2)	Jackson (26)	7,607
June 23	NEW YORK	(W) 69-57	3-1	2-2	5-3	Wiggins(25)	Hollingsworth (7)	Wiggins (5)	Christon (25)	5,620
June 27	PHOENIX	(W) 109-80	4-1	2-2	6-3	Hodges/Wiggins (22)	Anosike (8)	Miller (8)	Bonner/Pindexter (19)	5,911
June 30	@ Atlanta	(W) 91-85	4-1	3-2	7-3	Wiggins(23)	Anosike (12)	3 Tied (4)	Castro Margues (31)	7.686
July 2	SACRAMENTO	(L) 68-74	4-2	3-2	7-4	Hodges (15)	Anosike (8)	Anosike (7)	Powell (21)	6,920
July 7	WASHINGTON	(W) 96-94 (OT)	5-2	3-2	8-4	Anosike (24)	Houston (8)	Anosike/Miller (4)	Harding (27)	7,171
July 10	SAN ANTONIO	(L) 61-77	5-3	3-2	8-5	Wiggins (15)	Anosike (12)	Hodges/Miller (2)	Young (21)	7,409
July 12	@ San Antonio	(W) 83-76	5-3	4-2	9-5	Houston (26)	Anosike/Houston (8)	Anosike/Wiggins (4)	Hammon (26)	6,568
July 15	ATLANTA	(L) 77-91	5-4	4-2	9-6	Anosike (22)	Houston (12)	Montgomery (7)	Holdsclaw (28)	11,245
July 19	@ Seattle	(L) 69-72	5-4	4-3	9-7	3 Tied (12)	Anosike (11)	McCants (3)	Little (18)	6,912
July 22	@ Phoenix	(W) 99-86	5-4	5-3	10-7	Anosike (21)	Houston (9)	Anosike (5)	Pondexter (28)	7,360
July 28	LOS ANGELES	(L) 70-76	5-5	5-3	10-8	Hodges (14)	Anosike (6)	Hodges (4)	Thompson (30)	7,216
July 31	@ Detroit	(L) 83-91	5-5	5-4	10-9	Houston/McCants (14)	3 Tied (5)	3 Tied (4)	Nolan (22)	9,314
August 1	PHOENIX	(L) 74-87	5-6	5-4	10-10	Hollingsworth (17)	Anosike (10)	Anosike (5)	Taurasi (20)	6,631
August 7	CONNECTICUT	(W) 95-88	6-6	5-4	11-10	Montgomery (24)	Anosike (12)	Montgomery/Wiggins (3)	Gruda (21)	8.134
August 9	SAN ANTONIO	(L) 87-89	6-7	5-4	11-11	Anosike (24)	Hodges/Hollingsworth (8)	Wiggins (4)	Hammon (22)	7,764
August 13	INDIANA	(L) 81-91	6-8	5-4	11-12	Wiggins (23)	Anosike (16)	Hodges (3)	Hoffman (24)	7,156
August 15	@ Chicago	(L) 76-79	6-8	5-5	11-13	Hodges (25)	Anosike/Hodges (8)	Hodges/Wiggins (6)	Thorn (17)	3,877
August 19	@ Los Angeles	(L) 63-78	6-8	5-6	11-14	Montgomery (16)	McCants (8)	Montgomery (4)	Leslie (28)	9,181
August 23	@ New York	(L) 67-80	6-8	5-8	11-16	Anosike (18)	Wiggins (7)	2 Tied (2)	Christon (24)	8,481
August 28	SACRAMENTO	(W) 100-95	7-8	5-8	12-16	Miller (18)	Anosike (6)	Anosike (3)	Maiga-Ba (20)	8.782
August 30	@ Washington	(L) 75-81	7-8	5-9	12-17	Houston (20)	Anosike (6)	Wiggins (4)	Langhorne (18)	12,241
September 1	@ San Antonio	(L) 82-84 (20T)	7-8	5-10	12-18	Wiggins (19)	Anosike (11)	Anosike (3)	Hammon (29)	4,881
September 5	SEATTLE	(W) 76-68	8-8	5-10	13-18	Houston (22)	Humphrey (7)	Houston (4)	Wright (20)	8.170
September 9	DETROIT	(W) 75-72	9-8	5-10	14-18	3 Tied (12)	McCants (6)	Montanana/Wiggins (3)	Ford (16)	7.423
September 11	@ Los Angeles	(L) 61-90	9-8	5-11	14-19	Wiggins (15)	Houston (8)	3 Tied (3)	2 Tied (19)	13,764
September 13	@ Sacramento	(L) 66-88	9-8	5-12	14-20	Houston (18)	Hollingsworth (9)	Montgomery (5)	Powell (27)	10,212
		(/				(1-)	3 - 1 - (0)	- 3 7 (-)	()	,





NO.	PLAYER	POS	HT	WT	BIRTHDATE	COLLEGE	YEARS
21	Nicky Anosike	F/C	6-2	210	February 27, 1986	Tennessee	R
33	Seimone Augustus	G	6-0	179	April 30, 1984	LSU	2
30	Anna DeForge	G	5-10	160	April 14,1976	Nebraska	6
10	Lindsey Harding	G	5-8	139	June 12,1984	Duke	1
55	Vanessa Hayden-Johnson	С	6-4	240	June 5, 1982	Florida	3
20	Charde Houston	F	5-11	190	April 10, 1986	Connecticut	R
34	Navonda Moore	G	5-9	150	November 4, 1984	Alabama	1
3	Nicole Ohlde	F/C	6-5	190	March 13, 1982	Kansas State	4
45	Noelle Quinn	G	6-0	172	January 3,1985	UCLA	1
52	Kristen Rasmussen	F	6-4	172	November 1, 1978	Michigan State	8
32	LaToya Thomas	F	6-2	175	July 6, 1981	Mississippi State	5
11	Candice Wiggins	G	5-11	150	February 14, 1987	Stanford	R

HEAD COACH: Don Zierden (Mount Senario)
ASSISTANT COACHES: Jennifer Gillom (Missisppi), Julie Plank (Ohio State), Ed Prohofsky (Minnesota)
TRAINERS: Chuck Barta (Wisconsin-La Crosse)
STRENGTH COACH: Tom Conroy

					FIELD GOA	LS		3-POINT	FG		REE THRO	OWS		REBOUN	DS								
PLAYER	G	GS	MIN	FG	FGA	PCT	FG	FGA	PCT	FT	FTA	PCT	OFF	DEF	TOT	AST	PF	DQ	STL	TO	BLK	PTS	AVG
Augustus	31	31	1042	233	496	.470	20	63	.317	105	118	.890	28	92	120	83	46	0	32	52	12	591	19.1
Wiggins	30	1	824	137	340	.403	37	121	.306	161	197	.817	39	58	97	90	113	5	54	57	7	472	15.7
Anosike	34	34	920	99	226	.438	0	1	.000	116	166	.699	78	153	231	45	125	2	75	42	43	314	9.2
Houston	33	0	581	116	236	.492	0	0		60	81	.741	27	95	122	28	70	0	30	55	13	292	8.8
DeForge	34	34	847	106	271	.391	47	129	.364	29	38	.763	24	79	103	59	52	0	27	31	5	288	8.5
Harding	24	11	591	51	139	.367	2	25	.080	50	72	.694	9	47	56	76	56	2	27	55	4	154	6.4
Ohlde	34	34	559	73	161	.453	0	0		51	65	.785	44	68	112	45	88	1	10	50	22	197	5.8
Hayden	30	0	304	65	146	.445	0	0		27	44	.614	42	63	105	12	82	2	14	26	14	157	5.2
Quinn	32	25	533	47	118	.398	10	32	.313	12	18	.667	12	57	69	81	33	0	21	46	2	116	3.6
Moore	16	0	125	15	47	.319	3	9	.333	15	27	.556	7	8	15	5	18	0	4	3	3	48	3.0
Thomas	13	0	147	19	38	.500	5	7	.714	4	9	.44	8	17	25	3	16	0	2	15	0	47	3.6
Rasmussen	31	0	393	27	72	.375	8	23	.348	17	23	.739	32	53	85	27	48	0	12	19	6	79	2.5
Zoll	6	0	30	2	8	.250	1	3	.33	5	6	.833	1	2	3	3	2	0	1	3	0	10	1.7
Murphy	2	0	5	1	5	.200	0	0		0	0		2	0	2	0	2	0	0	0	0	2	1.0
Smith	1	0	0	0	0		0	0		0	0		0	0	0	0	0	0	0	0	0	0	0.0
LYNX OPPONENTS	34 34		6900 6900	991 974	2302 220	.430 .439	133 161	413 486	.322 .331	652 612	864 809	.755 .756	353 350	792 862	1145 1212	557 587	751 748	12 8	309 248	472 579	131 140	2767 2121	81.4 80.0



DATE	OPPONENT	SCORE	HOME	ROAD	TOTAL	HIGH SCORING	HIGH REBOUNDS	HIGH ASSISTS	OPPONENT SCORING	ATTENDANCE
May 18	DETROIT	(W) 84-70	1-0	0-0	1-0	Houston (21)	3 Tied (4)	Ohlde (5)	K. Smith (17)	9,972
May 27	@ Houston	(W) 98-92 (OT)	1-0	1-0	2-0	Augustus (25)	Augustus (9)	2 Tied (4)	Thompson (20)	7,261
May 29	@ Chicago	(W) 75-69	1-0	2-0	3-0	Augustus (19)	Augustus (9)	Wiggins (4)	Fowles (16)	3,014
May 31	PHOENIX	(W) 94-83	2-0	2-0	4-0	Augustus (22)	Houston (13)	Wiggins (12)	Pondexter (31)	6,914
June 3	@ Atlanta	(W) 85-81	2-0	3-0	5-0	Wiggins (22)	Anosike (12)	2 Tied (4)	Lennox (28)	5.844
June 6	@ Connecticut	(L) 77-78	2-0	3-1	5-1	Augustus (22)	Houston (9)	Augustus (6)	Jones (25)	6,327
June 8	SAN ANTONIO	(W) 90-78	3-0	3-1	6-1	Augustus (18)	Anosike (8)	2 Tied (5)	Wauters (24)	5,020
June 10	CONNECTICUT	(L) 66-75	3-1	3-1	6-2	Wiggins (22)	Anosike (9)	Augustus (10)	Jones (20)	7,186
June 12	SACRAMENTO	(L) 78-82	3-2	3-1	6-3	Augustus (21)	Anosike (11)	Wiggins (5)	2 Tied (18)	4,875
June 14	@ New York	(L) 76-77	3-2	3-2	6-4	Wiggins (26)	Houston (8)	Wiggins (3)	2 Tied (13)	7,452
June 20	@ Detroit	(L) 93-98 (OT)	3-2	3-3	6-5	Augustus (26)	Ohlde (10)	Wiggins (5)	Nolan (44)	8,916
June 21	HOUSTON	(L) 65-72	3-3	3-3	6-6	Wiggins (24)	Anosike (7)	Wiggins (4)	Thompson (18)	5,865
June 24	NEW YORK	(W) 91-69	4-3	3-3	7-6	Augustus (21)	2 Tied (6)	Augustus (9)	Christon (20)	6,280
June 26	SACRAMENTO	(W) 80-76	5-3	3-3	8-6	Augustus (23)	Augustus (6)	Wiggins (6)	Powell (20)	5,722
June 28	@ San Antonio	(L) 65-73	5-3	3-4	8-7	Anosike (16)	Rasmussen (11)	Harding (5)	Young (20)	7,513
July 1	CHICAGO	(L) 71-73	5-4	3-4	8-8	Wiggins (17)	Wiggins (6)	Quinn (6)	Dupree (26)	4,765
July 3	@ Los Angeles	(W) 88-70	5-4	4-4	9-8	Augustus (29)	Anosike (10)	Quinn (5)	Leslie (26)	8,587
July 5	@ Seattle	(W) 66-76 (L) 71-96	5-4 5-4	4-5	9-9	Anosike (15)	Anosike (5)	Ohlde (5)	Jackson (34)	7,553
July 9	ATLANTA	(L) 71-30 (L) 67-73	5-5	4-5 4-5	9-10	Augustus (17)	Anosike (8)	Quinn (8)	Lennox (24)	5,893
July 12	HOUSTON	(L) 07-73 (W) 85-71	6-5	4-5 4-5	10-10	Augustus (17) Augustus (27)	Anosike (10)	2 Tied (4)	Snow (14)	6.495
July 17	@ Houston	(W) 83-71 (L) 88-96	6-5	4-6	10-10	Wiggins (27)	Anosike (6)	Harding (7)	Thompson (25)	7,261
July 19	@ San Antonio	(W) 87-74	6-5	5-6	11-11	Augustus (30)	Ohlde (7)	Harding (2)	Hammon (24)	8,614
July 22	SEATTLE	(L) 73-76	6-6	5-6	11-12	Houston (16)	2 Tied (6)	Wiggins (6)	Bird (22)	12,276
July 24	@ Indiana	(W) 84-80 (OT)	6-6	6-6	12-12	Augustus (25)	Anosike (10)	2 Players (3)	2 Players (17)	6,010
July 25	SAN ANTONIO	(W) 78-68	7-6	6-6	13-12	Augustus (20)	2 players (8)	Augustus (4)	Young (21)	7,247
July 27	LOS ANGELES	(W) 76-66 (L) 84-92 (OT)	7-0 7-7	6-6	13-12	Augustus (29)	Thomas (7)	Harding (8)	2 Players (23)	9,433
August 30	WASHINGTON	(W) 92-78	7-7 8-7	6-6	14-13		Hayden (9)		Beard (27)	6,980
		(W) 92-76 (L) 58-82	8-7	6-7	14-13	Wiggins (22)		Harding (5)		
September 1	@ Los Angeles@ Phoenix	(L) 56-62 (L) 96-103	8-7	6-7 6-8	14-14	Augustus (13)	Anosike (7)	Wiggins (4)	Parker (24)	9,072 7.722
September 3	@ Seattle		8-7		14-15	Augustus (27)	Anosike (15)	2 Players (3)	Taurasi (32)	
September 6		(L) 88-96		6-9	14-16	Augustus (26)	Anosike (7)	Harding (10)	Bird (23)	9,339
September 7	@ San Antonio	(L) 71-78	8-7	6-10		Houston (19)	Anosike (10)	2 Players (4)	Powell (22)	7,999
September 9	INDIANA	(W) 86-76	9-7	6-10	15-17	Houston (18)	2 Players (5)	Quinn (6)	White (21)	6,706
September 12	PHOENIX	(L) 87-96	9-8	6-10	15-18	Harding (20)	Houston (9)	2 Players (4)	Taurasi (31)	8,343
September 14	@ Washington	(W) 96-70	9-8	7-10	16-18	Houston (18)	Anosike (8)	Quinn (7)	Beard (17)	10,438





NO.	PLAYER	POS	нт	WT	BIRTHDATE	COLLEGE	YEARS
25	Svetlana Abrosimova	F	6-2	169	July 9, 1980	Connecticut '01	6
33	Seimone Augustus	G	6-0	179	April 30, 1984	Louisiana State '06	1
5	Megan Duffy	G	5-7	135	July 13, 1984	Notre Dame '06	1
10	Lindsey Harding	G	5-8	139	June 12, 1984	Duke '07	R
55	Vanessa Hayden*	С	6-4	240	June 5, 1982	Florida '04	3
23	Amber Jacobs	G	5-8	152	June 29, 1982	Boston College '04	3
44	Kristen Mann	F	6-2	185	August 10, 1983	UC Santa Barbara '05	2
34	Navonda Moore	G	5-8	145	November 4, 1984	Alabama '07	R
14	Eshaya Murphy	G	5-11	164	April 15, 1985	Southern California '07	R
3	Nicole Ohlde	F	6-5	195	March 12, 1982	Kansas State '04	3
45	Noelle Quinn	G	6-0	175	January 3, 1985	UCLA '07	R
20	Tamika Raymond	F	6-2	195	April 12, 1980	Connecticut '02	5
1	Kathrin Ress	F	6-4	208	June 26, 1985	Boston College '07	R
42	Tiffany Stansbury	F	6-3	183	January 16, 1983	North Carolina State '06	1

^{* —} Missed entire 2007 season due to pregnancy

HEAD COACH: Don Zierden (Mount Senario)

ASSISTANT COACHES: Teresa Edwards (Georgia), Carolyn Jenkins (California-Berkeley), Ed Prohofsky (Minnesota)
TRAINERS: Chuck Barta (Wisconsin-La Crosse), Kristi Meyer (Minnesota)
STRENGTH COACH: Tom Conroy

					FIELD GOA	LS		3-POINT I	-G	1	REE THRO)WS		REBOUN	DS								
PLAYER	G	GS	MIN	FG	FGA	PCT	FG	FGA	PCT	FT	FTA	PCT	OFF	DEF	TOT	AST	PF	DQ	STL	TO	BLK	PTS	AVG
Augustus	34	34	1093	296	583	.508	26	62	.419	151	173	.873	37	99	136	79	58	0	41	83	21	769	22.6
Harding	20	20	602	86	243	.354	8	35	.229	53	78	.679	15	72	87	78	44	0	20	47	6	233	11.7
Ohlde	34	34	922	128	342	.374	0	0	_	136	161	.845	69	139	208	56	127	4	17	82	20	392	11.5
Abrosimova	34	29	843	132	298	.443	45	101	.446	36	43	.837	53	97	150	85	86	0	44	68	4	345	10.1
Mann	34	17	882	96	256	.375	37	106	.349	29	37	.784	39	83	122	43	81	1	31	27	7	258	7.6
Murphy	32	0	436	54	145	.372	18	66	.273	39	46	.848	50	54	104	17	48	0	19	20	8	165	5.2
Stansbury	30	14	437	55	120	.458	0	0	_	20	39	.513	50	80	130	15	78	0	13	29	11	130	4.3
Brown	3	0	29	2	9	.222	1	3	.333	6	8	.750	2	3	5	2	5	0	1	2	1	11	3.7
Jacobs	29	0	328	34	102	.333	17	65	.262	8	13	.615	4	16	20	40	31	0	9	41	0	93	3.2
Ress	28	1	348	31	78	.397	2	4	.500	21	29	.724	39	32	71	16	69	6	8	37	4	85	3.0
Quinn	34	19	670	37	124	.298	7	38	.184	15	24	.625	18	71	89	148	40	0	29	67	13	96	2.8
Raymond	21	2	149	12	20	.600	0	0	_	7	11	.636	16	24	40	6	18	0	2	9	0	31	1.5
Duffy	5	0	48	1	9	.111	1	8	.125	4	4	1.000	2	3	5	7	7	0	1	4	0	7	1.4
Moore	19	0	87	7	26	.269	1	8	.125	6	8	.750	3	12	15	4	21	0	3	7	0	21	1.1
LYNX Opponents	34 34	Ξ	6875 6875	971 988	2355 2195	.412 .450	163 162	496 461	.329 .351	531 614	674 785	.788 .782	397 318	785 800	1182 1118	596 565	713 645	11 4	238 279	561 529	95 147	2636 2752	77.5 80.9



DATE	OPPONENT	SCORE	HOME	ROAD	TOTAL	HIGH SCORING	HIGH REBOUNDS	HIGH ASSISTS	OPPONENT SCORING	ATTENDANCE
May 19	@ Indiana	(L) 64-83	0-0	0-1	0-1	Augustus (16)	Ohlde (9)	Ohlde (2)	White (17)	9,210
May 20	SACRAMENTO	(L) 64-74	0-1	0-1	0-2	Augustus (28)	Mann (5)	Mann (3)	Lawson (19)	9,831
May 22	@ Detroit	(L) 75-85	0-1	0-2	0-3	Augustus (19)	Harding (7)	Harding (6)	Nolan (21)	7,421
May 25	CHICAGO	(L) 77-82	0-2	0-2	0-4	Augustus (31)	Stansbury (13)	Harding (9)	Dupree (25)	4,891
May 29	INDIANA	(L) 75-89	0-3	0-2	0-5	Augustus (23)	Abrosimova (6)	Harding (6)	Catchings (21)	6,238
June 1	NEW YORK	(L) 60-70	0-4	0-2	0-6	Augustus (18)	Murphy (12)	3 Tied (2)	Kraayeveld (21)	6,563
June 3	@ Chicago	(L) 72-78	0-4	0-3	0-7	Augustus (23)	Stansbury (11)	Harding (5)	Dupree (20)	3,477
June 5	@ Phoenix	(W) 90-85	0-4	1-3	1-7	Augustus (22)	Ohlde (13)	3 Tied (3)	Ta. Smith (24)	6,378
June 8	@ Los Angeles	(L) 87-90	0-4	1-4	1-8	Augustus (28)	Abrosimova (6)	3 Tied (3)	McWilliam's-Frank (2)	8,962
June 9	@ Seattle	(L) 76-90	0-4	1-5	1-9	Abrosimova (15)	Augustus (6)	4 Tied with (3)	Jackson (30)	8,105
June 13	CONNECTICUT	(W) 77-73 (OT)	1-4	1-5	2-9	Augustus (28)	Ohlde (8)	Abrosimova (6)	Jones (22)	9,382
June 16	LOS ANGELES	(W) 83-58	2-4	1-5	3-9	Mann (16)	3 Tied (5)	Abrosimova (6)	L. Thomas (13)	5,801
June 20	@ San Antonio	(L) 73-80	2-4	1-6	3-10	Augustus (27)	Mann/Ohlde (7)	Harding (4)	Young (24)	4,070
June 22	SEATTLE	(W) 78-76	3-4	1-6	4-10	Augustus (23)	3 Tied (7)	Harding (5)	Bird (25)	6,482
June 29	@ San Antonio	(W) 77-66	3-4	2-6	5-10	Augustus (29)	Augustus (9)	Quinn/Ohlde (4)	Young (17)	7,627
July 1	@ Sacramento	(L) 68-76	3-4	2-7	5-11	Augustus (22)	Ohlde (9)	Jacobs (5)	Brunson (17)	7,563
July 3	PHOENIX	(L) 79-95	3-5	2-7	5-12	Augustus (16)	Augustus (8)	Abrosimova (6)	Taylor (26)	7,949
July 6	SACRAMENTO	(L) 80-85	3-6	2-7	5-13	Augustus (23)	Ohlde (8)	Jacobs (5)	Powell (21)	5,061
July 8	HOUSTON	(L) 67-79	3-7	2-7	5-14	Augustus (22)	Ohlde (8)	Harding (4)	Thompson (23)	5,741
July 10	@ Washington	(L) 83-91 (OT)	3-7	2-8	5-15	Abrosimova (20)	Augustus/Abrosimova (7)	Harding (5)	Sanford (25)	6,147
July 12	@ Houston	(L) 77-87	3-7	2-9	5-16	Augustus (24)	3 Tied (6)	Quinn (9)	Snow (24)	13,218
July 17	@ Connecticut	(L) 79-84	3-7	2-10	5-17	Augustus (24)	Ohlde/Stansbury (7)	Quinn (7)	Douglas (22)	8,253
July 20	WASHINGTON	(L) 87-91 (OT)	3-8	2-10	5-18	Augustus (33)	Stansbury (9)	Augustus (6)	Currie (18)	5,771
July 22	@ Phoenix	(L) 93-106	3-8	2-11	5-19	Augustus (23)	Abrosimova/Ohlde (8)	Quinn (9)	Taylor (28)	6,602
July 25	PHOENIX	(L) 79-103	3-9	2-11	5-20	Augustus/Stansbury (13)	Ohlde (11)	Quinn/Ohlde (6)	Taylor (30)	13,004
July 27	LOS ANGELES	(W) 85-76	4-9	2-11	6-20	Augustus/Abrosimova (23)	Ohlde (12)	Quinn (9)	Mabika (14)	6,624
July 29	@ Sacramento	(W) 78-73	4-9	3-11	7-20	Augustus (39)	Murphy/Stansbury (6)	Quinn (8)	Powell (29)	7,477
August 2	@ New York	(L) 66-71	4-9	3-12	7-21	Augustus (17)	Quinn (6)	Quinn (8)	Kraayeveld (16)	9,233
August 4	HOUSTON	(L) 77-80	4-10	3-12	7-22	Augustus (24)	Ress/Stansbury (6)	Quinn (4)	Thompson (26)	7,462
August 7	SEATTLE	(W) 95-74	5-10	3-12	8-22	Augustus (21)	Ohlde/Stansbury (7)	Quinn (8)	Lennox (16)	5,018
August 12	@ Los Angeles	(L) 80-89	5-10	3-13	8-23	Augustus (28)	Abrosimova (8)	Quinn (9)	L. Thomas (23)	9,938
August 14	@ Seattle	(L) 67-81	5-10	3-14	8-24	Augustus (28)	Ohlde (8)	Quinn (7)	Jackson (18)	8,144
August 16	DETROIT	(W) 87-77	6-10	3-14	9-24	Abrosimova (25)	Ohlde (9)	Quinn (8)	Latta (15)	5,318
August 19	SAN ANTONIO	(W) 81-55	7-10	3-14	10-24	Mann (19)	Raymond (11)	Quinn (14)	Crossley (20)	7,377





NO.	PLAYER	POS	HT	WT	BIRTHDATE	COLLEGE	YEARS
25	Svetlana Abrosimova	F	6-2	169	July 9, 1980	Connecticut '01	5
33	Seimone Augustus	G	6-0	179	April 30, 1984	Louisiana State '06	R
5	Megan Duffy	G	5-7	135	July 13, 1984	Notre Dame '06	R
55	Vanessa Hayden	С	6-4	235	June 5, 1982	Florida '04	2
23	Amber Jacobs	G	5-8	150	June 29, 1982	Boston College '04	2
13	Chandi Jones	G	5-11	154	March 25, 1982	Houston '04	2
1	Tynesha Lewis	G	5-10	150	May 8, 1979	North Carolina State '01	5
44	Kristen Mann	F	6-2	180	August 10, 1983	UC Santa Barbara '05	1
3	Nicole Ohlde	F	6-5	185	March 13, 1982	Kansas State '04	2
10	Shona Thorburn	G	5-10	149	August 7, 1982	Utah '06	R
34	Adrian Williams	F	6-4	172	February 15,1977	Southern California '99	5
20	Tamika Williams	F	6-2	200	April 12, 1980	Connecticut '02	4

HEAD COACH: Carolyn Jenkins (California-Berkeley) **ASSISTANT COACHES:** Jim Lewis (West Virginia)


					FIELD GOA	LS		3-POINT	FG		FREE THRO	OWS		REBOUN	DS								
PLAYER	G	GS	MIN	FG	FGA	PCT	FG	FGA	PCT	FT	FTA	PCT	OFF	DEF	TOT	AST	PF	DQ	STL	TO	BLK	PTS	AVG
Augustus	34	34	1124	283	620	.456	30	85	.353	148	165	.897	15	113	128	50	58	0	21	71	18	744	21.9
Ohlde	34	34	870	120	265	.453	0	1	.000	87	131	.664	61	129	190	54	99	0	20	74	25	327	9.6
Jacobs	34	34	861	96	214	.449	40	102	.392	47	57	.825	17	73	90	115	71	0	26	90	2	279	8.2
Abrosimova	34	2	724	99	241	.411	24	65	.369	41	62	.661	44	62	106	54	66	0	34	61	1	263	7.7
Mann	33	33	894	92	238	.387	36	96	.375	25	34	.735	23	90	113	94	71	0	19	50	7	245	7.4
Hayden	33	3	424	68	169	.402	0	0	.000	41	66	.621	41	74	115	19	118	2	6	44	44	177	5.4
A. Williams	32	0	488	60	134	.448	0	1	.000	37	69	.536	40	109	149	8	60	1	25	19	8	157	4.9
T. Williams	31	30	672	65	147	.442	1	9	.111	16	36	.444	73	101	174	21	44	0	16	37	1	147	4.7
Duffy	31	0	387	33	92	.359	12	37	.324	27	39	.692	10	19	29	36	37	0	9	24	0	105	3.4
Jones	6	0	38	5	9	.556	3	4	.750	4	4	.000	2	3	5	3	3	0	1	2	0	17	2.8
Lewis	19	0	202	19	55	.345	1	11	.091	7	10	.700	10	17	27	18	16	0	12	16	5	46	2.4
Thorburn	22	0	141	5	27	.185	1	8	.125	5	8	.625	4	14	18	19	11	0	4	14	2	16	8.0
LYNX OPPONENTS	34 34		6825 6825	945 1004	2211 2314	.427 .434	148 179	419 542	.353 .330	485 548	681 719	.712 .762	340 372	804 832	1144 1204	491 625	654 633	3	193 308	530 438	113 124	2523 2735	74.2 80.4

AUGUSTUS BROWN CHRISTMAS-KELLY COATES COLLIER DANTAS FOWLES MOORE ROBINSON SHEPARD SIMS TALBOT TING ADDITIONAL RIGHTS



May 23	DATE	OPPONENT	SCORE	HOME	ROAD	TOTAL	HIGH SCORING	HIGH REBOUNDS	HIGH ASSISTS	OPPONENT SCORING	ATTENDANCE
May 27 @ Washington (L) 75-90 0-1 0-2 0-3 Augustus (23) A Williams (7) Jacobs (5) Beard (25) 6,598 May 31 LOS ANGELES (W) 114-71 1-1 0-2 1-3 Augustus (31) Ohlde (14) Ohlde (8) Whitmore (26) 6,362 June 4 @ Houston (L) 62-85 2-1 0-3 2-4 Augustus (20) Ohlde (6) Jacobs (3) Snow (24) 7,526 June 9 San Antonio (W) 88-79 2-1 1-3 3-4 Augustus (27) Ohlde (6) Jacobs (3) Snow (24) 7,526 June 14 Be San Antonio (W) 86-79 2-1 1-3 3-4 Augustus (27) Ohlde (8) Mann (8) Thompson (19) 5,525 June 18 HSEATTLE (L) 66-74 3-2 1-3 4-5 Augustus (32) T. Williams (6) Jacobs (6) Lennox (15) 5,273 June 28 San Antonio (L) 60-90 3-2 1-4 4-6 3 Tied (10) A. Williams (7) Mann (8	May 23	CONNECTICUT	(L) 69-81	0-1	0-0	0-1	Augustus (21)	Hayden (7)	Jacobs (9)	Douglas (28)	9,471
May 31	May 24	@ Detroit	(L) 69-78	0-1	0-1	0-2	Augustus (15)	Hayden/A. Williams (5)	Abrosimova (3)	Ford (17)	10,814
June 2	May 27	@ Washington	(L) 75-90	0-1	0-2	0-3	Augustus (23)	A. Williams (7)	Jacobs (5)	Beard (25)	6,598
June 2 NIDIANA W 92-87 2-1 0-2 2-3 Augustus (31) Ohlde (14) Ohlde (8) Whitmore (26) 6,362		LOS ANGELES	(W) 114-71	1-1	0-2	1-3	Augustus (26)	T. Williams (10)	Thorburn (7)	T. Moore (18)	5,765
June 4		INDIANA	(W) 92-87	2-1	0-2	2-3		Ohlde (14)	Ohlde (8)	Whitmore (26)	6,362
June 9	June 4	@ Houston	(L) 62-85	2-1	0-3	2-4	Augustus (20)	Ohlde (6)	Jacobs (3)	Snow (24)	
June 11	June 9		(W) 86-79	2-1	1-3	3-4	Augustus (27)	Ohlde (12)	Jacobs (4)	Thomas (17)	
June 14 SEATTLE (L) 66-74 3-2 1-3 4-5 Augustus (32) T. Williams (6) Jacobs (6) Lennox (15) 5,273 June 16 @ San Antonio (L) 60-90 3-2 1-4 4-6 Augustus (32) T. Williams (7) Mann (2) S. Johnson (21) 6,164 June 18 PHOENIX (W) 94-82 4-2 1-4 5-6 Augustus (32) T. Williams (12) Jacobs (6) Taurasi (23) 5,596 June 22 @ Connecticut (L) 62-79 4-2 1-5 5-7 Ohlde (16) Ohlde (7) Jacobs (6) Whalen/Dydek (16) 6,573 June 24 NEW YORK (L) 83-93 4-3 1-5 5-8 Augustus (29) A. Williams (13) Augustus/Ohlde (3) Farris (20) 6,937 June 29 @ Sacramento (L) 78-87 4-3 1-7 5-10 Abrosimova/Mann (16) A. Williams (13) Abrosimova (4) Buescher (25) 7,395 July 1 @ Seattle (L) 75-92 4-3 1-8 5-11 Augustus (24) T. Williams (6) Jacobs (7) Jacobs (6) Teasley (20) 5,108 July 7 DETROIT (L) 80-92 5-4 1-8 6-12 Augustus (26) T. Williams (7) Jacobs (3) Cash (19) 5,477 July 9 SAN ANITONIO (W) 85-80 6-4 1-8 7-12 Augustus (25) Ohlde (10) Jacobs (4) S. Johnson (20) 5,718 July 19 CHICAGO (W) 90-82 7-5 1-8 8-13 Jacobs (24) Abrosimova/Hayden (6) Abrosimova/Hospitus (5) Dupree (14) 14,793 July 20 @ Houston (L) 55-78 7-5 1-9 8-14 Augustus (20) T. Williams (6) Jacobs (4) Swoopes (24) 7,171 July 20 @ Houston (L) 55-78 7-5 1-9 8-14 Augustus (20) T. Williams (8) Mann (4) Sutton-Brown (22) 4,592 July 27 CHARLOTTE (L) 68-81 7-7 2-9 9-15 Augustus (20) T. Williams (8) Mann (5) Smith (21) 7,318 July 28 @ Chicago (L) 65-79 7-7 2-10 9-17 Hayden (18) Hayden (8) Mann (6) Mann (2) Christon/Farris (20) 9,014 July 28 @ Chicago (L) 65-79 7-7 2-10 9-17 Hayden (18) Hayden (18) Mann (10) Christon/Farris (20) 2,967 July 30 @ New York (L) 69-78 7-7 2-11 9-18 Augustus (32) Mann/Ohlde (6) M		HOUSTON		3-1	1-3	4-4					
June 16	June 14	SEATTLE	(L) 66-74	3-2	1-3	4-5					
June 18 PHOENIX (W) 94-82 4-2 1-4 5-6 Augustus (32) T. Williams (12) Jacobs (6) Taurasi (23) 5,596 June 22 @ Connecticut (L) 62-79 4-2 1-5 5-7 Ohlde (16) Ohlde (7) Jacobs (6) Whalen/Yodek (16) 6,573 June 24 NEW YORK (L) 83-93 4-3 1-5 5-8 Augustus (29) A. Williams (13) Augustus (20) 6,937 June 28 @ Phoenix (L) 78-81 4-3 1-6 5-9 Augustus (24) Augustus (24) Augustus (24) Pondexter (19) 11,661 June 29 @ Sacramento (L) 78-87 4-3 1-7 5-10 Abrosimova/Mann (16) A. Williams (13) Abrosimova (4) Buescher (25) 7,395 July 1 @ Seattle (L) 75-92 4-3 1-8 5-11 Augustus (24) T. Williams (6) Jacobs (7) Jacobs (7) Jacobs (7) Jacobs (7) Jacobs (8) Teasley (20) 5,108 July 7 DETROIT (L) 80-92 5-4 1-8 6-11 Augustus (25) Ohlde (10) Jacobs (6) Teasley (20) 5,477 July 9 SAN ANTONIO (W) 85-80 6-4 1-8 7-12 Augustus (26) T. Williams (7) Jacobs (3) Cash (19) 5,477 July 9 SAN ANTONIO (W) 85-80 6-5 1-8 7-13 Augustus (25) Ohlde (8) Jacobs (4) S. Johnson (20) 5,718 July 19 CHICAGO (W) 90-82 7-5 1-8 8-13 Jacobs (24) Abrosimova/Hayden (6) Abrosimova (5) Dupree (14) 14,793 July 20 @ Houston (L) 55-78 7-5 1-9 8-14 Augustus (25) Augustus (26) T. Williams (6) Jacobs (6) Socopes (24) 7,171 July 22 SACRAMENTO (L) 59-86 7-6 1-9 8-15 Augustus (27) Augustus (28) Mann (4) Sutton-Brown (22) 4,592 July 27 CHARLOTTE (L) 68-81 7-7 2-9 9-16 Augustus (9) Hayden (8) Hayden (9) Mann (5) Smith (21) 7,318 July 28 @ Chicago (L) 65-79 7-7 2-11 9-17 Hayden (18) Hayden (8) Hayden (8) Mann (2) Christon/Farris (20) 9,014	June 16	@ San Antonio		3-2	1-4	4-6					
June 22		PHOENIX		4-2	1-4	5-6					
June 24 NEW YORK (L) 83-93 4-3 1-5 5-8 Augustus (29) A. Williams (13) Augustus (00) Farris (20) 6,937 June 28 @ Phoenix (L) 78-81 4-3 1-6 5-9 Augustus (24) Augustus/Hayden (8) Jacobs (4) Pondexter (19) 11,661 June 29 @ Sacramento (L) 78-87 4-3 1-7 5-10 Abrosimova/Mann (16) A. Williams (13) Abrosimova (4) Buescher (25) 7,395 July 1 @ Seattle (L) 75-92 4-3 1-8 5-11 Augustus (24) T. Williams (6) Jacobs (7) Jacobs (8) Jacobs (8) Jacobs (8) Jacobs (9) Jacob		@ Connecticut		4-2	1-5	5-7					
June 28 @ Phoenix (L) 78-81 4-3 1-6 5-9 Augustus (24) Augustus/Hayden (8) Jacobs (4) Pondexter (19) 11,661 June 29 @ Sacramento (L) 78-87 4-3 1-7 5-10 Abrosimova/Mann (16) A. Williams (13) Abrosimova (4) Buescher (25) 7,395 July 1 @ Seattle (L) 75-92 4-3 1-8 5-11 Augustus (24) T. Williams (6) Jacobs (7) Jackson (25) 7,240 July 5 WASHINGTON (W) 84-74 5-3 1-8 6-11 Augustus (25) Ohlde (10) Jacobs (6) Teasley (20) 5,108 July 7 DETROIT (L) 80-92 5-4 1-8 6-12 Augustus (26) T. Williams (7) Jacobs (3) Cash (19) 5,477 July 9 SAN ANTONIO (W) 85-80 6-4 1-8 7-12 Augustus (26) T. Williams (6) Jacobs (4) S. Johnson (20) 5,718 July 16 LOS ANGELES (L)		NEW YORK		4-3	1-5	5-8	Augustus (29)		Augustus/Ohlde (3)		
June 29 @ Sacramento (L) 78-87 4-3 1-7 5-10 Abrosimova/Mann (16) A. Williams (13) Abrosimova (4) Buescher (25) 7,395 July 1 @ Seattle (L) 75-92 4-3 1-8 5-11 Augustus (24) T. Williams (6) Jacobs (7) Jackson (25) 7,240 July 5 WASHINGTON (W) 84-74 5-3 1-8 6-11 Augustus (25) Ohlde (10) Jacobs (6) Teasley (20) 5,108 July 7 DETROIT (L) 80-92 5-4 1-8 6-12 Augustus (26) T. Williams (7) Jacobs (6) Cash (19) 5,477 July 9 SAN ANTONIO (W) 85-80 6-4 1-8 7-12 Augustus (26) T. Williams (6) Jacobs (4) S. Johnson (20) 5,718 July 16 LOS ANGELES (L) 78-90 6-5 1-8 7-13 Augustus (25) Ohlde (8) Ohlde (5) Leslie (29) 5,333 July 19 CHICAGO (W) 90-82<		@ Phoenix		4-3	1-6	5-9		Augustus/Havden (8)			
July 1 @ Seattle (L) 75-92 4-3 1-8 5-11 Augustus (24) T. Williams (6) Jacobs (7) Jackson (25) 7,240 July 5 WASHINGTON (W) 84-74 5-3 1-8 6-11 Augustus (25) Ohlde (10) Jacobs (6) Teasley (20) 5,108 July 7 DETROIT (L) 80-92 5-4 1-8 6-12 Augustus (26) T. Williams (7) Jacobs (3) Cash (19) 5,718 July 9 SAN ANTONIO (W) 85-80 6-4 1-8 7-12 Augustus (32) T. Williams (6) Jacobs (4) S. Johnson (20) 5,718 July 16 LOS ANGELES (L) 78-90 6-5 1-8 7-13 Augustus (25) Ohlde (8) Ohlde (5) Leslie (29) 5,333 July 19 CHICAGO (W) 90-82 7-5 1-8 8-13 Jacobs (24) Abrosimova/Hayden (6) Abrosimova (5) Dupree (14) 14,793 July 20 @ Houston (L) 55-78	June 29			4-3	1-7	5-10					
July 5 WASHINGTON (W) 84-74 5-3 1-8 6-11 Augustus (25) Ohlde (10) Jacobs (6) Teasley (20) 5,108 July 7 DETROIT (L) 80-92 5-4 1-8 6-12 Augustus (26) T. Williams (7) Jacobs (3) Cash (19) 5,477 July 9 SAN ANTONIO (W) 85-80 6-4 1-8 7-12 Augustus (32) T. Williams (6) Jacobs (4) S. Johnson (20) 5,718 July 16 LOS ANGELES (L) 78-90 6-5 1-8 7-13 Augustus (25) Ohlde (8) Ohlde (5) Leslie (29) 5,333 July 19 CHICAGO (W) 90-82 7-5 1-8 8-13 Jacobs (24) Abrosimova/Hayden (6) Abrosimova (5) Dupree (14) 14,793 July 20 @ Houston (L) 55-78 7-5 1-9 8-14 Augustus (15) Augustus (6) Jacobs (4) Swoopes (24) 7,171 July 25 @ Charlotte (W) 70-62 7-6 1-9 8-15 Augustus (20) T. Williams (5) Lewis (5) Buescher/Powell (12) 5,323 <td>July 1</td> <td>@ Seattle</td> <td>(L) 75-92</td> <td>4-3</td> <td>1-8</td> <td>5-11</td> <td></td> <td></td> <td></td> <td></td> <td></td>	July 1	@ Seattle	(L) 75-92	4-3	1-8	5-11					
July 7 DETROIT (L) 80-92 5-4 1-8 6-12 Augustus (26) T. William's (7) Jacobs (3) Cash (19) 5,477 July 9 SAN ANTONIO (W) 85-80 6-4 1-8 7-12 Augustus (32) T. William's (6) Jacobs (4) S. Johnson (20) 5,718 July 16 LOS ANGELES (L) 78-90 6-5 1-8 7-13 Augustus (25) Ohlde (8) Ohlde (5) Leslie (29) 5,333 July 19 CHICAGO (W) 90-82 7-5 1-8 8-13 Jacobs (24) Abrosimova/Hayden (6) Abrosimova (5) Dupree (14) 14,793 July 20 @ Houston (L) 55-78 7-5 1-9 8-14 Augustus (15) Augustus (6) Abrosimova (5) Dupree (14) 14,793 July 22 SACRAMENTO (L) 59-86 7-6 1-9 8-15 Augustus (20) T. Williams (5) Lewis (5) Buescher/Powell (12) 5,323 July 25 @ Charlotte (W) 70-62 7-6 2-9 9-15 Augustus (21) A. Williams (WASHINGTON	(W) 84-74	5-3	1-8	6-11					5,108
July 9 SAN ANTONIO (W) 85-80 6-4 1-8 7-12 Augustus (32) T. Williams (6) Jacobs (4) S. Johnson (20) 5,718 July 16 LOS ANGELES (L) 78-90 6-5 1-8 7-13 Augustus (25) Ohlde (8) Ohlde (5) Leslie (29) 5,333 July 19 CHICAGO (W) 90-82 7-5 1-8 8-13 Jacobs (24) Abrosimova/Hayden (6) Abrosimova (5) Dupree (14) 14,793 July 20 @ Houston (L) 55-78 7-5 1-9 8-14 Augustus (15) Augustus (6) Jacobs (4) Swoopes (24) 7,711 July 22 SACRAMENTO (L) 59-86 7-6 1-9 8-15 Augustus (20) T. Williams (5) Lewis (5) Buescher/Powell (12) 5,323 July 25 @ Charlotte (W) 70-62 7-6 2-9 9-15 Augustus (21) A. Williams (8) Mann (4) Sutton-Brown (22) 4,592 July 27 CHARLOTTE (L) 68-78 7-7 2-10 9-17 Hayden (18)		DETROIT	(L) 80-92	5-4	1-8	6-12					
July 16 LOS ANGELES (L) 78-90 6-5 1-8 7-13 Augustus (25) Ohlde (8) Ohlde (5) Leslie (29) 5,333 July 19 CHICAGO (W) 90-82 7-5 1-8 8-13 Jacobs (24) Abrosimova/Hayden (6) Abrosimova (5) Dupree (14) 14,793 July 20 @ Houston (L) 55-78 7-5 1-9 8-14 Augustus (15) Augustus (6) Jacobs (4) Swoopes (24) 7,171 July 22 SACRAMENTO (L) 59-86 7-6 1-9 8-15 Augustus (20) T. Williams (5) Lewis (5) Buescher/Powell (12) 5,323 July 25 @ Charlotte (W) 70-62 7-6 2-9 9-15 Augustus (21) A. Williams (8) Mann (4) Sutton-Brown (22) 4,592 July 27 CHARLOTTE (L) 68-81 7-7 2-9 9-16 Augustus (19) Hayden (9) Mann (5) Smith (21) 7,318 July 28 @ Chicago (L) 65-79 7-7 2-10 9-17 Hayden (18) Hayden		SAN ANTONIO		6-4	1-8	7-12					
July 19 CHICAGO (W) 90-82 7-5 1-8 8-13 Jacobs (24) Abrosimova/Hayden (6) Abrosimova (5) Dupree (14) 14,793 July 20 @ Houston (L) 55-78 7-5 1-9 8-14 Augustus (15) Augustus (6) Jacobs (4) Swoopes (24) 7,171 July 22 SACRAMENTO (L) 59-86 7-6 1-9 8-15 Augustus (20) T. Williams (5) Lewis (5) Buescher/Powell (12) 5,323 July 25 @ Charlotte (W) 70-62 7-6 2-9 9-15 Augustus (21) A. Williams (8) Mann (4) Sutton-Brown (22) 4,592 July 27 CHARLOTTE (L) 68-81 7-7 2-9 9-16 Augustus (19) Hayden (9) Mann (5) Smith (21) 7,318 July 28 @ Chicago (L) 65-79 7-7 2-10 9-17 Hayden (18) Hayden (8) Hayden (3) Dales (20) 2,967 July 30 @ New York (L) 69-78<		LOS ANGELES		6-5	1-8	7-13					
July 20 @ Houston (L) 55-78 7-5 1-9 8-14 Augustus (15) Augustus (6) Jacobs (4) Swoopes (24) 7,171 July 22 SACRAMENTO (L) 59-86 7-6 1-9 8-15 Augustus (20) T. Williams (5) Lewis (5) Buescher/Powell (12) 5,323 July 25 @ Charlotte (W) 70-62 7-6 2-9 9-15 Augustus (21) A. Williams (8) Mann (4) Sutton-Brown (22) 4,592 July 27 CHARLOTTE (L) 68-81 7-7 2-9 9-16 Augustus (19) Hayden (9) Mann (5) Smith (21) 7,318 July 28 @ Chicago (L) 65-79 7-7 2-10 9-17 Hayden (18) Hayden (8) Hayden (3) Dales (20) 2,967 July 30 @ New York (L) 69-78 7-7 2-11 9-18 Augustus (32) Mann/Ohlde (6) Mann (2) Christon/Farris (20) 9,014		CHICAGO		7-5	1-8	8-13					
July 22 SACRAMENTO (L) 59-86 7-6 1-9 8-15 Augustus (20) T. Williams (5) Lewis (5) Buescher/Powell (12) 5,323 July 25 @ Charlotte (W) 70-62 7-6 2-9 9-15 Augustus (21) A. Williams (8) Mann (4) Sutton-Brown (22) 4,592 July 27 CHARLOTTE (L) 68-81 7-7 2-9 9-16 Augustus (19) Hayden (9) Mann (5) Smith (21) 7,318 July 28 @ Chicago (L) 65-79 7-7 2-10 9-17 Hayden (18) Hayden (8) Hayden (3) Dales (20) 2,967 July 30 @ New York (L) 69-78 7-7 2-11 9-18 Augustus (32) Mann/Ohlde (6) Mann (2) Christon/Farris (20) 9,014		@ Houston		7-5	1-9	8-14					
July 25 @ Charlotte (W) 70-62 7-6 2-9 9-15 Augustus (21) A. Williams (8) Mann (4) Sutton-Brown (22) 4,592 July 27 CHARLOTTE (L) 68-81 7-7 2-9 9-16 Augustus (19) Hayden (9) Mann (5) Smith (21) 7,318 July 28 @ Chicago (L) 65-79 7-7 2-10 9-17 Hayden (18) Hayden (8) Hayden (3) Dales (20) 2,967 July 30 @ New York (L) 69-78 7-7 2-11 9-18 Augustus (32) Mann/Ohlde (6) Mann (2) Christon/Farris (20) 9,014		SACRAMENTO		7-6	1-9	8-15					
July 27 CHARLOTTE (L) 68-81 7-7 2-9 9-16 Augustus (19) Hayden (9) Mann (5) Smith (21) 7,318 July 28 @ Chicago (L) 65-79 7-7 2-10 9-17 Hayden (18) Hayden (8) Hayden (3) Dales (20) 2,967 July 30 @ New York (L) 69-78 7-7 2-11 9-18 Augustus (32) Mann/Ohlde (6) Mann (2) Christon/Farris (20) 9,014		@ Charlotte		7-6	2-9	9-15					
Julý 30 @ New York (L) 69-78 7-7 2-11 9-18 Augustus (32) Mánn/Ohlde (6) Mánn (2) Christòn/Farris (20) 9,014	July 27	CHARLOTTE	(L) 68-81	7-7	2-9	9-16	Augustus (19)		Mann (5)	Smith (21)	7,318
July 30 @ New York (L) 69-78 7-7 2-11 9-18 Augustus (32) Mann/Ohlde (6) Mann (2) Christon/Farris (20) 9,014	July 28	@ Chicago	(L) 65-79	7-7	2-10	9-17	Hayden (18)	Hayden (8)	Hayden (3)	Dales (20)	2,967
	July 30		(L) 69-78	7-7	2-11	9-18	Augustus (32)	Mann/Ohlde (6)	Mann (2)	Christon/Farris (20)	9,014
	August 1	SEATTLE	(L) 75-77	7-8	2-11	9-19	Mann (19)	Ohlde (6)	Jacobs (7)	Bird (21)	4,704
August 3 @ Indiana (L) 59-69 7-8 2-12 9-20 Augustus (16) T. Williams (10) Jacobs (4) Whitmore (18) 6,002		@ Indiana		7-8	2-12	9-20					
August 4 HOUSTON (L) 73-77(OT) 7-9 2-12 9-21 Ohlde (25) T. Williams (13) Mann/Jacobs (4) Swoopes (22) 5,681		HOUSTON	(L) 73-77(OT)	7-9	2-12	9-21				Swoopes (22)	
August 6 SAN ANTONIO (W) 82-68 8-9 2-12 10-21 Augustus (26) A. Williams/Ohlde (10) Mann (7) Young (23) 5,138		SAN ANTONIO	(W) 82-68	8-9	2-12	10-21	Augustus (26)	A. Williams/Ohlde (10)	Mann (7)	Young (23)	5.138
August 8 @ Phoenix (L) 68-99 8-9 2-13 10-22 Augustus (19) A. Williams/Ohlde (8) Mann (4) Taylor (24) 8,240		@ Phoenix		8-9	2-13	10-22					
August 10 @ Sacramento (L) 66-74 8-9 2-14 10-23 Augustus (31) Ohlde/T. Williams (6) Abrosimova (3) Griffith (16) 8,166				8-9	2-14	10-23					
August 13 @ Los Angeles (L) 59-78 8-9 2-15 10-24 August us (11) Abrosimova (9) Abrosimova (3) Leslie (24) 8,653				8-9	2-15	10-24		Abrosimova (9)	Abrosimova (3)	Leslie (24)	8,653





NO.	PLAYER	POS	HT	WT	BIRTHDATE	COLLEGE	YEARS
25	Svetlana Abrosimova	F	6-2	169	July 9, 1980	Connecticut '01	4
21	Jacqueline Batteast	F	6-0	169	March 26, 1983	Notre Dame '05	R
8	Kristi Harrower	G	5-4	139	March 4, 1975	Australia	6
55	Vanessa Hayden	С	6-4	235	June 5, 1982	Florida '04	1
23	Amber Jacobs	G	5-8	150	June 29, 1982	Boston College '04	1
13	Chandi Jones	G	5-11	154	March 25, 1982	Houston '04	1
24	Amanda Lassiter	F	6-1	160	June 9, 1979	Missouri '01	5
1	Tynesha Lewis	G	5-10	150	May 8, 1979	North Carolina State '01	4
5	Stacey Lovelace	F	6-4	170	December 5, 1974	Purdue '96	4
44	Kristen Mann	F	6-2	180	August 10, 1983	UC Santa Barbara '05	R
3	Nicole Ohlde	F	6-5	185	March 13,1982	Kansas State '04	1
9	Stacey Thomas	F	5-10	153	August 29, 1978	Michigan '00	6
20	Tamika Williams	F	6-2	200	April 12, 1980	Connecticut '02	3


HEAD COACH: Suzie McConnell Serio (Penn State) **ASSISTANT COACHES:** Nancy Darsch (Springfield College), Carolyn Jenkins (California-Berkeley)

					FIELD GOA	LS		3-POINT	=G		FREE THRO)WS		REBOUN	DS								
PLAYER	G	GS	MIN	FG	FGA	PCT	FG	FGA	PCT	FT	FTA	PCT	OFF	DEF	TOT	AST	PF	DQ	STL	TO	BLK	PTS	AVG
Smith	23	23	766	100	261	.383	35	104	.337	71	90	.789	12	43	55	61	46	0	25	54	2	306	13.3
Ohlde	34	34	1038	133	292	.455	0	2	.000	116	142	.817	63	131	194	78	92	0	21	84	22	382	11.2
Abrosimova	31	31	777	109	276	.395	33	82	.402	53	73	.726	29	78	107	60	86	0	48	80	6	304	9.8
Jones	10	9	281	29	83	.349	11	32	.344	12	19	.632	10	23	33	30	26	0	13	17	3	81	8.1
Hayden	31	25	595	103	238	.433	0	0	.000	40	72	.556	48	115	163	23	110	0	15	63	68	246	7.9
Lovelace	34	2	594	70	173	.405	26	63	.413	43	54	.796	35	72	107	31	57	0	24	37	11	209	6.1
Williams	34	9	758	86	156	.551	0	3	.000	25	46	.543	76	95	171	39	52	0	30	41	2	197	5.8
Harrower	34	34	832	53	151	.351	22	68	.324	28	36	.778	11	71	82	96	37	0	38	54	1	156	4.6
Jacobs	33	0	478	40	104	.385	20	53	.377	21	29	.724	4	15	19	68	34	0	19	46	4	121	3.7
Lassiter	31	3	388	38	115	.330	24	72	.333	7	11	.636	10	36	46	23	55	0	14	29	4	107	3.5
Mann	24	0	185	30	60	.500	0	9	.000	11	16	.688	11	24	35	11	16	0	8	7	1	71	3.0
Lewis	11	0	90	10	27	.370	1	3	.333	7	9	.778	0	5	5	7	7	0	3	11	1	28	2.5
King Borchardt	3	0	17	0	1	.000	0	0	.000	3	4	.750	0	1	1	1	2	0	0	0	1	3	1.0
Thomas	1	0	3	0	2	.000	0	0	.000	0	0	.000	1	1	2	0	0	0	0	0	0	0	0.0
Batteast	8	0	46	0	6	.000	0	0	.000	0	0	.000	0	5	5	3	4	0	0	3	1	0	0.0
Martinez	1	0	2	0	1	.000	0	1	.000	0	0	.000	0	0	0	0	0	0	0	0	0	0	0.0
LYNX OPPONENTS	34 34		6850 6850	767 804	1900 1972	.404 .408	177 92	542 330	.327 .279	454 490	640 669	.709 .732	332 323	724 713	1056 1036	526 508	660 676	3 10	257 333	613 502	139 133	2165 2190	63.7 64.4



DATE	OPPONENT	SCORE	HOME	ROAD	TOTAL	HIGH SCORING	HIGH REBOUNDS	HIGH ASSISTS	OPPONENT SCORING	ATTENDANCE
May 22	@ Houston	(L) 65-79	0-0	0-1	0-1	Ohlde (18)	Ohlde/Williams (8)	Harrower (4)	Swoopes (27)	8,250
May 25	LOS ANGELES	(W) 68-65	1-0	0-1	1-1	Smith (24)	Ohlde (7)	Ohlde (5)	Holdsclaw (14)	5,665
May 29	SACRAMENTO	(L) 66-67	1-1	0-1	1-2	Smith (23)	Hayden (8)	Jacobs (4)	Griffith (18)	4,190
June 3	@ Washington	(L) 71-74	1-1	0-2	1-3	Smith (20)	Ohlde (8)	Jacobs/Lovelace (3)	Melvin (17)	9,620
June 4	CHARLOTTE	(W) 73-67	2-1	0-2	2-3	Smith (17)	Hayden/Ohlde (6)	Smith (6)	Sutton-Brown (14)	10,974
June 7	@ Houston	(W) 62-58	2-1	1-2	3-3	Smith (21)	Ohlde (11)	Abrosimova (6)	Snow (15)	4,253
June 11	WASHINGTON	(W) 78-60	3-1	1-2	4-3	Smith (27)	Ohlde (8)	Harrower (6)	Beard (19)	4,263
June 15	@ Seattle	(W) 86-81(OT)	3-1	2-2	5-3	Smith (21)	Ohlde (10)	Harrower (5)	Jackson (26)	7,789
June 17	@ Sacramento	(L) 50-67	3-1	2-3	5-4	Abrosimova (13)	Abrosimova (9)	Abrosimova/Harrower (3)	Powell (18)	7,780
June 18	@ Los Angeles	(L) 56-69	3-1	2-4	5-5	Ohlde (10)	Williams (7)	Williams (3)	Holdsclaw/Leslie (17)	7,815
June 22	PHOENIX	(W) 75-59	4-1	2-4	6-5	Ohlde (14)	Hayden/Lassiter (7)	Smith (5)	Taurasi (14)	4,817
June 24	@ Indiana	(L) 55-57	4-1	2-5	6-6	Smith (17)	Ohlde (8)	Jacobs/Ohlde (4)	Miller/Schumacher (10)	8,475
June 26	SEATTLE	(W) 73-70	5-1	2-5	7-6	Smith (22)	Harrower (7)	Jacobs (4)	Batkovic (12)	5,352
June 28	SAN ANTONIO	(W) 63-53	6-1	2-5	8-6	Hayden (17)	Abrosimova/Ohlde (7)	Harrower (6)	Feenstra (16)	4,808
June 30	@ Connecticut	(L) 56-71	6-1	2-6	8-7	Smith (11)	Ohlde (7)	Ohlde (4)	Sales (18)	6,869
July 7	@ Charlotte	(L) 58-66	6-1	2-7	8-8	Hayden (13)	Hayden (10)	Harrower (4)	Feaster (19)	4,071
July 13	DETROIT	(W) 71-61	7-1	2-7	9-8	Abrosimova (22)	Ohlde (8)	Smith (4)	Nolan (13)	12,891
July 15	@ New York	(W) 64-60	7-1	3-7	10-8	Hayden (14)	Hayden (9)	Abrosimova (5)	Robinson (13)	10,682
July 17	CONNECTICUT	(L) 53-72	7-2	3-7	10-9	Lassiter/Smith (11)	Hayden/Ohlde (9)	Smith (3)	Dydek (17)	9,011
July 19	INDIANA	(W) 66-45	8-2	3-7	11-9	Ohlde (15)	Hayden/Williams (7)	Lovelace (6)	Catchings (12)	6,219
July 24	NEW YORK	(L) 47-59	8-3	3-7	11-10	Ohlde (17)	Four Tied (4)	Harrower (6)	Hammon (13)	5,703
July 26	@ San Antonio	(L) 71-78	8-3	3-8	11-11	Ohlde/Williams (12)	Hayden (11)	Harrower (6)	Feenstra (16)	6,823
July 29	PH0ENIX PH0ENIX	(L) 65-69	8-4	3-8	11-12	Abrosimova (20)	Ohlde (11)	Harrower (5)	Taylor (20)	5,723
July 31	@ Sacramento	(L) 54-67	8-4	3-9	11-13	Ohlde (10)	Ohlde (9)	Jacobs (3)	Brunson (14)	5,708
August 3	@ Phoenix	(L) 64-70	8-4	3-10	11-14	Abrosimova (19)	Jones/Ohlde (6)	Jacobs (3)	Stepanova (18)	5,865
August 7	LOS ANGELES	(W) 76-72	9-4	3-10	12-14	Harrower (15)	Abrosimova (9)	Abrosimova/Ohlde (4)	Leslie (20)	8,828
August 9	SAN ANTONIO	(W) 76-72	10-4	3-10	13-14	Lovelace (17)	Hayden (11)	Jacobs (5)	Ferdinand/Ngoyisa (17)	6,009
August 11	@ Detroit	(L) 66-72 (OT)	10-4	3-11	13-15	Abrosimova (18)	Williams (7)	Harrower (4)	Smith (13)	8,845
August 12	SEATTLE	(L) 66-72	10-5	3-11	13-16	Jones (16)	Hayden (11)	Jones (6)	Bird (20)	6,352
August 16	HOUSTON	(W) 73-62	11-5	3-11	14-16	Jones (17)	3 Tied (6)	Jones (6)	Swoopes (21)	5,920
August 18	@ Seattle	(L) 60-76	11-5	3-12	14-17	Ohlde (17)	Williams (14)	Harrower (3)	Jackson (18)	9,245
August 21	@ Phoenix	(L) 69-83	11-5	3-13	14-18	Abrosimova/Ohlde (14)	Mann (9)	Jacobs (5)	Taurasi (17)	6,310
August 23	@ Los Angeles	(L) 63-74	11-5	3-14	14-19	Ohlde (16)	Williams (5)	Jones (4)	Holdsclaw (20)	8,454
August 27	SACRAMENTO	(L) 52-61	11-6	3-14	14-20	Ohlde (18)	Lassiter (7)	3 Tied (3)	Griffith (17)	6,722





NO.	PLAYER	POS	HT	WT	BIRTHDATE	COLLEGE	YEARS
25	Svetlana Abrosimova	F	6-2	169	July 9, 1980	Connecticut '01	3
1	Tasha Butts	G	5-11	160	March 10, 1982	Tennessee '04	R
12	Helen Darling	G	5-6	164	August 29, 1978	Penn State '00	3
4	Teresa Edwards	G	5-11	155	July 19, 1964	Georgia '86	1
55	Vanessa Hayden	С	6-4	224	June 5, 1982	Florida '04	R
23	Amber Jacobs	G	5-8	147	June 29,1982	Boston College '04	R
24	Amanda Lassiter	F	6-1	153	June 9,1979	Missouri '01	3
5	Stacey Lovelace-Tolbert	F	6-4	170	December 5, 1974	Purdue '96	2
3	Nicole Ohlde	F	6-5	175	March 13, 1982	Kansas State '04	R
45	Gwen Slaughter	F	6-2	181	July 1, 1980	Tulane '03	R
30	Katie Smith	G	5-11	175	June 4, 1974	Ohio State '96	5
31	Michele Van Gorp	С	6-6	187	May 10, 1977	Duke '99	5
20	Tamika Williams	F	6-2	192	April 12, 1980	Connecticut '02	2

HEAD COACH: Suzie McConnell Serio (Penn State) **ASSISTANT COACHES:** Nancy Darsch (Springfield College), Carolyn Jenkins (California-Berkeley)


								FIELD GOA	\LS		3-POINT	FG .	F	REE THRO	OWS	REBOUND	5							
PLAYER	G	GS	MIN	FG	FGA	PCT	FG	FGA	PCT	FT	FTA	PCT	OFF	DEF	TOT	AST	PF	DQ	STL	TO	BLK	PTS	AVG	
Smith	23	23	800	137	318	.431	60	139	.432	98	109	.899	17	67	84	52	63	1	23	51	6	432	18.8	
Ohlde	34	34	1018	136	308	.442	0	2	.000	125	177	.706	83	111	194	60	103	1	16	74	45	397	11.7	
Williams	34	33	978	102	189	.540	1	4	.250	49	87	.563	82	123	205	38	65	0	39	66	5	254	7.5	
Abrosimova	22	11	462	49	139	.353	20	53	.377	28	46	.609	17	57	74	45	42	0	30	43	2	146	6.6	
Edwards	34	34	697	74	200	.370	25	85	.294	21	30	.700	29	61	90	79	37	0	47	93	8	194	5.7	
Hayden	29	1	350	66	159	.415	0	0		21	38	.553	23	61	84	7	65	0	7	34	29	153	5.3	
Darling	33	22	707	43	130	.331	12	55	.218	42	63	.667	11	56	67	115	83	0	30	74	4	140	4.2	
Lassiter	33	12	563	47	135	.348	27	89	.303	6	9	.667	15	65	80	37	74	0	21	40	22	127	3.8	
Lovelace-Tolbert	34	0	388	49	122	.402	3	17	.176	20	24	.833	25	41	66	20	47	0	18	45	9	121	3.6	
Jacobs	32	0	391	31	100	.310	19	60	.317	20	22	.909	3	33	36	47	36	0	13	45	0	101	3.2	
Van Gorp	8	0	66	9	19	.474	0	1	.000	4	8	.500	6	7	13	1	8	0	0	7	1	22	2.8	
Butts	30	0	423	24	80	.300	10	37	.270	18	25	.720	21	41	62	25	37	1	13	23	7	76	2.5	
Slaughter	3	0	7	0	1	.000	0	0		2	2	1.000	0	1	1	0	0	0	0	0	1	2	0.7	
LYNX OPPONENTS	34 34		6850 6850	767 804	1900 1972	.404 .408	177 92	542 330	.327 .279	454 490	640 669	.709 .732	332 323	724 713	1056 1036	526 508	660 676	3 10	257 333	613 502	139 133	2165 2190	63.7 64.4	



DATE	OPPONENT	SCORE	HOME	ROAD	TOTAL	HIGH SCORING	HIGH REBOUNDS	HIGH ASSISTS	OPPONENT SCORING	ATTENDANCE
May 20	@ Seattle	(L) 85-88	0-0	0-1	0-1	Edwards/Smith (17)	Ohlde (10)	Edwards (7)	Jackson (31)	6,624
May 22	@ Sacramento	(W) 69-61	0-0	1-1	1-1	Smith (22)	Williams (10)	Edwards (7)	Walker (19)	17,317
May 26	@ San Antonio	(L) 44-56	0-0	1-2	1-2	Ohlde (14)	Ohlde (9)	Edwards (5)	Ferdinand (17)	6,517
May 28	WASHINGTON	(W) 73-62	1-0	1-2	2-2	Smith (28)	Williams (9)	Edwards (6)	Holdsclaw (16)	6,361
May 30	NEW YORK	(L) 64-68	1-1	1-2	2-3	Smith (20)	Williams (9)	Lassiter (5)	Baranova (16)	6,009
June 3	SAN ANTONIO	(W) 55-47	2-1	1-2	3-3	Smith (15)	Ohlde (9)	Smith (4)	Thomas (12)	6,011
June 5	PH0ENIX PH0ENIX	(W) 76-68	3-1	1-2	4-3	Williams (22)	Williams (10)	Edwards (6)	Pierson (15)	6,321
June 11	@ Los Angeles	(L) 55-69	3-1	1-3	4-4	Smith (18)	Ohlde (10)	Ohlde (4)	Leslie (19)	9,298
June 17	SACRAMENTO	(L) 50-60	3-2	1-3	4-5	Smith (16)	Smith (5)	Edwards (3)	Griffith (13)	4,122
June 19	HOUSTON	(W) 66-58	4-2	1-3	5-5	Smith (22)	Williams (11)	Smith/Ohlde (5)	Swoopes (18)	5,879
June 22	@ Phoenix	(L) 46-69	4-2	1-4	5-6	Hayden (10)	Ohlde (7)	3 Tied (2)	Taurasi (18)	6,292
June 24	@ San Antonio	(L) 57-70	4-2	1-5	5-7	Smith (18)	Williams (11)	Darling (6)	3 Tied (13)	8,248
June 27	LOS ANGELES	(L) 67-83	4-3	1-5	5-8	Ohlde (19)	Ohlde (9)	Butts (4)	Mabika (20)	7,123
June 30	HOUSTON	(W) 58-50 (OT)	5-3	1-5	6-8	Smith (23)	Williams (9)	Edwards (3)	Berthieu (11)	4,722
July 3	DETROIT	(W) 78-70	6-3	1-5	7-8	Smith (27)	Darling/Ohlde (5)	Darling (9)	M.Jones (16)	4,786
July 8	@ Indiana	(L) 56-58	6-3	1-6	7-9	Smith (18)	Williams (8)	Darling (8)	Catchings (17)	6,112
July 9	PH0ENIX PH0ENIX	(W) 61-59	7-3	1-6	8-9	Smith (10)	Williams/Lovelace-Tolbert (6)	Darling/Jacobs (4)	DeForge (25)	6,030
July 11	SACRAMENTO	(W) 83-73 (OT)	8-3	1-6	9-9	Smith (34)	Hayden (7)	3 Tied (4)	Smith (19)	6,324
July 14	CONNECTICUT	(W) 66-63	9-3	1-6	10-9	Ohlde (21)	Ohlde (11)	Darling (5)	Whalen (18)	16,227
July 15	@ New York	(W) 69-66	9-3	2-6	11-9	Smith (12)	Hayden/Williams (7)	Darling/Edwards (3)	Robinson (17)	12,799
July 18	@ Phoenix	(W) 63-60	9-3	3-6	12-9	Smith (33)	Williams (8)	3 Tied (2)	P.Taylor (20)	6,567
July 22	@ Connecticut	(W) 68-52	9-3	4-6	13-9	Smith (27)	Williams (10)	Jacobs/Ohlde (3)	Palmer (10)	7.118
July 23	@ Washington	(L) 61-65	9-3	4-7	13-10	Smith (19)	Ohlde (6)	Darling (4)	Beard (23)	12,648
July 28	SAN ANTONIO	(W) 66-53	10-3	4-7	14-10	Williams (13)	Abrosimova (6)	Darling (4)	Goodson/Randall (10)	8,111
July 30	SEATTLE	(L) 55-70	10-4	4-7	14-11	Hayden (12)	Abrosimova (9)	3 Tied (3)	Lennox (23)	8,788
August 1	@ Detroit	(W) 59-58	10-4	5-7	15-11	Abrosimova (12)	Williams (9)	Darling (8)	Cash (16)	10,568
September 1	@ Houston	(W) 72-64	10-4	6-7	16-11	Ohlde (16)	Lassiter/Ohlde (5)	Darling (8)	Swoopes (22)	7,160
September 3	INDIANA	(L) 61-69	10-5	6-7	16-12	Ohlde (13)	Williams (10)	Abrosimova (4)	Schumacher (13)	13,560
September 8	CHARLOTTE	(L) 68-72	10-6	6-7	16-13	Ohlde (19)	Ohlde (8)	Jacobs (5)	3 Tied (17)	4,332
September 10	SEATTLE	(W) 64-61	11-6	6-7	17-13	Edwards (18)	Williams (8)	Darling (10)	Bird (15)	11,402
September 11	@ Charlotte	(L) 50-60	11-6	6-8	17-14	Hayden (18)	Lovelace-Tolbert (1)	Lassiter (5)	Smith-Taylor (13)	8,043
September 14	@ Houston	(L) 59-70	11-6	6-9	17-15	Ohlde (15)	Ohlde (8)	Abrosimova (6)	Thompson (27)	6,894
September 17	@ Los Angeles	(W) 78-66	11-6	7-9	18-15	Ohlde (19)	Hayden (9)	3 Tied (4)	Whitmore (18)	9,642
September 19	@ Sacramento	(L) 63-72	11-6	7-10	18-16	Abrosimova (21)	Ohlde (7)	Darling (7)	Griffith (18)	9,875



2003 SEASON



NO.	PLAYER	POS	HT	WT	BIRTHDATE	COLLEGE	YEARS
25	Svetlana Abrosimova	F	6-2	169	July 9, 1980	Connecticut '01	2
40	Jordan Adams	C	6-3	180	May 24, 1981	New Mexico '03	R
33	Janell Burse	C	6-5	199	May 19, 1979	Tulane '01	2
4	Teresa Edwards	G	5-11	155	July 19, 1964	Georgia '86	R
32	Shaunzinski Gortman	G	6-1	156	December 7, 1979	South Carolina '02	1
8	Kristi Harrower	G	5-4	139	March 4, 1975	Australia	4
55	Sheri Sam	F	6-0	160	May 5, 1974	Vanderbilt '96	4
23	Georgia Schweitzer	G	6-0	160	January 31, 1979	Duke '01	2
30	Katie Smith	G	5-11	167	June 4, 1974	Ohio State '96	4
31	Michele Van Gorp	C	6-6	178	May 10, 1977	Duke '99	4
20	Tamika Williams	F	6-2	205	April 12, 1980	Connecticut '02	1

HEAD COACH: Suzie McConnell Serio (Penn State) **ASSISTANT COACHES:** Nancy Darsch (Springfield College), Carolyn Jenkins (California-Berkeley)

					FIELD GOAL	_S		3-POINT	FG		FREE THR	OWS		REBOUN	DS								
PLAYER	G	GS	MIN	FG	FGA	PCT	FG	FGA	PCT	FT	FTA	PCT	OFF	DEF	TOT	AST	PF	DQ	STL	TO	BLK	PTS	AVG
Smith	34	34	1185	208	455	.457	78	200	.390	126	143	.881	40	98	138	84	112	2	25	67	6	620	18.2
Sam	34	28	953	138	360	.383	24	73	.329	74	105	.705	46	96	142	88	70	0	38	48	6	374	11.0
Abrosimova	30	25	792	112	285	.393	25	82	.305	69	98	.704	44	97	141	82	79	0	44	90	11	318	10.6
Williams	34	34	1121	129	193	.668	0	2	.000	45	93	.484	92	117	209	44	78	0	34	58	10	303	8.9
Burse	29	14	438	76	155	.490	0	2	.000	54	70	.771	40	68	108	19	81	2	13	42	28	206	7.1
Van Gorp	31	1	528	70	162	.432	0	1	.000	35	52	.673	32	75	107	17	87	2	10	56	20	175	5.6
Edwards	34	34	854	63	168	.375	24	80	.300	31	40	.775	24	81	105	148	60	0	41	92	11	181	5.3
Adams	10	0	96	13	33	.394	5	12	.417	2	2	1.000	10	13	23	4	10	0	2	10	3	33	3.3
Harrower	31	0	499	32	87	.368	16	43	.372	8	13	.615	9	30	39	72	15	0	18	39	3	88	2.8
Gortman	25	0	200	21	49	.429	5	20	.250	3	4	.750	9	23	32	14	25	0	11	20	1	50	2.0
Schweitzer	16	0	118	6	17	.353	3	9	.333	0	0		7	11	18	7	6	0	3	8	1	15	0.9
LYNX OPPONENTS	34 34		6850 6850	875 878	1978 2067	.442 .425	180 141	524 446	.344 .316	450 473	624 633	.721 .747	361 337	718 652	1079 989	580 528	634 666	6 10	242 271	558 471	101 126	2380 2380	70.0 69.7



2003 SEASON SCHEDULE AND RESULTS

DATE	OPPONENT	SCORE	HOME	ROAD	TOTAL	HIGH SCORING	HIGH REBOUNDS	HIGH ASSISTS	OPPONENT SCORING	ATTENDANCE
May 24	SACRAMENTO	(W) 72-71	1-0	0-0	1-0	Abrosimova (23)	Williams (8)	Smith (6)	Smith (24)	10,967
May 28	LOS ANGELES	(L) 80-83	1-1	0-0	1-1	Smith (19)	Williams (8)	Harrower (6)	Leslie (28)	5,423
May 30	@ San Antonio	(W) 75-65	1-1	1-0	2-1	Smith (21)	3 Tied (7)	Abrosimova (9)	Dydek (20)	8,845
June 1	HOUSTON	(W) 68-64 (OT)	2-1	1-0	3-1	Sam (14)	Abrosimova (7)	Harrower (4)	Cooper (22)	6,366
June 6	NEW YORK	(L) 60-70	2-2	1-0	3-2	Smith (12)	Smith (6)	Harrower (4)	Hammon (33)	5,421
June 10	@ Los Angeles	(L) 75-76	2-2	1-1	3-3	Abrosimova (20)	Sam (6)	Edwards (6)	Leslie (19)	7.844
June 12	@ Sacramento	(L) 55-68	2-2	1-2	3-4	Williams (15)	Abrosimova (10)	Abrosimova (3)	Smith (17)	6.011
June 14	@ Seattle	(W) 77-72	2-2	2-2	4-4	Smith (32)	Williams (9)	Edwards/Sam (4)	Jackson (18)	6,486
June 17	HOUSTON	(L) 68-77	2-3	2-2	4-5	Smith (27)	Williams (6)	Edwards (6)	Thompson (30)	5.543
June 20	@ Charlotte	(L) 72-76	2-3	2-3	4-6	Williams (16)	Gortman (5)	Edwards (6)	Feaster (17)	7,558
June 21	INDIANA	(W) 66-58	3-3	2-3	5-6	Smith (19)	Sam (9)	Edwards (5)	Brown (20)	5.755
June 27	PHOENIX	(W) 67-59	4-3	2-3	6-6	Smith (18)	Smith (7)	Edwards (6)	Jackson (18)	6,237
June 29	@ Washington	(W) 59-50	4-3	3-3	7-6	Smith (19)	Van Gorp (6)	Edwards (4)	Sanford (10)	13,684
July 1	@ Houston	(L) 69-71	4-3	3-4	7-7	Abrosimova (21)	Smith (6)	3 Tied (3)	Swoopes (19)	6,848
July 5	CLEVELAND	(L) 71-79	4-4	3-4	7-8	Smith (21)	3 Tied (4)	Harrower (7)	Jackson (30)	5,240
July 8	SACRAMENTO	(W) 77-59	5-4	3-4	8-8	Smith (26)	Abrosimova (8)	Edwards (6)	Griffith (17)	5,113
July 10	CONNECTICUT	(W) 83-75	6-4	3-4	9-8	Smith (34)	Williams (12)	Edwards (8)	Wyckoff/Palmer (17)	5,444
July 16	SAN ANTONIO	(W) 85-78	7-4	3-4	10-8	Smith (27)	Williams (12)	Edwards (7)	3 Tied (18)	11,192
July 17	@ Cleveland	(L) 61-70	7-4	3-5	10-9	Smith (22)	Van Gorp (10)	Edwards (5)	Taylor (16)	6,876
July 20	SEATTLE	(W) 69-58	8-4	3-5	11-9	Smith (19)	Smith (6)	Sam (8)	Jackson (30)	6,992
July 23	@ Connecticut	(L) 70-84	8-4	3-6	11-10	Smith (20)	Adams (10)	Edwards/Sam (3)	S. Johnson (20)	7,099
July 25	SAN ANTONIO	(W) 81-54	9-4	3-6	12-10	Smith (23)	Williams (7)	Edwards/Harrower (5)	Ferdinand (19)	7,656
July 26	@ Indiana	(W) 70-65	9-4	4-6	13-10	Smith (21)	Burse (9)	Edwards (8)	Catchings (20)	9,191
July 29	@ Houston	(L) 58-73	9-4	4-7	13-11	Sam (16)	Burse (9)	Edwards (5)	Arcain (20)	7,179
August 2	SEATTLE	(W) 73-71	10-4	4-7	14-11	Burse (20)	Burse (12)	Edwards (8)	Bird (17)	6,555
August 4	PHOENIX	(W) 61-56	11-4	4-7	15-11	Sam (18)	Sam (7)	3 Tied (3)	Jackson/Harrison (14)	5,223
August 6	@ Phoenix	(L) 49-56	11-4	4-8	15-12	Williams (12)	Burse (9)	Edwards (4)	DeForge (15)	8,282
August 8	@ Seattle	(L) 65-68	11-4	4-9	15-13	Smith (20)	Williams (12)	3 Tied (1)	Jackson (16)	8,494
August 9	@ Sacramento	(W) 77-73	11-4	5-9	16-13	Smith (27)	Abrosimova/Edwards (6)	Edwards (7)	Walker (18)	10,209
August 14	LOS ANGELES	(L) 83-87	11-5	5-9	16-14	Abrosimova (15)	Burse (7)	Smith (6)	Milton (21)	8.379
August 16	@ San Antonio	(W) 73-64	11-5	6-9	17-14	Smith (17)	Abrosimova (10)	Edwards (7)	Goodson (20)	11,890
August 20	@ Phoenix	(W) 69-66	11-5	7-9	18-14	Burse/Smith (16)	Williams (7)	Edwards/Smith (4)	DeForge (18)	9,757
August 21	@ Los Angeles	(L) 65-88	11-5	7-10	18-15	Abrosimova (15)	Abrosimova (5)	Harrower (6)	Teasley (17)	8,784
August 23	DETROIT	(L) 77-86 (OT)	11-6	7-10	18-16	Smith (19)	Williams (8)	Williams (5)	Holland-Corn (19)	12,747
0		. , ,				1 -7	` '	` /	- (-/	,



2002 SEASON



NO	PLAYER	POS	UT	WT	BIRTHDATE	COLLEGE	YEARS
NO.	PLATER	PUS	HT	VV I	DIKTHUATE	COLLEGE	TEARS
25	Svetlana Abrosimova	F	6-2	169	July 9, 1980	Connecticut '01	1
33	Janell Burse	С	6-5	199	May 19, 1979	Tulane '01	1
32	Shaunzinski Gortman	G	6-1	156	December 7, 1979	South Carolina '02	1
8	Kristi Harrower	G	5-4	139	March 4, 1975	Australia	3
10	Lindsey Meder	G	5-8	135	September 16, 1979	lowa '02	R
21	Tamara Moore	G	5-11	167	April 11, 1980	Wisconsin '02	R
34	Lynn Pride	F	6-2	180	October 16, 1978	Kansas '00	2
23	Georgia Schweitzer	G	6-0	160	January 31, 1979	Duke '01	1
30	Katie Smith	G	5-11	167	June 4, 1974	Ohio State '96	3
3	Shanele Stires	F	5-11	208	May 21, 1972	Kansas St. '95	2
31	Michele Van Gorp	С	6-6	178	May 10, 1977	Duke '99	3
20	Tamika Williams	F	6-2	205	April 12, 1980	Connecticut '02	R

HEAD COACH: Heidi VanDerveer (College of Charleston) **ASSISTANT COACHES:** Kelly Kramer (Okla. Baptist)

					FIELD GOA	LS		3-POINT	FG		FREE THRO)WS		REBOUNI	05								
PLAYER	G	GS	MIN	FG	FGA	PCT	FG	FGA	PCT	FT	FTA	PCT	OFF	DEF	TOT	AST	PF	DQ	STL	TO	BLK	PTS	AVG
Smith	31	31	1138	162	401	.404	62	188	.330	126	153	.824	24	68	92	79	87	2	32	70	7	512	16.5
Abrosimova	27	27	805	119	316	.377	20	60	.333	56	116	.483	45	101	146	60	73	0	42	92	10	314	11.6
Williams	31	31	1023	124	221	.561	3	11	.273	63	108	.583	96	133	229	51	57	0	44	74	13	314	10.1
Moore (TOT)	31	23	736	71	197	.360	28	77	.364	54	63	.857	23	60	83	88	81	0	30	85	9	224	7.2
Moore (MIN)	26	20	653	63	172	.366	26	68	.382	44	53	.830	20	56	76	78	65	0	23	74	9	196	7.5
Van Gorp	22	13	352	41	90	.456	2	7	.286	16	22	.727	29	35	64	14	53	2	6	20	11	100	4.5
Schweitzer	30	9	509	42	87	.483	14	33	.424	26	30	.867	7	44	51	37	47	1	15	27	5	124	4.1
Pride	31	15	589	57	148	.385	1	10	.100	8	17	.471	25	78	103	43	73	1	25	47	25	123	4.0
Harrower	27	6	481	37	95	.389	18	54	.333	4	10	.400	9	37	46	54	24	0	12	28	0	96	3.6
Gortman	29	2	369	35	97	.361	14	43	.326	7	9	.778	16	45	61	21	42	0	13	25	6	91	3.1
Burse	31	2	344	31	83	.373	0	1	.000	21	36	.583	29	31	60	7	60	0	7	18	13	83	2.7
Stires	9	0	22	2	4	.500	1	2	.500	1	2	.500	4	2	6	1	3	0	0	2	1	6	0.7
LYNX OPPONENTS	32 32		6475 6475	727 747	1775 1807	.410 .413	166 141	500 389	.332 .362	383 469	578 613	.663 .765	309 302	650 612	959 914	466 495	617 618	7 4	226 273	529 465	102 117	2003 2104	62.6 65.8




2002 SEASON SCHEDULE AND RESULTS

DATE	OPPONENT	SCORE	HOME	ROAD	TOTAL	HIGH SCORING	HIGH REBOUNDS	HIGH ASSISTS	OPPONENT SCORING	ATTENDANCE
May 25	UTAH	(L) 75-79 (OT)	0-1	0-0	0-1	Abrosimova (26)	Williams (11)	Abrosimova/Williams (4)	Goodson (20)	11,481
May 28	@ Miami	(W) 66-63	0-1	1-0	1-1	Abrosimova (21)	Williams (7)	Lennox (5)	Moore (22)	9,130
June 1	@ Sacramento	(W) 63-61	0-1	2-0	2-1	Smith (23)	Williams (7)	Schweitzer (4)	Smith (18)	17,317
June 4	@ Seattle	(L) 68-78 (OT)	0-1	2-1	2-2	Abrosimova (16)	Abrosimova/Williams (6)	Abros./Schweitzer (4)	Bird (27)	4,318
June 8	LOS ANGELES	(L) 72-76	0-2	2-1	2-3	Abrosimova (23)	Abrosimova/Williams (6)	Schweitzer (4)	Mabika (21)	6,448
June 11	SACRAMENTO	(W) 72-63	1-2	2-1	3-3	Smith (22)	Pride/Williams (7)	Smith (5)	Holland-Corn (17)	5,373
June 13	PORTLAND	(W) 60-46	2-2	2-1	4-3	Smith (17)	Abrosimova (13)	Williams (4)	Walker (10)	11,217
June 15	@ Houston	(L) 50-51	2-2	2-2	4-4	Abrosimova/Williams (17)	Pride/Williams (7)	Pride (3)	Gibson (13)	8,774
June 18	@ Portland	(L) 51-59	2-2	2-3	4-5	Smith (13)	Abrosimova/Williams (7)	Smith (3)	Jackson (14)	6,556
June 21	@ Los Angeles	(L) 64-73	2-2	2-4	4-6	Smith (27)	Williams (9)	Harrower (6)	Leslie (23)	9,112
June 23	@ Phoenix	(L) 61-70	2-2	2-5	4-7	Williams (19)	Williams (12)	Moore/Harrower (3)	Harrison (14)	7,623
June 25	HOUSTON	(L) 55-73	2-3	2-5	4-8	Moore (16)	Williams (8)	Moore (5)	Thompson/Swoopes (18)	6,111
June 29	ORLANDO	(W) 67-59	3-3	2-5	5-8	Smith (25)	Abrosimova (10)	Abrosimova (5)	Douglas (16)	5,565
July 1	DETROIT	(W) 85-80 (OT)	4-3	2-5	6-8	Smith (28)	Williams (11)	Moore (7)	Cash (16)	5,482
July 3	WASHINGTON	(L) 63-64	4-4	2-5	6-9	Smith (18)	Moore (7)	3 Tied (3)	C.Miller (22)	5,197
July 5	@ Utah	(L) 56-87	4-4	2-6	6-10	Gortman (14)	Pride (8)	Moore (4)	Williams/Ferdinand (14)	7,165
July 10	PORTLAND	(L) 72-75	4-5	2-6	6-11	Smith (21)	Abrosimova/Williams (9)	Pride (3)	Walker (21)	12,108
July 12	@ Detroit	(L) 69-72	4-5	2-7	6-12	Smith (27)	Williams (7)	Abrosimova/Harrower (4)	Cash (18)	8,437
July 13	@ Charlotte	(L) 60-63	4-5	2-8	6-13	Abrosimova (17)	Pride (7)	Pride (5)	Sutton-Brown (13)	5,619
July 17	CLEVELAND	(L) 48-58	4-6	2-8	6-14	Moore (14)	Williams (8)	Moore (6)	Wauters (14)	5,087
July 19	MIAMI	(L) 58-61	4-7	2-8	6-15	Smith (12)	VanGorp (6)	Moore (6)	Brondello/Sam (11)	5,370
July 24	UTAH	(W) 70-62	5-7	2-8	7-15	Smith (20)	Abrosimova (12)	Moore (6)	Azzi/Ferdinand (13)	7,326
July 26	@ Indiana	(L) 63-73	5-7	2-9	7-16	Moore (19)	Abrosimova (11)	Pride (4)	Catchings (23)	8,973
July 28	@ Sacramento	(L) 56-66	5-7	2-10	7-17	Smith (19)	Moore (7)	Moore (3)	Griffith/Smith (21)	6,778
July 29	@ Phoenix	(L) 45-57	5-7	2-11	7-18	Abrosimova (13)	VanGorp (8)	Smith (4)	Saunders/Williams (12)	9,177
July 31	@ Seattle	(L) 63-75	5-7	2-12	7-19	Smith (13)	3 Tied (6)	Moore (4)	Bird (22)	9,686
August 2	PHOENIX	(W) 75-51	6-7	2-12	8-19	Smith (22)	Abrosimova (6)	Schweitzer/Smith (5)	Gillom (12)	12,544
August 4	SEATTLE	(W) 73-60	7-7	2-12	9-19	Schweitzer/Smith (17)	Williams (9)	Moore/Smith (5)	Jackson (19)	6,777
August 6	@ New York	(W) 52-49	7-7	3-12	10-19	Williams (13)	Williams (7)	Harrower (3)	Phillips (17)	14,062
August 9	CHARLOTTE	(L) 62-68	7-8	3-12	10-20	Smith (24)	Williams (8)	Harrower (5)	Miller (15)	7,202
August 11	LOS ANGELES	(L) 58-69	7-9	3-12	10-21	Schweitzer/Smith (13)	Williams (6)	Smith (6)	Mabika (16)	11,822
August 13	@ Houston	(L) 51-63	7-9	3-13	10-22	Moore (11)	Williams (8)	Smith (4)	Williams (15)	11,618



2001 SEASON



NO.	PLAYER	POS	HT	WT	BIRTHDATE	COLLEGE	YEARS
25	Svetlana Abrosimova	F	6-2	169	July 9, 1980	Connecticut '01	R
11	Erin Buescher	G	6-2	181	June 5, 1979	The Master's College '01	R
33	Janell Burse	С	6-5	199	May 17, 1979	Tulane '01	R
8	Kristi Harrower	G	5-4	139	March 4, 1975	Australia	2
22	Betty Lennox	G	5-8	145	December 4, 1976	Louisiana Tech '00	1
13	Maylana Martin	F	6-2	174	April 17, 1978	UCLA '00	1
7	Kate Paye	G	5-8	150	March 6, 1974	Stanford '95	1
34	Lynn Pride	F	6-2	180	October 16, 1978	Kansas '00	1
23	Georgia Schweitzer	G	6-0	160	January 31, 1979	Duke '01	R
30	Katie Smith	G	5-11	175	June 4, 1974	Ohio State '96	2
3	Shanele Stires	F	5-11	208	May 21, 1972	Kansas St. '95	1
31	Michele Van Gorp	С	6-6	187	May 10, 1977	Duke '99	2
52	Val Whiting-Raymond	F	6-2	190	February 9, 1972	Stanford '93	1

HEAD COACH: Brian Agler (Wittenberg)
ASSISTANT COACHES: Kelly Kramer (Okla. Baptist), Heidi VanDerveer (College of Charleston)

					FIELD GOAL	LS		3-POINT I	-G		FREE THRO	OWS		REBOUN	DS								
PLAYER	G	GS	MIN	FG	FGA	PCT	FG	FGA	PCT	FT	FTA	PCT	OFF	DEF	TOT	AST	PF	DQ	STL	TO	BLK	PTS	AVG
Smith	32	32	1234	204	519	.393	85	240	.354	246	275	.895	40	82	122	70	94	0	23	87	5	739	23.1
Abrosimova	26	23	846	114	293	.389	19	76	.250	96	132	.727	43	131	174	53	70	2	42	85	9	343	13.2
Lennox	11	7	241	41	110	.373	20	52	.385	19	20	.950	13	41	54	16	29	0	10	25	4	121	11.0
Buescher	32	19	725	64	184	.348	8	29	.276	47	76	.618	42	76	118	62	101	2	27	65	29	183	5.7
Pride	32	14	713	68	174	.391	1	4	.250	33	55	.600	47	99	146	28	77	2	28	46	20	170	5.3
Harrower	4	1	72	7	15	.467	3	6	.500	4	4	1.000	1	3	4	11	4	0	3	3	0	21	5.3
Schweitzer	24	8	423	33	103	.320	8	43	.186	13	17	.765	15	35	50	34	34	1	11	17	6	87	3.6
Whiting-Raymond	26	15	462	24	90	.267	0	1	.000	40	54	.741	25	58	83	16	62	0	15	34	14	88	3.4
Martin	31	12	494	35	103	.340	6	18	.333	19	31	.613	27	59	86	19	87	2	17	37	15	95	3.1
Paye	32	16	652	30	78	.385	20	56	.357	11	16	.688	7	54	61	97	55	0	21	46	0	91	2.8
Stires	18	5	201	20	53	.377	6	25	.240	5	7	.714	10	17	27	14	26	0	8	19	4	51	2.8
Burse	20	0	169	16	48	.333	0	1	.000	15	20	.750	23	19	42	5	20	0	2	20	15	47	2.4
Van Gorp	22	8	243	15	40	.375	0	1	.000	11	20	.550	15	19	34	12	36	0	3	18	6	41	1.9
LYNX OPPONENTS	32 32		6475 6475	671 752	1810 1927	.371 .390	176 153	552 472	.319 .324	559 499	727 624	.769 .800	308 328	693 688	1001 1016	437 511	695 719	9 7	210 259	507 470	127 126	2077 2156	64.9 67.4



2001 SEASON SCHEDULE AND RESULTS

DATE	OPPONENT	SCORE	HOME	ROAD	TOTAL	HIGH SCORING	HIGH REBOUNDS	HIGH ASSISTS	OPPONENT SCORING	ATTENDANCE
May 31	@ Portland	(W) 82-65	0-0	1-0	1-0	Smith (31)	Pride (7)	Harrower (3)	Stiles (17)	10,315
June 2	PHOENIX	(L) 80-89	0-1	1-0	1-1	Smith (22)	Lennox (8)	Paye (8)	Pettis (2)	10.040
June 9	LOS ANGELES	(L) 60-62	0-2	1-0	1-2	Smith (24)	Lennox (11)	Paye/Smith (4)	Leslie (17)	10,236
June 12	INDIANA	(L) 60-65	0-3	1-0	1-3	Whiting/Smith (13)	Whiting-Raymond (9)	Harrower (4)	R. Williams (15)	6,351
June 16	@ Indiana	(L) 65-67	0-3	1-1	1-4	Smith (22)	Lennox (8)	Paye (4)	Malcolm (25)	8,067
June 17	@ Detroit	(W) 71-63	0-3	2-1	2-4	Smith (40)	Lennox (10)	Paye (4)	Boyd (14)	5,076
June 22	MIAMI	(W) 63-57	1-3	2-1	3-4	Smith (26)	Buescher (9)	Paye (6)	Brondello (13)	6.428
June 23	@ Utah	(L) 80-87	1-3	2-2	3-5	Smith (27)	Abrosimova (8)	Paye (4)	Starbird (21)	5,938
June 25	@ Washington	(W) 55-51	1-3	3-2	4-5	Smith (22)	Abrosimova (10)	Paye/Stires (3)	Holdsclaw (23)	13,823
June 28	SEATTLE	(W) 68-59	2-3	3-2	5-5	Smith (26)	Abrosimova (9)	Paye (8)	Vodichkova (14)	7,505
June 30	HOUSTON	(L) 52-59	2-4	3-2	5-6	Smith (18)	Abros./Paye (5)	Paye (5)	Thompson (17)	8,756
July 1	@ Cleveland	(L) 47-52	2-4	3-3	5-7	Smith (17)	Buescher/Paye (6)	Buescher (4)	Jones (13)	7.045
July 3	SACRAMENTO	(L) 52-91	2-5	3-3	5-8	Smith (18)	Martin/Pride (5)	Buescher (4)	Holland-Corn (25)	5,168
July 6	NEW YORK	(L) 57-70	2-6	3-3	5-9	Smith (27)	Martin (7)	Paye (4)	Phillips (20)	7,031
July 8	@ Los Angeles	(L) 95-100 (OT		3-4	5-10	Smith (46)	3 Tied (5)	Smith (4)	Leslie (32)	7,658
July 10	PORTLAND	(W) 73-52	3-6	3-4	6-10	Smith (28)	Abrosimova/Buescher (7)	3 Tied (4)	Crawley (15)	5,387
July 13	@ New York	(L) 64-67	3-6	3-5	6-11	Smith (23)	Martin (9)	Schweitzer (4)	Weatherspoon (14)	15,770
July 14	PHOENIX	(L) 67-80	3-7	3-5	6-12	Smith (27)	Abrosimova (6)	Paye (5)	Stepanova (19)	6,373
July 18	SEATTLE	(W) 68-58	4-7	3-5	7-12	Abrosimova (21)	4 Tied (5)	Smith (8)	Jackson (21)	5,627
July 21	@ Orlando	(L) 49-71	4-7	3-6	7-13	Abrosimova (27)	Pride (7)	3 Tied (2)	Sales (15)	7,574
July 23	HOUSTON	(L) 46-51	4-8	3-6	7-14	Abrosimova (20)	Abrosimova (11)	Abros./Buescher (4)	Thompson (24)	7,352
July 27	WASHINGTON	(L) 60-62	4-9	3-6	7-15	Smith (22)	Buescher/Pride (8)	Buescher (3)	Holdsclaw (22)	8,979
July 28	@ Utah	(L) 60-68 (OT)	4-9	3-7	7-16	Smith (30)	Abrosimova/Buescher (9)	Abros/Smith (2)	Ferdinand (17)	7,808
July 30	Los Angeles	(L) 69-78	4-9	3-8	7-17	Abrosimova (27)	Abrosimova (10)	3 Tied (4)	Leslie (28)	8,637
August 1	@ Phoenix	(W) 68-63	4-9	4-8	8-17	Smith (36)	Pride (7)	Abrosimova/Paye (4)	Gillom/Stepan. (15)	8,927
August 3	CHARLOTTE	(L) 64-72	4-10	4-8	8-18	Smith (21)	Burse (5)	Abrosimova (4)	Staley/Stinson (16)	7,494
August 5	SACRAMENTO	(W) 79-76 (OT)	5-10	4-8	9-18	Abrosimova (21)	Abrosimova (15)	Schweitzer (6)	Penicheiro (17)	7,391
August 7	@ Sacramento	(L) 59-76	5-10	4-9	9-19	Abrosimova (16)	Abros./Pride (7)	Abrosimova (3)	Griffith (27)	9,094
August 8	@ Portland	(W) 70-58	5-10	5-9	10-19	Smith (27)	Abros./Smith (10)	Paye (4)	Stiles (14)	8,315
August 10	@ Seattle	(W) 65-51	5-10	6-9	11-19	Smith (22)	Abrosimova (13)	Abrosimova/Pride (4)	Jackson (13)	7,823
August 12	UTAH	(W) 69-62	6-10	6-9	12-19	Lennox (18)	Abrosimova (12)	Smith (5)	Williams (18)	10,489
August 13	@ Houston	(L) 60-74	6-10	6-10	12-20	Smith (29)	Schweitzer (6)	Abrosimova (3)	Arcain (17)	10,516



2000 SEASON



NO.	PLAYER	POS	HT	WT	BIRTHDATE	COLLEGE	YEARS
12	Angela Aycock	F	6-2	161	February 28, 1973	Kansas '95	2
25	Marla Brumfield	G	5-8	133	June 6, 1978	Rice '00	R
4	Grace Daley	G	5-6	147	June 26, 1978	Tulane '00	R
40	Keitha Dickerson	F	5-11	165	April 20, 1978	Texas Tech '00	R
24	Kristin Folkl	F	6-2	195	December 19, 1975	Stanford '98	1
22	Betty Lennox	G	5-8	145	December 4, 1976	Louisiana Tech '00	R
5	Andrea Lloyd Curry	С	6-2	175	September 2, 1965	Texas '87	1
13	Maylana Martin	F	6-2	174	April 17, 1978	UCLA '00	R
14	Kate Paye	G	5-8	150	March 6, 1974	Stanford '95	R
44	Angie Potthoff	F	6-2	197	June 12, 1974	Penn State '97	1
30	Katie Smith	G	5-11	175	June 4, 1974	Ohio State '96	1
3	Shanele Stires	F	5-11	208	May 21, 1972	Kansas State '95	R
10	Sonja Tate	G	5-8	150	September 7, 1971	Arkansas State '93	1

HEAD COACH: Brian Agler (Wittenberg) **ASSISTANT COACHES:** Kelly Kramer (Okla. Baptist), Heidi VanDerveer (College of Charleston)

								FIELD GOA	ALS		3-POINT	FG	F	REE THRO)WS	REBOUNE)5						
PLAYER	G	GS	MIN	FG	FGA	PCT	FG	FGA	PCT	FT	FTA	PCT	OFF	DEF	TOT	AST	PF	DQ	STL	TO	BLK	PTS	AVG
Smith	32	32	1193	203	482	.421	88	232	.379	152	175	.869	28	65	93	90	71	0	44	76	7	646	20.2
Lennox	32	31	984	201	471	.427	55	139	.396	84	105	.800	53	125	178	82	112	4	53	97	9	541	16.9
Folkl	32	20	845	86	191	.450	4	19	.211	66	94	.702	38	116	154	67	80	1	23	50	22	242	7.6
Daley	30	4	577	57	147	.388	17	56	.304	42	65	.646	32	40	72	57	49	0	12	50	0	173	5.8
Lloyd Curry	14	2	333	26	68	.382	11	32	.344	12	17	.706	14	29	43	22	32	0	12	24	2	75	5.4
Dickerson	32	29	791	54	142	.380	0	2	.000	34	45	.756	31	110	141	59	107	4	37	70	2	142	4.4
Martin	30	13	456	54	118	.458	5	19	.263	19	32	.594	25	42	67	21	81	1	17	29	13	132	4.4
Brumfield	32	17	613	47	101	.465	1	9	.111	29	42	.690	22	38	60	42	70	1	22	40	2	124	3.9
Tate	8	0	94	10	22	.455	6	11	.545	1	2	.500	6	7	13	5	13	0	3	7	0	27	3.4
Paye	28	12	408	19	58	.328	12	41	.293	6	9	.667	3	27	30	38	49	0	8	28	6	56	2.0
Stires	21	0	117	13	29	.448	5	10	.500	4	6	.667	6	8	14	7	22	0	6	14	0	35	1.7
Aycock (TOT)	4	0	13	0	3	.000	0	2	.000	0	0		1	4	5	4	3	0	0	0	0	0	0.0
Aycock (MIN)	3	0	6	0	0		0	0		0	0		0	3	3	4	1	0	0	0	0	0	0.0
Potthoff	3	0	8	0	2	.000	0	1	.000	0	0		0	2	2	1	3	0	0	0	0	0	0.0
LYNX OPPONENTS	32 32		6425 6425	770 755	1831 1758	.421 .429	204 164	571 481	.357 .341	449 514	592 702	.758 .732	258 300	612 677	870 977	495 472	690 707	11 8	237 275	497 547	63 130	2193 2188	68.5 68.4




2000 SEASON SCHEDULE AND RESULTS

DATE OPPONENT SCORE HOME ROAD TOTAL HIGH SCORING HIGH REBOUNDS HIGH ASSISTS OPPONENT SCO	RING ATTENDANCE
May 31 CLEVELAND (W) 73-62 1-0 0-0 1-0 Smith (32) Smith (7) 3 Tied (3) Nemcova (20)	6,948
June 1 @ Utah (L) 74-83 1-0 0-1 1-1 Folkl (20) Folkl (8) Dickerson (3) Williams (18)	6,488
June 3 LOS ANGELES (L) 75-82 1-1 0-1 1-2 Smith (33) Lennox (10) Dickerson/Smith (3) Leslie (21)	9,381
June 5 DETROIT (W) 88-68 2-1 0-1 2-2 Folkl (19) Folkl (12) Folkl (5) Palmer (15)	5,816
June 8 @ Orlando (W) 71-57 2-1 1-1 3-2 Lennox (24) Lennox (7) Lloyd Curry/Smith (3) McWilliams (18)	5,731
June 10 @ Miami (W) 66-55 2-1 2-1 4-2 Smith (28) Dickerson/Lennox (8) Dickerson/Smith (3) Sam (15)	7,515
June 15 ORLANDO (W) 72-66 3-1 2-1 5-2 Lennox (25) Lennox (6) Lloyd Curry (2) Sales (23)	7,189
June 17 @ Phoenix (W) 69-62 3-1 3-1 6-2 Smith (26) Folkl (8) Daley (4) Reed (22)	10,498
June 18 @ Houston (L) 66-78 3-1 3-2 6-3 Smith (18) Lennox (5) Brumfield/Lennox (4) Cooper (25)	11,315
June 20 PHOENIX (L) 55-74 3-2 3-2 6-4 Lennox (14) Folkl (6) Folkl (4) Pettis (22)	6,461
June 22 UTAH (W) 86-64 4-2 3-2 7-4 Smith (21) Dickerson/Martin (7) Paye (5) Goodson (13)	7,128
June 24 @ Cleveland (W) 60-57 (OT) 4-2 4-2 8-4 Lennox (28) Lloyd Curry (6) Smith (5) Nemcova (15)	6,655
June 28 @ Sacramento (L) 74-82 4-2 4-3 8-5 Smith (22) Folkl (6) Smith (4) Holland-Corn (17)	6,479
June 30 @ Seattle (W) 65-53 4-2 5-3 9-5 Smith (19) Daley (8) Folkl/Lloyd Curry (4) Vodichkova (15)	9,131
July 2 PORTLAND (W) 81-75 5-2 5-3 10-5 Smith (32) Folk (7) Lennox (6) Witherspoon (31)	6,661
July 5 SEATTLE (L) 60-67 5-3 5-3 10-6 Dickerson/Folkl (15) Dickerson (7) Folkl (4) Threatt (24)	6,264
July 7 NEW YORK (L) 70-76 5-4 5-3 10-7 Lennox (20) Lennox (12) Dickerson/Smith (5) Phillips (26)	7,467
July 9 HOUSTON (L) 60-70 5-5 5-3 10-8 Smith (18) Folkl (9) Folkl (6) Swoopes (19)	8,440
July 11 @ Phoenix (L) 54-64 5-5 5-4 10-9 Smith (24) 3 Tied (5) Daley (6) Harrison (22)	9,674
July 14 @ Portland (L) 54-65 5-5 5-5 10-10 Lennox (15) Lennox (12) Paye (4) Crawley (14)	8,155
July 15 @ Los Angeles (L) 57-58 5-5 5-6 10-11 Lennox (21) 3 Tied (5) Folkt/Smith (3) Leslie (24)	6,071
July 20 @ Sacramento (L) 56-73 5-5 5-7 10-12 Smith (23) Lennox (9) Lennox (7) Bolton-Holifield (23	6,675
July 21 @ Seattle (L) 61-67 5-5 5-8 10-13 Smith (20) Folkl (12) Smith (5) Campbell (17)	9,246
July 23 PORTLAND (W) 80-63 6-5 5-8 11-13 Lennox (26) Lennox (6) Smith (6) Thomas (14)	6,379
July 28 MIAMI (W) 68-44 7-5 5-8 12-13 Smith (25) Folkl (8) Daley/Lennox (4) Sam (8)	8,622
July 29 @ Washington (W) 87-85 7-5 6-8 13-13 Lennox (31) Dickerson/Lennox (6) Daley (7) McCray (24)	14,416
July 31 LOS ANGELES (L) 66-73 7-6 6-8 13-14 Lennox (20) Folkl (8) Dickerson (5) Milton (18)	7,313
August 2 UTAH (L) 62-72 7-7 6-8 13-15 Lennox (21) Dickerson/Martin (5) Lennox (3) Azzi (20)	7,015
August 4 SACRAMENTO (L) 63-74 7-8 6-8 13-16 Smith (24) Dickerson (5) Dickerson/Martin (4) Griffith (24)	6,910
August 6 INDIANA (W) 80-75 8-8 6-8 14-16 Lennox (27) Dickerson/Fólkl (8) Lennox (8) R. Williams/Wolters	(16) 8,644
August 8 @ Charlotte (W) 76-67 8-8 7-8 15-16 Lennox (27) Dickerson/Lennox (6) Folkl (6) Stinson (15)	8,068
August 9 @ Houston (L) 64-77 8-8 7-9 15-17 Smith (22) Lennox (8) Lennox (4) Thompson (25)	12,423



1999 SEASON



NO. YEA	PLAYER IRS	POS	НТ	WT	BIRTHDATE	COLLEGE	
32	Adia Barnes	F	5-11	163	February 3, 1977	Arizona '98	1
13	Tonya Edwards	G	5-10	159	March 13, 1968	Tennessee '90	R
9	Trisha Fallon	F	6-3	165	July 23, 1972	Australia	R
24	Kristin Folkl	F	6-2	195	December 19, 1975	Stanford '98	R
35	Annie LaFleur	G	5-7	141	November 3, 1969	Australia	R
5	Andrea Lloyd Curry	F	6-2	175	September 2, 1965	Texas '87	R
44	Angie Potthoff	F	6-2	197	June 12, 1974	Penn State '97	R
3	Brandy Reed	F	6-1	160	February 17, 1977	Southern Mississippi '98	1
21	Charmin Smith	G	5-10	145	May 2, 1975	Stanford '97	R
14	Katie Smith	G	5-11	175	June 4, 1974	Ohio State '96	R
19	Sonja Tate	G	5-8	150	September 7, 1971	Arkansas State '93	R

HEAD COACH: Brian Agler (Wittenberg) **ASSISTANT COACHES:** Kelly Kramer (Okla. Baptist), Heidi VanDerveer (College of Charleston)

							1	FIELD GOA	LS		3-POINT F	=G	FI	REE THRO	DWS I	REBOUND	15						
PLAYER	G	GS	MIN	FG	FGA	PCT	FG	FGA	PCT	FT	FTA	PCT	OFF	DEF	TOT	AST	PF	DQ	STL	TO	BLK	PTS	AVG
Reed	25	24	757	168	366	.459	13	38	.342	53	70	.757	55	151	64	57	90	0	29	63	17	402	16.1
Edwards	32	32	1031	165	462	.357	66	192	.344	79	98	.806	15	97	112	84	104	6	27	68	13	475	14.8
K. Smith	30	29	971	113	292	.387	52	136	.382	72	94	.766	42	46	88	60	106	3	19	55	10	350	11.7
Lloyd Curry	32	31	899	75	200	.375	30	90	.333	34	45	.756	38	100	138	91	92	1	30	62	12	214	6.7
Folkl	32	1	518	67	140	.479	2	14	.143	21	39	.538	41	75	116	23	68	0	14	23	12	157	4.9
Tate	32	18	828	52	147	.354	16	67	.239	23	30	.767	48	79	127	100	84	0	36	65	3	143	4.5
Potthoff	32	25	710	53	140	.379	3	18	.167	18	33	.545	26	59	85	37	84	0	24	35	5	127	4.0
Fallon	26	0	281	24	80	.300	6	17	.353	23	31	.742	9	13	22	22	30	1	11	16	6	77	3.0
LaFleur	25	0	333	23	66	.348	11	24	.458	2	8	.250	14	24	38	36	19	0	8	20	0	59	2.4
Barnes	19	0	91	7	23	.304	1	3	.333	6	12	.500	8	12	20	6	16	0	5	8	0	21	1.1
C. Smith	13	0	56	1	9	.111	0	4	.000	8	10	.800	2	7	9	2	10	0	1	5	0	10	8.0
LYNX OPPONENTS	32 32		6475 6475	748 749	1925 1763	.389 .425	200 137	603 458	.332 .299	339 476	470 641	.721 .743	298 296	608 732	906 1028	525 507	670 614	11 3	204 194	437 492	78 92	2035 2111	63.6 66.0



1999 SEASON SCHEDULE AND RESULTS

DATE	OPPONENT	SCORE	HOME	ROAD	TOTAL	HIGH SCORING	HIGH REBOUNDS	HIGH ASSISTS	OPPONENT SCORING	ATTENDANCE
June 12	DETROIT	(W) 68-51	1-0	0-0	1-0	Edwards (20)	Folkl (6)	Tate (7)	Brondello (15)	12,122
June 14	UTAH	(W) 78-54	2-0	0-0	2-0	Reed (16)	Folkl/Reed (7)	Lloyd Curry (6)	Williams (18)	8,457
June 19	HOUSTON	(L) 55-69	2-1	0-0	2-1	Edwards (19)	Lloyd Curry (8)	Lloyd Curry (4)	Cooper (22)	11,056
June 22	@ Sacramento	(L) 62-79	2-1	0-1	2-2	Lloyd Curry (17)	Tate (8)	Tate (4)	Holland-Corn (15)	5,038
June 24	Los Angeles	(W) 86-73	2-1	1-1	3-2	Reed (28)	Tate (6)	Tate (5)	Leslie (21)	8,376
June 26	@ Utah	(W) 72-62	2-1	2-1	4-2	Edwards (23)	Tate (5)	Reed (4)	Dydek (19)	5,705
June 29	SACRAMENTO	(L) 72-86	2-2	2-1	4-3	K. Smith (21)	Tate (6)	Tate (5)	Griffith (30)	8,484
July 1	LOS ANGELES	(L) 77-81 (2 OT)	2-3	2-1	4-4	Reed (23)	Folkl/Tate (8)	Lloyd Curry (6)	Grubin (20)	8,536
July 3	PHOENIX	(W) 56-47	3-3	2-1	5-4	Reed (14)	Reed (8)	Tate (4)	Gillom (18)	9,560
July 6	@ Houston	(L) 54-80	3-3	2-2	5-5	Barnes (9)	K. Smith (6)	Tate (4)	Cooper (21)	9,808
July 7	@ Orlando	(W) 71-66	3-3	3-2	6-5	Edwards (22)	Reed (7)	Edwards (5)	Sam (15)	7,229
July 11	@ New York	(W) 58-56	3-3	4-2	7-5	Reed (19)	Reed (7)	Reed (5)	Robinson (13)	12,975
July 12	@ Cleveland	(L) 55-67	3-3	4-3	7-6	K. Smith (17)	Reed (8)	Tate/K. Smith (5)	Jones (21)	7,386
July 17	NEW YORK	(W) 60-58	4-3	4-3	8-6	Reed (20)	Reed (8)	Edwards/Reed (4)	Johnson (17)	10,290
July 19	SACRAMENTO 1	(W) 76-69	5-3	4-3	9-6	Reed (22)	Lloyd Curry (8)	Reed (6)	Griffith (22)	9,233
July 21	@ Charlotte	(W) 76-67	5-3	5-3	10-6	Reed (26)	Reed/K. Smith (6)	Lloyd Curry (11)	Mapp (22)	4,665
July 23	WASHINGTON	(L) 55-60	5-4	5-3	10-7	Reed (28)	Reed/Tate (7)	K. Smith (5)	McCray (19)	10,098
July 25	HOUSTON	(L) 57-62	5-5	5-3	10-8	Edwards (25)	Potthoff/Reed (4)	Lloyd Curry (5)	Cooper (20)	11,399
July 27	@ Sacramento	(W) 61-59	5-5	6-3	11-8	Edwards (17)	Lloyd Curry (8)	Edwards (8)	Penicheiro (27)	5,262
July 29	@ Phoenix	(L) 46-79	5-5	6-4	11-9	Reed (12)	Reed (9)	Lloyd Curry (3)	Gillom (22)	12,120
July 31	CHARLOTTE	(L) 52-56	5-6	6-4	11-10	Reed (21)	Reed (13)	Edwards (5)	Stinson (17)	12,690
August 2	PHOENIX	(W) 73-56	6-6	6-4	12-10	Reed (17)	Lloyd Curry (9)	Tate (5)	Askamp (12)	9,374
August 4	@ Detroit	(L) 56-59	6-6	6-5	12-11	Reed (19)	Lloyd Curry (9)	Tate (5)	Brondello (21)	8,253
August 6	LOS ANGELES	(L) 59-77	6-7	6-5	12-12	Edwards/K.Smith (13)	Edwards (8)	Potthoff/Reed (4)	Leslie (29)	11,097
August 7	@ Utah	(L) 70-80	6-7	6-6	12-13	Reed (24)	Lloyd Curry (6)	Edwards (5)	Dydek (19)	7,583
August 9	@ Phoenix	(L) 55-64	6-7	6-7	12-14	Edwards (18)	Reed (6)	Edwards (4)	Gillom (15)	11,964
August 11	UTAH	(W) 83-73	7-7	6-7	13-14	K. Smith (27)	Edwards (7)	Lloyd Curry (6)	Hlede (20)	10,104
August 14	@ Houston	(L) 53-71	7-7	6-8	13-15	Tate (15)	Folkl (9)	LaFleur/Tate (3)	Cooper (17)	13,859
August 16	CLEVELAND	(W) 57-50	8-7	6-8	14-15	K. Smith (15)	Folkl (6)	LaFleur/K.Smith (3)	Nemcova (17)	11, 230
August 18	@ Los Angeles	(L) 54-72	8-7	6-9	14-16	Folkl (15)	Barnes/LaFleur (5)	Tate (5)	Feaster (16)	8,943
August 20	ORLANDO	(L) 80-83 (OT)	8-8	6-9	14-17	Folkl (21)	Folkl (9)	LaFleur (7)	S. Johnson (20)	14,171
August 21	@ Washington	(W) 48-45	8-8	7-9	15-17	Edwards/K. Smith (17)	Folkl (7)	Edwards (4)	McCray (19)	19,839

SCORE

90-82

65-79

77-82

72-78

75-69

71-73

102-85

76-79

58-73

79-76

78-69

79-67

70-83

79-66

75-72

74-64

83-90

84-66

97-80

87-82

70-61

76-100

110-87

97-98 (OT)

87-82 (OT)

86-94 (OT)



ALL-TIME RECORD VS. EASTERN CONFERENCE

ATLANTA	DREAM		
DATE	W/L	SCORE	
06/03/08	W	85-81	Philips A
07/09/08	L	67-73	Target Co
06/30/09	W	91-85	Philips A
07/15/09	L	77-91	Target Co
07/01/10	L	58-76	Philips A
07/14/10	W	83-81	Target Co
06/17/11	W	96-85	Target Co
06/19/11	W	77-64	Philips A
08/25/12	W	84-74	Philips A
09/07/12	W	97-93 (20T)	Target Co
07/09/13	W	94-72	Target Co
08/20/13	L	75-88	Philips A
06/13/14	L	85-82	Philips A
07/22/14	W	112-108 (20T)	Target Co
07/31/15	W	86-70	Target Co
08/14/15	W	84-82	Philips A
06/10/16	W	110-78	Phillips A
07/20/16	W	83-65	Target Co
09/17/16	W	95-87	Phillips A

SITE Arena enter: Arena Center Arena Center Center Arena Arena Center Center Arena Arena Center Center Arena Arena Center Phillips Arena

CHICAGO SKY DATE W/L 07/19/06 W 07/28/06 L 05/25/07 L 06/03/07 W 05/29/08 07/01/08 1 06/06/09 W 08/15/09 L 05/29/10 L W 08/07/10 W 08/12/11 09/08/11 W 06/23/12 W 09/11/12 L 08/11/13 L 09/14/13 W 05/26/14 W 08/07/14 W 07/10/15 W 07/17/15 05/18/16 W 07/05/16 W 09/13/16 1 05/14/17 W 07/08/17 W

Target Center Target Center **UIC Pavilion** Target Center Allstate Arena Allstate Arena Target Center **Target Center** Allstate Arena Allstate Arena Target Center Allstate Arena Target Center Allstate Arena Target Center Allstate Arena Target Center Allstate Arena **Xcel Energy Center** Allstate Arena **Xcel Energy Center**

UIC Pavilion Target Center UIC Pavilion **UIC Pavilion**

Target Center

SITE

DATE W/L 07/07/99 W 08/20/99 W 06/08/00 06/15/00 W 07/21/01 06/29/02 W 07/10/03 W 07/23/03 07/14/04 W 07/22/04 W 06/30/05 L 07/17/05 L 05/23/06 L 06/22/06 06/13/07 W 07/17/07 L 06/06/08 L 06/10/08 L 08/07/09 W 08/22/09 L 05/27/10 L 08/03/10 W 07/09/11 W 08/16/11 L 06/01/12 W 07/07/12 W 06/01/13 08/22/13 W 05/18/14 W 07/27/14 W 07/14/15 W

07/22/15

07/07/16

08/26/16

09/04/16

05/23/17

05/26/17

06/17/17

2008

0-2

CONNECTICUT SUN

(1999-2002 AS ORLANDO MIRACLE)

SCORE

71-66

71-57

72-66

49-71

67-59

83-75

70-84

66-63

68-52

56-71

53-72

69-81

62-79

79-84

77-78

66-75

95-88

94-98

79-105

90-67

85-72

80-86

90-74

91-77

76-65

85-79

80-84

93-79

80-78

82-68

93-98

90-87 (OT)

77-78 (OT)

89-93 (OT)

79-108

111-103 (OT)

77-73 (OT)

80-83 (OT)

SITE TD Waterhouse Centre **Target Center TD Waterhouse Centre** Target Center **TD Waterhouse Centre Target Center** Target Center Mohegan Sun Arena Target Center Mohegan Sun Arena Mohegan Sun Arena Target Center Target Center Mohegan Sun Arena Target Center Mohegan Sun Arena Mohegan Sun Arena Target Center **Target Center** Mohegan Sun Arena Mohegan Sun Arena **Target Center Target Center** Mohegan Sun Arena Mohegan Sun Arena Target Center Target Center Mohegan Sun Arena Target Center Mohegan Sun Arena Mohegan Sun Arena Target Center Mohegan Sun Arena Mohegan Sun Arena **Target Center Xcel Energy Center** Mohegan Sun Arena

Xcel Engery Center

ALL-TIME SERIES: 14-5 2008 1-1 2009 1-1 2010 1-1 2011 2-0 2012 2-0 2013 1-1 2014 1-1 2015 2-0 2016 3-0

3-0

2017

ALL-TIME SERIES: 15-11

09/01/17

ULL III.	LJLINILJ
2006	1-1
2007	0-2
2008	1-1
2009	1-1
2010	1-1
2011	2-0
2012	1-1
2013	1-1
2014	2-0
2015	1-1
2016	2-1
2017	2-1

ALL-TIN	1E SERIES: 2	20-18	
1999	1-1	2009	1-1
2000	2-0	2010	1-1
2001	0-1	2011	1-1
2002	1-0	2012	1-1
2003	1-1	2013	2-0
2004	2-0	2014	2-0
2005	0-2	2015	1-1
2006	0-2	2016	1-2
2007	1-1	2017	2-1

L

L

W

W

W

L



ALL-TIME RECORD VS. EASTERN CONFERENCE

INDIANA FE	VER				NEW YO	RK LI	BERT	Υ			WASHIN	IGTON MY	STICS		
DATE	W/L	SCORE		SITE	DATE		V/L	SCORE		SITE	DATE	W/L	SCORE		SITE
08/06/00	W	80-75		Target Center	07/11/99	V	/	58-56		Madison Square Garden	07/23/99	L	55-60		Target Center
06/12/01	L	60-65		Target Center	07/17/99	V	/	60-58		Target Center	08/21/99	W	48-45		MCI Center
	L	65-67		Conseco Fieldhouse	07/07/00	L		70-76		Target Center	07/29/00	W	87-85		MCI Center
07/26/02	L	63-73		Conseco Fieldhouse	07/06/01	L		57-70		Target Center	06/25/01	W	55-51		MCI Center
	W	66-58		Target Center	07/13/01	L		64-67		Madison Square Garden	07/27/01	L	60-62		Target Center
07/26/03	W	70-65		Conseco Fieldhouse	08/06/02	V	/	52-49		Madison Square Garden	07/03/02	L	63-64		Target Center
	L	56-58		Conseco Fieldhouse	06/06/03	L		60-70		Target Center	06/29/03	W	59-50		MCI Center
09/03/04	L	61-69		Target Center	05/30/04	L		64-68		Target Center	05/28/04	W	73-62		Target Center
	L	55-57		Conseco Fieldhouse	07/15/04	V		69-66		Madison Square Garden	07/23/04	L	61-65		MCI Center
	W	66-45		Target Center	07/15/05	V	/	64-60		Madison Square Garden	06/03/05	L	71-74		MCI Center
06/02/06	W	92-87		Target Center	07/24/05	L		47-59		Target Center	06/11/05	W	78-60		Target Center
	L	59-69		Conseco Fieldhouse	06/24/06	L		83-93		Target Center	05/27/06	L	75-90		Verizon Center
	L	64-83		Conseco Fieldhouse	07/30/06	L		69-78		Madison Square Garden	07/05/06	W	84-74		Target Center
	L	75-89		Target Center	06/01/07	L		60-70		Target Center	07/10/07	L	83-91 (07		Verizon Center
	W	84-80 (OT)		Conseco Fieldhouse	08/02/07	L		66-71		Madison Square Garden	07/20/07	L	87-91 (01	7)	Target Center
09/09.08	W	86-76		Target Center	06/14/08	L		76-77		Madison Square Garden	08/30/08	W	92-78		Targbet Center
		96-74		Conseco Fieldhouse	06/24/08	V		91-69		Target Center	09/14/08	W	96-70		Verizon Center
	L	81-91		Target Center	06/23/09	V	/	69-57		Target Center	07/07/09	W	96-94 (07)	Target Center
	L	51-89		Target Center	08/23/09	L		67-80		Madison Square Garden	08/30/09	L	75-81		Verizon Center
		83-79 (OT)		Conseco Fieldhouse	06/22/10	V		75-68		Madison Square Garden	05/16/10	L	76-87		Target Center
	L	75-78		Target Center	08/08/10	L		72-74		Target Center	08/13/10	L	58-61		Verizon Center
	W	80-70		Conesco Fieldhouse	09/02/11	L		62-78		Target Center	08/18/11	W	81-62		Verizon Center
	W	66-64		Bankers Life Fieldhouse	09/04/11	V		86-68		Prudential Center	08/30/11	W	73-56		Target Center
09/17/12	W	86-79		Target Center	05/22/12	V		80-62		Prudential Center	05/30/12	W	79-77		Verizon Center
07/11/13	W	69-62		Bankers Life Fieldhouse	06/21/12	V		102-70		Target Center	08/17/12	W	98-69		Target Center
	W	84-77		Target Center	08/18/13	W		88-57		Target Center	06/08/13	L	80-85		Verizon Center
06/22/14		83-77		Target Center	08/27/13	W		73-47		Prudential Center	08/08/13	L	75-79		Target Center
08/05/14	W	66-64		Bankers Life Fieldhouse	05/24/14	W		87-82		Target Center	05/16/14	W	89-77		Verizon Center
	W	78-69		Bankers Life Fieldhouse	07/06/14	L		80-87		Madison Square Garden	0620/14	W	75-65		Target Center
09/04/15	W	81-65		Target Center	08/28/15	L		68-81		Madison Square Garden	08/16/15	L	69-77		Verizon Center
05/27/16	W	74-71		Target Center	09/06/15	L		71-75		Target Center	08/19/15	L	61-79		Target Center
	W	87-63		Target Center	05/31/16	W		79-69	_	Madison Square Garden	06/11/16	W	83-76		Verizon Center
		82-75		Bankers Life Fieldhouse	06/29/ 16	L		92-95 (OT)	Target Center	06/26/16	L	63-87		Verizon Center
	L	82-84		Bankers Life Fieldhouse	07/15/16	W		88-70		Target Center	09/02/16	W	75-69		Target Center
	W	111-52		Xcel Energy Center	05/18/17	W		90-71		Madison Square Garden	06/09/17	W	98-73		Verizon Center
08/30/17	W	80-69		Bankers Life Fieldhouse	07/25/17	W		76-75		Xcel Energy Center	06/23/17	W	93-76		Xcel Energy Center
					08/20/17	L		61-70		Madison Square Garden	09/03/17	W	86-72		Xcel Energy Center
ALL-TIME SERI															
2000 1-0		2010	1-1		ALL-TIME		5: 18-1								
2001 0-2	2	2011	1-1		1999	2-0		2009	1-1			SERIES: 21-			
2002 0-1		2012	2-0		2000	0-1		2010	1-1		1999	1-1	2009	1-1	
2003 2-0)	2013	2-0		2001	0-2		2011	1-1		2000	1-0	2010	0-2	
2004 0-2		2014	2-0		2002	1-0		2012	2-0		2001	1-1	2011	2-0	
2004 0-2 2005 1-1		2015	2-0		2003	0-1		2013	2-0		2002	0-1	2012	2-0	
					2003						2002		2013	0-2	
2006 1-1		2016	3-0			1-1		2014	1-1			1-0			
2007 0-2		2017	2-1		2005	1-1		2015	0-2		2004	1-1	2014	2-0	
2008 2-0)				2006	0-2		2016	2-1		2005	1-1	2015	0-2	
2009 1-1					2007	0-2		2017	2-1		2006	1-1	2016	2-1	
					2008	1-1					2007	0-2	2017	3-0	
											2008	2-0			

AUGUSTUS BROWN CHRISTMAS-KELLY COATES COLLIER DANTAS FOWLES MOORE ROBINSON SHEPARD

07/27/10

08/12/10

L

L

58-71

77-78

Target Center

Target Center

SIMS

TALBOT TING ADDITIONAL RIGHTS

ALL-TIME RECORD VS. WESTERN CONFERENCE

DALLAS WINGS

(1999-2009 AS DETROIT SHOCK: 2010-2015 AS TUI SA SHOCK)

(1999-200	(1999-2009 AS DETROIT SHOCK; 2010-2015 AS TULSA SHOCK)									
DATE	W/L	SCORE	SITE							
06/12/99	W	68-51	Target Center							
08/04/99	L	56-59	The Palace of Auburn Hills							
06/05/00	W	88-68	Target Center							
06/17/01	W	71-63	The Palace of Auburn Hills							
07/01/02	W	85-80 (OT)	Target Center							
07/12/02	L	69-72	The Palace of Auburn Hills							
08/23/03	L	77-86 (OT)	Target Center							
07/03/04	W	78-70	Target Center							
08/01/04	W	59-58	The Palace of Auburn Hills							
07/13/05	W	71-61	Target Center							
08/11/05	Ļ	66-72 (OT)	The Palace of Auburn Hills							
05/24/06	Ļ	69-78	The Palace of Auburn Hills							
07/07/06	Ļ	80-92	Target Center							
05/22/07	L	75-85	The Palace of Auburn Hills							
08/16/07	W	87-77	Target Center							
05/18/08	W	84-70	Target Center							
06/20/08	L L	93-98 (OT)	The Palace of Auburn Hills The Palace of Auburn Hills							
07/31/09 09/09/09	W	83-91 75-72	Target Center							
05/15/10	W	75-72 80-74	BOK Center							
05/23/10	L	82-94	Target Center							
06/04/10	Ĺ	79-92	BOK Center							
06/04/10	W	79-92 78-67	Target Center							
06/19/10	W	92-78	BOK Center							
06/07/11	W	75-65	Target Center							
06/30/11	W	101-71	BOK Center							
08/14/11	W	82-54	Target Center							
08/23/11	W	78-72	BOK Center							
06/09/12	W	93-73	BOK Center							
07/10/12	W	107-86	BOK Center							
07/12/12	W	89-74	Target Center							
08/19/12	W	83-59	Target Center							
08/31/12	W	92-83	Target Center							
06/14/13	W	83-74	BOK Center							
06/23/13	W	88-79	Target Center							
07/13/13	W	86-75	BOK Center							
08/16/13	L	77-83	Target Center							
05/23/14	W	94-93	BOK Center							
07/10/14	W	91-85	BOK Center							
07/16/14	W	93-82	Target Center							
08/02/14	W	84-75	BOK Center							
08/16/14	W	80-63	Target Center							
06/05/15	W	83-75	Target Center							
06/21/15	L	78-86	Target Center							
07/19/15	W	79-72	BOK Center							
08/01/15	W	86-80	BOK Center							
06/04/16	W	80-63	Target Center							
07/09/16	W	93-56	Target Center							
07/17/16	W	98-97 (OT)	College Park Center							
05/20/17	W	89-87	College Park Center							
06/11/17	W W	91-74	College Park Center							
07/19/17	VV	100-74	Xcel Energy Center							

ALL-TIM	E SERIES: 3	39-13	
1999	1-1	2009	1-1
2000	1-0	2010	3-2
2001	1-0	2011	4-0
2002	1-1	2012	5-0
2003	0-1	2013	3-1
2004	2-0	2014	5-0
2005	1-1	2015	3-1
2006	0-2	2016	3-0
2007	1-1	2017	3-0
2000	4.4		

2007 2008	1-1 1-1	2017 3-0	
	ELES SPA		
DATE	W/L	SCORE	SITE
06/24/99	W	86-73	Great Western Forum
07/01/99	L	77-81 (20T)	Target Center
08/06/99	L	59-77	Target Center
08/18/99	L	54-72	Great Western Forum
06/03/00	L	75-82	Target Center
07/15/00	L	57-58	Great Western Forum
07/31/00	L	66-73	Target Center
06/09/01	L	60-62	Target Center
07/08/01	L	95-100 (OT)	Staples Center
07/30/01	L	69-78	Staples Center
06/08/02	L	72-76	Target Center
06/21/02	L	64-73	Staples Center
08/11/02	L	58-69	Target Center
05/28/03	L	80-83	Target Center
06/10/03	L	75-76	Staples Center
08/14/03	L	83-87	Target Center
08/21/03	L	65-88	Staples Center
06/11/04	L	55-69	Staples Center
06/27/04	L	67-83	Target Center
09/17/04	W	78-66	Staples Center
05/25/05	W	68-65	Target Center
06/18/05	L	56-69	Staples Center
08/07/05	W	76-72	Target Center
08/23/05	L	63-74	Staples Center
05/31/06	W	114-71	Target Center
07/16/06	L	78-90	Target Center
08/13/06	L	59-78	Staples Center
06/08/07	L	87-90	Staples Center
06/16/07	W	83-58	Target Center
07/27/07	W	85-76	Target Center
08/12/07	L	80-89	Staples Center
07/03/08	W	88-70	Staples Center
07/27/08	L	84-92 (OT)	Target Center
09/01/08	L	88-96	Staples Center
06/10/09	W	87-76	Target Center
07/28/09	L	70-76	Target Center
08/19/09	L	63-78	Staples Center
09/11/09	L	61-90	Staples Center
06/13/10	L	84-88	Staples Center
07/07/40			T 10 1

08/20/10	L	97-98	Staples Center
06/03/11	L	74-82	Staples Center
06/05/11	W	86-69	Target Center
07/26/11	W	85-72	Target Center
08/07/11	W	84-78	Staples Center
08/20/11	W	87-68	Target Center
05/24/12	W	92-84	Target Center
07/05/12	L	90-96	Staples Center
09/04/12	W	88-77	Target Center
09/20/12	L	72-92	Staples Center
06/21/13	L	59-87	Staples Center
06/28/13	W	88+64	Target Center
07/02/13	L	66-96	Staples Center
09/04/13	W	83-74	Target Center
09/12/13	L	84-85	Staples Center
06/08/14	W	85-72	Staples Center
06/17/14	W	94-77	Staples Center
07/08/14	W	83-72	Target Center
08/12/14	L	63-71	Target Center
06/16/15	W	67-58	Staples Center
07/29/15	W	82-76	Target Center
08/04/15	L	61-83	Staples Center
08/09/15	W	72-64	Target Center
06/21/16	W	72-69	Staples Center
06/24/16	L	76-94	Target Center
09/06/16	W	77-74	Staples Center
07/06/17	W	88-77	Xcel Energy Center
08/11/17	L	64-70	Xcel Energy Center
08/27/17	L	67-78	Staples Center
			•

ALL-TIM	E SERIES: 2	6-44	
1999	3-1	2009	1-3
2000	0-3	2010	0-4
2001	0-3	2011	4-1
2002	0-3	2012	1-2
2003	0-4	2013	2-3
2004	1-2	2014	3-1
2005	2-2	2015	3-1
2006	1-2	2016	2-1
2007	2-2	2017	1-2
2008	1-2		



ALL-TIME RECORD VS. WESTERN CONFERENCE

PHOENIX M	ERCUR'	γ		06/15/14	L	72-80	Target Center
DATE	W/L	SCORE	SITE	06/18/14	L	79-92	US Airways Center
07/03/99	W	56-47	Target Center	07/31/14	W	75-67	Target Center
07/29/99	L	46-79	America West Arena	08/09/14	L	80-82	US Airways Center
08/02/99	W	76-56	Target Center	06/14/15	L	66-81	Talking Stick Resort Arena
08/09/99	L	55-64	America West Arena	06/27/15	W	71-56	Target Center
06/17/00	W	69-62	America West Arena	08/07/15	L	66-73	Talking Stick Resort Arena
06/20/00	L	55-74	Target Center	08/23/15	L	67-79	Talking Stick Resort Arena
07/11/00	L	56-64	America West Arena	08/30/15	W	71-61	Target Center
06/02/01	L	80-89	Target Center	05/14/16	W	95-76	Target Center
07/14/01	L	67-80	Target Center	05/25/16	W	85-78	Talking Stick Resort Arena
08/01/01	W	68-63	America West Arena	06/07/16	W	89-81	Target Center
06/23/02	L	61-70	America West Arena				
07/29/02	L	45-57	America West Arena	ALL-TIME S	SERIES: 36-	33	
08/02/02	W	75-51	Target Center	1999	2-2	2009	2-2
06/27/03	W	67-59	Target Center	2000	1-2	2010	1-3
08/04/03	W	61-56	Target Center	2001	1-2	2011	3-2
08/06/03	L	49-56	America West Arena	2002	1-2	2012	4-0
08/20/03	W	69-66	America West Arena				
06/05/04	W	76-68	Target Center	2003	2-1	2013	5-0
06/22/04	L	46-69	America West Arena	2004	3-1		1-3
07/09/04	W	61-59	Target Center	2005	1-3	2015	2-3
07/18/04	W	63-30	America West Arena	2006	1-2	2016	3-0
06/22/05	W	75-59	Target Center	2007	1-3		
07/29/05 08/03/05	L L	65-69 64-70	America West Arena America West Arena	2008	1-2		
08/03/05	Ĺ	69-83	America West Arena				
06/21/05	W	94-82	Target Center	SAN ANT	TONIO STA	RS	
06/28/06	L	78-81	US Airways Center				3-2017 AS SAN ANTONIO STARS)
08/08/06	Ĺ	68-99	US Airways Center	(1333-200			
06/05/07	W	90-85	US Airways Center	DATE	W/L	SCORE	SITE
07/03/07	Ľ	79-95	Target Center	06/14/99	W	78-54	Target Center
07/22/07	Ĺ	93-106	US Airways Center	06/26/99	W	72-62	Delta Center
07/25/07	Ī.	79-103	Target Center	08/07/99	L	70-80	Delta Center
05/31/08	w	94-83	Target Center	08/11/99	W	83-73	Target Center
09/03/08	Ë	96-103	US Airways Center	06/01/00	L.	74-83	_Delta Center
09/12/08	Ē	87-96	Target Center	06/22/00	W	86-64	Target Center
06/17/09	Ē	80-104	US Airways Center	08/02/00	L	62-72	Target Center
06/27/09	W	109-80	Target Center	06/23/01	Ļ	80-87	Delta Center
07/22/09	W	99-86	US Airways Center	07/28/01	L	60-68 (OT)	Delta Center
08/01/09	L	74-87	Target Center	08/12/01	W	69-62	Target Center
06/01/10	W	92-82	Target Center	05/25/02	L L	75-79 (OT)	Target Center
06/10/10	L	88-99	US Airways Center	07/05/02 07/24/02	W	56-87 70-62	Delta Center Target Center
07/24/10	L	124-127 (20T)	Target Center	05/30/03	W	70-62 75-65	SBC Center
07/29/10	L	92-110	US Airways Center	05/30/03	W	85-78	Target Center
07/13/11	L	105-112	Target Center	07/25/03	W	81-54	Target Center
07/20/11	W	106-98	US Airways Center	08/16/03	W	73-64	SBC Center
08/02/11	W	90-73	Target Center	05/26/04	Ľ	44-56	SBC Center
08/09/11	L.	80-85	US Airways Center	06/03/04	W	55-47	Target Center
09/11/11	W	96-90	US Airways Center	06/24/04	Ë	57-70	SBC Center
05/20/12	W	105-83	Target Center	07/28/04	w	66-53	Target Center
06/15/12	W	78-60	US Airways Center	06/28/05	W	63-53	Target Center
06/27/12	W W	96-80	Target Center	07/26/05	Ë	71-78	SBC Center
09/21/12	W	89-66 99-79	US Airways Center	08/09/05	W	76-72	Target Center
06/06/13 06/19/13	W	99-79 80-69	Target Center US Airways Center	06/09/06	W	86-79	AT&T Center
00/18/13	VV	00-03	00 All ways Octile!	06/16/06	L	60-90	AT&T Center
DATE	W/L	SCORE	SITE	07/09/06	W	85-80	Target Center
07/07/13	W	91-59	Target Center	08/06/06	W	82-68	Target Center
07/21/13	W	82-77	US Airways Center	06/20/07	L	73-80	AT&T Center
07/24/13	w	81-69	Target Center	06/29/07	W	77-66	AT&T Center
•	-		3-1 00.1101	08/19/07	W	81-55	Target Center

E			
06/08/08 06/28/08 07/19/08 07/10/09 07/12/09 08/09/09 09/01/09 06/26/10 07/22/10 08/10/10 08/15/10 07/31/11 08/04/11 08/28/11 06/03/12 09/23/12 09/23/12 06/11/13 05/30/14 06/01/14 07/25/14 08/15/14 06/15/14 06/15/14 06/15/14 06/11/15 08/11/15 08/12/16 09/12/16 09/12/16 09/12/16 09/11/16	W L W L L L W W W W W W W W W W W W W W	90-78 65-73 87-74 78-68 61-77 83-76 89-87 82-84 (20 66-80 89-66 72-74 73-66 84-78 70-69 62-60 85-75 72-61 83-79 84-93 84-93 84-93 81-62 87-71 85-63 93-80 88-72 87-79 91-84 88-78 76-92 74-59 66-49 83-76 78-61 91-68 81-57 81-76	,
ALL-TIME 1999 2000 2001 2002 2003 2004 2005 2006 2007 2008	SERIES: 48 3-1 1-2 1-2 1-2 4-0 2-2 2-1 3-1 2-1 3-1	2009 2010 2011 2012 2013 2014 2015 2016	1-3 3-2 4-0 3-2 4-0 4-1 4-0 3-0



ALL-TIME RECORD VS. EASTERN CONFERENCE

SEATTLE ST	TORM		
DATE	W/L	SCORE	SITE
06/30/00	W	65-53	KeyArena
07/05/00	L	60-67	Target Center
07/21/00	Ē	61-67	KevArena
06/28/01	w	68-59	Target Center
07/18/01	W	68-58	Target Center
08/10/01	W	65-51	KevArena
06/04/02	Ë	68-78 (OT)	KeyArena
07/31/02	Ī.	63-75	KevArena
08/04/02	w	73-60	Target Center
06/14/03	W	77-72	KeyArena
07/20/03	W	69-58	Target Center
08/02/03	W	73-71	Target Center
08/08/03	Ľ	65-68	KevArena
05/20/04	Ĺ	85-88	KeyArena
07/30/04	Ĺ	55-70	Target Center
09/10/04	W	64-61	Target Center
06/15/05	W	86-81 (OT)	KevArena
06/26/05	W	73-70	Target Center
08/12/05	L VV	66-72	Target Center
08/18/05	Ĺ	60-72	KevArena
06/14/06	Ĺ	66-74	Target Center
07/01/06	Ĺ	75-92	KeyArena
08/01/06	Ĺ	75-92 75-77	
06/09/07	_		Target Center
06/22/07	L W	90-76 78-76	KeyArena
08/07/07	W		Target Center
		95-74	Target Center
08/14/07	Ļ	81-67	KeyArena
07/05/08	L	71-96	KeyArena
07/22/08	L	73-76	Target Center
09/06/08	Ļ	88-96	KeyArena
06/12/09	L	71-88	Target Center
06/19/09	L	62-90	KeyArena
07/19/09	L.	69-72	KeyArena
09/05/09	W	76-68	Target Center
05/19/10	L	76-79	KeyArena
07/17/10	L	71-73	Target Center
08/01/10	W	72-71	Target Center
DATE	W/L	SCORE	SITE
08/17/10	L	64-68	KeyArena
06/09/11	W	81-74	KeyArena
06/24/11	L	55-65	KeyArena
07/16/11	W	69-62	Target Center

07/29/11	W	92-67	Target Center
05/27/12	W	84-71	Target Center
06/06/12	W	79-55	Target Center
06/17/12	Ë	62-65	KeyArena
08/21/12	W	86-73	Target Center
08/04/13	W	90-72	Target Center
08/31/13	W	97-74	Target Center
09/07/13	W	75-60	KevArena
09/10/13	W	73-30	KeyArena
06/06/14	L	62-65	KeyArena
06/27/14	L	71-81	KeyArena
06/29/14	W	74-69	Target Center
07/13/14	W	77-60	Target Center
06/11/15	W	94-70	Target Center
06/25/15	W	76-73	Key Arena
07/03/15	W	82-57	Target Center
09/08/15	W	73-67	Target Center
09/11/15	L	64-78	KeyArena
05/22/16	W	78-71	KeyArena
06/19/16	W	96-84	KeyArena
07/22/16	W	79-72	Target Center
08/28/16	W	92-80	Target Center

ALL-TIME SERIES: 35-28 2000 1-2 2010 1-3 2001 3-0 2011 3-1 2002 1-2 2012 3-1 2003 3-1 2013 4-0 2004 2014 2-2 1-2 2005 2-2 2015 4-1 2006 0-3 2016 4-0 2007 2008 0-3 2009 1-3





FORMER PLAYER STATISTICS

ABROSII	MOVA, SVI	ETLAN	A															
ACQUIR	E: Connect ED: 2001 V ED: Contra	VNBA	Draft	(1st ro	und/7t	h ove	rall)							SITIO RTHD/			1980	
YEAR	YEAR G-GS MIN FG FGA PCT FT FTA PCT OR DR TOT AST PF STL TO BLK PTS AVG 2001 26-23 846 114 293 .389 96 132 .727 43 131 174 53 70 42 85 9 343 13.2																	
2001	26-23	846	114	293	.389	96	132	.727	43	131	174	53	70	42	85	9	343	13.2
2002	27-27	805	119	316	.377	56	116	.483	45	101	146	60	73	42	92	10	314	11.6
2003	30-25	792	112	285	.393	69	98	.704	44	97	141	82	79	44	90	11	318	10.6
2004	22-11	462	49	139	.353	28	46	.609	17	57	74	45	42	30	43	2	146	6.6
2005	31-31	777	109	276	.395	53	73	.726	29	78	107	60	86	48	80	6	304	9.8
2006	34-2	720	99	241	.411	41	62	.661	44	62	106	54	66	34	61	- 1	263	7.7
2007	34-29	843	132	298	.443	36	43	.837	53	97	150	85	86	44	68	4	345	10.1
TOTALS:	204-148	5244	734	1848	.397	379	570	.665	275	623	898	439	502	284	519	43	2033	10.0

THREE-POINTFG: 2001: 19-76 (.250); 2002: 20-60 (.333); 2003: 25-82 (.305); 2004: 20-53 (.377); 2005: 33-82 (.402); 2006: 24-65 (.369); 2007: 45-101 (.446); TOTALS: 186-519 (.358).

ADAIR, JESSICA

COLLEGE ACQUIRE DEPARTE	D: Signe	d as fre	eë age	ent on a		18, 2	010					MBER:						; 19, 1986	j
YEAR	G-GS	MIN	FG	FGA	PCT	FT	FTA	PCT	OR	DR	TOT	AST	PF	STL	TO	BLK	PTS	AVG	
2010	1-0	14	1	- 1	1.000	3	4	.750	4	4	8	0	4	0	0	0	5	5.0	
2011	31-1	321	50	103	.485	32	49	.653	43	47	90	10	51	8	27	18	132	4.3	
2012	19-0	168	13	37	.351	20	35	.571	11	29	40	6	28	3	14	4	46	2.4	
TOTALS:	51-1	503	64	141	.454	55	88	.625	58	80	138	16	83	11	41	22	183	3.6	

THREE-POINT FG: 2010: 0-0 (.000); 2011: 0-0 (.000); 2012: 0-0 (.000); TOTALS: 0-0 (.000).

ADAMS, JORDAN

COLLEGE ACQUIRE DEPARTI	D: 2003	WNBA I	Draft		8th ov	verall)		 MBER: IGHT: 6	 	SITIOI HDAT	 	1981
YEAR 2003 THREE-POI	G-GS 10-0 INT FG: 5-1	96	13			FTA PCT 2 1.000						

ANOSIKE, NICKY

COLLEGI ACQUIRE DEPARTI	ED: 2008	WNBA	Draft												SITION THDAT			y 27, 1986
YEAR	G-GS	MIN	FG	FGA	PCT	FT	FTA	PCT	OR	DR	TOT	AST	PF	STL	TO	BLK	PTS	AVG
2008	34-34	920	99	226	.438	116	166	.699	78	153	231	45	125	75	42	43	314	9.2
2009	30-29	896	130	265	.491	135	194	.696	73	149	222	81	88	81	61	28	396	13.2
2010	31-30	928	83	223	.372	119	154	.773	82	130	212	60	93	62	66	32	285	9.2
TOTALS	95-93	2744	312	714	.437	370	514	.720	233	432	665	186	306	218	169	103	995	10.5
THREE-PO	INT FG: 200	na- n-1 (000)- 2	2009-1-	4 (250)	2010-	0-0 (0	nn)- Tot	AI S- 1	-5 (200	1)							

AYCOCK, ANGELA

COLLEGE ACQUIRE DEPARTE	D: Signe	d as fre				2000				MBER:						y, 28, 1	973		
YEAR	G-GS	MIN	FG	FGA	PCT	FT	FTA	PCT	OR	DR	TOT	AST	PF	STL	TO E	3LK	PTS	AVG	
2000	3-0	6	0	0	.000	0	0	.000	0	3	3	4	1	0	0	0	0	0.0	
THREE-POI	NT FG: 0-0	(.000)																	

BARNES, ADIA

COLLEGE: ACQUIRED DEPARTED): 99' Ex	pansior			ound/17	th ove	erall)		2 POSIT 1 BIRTH		3, 1977
YEAR 1999 THREE-POIN	G-GS 19-0 IT FG: 1-3	91							PF STL 16 5		

BATTEAST, JACQUELINE

COLLEGE: ACQUIRED DEPARTED	2005	WNBA I	Draft			IBER: 2 iHT: 6-		TION: I		5, 1983			
YEAR 2005	G-GS 8-0	46		PCT .000									

BROWN, KIESHA

COLLEGE ACQUIRE DEPARTE	D: Signe	d as fre	e age lay 25	ent on I i, 2007	May 2,	2007			IBER: 8 SHT: 5-	TION: Guar IDATE: Jar	13, 1979
YEAR 2007 THREE-PO	G-GS 3-0 INT FG: 1-3	29	FG 2							TO BLK 2 1	

BRUMFIELD, MARLA

ACQUIRI	E: Rice '0 ED: 2000 ' ED: Trade	WNBA					verall)					IBER: 2 iHT: 5-						978
YEAR	G-GS	MIN	FG	FGA	PCT	FT	FTA	PCT	OR	DR	TOT	AST	PF	STL	TO B	BLK	PTS	AVG
2000 THREE-PC	32-17 DINT FG: 1-9		47	101	.465	29	42	.690	22	38	60	42	70	22	40	2	124	3.9

BUESCHER, ERIN

ACQUIR	iE: The Ma ED: 2001 ED: Trade	wnba i	Draft	(2nd ro				 	 POSIT BIRTH	 	ard e 5, 19	979
YEAR 2001 THREE-PO	G-GS 32-19 DINT FG: 8-2											

BURSE, JANELL

ACQUIRE	E: Tulane E D: 2001 \ E D: Trade	WNBA					erall)						33 P -5 E				er / 19, 19	979
YEAR	G-GS	MIN	FG	FGA	PCT	FT	FTA	PCT	OR	DR	TOT	AST	PF	STL	TO	BLK	PTS	AVG
2001	20-0	169	16	48	.333	15	20	.750	23	19	42	5	20	2	20	15	47	2.4
2002	31-2	344	31	83	.373	21	36	.583	29	31	60	7	60	7	18	13	83	2.7
2003	29-14	438	76	155	.490	54	70	.771	40	68	108	19	81	13	42	28	206	7.1
TOTALS THREE-PO	80-16 INT FG: 200											31	161	22	80	56	336	4.2

BUTTS,	TASHA																	
	D: 2004	WNBA	Draft			Oth ov	/erall)					IBER: 1		OSIT			l ch 10.	1082
DEPARTI	ED: Waive	ed on N	lay 19	9, 2005	j						IILIC		10 6		DAIL	· IVIUI	011 10,	1302
DEPARTI YEAR	ED: Waive G-GS		. ,	,		FT	FTA	PCT	OR	DR							,	
		MIN	. ,	,	PCT			PCT .720			тот	AST	PF	STL	то		,	

AUGUSTUS BROWN CHRISTMAS-KELLY COATES COLLIER DANTAS FOWLES MOORE ROBINSON SHEPARD SIMS TALBOT TING



CD	UZ,	

COLLEGE: N/A NUMBER: 51 **POSITION:** Guard ACQUIRED: Via trade from New York on April 16, 2015 **HEIGHT:** 5-9 BIRTHDATE: October 27, 1986 **DEPARTED:** N/A

G-GS MIN FG FGA PCT FT FTA PCT OR DR TOT AST PF STL TO BLK PTS AVG YEAR 22-17 640 73 154 .474 22 28 .786 10 70 67 42 22 48 4 177 8.0 2015 80 THREE-POINT EG: 9-36 (250)

DALEY, GRACE

COLLEGE: Tulane '00 NUMBER: 4 **POSITION:** Guard ACQUIRED: 2000 WNBA Draft (1st round/5th overall) BIRTHDATE: June 26, 1978 **HEIGHT:** 5-6 **DEPARTED:** Traded to New York on September 18, 2000 G-GS MIN FG FGA PCT FT FTA PCT OR DR TOT AST PF STL TO BLK PTS AVG

30-4 577 57 147 .388 42 65 .646 32 40 72 57 49 12 50 2000 0 173 58 THREE-POINT FG: 17-56 (.304)

DANTAS, DAMIRIS

COLLEGE: N/A NUMBER: 34 POSITION: Forward ACQUIRED: 2012 WNBA Draft (1st round/12th overall) HEIGHT: 6-3 BIRTHDATE: November 17, 1992 **DEPARTED:** Traded to Atlanta on July 27, 2015 G-GS MIN FG FGA PCT FT FTA PCT OR DR TOT AST PF STL TO BLK PTS AVG 655 71 139 .511 38 50 .760 46 106 152 36 62 15 24 11 181 6.0 2014 30-23 15 19 .789 10 43 16-4 267 36 62 .581 53 19 36 4 18 5 89 5.6 2015 TOTALS 46-27 922 107 201 .532 53 69 .768 56 149 205 55 98 19 42 16 270

DARLING, HELEN

THREE-POINT FG: 2014: 1-1 (1.000): 2015: 2-3 (.667): TOTALS: 3-4 (.750).

COLLEGE: Penn State '00 NUMBER: 12 POSITION: Guard **ACQUIRED:** Via Dispersal Draft from Cleveland (7th overall) on January 6, 2004 HEIGHT: 5-6 BIRTHDATE: August 29, 1978 **DEPARTED:** Traded to Charlotte on February 11, 2005

G-GS MIN FG FGA PCT FT FTA PCT OR DR TOT AST PF STL TO BLK PTS AVG 33-22 707 43 130 .331 42 63 .667 11 56 67 115 83 30 74 4 140 4.2 THREE-POINT FG: 12-55 (.218)

DEFORGE, ANNA

COLLEGE: Nebraska '98 NUMBER: 30 POSITION: Guard ACQUIRED: Signed as free agent on February 19, 2008 BIRTHDATE: April 14, 1976 **HEIGHT:** 5-10 **DEPARTED:** Waived on June 5, 2009 G-GS MIN FG FGA PCT FT FTA PCT OR DR TOT AST PF STL TO BLK PTS AVG 34-34 847 106 271 .391 29 38 .763 24 79 103 59 52 27 31 5 288 8.5 THREE-POINT FG: 47-129 (.364)

DICKERSON, KEITHA

COLLEGE: Texas Tech '00 NUMBER: 40 **POSITION:** Forward ACQUIRED: 2000 WNBA Draft (2nd round/24th overall) **HEIGHT:** 5-11 BIRTHDATE: April 20, 1978 **DEPARTED:** Waived on May 24, 2001 G-GS MIN FG FGA PCT FT FTA PCT OR DR TOT AST PF STL TO BLK PTS AVG

2000 32-29 791 54 142 .380 34 45 .756 31 110 141 59 107 37 70 2 142 4.4 THREE-POINT FG: 0-2 (.000)

DUFFY, MEGAN

COLLEGE: Notre Dame '06 NUMBER: 5 **POSITION:** Guard ACQUIRED: 2006 WNBA Draft (3rd round/31st overall) **HEIGHT:** 5-7 BIRTHDATE: July 13, 1984 **DEPARTED:** Contract expired on August 19, 2007 MIN FG FGA PCT FT FTA PCT OR DR TOT AST PF STL TO BLK PTS AVG YEAR G-GS 2006 31-0 389 33 92 .359 27 39 .692 10 19 29 36 37 9 24 0 105 34 9 .111 4 4 1.000 2 3 7 2007 5-0 48 - 1 5 7 1 4 0 7 TOTALS 36-0 437 34 101 .337 31 43 .721 12 22 34 43 44 10 28 0 112 3.1 THREE-POINT FG: 2006: 12-37 (.324); 2007: 1-8 (.125); TOTALS: 13-45 (.289).

EDWARDS, TERESA

COLLEGE: Georgia '86 NUMBER: 4 POSITION: Guard ACQUIRED: 2003 WNBA Draft (2nd round/14th overall) BIRTHDATE: July 19, 1964 **HEIGHT:** 5-11 DEPARTED: N/A G-GS MIN FG FGA PCT FT FTA PCT OR DR TOT AST YEAR PE STL TO BLK PTS AVG .775 24 2003 34-34 854 63 168 .375 31 40 81 105 148 60 41 92 11 181 5.3 34-34 697 74 200 .370 30 .700 29 61 90 79 37 47 93 5.7 2004 21 8 194 TOTALS 68-68 1551 137 368 .372 52 70 .743 53 142 195 227 97 88 185 19 375 THREE-POINT FG: 2003: 24-80 (.300); 2004: 25-85 (.294); TOTALS: 49-165 (.297).

EDWARDS, TONYA

COLLEGE: Tennessee '90 NUMBER: 13 POSITION: Guard ACQUIRED: 1999 WNBA Draft (1st round/7th overall) **HEIGHT:** 5-10 BIRTHDATE: March 13, 1968 **DEPARTED:** Traded to Phoenix on October 27, 1999

G-GS MIN FG FGA PCT FT FTA PCT OR DR TOT AST PF STL TOBLK PTS AVG 32-32 1031 165 462 .357 79 98 .806 15 97 112 84 104 27 1999 68 13 475 14.8 THREE-POINT FG: 66-192 (.344)

FALLON, TRISHA

COLLEGE: N/A

POSITION: Forward NUMBER: 9 ACQUIRED: 1999 WNBA Draft (2nd round/19th overall) **HEIGHT:** 6-3 BIRTHDATE: July 23, 1972 **DEPARTED:** Traded to Phoenix on October 27, 1999

G-GS MIN FG FGA PCT FT FTA PCT OR DR TOT AST PF STL TO BLK PTS AVG 1999 26-0 281 24 80 .300 23 31 .742 9 13 22 22 30 11 16 6 77 3.0 THREE-POINT FG: 6-17 (353)

FOLKL, KRISTIN

COLLEGE: Stanford '98 NUMBER: 24 POSITION: Forward ACQUIRED: Allocated by the WNBA on September 15, 1998 BIRTHDATE: December 19, 1975 **HEIGHT:** 6-2 **DEPARTED:** Traded to Portland on February 20, 2001 **YFAR** G-GS FG FGA PCT FT FTA PCT OR DR TOT AST PF STL TO BLK PTS AVG 1999 32-1 518 67 140 .479 21 39 .538 41 75 116 23 68 14 23 12 157 4.9 2000 32-20 845 86 191 .450 66 94 .702 38 116 154 67 80 23 50 22 242 7.6 TOTALS 64-21 1363 153 331 .462 87 133 .654 79 191 270 90 148 37 73 34 399 6.2

GORTMAN, SHAUNZINSKI **COLLEGE:** South Carolina '00

THREE-POINT FG: 1999: 2-14 (.143); 2000: 4-19 (.211); TOTALS: 6-33 (.182).

NUMBER: 32 POSITION: Guard **ACQUIRED:** Via trade from Charlotte on April 19, 2002 HEIGHT: 6-1 BIRTHDATE: December 7, 1979 **DEPARTED:** Waived on May 18, 2004 YEAR G-GS FG FGA PCT FT FTA PCT OR DR TOT AST PF STL TO BLK PTS AVG 2002 29-2 369 35 97 .361 9 .778 16 45 61 21 42 13 25 6 91 3.1 2003 25-0 200 21 49 .429 3 4 .750 9 23 32 14 25 11 20 50 2.0 TOTALS 54-2 569 56 146 .384 10 13 .769 25 93 35 67 24 68 45 7 141 2.6 THREE-POINT FG: 2002: 14-43 (.326); 2003: 5-20 (.250); TOTALS: 19-63 (.302).

GRAY, RESHANDA

COLLEGE: California '15 NUMBER: 21 POSITION: Forward ACQUIRED: 2015 WNBA Draft (2nd round/16th overall) **HEIGHT:** 6-2 BIRTHDATE: June 1, 1993 **DEPARTED:** Traded to Atlanta on July 27, 2015 G-GS MIN FG FGA PCT FT FTA PCT OR DR TOT AST PF STL TO BLK PTS AVG 2015 10-0 37 3 7 429 0 3 .000 2 8 10 1 5 2 4 2 6 0.6 THREE-POINT FG: 0-0 (.000)

GREENE KALANA

COLLEGE: Connecticut '10 NUMBER: 3 **POSITION:** Guard ACQUIRED: Signed as free agent on September 2, 2015 BIRTHDATE: July 13, 1987 **HEIGHT:** 5-10 **DEPARTED:** Contract expired YEAR G-GS MIN FG FGA PCT FT FTA PCT OR DR TOT AST PF STL TO BLK PTS AVG 2015 2-0 24 0 4 .000 4 6 .667 1 2 3 3 1 1 0 0 4 2.0

THREE-POINT FG: 0-1 (.000)



HARDING, LINDSEY

ACQUIRE	E: Duke 'C D: Via tra ED: Trade	ide froi	m Pho ashing	enix on ton on	n April Janua	4, 200 ry 31,)7 2009			BER: 10 HT: 5-8		POSI [*] BIRTH			d e 12, 1	1984		
YEAR	G-GS	MIN	FG	FGA	PCT	FT	FTA	PCT	OR	DR	TOT	AST	PF	STL	TO I	BLK	PTS	AVG
2007	20-20	602	86	243	.359	53	78	.679	15	72	87	78	44	20	47	6	233	11.7
2008	24-11	591	51	139	.367	50	72	.687	9	47	56	76	56	27	55	4	154	6.4
TOTALS	44-31	1193	137	382	.359	103	150	.687	24	119	143	154	100	47	102	10	387	8.8
THREE-PO	INT FG: 200	07:8-35	(.229);	2008: 2	-25 (.08	30); TOT	ALS: 10)-60 (.16	57)									

HARRIS, AMBER

COLLEGE ACQUIRE DEPARTE	D: 2011 \	WNBA I				overal	II)			BER: 6 IT: 6-5		12), 11	('13)					16, 1988
YEAR	G-GS	MIN	FG	FGA	PCT	FT	FTA	PCT	OR	DR	TOT	AST	PF	STL	TO	BLK	PTS	AVG
2011	27-0	278	33	83	.398	23	31	.742	24	36	60	11	33	3	13	11	89	3.3
2012	27-0	240	36	89	.404	15	22	.682	10	40	50	15	27	9	15	13	94	3.5
2013	30-1	263	27		.375								26		15			2.4
TOTALS	84-1											46	86	16	43	30	254	3.0
DEPARTE YEAR 2011 2012 2013	G-GS 27-0 27-0 30-1 84-1	MIN 278 240 263 781	FG 33 36 27 96	, 2015 FGA 83 89 72 244	PCT .398 .404 .375 .393	FT 23 15 15 53	FTA 31 22 21 74	PCT .742 .682 .714	OR 24 10 11 45	DR 36 40 33 109	TOT 60 50 44 154	11 15 20	33 27 26	STL 3 9 4	TO 13 15 15	11 13 6	PTS 89 94	AVG 3.3 3.5 2.4

HARROWER, KRISTI

ACQUIR	i E: Australi IED: Via tra IED: Rights	ade fro					', 1999			BER: 8 HT: 5-4		POSI BIRTI				1975		
YEAR	G-GS	MIN	FG	FGA	PCT	FT	FTA	PCT	OR	DR	TOT	AST	PF	STL	TO I	BLK	PTS	AVG
2001	4-1	72	7	15	.467	4	4	1.000	1	3	4	11	4	3	3	0	21	5.3
2002	27-6	481	37	95	.389	4	10	.400	9	37	46	54	24	12	28	0	96	3.6
2003	31-0	499	16	43	.368	8	13	.615	9	30	39	72	15	18	39	3	88	2.8
2005	34-34	832	53	151	.351	28	36	.778	11	71	82	96	37	38	54	1	156	4.6
TOTAS	158-44	2905	184	499	.369	124	164	.756	41	214	255	381	150	111	200	11	574	3.6
THREE-P	OINT FG: 200	01:3-6 (.	.500); 2	002:18	-54 (.33	3); 200	3: 16-4	13 (.372); 2005	5: 22-68	3 (.324)							

HAYDEN, VANESSA

ACQUIR	i E: Florida ED: 2004 'ED: Trade	WNBA								BER: 5 HT: 6-4					, 1982	2		
YEAR	G-GS	MIN	FG	FGA	PCT	FT	FTA	PCT	OR	DR	TOT	AST	PF	STL	TO I	BLK	PTS	AVG
2004	29-1	350	66	159	.415	21	38	.553	23	61	84	7	65	7	34	29	153	5.3
2005	31-25	595	103	238	.433	40	72	.556	48	115	163	23	110	15	63	68	246	7.9
2006	33-3	424	68	169	.402	41	66	.621	41	74	115	19	118	6	44	44	177	5.4
2008	30-0	304	65	146		27		.614			105	12					157	5.2
	123-39													42	167	L55	733	6.0
THREE-PC	DINT FG: 200	04: 0-0 (.000); 2	2005: 0-	0 (.000);	2006:	0-0 (.00	00); 200	8:0-0	(.000);	TOTALS	5: 0-0 (.	000)					

HODGES, RONEEKA

ACQUIRI	E: Florida ED: Disper ED: Trade	sal Dra	ft fron			er 8, 2	2008	MBER: 5	POSIT BIRTH		1982
YEAR 2009 THREE-PO	G-GS 33-27 INT FG: 68-	902	115	 PCT .417	 	 		 	 	 	

HOLLINGSWORTH, QUANITRA

COLLEGE ACQUIREI DEPARTE	D: 2009	WNBA I	Draft w Yor	(1st ro k on N	und/9tł lay 27,	n over 2011	all)					MBER: SHT: 6			ION: (DATE:			15, 1988
YEAR	G-GS	MIN	FG	FGA	PCT	FT	FTA	PCT	OR	DR	TOT	AST	PF	STL	TO E	BLK	PTS	AVG
2009	34-1	434	50	120	.417	64	91	.703	47	63	110	5	65	12	34	8	164	4.8
2010	25-0	182	14	37	.378	15	25	.600	13	31	44	4	38	5	21	1	43	1.7
TOTALS	59-1	616	64	157	.408	79	116	.681	60	94	154	9	103	17	55	9	207	3.5
THREE-POII	NT FG: 200	9:0-0 (.	000); 2	010:0-	0 (.000);	TOTAL	S: 0-0 (.000)										

HORNBUCKLE, ALEXIS

COLLEGE ACQUIRE DEPARTE	D: Via tra	de fron	n Tuls									BER: 14 HT: 5-10		OSIT RTHD				1985
YEAR	G-GS	MIN	FG	FGA	PCT	FT	FTA	PCT	OR	DR	TOT	AST	PF	STL	TO E	BLK	PTS	AVG
2010	13-0	194	13	46	.283	9	12	.750	8	12	20	17	31	18	12	3	39	3.0
2011	29-0	208	12	32	.375	2	4	.500	6	27	33	16	30	10	21	3	31	1.1
TOTALS	42-0	402	25		.321					39	53	33	61	28	33	6	70	1.7
THREE-POI	NT FG: 201	10:4-24	(.167):	2011:5	-17 (.29	4): TOT	ALS: 9-	41 (.220))									

HOUSTON, CHARDE

	E: Connec ED: 2008 ED: Trade	WNBA	Draft									BER: 2- HT: 6-(rd 10, 19	86
YEAR	G-GS	MIN	FG	FGA	PCT	FT	FTA	PCT	OR	DR	TOT	AST	PF	STL	TO I	BLK	PTS	AVG
2008	33-0	581	116	236	.492	60	81	.741	27	95	122	28	70	30	55	13	292	8.8
2009	34-33	792	175	376	.465	72	99	.727	44	142	186	59	107	43	64	21	445	13.1
2010	34-8	758	153	368	.416	50	71	.704	32	106	138	46	70	43	68	20	402	11.8
2011	27-0	210	31	85	.365	9	12	.750	10	37	47	14	34	9	21	2	77	2.9
TOTALS	128-41	2340	475	1065	.446	191	263	.726	113	380	493	147	281	125	208	56	1216	9.5
THREE-PO	INT FG: 200	0-0:80	.000); 2	2009: 23	-69 (.33	33); 201	0:46-1	126 (.36	5); 201	1:6-23	3 (.261)	; TOTAL	S: 75-	218 (.3	(44)			

HUMPHREY, TASHA

COLLEGE ACQUIRE DEPARTE	D: Signe	d as fre	e age	ent on a	July 17 drawn	, 2009 on Fe	9 bruay	16, 20	10		BER: 34 HT: 6-3			29, 1985	
YEAR 2009 THREE-POI		340	55		PCT .399										

JACOBS, AMBER

ACQUIR	E: Boston E D: 2004 E D: Signe	WNBA	Draft					rch 17	, 2008						ON: Gu DATE: J			982
YEAR	G-GS	MIN	FG	FGA	PCT	FT	FTA	PCT	OR	DR	TOT	AST	PF	STL	TO E	BLK	PTS	AVG
2004	32-0	391	31	100	.310	20	22	.909	3	33	36	47	36	13	45	0	101	3.2
2005	33-0	478	40	104	.385	21	29	.724	4	15	19	68	34	19	46	4	121	3.7
2006	34-34	860	96	214	.449	47	57	.825	17	73	90	115	71	26	90	2	279	8.2
2007	29-0	328	34	102	.333	8	13	.615	4	16	20	40	31	9	41	0	93	3.2
TOTALS	128-34	2057	201	520	.387	96	121	.793	28	137	165	270	172	67	222	6	594	4.6
THREE-PO	INT FG: 200	14:19-6	0 (.317): 2005:	20-53	(.377):	2006:4	0-102 (392): 2	007:1	7-65 (.:	262):T0	TALS:	96-28	0 (.343)		

JARRY, RACHEL

COLLEGI ACQUIRE DEPARTI	ED: Via tra	ade witl	n Atla	nta on	April 11	1, 201	11					BER: 12 HT: 6-1						6, 1991
YEAR 2013	G-GS 27-0			FGA 36	PCT			PCT .778										
THREE-PO				30	.444	,	9	.770	'	12	19	- 11	21	J	13	4	43	1.7

JONES, ASJHA

ACQUIRI	E: Connec ED: Via tra ED: Contra	de wit	h Con	nectic	ut on M	ay 14	, 2015	5				BER: 15 HT: 6-2						980
YEAR	G-GS	MIN	FG	FGA	PCT	FT	FTA	PCT	OR	DR	TOT	AST	PF	STL	TO I	BLK	PTS	AVG
2015	31-12	541	76	185	.411	18	30	.600	25	61	86	51	69	16	36	15	170	5.5
THREE-PO	INT FG: 0-4	(.000)																



10				

COLLEGE ACQUIRE DEPARTE	D: Via tra	de witl), 200	15					BER: 13 IT: 5-9					1 25, 1	982
YEAR	G-GS	MIN	FG	FGA	PCT	FT	FTA	PCT	OR	DR	TOT	AST	PF	STL	TO E	3LK	PTS	AVG
2005	10-9	281	29	83	.349	12	19	.632	10	23	33	30	26	13	17	3	81	8.1
2006	6-0	38	5	9	.556	4	4	1.000	2	3	5	3	3	1	2	0	17	2.8
TOTALS	16-9	319	34	92	.370	16	23	.696	12	26	38	33	29	14	19	3	98	6.1

THREE-PO	16-9 INT FG: 200); 2006:				. 696 19-63 (.3		26	38	33	29	14	19	3	98	6.1
KELLEY,	SHAE																	
COLLEGE ACQUIRE DEPARTE	D: Signe	d as fre	e age	ent on <i>i</i>	August	11, 2	015				NUME HEIGH	BER: 1 HT: 6-1			N: For NE: S			29, 1991
YEAR 2015	G-GS 8-0	MIN 19	FG	FGA 3	PCT .000			PCT .500	OR 0	DR 3		AST 1	PF	STL 1	TO I	BLK ()	PTS 1	AVG 0.1

KING BORCHARDT, SUSAN

A	OLLEGE: CQUIREI EPARTEI	Signed	d as fre			April 25	, 200	15								N: Guard NE: July 2	.7, 198	81
v	FΛD	G-GS	MIN	FG	FGΛ	PCT	FT	FΤΛ	PCT	ΩR	DΒ	TOT	ΔST	DE	STI	TO BLK	PTS	Δ

YEAR G-GS MIN FG FGA PCT FT FTA PCT OR DR TOT AST PF STL TOBLK PTS AVG 2005 3-0 17 0 1 .000 3 4 .750 0 1 1 1 2 0 0 1 3 1.0 THREE-POINT FG:0-0 (.000)

LAFLEUR, ANNIE

COLLEGI ACQUIRE DEPARTI	D: Alloca										BER: 35 HT: 5-7						, 1969
YEAR 1999		MIN 333	 	PCT .348													
THREE-PO			00	.340	2	0	.250	14	24	30	30	19	0	20	U	59	2.4

LASSITER, AMANDA

ACQUIRE	E: Missour D: Via tra ED: Signe	de fror						1, 2006	ô		NUMB HEIGH						d 9, 1979	9
YEAR	G-GS	MIN	FG	FGA	PCT	FT	FTA	PCT	OR	DR	TOT	AST	PF	STL	TO I	BLK	PTS	AVG
2004	33-12	563	47	135	.348	6	9	.667	15	65	80	37	74	21	40	22	127	3.8
2005	31-3	388	38	115	.330	7	11	.636	10	36	46	23	55	14	29	4	107	3.5
TOTALS	64-15	951	85	250	.340	13	20	.650	25	101	126	60	129	35	69	26	234	3.7
THREE-PO	INT FG: 200	14-27-89	1 (303)	- 2005-	24-72 [333)·T	OTAL S	51-161	(317)								

LENNOX, BETTY

ACQUIRE	E: Louisia ED: 2000 ED: Trade	WNBA	Draft				all)				NUME HEIGH						nber 4	1, 1976
YEAR	G-GS	MIN	FG	FGA	PCT	FT	FTA	PCT	OR	DR	TOT	AST	PF	STL	TO I	BLK	PTS	AVG
2000	32-31	984	201	471	.427	84	105	.800	53	125	178	82	112	53	97	9	541	16.9
2001	11-7	241	41	110	.373	19	20	.950	13	41	54	16	29	10	25	4	121	11.0
2002	5-1		10		.208	6	10	.600			16	16		_		0	٠.	6.2
TOTALS														68	142	13	693	14.4
THREE-DO	INT EG. 200	10.55-1	30 (30	6) 2001	. 20-52	(385)	2002.	5-23 (2	17), TO	TALC. S	20-214	(374)						

LEWIS, TYNESHA

COLLEGE ACQUIRE DEPARTE	D: Signe	d as fre	e age	nt July		005						BER: 5 HT: 5-1					8, 197	9
YEAR	G-GS	MIN	FG	FGA	PCT	FT	FTA	PCT	OR	DR	TOT	AST	PF	STL	TO B	BLK	PTS	AVG
2005	11-0	90	10	27	.370	7	9	.778	0	5	5	7	7	3	11	1	28	2.5
2006	19-0	202	19	55	.345	7	10	.700	10	17	27	18	16	12	16	5	46	2.4
TOTALS					.354					22	32	25	23	15	27	6	74	2.5
THREE-POI	NT FG: 200)5: 1-3 (.:	333); 2	006:1-	11 (.091)); TOTA	LS: 2-1	4 (.143)										

LISTON, TRICIA

COLLEGE ACQUIRE DEPARTE	D: 2014	WNBA				th ove	erall)					BER: 20 HT: 6-0						, 1992
YEAR	G-GS	MIN	FG	FGA	PCT	FT	FTA	PCT	OR	DR	TOT	AST	PF	STL	TO E	BLK	PTS	AVG
2014	25-0	181	18	45	.400	4	6	.667	3	25	28	8	13	1	3	3	54	2.2
2015	31-2	372	34	81	.420	10	10	1.000	5	27	32	24	24	8	8	1	105	3.4
TOTALS								.875		52	60	32	37	9	11	4	159	2.8
THREE-POII	NT FG: 201	L4: 14-30	0 (.467); 2015:	27-63 (.	429); T	OTALS	: 41-93 (.441).									

LLOYD CURRY, ANDREA

COLLEGE ACQUIRE DEPARTE	D: 1999	WNBA				st ove	erall)					BER: 5 HT: 6-2						2, 1965
YEAR	G-GS	MIN	FG	FGA	PCT	FT	FTA	PCT	OR	DR	TOT	AST	PF	STL	TO	BLK	PTS	AVG
1999	32-31	899	75	200	.375	34	45	.756	38	100	138	91	92	30	62	12	214	6.7
2000	14-2	333	26	68	.382	12	17	.706	14	29	43	22	32	12	24	2	75	5.4
TOTALS	46-33	1232	101	268	.377	46	62	.742	52	129	181	113	124	42	86	14	289	6.3
THREE-POI	NT FG: 19	99:30-9	0 (.333); 2000:	11-32 (344); T	OTALS	41-122	(.336)								

MAIGA-BA, HAMCHETOU

COLLEGI ACQUIRE DEPARTI	D: Signe	d as fre	e age	ent on I , 2011	Februar	y 17,	2010					BER: 99 IT: 6-2						78
YEAR	G-GS	MIN	FG	FGA	PCT	FT	FTA	PCT	OR	DR	TOT	AST	PF	STL	TO E	BLK	PTS	AVG
2010	34-9	275	43	112	.384	22	33	.667	35	43	78	31	54	13	.36	5	108	3.2
THREE-PO	INT FG: 0-1	(.000)																

MANN, KRISTEN

OR DR TOT AST	T PF STL TO B	LK PTS AVG
11 24 35 11	1 16 8 7	1 71 3.0
23 90 113 94	4 71 19 50	7 245 7.4
39 83 122 43	3 81 31 27	7 258 7.6
0 0 0 0	0 0 0	0 3 0.6
		15 577 6.0
	11 24 35 1 23 90 113 94 39 83 122 4 0 0 0 0 0 73 197 270 148	11 24 35 11 16 8 7 23 90 113 94 71 19 50 39 83 122 43 81 31 27 0 0 0 0 0 0 0

	_	BRIELA																
OLLEGE: CQUIRED DEPARTED	2010 \					th ov	erall)					BER: 44 HT: 6-1						, 1987
/EAR	G-GS	MIN	FG	FGA	PCT	FT	FTA	PCT	OR	DR	TOT	AST	PF	STL	TO B	LK	PTS	AVG
2010	4-0	12	- 1	5	.200	0	0	.000	3	1	4	1	2	1	1	1	2	0.5



rtin		

ACQUIRI	E: UCLA '(ED: 2000 ED: Trade	WNBA									NUME HEIGH						d 17, 197	8
YEAR	G-GS	MIN	FG	FGA	PCT	FT	FTA	PCT	OR	DR	TOT	AST	PF	STL	TO I	BLK	PTS	AVG
2000	30-13	456	54	118	.458	19	32	.594	25	42	67	21	81	17	29	13	132	4.4
2001	31-12	494	35	103	.340	19	31	.613	27	59	86	19	87	17	37	15	95	3.1
TOTALS	61-25	950	89	221	.403	38	63	.603	52	101	153	40	168	34	66	28	227	3.7
THREE-PO	INT FG: 200	00:5-19	(.263);	2001:6	-18 (.33	3); TOT	ALS: 1	1-37 (.29	97)									

MARTINEZ, NURIA

COLLEGE ACQUIREI DEPARTE	D: Claim					mento	on N	lay 19,	2004			ER: 11 IT: 5-9					ary 29	, 1984
YEAR	G-GS	MIN	FG	FGA	PCT	FT	FTA	PCT	OR	DR	TOT	AST	PF	STL	TO E	BLK	PTS	AVG
2005	1-0	2	0	0	.000	0	0	.000	0	0	0	0	0	0	0	0	0	0.0
2010	15-0	128	6	33	.182	12	18	.667	0	11	11	11	22	5	12	0	27	1.8
TOTALS	16-0				.176			.667	0	11	11	11	22	5	12	0	27	1.7
TUDEE-DOIL	MT EC. 200	DE. NI / A.	2010.3	2-20/1	ENI, TOTA	VI C. D.	21/1/	2)										

MCCANTS, RASHANDA

COLLEGE ACQUIREI DEPARTE	D: 2009	WNBA I	Draft (erall)				NUMB HEIGH							7, 1986
YEAR	G-GS	MIN	FG	FGA	PCT	FT	FTA	PCT	OR	DR	TOT	AST	PF	STL	TO I	BLK	PTS	AVG
2009	34-1	482	56	150	.373	22	39	.564	30	38	68	26	74	15	36	10	145	4.3
2010	17-4	268	33	84	.393	2	5	.400	21	20	41	16	37	10	14	2	95	5.6
TOTALS	51-5	750	89	234	.380	24	44	.545	51	58	109	42	111	25	50	12	240	4.7
THREE-POIL	NT FG- 200	19-11-38	3 (289	1.2010	11-37 (297)-T	OTALS	- 22-75 (2931									

MCKENI	H, NAUI	KAH												
COLLEGE ACQUIRE DEPARTE	D: Signe	d as fre	ent on .	June 24	1, 201	14			BER: 3 IT: 5-7			mber (6, 1991	
YEAR 2014	6-0	24		PCT .250										
THREE-PO	INT FG: 0-0	(.000)												

LOVELACE, STACEY

COLLEGE ACQUIRE DEPARTE	D: Signe	d as fr						mber 1	6, 20		NUME HEIGH							, 1974
YEAR	G-GS	MIN	FG	FGA	PCT	FT	FTA	PCT	OR	DR	TOT	AST	PF	STL	TO I	BLK	PTS	AVG
2004	34-0	388	49	122	.402	20	24	.833	25	41	66	20	47	18	45	9	121	3.6
2005	34-2	594	71	173	.405	43	54	.796	35	72	107	31	57	24	37	11	209	6.1
TOTALS	68-2				.406					113	173	51	104	42	82	20	330	4.9
THREE-POII	NT FG: 200)4: 3-17	(.176);	2005: 2	6-63 (.4	13); TC	TALS: 2	29-80 (.3	362)									

MCWILLIAMS-FRANKLIN, TAJ

COLLEGE ACQUIRE DEPARTE	D: Signe	ed as fr		ent on l	Februa	ry 18,	2011				NUME HEIGH						er 20,	1970
YEAR	G-GS	MIN	FG	FGA	PCT	FT	FTA	PCT	OR	DR	TOT	AST	PF	STL	TO I	BLK	PTS	AVG
2011	34-33	994	140	274	.444	47	61	.770	74	131	184	69	81	35	53	24	281	8.3
2012	33-33	879	122	235	.519	30	40	.750	55	122	177	84	75	34	66	46	276	8.4
TOTALS	67-76	1873	262	509	.515	77	101	.762	129	253	361	153	156	69	119	70	557	8.3
THREE-PO	INT FG: 20	11:2-9 (.222); 2	012: 2-	5 (.400);	TOTAL	S: 4-14	(.286)										

MILLER, KELLY

ACQUIR	E: Georgia ED: Via tra ED: Signe	de fror	n Pho lanta	enix o as free	n Janua agent	ary 30 on M), 2009 arch 1	9 7, 201	0		BER: 2 IT: 5-9			mber	6, 1978
YEAR 2009 THREE-PO	G-GS 34-25 DINT FG: 22-	945	54		PCT .362										

MONTANANA, ANNA

COLLEGE ACQUIRE DEPARTE	D: Signe	d as fre	e age	'05 ent on .	July 26	, 200	9				BER: 12 IT: 6-1						, 1980
YEAR	G-GS	MIN	FG	FGA	PCT	FT	FTA PCT	OR	DR	TOT	AST	PF	STL	TO E	BLK	PTS	AVG
2009	16-1	169	14	36	.389	2	2 1.000	15	11	26	19	17	9	12	0	35	2.2
THREE-POI	NT FG: 5-1	5 (.333)															

MOORE, LINDSEY

COLLEGE ACQUIREI DEPARTE	D: 2013 \	WNBA [Draft (une 2	1st roi 4, 2014	und/12t 4	h ove	erall)					ER: 00 IT: 5-8					3, 199	1
YEAR	G-GS	MIN	FG	FGA	PCT	FT	FTA	PCT	OR	DR	TOT	AST	PF	STL	TO E	BLK	PTS	AVG
2013	23-0	130	8	31	.258	3	4	.750	0	13	13	24	5	3	12	0	22	1.0
2014	12-0	102	3	15	.200	4	6	.667	0	9	9	14	9	4	3	0	13	1.1
TOTALS	35-0	232	11	46	.239	7	10	.700	0	22	22	38	14	7	15	0	35	1.0
THREE-POII	NT FG: 201	13:3-12	(.250);	2014:3	3-9 (.333)	; TOTA	LS: 6-2	1 (.286)										

MOORE, NAVONDA COLLEGE: Alahama '07

ACQUIRE DEPARTE	D: Signe	d as fre				, 200	7					IER: 34 IT: 5-1					ember	4, 198	4
YEAR	G-GS	MIN	FG	FGA	PCT	FT	FTA	PCT	OR	DR	TOT	AST	PF	STL	TO E	BLK	PTS	AVG	
2007	19-0	87	7	26	.269	6	8	.750	3	12	15	4	21	3	7	0	21	1.1	
2008	16-0	125	15	47	.319	15	27	.556	7	8	15	5	18	4	3	3	48	3.0	
TOTALS	35-0	212	22	73	.301	21	35	.600	10	20	30	9	39	7	10	3	69	2.0	
THREE-POIL	NT FG- 200	17-1-8	125)-2	008-3-	9 (333)	TOTAL	S-4-17	(235)											

MOORE, TAMARA

ACQUIR	i E: Wiscon ED: Via tra ED: Trade	de fron	n Mia)2					BER: 21 IT: 5-1						180
YEAR 2002	G-GS 26-20				PCT .366									STL 23				
	20-20 DINT FG: 26-			1/2	.300	44	55	.030	20	50	70	10	03	23	74	9	190	7.5

MURPHY, SHAY

COLLEGE: ACQUIREI DEPARTEI	D: 2007	WNBA I					erall)					BER: 14 IT: 5-11					15, 19	185
YEAR	G-GS	MIN	FG	FGA	PCT	FT	FTA	PCT	OR	DR	TOT	AST	PF	STL	TO B	BLK	PTS	AVG
2007	32-0	436	54	145	.372	39	46	.848	50	54	104	17	48	19	20	8	165	5.2
2008	2-0	5	1	5	.200	0	0	N/A	2	0	2	0	2	0	0	0	2	1.0
TOTALS THREE-POI	34-0 NT FG: 200									54	106	17	50	19	20	8	167	4.9



OHLDE, NICOLE

ACQUIR	E: Kansas ED: 2004 ED: Trade	WNBA	Draft							JMBEI EIGHT:		POSI BIRTI				, 198	32	
YEAR	G-GS	MIN	FG	FGA	PCT	FT	FTA	PCT	OR	DR	TOT	AST	PF	STL	TO I	BLK	PTS	AVG
2004	34-34	1018	136	308	.442	125	177	.706	83	111	194	60	103	16	74	45	397	11.7
2005	34-34	1038	133	292	.455	116	142	.817	63	131	194	78	92	21	84	22	382	11.2
2006	34-34	872	120	265	.453	87	131	.664	61	129	190	54	99	20	74	25	.327	9.6
2007	34-34	922	128	342	.374	136	161	.845	69	139	208	56	127	17	82	20	392	11.5
2008	34-34	559	73	161	.453	51	65	.785	44	68	112	45	197	10	50	22	197	5.8
	170-170 DINT FG: 20																1695	10.0

O'NEILL, JENNIFER

COLLEGE: Kentuck	y '15
ACCILIDED. Signed	ac free agent on

ACQUIRED: Signed as free agent on May 16, 2015 **DEPARTED:** Waived on July 22, 2015 **NUMBER:** 0 **POSITION:** Guard HEIGHT: 5-5 BIRTHDATE: April 19, 1990

YEAR G-GS MIN FG FGA PCT FT FTA PCT OR DR TOT AST PF STL TO BLK PTS AVG 2015 13-0 101 8 23 .348 8 8 1.000 2 12 14 10 9 3 10 1 29 2.2 THREE-POINT FG: 5-9 (.556)

PAYE, KATE

COLLEGE ACQUIRE DEPARTE	D: Alloca	ted by t	he W ay 12,	NBA oi 2002	n May 3	3, 200	0				R: 14 (5-8	'00), 7	' ('01)		SITIO RTHD#			6, 1974
YEAR	G-GS	MIN	FG	FGA	PCT	FT	FTA	PCT	OR	DR	TOT	AST	PF	STL	TO E	BLK	PTS	AVG
2000	28-12	408	19	58	.328	6	9	.667	3	27	30	38	49	8	28	6	56	2.0
2001	32-16	652	30	78	.385	11	16	.688	7	54	61	97	55	21	46	0	91	2.8
TOTALS	60-28	1060	49	136	.360	17	25	.680	10	81	91	135	104	29	74	6	147	2.5
THREE-PO	INT FG: 200	0:12-41	L (.293); 2001:	20-56 (.	357); T	OTALS	:32-97 (.330)									

PETERS, DEVEREAUX

ACQUIRE DEPARTI	D: 2012	WNBA	Draft							JMBEI EIGHT:			ITION THDAT		ward ctober	8, 19	989	
YEAR	G-GS	MIN	FG	FGA	PCT	FT	FTA	PCT	OR	DR	TOT	AST	PF	STL	TO I	BLK	PTS	AVG
2012	30-2	424	61	109	.560	36	51	.706	44	69	113	33	74	14	39	23	158	5.3
2013	34-2	631	59	149	.396	23	27	.852	52	104	156	37	56	24	30	34	141	4.1
2014	28-0	504	54	122	.443	14	19	.737	31	72	103	48	69	22	30	28	122	4.4
2015	33-0	481	44	98	.449	13	15	.867	30	82	112	28	37	7	30	30	104	3.2
TOTALS	125-4	2040	218	478	.456	86	112	.768	157	327	484	146	236	67	129	115	525	4.2
THREE-DOI	INT EG. 201	12. n-n (0001-3	n13. n-i	n (nnn).	2014.	0-0100	nn), 201	5.3.0	(375).	TOTAL	2.3-81	3751					

POTTHOFF, ANGIE

ACQUIRI	E: Penn S ED: 2000 ED: Waive	WNBA	Draft		und/49	th ov	erall)					POSI BIRT				197	4	
YEAR	G-GS	MIN	FG	FGA	PCT	FT	FTA	PCT	OR	DR	TOT	AST	PF	STL	TO E	BLK	PTS	AVG
1999	32-25	710	53	140	.379	18	33	.545	26	59	85	37	84	24	35	5	127	4.0
2000	3-0	8	0	2	.000	0	0		0	2	2	1	3	0	0	0	0	0.0
	35-25									61	87	38	87	24	35	5	127	3.6
THREE-PO	INT FG: 199	99:3-18	(.167)	2000:0	000.) 1-(; TOTA	LS: 3-1	9 (.158)										

PRIDE, LYNN

ACQUIRE	COLLEGE: Kansas '00 ACQUIRED: Via trade from Portland on February 20, 2001 DEPARTED: Waived on July 6, 2003 NUMBER: 34 HEIGHT: 6-2 BIRTHDATE: October 16, 1978																	
YEAR	G-GS	MIN	FG	FGA	PCT	FT	FTA	PCT	OR	DR	TOT	AST	PF	STL	TO I	BLK	PTS	AVG
2001	32-14	713	68	174	.391	33	55	.600	47	99	146	28	77	28	46	20	170	5.3
2002	31-15	589	57	148	.385	8	17	.471	25	78	103	43	73	25	47	25	123	4.0
2003	13-0	66	7	14	.500	3	4	.750	8	9	17	1	11	3	8	1	17	1.3
TOTALS	76-29	1368	132	336	.393	44	76	.579	80	186	266	72	161	56	101	46	310	4.1
THREE-PO	INT FG: 200	1:1-4 (.	.250); 2	2002: 1-	10 (.100)	; 2003	3: 0-0 (.0	000); TO	TALS:	2-14 (.1	L43)							

PRINGLE, LATOYA

COLLEGE: North Carolina '08 ACQUIRED: Via trade from Phoenix on January 30, 2009 DEPARTED: Waived on July 26, 2009														ION: Forwa DATE: Sep		11, 1986	
YEAR	G-GS	MIN	FG	FGA	PCT	FT	FTA	PCT	OR	DR	TOT	AST	PF STL	TO BLK	PTS	AVG	
2009	17-0	159	13	30	.433	11	15	.733	14	23	37	8	22 3	14 14	37	2.2	

THREE-POINT FG: 0-0 (.000) **QUINN, NOELLE**

COLLEGE: UCLA 107 ACQUIRED: 2007 WNBA Draft (1st round/4th overall) DEPARTED: Traded to Los Angeles on May 5, 2009 NUMBER: 45 HEIGHT: 6-0 BIRTHDATE: January 3, 1													1985					
YEAR	G-GS	MIN	FG	FGA	PCT	FT	FTA	PCT	OR	DR	TOT	AST	PF	STL	TO	BLK	PTS	AVG
2007	34-19	670	37	124	.298	15	24	.625	18	71	89	148	40	29	67	13	96	2.8
2008	32-25	533	47	118	.398	12	18	.667	12	57	69	81	33	21	46	2	116	3.6
TOTALS THREE-PO										128	158	229	73	50	113	15	212	3.2

RASMUSSEN, KRISTEN

COLLEGE: Michigan State '00 ACQUIRED: Via trade with Connecticut on March 14, 2008 DEPARTED: Waived on January 9, 2009												BER: 52 HT: 6-4						1, 1978
YEAR	G-GS				PCT													
2008 THREE-PO	31-0 INT FG: 8-2			72	.375	17	23	.739	32	53	85	27	48	12	19	6	79	2.5

RAYMOND, TAMIKA

ACQUIRE	COLLEGE: Connecticut '02 ACQUIRED: 2002 WNBA Draft (1st round/6th overall) DEPARTED: Traded to Connecticut on March 14, 2008 NUMBER: 20 HEIGHT: 6-1 BIRTHDATE: April 12, 1980																	
YEAR	G-GS	MIN	FG	FGA	PCT	FT	FTA	PCT	OR	DR	TOT	AST	PF	STL	TO I	BLK	PTS	AVG
2002	31-31	1023	124	221	.561	63	108	.583	96	133	229	51	57	44	74	13	314	10.1
2003	34-34	1121	129	193	.668	45	93	.484	92	117	209	44	78	34	58	10	303	8.9
2004	34-33	978	102	189	.540	49	87	.563	82	123	205	38	65	39	66	5	254	7.5
2005	34-9	758	86	156	.551	25	46	.543	76	95	171	39	52	30	41	2	197	5.8
2006	31-30	671	65	147	.442	16	36	.444	73	101	174	21	44	16	37	1	147	4.7
2007	21-2	149	12	20	.600	7	11	.636	16	24	40	6	18	2	9	0	31	1.5
TOTALS:								.538										6.7
THREE-PO	INT FG: 20	02:3-11	(.273);	2003:0	-2 (.000); 2004	1:1-4 (.	250); 20	05:0-3	3(.000)	; 2006:	1-9 (.1)	11); 20	07:0	0 (.000); TOT	ALS: 5-	29 (.172)

REED, BRANDY

COLLEGE: Southern Mississippi '98 ACQUIRED: 1999 Expansion Draft from Phoenix (1st round/1st overall) DEPARTED: Traded to Phoenix on February 18, 2000											NUMBER: 3 HEIGHT: 6-1 POSITION: Forward BIRTHDATE: February 17, 1977							
YEAR	G-GS	MIN	FG	FGA	PCT	FT	FTA	PCT	OR	DR	TOT	AST	PF	STL	TO I	BLK	PTS	AVG
1999 THREE-PO	25-24 OINT FG: 13-			366	.459	53	70	.757	55	96	151	64	57	29	63	17	402	16.1

SIMS AUGUSTUS CHRISTMAS-KELLY COATES COLLIER DANTAS FOWLES MOORE ROBINSON SHEPARD TALBOT TING ADDITIONAL RIGHTS



RESS. KATHRIN

COLLEGE: Boston College '07 **POSITION:** Forward NI IMRED: 1 ACQUIRED: 2007 WNBA Draft (2nd round/24th overall) **HEIGHT:** 6-3 BIRTHDATE: June 26, 1985 **DEPARTED:** Contract expired G-GS MIN FG FGA PCT FT FTA PCT OR DR TOT AST PF STL TOBLK PTS AVG 2007 28-1 348 31 78 .397 21 29 .724 39 32 71 16 69 8 37 4

THREE-POINT FG: 2-4 (.500) RODGERS, SUGAR

COLLEGE: Georgetown '13 NUMBER: 15 POSITION: Guard ACQUIRED: 2013 WNBA Draft (2nd round/14th overall) BIRTHDATE: December 8, 1989 **HEIGHT:** 5-9 **DEPARTED:** Traded to New York on April 16, 2014

G-GS MIN FG FGA PCT FT FTA PCT OR DR TOT AST PF STL TO BLK PTS AVG 28-0 212 19 60 .317 4 7 .571 11 29 40 14 32 15 12 9 52 1.9 THREE-POINT FG: 10-32 (.313)

SAM, SHERI

COLLEGE: Vanderbilt '96 NUMBER: 55 **POSITION:** Forward ACQUIRED: Via Dispersal Draft from Miami (2nd overall) on April 24, 2003 HEIGHT: 6-0 BIRTHDATE: May 5, 1974 **DEPARTED:** Traded to Seattle on April 15, 2004

G-GS MIN FG FGA PCT FT FTA PCT OR DR TOT AST PF STL TOBLK PTS AVG 6 374 11.0 2003 34-28 953 138 360 .383 74 105 .705 46 96 142 88 70 38 48 THREE-POINT FG: 24-73 (329)

SCHWEITZER, GEORGIA

COLLEGE: Duke '01 NUMBER: 23 **POSITION:** Guard ACQUIRED: Via trade from Miami on April 20, 2001 **HEIGHT:** 6-0 BIRTHDATE: January 31, 1979 **DEPARTED: Retired on April 23, 2004** YEAR G-GS FG FGA PCT FT FTA PCT OR DR TOT AST TO BLK PTS AVG PF STL 33 .320 17 .765 15 35 50 34 34 11 2001 24-8 423 103 13 17 6 87 3.6 42 87 .483 26 30 .867 7 44 51 37 47 15 27 2002 30-9 509 5 2003 16-0 118 6 17 .353 0 0 .000 7 11 18 7 6 3 8 1 15 0.9 TOTALS 70-17 1050 81 207 .391 39 47 .830 29 90 119 78 87 29 52 12 226 3.2 THREE-POINT FG: 2001: 8-43 (.186): 2002: 14-33 (.424): 2003: 3-9 (.333): TOTALS: 25-85 (.294)

SLAUGHTER, GWEN

COLLEGE: Tulane '03 NUMBER: 45 POSITION: Forward ACQUIRED: Signed as free agent on April 26, 2004 BIRTHDATE: July 1, 1980 **HEIGHT:** 6-3 **DEPARTED:** Contract expired **YFAR** MIN FG FGA PCT FT FTA PCT OR DR TOT AST PF STL TO BLK PTS AVG 2004 3-0 2 2 1.000 0 0 0 1 .000 0 1 1 0 0 1 2 0.7 THREE-POINT FG: 0-0 (.000)

SMITH, CHARMIN

COLLEGE: Stanford '97

ACQUIRED: Allocated by the WNBA on May 14, 1999

DEPARTED: Selected by Seattle in the Expansion Draft (6th round/23rd overall) on December 15, 1999

NUMBER: 21 POSITION: G HEIGHT: 5-10 BIRTHDATE: May 2, 1975

G-GS MIN FG FGA PCT FT FTA PCT OR DR TOT AST PF STL TO BLK PTS AVG 13-0 56 9 .111 8 10 .800 2 7 9 2 10 THREE-POINT FG: 0-4 (.000)

SMITH, CRYSTAL

THREE-POINT FG: 0-0 (.000)

COLLEGE: lowa '06 NUMBER: 15 POSITION: Guard ACQUIRED: Claimed off waivers from Houston on May 2, 2008 **HEIGHT:** 5-6 BIRTHDATE: March 12, 1984 **DEPARTED:** Waived on May 18, 2008 YEAR G-GS MIN FG FGA PCT FT FTA PCT OR DR TOT AST PF STL TO BLK PTS AVG 2008 1-0 0 0 0 N/A 0 0 N/A 0 0 0 0 0 0 0 0 0

SMITH, KATIE

COLLEGE: Ohio State '96 NUMBER: 14 ('99), 30 ('00-'05) POSITION: Guard ACQUIRED: Allocated by WNBA on May 3, 1999 BIRTHDATE: June 4, 1974 **HEIGHT:** 5-11 **DEPARTED:** Traded to Detroit on July 30, 2005 G-GS MIN FG FGA PCT FT FTA PCT OR DR TOT AST PF STL TO BLK PTS AVG 971 113 1999 30-29 292 .387 72 94 .766 42 46 88 60 106 19 55 10 350 11.7 2000 32-32 1193 482 .421 175 90 646 20.2 203 152 .869 28 65 93 71 44 76 2001 32-32 1234 204 519 .393 246 275 .895 40 82 122 70 94 23 87 5 739 23 1 162 .404 126 153 .824 92 79 87 32 2002 31-31 1138 401 24 68 70 512 16.5 34-34 1185 208 455 .457 126 143 .881 40 98 138 2003 84 112 25 67 6 620 182 2004 23-23 800 137 318 .431 98 109 .899 17 67 84 52 63 23 51 6 432 188 2005 23-23 766 100 261 .383 71 9 .789 12 43 55 61 46 25 54 2 306 13.3 TOTALS205-204 7287 1127 2728 .413 891 1039 .857 203 469 672 496 579 191 460 43 3605 17.6 THREE-POINT FG: 1999: 52-136 (.382); 2000: 88-232 (.379); 2001: 85-240 (.354); 2002: 62-188 (.330); 2003: 78-200 (.390); 2004: 60-139 (.432); 2005: 35-104 (.337); TOTALS: 460-1239 (.371)

STANSBURY, TIFFANY

COLLEGE: North Carolina State '06 NUMBER: 42 **POSITION:** Forward ACQUIRED: Signed as free agent on May 25, 2007 HEIGHT: 6-3 BIRTHDATE: January 16, 1983 **DEPARTED:** Waived on May 15, 2008 G-GS MIN FG FGA PCT FT FTA PCT OR DR TOT AST PF STL TO BLK PTS AVG 2007 30-14 437 55 120 .458 20 39 .513 50 80 130 15 78 13 29 11 130 4.3 THREE-POINT FG: 0-0 (.000)

STIRES, SHANELE

COLLEGE: Kansas State '95 NUMBER: 3 **POSITION:** Forward ACQUIRED: 2000 WNBA Draft (4th round/56th overall) BIRTHDATE: May 21, 1972 **HEIGHT:** 5-11 **DEPARTED:** Retired on April 30, 2003 YEAR G-GS MIN FG FGA PCT FT FTA PCT OR DR TOT AST PF STL TO BLK PTS AVG 21-0 117 29 .448 6 .667 6 7 22 2000 13 8 14 6 14 n 35 1.7 4 18-5 201 .377 7 .714 17 27 2001 20 53 5 10 14 26 8 19 51 2.8 9-0 22 2 4 .500 2 .500 2 0.7 2002 1 4 6 1 3 0 2 1 6 TOTALS 48-5 340 35 86 .407 10 15 .667 20 27 47 22 51 14 35 5 THREE-POINT FG: 2000: 5-10 (.500); 2001: 6-25 (.240); 2002: 1-2 (.500); TOTALS: 12-37 (.324)

TATE, SONJA

COLLEGE: Arkansas State '93 NUMBER: 19 ('99), 10 ('00) POSITION: Guard ACQUIRED: 1999 WNBA Draft (4th round/43rd overall) **HEIGHT:** 5-8 BIRTHDATE: September 7, 1971 **DEPARTED:** Waived on May 27, 2001 YEAR G-GS MIN FG FGA PCT FT FTA PCT OR DR TOT AST PF STL TO BLK PTS AVG 1999 32-18 828 52 147 .354 23 30 .767 48 79 127 100 84 36 65 3 143 4.5 2000 8-0 94 10 22 .455 2 .500 6 7 13 5 13 3 7 0 27 TOTALS 40-18 922 62 169 .367 24 32 .750 54 86 140 105 97 39 72 3 170 4.3

TAYLOR, ASIA

2014

THREE-POINT FG: 1999: 16-67 (.239): 2000: 6-11 (.545): TOTALS: 22-78 (.282)

21

COLLEGE: Louisville '14 **NUMBER: 31 POSITION: Forward** ACQUIRED: 2014 WNBA Draft (3rd round/36th overall) HEIGHT: 6-1 BIRTHDATE: August 22, 1991 **DEPARTED:** Waived on June 2, 2015 G-GS MIN FG FGA PCT FT FTA PCT OR DR TOT AST PF STL TO BLK PTS AVG 40 .525 18 24 .750 12 18 30

10

34 4 16 0 60 2.7

THREE-POINT FG: 0-0 (000) THOMAS, CHRISTI

22-0 173

COLLEGE: Georgia '04 NUMBER: 4 **POSITION:** Forward ACQUIRED: Trade from Los Angeles on January 30, 2009 HEIGHT: 6-4 BIRTHDATE: August 14, 1982 **DEPARTED:** Waived on July 17, 2009 YEAR G-GS MIN FG FGA PCT FT FTA PCT OR DR TOT AST PF STL TO BLK PTS AVG 2009 11-0 66 1 21 .048 1 2 .500 5 10 15 3 15 3 6 THREE-POINT FG: 0-7 (.000)

augustus brown Christmas-Kelly Coates Collier dantas fowles moore robinson shepard sims talbot



THOMAS, LATOYA

THOMAS, STACEY

COLLEGE: Michigan '00
ACQUIRED: Via trade from Detroit on July 30, 2005
DEPARTED: Signed by Charlotte as free agent on April 12, 2006

YEAR G-GS MIN FG FGA PCT FT FTA PCT OR DR TOT AST PF STL TO BLK PTS AVG

YEAR G-GS MIN FG FGA PCI FI FIA PCI OR DR 101 AS1 PF SIL 10BLK PIS AVG 2005 1-0 3 0 2 .000 0 0 .000 1 1 2 0 0 0 0 0 0 0.0 THREE-POINT FG: 0-0 (.000)

THORBURN, SHONA

THREE-POINT FG: 1-8 (.125)

COLLEGE: Utah 106
ACQUIRED: 2006 WNBA Draft (1st round/7th overall)
VEAR
G-GS MIN FG FGA PCT FT FTA PCT OR DR TOT AST PF STL TO BLK PTS AVG
2006 22-0 143 5 27 .185 5 8 .625 4 14 18 19 11 4 14 2 16 0.7

THORN, ERIN

COLLEGE: BYU '03
ACQUIRED: Signed as free agent on February 13, 2012
DEPARTED: Waived on January 11, 2013

NUMBER: 5 POSITION: Guard BIRTHDATE: May 19, 1981

YEAR G-GS MIN FG FGA PCT FT FTA PCT OR DR TOT AST PF STL TO BLK PTS AVG

YEAR G-GS MIN FG FGA PCT FT FTA PCT OR DR TOT AST PF STL TO BLK PTS AVG 2012 26-0 195 17 47 .362 6 61.000 5 19 24 24 3 4 13 0 52 2.0 THREE-POINT FG-12-34 (353)

VAN GORP, MICHELE

COLLEGE: Duke '99 NUMBER: 31 POSITION: Center ACQUIRED: Via trade from Portland on February 20, 2001 HEIGHT: 6-6 BIRTHDATE: May 10, 1977 **DEPARTED:** Contract expired YEAR G-GS MIN FG FGA PCT FT FTA PCT OR DR TOT AST PF STL TO BLK PTS AVG 2001 22-8 243 15 40 .375 11 20 .550 15 19 34 12 36 3 18 6 41 1.9 2002 22-13 352 41 90 456 16 22 .727 29 35 64 14 53 6 20 11 100 2003 31-1 528 70 162 .432 35 52 .673 32 75 107 17 87 10 56 20 175 2004 8-0 66 9 19 .474 4 8 .500 6 7 13 1 8 0 7 1 22 2.8 TOTALS 83-22 1189 135 311 .434 66 102 .647 82 136 218 44 184 19 101 38 338 THREE-POINT FG: 2001: 0-1 (.000); 2002: 2-7 (.286); 2003: 0-1 (.000); 2004: 0-1 (.000); TOTALS: 2-10 (.200)

WHITE, TAN

 COLLEGE: Mississispip State '05

 ACQUIRED: Signed as free agent on April 16, 2014

 HEIGHT: 5-7

 HEIGHT: 5-7

 POSITION: Guard BIRTHDATE: September 27, 1982

 YEAR
 G-GS
 MIN
 FG
 FG
 PCT
 FT
 FT
 OR
 DR
 TOT
 AST
 PF SIL
 TO BLK
 PTS
 AVG

 2014
 34-1
 604
 64
 160
 .400
 17
 23
 .739
 11
 51
 62
 38
 68
 30
 31
 5
 167
 4.9

THREE-POINT FG: 22-66 (.333) WHITING-RAYMOND, VAL

COLLEGE: Stanford '93 NUMBER: 52 **POSITION:** Forward ACQUIRED: Via trade from Detroit on April 20, 2001 HEIGHT: 6-2 BIRTHDATE: April 9, 1972 **DEPARTED:** Waived on June 25, 2002 G-GS MIN FG FGA PCT FT FTA PCT OR DR TOT AST PF STL TO BLK PTS AVG YEAR 25 58 2001 26-15 462 24 90 .267 40 54 .741 83 16 62 15 34 14 88 6-3 52 13 .308 12 .417 3 6 9 5 10 2 4 2 13 2002 4 5 TOTALS 32-18 514 28 103 .272 45 66 .682 28 64 92 21 72 17 38 16 101 THREE-POINT FG: 2001: 0-1 (.000): 2002: 0-0 (.000): TOTALS: 0-1 (.000

WIGGINS, CANDICE

COLLEGE: Stanford '08 NUMBER: 11 **POSITION:** Guard ACQUIRED: 2008 WNBA Draft (1st round/3rd overall) **HEIGHT:** 5-11 BIRTHDATE: February 14, 1987 **DEPARTED:** Traded to Tulsa on March 1, 2013 YEAR G-GS MIN FG FGA FT FTA PCT OR DR TOT AST PF STL TO BLK PTS AVG 2008 30-1 824 137 340 .403 161 197 .817 58 97 90 54 39 113 57 2009 34-34 1017 135 360 .375 134 150 .893 30 70 100 88 99 41 81 446 13.1 30 .967 74 .405 29 7 15 22 17 21 19 2010 8-7 238 30 14 0 110 13.8 2011 34-0 582 68 176 .386 15 24 .625 6 57 63 50 59 18 30 7 200 5.9 37 .865 73 67 2012 34-1 741 71 197 .360 32 11 62 67 24 61 4 232 6.8 TOTALS 140-43 3402 441 1147 .386 371 438 .865 93 262 355 312 359 151 248 25 1460 10.4 THREE-POINT FG: 2008: 37-121 (.306): 2009: 42-131 (.321): 2010: 21-46 (.457): 2011: 49-124 (.395): 2012: 58-146 (.397): TOTALS: 207-568 (364)

ADDITIONAL RIGHTS

TING

WILLIAMS, ADRIAN

 COLLEGE: USC '99

 ACQUIRED: Signed as free agent on February 14, 2006

 DEPARTED: Traded to Sacramento on February 14, 2007

 YEAR
 G-GS
 MIN
 FG
 FGA
 PCT
 FT
 FTA
 PCT
 OR
 DR
 TOT
 AST
 PF
 SIL
 TOBLK
 PTS
 AVG

 2006
 32-0
 488
 60
 134
 .448
 37
 69
 .536
 40
 109
 149
 8
 60
 25
 19
 8
 157
 4.9

WOJTA, JULIE

THREE-POINT EG: 2006: 0-1 (000)

COLLEGE: Wisconsin-Green Bay '12 ACQUIRED: Signed as free agent of July 9, 2012 Signe

YEAR G-GS MIN FG FGA PCT FT FTA PCT OR DR TOT AST PF STL TOBLK PTS AVG 2012 1-0 4 0 2 .000 0 0.000 1 1 2 0 2 0 1 0 0 0.0 THREE-POINTFG:2012:0-1(.000)

WRIGHT, MONICA

COLLEGE: Virginia '10
ACQUIRED: 2010 WNBA Draft (1st round/2nd overall) NUMBER: 22 POSITION: Guard **HEIGHT:** 5-10 BIRTHDATE: July 15, 1988 **DEPARTED:** Traded to Seattle on July 20, 2015 YEAR G-GS MIN FG FGA PCT FT FTA PCT OR DR TOT AST PF STL TO BLK PTS AVG 2010 34-24 866 139 376 .370 68 83 .819 29 68 97 50 101 34 67 7 378 2011 29-0 393 53 140 .379 36 48 .750 6 41 47 31 46 23 28 149 225 2012 34 - 7660 103 .458 71 96 .740 18 64 82 66 69 35 65 6 293 8.6 33-3 257 .428 .791 20 76 2013 743 110 68 86 96 76 90 34 58 6 298 9.0 42 .738 2014 24-9 441 52 124 .419 31 6 46 52 50 51 17 36 8 140 5.8 7 .857 7-0 80 20 .200 5 6 8 7 2 7 1 15 2.1 2015 4 6 1 TOTALS 161-43 3183 461 1142 .404 280 362 .773 80 300 380 281 364 145 261 33 1273 7.9 THREE-POINT FG: 2010: 32-94 (.340): 2011: 7-27 (.259): 2012: 16-44 (.364): 2013: 10-39 (.256): 2014: 5-18 (.278): 2015: 1-6 (.167): TOTALS: 71-228 (.311)

ZOLL, SHARNEE

COLLEGE: Virginia '08 **NUMBER:** 5 **POSITION:** Guard ACQUIRED: Claimed off waivers from Los Angeles on May 18, 2008 **HEIGHT:** 5-7 BIRTHDATE: July 11, 1986 **DEPARTED:** Waived on June 26, 2008 G-GS MIN FG FGA PCT FT FTA PCT OR DR TOT AST PF STL TO BLK PTS AVG 2008 6-0 30 8 .250 5 6 .833 2 3 3 THREE-POINT FG: 1-3 (.333)



LYNX DRAFT HISTORY

1999 WNBA DRAFT PLAYER Tonya Edwards Trisha Fallon Andrea Lloyd Curry Sonja Tate Angie Potthoff	POS. G F C G F	HT. 5-10 6-3 6-2 5-8 6-2	DRAFT SELECTION 1st Round, 7th Overall 2nd Round, 19th Overall 3rd Round, 31st Overall 4th Round, 43rd Overall 4th Round, 49th Overall	COLLEGE/TEAM Columbus (ABL) Australia Columbus (ABL) Columbus (ABL) Columbus (ABL)	2005 WNBA DRAFT PLAYER Kristen Mann Jacqueline Batteast Monique Bivins	POS. F G	HT. 6-2 6-2 5-9	DRAFT SELECTION 1st Round, 11th Overall 2nd Round, 17th Overall 3rd Round, 37th Overall	COLLEGE/TEAM UC Santa Barbara Notre Dame Alabama
2000 WNBA DRAFT PLAYER Grace Daley Betty Lennox Maylana Martin	POS. G G F	HT. 5-6 5-8 6-3	DRAFT SELECTION 1st Round, 5th Overall 1st Round, 6th Overall 1st Round, 10th Overall	COLLEGE/TEAM Tulane Louisiana Tech UCLA	PLAYER Seimone Augustus Shona Thorburn Megan Duffy	G G G	6-1 5-10 5-7	DRAFT SELECTION 1st Round, 1st Overall 1st Round, 7th Overall 3rd Round, 31st Overall	COLLEGE/TEAM LSU Utah Notre Dame
Marla Brumfield Keitha Dickerson Phylesha Whaley Jana Lichnerova Shanele Stires	G F C F	5-9 5-10 5-10 6-3 5-11	2nd Round, 22nd Overall 2nd Round, 24th Overall 3rd Round, 38th Overall 4th Round, 54th Overall 4th Round, 56th Overall	Rice Texas Tech Oklahoma St. Joseph's Columbus (ABL)	2007 WNBA DRAFT PLAYER Noelle Quinn Shay Murphy Brooke Smith Kathrin Ress	POS. G G C F	HT. 6-0 5-11 6-3 6-4	DRAFT SELECTION 1st Round, 4th Overall 2nd Round, 15th Overall 2nd Round, 23rd Overall 2nd Round, 24th Overall	COLLEGE/TEAM UCLA USC Stanford Boston College
2001 WNBA DRAFT PLAYER Svettana Abrosimova Erin Buescher Janell Burse Tombi Bell Megan Taylor	POS. F F C G	HT. 6-2 6-2 6-5 5-5 5-10	DRAFT SELECTION 1st Round, 7th Overall 2nd Round, 23rd Overall 2nd Round, 28th Overall 3rd Round, 39th Overall 4th Round, 55th Overall	COLLEGE/TEAM Connecticut The Master's College Tulane Florida Iowa State	2008 WNBA DRAFT PLAYER Candice Wiggins Nicky Anosike Charde Houston	POS. G C F	HT. 5-11 6-4 6-1	DRAFT SELECTION 1st Round, 3rd Overall 2nd Round, 16th Overall 3rd Round, 30th Overall	COLLEGE/TEAM Stanford Tennessee Connecticut
2002 WNBA DRAFT PLAYER Tamika Williams Lindsey Meder Sharron Francis	POS. F G G	HT. 6-2 5-8 5-8	DRAFT SELECTION 1st Round, 6th Overall 3rd Round, 38th Overall 4th Round, 54th Overall	COLLEGE/TEAM Connecticut Iowa Old Dominion	2009 WNBA DRAFT PLAYER Renee Montgomery Quanitra Hollingsworth Rashanda McCants Emily Fox	POS. G C F G	HT. 5-7 6-5 6-1 5-9	DRAFT SELECTION 1st Round, 4th Overall 1st Round, 9th Overall 2nd Round, 15th Overall 3rd Round, 30th Overall	COLLEGE/TEAM Connecticut VCU North Carolina Minnesota
2003 WNBA DRAFT PLAYER Teresa Edwards Jordan Adams Carla Bennett	POS. G C C	HT. 5-11 6-3 6-3	DRAFT SELECTION 2nd Round, 14th Overall 2nd Round, 18th Overall 3rd Round, 29th Overall	COLLEGE/TEAM Georgia New Mexico Drake	2010 WNBA DRAFT PLAYER Monica Wright Kelsey Griffin Gabriela Marginean	POS. G F F	HT. 5-11 6-2 6-1	DRAFT SELECTION 1st Round, 2nd Overall 1st Round, 3rd Overall 3rd Round, 26th Overall	COLLEGE/TEAM Virginia Nebraska Drexel
2004 WNBA DRAFT PLAYER Nicole Ohlde Vanessa Hayden Tasha Butts Amber Jacobs Kate Bulger	POS. F C F G	HT. 6-5 6-4 5-11 5-8 5-11	DRAFT SELECTION 1st Round, 6th Overall 1st Round, 7th Overall 2nd Round, 20th Overall 3rd Round, 33rd Overall 3rd Round, 38th Overall	COLLEGE/TEAM Kansas State Florida Tennessee Boston College West Virginia	2011 WNBA DRAFT PLAYER Maya Moore Amber Harris Jessica Breland Felicia Chester Kachine Alexander	POS. F F F G	HT. 6-10 6-5 6-4 6-3 5-11	DRAFT SELECTION 1st Round, 1st Overall 1st Round, 4th Overall 2nd Round, 13th Overall 2nd Round, 14th Overall 3rd Round, 26th Overall	COLLEGE/TEAM Connecticut Xavier North Carolina DePaul Iowa



LYNX DRAFT HISTORY

2012 WNBA DRAFT PLAYER Devereaux Peters Damiris Dantas Julie Wojta Kayla Standish Nika Baric Jacki Gemelos	POS. F C F G G	HT. 6-2 6-4 6-0 6-2 5-7 6-0	DRAFT SELECTION 1st Round, 3rd Overall 1st Round, 12th Overall 2nd Round, 18th Overall 2nd Round, 19th Overall 2nd Round, 20th Overall 3rd Round, 31st Overall	COLLEGE/TEAM Notre Dame Brazil Green Bay Gonzaga Slovenia USC
2013 WNBA DRAFT PLAYER Lindsey Moore Sugar Rodgers Chucky Jeffery Waltiea Rolle	POS. G G C	HT. 5-9 5-9 5-10 6-6	DRAFT SELECTION 1st Round, 12th Overall 2nd Round, 14th Overall 2nd Round, 24th Overall 3rd Round, 36th Overall	COLLEGE/TEAM Nebraska Georgetown Colorado North Carolina
2014 WNBA DRAFT PLAYER Tricia Liston Asya Bussie Christina Foggie Asia Taylor	POS. F C G F	HT. 6-1 6-4 5-9 6-1	DRAFT SELECTION 1st Round, 12th Overall 2nd Round, 15th Overall 2nd Round, 24th Overall 3rd Round, 36th Overall	COLLEGE/TEAM Duke West Virginia Vanderbilt Louisville
2015 WNBA DRAFT PLAYER Reshanda Gray Shae Kelley	POS. F F	HT. 6-3 6-1	DRAFT SELECTION 2nd Round, 16th Overall 3rd Round, 35th Overall	COLLEGE/TEAM California Minnesota
2016 WNBA DRAFT PLAYER Jazmon Gwathmey Bashaara Graves Temi Fagbenle	POS. G F F	HT. 6-2 6-2 6-2	DRAFT SELECTION 2nd Round, 14th Overall 2nd Round, 22nd Overall 3rd Round, 35th Overall	COLLEGE/TEAM James Madison Tennessee USC
2017 WNBA DRAFT PLAYER Alexis Jones Lisa Berkani Tahlia Tupaea	POS. G G G	HT. 5-8 5-9 5-9	DRAFT SELECTION 1st Round, 12th Overall 2nd Round, 24th Overall 3rd Round, 36th Overall	COLLEGE/TEAM Baylor France Australia
2018 WNBA DRAFT PLAYER Ji-Su Park Kahlia Lawrence Carlie Wagner	POS. C G G	HT. 6-5 5-8 5-10	DRAFT SELECTION 2nd Round, 17th Overall 2nd Round, 24th Overall 3rd Round, 36th Overall	COLLEGE/TEAM South Korea Mercer Minnesota
2019 WNBA DRAFT PLAYER Napheesa Collier Jessica Shepard Natisha Hiedeman Cierra Dillard Kenisha Bell	POS. F F G G	HT. 6-2 6-4 5-8 5-9 5-9	DRAFT SELECTION 1st Round, 6th Overall 2nd Round, 16th Overall 2nd Round, 18th Overall 2rd Round, 20th Overall 3rd Round, 30th Overall	COLLEGE/TEAM Connecticut Notre Dame Marquette University of Buffal Minnesota

ALL-TIME COLLEGE ROSTER

ALABAMA

Navonda Moore

ARIZONA

Adia Barnes

ARKANSAS STATE

Sonia Tate

BAYLOR (2)

Alexis Jones **Odyssey Sims**

BOSTON COLLEGE (2)

Amber Jacobs Kathrin Ress

BYU

Frin Thorn

CALIFORNIA

Reshanda Gray

CONNECTICUT (7)

Svetlana Abrosimova Kalana Greene Charde Houston

Asjha Jones

Renee Montgomery

Mava Moore

Tamika (Williams) Raymond

DEPAUL

Keisha Hampton

DREXEL

Gabriela Marginean

DUKE (4)

Lindsey Harding Tricia Liston Georgia Schweitzer

Michele Van Gorp

FLORIDA

Vanessa Havden

FLORIDA STATE

Roneeka Hodges Natasha Howard

GEORGE WASHINGTON (2)

Jessica Adair Anna Montañana

GEORGETOWN (2)

Rebekkah Brunson Sugar Rodgers

GEORGIA (5)

Kiesha Brown Teresa Edwards Tasha Humphrey Kelly Miller

Christi Thomas **HOUSTON**

Chandi Jones

IOWA

Crystal Smith

KANSAS (2)

Angela Avcock

Lynn Pride

KANSAS STATE (2)

Nicole Ohlde Shanele Stires

KENTUCKY

Jennifer O'Neill

LSU(2)

Seimone Augustus Svlvia Fowles

LOUISIANA TECH

Betty Lennox

LOUISVILLE

Asia Taylor

MARYLAND

Lvnetta Kizer

THE MASTER'S COLLEGE

Frin Buescher

MICHIGAN

Stacev Thomas

MICHIGAN STATE

Kristen Rasmussen

MINNESOTA (3)

Shae Kellev Janel McCarville Lindsay Whalen

MISSISSIPPI STATE (2)

LaTova Thomas Tan White

MISSOURI

Amanda Lassiter

NEBRASKA (2)

Anna DeForge Lindsev Moore

NEW MEXICO

Jordan Adams

NORTH CAROLINA (3)

Frlana Larkins Rashanda McCants LaTova Pringle

NORTH CAROLINA STATE (2)

Tynesha Lewis Tiffany Stansbury

NOTRE DAME (3)

Jacqueline Batteast Megan Duffy **Devereaux Peters**

OHIO STATE

Katie Smith

OKLAHOMA Danielle Robinson

OLD DOMINION

Hamchétou Maïga-Ba

PENN STATE (3)

Helen Darling Angie Potthoff Tanisha Wright

PURDUE

Stacey Lovelace

RICE

Marla Brumfield

SOUTH CAROLINA

Shaunzinski Gortman Alaina Coates

USC

Temi Fagbenle

SOUTHERN MISSISSIPPI

Brandy Reed

ST. EDWARD'S

Taj McWilliams-Franklin

ST. JOHN'S

Nadirah McKenith

STANFORD (6)

Kristin Folkl Susan King Borchardt

Kate Pave Charmin Smith

Val Whiting-Raymond **Candice Wiggins**

TENNESSEE (5)

Nicky Anosike Tasha Butts Tonya Edwards Bashaara Graves Alexis Hornbuckle **TEXAS**

Andrea Lloyd Curry

TEXAS A&M

Sydney Colson

TEXAS TECH (3)

Keitha Dickerson Jia Perkins Plenette Pierson

TULANE (3)

Janell Burse Grace Daley Gwen Slaughter

UCLA(2) Maylana Martin Noelle Quinn

UC SANTA BARBARA

Kristen Mann

USC (2)

Shay Murphy Adrian Williams

UTAH

Shona Thorburn

VANDERBILT

Sheri Sam

VIRGINIA

Monica Wright Sharneé Zoll

VCU

Quanitra Hollingsworth

WISCONSIN Tamara Moore

WISCONSIN-GREEN BAY

Julie Wojta

XAVIER

Amber Harris

AUSTRALIA (4)

Trisha Fallon Kristi Harrower Rachel Jarry

Annie La Fleur

Stephanie Talbot

BRAZIL Damiris Dantas

FRANCE Endy Mivem

ITALY Cecilia 7analasini

SPAIN (2)

Anna Cruz Núria Martínez



ALL-TIME NUMBERS

Jennifer O'Neill

00 Lindsey Moore

1 Tasha Butts Tynesha Lewis Kathrin Ress Jessica Adair Shae Kelley

2 Susan King Borchardt Kelly Miller Julie Wojta Erlana Larkins

3 Brandy Reed Shanele Stires Nicole Ohlde Nadirah McKenith Kalana Greene Natasha Howard Danielle Robinson

Grace Daley Teresa Edwards Christi Thomas Janel McCarville

5 Andrea Lloyd Curry Stacey Lovelace Megan Duffy Sharneé Zoll Roneeka Hodges Erin Thorn Tan White Lynetta Kizer

6 Amber Harris (also 11)

Kate Paye (also 14) Jia Perkins **Endy Miyem**

8 Kristi Harrower Kiesha Brown Rashanda McCants Taj McWilliams-Franklin Stephanie Talbot

9 Trisha Fallon Stacey Thomas Quanitra Hollingsworth Cecilia Zandalasini

10 Sonja Tate (also 19) Shona Thorburn Lindsey Harding

11 Erin Buescher Núria Martínez (also 20) **Candice Wiggins** Amber Harris (also 6)

12 Angela Aycock Helen Darling Anna Montañana Rachel Jarry Alexis Jones

13 Tonya Edwards Maylana Martin Chandi Jones Lindsay Whalen 14 Katie Smith (also 30) Kate Paye (also 7) Shay Murphy Alexis Hornbuckle **Devereaux Peters**

15 Crystal Smith LaToya Pringle Sugar Rodgers Asjha Jones

Temi Fagbenle

19 Sonja Tate (also 10)

20

Tamika (Williams) Raymond Charde Houston (also 24) Renee Montgomery (also 21 & 24) Núria Martínez (also 11) Tricia Liston

21 Charmin Smith Tamara Moore Jacqueline Batteast Nicky Anosike Reshanda Gray Renee Montgomery (also 20 & 24)

22 Betty Lennox Monica Wright Plenette Pierson

23 Georgia Schweitzer Amber Jacobs Maya Moore

24 Kristin Folkl Amanda Lassiter Charde Houston (also 20) Renee Montgomery (also 20 & 21) Keisha Hampton

25 Marla Brumfield Svetlana Abrosimova

30 Katie Smith (also 14) Anna DeForge Tanisha Wright

31 Michele Van Gorp Asia Taylor

32 Adia Barnes Shaunzinski Gortman LaToya Thomas Rebekkah Brunson

33 Janell Burse Seimone Augustus

34 Lynn Pride Adrian Williams Navonda Moore Tasha Humphrey **Damiris Dantas** Sylvia Fowles

35 Annie La Fleur

40 Keitha Dickerson Jordan Adams

42 Tiffany Stansbury

44 Angie Potthoff Kristen Mann Gabriela Marginean

45 Gwen Slaughter Noelle Quinn

51 Anna Cruz Sydney Colson

52 Val Whiting-Raymond Kristen Rasmussen

55 Sheri Sam Vanessa Hayden

81 Alaina Coates

92 **Damiris Dantas**

99 Hamchétou Maïga-Ba

The following significant transactions occurred on these dates in the history of the Minnesota Lynx

1998

SEPTEMBER 15

The WNBA allocated the first player to the Minnesota entry: Stanford forward Kristin Folkl.

NOVEMBER 17

Hired Brian Agler as head coach and general manager.

DECEMBER 3

Hired Kelly Kramer and Heidi VanDerveer as assistant coaches.

1999

APRIL 6

Selected four players in the 1999 WNBA Expansion Draft: Forward Brandy Reed (Phoenix Mercury), guard Kim Williams (Utah Starzz), forward Octavia Blue (Los Angeles Sparks) and forward Adia Barnes (Sacramento Monarchs).

The WNBA allocated forward Katie Smith to Minnesota.

MAY 4

Selected five players in the 1999 WNBA Draft: Columbus Quest guard Tonya Edwards (first round, seventh overall). WNBL forward Trisha Fallon (second round, 19th overall).Columbus Quest forward Andrea Lloyd Curry (third round, 31st overall), Columbus Quest guard Sonia Tate (fourth round, 43rd overall and Columbus Quest forward Angie Potthoff (fourth round, 49th overall),

The WNBA allocated guard Jamie Redd, forward Carol Ann Shudlick, forward Charmin Smith, guard Itoro Umoh and forward DeMya Walker to Minnesota.

MAY 17

Waived guard Jamie Redd and forward Carol Ann Shudlick.

MAY 19

Waived guard Itoro Umoh and forward DeMya Walker.

MAY 21

Waived forward Octavia Blue.

The WNBA allocated quard Annie LaFleur to Minnesota.

The WNBA allocated guard Shelley Sandie to Minnesota.

Waived quard Kim Williams.

JUNE 9

Waived guard Shelley Sandie.

OCTOBER 27

Traded forward Adia Barnes, guard Tonya Edwards and forward Trisha Fallon to the Phoenix Mercury for center Marlies Askamp, forward Angela Aycock and guard Kristi Harrower.

DECEMBER 15

Seattle selected two Lynx players in the 2000 WNBA Expansion Draft: forward Angela Aycock (third round, 10th overall) and forward Charmin Smith (sixth round, 23rd overall).

2000

FEBRUARY 18

Traded forward Brandy Reed to the Phoenix Mercury for a first-round draft pick (fifth overall) in the 2000 WNBA Draft.

Traded center Marlies Askamp to the Miami Sol for a firstround pick (10th overall), a second-round pick (24th overall) and a fourth-round pick (56th overall) in the 2000 WNBA Draft.

Selected eight players in the 2000 WNBA Draft: Tulane quard Grace Daley (first round, fifth overall), Louisiana Tech quard Betty Lennox (first round, sixth overall), UCLA forward Maylana Martin (first round, 10th overall), Rice guard Marla Brumfield (second round, 22nd overall), Texas Tech forward Keitha Dickerson (second round, 24th overall), Oklahoma forward Phylesha Whaley (third round, 38th overall), St. Joseph's center Jana Lichnerova (fourth round, 54th overall) and Columbus Quest forward Shanele Stires (fourth round, 56th overall).

MAY 3

The WNBA allocated center Marta DeSouza Sobral, forward Dale Hodges, forward Elena Paparazzo, guard Kate Pave and guard Kim Smallwood to Minnesota.

Waived forward Dale Hodges and center Jana Lichnerova.

MAY 11

Waived center Marta DeSouza Sobral, forward Elena Paparazzo, guard Kim Smallwood and forward Phylesha

MAY 28

Placed forward Angie Potthoff (plantar fasciitis, right foot) on the Injured List.

JULY 1

Placed forward Andrea Lloyd Curry (torn ACL, left knee) on the Injured List: activated forward Angie Potthoff from the Injured List.

JULY 5

Placed guard Sonja Tate (osteoarthritis, right knee) on the Injured List; signed forward Angela Aycock to a seven-day contract.

JULY 19

Signed forward Angela Avcock for the remainder of the season

SEPTEMBER 18

Traded guard Grace Daley to the New York Liberty for a first-round pick (12th overall) in the 2001 WNBA Draft.

2001

FEBRUARY 20

Traded forward Kristin Folkl and a first-round draft pick (12th overall) in the 2001 WNBA Draft to the Portland Fire for forward Lynn Pride and center Michele Van Gorp.

APRIL 17

Traded guard Annie Burgess (formerly LaFleur) to the Washington Mystics for a second-round draft pick (28th overall) in the 2001 WNBA Draft.

APRIL 20

Selected five players in the 2001 WNBA Draft: Connecticut forward Svetlana Abrosimova (first round, seventh overall). The Master's College quard Erin Buescher (second round. 23rd overall), Tulane center Janell Burse (second round, 28th overall). Florida quard Tombi Bell (third round, 39th overall) and Iowa State guard Megan Taylor (fourth round, 55th overall): traded guard Marla Brumfield to the Miami Sol for the draft rights to guard Georgia Schweitzer (second round. 21st overall): acquired forward Val Whiting-Raymond from the Detroit Shock for a second-round pick (22nd overall) in the 2002 WNBA Draft.

APRIL 25

Waived forward Angela Aycock.

APRIL 30

The WNBA allocated forward Jo Hill to Minnesota.

Waived guard Tombi Bell and forward Angie Potthoff.

MAY 18

Placed guard Sonia Tate on the Suspended List.

MAY 24

Waived forward Keitha Dickerson.

MAY 25 Waived guard Megan Taylor.

MAY 27

Waived forward Andrea Lloyd Curry and guard Sonia Tate: placed forward Jo Hill on the Suspended List: placed forward Svetlana Abrosimova (tarsal dislocation of the second metatarsal, left foot) and Shanele Stires (lower back strain) on the Injured List.

JUNE 13

Placed quard Kristi Harrower (torn ACL and sprained MCL, left knee) on the Injured List; activated forward Shanele Stires from the Injured List; waived forward Jo Hill.

JUNE 21

Placed guard Betty Lennox (strained left hip capsule) on the Injured List; activated forward Svetlana Abrosimova from the Injured List.

AUGUST 4

Placed forward Val Whiting-Raymond (sprained right ankle)

on the Injured List: activated quard Betty Lennox from the Injured List.

AUGUST 12

Placed forward Shanele Stires (plantar fasciitis, right foot) on the Injured List; activated forward Val Whiting-Raymond.

2002

APRIL 19

Selected three players in the 2002 WNBA Draft: Connecticut forward Tamika Williams (first round, six overall), lowa guard Lindsey Meder (third round, 38th overall) and Old Dominion quard Sharron Francis (fourth round, 54th overall); traded forward Erin Buescher and forward Maylana Martin to the Charlotte Sting for the draft rights to quard Shaunzinski Gortman (first round, ninth overall).

APRIL 25

The WNBA allocated the following players to Minnesota: forward ShaRae Mansfield: forward Lauri McIntosh, center Chana Perry and quard Sonia Tate.

Waived quard Shárron Francis, forward ShaRae Mansfield and forward Lauri McIntosh.

The WNBA allocated forward Angelina Wolvert to Minnesota.

MAY 12

Waived guard Kate Paye.

MAY 24

Waived forward Angelina Wolvert; placed guard Kristi Harrower (left knee surgery) and guard Lindsey Meder (torn ACL, right knee) on the Injured List; placed center Chana Perry on the Priority Assignment List: placed guard Sonia Tate on the Suspended List.

JUNE 4

Placed center Michele Van Gorp (tendinitis, left ankle) on the Injured List; activated guard Kristi Harrower from the Injured List.

JUNE 11

Acquired guard Tamara Moore from the Miami Sol in exchange for quard Betty Lennox.

JUNE 13

Acquired the Miami Sol's second-round selection in the 2003 WNBA Draft in exchange for a 2003 first-round draft pick, completing the Tamara Moore-Betty Lennox trade from June 11.

JUNE 21

Placed forward Val Whiting-Raymond (lower back spasms) on the Injured List; activated center Michele Van Gorp from the Injured List.

JUNE 25

Waived forward Val Whiting-Raymond.

JULY 16

Relieved Brian Agler of his duties as head coach, while retaining him as general manager; promoted assistant coach Heidi VanDerveer to head coach for the remainder of the 2002 WNBA season

2003

JANUARY 21

Named Suzie McConnell Serio head coach

FEBRUARY 21

Named Nancy Darsch assistant coach.

Selected forward Sheri Sam (Miami Sol) in the 2003 WNBA Dispersal Draft.

APRIL 25

Selected three players in the 2003 WNBA Draft: Georgia quard Teresa Edwards (second round, 14th overall), New Mexico center Jordan Adams (second round, 18th overall) and Drake center Carla Bennett (third round, 29th overall); hired Carolyn Jenkins as an assistant coach.

APRIL 30

E-signed forward Lynn Pride; signed 2003 WNBA Draft picks: center Jordan Adams and center Carla Bennett: signed free agent Sonia Chase: forward Shanele Stires announced her retirement from the WNBA.

Re-signed guard Katie Smith and guard Georgia Schweitzer; signed guard Teresa Edwards, a 2003 WNBA Draft pick; signed free agent forwards LaTonya Sims and forward Gwen Slaughter.

MAY 2

Signed free agent center Carolyn Moos.

Re-signed forward Syetlana Abrosimova

MAY 5

Signed forward Sheri Sam.

MAY 7

Waived center Chana Perry (Suspended List), forward LaTonya Sims and guard Sonja Tate (Suspended List).

Re-signed center Janell Burse: waived center Carla Bennett and quard Lindsev Meder.

Re-signed center Michele Van Gorp: waived center Carolyn Moos.

MAY 16

Re-signed guard Kristi Harrower.

Acquired a third round draft choice in the 2004 WNBA Draft from the Detroit Shock in exchange for guard Tamara Moore.

MAY 20

Waived guard Sonia Chase and forward Gwen Slaugher.

Placed guard Georgia Schweitzer (meniscal contusion, right knee) on the Injured List.

JUNE 1

Placed forward Jordan Adams (strained lower back) on the Injured List: activated guard Georgia Schweitzer.

Waived forward Lynn Pride: activated forward Jordan Adams.

2004

JANUARY 6

Selected guard Helen Darling (Cleveland Rockers) in the 2004 WNBA Dispersal Draft.

APRIL 15

Traded center Janell Burse and forward Sheri Sam to the Seattle Storm for forward Amanda Lassiter and a first-round draft pick (sixth overall) in the 2004 WNBA Draft.

APRIL 16

Re-signed forward Tamika Williams.

APRIL 17

Selected five players in the 2004 WNBA Draft: Kansas State forward Nicole Ohlde (first round, sixth overall). Florida center Vanessa Hayden (first round, seventh overall), Tennessee guard Tasha Butts (second round, 20th overall), Boston College guard Amber Jacobs (third round, 33rd overall) and West Virginia guard Kate Bulger (third round, 38th overall).

APRIL 23

Signed 2004 WNBA Draft picks forward Nicole Ohlde, center Vanessa Havden, guard Tasha Butts, guard Amber Jacobs and quard Kate Bulger: signed free-agent guard Chanel Wright-Green: quard Georgia Schweitzer announced her retirement from the WNBA.

APRIL 24

Re-signed center Michele Van Gorp.

Re-signed guard Katie Smith; signed guard Helen Darling; signed free agent forward Gwen Slaughter.

MAY 6

Waived guard Chanel Wright-Green.

Signed free-agent forward Stacey Lovelace-Tolbert.

MAY 12

Waived forward Jordan Adams.

MAY 17

Waived quard Kate Bulger.

MAY 18

Waived guard Shaunzinski Gortman.

Claimed guard Nuria Martinez off waivers from Sacramento and placed her on the Injured List (strained hamstring): placed center Vanessa Hayden (fractured right ankle) on the Injured List: placed forward Svetlana Abrosimova on the Suspended List.

MAY 28

Placed forward Gwen Slaughter on the Injured List: activated center Vanessa Havden.

JUNE 7

Waived forward Gwen Slaughter; placed center Michele Van Gorp (stress reaction, left foot) on the Injured List: activated forward Svetlana Abrosimova from the Suspended List.

JULY 16

Transferred guard Nuria Martinez from the Injured List to the Suspended List.

JULY 28

Placed guard Katie Smith (contusion to the lateral compartment of her right knee) on the Injured List; activated center Michele Van Gorp.

AUGUST 31

Placed center Michele Van Gorp (stress fracture, left foot) on the Injured List.

AUGUST 31

Signed free-agent forward Gwen Slaughter.

2005

MARCH 16

Signed free-agent center Petra Uihelvi.

APRIL 1

Signed free-agent guard April McDivitt.

APRIL 4

Re-signed forward Svetlana Abrosimova.

APRIL 5

Signed free-agent guards Susan King Borchardt and Tamia Williams.

APRIL 6

Selected three players in the 2005 WNBA Draft: California-Santa Barbara forward Kristen Mann (first round, 11th overall). Notre Dame forward Jacqueline Batteast (second round, 17th overall) and Georgia guard Monigue Bivins (third round, 37th overall).

APRIL 11

Re-signed guard Kristi Harrower.

APRIL 28

Waived guard Monigue Bivins.

Re-signed forward Stacey Lovelace: waived guard Tamia Williams.

MAY 13

Waived guard April McDivitt.

MAY 15

Waived center Petra Uihelyi.

MAY 19

Waived guard Tasha Butts.

MAY 20

Placed quards Susan King Borchardt (plantar fasciitis, left foot) and Nuria Martinez (torn plantar fascia, left foot) on the Injured List.

JUNE 11

Placed forward Jacqueline Batteast (hyperextended left knee) on the Injured List: activated guard Susan King Borchardt.

JUNE 22

Placed guard Susan King Borchardt (plantar fasciitis, left foot) on the Injured List; activated forward Jacqueline Batteast.

Waived guard Susan King Borchardt; placed forward Kristen Mann (anterior tibialis tendinitis, left foot) on the Injured List: activated guard Nuria Martinez.

JULY 8

Placed guard Nuria Martinez on the Suspended List.

Signed free-agent guard Tynesha Lewis to a seven-day contract.

Placed forward Jacqueline Batteast (hyperextended left knee) on the Injured List: activated forward Kristen Mann.

JULY 24

Signed guard Tynesha Lewis for the rest of the season.

JULY 30

Traded guard Katie Smith and a 2006 second-round pick to the Detroit Shock for guards Chandi Jones and Stacey Thomas and a 2006 first-round pick.

JULY 31

Placed guards Tynesha Lewis (plantar fasciitis, left foot) and Stacey Thomas (strained right hip flexor) on the Injured List; activated forward Jacqueline Batteast.

AUGUST 10

Placed forward Jacqueline Batteast (hyperextended left knee) on the Injured List; activated guard Tynesha Lewis.

2006

FEBRUARY 1

Signed free-agent forward Adrian Williams.

Re-signed free-agent guard Tynesha Lewis matching an offer sheet tendered by Sacramento.

MARCH 7

Re-signed free-agent forward Tamika Williams.

APRIL 5

Selected the following players in the 2006 WNBA Draft:

Louisiana State quard Seimone Augustus (1st round, 1st overall). Utah guard Shona Thorburn (1st round, 7th overall) and Notre Dame quard Megan Duffy (3rd round, 31st overall).

Acquired forward Ambrosia Anderson (2nd round, 17th overall) and a 2nd-round selection in the 2007 WNBA Draft from Detroit in exchange for forward Jacqueline Batteast and a 2007 3rd-round choice.

APRIL 7

Signed guard Shona Thorburn.

APRIL 14

Signed forward Ambrosia Anderson.

Signed free-agent forward Brittany Davis.

APRIL 19

Signed guard Seimone Augustus.

APRIL 21

Named Susan Yow assistant coach.

APRIL 23

Signed guard Megan Duffy.

MAY 9 Waived forward Ambrosia Anderson.

MAY 18

Waived forward Brittany Davis and guard Jess Strom.

JULY 23

Announced the resignations of head coach Suzie McConnell Serio and assistant coach Susan Yow. Named Carolyn Jenkins interim head coach for the remainder of the season.

JULY 25

Named Jim Lewis assistant coach.

DECEMBER 23

Named Don Zierden head coach, Named Teresa Edwards. Carolyn Jenkins and Ed Prohofsky as assistant coaches.

2007

JANUARY 8

Select forward/center Tangela Smith in the dispersal draft from the Charlotte Sting.

JANUARY 12

Guard Tynesha Lewis announces her retirement.

FEBRUARY 14

Acquired a second round pick (23rd overall) in the 2007 WNBA Draft in exchange for Forward Adrian Williams.

FEBRUARY 21

Re-signed forward Svetlana Abrosimova to a one-vear contract.

MARCH 28

Signed free-agent center Katryna Gaither.

Acquired Lindsev Harding, the first pick in the 2007 WNBA Draft, in exchange for forward/center Tangela Smith.

Selected four players in the 2007 WNBA Draft: UCLA guard Noelle Quinn (first-round, fourth overall), USC quard Eshaya Murphy (second-round, 15th overall), Stanford center Brooke Smith (second round, 23rd overall) and Boston College forward Kathrin Ress (second round, 24th overall).

APRIL 19

Signed free agent guard Navonda Moore to a contract.

Signed guard Lindsey Harding.

APRIL 26

Waived guard Megan Duffy and forward Brooke Smith.

Signed free-agent guard Kiesha Brown.

Waived forward Katryna Gaither and guard Shona Thorburn.

MAY 18

Waived guard Chandi Jones.

MAY 25

Waived quard Kiesha Brown; signed free-agent forward Tiffany Stansbury.

AUGUST 6

Placed forward Kathrin Ress on the Suspended List.

AUGUST 7

Signed free-agent guard Megan Duffy.

2008

JANUARY 2

Named Julie Plank assistant coach.

FEBRUARY 6

Atlanta selected Kristen Mann in the 2008 Expansion Draft.

FEBRUARY 7

Named Jennifer Gillom assistant coach.

Signed free-agent guard Anna DeForge.

FEBRUARY 21

Re-signed guard Navonda Moore.

MARCH 3

Re-signed center Nicole Ohlde.

Signed free-agent guard Caroline Williams.

MARCH 14

Acquired Kristen Rasmussen from Connecticut Sun in exchange for forward Tamika Raymond.

Signed free-agent guard Ashley Awkward.

MARCH 24

Signed free-agent guards Megan Vogel and Monigue Martin.

MARCH 26

Signed free-agent forward Tamara Bowie.

MARCH 28

Signed free-agent forward Chloe Kerr.

APRIL 9

Selected the following players in the 2008 WNBA Draft: Guard Candice Wiggins (1st-round, 3rd overall), center Nicky Anosike (2nd round, 16th overall) and forward Charde Houston (3rd round, 30th overall).

APRIL 16

Re-signed guard Navonda Moore.

APRIL 18

Re-signed free-agent center Vanessa Hayden-Johnson.

Signed free-agent forward Alvine Mendeng, free-agent center Marita Payne and free-agent guard Brittney Vaughn.

APRIL 29

Waived guard Monigue Martin.

MAY 2

Re-signed forward Tiffany Stansbury: claimed guard Crystal Smith off waivers from Houston; waived guard Ashley Awkward, center Marita Payne, quard Megan Vogel and quard Caroline Williams.

MAY 8

Waived center Chloè Kerr.

MAY 12

Waived quard Brittney Vaughn.

MAY 13

Waived forward Tamara Bowie.

MAY 15

Waived forwards Alvine Mendeng and Tiffany Stansbury.

MAY 16

Placed forward Kathrin Ress on the Suspended List.

MAY 18

Waived guard Crystal Smith; claimed guard Sharnee Zoll off waivers from Los Angeles.

JUNE 22

Acquired forward LaToya Thomas from Detroit in exchange for guard Eshaya Murphy.

JUNE 26

Waived quard Sharnee Zoll.

NOVEMBER 18

Named Jim Petersen assistant coach

DECEMBER 8

Selected guard Roneeka Hodges (4th overall) in the WNBA Dispersal Draft.

2009

JANUARY 9

Waived forward Kristen Rasmussen.

JANUARY 30

Aguired Guard Kelly Miller and Forward LaToya Pringle from the Phoenix Mercury in exchange for Forward Nicole Ohlde: Traded Center Vanessa Hayden-Johnson to the Los Angeles Sparks in exhange for Forward/Center Christi Thomas; Acquired the number nine and 15th overall picks in the 2009 WNBA Draft from the Washington Mystics in exchange for Guard Lindsay Harding, the 20th overall pick in the 2009 WNBA Draft and a second-round pick in the 2010 WNBA Draft.

APRIL 9

Drafted the following players in the 2009 WNBA Draft: Guard Renee Montgomery (1st-round, 4th overall), center Quanitra Hollingsworth (1st-round, 9th overall), forward Rashanda McCants (2nd-round, 15th overall) and guard Emily Fox (3rd-round, 30th overall).

APRIL 22

Waived guard Navonda Moore.

In a three-way deal, traded Noelle Quinn to Los Angeles in exchange for New York's 2010 first round pick and Raffaella Masciadri from the Sparks.

Renounced the rights to Kristi Harrower.

Signed restricted free-agent Roneeka Hodges.

MAY 11 MAY 30

Signed Kamesha Hairston and Aisha Mohammed.

Waived Kamesha Hairston and Aisha Mohammed

JUNE 1 Signed Tye'sha Fluker.

JUNE 3

Announced that Don Zierden has stepped down as head coach and Ed Prohofsky as assistant coach; Named Jen Gillom new head coach.

JUNE 4

Hired Jim Davis as assistant coach.

Waived Anna DeForge, Tye'sha Fluker and Emily Fox.

JULY 17

Signed Tasha Humphrey: Waived Christi Thomas.

JULY 26

Signed Anna Montanana: Waived LaTova Pringle.

DECEMBER 8

Named Cheryl Reeve head coach.

DECEMBER 14

Selected Rebekkah Brunson in the Dispersal Draft involving former Sacramento Monarhos players.

2010

JANUARY 12

Acquired Lindsay Whalen and the No. 2 overall selection in the 2010 WNBA Draft from Connecticut in exchange for Renee Montgomery and the first overall choice in the 2010 WNBA Draft.

FEBRUARY 9

Re-signed Seimone Augustus to a four-year contract.

FEBRUARY 16

Withdrew qualifying offer to Tasha Humphrey.

FEBRUARY 17

Signed free-agent forward Hamchetou Maiga-Ba.

FEBRUARY 19

Traded Roneeka Hodges to San Antonio in exchange for the right to swap second round picks in the 2011 WNBA Draft.

Drafted the following players in the 2010 WNBA Draft: Guard Monica Wright (1st-round, 2nd Overall) and forward Gabriela Marginean (3rd-round, 26th Overall); Drafted Nebraska's Kelsev Griffin (3rd Overall), then traded her to Connecticut in exchange for 2011 First and Second Round picks.

Signed guard Monica Wright and forward Gabriela Marginean.

APRIL 19

Signed guard Nuria Martinez.

APRIL 21

Named Shelley Patterson Manager of Advanced Scouting and Player Development.

APRIL 22

Signed free-agent cetner Jessica Adair, free-agent forwards Ashley Ellis-Milan and Vanessa Gidden and free-agent quard Brittany McCoy.

MAY 14

Placed Rebekkah Brunson on Suspended List

MAY 24

Reinstrated Rebekkah Brunson from the Suspended List: Waived forard Gabriela Marginean

JULY 26

Acquired quard/forward Alexis Hornbuckle from the Tulsa Shock in exchange for Rashanda McCants.

AUGUST 3

Signed forward Kristen Mann; Waived guard Nuria Martinez

AUGUST 12

Signed guard Lindsay Whalen to a multi-year contract extension

AUGUST 18

Placed center Nicky Anosike on the Suspended List: Resigned center Jessica Adair.

2011

FEBRUARY 1

Re-signed center Jessica Adair

FEBRUARY 18

Signed free-agent forward/center Taj McWilliams-Franklin

APRIL 9

Acquired Washington's 2012 first-round pick in exchange for center Nicky Anosike

APRIL 11

Added five players in the 2011 WNBA Draft: Selected Maya Moore (1st overall), Amber Harris (4th overall) and Kachine Alexander (26th overall): traded the 13th overall selection (Jessica Breland) to New York in exchange for the 22nd overall pick (Angel Robinson) and New York's 2012 secondround pick; traded the 14th overall selection (Felicia Chester) to Atlanta in exchange for Rachel Jarry (18th overall pick) and Atlanta's 2012 second-round selection

APRIL 14

Signed forward Maya Moore

APRIL 15

Signed guard Angel Robinson

APRIL 20

Signed forward Amber Harris

APRIL 27

Signed guard Kachine Alexander

Waived forward Hamchetou Maiga-Ba

Acquired the right to swap 3rd-round choices in the 2012 WNBA Draft From New York in exchange for center Quanitra Hollingsworth.

MAY 27

Waived Kachine Alexander and Angel Robinson.

Signed Rebekkah Brunson to a multi-vear contract extension.

2012

JANUARY 23

Re-signed center Taj McWilliams-Franklin.

JANUARY 26

Re-signed center Jessica Adair.

FEBRUARY 2

Acquired Phoenix's 2013 second-round pick in exchange for quard Alexis Hornbuckle.

FEBRUARY 10

Re-signed guard Candice Wiggins.

FEBRUARY 13

Signed free agent guard Erin Thorn.

FEBRUARY 28

Acquired Phoenix's 2012 second-round pick (18th overall) in exchange for forward Charde Houston and Minnesota's second-round pick (24th overall).

APRIL 16

Selected six players in the 2012 WNBA Draft, including: Devereaux Peters (3rd overall), Damiris Dantas (12th overall), Julie Wojta (18th overall), Kayla Standish (19th overall), Nika Baric (20th overall) and Jacki Gemelos (31st overall).

APRIL 21

Signed free agent Jasmine Lee.

APRIL 23

Signed Julie Woita.

APRIL 25

Signed free agent Porsche Poole.

APRIL 27

Signed free agent Tavelyn James and Brittany Rayburn.

Signed free agent Queralt Casas, Additionally, signed draft picks Devereaux Peters and Kayla Standish.

MAY 3

Waived Porsche Poole.

MAY 6

Waived Tayelyn James, Jasmine Lee and Kayla Standish,

MAY 11

Waived guard Brittany Rayburn.

MAY 16

Waived guard Queralt Casas and forward Julie Wojta.

JULY 9

Signed forward Julie Woita to a seven-day contract.

AUGUST 17

Waived forward Julie Woita.

DECEMBER 5

Re-signed head coach Cheryl Reeve to a multi-year contract extension.

2013

JANUARY 11

Waived guard Erin Thorn.

FEBRUARY 1

Re-signed center Jessica Adair.

FEBRUARY 11

Signed guard/forward Rachel Jarry.

MARCH 1

In three-team trade, traded Candice Wiggins to Tulsa in exchange for forward/center Janel McCarville from New York and Tulsa's 2014 second-round pick.

2014

MARCH 20

Matched the Seattle Storm's offer sheet to restricted freeagent guard Monica Wright.

Re-signed center Janel McCarville to a multi-year contract.

APRIL 2

Signed center Damiris Dantas.

APRIL 7

Signed center Waltiea Rolle.

APRIL 15

Executed a sign-and-trade deal with New York, sending quard Sugar Rodgers to the Liberty in exchange for the right to swap third-round picks in the 2015 WNBA Draft.

APRIL 15

Signed free agent guard Tan White.

APRIL 21

Signed guard Christina Foggie.

APRIL 22

Signed forward Tricia Liston and center Asva Bussie.

APRIL 27

Signed forward Asia Taylor.

APRIL 27

Signed guard Theairra Taylor to a training camp contract.

Waived Asya Bussie and Theairra Taylor.

MAY 14 Waived center Waltiea Rolle.

MAY 24 Waived guard Lindsey Moore and signed guard Nadirah McKenith

AUGUST 16

Signed All-star forward Rebekkah Brunson to a multi-year contract extension.

2015

FEBRUARY 4

Signed guard Nika Baric.

FEBRUARY 6

Re-signed guard Nadirah McKenith.

APRIL 17

Waived quard Nadirah McKenith.

APRIL 22

Re-signed forward Amber Harris.

APRIL 27

Signed forward Reshanda Gray.

APRIL 27

Signed foward Shae Kelley.

MAY 13

Aquired Connecitcut's Asjha Jones in exchanged for Minnesota's 2016 2nd-round draft pick.

Center Janel McCarville informed the team she would not play in the 2015 WNBA season.

MAY 13

Signed guard Darxia Morris.

MAY 14

Signed forward Asiha Jones.

MAY 16

Signed guard Jennifer O'Neil.

MAY 22

Waived guard Darxia Morris.

MAY 31

Waived foward Amber Harris.

JUNE 2

Waived forwards Shae Kelley and Asia Taylor.

Aguired Seattle guard Renee Montgomery along with Seattle's 2016 second round draft pick in exchange for Monica Wright.

JULY 22

Waived guard Jennifer O'Neill.

JULY 27

Acquired center Chicago's center Sylvia Fowles along with Chicago's 2016 second round draft pick in a three-team deal that sent Damiris Dantas, Reshanda Gray and its 2016 first round pick to the Atlanta Dream.

JULY 28

Signed forward Shae Kelley to a seven-day contract.

AUGUST 11

Signed Forward Shae Kelley for remainder of season.

SEPTEMBER 2

Signed guard Kalana Greene.

2016

FEBRUARY 2

Re-signed free-agent center Sylvia Fowles.

FEBRUARY 2

Executed a sign-and-trade deal with Indiana, sending restricted free agent Devereaux Peters to the Fever in exchanged for forward Natasha Howard.

FEBRUARY 2

Re-signed free agent guard Renee Montgomery.

FEBRUARY 25

Signed guard Katerina Elhotova.

MARCH 9

Signed center Porsha Roberts.

MARCH 30

Signed quard Courtney Clements and forward Keisha Hampton.

APRIL 14

Selected the following players in the 2016 WNBA Draft: Guard Jazmon Gwathmey (2nd round, 14th overall), forward Bashaara Graves (2nd round, 22nd overall) and forward Temi Fagbenle (3rd round, 35th overall).

APRIL 14

Acquired guard Jia Perkins from San Antonio in exchange for guard Jazmon Gwathmey.

APRIL 19

Signed forward Bashaara Graves.

APRIL 19

Waived forward Tricia Liston.

APRIL 20

Signed forward Courtney Williams.

APRIL 24

Signed free-agent guard Sydney Wallace and free-agent forward Kaili McLaren to one-year contracts.

MAY 3

Waived forward Kaili McLaren.

MAY 6

Re-signed center Janel McCarville.

MAY 6

Waived guards Nika Baric and Courtney Clements.

Waived guard Sydney Wallace and forward Courtney Williams.

MAY 12

Waived center Porsha Roberts.

Waived forward Bashaara Graves

JULY 1

Signed forward Bashaara Graves to seven-day contract.

Signed forward Bashaara Graves to second seven-day contract.

IIII Y 17

Signed forward Nneka Enemkpali to a seven-day contract.

Re-signed free agent guard Anna Cruz.

SEPTEMBER 15

Signed guards Seimone Augustus and Lindsay Whalen to multi-vear contract extensions.

2017

JANUARY 27

Jim Petersen steps down as associate head coach.

Signed veteran free-agent Plenette Pierson.

FEBRUARY 17

Renounced its rights to forward Rachel Jarry.

MARCH 2

Hired James Wade as assistant coach.

APRIL 18

Signed Chinese forward Shao Ting.

APRIL 19

Signed forward Keyona Hayes.

APRIL 20

Signed first-round draft pick Alexis Jones (12th overall).

APRIL 28

Waived forward Keyona Hayes.

Waived forwards Chantel Osahor and Breanna Richardson and quard Moriah Mack.

MAY 12

Waived forward Shao Ting.

AUGUST 28

Signed free-agent forward Cecilia Zandalasini for the rest of the season.

SEPTEMBER 1

Signed center Sylvia Fowles to a two-year contract extension.

DECEMBER 28

Signed Head Coach Cheryl Reeve to a multi-year contract

and named Clare Duwelius Assistant General Manager. Assistant Coaches Shelley Patterson and Walt Hopkins agreed to multi-year contract extensions.

2018

FEBRUARY 1

Re-signed forward Rebekkah Brunson.

FEBRUARY 7

Acquired a 2018 2nd-round draft pick (17th overall) and the right to swap 1st-round draft picks in 2019 from the Seattle Storm in exchange for forward Natasha Howard.

FEBRUARY 7

Re-signed forward Cecilia Zandalasini.

FEBRUARY 7

Signed free agent forwards Lynetta Kizer and Endy Miyem.

Signed free-agent guard Tanisha Wright to a two-year

APRIL 12

Selected the following players in the 2018 WNBA Draft: Center Ji-Su Park (2nd round, 17th overall), guard Kahlia Lawrence (2nd round, 24th overall) and quard Carlie Wagner (3rd round, 36th overall).

APRIL 12

Acquired the rights to forward Jill Barta (3rd round, 32nd overall) and a 2nd-round pick in

the 2019 WNBA Draft from Las Vegas in exchange for the rights to center Ji-Su Park and guard Kahlia Lawrence.

APRIL 17

Signed forward Jill Barta and guard Carlie Wagner to threeyear contracts; signed free agent forwards G'mrice Davis and Camille Zimmerman and free-agent center Vionise PierreLouis to one-year contracts.

MAY 4

Waived forward G'mrice Davis.

MAY 5

Signed free-agent forward Jillian Alleyne to a one-year contract.

Waived forwards Jill Barta and Breanna Richardson and center Vionise Pierre-Louis.

MAY 14

Waived forward Camille Zimmerman.

MAY 15

Waived forward Jillian Alleyne and guard Carlie Wagner.

MAY 17 139



Waived forward Endy Miyem.

JUNE 6

Re-sign forward Endy Miyem.

JUNE 30

Waived forward Lynetta Kizer.

JULY 5

Re-signed forward Lynetta Kizer to a seven-day contract.

JULY 12

Signed free agent forward Erlana Larkins to a seven-day contract.

JULY 19

Signed forward Erlana Larkins to a second seven-day contract.

JULY 30

Signed forward Erlana Larkins for the remainder of the 2018 season.

AUGUST 13

Waived forward Endy Miyem.

AUGUST 14

Signed guard Sydney Colson for the remainder of the season.

AUGUST 19

Signed guard Danielle Robinson to a one-year contract extension.

2019

FEBRUARY 1

Signed free agent forward Karima Christmas-Kelly.

FEBRUARY 2

Re-signed guard Seimone Augustus.

FEBRUARY 8

Signed restricted free agent forward Damiris Dantas.

FEBRUARY 21

Signed free agent forward Jillian Alleyne to the team's training camp roster.

FEBRUARY 28

Re-signed free agent forward Erlana Larkins and signed forward Kelsey Griffin.

MARCH 14

Hired Plenette Pierson as an assistant coach and elevated assistant coach Walt Hopkins to full-time assistant coach.

APRIL 10

Drafted Napheesa Collier (sixth), Jessica Shepard (16th), Natisha Hiedeman (18th), Cierra Dillard (20th) and Kenisha

Bell (30th). Minnesota acquired guard Lexie Brown in a trade with the Connecticut Sun for draft rights to 18th overall pick Hiedeman.

APRIL 11

Traded guard Tanisha Wright to the New York Liberty for a second round pick in the 2020 WNBA Draft.

APRII 2

Acquired guard Odyssey Sims from the Los Angeles Sparks in exchange for guard Alexis Jones.

ADDII 04

Finalized the 2019 training camp roster by signing forward Shao Ting and guard Taylor Emery.

April 30

Hired Will Dunn as the team's video coordinator.

MΔY

Hired Sloane Martin as the team's radio play-by-play broadcaster.

HISTORIC DATES

1998

APRIL 22

The WNBA announced that the league's Operating Committee voted to add two expansion teams-to be operated by the Minnesota Timberwolves and Orlando Magic—for the 1999 season. The teams were granted upon the condition that they each secure pledges for at least 5,000 season tickets prior to September 1.

JUNE 22

The Minnesota WNBA entry announced it would donate \$1 from every paid ticket from the 1999 season to breast cancer research in Minnesota.

SEPTEMBER 1

The Minnesota WNBA entry announced it surpassed 6,000 season ticket deposits.

SEPTEMBER 15

The WNBA allocated the first player to the WNBA Minnesota entry: Stanford forward Kristin Folkl.

NOVEMBER 17

Hired Brian Agler as head coach and general manager.

DECEMBER 3

Hired Kelly Kramer and Heidi VanDerveer as assistant coaches.

DECEMBER 5

Minnesota Lynx name is unveiled along with the team's logo at the Burnsville (MN) Mall. The logo is a sharp-eyed Lynx growling over the WNBA multi-colored basketball. The Lynx logo shares the same blue, silver and green team colors as the Minnesota Timberwolves

1999

APRIL 2

The Minnesota Lynx Blue Ribbon Committee, the Lynx' goodwill ambassadors, announced that the Allina Foundation and the Minnesota Department of Health's Breast and Cervical Cancer Control program would be the recipients of the team's fundraising efforts for breast cancer research.

Selected four players in the 1999 WNBA Expansion Draft: forward Brandy Reed (Phoenix Mercury), guard Kim Williams (Utah Starzz), forward Octavia Blue (Los Angeles Sparks) and forward Adia Barnes (Sacramento Monarchs).

APRIL 11

Minnesota Lynx players Kristin Folkl and Kim Williams, along with Lynx broadcast members Lea B. Olsen and Michele Tafoya, unveil the team's home and away jerseys at the Minnesota Timberwolves game against the Detroit Pistons.

MAY 1

Single-game and exhibition game tickets go on sale. The Lynx announced broadcast teams and television schedules, Locally, Midwest Sports Channel will broadcast six games, while ESPN and Lifetime will each nationally broadcast one game. The MSC broadcast team is comprised of Lea B. Olsen and Michele Tafoya. KFAN-AM

1130 will be the radio home for all Lynx games, with Sean Grande serving as the team's broadcaster.

The WNBA allocated forward Katie Smith to Minnesota

MAY 4

Selected five players in the 1999 WNBA Draft: Columbus Quest guard Tonya Edwards (first round, seventh overall), WNBL forward Trisha Fallon (second round, 19th overall), Columbus Quest forward Andrea Lloyd Curry (third round, 31st overall), Columbus Quest quard Sonja Tate (fourth round, 43rd overall) and Columbus Quest forward Angie Potthoff (fourth round, 49th overall).

MAY 10-11

Open team tryouts are held at Concordia University with more than 180 participants.

Training camp opens at the 98th Street Northwest Athletic Club.

JUNE 4

The Lynx host the team's first WNBA contest as they play the Orlando Miracle in a preseason game at the Midwest Wireless Civic Center in Mankato, MN and Orlando wins 80-76.

ILINE 5

Allina Hospitals & Clinics and the Minnesota Lynx hold the first "Great Basketball Dribble." The event is a walk/dribble fundraiser through downtown Minneapolis with proceeds benefiting breast cancer research in Minnesota.

JUNE 12

The Lynx opened the 1999 WNBA regular season with a 68-51 victory over the Detroit Shock at Target Center. Guard Tonya Edwards scored the franchise's first points as 12,122 fans attended the first regular-season Lynx game.

JUNE 14

The Lynx defeat the Utah Starzz 78-54 at Target Center. With the victory, the Lynx become the first WNBA expansion team in history to start its inaugural season 2-0.

Guard Tonya Edwards is named to the Western Conference team for the inaugural 1999 WNBA All-Star Game at New York's Madison Square Garden on July 14.

Guard Tonya Edwards scores seven points in 15 minutes at the inaugural 1999 WNBA All-Star Game at New York's Madison Square Garden.

SEPTEMBER 29

The Lynx raised \$163,993 in 1999 for Minnesota breast cancer research foundations.

OCTOBER 27

Minnesota's six-player trade with Phoenix is the biggest in WNBA history. The Lynx trade guard Tonya Edwards and forwards Adia Barnes, and Trisha Fallon to the Mercury in exchange for center Marlies Askamp, forward Angela

Aycock and guard Kristi Harrower.

DECEMBER 15

Seattle selected two Lvnx players in the 2000 WNBA Expansion Draft: forward Angela Avcock (third-round, 10th overall) and forward Charmin Smith (sixth-round, 23rd

2000

APRIL 25

Selected eight players in the 2000 WNBA Draft: Tulane guard Grace Daley (first-round, fifth overall), Louisiana Tech quard Betty Lennox (first-round, sixth overall), UCLA forward Maylana Martin (first-round, 10th overall), Rice guard Marla Brumfield (second-round, 22nd overall), Texas Tech forward Keitha Dickerson (second-round, 24th overall), Oklahoma forward Phylesha Whaley (third-round, 38th overall), St. Joseph's center Jana Lichnerova (fourthround, 54th overall) and Columbus Quest forward Shanele Stires (fourth-round, 56th overall).

MAY 6

The Lynx host the Second Annual Allina Hospitals & Clinics/ Minnesota Lynx "Great Basketball Dribble" in support of Sears WNBA Breast Health Awareness in downtown Minneapolis.

JUNE 19

Forward Katie Smith is named the WNBA Player of the Week for games played June 12-18. She led the Lynx to a 2-1 record and averaged 22.7 ppg and 3.7 rpg in 38.0 mpg. Smith becomes the first player in team history to garner WNBA Player of the Week honors.

JULY 12

Guard Betty Lennox and forward Katie Smith are named to the Western Conference team for the 2000 WNBA All-Star Game on July 17 at America West Arena in Phoenix. Lennox is the only rookie chosen to play in the game.

JULY 17

Forward Katie Smith started (due to an injury to Cynthia Cooper) and played 18 minutes in the 2000 WNBA All-Star Game at America West Arena in Phoenix. Smith (two assists, two steals) became the first player in team history to start an All-Star Game, Guard Betty Lennox, the game's only rookie, scored three points and grabbed five rebounds in 13 minutes off the bench.

JULY 29

Forward Katie Smith sank a three-pointer with 7:21 left in the first half at Washington, setting a WNBA single-season record for three-point field goals. She eclipsed New York forward Crystal Robinson's previous record of 76 threepointers set in 1999. Smith finished the season with 88 three-point field goals. Head coach Brian Agler earned his 100th professional victory with the 87-85 win. Agler became the first coach to record 100 regular-season wins in U.S. women's professional basketball history. He posted a 72-18 record in two-plus seasons with the ABL's Columbus Quest (1996-97-1998-99).

AUGUST 11

Guard Betty Lennox is named the 2000 WNBA Rookie of the Year after receiving 59 of a possible 62 votes from a panel of sports writers and broadcasters. Lennox led all rookies with 16.9 ppg and topped the Lynx with 5.6 rpg.

AUGUST 23

Guard Betty Lennox and forward Katie Smith are selected to the 2000 All-WNBA Second Team. Smith led Minnesota with 20.2 ppg, becoming only the fourth WNBA player to average 20-plus points in a season, and Lennox averaged 16.9 ppg.

2001

APRIL 20

Selected five players in the 2001 WNBA Draft: Connecticut forward Svetlana Abrosimova (first-round, seventh overall), The Master's College guard Erin Buescher (second-round. 23rd overall). Tulane center Janell Burse (second-round. 28th overall). Florida quard Tombi Bell (third-round, 39th overall) and Iowa State guard Megan Taylor (fourth-round, 55th overall).

MAY 5

Allina Hospitals & Clinics and the Minnesota Lynx teamed up for the Third Annual "Great Basketball Dribble" to raise money for breast cancer research in the state of Minnesota. The Lynx garnered the highest enrollment in three years for the event with over 2,000 registrations.

MAY 31

Minnesota defeated Portland 82-65 at the Rose Garden for the team's third consecutive opening night victory. Forward Katie Smith scored 31 points and became the 26th WNBA player to score 1,000 career points.

The Phoenix Mercury handed the Lynx their first loss in a home opener, 89-80.

JUNE 4

Forward Katie Smith is named WNBA Player of the Week for the week of May 28-June 3. She averaged a leaguebest 26.5 ppg, while shooting 82.0% (9-for-11) from threepoint range.

JUNE 17

Forward Katie Smith joins Cynthia Cooper as the only players in WNBA history to reach the 40-point plateau in a game. She tallies 40 points at Detroit in a 71-63 Lynx victory. Smith's 40 points represent 56.3% of the Lynx' offense, the highest single-game ratio in league history.

Forward Katie Smith sets a WNBA single-game scoring record with a 46-point outburst at Los Angeles. Smith broke Cynthia Cooper's previous single-game record of 44 points. Smith finished the game 18-for-19 from the free throw line, second-best in league history. The Lynx lost to the Sparks 100-95 in overtime. The contest is the highest scoring game of the 2001 WNBA season and the third-highest combined total in league history.

HISTORIC DATES

JULY 11

Forward Katie Smith is named to the Western Conference team for the 2001 WNBA All-Star Game on July 16 in Orlando, her second consecutive all-star selection.

AUGUST 1

Forward Katie Smith scored the 3.000th point of her professional career (ABL/WNBA) in a 68-63 victory at Phoenix, Smith joined Utah forward Natalie Williams as only the second player in U.S. women's professional basketball history to eclipse 3.000 points. Smith scored 1.433 points as a member of the ABL's Columbus Quest.

AUGUST 5

Forward Svetlana Abrosimova broke the Lvnx franchise single-game rebound record with 15 rebounds versus Sacramento, Abrosimova topped Brandy Reed's previous team high of 13.

AUGUST 8

Forwards Svetlana Abrosimova (12 points, 10 rebounds) and Katie Smith (27 points, 10 rebounds) each record a double-double at Portland. It marked the first time in team history that two players achieved a double-double in the same game.

AUGUST 11

Forward Katie Smith scored 22 points at Seattle to break the WNBA single-season scoring record. Her 697 points eclipsed Cynthia Cooper's previous record of 686 points set in 1999.

AUGUST 13

Forward Katie Smith scored 29 points at Houston and ended the year with a league-best 23.1ppg. Smith set seven singleseason league records: most points (739), highest scoring average (23.1 ppg), free throws made (246), free throws attempted (275), three-point field goals attempted (240). minutes played (1,234) and minutes per game (38.6 mpg).

AUGUST 30

Forward Katie Smith is selected to the 2001 All-WNBA First Team. Smith received 280 points (second only to league MVP Lisa Leslie) by the media voting panel.

NOVEMBER 13

The Lynx are one of eight teams to participate in the inaugural WNBA Draft Lottery to determine the top three picks in the 2002 WNBA Draft. The Lynx retain the sixth overall selection in the draft. The team had 24 chances out of 1.000 (2.4%) to receive the first pick

2002

APRIL 19

Selected three players in the 2002 WNBA Draft: Connecticut forward Tamika Williams (first-round, sixth overall), lowa quard Lindsev Meder (third-round, 38th overall) and Old Dominion guard Shárron Francis (fourth-round, 54th overall).

MAY 28

Minnesota tied a WNBA single-game record for fewest field

goal attempts with 36 at Miami.

JUNE 4

Guard Katie Smith sank three three-point field goals at Seattle and passed Cynthia Cooper (232) into first place on the WNBA's career leaderboard for three-pointers made.

Forward Svetlana Abrosimova scored 10 points at Los Angeles, becoming the third Lynx player to eclipse 500 career points.

Guard Katie Smith was named to USA Basketball's roster for the 14th FIBA World Championships (September 14-25) in Naniing, China,

JUNE 29

Forward Tamika Williams set a franchise single-game record with 10 offensive rebounds at Phoenix. She also equaled a WNBA mark by grabbing eight offensive boards in a half (second).

Guard Katie Smith scored 21 points against Portland. becoming the ninth player in WNBA history to crack the 2.000-point plateau. Forward Tamika Williams broke the club single-season mark of 55 offensive boards (Brandy Reed. 1999) with an offensive rebound vs. Portland. Guard Katie Smith was named to the Western Conference team for the 2002 WNBA All-Star Game on July 15 at the MCI Center in Washington, D.C.

JULY 12

Guard Katie Smith scored 27 points at Detroit and surpassed Utah's Natalie Williams (3,461) atop the list of leading scorers in U.S. women's professional basketball history (ABL/WNBA).

JULY 13

Forward Lynn Pride blocked two shots at Charlotte and surpassed Kristin Folkl as the franchise's all-time blocked shots leader (35).

Guard Katie Smith scored four points in 11 minutes at the 2002 WNBA All-Star Game at the MCI Center in Washington. D.C., Smith's third consecutive All-Star Game appearance.

Relieved Brian Agler of his head coaching duties, while retaining him as general manager. Promoted Heidi VanDerveer to head coach for the remainder of the 2002 WNBA season.

JULY 29

Forward Tamika Williams grabbed seven rebounds at Phoenix, surpassing Betty Lennox' single-season mark of 178 (2000).

JULY 31

With a loss at Seattle (75-63), the Lynx dropped a clubrecord 12 consecutive games away from Target Center, the fourth-longest road losing streak in league history.

AUGUST 2

Guard Katie Smith set a franchise single-game field goal percentage record with her 9-for-10 effort (90.0%) vs. Phoenix, Minnesota's 75-51 win (24 points) against Phoenix equaled the largest margin of victory in club history. The Lynx shot 65.5% (19-for-29) in the second half, setting the team record for the best-shooting half.

TALBOT TING ADDITIONAL RIGHTS

AUGUST 11

Guard Katie Smith played 35 minutes vs. Los Angeles and eclipsed the 4,500-minute mark in her WNBA career. The Fourth Annual Minnesota Lynx "Great Basketball Dribble" presented by Park Nicollet Jane Brattain Breast Center was held prior to the Lynx' game against Los Angeles. The 2002 GBD raised \$15,000 for breast cancer research in the state of Minnesota.

AUGUST 13

Forward Tamika Williams grabbed six defensive rebounds in Houston, surpassing Svetlana Abrosimova's single-season club record of 131 set in 2001.

AUGUST 31

Guard Katie Smith is selected to the 2002 All-WNBA Second Team, her third consecutive all-league honor.

SEPTEMBER 25

Guard Katie Smith helped the United States finish with a 9-0 record and win the gold medal at the 14th FIBA Women's World Championships in Nanjing, China. Guard Kristi Harrower won a bronze medal as a member of the Australian team at the World Championship.

2003

JANUARY 21

Hired Suzie McConnell Serio as head coach.

FEBRUARY 21

Named Nancy Darsch assistant coach.

Selected forward Sheri Sam (Miami Sol) in the 2003 WNBA Dispersal Draft.

APRIL 25

Selected three players in the 2003 WNBA Draft: Georgia quard Teresa Edwards (second-round, 14th overall), New Mexico center Jordan Adams (second-round, 18th overall) and Drake center Carla Bennett (third-round, 29th overall); hired Carolyn Jenkins as an assistant coach.

Minnesota posted its first-ever win over Houston with a 68-64 overtime triumph, ending a 13-game drought.

Guard Katie Smith connected on a three-pointer with 3:43 to play in the first half at Los Angeles was the 300th of her WNBA career, making her the first player in league history to reach that milestone.

JUNE 14

Guard Katie Smith matched league records for threepointers made in a game (seven) and a half (five, first half) at Seattle.

Guard Katie Smith recorded the 500th three-pointer of her U.S. professional career (ABL/WNBA) vs. Phoenix.

Guard Katie Smith scored the 2,500th point of her WNBA career (in her 139th game) at Houston, the seventh player in league history to reach that plateau; only Cynthia Cooper (117 games) achieved 2,500 points faster.

JULY 2

Guard Katie Smith was named to the Western Conference team for the 2003 WNBA All-Star Game on July 12 at Madison Square Garden in New York, her fourth consecutive

JULY 12

Guard Katie Smith played in her fourth straight WNBA All-Star Game in New York City, scoring two points in 15

JULY 16

Guard Katie Smith moved past Cynthia Cooper (2,601 points) into fifth place on the WNBA's all-time scoring chart vs. San Antonio.

JULY 20

The Fifth Annual Minnesota Lynx "Great Basketball Dribble" was held following the Lynx' game against Seattle Storm. The 2003 GBD raised \$15,000 for breast cancer research in the state of Minnesota. In five years, the Lynx have helped raise over \$500,000 for breast cancer research.

The Lynx set a franchise record for largest winning margin with an 81-54 triumph over San Antonio at Target Center.

Guard Katie Smith became the first player in league history to reach the 350 career trey mark at Indiana.

AUGUST 2

Guard Katie Smith hit a game-winning basket with no time remaining vs. Seattle, marking just the third time in franchise history that the Lynx have won a game in the final five seconds – and the first at Target Center.

AUGUST 4

Guard Katie Smith went 0-for-2 from three-point range vs. Phoenix, snapping her WNBA-record string of 32 consecutive games with a made trey (dating to July 29. 2002 at Phoenix).

AUGUST 4

With a win over Phoenix. Minnesota recorded their clubrecord seventh straight victory at Target Center. The 11 home wins overall is the best single-season total in franchise history: Minnesota compiled 8-8 records in both 1999 and 2000.

SIMS

HISTORIC DATES

AUGUST 4

The Lynx made all 20 of their free-throw attempts (including 18-for-18 in the second half) vs. Phoenix, equaling the fourthhighest single-game total without a miss in WNBA history.

Minnesota established a franchise record by winning its 16th game of the season at Sacramento (77-73).

AUGUST 14

Forward Sheri Sam became the 25th player in league history to score 2,000 points in her WNBA career (vs. Los Angeles).

AUGUST 20

With a 69-66 win at Phoenix. Minnesota clinched its firstever playoff berth. The Lynx also recorded their 18th victory of the season, the most wins in club history.

AUGUST 23

Forward Tamika Williams finished the regular season shooting 66.8%, a WNBA single-season record for FG percentage.

AUGUST 28

Minnesota won its first-ever WNBA Playoff game with a 74-72 win against the L.A. Sparks at Target Center, Tamika Williams' steal and lavup with 7.4 seconds remaining capped a monumental rally for the Lynx. The Lynx set a WNBA Playoff record for largest comeback after trailing by as many as 21 points.

SEPTEMBER 1

Minnesota falls to Los Angeles 74-64 at STAPLES Center and drops its best-of-three first-round playoff series to the Sparks (1-2).

2004

APRIL 17

Selected five players in the 2004 WNBA Draft: Kansas State forward Nicole Ohlde (first-round, sixthoverall), Florida center Vanessa Hayden (first-round, seventh overall), Tennessee guard Tasha Butts (second-round, 20th overall), Boston College guard Amber Jacobs (third-round, 33rd overall) and West Virginia guard Kate Bulger (third-round. 38th overall).

JUNE 5

Forward Tamika Williams shot a perfect 7-for-7 from the field in a 76-68 victory over the Phoenix Mercury, setting a franchise single-game record for most field goals without a miss (one shy of the WNBA mark).

JUNE 11

Guard Katie Smith became the fastest player to reach 3,000 career points (167 games) with 14:13 left in the first half of a 69-55 loss at Los Angeles.

JULY 3

Guard Katie Smith, the WNBA's career leader in threepointers made and attempted, drilled her 400th threepointer with 15:33 left in the second half of a 78-70 win over Detroit.

JULY 9

Set a franchise record with the biggest regular-season comeback (down 20 with 6:30 remaining) in team history against Phoenix, winning the game 61-59 at Target Center.

Defeated the Connecticut Sun 66-63 in front of a franchiserecord crowd of 16.227 at Target Center.

Center Nicole Ohlde blocked three shots against New York to bring her season total to 30 on the season and breaking the franchise single-season record set by Erin Buescher in 2001.

Defeated the Connecticut Sun 68-52 at the Mohegan Sun Arena, setting a club record with their sixth consecutive win.

SEPTEMBER 7

Defeated Los Angeles at STAPLES Center 78-66 to clinch a second consecutive WNBA playoffs berth and tie a team record with 18 regular season victories. The win also tied a franchise record for single-season road victories.

SEPTEMBER 10

Defeated the Seattle Storm 64-61 in the regular-season home finale at Target Center, finishing the season with an 11-6 home record, tving the team record for most home wins in a season.

SEPTEMBER 19

Lost to Sacramento in the regular season finale 72-63, but secured the No. 3 seed in the Western Conference Playoffs due to holding the tie-breaker advantage over the Monarchs.

2005

APRIL 16

Selected three players in the 2005 WNBA Draft: UC-Santa Barbara forward Kristen Mann (first round, 11th overall), Notre Dame forward Jacqueline Batteast (second-round, 17th overall) and Alabama quard Monique Bivins (thirdround, 37th overall).

MAY 29

Lost to Sacramento in what was the 100th regular-season home game in franchise history.

Lost to Washington in what was the 100th regular-season road game in franchise history. In the game, the Lynx tied a franchise record as five players reached double-figures in scoring (Katie Smith-20, Stacey Lovelace-13, Syetlana Abrosimova -11. Nicole Ohlde -11. Vanessa Hayden -10).

Center Vanessa Havden blocked six shots in a win over Charlotte, a franchise record.

Guard Katie Smith played in her fifth straight WNBA All-Star Game in Uncasville, Connecticut scoring 16 points on 4-of-9 shooting.

JULY 13

Guard Katie Smith scored the 5,000-point of her career, becoming the first player in the history of United States women's professional basketball to reach the plateau.

Center Vanessa Havden broke Nicole Ohlde's franchise single-season block record with her 46th block of the season. Havden finished the season with 68

AUGUST 7

Defeated Los Angeles 76-72 for the 100th regular-season win in franchise history.

AUGUST 9

Head Coach Suzie McConnell Serio won career game 49, moving past Brian Agler for the most coaching victories in franchise history.

AUGUST 16

Head Coach Suzie McConnell Serio became the 11th coach in league history to reach the 50-career win plateau as the Lynx defeated Houston.

2006

MAY 19

The Lynx opened the 2006 season with a 69-81 home loss to Connecticut. Seimone Augustus scored a team-high 21 points in her regular season debut and center Vanessa Havden recorded her 100th career block.

MAY 31

Minnesota scored a league-record 114 points in its first win of the 2006 WNBA campaign, defeating the Los Angeles Sparks by 43 points at Target Center. The final point spread ties the second-largest margin of victory in league history. They also set the WNBA record for points in a quarter with a 33-point explosion in the third and tied the league record for threepointers made with 15. Seimone Augustus led a team-record six Lynx players in double-figures with 26 points.

JUNE 5

Guard Seimone Augustus was named WNBA Player of the Week for games played May 29 - June 4. She averaged 25.7 ppg, for the week in leading the Lynx to a 2-1 record.

JUNE 11

The Lvnx defeated Houston 75-62 for their third consecutive home win of the season. Their 13-point margin of victory was Minnesota's biggest win vs. the Comets. Forward Adrian Williams scored her 1500th career point.

JUNE 14

Guard Seimone Augustus scored a career-high 32 points as the Lynx beat the Phoenix Mercury 94-82 at Target Center. The 94-point output is the second highest in team history.

Guard Svetlana Abrosimova played in the 150th game of her career in a 78-81 loss at Phoenix.

JULY 8

Guard Seimone Augustus was named to the Western Conference team for the 2006 All-Star Game at Madison Square Garden.

In their last game before the All-Star Break, the Lynx rallied to beat the San Antonio Silver Stars 85-80 at home. The second-largest regular-season comeback in team history. Forward Tamika Williams reached 150 games for her career.

JULY 12

Guard Seimone Augustus scored a team-high 16 points (7-11 FG) for the Western Conference in the 2006 WNBA All-Star Game at Madison Square Garden. Augustus is the fourth Lynx player to appear in the contest. The East won 98-82.

Forward Nicole Ohlde grabbed her 500th career rebound in a 78-90 home loss to the Los Angeles Sparks.

JULY 19

Guard Amber Jacobs scored a career-high 24 points on perfect shooting from the field (7-7) and the free-throw line (7-7) to lead the Lynx over the Chicago Sky 90-82. The Lynx annual Kid's Day game was the second-highest attendance in franchise history (14,793).

JULY 22

Guard Seimone Augustus scored her 500th point in a loss to Sacramento. She became the second-fastest player in WNBA history to reach the mark (23 games). Cynthia Cooper took 22 games in 2001.

JULY 25

Forward Nicole Ohlde scored her 1000th career point and center Vanessa Hayden tallied her 500th career point in a 70-62 win at Charlotte. The win was also Carolyn Jenkins' first as a head coach.

AUGUST 8

Forward Nicole Ohlde reached 100 games for her career in a 99-68 loss at Phoenix

AUGUST 10

Guard Seimone Augustus scored 31 points in a 74-66 loss at Sacramento. It was the sixth time Augustus tallied 30+ points on the season, breaking Katie Smith's club record of five in 2001.

AUGUST 13

In the final regular season game, guard Seimone Augustus scored 11 points, bringing her season total to 744 and setting a new club record for points in a season. The previous high mark was set by Katie Smith who scored 739 points in 2001.

AUGUST 20

Seimone Augustus named 2006 WNBA Rookie of the Year with 34 of a possible 56 votes from a national panel of sportswriters and broadcasters to win the award and become the second Lynx player to garner the honor.

DECEMBER 13

Hired Don Zierden as fifth head coach in Lynx history. Ed Prohofsky and Teresa Edwards hired as assistant coaches.

2007

JANUARY 8

Selected forward Tangela Smith (Charlotte Sting) in the 2007 WNBA Dispersal Draft.

JANUARY 12

Guard Tynesha Lewis retires.

MARCH 6

Guard Seimone Augustus selected as a member of the 2007-08 USA Women's Senior National Team.

Selected four players in the 2007 WNBA Draft: UCLA guard Noelle Quinn (1st-round, 4th overall), USC guard Eshaya Murphy (2nd-round, 15th overall), Stanford center Brooke Smith, (2nd-round, 23rd overall) and Boston College forward Kathrin Ress (2nd-round, 24th overall).

APRIL 5

Acquired Duke guard Lindsev Harding, the first-overall selection in the 2007 WNBA Draft, from the Phoenix Mercury in exchange for forward Tangela Smith.

JUNE 3

The Lynx suffer a 78-72 loss at the Chicago Sky. It was Minnesota's 10th consecutive loss, a franchise-record losing streak that dates back to August 8, 2006.

JUNE 8

Guard Seimone Augustus set a WNBA record for field-goal accuracy when she made all 11 of her shots for 28 points in a 90-87 loss at the Los Angeles Sparks.

Minnesota falls, 90-76, at the Seattle Storm to fall to 1-9, which is the worst start to a season in franchise history.

Seimone Augustus becomes the second-fastest player in WNBA history to record 1.000 career points in an 83-58 win over Los Angeles. The feat was accomplished in 46 games, one more than Cynthia Cooper.

JULY 9

Guard Seimone Augustus was named to the Western Conference team for the 2007 WNBA All-Star Game at Verizon Center in Washington, D.C.

JULY 25

Lynx drop a 103-79 loss to the Phoenix Mercury at Target Center to match a franchise record 10th straight loss.

AUGUST 16

The Lynx made a season-high 13 three-pointers against the Detroit Shock, including a WNBA-record-setting 7-for-7 effort in the first quarter.

AUGUST 19

Noelle Quinn handed out a franchise-record 14 assists as the Lvnx closed out 2007 with an 81-55 victory over the San Antonio Silver Stars. With her 14 assists. Quinn also tied the franchise record for assists in a season (148). which was held by Teresa Edwards (2003). With her 14 points. Seimone Augustus closed out the season with a Lynx-record 769 points, which was also the secondhighest mark in league history (Diana Taurasi, 860, 2006).

2008

JANUARY 2

Hired Julie Plank as assistant coach.

FEBRUARY 7

Hired Jennifer Gillom as assistant coach.

FEBRUARY 19

Signed free-agent guard Anna DeForge.

APRIL 9

Selected quard Candice Wiggins (1st-round, 3rd overall), center Nicky Anosike (2nd-round, 16th overall) and forward Charde Houston (3rd-round, 30th overall) in the 2008 WNBA Draft.

MAY 18

The Lvnx kicked off their 10th Anniversary Season in winning fashion, defeating the defending Eastern Conference champion Detroit Shock, 84-70.

MAY 27

Minnesota exploded for 98 points in a win over Houston, the second-highest scoring output in franchise history. The win was just the third win in Houston in franchise history.

The Lynx defeated the Chicago Sky 75-69 to move to 3-0 on the season, the best in franchise history.

USA Basketball named Seimone Augustus to Team USA that competed in the 2008 Summer Olympics in Beijing, China; The Lynx improved to 4-0 with a 94-83 win over the defending WNBA champion Phoenix.

JUNE 3

Improved to 5-0 in defeating the expansion Atlanta Dream 85-81

Anna DeForge became the 14th player in WNBA history to register 300 career three-pointers.

Seimone Augustus sat out the first game of her three-year WNBA career vs. San Antonio due to a sprained toe on her right foot.

Candice Wiggins was named the WNBA's Rookie of the Month for June

JULY 13

Assistant coach Jennifer Gillom joined the Women's Baskethall Hall of Fame

JULY 17

Candice Wiggins tallied a season-high 27 points in a 96-88 loss at Houston. The 27 points also set a Lynx franchise record for individual single-game points off the bench.

Minnesota recorded its sixth road victory of the season. defeating the Indiana Fever 84-80. The six road victories mark the highest total since the 2004 season (seven); Nicky Anosike tallied five steals on the night, upping her season total to 57, breaking the previous franchise single-season record set by Betty Lennox in 2000.

JULY 27

Olympian Seimone Augustus eclipsed the 2.000-point barrier in the third quarter of a 92-84 overtime loss to Los Angeles on a 15-foot jumper. Augustus needed only 90 games to reach the 2,000-point mark, becoming second fastest in WNBA history (Cynthia Cooper, 90 games) to do

AUGUST 23

Seimone Augustus captures the Gold Medal as Team USA defeats Australia 92-65 in the Gold Medal game at the 2008 Summer Olympics in Beijing, China. Augustus came off the bench in all eight games of the Olympics, where she totaled 63 points (7.9 ppg), 18 rebounds (2.3 rpg), 11 assists (1.4 apg), and four steals (0.5 spg) in 142 minutes of action (17.8 mpg) for the USA. She shot 27 for 58 from the floor (46.6 percent) and 9 for 11 from the free-throw line (81.8 percent).

Nicky Anosike tallies a franchise record- tving 15 rebounds in a 103-96 loss in Phoenix.

SEPTEMBER 12

Minnesota ended its most successful season in four years with a 96-70 defeat of the Washington Mystics. The 16-18 finish represents a six-win improvement over last season's squad.

NOVEMBER 18

Named Jim Petersen Assistant Coach.

2009

JANUARY 30

Aguired Guard Kelly Miller and Forward LaTova Pringle from the Phoenix Mercury in exchange for Forward Nicole Ohlde; Traded Center Vanessa Hayden-Johnson to the Los Angeles Sparks in exhange for Forward/Center Christi Thomas; Acquired the number nine and 15 overall picks in the 2009 WNBA Draft from the Washington Mystics in exchange for Guard Lindsey Harding, the 20th overall pick in the 2009 WNBA Draft and a second-round pick in the 2010 WNBA Draft.

APRIL 9

Drafted the following players in the 2009 WNBA Draft: guard Renee Montgomery (1st-round, 4th-overall), center Quanitra Hollingsworth (1st-round, 9th-overall), forward Rashanda McCants (2nd-round, 15th-overall) and guard Emily Fox (3rd-round, 30th-overall).

MAY 5

In a three-way deal, traded Noelle Quinn to Los Angeles in exchange for New York's 2010 first-round pick and Raffaella Masciadri from the Sparks.

JUNE 3

Announced that Don Zierden has stepped down as head coach and Ed Prohofsky as assistant coach: Named Jen Gillom new head coach.

In Jennifer Gillom's head coaching debut, the Lynx defeated the Chicago Sky. 102-85 in the team's Home Opener. At the time, the 102 points were the second most in team history.

The Lynx hit on a team-record 63 percent of their shots en route to a 96-74 win a over the Indiana Fever at Conseco Fieldhouse. Charde Houston scored a career-high 23 points and the Lynx nearly broke a WNBA record with 60 first-half points.

JUNE 10

Minnesota improved to 3-0 for the second consecutive year by defeating the Los Angeles Sparks at Target Center. 87-76. Seimone Augustus tallied 30 points and a careerhigh-tying 9 rebounds, while Nicky Anosike nearly posted a rare 5X5 game, recording 16 points, 6 rebounds, 5 assists, 5 blocks and 4 steals

JUNE 13

Head coach Jennifer Gillom inducted into the Women's Basketball Hall of Fame.

JUNE 15

Seimone Augustus named WNBA Player of the Week.

Announced that Seimone Augustus will undergoe seasonending surgery to repair a torn acl in her left knee.

JUNE 29

Candice Wiggins named WNBA Player of the Week.

Announced that Seimone Augustus underwent succesful surgery to repair a torn acl in her left knee.

The WNBA announced that Lvnx second-year forwards Nicky Anosike and Charde Houston have been named to the Western Conference All-Star Team.

In the ninth WNBA All-Star Game, held at Mohegan Sun Arena in Uncasville, Connecticut, Lynx players Nicky Anosike and

Charde Houston tallied 2 points, 5 rebounds, 3 steals and 16 points, 6 rebounds and 3 steals respectively.

DECEMBER 8

Named Chervl Reeve head coach.

DECEMBER 14

Selected Rebekkah Brunson in the Dispersal Draft involving former Sacramento Monarhcs players.

2010

JANUARY 12

Acquired Lindsay Whalen and the No. 2 overall selection in the 2010 WNBA Draft from Connecticut in exchange for Renee Montgomery and the first overall choice in the 2010 WNRA Draft

FEBRUARY 9

Re-signed Seimone Augustus to a four-year contract.

FEBRUARY 17

Signed free-agent forward Hamchetou Maiga-Ba.

Lynx quards Lindsay Whalen and Candice Wiggins added to 2010-12 USA Basketball Women's National Team Roster.

Drafted the following players in the 2010 WNBA Draft: guard Monica Wright (1st-round, 2nd-overall) and forward Gabriela Marginean (3rd-round, 26th-overall); Drafted Nebraska's Kelsey Griffin (3rd-overall), then traded her to Connecticut in exchange for 2011 first and second-round picks.

APRIL 25

Announced that Seimone Augustus would be out indefinitely after unergoing surgery to remove benign fibroids; Announced Candice Wiggins would be out approximately four weeks because of a small meniscus tear in her right knee.

Formally introduced Lindsay Whalen to the media via a press conference held at Target Center.

MAY 14

Announced Opening Night roster: Placed Rebekkah Brunson on Suspended List

MAY 15

Defeated Tulsa, 80-74, in the team's opening game. Charde Houston scored 21 points and had seven rebounds in the win.

MAY 16

In front of 9,985 fans (the largest opening-night crowd at Target Center since May 24, 2003), the Lynx lost their 2010 home opener to the Washington Mystics, 76-87, Rashanda McCants scored a career-high 18 points in the loss.

JUNE 1

Monica Wright erupted for 32 points off the bench as the Lynx halted their five-game losing streak with a 92-82 victory over Phoenix, Rebekkah Brunson added 16 points and 15 rebounds as Minnesota improved to 2-5.

Lindsay Whalen's consecutive made free throw streak came to an end at 54 as the Lynx fell in Tulsa, 79-92. The 54 made free throws is the 2nd-longest such streak in WNBA history.

Seimone Augustus made her season debut for the Lvnx. scoring 13 points as the Lynx fell to Phoenix, 88-99. It was Augustus' first contest in just under a year after tearing her acl and undergoing surgery to remove fibroids.

JUNE 10

Lindsay Whalen dished out six assists at Phoenix, including the 1000th of her WNBA career with 3:17 to play in the 2nd guarter in Minnesota's 88-99 loss to the Mercury. She became the eighth player (3rd-youngest) in league history to register 1000+ assists.

JUNE 18

Minnesota started a three-game winning streak by defeating the Tulsa Shock, 78-67 at Target Center. Seimone Augustus tallied 27 points in her first game back at Target Center in over a year. Lindsay Whalen dished out a season-high 12 assists. Candice Wiggins tallied her 1,000th career point.

Candice Wiggins saw her club-record free throw steak end at 44. She also hit on a career-high five three-pointers as Minnesota completed the back-to-back sweep of Tulsa with a 92-78 win at BOK Center.

JUNE 21

In just her second week back from injury, Seimone Augustus was named Western Conference Player of the Week, averaging 21.5 points per game over the week.

Guard Candice Wiggins tears achilles tendon in left leg in Minnesota's 75-68 win at New York. The injury occurred with just eight seconds remaining in the game.

JUNE 25

Candice Wiggins undergoes successful surgery to repair a torn achilles in left leg.

Lvnx forward Rebekkah Brunson named to the All-Star Game as a WNBA Reserve

Lynx guard Lindsay Whalen named as replacement for injured San Antonio quard Becky Hammon on WNBA Stars team.

JULY 24

The Lynx and Phoenix broke or equaled several team and league records in a Phoenix 127-124 double-overtime win. on July 24. The 251 points the two teams combined to score is the top single-game points total in WNBA history. Other

Lynx team records set that night included: Points, game (124); Points, 1st quarter (34); Field Goals made (42); Field Goals attempted (95); Players scoring 10+ points (6).

AUGUST 1

Seimone Augustus became the second-fastest player in WNBA history to 2,500 career points as the Lynx defeated Seattle, 72-71, at Target Center to snap the Storm's 13game winning streak.

AUGUST 3

Lindsay Whalen's 27-point, 12-assist performance lifted the Lynx over Connecticut, 111-103 in OT. Whalen's effort marked the first 20+ point, 10+ assist effort in team history and the first of her career. Five Lynx player scored 15+ points.

AUGUST 9

The WNBA named Lindsay Whalen its Western Conference Player of the Week for games played through August 8.

AUGUST 12

Los Angeles' Tina Thompson's buzzer-beater lifted the Sparks over the Lynx, 78-77 at Target Center, Earlier in the day the Lynx announced the team has signed Lindsay Whalen to a multi-vear contract extenion.

AUGUST 23

Lvnx forward Rebekkah Brunson finished the season with averages of 11.3 points and a career-high 10.3 rpg, becoming one of just eight players in league history to average a double-double over a full season; Lindsay Whalen finished the season with a career-high 184 assists, besting the previous single-season franchise record of 148 (Noelle Quinn and Teresa Edwards).

AUGUST 29

Rebekkah Brunson named to the WNBA All-Defensive Second Team.

AUGUST 31

Monica Wright named to the WNBA All-Rookie Team.

SEPTEMBER 21

Lindsay Whalen named to the 2010 USA Basketball Women's World Championship Team.

OCTOBER 3

Lindsay Whalen and Team USA defeats the Czech Repubic. 89-69 to win the 2010 Fiba World Championship for Women Gold Medal; in nine Tournament games, Whalen averages 5.9 points, 2.1 rebounds and 1.6 assists per game.

NOVEMBER 2

Minnesota wins the 2011 WNBA Draft Lottery: In addition to selecting first, the Lynx also receive the fourth overall selection in the 2011 WNBA Draft.

2011

FEBRUARY 18

Lynx sign six-time WNBA All-Star Tai McWilliams-Franklin.

Lynx acquire Washington's 2012 first-round pick in exchange for center Nicky Anosike.

APRIL 11

Added five players in the 2011 WNBA Draft; Selected Maya Moore (1st-overall), Amber Harris (4th-overall) and Kachine Alexander (26th-overall); traded the 13th-overall selection (Jessica Breland) to New York in exchange for the 22ndoverall pick (Angel Robinson) and New York's 2012 secondround pick; traded the 14th-overall selection (Felicia Chester) to Atlanta in exchange for Rachel Jarry (18th-overall pick) and Atlanta's 2012 second-round selection.

APRIL 14

Signed Maya Moore.

APRIL 20

Signed Amber Harris.

JUNE 13

Forward Rebekkah Brunson named the Western Conference Player of the Week, Brunson averaged 14.8 points and 14.0 rebounds en route to four consecutive double-doubles as the Lvnx went 3-1.

JUNE 19

Rebekkah Brunson posted her sixth consecutive doubledouble, matching the WNBA record for consecutive doubledoubles to start a season set by Lisa Leslie (2003) and Candace Parker (2010). The performance also broke Nicky Anosike's franchise record of 18 double-doubles.

JULY 6

Forward Rebekkah Brunson named the Western Conference Player of the Month for June, marking the first time in franchise history a Lynx player has earned the honor.

Center Tai McWilliams-Franklin surpassed the 12.000-minute mark for her career, becoming just the fifth player in WNBA history to reach that milestone (Tina Thompson, Katie Smith, Vickie Johnson, Tangela Smith).

Lynx forward Rebekkah Brunson named the Western Conference Player of the Week for games played from July 11-17, her second such honor of the season.

JULY 20

Guard Seimone Augustus surpassed Katie Smith's franchise record for field goals in a career (1,127).

JULY 23

Lynx players Seimone Augustus, Rebekkah Brunson, Maya Moore and Lindsay Whalen represented the Lynx in the 2011 WNBA All-Star game, marking the fifth time in league history a team has had four or more representatives in an All-Star game.

JULY 25

For the second consecutive week, a Lynx player was named the Western Conference Player of the Week, this time with Seimone Augustus earning the honors.

AUGUST 2

Lynx guard Seimone Augustus named the Western Conference Player of the Month, averaging 19.0 points on 54.9% shooting as the Lynx went 7-1. Lynx forward Maya Moore was also named the WNBA's Rookie of the Month.

AUGUST 7

With a 84-78 victory over the Sparks. Minnesota won its ninth consecutive game, setting a new franchise record for consecutive wins in a season. The win also marked its fifth consecutive road win, also a new franchise record.

AUGUST 9

Lynx guards Seimone Augustus and Lindsay Whalen each surpassed the 3.000-point mark for their careers during a game in Phoenix, becoming the first pair of teammates in WNBA history to surpass the mark during the same game. The game was Augustus' 151st of her career. matching Diana Taurasi for the fastest pace in WNBA history to reach the 3,000 point mark. With the milestone, Whalen became just the sixth player in WNBA history to record 3.000 points, 1,000 rebounds and 1,000 assists in a career.

AUGUST 9

Rookie Maya Moore went a perfect 6-for-6 from three-point range, matching a WNBA record for most three-pointers made in a game without a miss.

AUGUST 20

With a win over Los Angeles. Minnesota clinched its third playoff berth in franchise history. The game was its 26th of the season, the earliest the Lynx have ever clinched a playoff berth.

AUGUST 23

Center Taj McWilliams-Franklin appeared in her 400th career game, becoming just the sixth player in WNBA history to reach the milestone (Vickie Johnson, Ticha Penicheiro, Katie Smith, Tangela Smith, Tina Thompson).

AUGUST 29

Guard Seimone Augustus was named the Western Conference Player of the Week for games played from August 22-28, her third such honor of the season.

SEPTEMBER 1

Guard Lindsay Whalen was named the Western Conference Player of the Month for August, the third difference Lynx player to earn the honor this season. Rookie Maya Moore was named the WNBA's Rookie of the Month for the second consecutive month.

SEPTEMBER 1

Signed forward Rebekkah Brunson to a multi-year contract extension.

SEPTEMBER 8

With a 20 point, 10 assist performance, guard Lindsay Whalen became the first player in WNBA history to record zero turnovers while totaling at least 20 points and 10 assists. Her game was the second 20/10 effort of her career and the second in franchise history.

SEPTEMBER 8

Minnesota won their 14th game at home, setting a franchise record for home wins in a season.

SEPTEMBER 11

With a regular-season ending victory over the Mercury, Minnesota became just the sixth team in league history to win at least 27 games in a season. The win also marked the team's 13th road win of the season, a new franchise record.

SEPTEMBER 13

Lindsay Whalen named the 2011 WNBA Peak Performer for assists. Whalen led the WNBA with in both assists (199) and assists per game (5.9) during the 2011 regular season.

SEPTEMBER 16

Coach Cheryl Reeve named the 2011 WNBA Coach of the Year, becoming the second coach in franchise history to receive the honor (Suzie McConnell Serio, 2004).

SEPTEMBER 16

Rookie Maya Moore named the 2011 WNBA Rookie of the Year, becoming the third Rookie of the Year in franchise history (Betty Lennox, 2004; Seimone Augustus, 2006). Moore led all rookies in points (13.2) while ranking second in rebounds (4.6) and third in assists (2.6).

SEPTEMBER 20

The Lynx won their first playoff series in franchise history, defeating the San Antonio Silver Stars 2-1 in the Western Conference Semi-Finals.

SEPTEMBER 25

Minnesota reached their first ever WNBA Finals, sweeping the Phoenix Mercury in the Western Conference Finals 2-0.

SEPTEMBER 29

Forward Rebekkah Brunson named to the 2011 WNBA All-Defensive First Team

OCTOBER 5

Guard Seimone Augustus scored a single-game franchise postseason high 36 points on 11-of-14 shooting to lead the Lynx to a 101-95 victory.

OCTOBER 7

Won the first WNBA Title in franchise history, sweeping the Atlanta Dream 3-0. Guard Seimone Augustus was named the 2011 WNBA Finals Most Valuable Player, averaging 24.7 points per game in her first finals appearance.

OCTOBER 11

15,000 fans came out to congratulate the Lynx during their Championship Parade on Nicollet Avenue. 4,500 fans followed the Lynx into Target Center afterward for a Championship Celebration.

2012

JANUARY 23

Re-signed center Taj McWilliams-Franklin

JANUARY 26

Re-signed center Jessica Adair.

FEBRUARY 2

Acquired Phoenix's 2013 second-round draft pick in exchange for quard Alexis Hornbuckle.

FEBRUARY 8

Re-signed guard Candice Wiggins.

FEBRUARY 13

Signed free agent guard Erin Thorn.

FEBRUARY 28

Acquired Phoenix's 2012 second-round pick (18th overall) in exchange for forward Charde Houston and Minnesota's second-round pick (24th overall).

APRIL 16

Selected six players in the 2012 WNBA Draft. including: Devereaux Peters (3rd-overall). Damiris Dantas (12th-overall), Julie Wojta (18th-overall), Kayla Standish (19th-overall). Nika Baric (20th-overall) and Jacki Gemelos (31st-overall).

MAY 20

A sellout crowd of 12.611 fans attended the season opener against Phoenix to see the team receive their 2012 WNBA Championship rings prior to the game. The crowd was the largest for a home opener in franchise history.

MAY 20

Minnesota defeated the Mercury 105-83, setting a new franchise single-game record with 44 field goals and 58 points in the paint, while the team's 105 points matched the WNBA record for most points in an opener (Sacramento. 2006).

MAY 30

Lindsay Whalen scored 11 points, including the game winning basket with :01.0 remaining to give Minnesota a 79-77 victory over Washington, the sixth buzzer beater in franchise history.

The Lvnx defeated the Sun 85-72 in Connecticut, its first win at Mohegan Sun Arena since July 22, 2004.

Minnesota recorded its 200th regular-season victory with a 79-55 win over the Seattle Storm.

JUNE 6

Taj McWilliams-Franklin went 8-for-8 from the floor against Seattle, matching the second-best "perfect night" in franchise history.

JUNE 9

Minnesota shot 56.7% from the floor, its WNBA-record fifth consecutive 50%+ shooting performance of the season.

JUNE 15

The Lynx defeated the Mercury 78-60 in Phoenix, its franchise record 10th consecutive road win, dating from August 18, 2011 to June 15, 2012. The streak was the third longest road winning streak in WNBA history.

JUNE 15

Minnesota's win over Phoenix was also its tenth consecutive to start the season, becoming the first team in WNBA history to open a season 10-0.

JUNE 15

The win also was Minnesota's 13th consecutive, dating back to September 4, 2011. The streak matched the third longest winning streak in WNBA history.

JUNE 21

The 32-point victory over the New York Liberty (102-70) represents the second largest margin of victory in franchise history. Previously, the Lynx beat Los Angeles 114-71 on May 31, 2006 at Target Center.

JUNE 27

With a 96-80 win over Phoenix. Minnesota became only the second team in WNBA history to begin a season 13-1.

Seimone Augustus made her eighth consecutive three-point during the game against Phoenix, tying the club record set by Svetlana Abrosimova in 2005.

JULY 9

Signed forward Julie Wojta to a seven-day contract.

JULY 10

Minnesota shot 69.5% from the floor against Tulsa, setting a new WNBA record for single-game field goal percentage. The game also marked the highest two-team field goal percentage in WNBA history, with Minnesota and Tulsa combining to shoot 58.5%.

JULY 12

A sellout crowd of 15,318 fans showed up for Minnesota's annual camp day game, the second largest crowd in franchise history.

JULY 12

Maya Moore scored 28 points against the Tulsa, including setting a new franchise record for points in a quarter with 19 in the second frame. Moore finished the game 11-of-12 from the free throw line, establishing career highs in both free throws made and attempted.

AUGUST 11

Lynx Olympians Seimone Augustus, Maya Moore and Lindsay Whalen help lead Team USA to its fifth consecutive Olympic gold medal.

AUGUST 17

Waived guard/forward Julie Wojta.

AUGUST 19

Lindsay Whalen dished out four assists, surpassing Katie Smith to become the all-time franchise leader in assists.

AUGUST 19

Minnesota held Tulsa to just 20 second half points, the lowest total for an opponent in any half against the Lynx since 2005. The win over Tulsa clinched Minnesota's second consecutive playoff spot.

AUGUST 20

Maya Moore was named Western Conference Player of the Week for games played August 16 through August 19, the first such honor of her career.

AUGUST 21

Minnesota recorded 27 assists against the Seattle Storm. setting a new WNBA record for most consecutive games with 20+ assists (Phoenix put together six in a row on three occasions). The streak began for the Lynx on July 5 at Los Angeles.

AUGUST 23

The WNBA announced that Maya Moore remained the league's most popular selling jersey for the second consecutive year, while Minnesota remained the league's top selling merchandise.

AUGUST 28

Minnesota became the first team in the league to reach the 20-win plateau.

AUGUST 28

Minnesota grabbed a club-record 52 boards against San Antonio, finishing with a +21 rebounding advantage, the

third 20+ margin in franchise history. In the game, Tai McWilliams-Franklin surpassed Yolanda Griffith to become the WNBA all-time leader in offensive rebounds. Rebekkah Brunson also grabbed a franchise record and career-high with 20 rebounds, becoming the 15th player in WNBA history to grab 20+ boards in a game.

AUGUST 31

Seimone Augustus matched a career-high with nine rebounds in a win over Tulsa.

SEPTEMBER 4

Augustus drained a career-high six three-pointers leading to 23 points in a win over Los Angeles, surpassing Katie Smith (3.605) as the leading scorer in franchise history.

Maya Moore swiped a career-high seven steals, matching a franchise record for steals in a game.

SEPTEMBER 7

Minnesota came back from 25 points down against Atlanta, setting a new franchise record and matching the WNBA record for largest comeback in league history (Detroit, 2005).

SEPTEMBER 7

Maya Moore grabbed a career-high 12 rebounds, posting her sixth double-double of the season.

SEPTEMBER 7

Rebekkah Brunson grabbed a career-high 10 offensive rebounds against Atlanta.

SEPTEMBER 9

Lindsay Whalen handed out the 1,500th assist of her career, the fourth player in WNBA history to reach the plateau.

SEPTEMBER 10

Maya Moore was named the Western Conference Player of the Week, her second such honor of the season. During the week, Moore averaged 21.3 points, 11.0 rebounds, 4.0 steals and 3.3 steals per game.

SEPTEMBER 14

Lindsay Whalen hit a fade-away jumper with 1.6 seconds remaining to give Minnesota a 66-64 win over Indiana. marking her second buzzer beater of the season and seventh in franchise history.

SEPTEMBER 14

Taj McWilliams-Franklin grabbed five rebounds, including the 3000th of her career, in Minnesota's win over Indiana.

SEPTEMBER 17

Maya Moore scored a career-high 29 points in a win against Indiana, including matching a WNBA-record with threepointers in a quarter by draining five trevs in the third frame.

SEPTEMBER 20

Tai McWilliams-Franklin surpassed the 5000-point plateau for her career to become just the second player in league history to record 5000 points and 3000 rebounds in a career.

SEPTEMBER 23

Maya Moore scored 11 points, surpassing the 1000-point plateau in her career.

SEPTEMBER 23

Despite losing to San Antonio, Minnesota finished the regular season matching a franchise record with 27 wins. The Lynx finished the season setting new WNBA records in rebounding margin (+6.9) and assists per game (20.8).

SEPTEMBER 23

Minnesota finished the regular season shooting .4729 percent from the floor, the second highest field goal percentage in WNBA history (.4733 by Phoenix in 2010).

SEPTEMBER 24

Lindsay Whalen was named the WNBA Peak Performer for assists, the second consecutive year she has earned the honor. Whalen finished the year averaging a league-best 5.39 assists per game

OCTOBER 2

Behind a game-high 21 points from Seimone Augustus, the Lynx finish off a 2-1 series win over the Seattle Storm to advance to the Western Conference Finals for the second consecutive season

OCTOBER 7

Augustus leads the Lynx with 21 points in Game 2 of the Western Conference Finals to help Minnesota sweep the Sparks.

OCTOBER 17

Trailing by seven after one. Minnesota outscores the Fever by 19 over the next three quarters to even the WNBA Finals at 1-1. Augustus scored a team-high 27, while Maya Moore added 23

OCTOBER 21

Despite 22 points from Lindsay Whalen, Indiana defeats Minnesota 87-78 to close out the WNBA Finals, 3-1.

DECEMBER 5

Re-signed head coach Cheryl Reeve to a multi-year contract extension.

2013

MARCH 1

In three-team trade, traded Candice Wiggins to Tulsa in exchange for forward/center Janel McCarville from New York and Tulsa's 2014 second-round pick.

APRIL 15

Selected four players in the 2013 WNBA Draft, including: Lindsey Moore (12th overall), Ta'Shauna Rodgers (14th overall), Janeesa Jeffery (24th overall) and Waltiea Rolle (36th overall).

JUNE 1

Former Golden Gopher Janel McCarville made her Lynx debut in Minnesota's season opener with a 90-74 victory over Connecticut.

IUNF 6

Minnesota assisted on 30 of 36 baskets to match a franchise single-game record in assists in its 99-79 win over the Phoenix Mercury. The team also equaled a franchise single-game record for fewest turnovers (6).

JUNE 10

Forward Rebekkah Brunson was named Player of the Week by the league, the fourth honor of her career. She averaged 12.5 points (on 66.7% shooting) and 13.5 rebounds per game during the week.

JUNE 19

Maya Moore grabbed a career-high 16 rebounds in Minnesota's win over Phoenix, posting a then-seasonhigh 26 points for the first 25+ point/15+ rebound effort in franchise history.

JUNE 23

The Lynx starting five (Whalen, Augustus, Moore, Brunson, McCarville) contributed 82 points on 64.4% (29-for-45) shooting in Minnesota's 88-79 win over Tulsa.

Seimone Augustus posted a then-season-high 22 points for her third 20+ effort of the season and club-record 91st of her WNBA career.

JUNE 28

Lynx guard Lindsay Whalen was nominated for the 2013 ESPYs in the category of "Best WNBA Player.

The Lynx posted a final 24-point margin (88-64) over Los Angeles for the Lynx' largest victory of the season and their biggest vs. Los Angeles since an 83-58 home triumph on June 16, 2007, Devereaux Peters contributed a season-high 14 points and team-best nine rebounds.

JULY 7

The Lynx defeated the Phoenix Mercury 91-59, the 32-point spread matched the second-largest winning margin in club history and their biggest ever against the Mercury.

JULY 9

Monica Wright made her first start of 2013 for an injured Seimone Augustus, scoring a season-high 22 point. She finished 7-for-10 from the floor and hit all eight of her FT attempts en route to the sixth 20+ point effort of her career.

JULY 11

Monica Wright pulled down a career-high nine rebounds in a career-best 39 minutes in the Lynx' 69-62 win over Indiana.

Lindsay Whalen finished with 25 points and 11 assists to become the first player in WNBA history to register two 25+ point, 10+ assist games in a career.

Rebekkah Brunson notched 17 points and 12 rebounds at Tulsa, her sixth double-double of the year and club-record 35th in a Lvnx uniform.

JULY 18

Seimone Augustus and Maya Moore were voted in by fans to the starting lineup for the 2013 Western Conference All-Star team.

JULY 24

A franchise-record crowd of 16.404 showed up to celebrate Minnesota's 12th annual camp day, surpassing the previous mark of 16.227 set vs. Connecticut on July 14.2003.

JULY 25

Seimone Augustus, Maya Moore, Lindsay Whalen, Rebekkah Brunson and the entire Lvnx coaching staff headed to Connecticut for the 2013 WNBA All-Star Game. It was the second time in club history the Lynx have had four All-Star representatives and just the sixth time in WNBA history a team has send four or more All-Stars.

AUGUST 2

The Lynx shot 53.5% (38-for-71) from the floor against San Antonio their then-second-highest percentage of the season (54.8% at Tulsa, July 13) and the seventh time they've hit 50%+ overall.

AUGUST 4

The Lynx forced 21 turnovers leading to 27 points in their 18-point victory over the Seattle Storm. The 21 turnovers equaled the most forced by Minnesota this season. The win was Minnesota's 10th consecutive, the longest winning streak in the WNBA this season and third longest in club-history.

AUGUST 24

The Lynx shot a season-high 57.8% in their victory over Indiana, their best single-game percentage ever at Target Center. Janel McCarville chipped in a season-high 12 points to help defeat the Fever.

AUGUST 31

Rachel Jarry posted a season-high 14 points and Monica Wright had a career-high seven assists and game-high six rebounds in the Lynx 97-74 win over Seattle.

SEPTEMER 4

Maya Moore was named Western Conference Player of the Month of August, the first such honor of her career. Moore tallied 21.6 ppg, 6.3 rpg, 2.9 apg and 2.08 spg, while hitting 56.7% from the floor, including 50% (30-for-60) from beyond the arc. She is the fourth Lynx player in history to earn the monthly honor.

SEPTEMBER 4

Lindsay Whalen dealt a career-high and club-recording 14 assists, her fourth double-digit assist night of the season. Her previous career single-game best was 13 assists, set during her rookie year with Connecticut (June 27, 2004).

SEPTEMBER 6

The Lynx signed guard Lindsay Whalen to a multi-year contract extension.

SEPTEMBER 10

Minnesota clinched the first overall seed in the Western Conference and homecourt advantage throughout the Western Conference playoffs for the third consecutive season with its 73-60 win over Seattle. The win also marked Minnesota's third straight 25 win season, joining Houston (1998-2000) and Los Angeles (2000-02) as the only teams in WNBA history to string together three con secutive 25+ win seasons

SEPTEMBER 13

The Lynx signed guard Seimone Augustus to a multi-year contract extension

SEPTEMBER 14

Minnesota wrapped up its regular season with a 79-66 win over Chicago, securing the best record in the WNBA for the third consecutive season. Lindsay Whalen scored a game-high 23 points, while Maya Moore added with 22 points, 11 rebounds and six assists, her fourth doubledouble of the season and fourth career 20+ point/10+ rebound/5+ assist game.

SEPTEMBER 15

Maya Moore became the first player in WNBA history to finish the season as the league leader in both made three-pointers (72) and three-point percentage (.453). She also set the new single-season franchise record for three-point accuracy. surpassing Svetlana Abrosimova's previous mark (.446).

SEPTEMBER 14

The Lynx completed their 15th WNBA season with the league's best record for the third consecutive regular season campaign, the Lynx (26-8) became just the third team in league history to string together three consecutive 25+ seasons (Houston, 1998-00; Los Angeles, 2000-02).

OCTOBER 6

Minnesota became just the fourth team in WNBA history to reach the WNBA finals in three consecutive seasons (Houston, 1997-2000; Detroit, 2006-08).

OCTOBER 8

Minnesota finished the postseason 4-0 at home, improving to a WNBA-record 14-2 (.875) at Target Center in franchise postseason history, which stands as the best home winning percentage in WNBA postseason history.

OCTOBER 10

Won the second WNBA Title in franchise history, sweeping

the Atlanta Dream 3-0. Forward Maya Moore was named the 2013 WNBA Finals Most Valuable Player, averaging 20.0 points per game in her third finals apperance.

DECEMBER 5

Re-signed head coach Chervl Reeve to a multi-year contract extension.

2014

JANUARY 13

USA Basketball named Seimone Augustus, Lindsay Whalen. Maya Moore and Monica Wright to the 2014-16 USA Basketball Women's National Team pool.

FEBRUARY 4

The Minnesota Timberwolves and Lynx announced a plan to open a new practce facility across the street from Target Center in Block E. In addition to the practice facility, the teams are partnering with Mayo Clinic, who will operate a sports mediicine clinic adiacent to the practice space.

MARCH 17

Minnesota Lynx announced a mult-year partnership with Mayo Clinic that includes marguee placement on the team's home and away jerseys.

MARCH 20

Re-signed center Janel McCarvill eto a multi-year contract. AprlL 14

Selected four players in the 2014 WNBA Draft, including: Tricia Liston (12th overall), Asya Bussie (15th overall), Christina Foggie (24th overall) and Asia Taylor (36th overall).

APRIL 23

The WNBA announced the first-ever WNBA Preseason Tournament 2014, featuaring the defending champion Minnesota Lynx, Chicago Sky, Indiana Fever and Phoenix Mercury, will tip off on Friday May 9 at the HP Field House at ESPN Wide World of Sports Complex at Walt Disney World near Orlando, FL.

MAY 9

Defeated Phoenix, 72-64 in the opening game of the first ever WNBA Preseason Tournament at the ESPN Wide World of Sports Complex in Orlando, FL. Tan White scored 16 points in the victory.

MAY 11

Won the championship of the WNBA Preseason Tournament by defeating the Chicago Sky, 76-69, Rookie forward Asia Taylor scored 18 points and Maya Moore added 16 in the win.

MAY 16

Maya Moore scored 34 points in a 89-77 Lynx win over the

Washington Mystics in the 2014 regular season opener. Damiris Dantas had 12 points and 5 assists in the win, becoming the second player in WNBA history with 10+ rebounds and 5+ assists in her debut.

MAY 18

The Lynx received their 2013 championship rings and defeated the Connecticut Sun, 90-87 in overtime. Seimone Augustus hit the game-tying shot with 2.3 seconds left in regulation and Lindsay Whalen scored 10 of her 17 points in overtime to lead the Lynx to victory.

Maya Moore scored 33 points and had 12 rebounds in the home opening win over Connecticut. It was the first 30/10 game in Lynx history.

Maya Moore led the Lynx with a game-high 30 points in a 87-82 victory over the New York Liberty. It was a WNBA record fourth-straight 30+ point game for Moore. She also produced the then-most profilic scoring stretch in league history, amassing 135 points in the first four games of the season.

MAY 26

Janel McCarville pulls down 12 rebounds for Minnesota in a 77-72 victory over the Chicago Sky. The 12 rebounds are a high for McCarville in a Lynx uniform and one short of her career high.

MAY 27

Maya Moore is named WNBA Western Conference Player of the Week for the sixth time in her career. Moore averaged 33.8 points per game through the first week of play and scored 30+ points in every game.

MAY 30

Damiris Dantas scored a career-high 17 points in an 88-70 victory over San Antonio. The 6'4" forward shot 7-of-10 from the field and made her first career three-pointer.

The 87-79 victory over San Antonio marked head coach Cheryl Reeve's 100th win in her tenure with Minnesota. Her winning percentage is (100-43, 69.9%) is ranked first in WNBA history. Tan White scored 17 points in the win, her high point total in a Lynx uniform.

Lindsay Whalen is named Western Conference Player of the Week. Whalen averaged 18 points and seven assists per game in the week and didn't commit a turnover. The award is Whalen's second with the Lynx and sixth in her career.

JUNE 4

The Western Conference Player of the Month Award for May

went to Maya Moore. It was her third consecutive Player of the Month award dating back to the 2013 season. Moore averaged 29.2 points per game in May.

JUNE 8

Minnesota defeats Los Angeles 85-72 to win at the Staples Center for the first time since August 7, 2011. The victory matched a five-game regular season losing streak in LA. The Lynx limited the Sparks to 37.7% shooting, a defensive season-best.

JUNE 8

With 26 points against the Sparks, Seimone Augustus registered her 100th career 20+ point game. She is the Lynx franchise leader in 20+ point games. Damiris Dantas recorded 15 points and 11 rebounds which marked her first career double-double.

JUNE 12

The Lynx are honored at the White House by President Barack Obama for their 2013 WNBA Championship. It marked the second time the Lynx have been honored by the President (2012).

JUNE 15

Minnesota's bench scored a season-high 30 points in the team's 80-72 loss to the Mercury. Tan White scored 13 points and Asia Taylor added nine for the Lynx reserves.

JUNE 17

Minnesota took down Los Angeles at the Staples Center, 94-77. The win was the Lynx's second of the year in LA, the first time they've won two games in Los Angeles in the same year in franchise history. Minnesota also shot 63.8% from the field in the game, the second-highest mark in franchise history. Maya Moore's 31 points marked her fifth 30+ point game of the season and Tricia Liston scored a career-high nine points.

JUNE 18

Minnesota committed a franchise-record low six turnovers in a 92-79 loss to Phoenix. The Lvnx have set that mark on four occassions.

JUNE 20

Minnesota surprassed the two-million fan plateau when they drew 8,813 fans for their game against Washington. The Lynx passed the one-million fan plateau on May 20. 2007 against Sacramento.

JUNE 29

Janel McCarville scored 22 points in a 74-69 victory over the Seattle Storm. The 22 points marked McCarville's highest point total in a Lynx uniform. Maya Moore also blocked a career-high four shots in the victory.

JULY 3

Starting for the injured Seimone Augustus, Monica Wright scored a season-high 17 points in the Lynx win over the Stars. Devereaux Peters set a career-high with five steals.

JULY 8

Maya Moore was named a starter for the 2014 Boost Mobile WNBA All-Star Game. Moore led all players in votes and it marked her third time being voted an All-Star starter.

JULY 8

Maya Moore scored 30 points in the win over Los Angeles, her seventh 30+ point game of the season. It marked her 7th 30+ point effort of the season, breaking Seimone Augustus' club record of six (2006).

JULY 10

With 33 points and 11 rebounds against the Shock, Maya Moore broke Rebekkah Brunson's franchise-record for 20+ point/10+ rebound games in team history. Lindsay Whalen added 21 points and 10 assists, marking the 20th time in franchise history that teammates have recorded doubledoubles in the same game.

JULY 14

Mava Moore was named Western Conference Player of the Week.

JULY 15

Lindsay Whalen and Seimone Augustus were named reserves for the Western Conference for the 2014 All-Star Game. The Lynx coaching staff of Cheryl Reeve. Jim Peterson and Shelly Patterson also were chosen to coach the Western Conference.

JULY 16

The Lynx saw a franchise-record 16.413 fans watch them take down the Tulsa Shock on the team's annual "Camp Day" and Maya Moore scored 32 points to lead all scorers.

Maya Moore was named Western Conference Player of the Week for the third time in 2014 after scoring 32 points in her lone game of the week.

Maya Moore scored a franchise-record and career-high 48 points in a double-overtime win over the Atlanta Dream. Moore's point total is the second-highest in WNBA history. Rebekkah Brunson returned from injury and scored 17 points and added 12 rebounds in her first action of the season.

JULY 24

Minnesota clinched a playoff spot due to Seattle's loss to

New York. It marks the fourth straight year that the Lynx will be competing in the postseason.

JULY 25

Minnesota's game over San Antonio marked the first time all season that the starting lineup of Lindsay Whalen, Seimone Augustus, Maya Moore, Rebekkah Brunson and Janel McCarville was used. All five starters scored in doublefigures in the win.

JULY 27

The Lvnx defeated Connecticut to clinch home court advantage in the Western Conference Semi-finals.

Maya Moore was named Western Conference Player of the Week for the third-consecutive week and fourth time on the season.

JULY 31

Minnesota defeated Phoenix, 75-67, snapping the Mercury's franchise-record 16-game winning streak.

AUGUST 2

Maya Moore became the third player in WNBA history with multiple 40-point games in a season when she scored 40 in a win over the Tulsa Shock. The game was also Moore's 11th 30+ point game of the season, setting the WNBA record for that feat. Seimone Augustus scored 26 points for the Lynx, her 101st career 20+ point game.

AUGUST 4

For the WNBA-record fourth consecutive week, Maya Moore is named Western Conference Player of the Week.

AUGUST 5

Maya Moore was named Western Conference Player of the Month for the month of July. It is the second Player of the Month honor for Moore, who also was named for May.

AUGUST 5

Minnesota completed their second-biggest comeback of the season when Seimone Augustus hit a buzzer-beater to defeat the Indiana Fever. The Lynx were down by 15 points at one time. The win marked the ninth-largest comeback in franchise history.

AUGUST 7

Minnesota took down Chicago for their 11th consecutive win, marking the second-longest winning streak in franchise history.

AUGUST 12

With 20 points in a loss to L.A., Maya Moore broke

Seimone Augustus' record for most points in a season with 773 points.

AUGUST 15

Rebekkah Brunson became the franchise-leader in offensive rebounds, pulling down her 436th offensive board in a Lynx uniform in Minnesota's loss to San Antonio.

AUGUST 16

Signed Rebekkah Brunson to a multi-year contract extension.

AUGUST 16

With an 80-63 victory over Tulsa in the regular season finale, Minnesota became the first team in WNBA history to record four-consecutive 25+ win seasons. The Lvnx finished the regular season with a 25-9 record.

2015

MAY 7

Re-signed forward Mava Moore to a four-year contract.

JUNE 27

Rebekkah Brunson jumped DeLisha Milton-Jones for fifth place on the WNBA's all-time rebounding chart. She finished the game against Phoenix with a game-high 13 rebound and knocked down her second-career three-pointer, her first since 2013.

JUNE 30

Guard Lindsay Whalen is named Western Conference Plaver of the Week for games played Monday, June 2 through Sunday, June 28. The award was Whalen's third with the Lynx and seventh of her career.

Maya Moore and Seimone Augustus are named All Stars for the Boost Mobile WNBA All-Star 2015

JULY 13

Maya Moore is named Western Conference Player of the Week for games played Monday, July 6 through Sunday, July 13. The award is Moore's first of the season and 11th of her career

JULY 20

Acquired guard Renee Montgomery and a 2nd-round pick in the 2016 WNBA Draft from Seattle in exchange for guard Monica Wright.

JULY 20

Maya Moore was named Western Conference Player of the Week for games played Monday, July 13 - Sunday, July 19. The award is Moore's second of the season and 12th of her career.

JULY 21

Lindsay Whalen is named a reserve in the Boost Mobile WNBA All-Star 2015. Though she did not play, it would have been Whalen's fifth career All-Star appearance.

JULY 25

Maya Moore was named MVP of the Boost Mobile WNBA All-Star 2015 after tallying an All Star Game-record 30 points. six boards and five assists.

JULY 27

Acquired center Sylvia Fowles along with a 2nd-round pick in the 2016 WNBA Draft from Chicago in a three-team trade that sent forward Damiris Dantas, forward Reshanda Grav and a 1st-round pick in the 2016 WNBA Draft to Atlanta.

JULY 29

Renee Montgomery exceeded the 5000-minute plateau for her WNBA career against Los Angeles.

AUGUST 3

Maya Moore is named Western Conference Player of the Week for games played Monday, July 27 through Sunday, August 2. The award is Moore's third of the season and 13th of her career.

AUGUST 4

Maya Moore was named Western Conference Player of the Month for the month of July after averaging 25.8 ppg. 8.8 rpg and 4.1 apg throughout July. The award is Moore's sixth of her career and marks the ninth time a Lynx player has earned the honor.

AUGUST 4

Maya Moore ends her streak of 11 games with 20+ points in the match against Los Angeles. The streak was the secondlongest such run in WNBA history, tied with Cynthia Cooper.

Sylvia Fowles scored her 3000th point versus Los Angeles.

Maya Moore pulled down her 1000th career rebound against Los Angeles.

AUGUST 9

Lindsay Whalen (4,791) moved past Seimone Augustus (4784) for 16th place on the WNBA's all-time scoring record.

AUGUST 11

Re-signed forward Shae Kelley for the rest of the season.

AUGUST 11

Lindsay Whalen dealt her 2000th career assist, becoming the third player in WNBA history to reach the mark. She is third to only Ticha Penicherio (2,599) and Sue Bird (2,179).

AUGUST 11

The Minnesota Lynx clinch their fifth-consecutive trip to the WNBA playoffs with an 83-76 victory over San Antonio.

AUGUST 11

Maya Moore posted her second 30+ point game of the season, marking her 16th 30+ game of her career which marks the most 30+ point games by an individual in Lynx history (Seimone Augustus 13, Katie Smith 12).

AUGUST 17

Maya Moore was named the Western Conference Player of the Week for games played August 10 through August 16. The award was her fourth of the season.

AUGUST 19

Rebekkah Brunson the contest with 12 points and 11 rebounds for her sixth double-double of the season and 75th of her career to tied for eighth place on the WNBA's all-time list with Chamique Holdsclaw.

Rebekkah Brunson picked up her 250th career blocked shot against San Antonio.

AUGUST 23

Devereaux Peters exceeds the 500-point mark in the match against Phoenix.

AUGUST 30

Sylvia Fowles reached 200 WNBA career games.

AUGUST 30

The Minnesota Lynx collected their 20th win of the 2015 season, making their fifth-consecutive season with 20 wins.

AUGUST 30

With the victory over Phoenix, the Lynx put together 125 wins over the last five seasons, ranking second in WNBA history.

Signed free-agent guard Kalana Greene for the rest of the season.

SEPTEMBER 4

Sylvia Fowles and Rebekkah Brunson both posted doubledoubles, marking 27th time in club history, including fifth in the 2015 season, two players have accomplished that feat in the same contest.

SEPTEMBER 4

The match against Indiana marked the first time in the 2015 season that all five starters scored in double figures in the same game.

SEPTEMBER 4

Rebekkah Brunson chipped in 14 points (7-for-10) and grabbed 11 rebounds for her seventh double-double of the season and 76th of her career to tie with Lauren Jackson for seventh place on the WNBA's all-time list for career double-doubles.

SEPTEMBER 6

Rebekkah Brunson grabbed her 1000th career offensive rebound, joining Taj McWilliams-Franklin and Yolanda Griffith as the only players in WNBA history to reach that plateau.

SEPTEMBER 11

Renee Montgomery ties Katie Smith's WNBA record for games played in a season with 36.

SEPTEMBER 11

After not starting in the game against Seattle, Maya Moore ends her 169-game streak for consecutive games played. The streak is the second-longest such run in franchise history following Nicole Ohlde who started 170 consecutive games.

2016

APRIL 17

Seimone Augustus, Lindsay Whalen, Maya Moore and Sylvia Fowles are named to the 2016 U.S. Olympic Women's Basketball Team to compete at the 2016 Olympic Games in Rio de Janeiro, Brazil.

MAY 14

In front of a nationally televised audience, the 2015 WNBA Champion Minnesota Lynx receive their championship rings on their way to a 95-76 victory over the Phoenix Mercury.

MAY 14

Janel McCarville credited with her 500th career assist versus Phoenix

MAY 18

Led by Sylvia Fowles' season-high 24 points and 13 rebounds, the Minnesota Lynx beat the Chicago Sky 97-80.

Maya Moore is named Western Conference Player of the Week for the games played May 14-May 22. The award is Moore's first of the season and 15th of her career.

MAY 31

Lindsay Whalen reached 400 WNBA career games.

Maya Moore was named Western Conference Player of the Month for the month of May after averaging 22.3 ppg and 5.3 apg. The award is Moore's seventh of her career, the most since the award's inception in 2010.

JUNE 4

Natasha Howard surpassed the 1000-minute mark in the Lynx 80-63 win over the Dallas Wings.

Maya Moore is named Western Conference Player of the Week for the games played May 30- June 5. The award is Moore's second of the season and 16th of her career.

JUNE 14

Jia Perkins passed Taj McWilliams-Franklin (580) for 6th on the league's all-time steal list. She finished tied with a game-high two steals.

JUNE 21

The Minnesota Lvnx set the all-time WNBA record for most consecutive games won to begin a season after a thrilling 72-69 victory over the Los Angeles Sparks.

JUNE 21

Maya Moore, Lindsay Whalen and Seimone Augustus are named to the WNBA's Top 20 greatest and most influential players in its history.

JUNE 27

The 2015 WNBA Champions visit President Barack Obama and the White House for the third time in franchise history.

JULY 7

Natasha Howard exceeds the 500-point mark in the matchup at the Connecticut Sun.

JULY 7

Maya Moore poured in 38 of her season-high 40 points after halftime in the matchup at Connecticut; it's her WNBArecord-tying third career 40+ night and the 20th time she's scored 30+ points.

JULY 7

Lindsay Whalen scored her 5000th career point at Connecticut, becoming the first player in WNBA history with 5000+ points, 2000+ assists and 1500+ rebounds.

Re-signed forward Bashaara Graves to a second seven-day contract.

Maya Moore is named Western Conference Player of the Week for the games played July 4-July 10. The award is Moore's third of the season and 17th of her career

JULY 15

Seimone Augustus grabbed her 1000th rebound versus New York.

JULY 15

Renee Montgomery scored her 2500th career point. The game was also the 250th of her career.

Maya Moore earned her second ESPY award, winning the vote over Elena Delle Donne, Angel McCoughtry, Tina Charles and DeWanna Bonner

JULY 17

Seimone Augustus scored her 5000th point at Dallas.

The Minnesota Lynx collected their 20th victory of the season in an 83-65 victory over the Atlanta Dream. This marks the sixth-consecutive season with 20 wins.

SHEPARD

JULY 21

The Minnesota Lynx announced that the Xcel Energy Center will be the team's venue for home games during the 2017

The Minnesota Lynx officially clinch a playoff spot for the 2016 WNBA playoffs.

AUGUST 20

As members of Team USA Seimone Augustus, Sylvia Fowles, Maya Moore and Lindsay Whalen defeat Anna Cruz and Team Spain in the Gold Medal Game 101-72.

AUGUST 28

Rebekkah Brunson grabbed her 1062nd offensive rebound to become the WNBA's all-time leader in offensive rebounds passing Tai McWilliams-Franklin.

SEPTEMBER 2

Maya Moore makes a career-high 12 free throws in the Lynx 75-69 victory over the Washington Mystics.

SEPTEMBER 4

Rebekkah Brunson swiped her 400th career steal versus Connecticut.

SEPTEMBER 6

Janel McCarville went over the 6000-career-minute mark in the matchup at L.A.

SEPTEMBER 11

Maya Moore played in her 200th career game in the match at San Antonio.

SEPTEMBER 20

Maya Moore was named Western Conference Players of the Month for the month of September. The award was her second Western Conference Player of the Month of the season and eighth of her career.

2017

APRIL 13

Selected Alexis Jones, Lisa Berkani and Tahlia Tupaea in the 2017 WNBA Draft.

MAY 22

Sylvia Fowles was named Western Conference Player of the Week for May 14-21, averaging 21.7 points, 10.0 rebounds and 2.0 blocks.

MAY 30

Sylvia Fowles was named Western Conference Player of the Week for May 22-28, averaging averaged 18.3 ppg. 11.3 rpg. 2.00 spg and 2.67 bpg while logging 26.0 mpg. She became the first player from the Western Conference and third overall since the award's inception to win in the first two weeks of the season.

JUNE 2

Sylvia Fowles was named Western Conference Player of the Month after she led the Lynx to a league-best 6-0 record. Marking the first Western Conference Player of the Month award for Fowles this season and the sixth of her career.

JUNE 2

Head Coach Cheryl Reeve was named WNBA Coach of the Month after guiding the Lynx to a league-best 6-0 record for a second straight season and extending Minnesota's franchise streak to 23 straight wins in the month of May dating back to 2012.

JUNE 3

Rebekkah Brunson scored 21 points in the 100-77 win over Seattle, upped her career points to 2.054 career points in a Lvnx uniform, surpassing Svetlana Abrosimova (2.033) for fifth place in franchise history.

JUNE 9

With Minnesota's win over the Washington Mystics, Lindsay Whalen secured win No. 295 in her career, surpassing Swin Cash (294) as the all-time winningest player in WNBA history.

JUNE 23

Sylvia Fowles totaled 21 points, a season-high 15 rebounds and five blocks against Washington, her second 20+ pts/10+ reb/5+ blk game this year (sixth career) and the third in Lynx history. Marking the league's top individual scoring, rebound and assist outings of 2017.

JUNE 25

The victory over San Antonio was the 122nd regular-season victory for the Lynx quartet of Seimone Augustus. Rebekkah Brunson, Maya Moore and Lindsay Whalen (now 129-31 overall), the top total for any foursome in WNBA history.

JULY 19

The 100-74 win over Dallas drew an announced attendance of 17,834, the largest regular-season crowd in franchise history. 2017

JULY 22

Forward Maya Moore was named Most Valuable Player of the 2017 All-Star Game on July 22 at KeyArena in Seattle, after helping the West post a 130-121 win. She becomes the third player in league history to be chosen MVP in consecutive All-Star Games, joining Lisa Leslie (2001, 2002) and Swin Cash (2009, 2011).

JULY 30

Clinched the franchise's seventh straight trip to the playoffs (nine overall) with a victory over Seattle and marked the 200th regular season home victory in franchise history.

Center Sylvia Fowles was named WNBA Western Conference

Player of the Month for July, her third consecutive monthly honor and the eighth of her career. Fowles averaged 21.1 ppg, 9.4 rpg and 2.38 bpg while shooting 71.7% from the floor and 81.6% from the line as Minnesota went 7-1 for the month

AUGUST 3

The victory over Atlanta marked the Lynx' 20th of the year, extending their string of 20-win seasons to seven - the longest such run in WNBA history. Minnesota completed its 19th WNBA season by winning three in a row (and five of its last six contests) to finish with the league's best record for the fifth time in seven years.

AUGUST 18

Lynx set WNBA records for largest victory margin (59), largest halftime lead (45) and most consecutive points scored (37) in their 111-52 triumph over Indiana.

AUGUST 25

The Lynx improved to 51-21 all-time vs. San Antonio with the 89-70 victory, the top win total by any WNBA team vs. a single opponent.

AUGUST 30

With the 80-69 win at Indiana, the Lynx completed the road portion of their 2017 slate with a 12-5 record, the third-best mark in club history (13-4 in both 2011 and 2016) and the seventh consecutive year they've finished above .500 away from home.

SEPTEMBER 1

Minnesota set a WNBA record by dishing 35 assists in the 110-87 win against Chicago, the fourth time this year (seventh overall) they were credited with 30+.

SEPTEMBER 12

Sylvia Fowles finished second to Los Angeles' Alana Beard in Defensive Player of the Year voting while being named to the All-Defensive First Team for the second consecutive vear and sixth time in her career. Maya Moore and Rebekkah Brunson were selected to the All-Defensive Second Team.

SEPTEMBER 14

Center Sylvia Fowles was announced as the WNBA's Most Valuable Player for 2017. Fowles received 35 of 40 firstplace votes from a national panel of sportswriters and broadcasters, outdistancing runner-up Tina Charles 385 to 199 in overall balloting (a 10-7-5-3-1 point system) to earn the first MVP award of her 10-year career.

SEPTEMBER 16

Minnesota sank a club playoff record 12 three-pointers, including a 7-for-7 effort in the third quarter that tied the WNBA Playoff mark for made threes in a single period. The Lynx also set league playoff records for most consecutive field goals made (13, from 5:55 in the second guarter to 8:29 in the third quarter) and most consecutive three-point field goals made (nine, from 4:48 in the second guarter to the end of the third quarter).

SEPTEMBER 17

The Lynx swept Washington in the 2017 Semifinals 3-0, marking the franchise's ninth playoff berth and seventh consecutive run.

OCTOBER 1

Sylvia Fowles finished with 22 points and 14 rebounds while Rebekkah Brunson tacked on 18 points and 13 boards in the 80-69 victory (14th career playoff doubledouble), becoming the sixth pair of Lynx teammates to register double-doubles in the same playoff game. Seimone Augustus marked a playoff career high with eight rebounds. Lindsay Whalen surpassed Tamika Catchings (2310) for the all-time lead in WNBA playoff minutes.

OCTOBER 4

Won the fourth WNBA Title in franchise history, winning the series 3-2.

OCTOBER 4

With the team's fourth WNBA Title. Rebekkah Brunson became the first player in league history to win five rings.

OCTOBER 19

Maya Moore was named the Women's Sports Foundation Sportswoman of the Year during the 38th annual Salute to Women in Sports.

DECEMBER 6

Maya Moore was named the Sports Illustrated Performer of the Year

DECEMBER 14

Sylvia Fowles was named Minnesota Professional Athlete of the Year at the Minnesota Sports Awards. The Lvnx center won the award for her outstanding WNBA season as league and Finals MVP, and for her work in the community.

DECEMBER 27

Coach Chervl Reeve was named the Star Tribune's Sportsperson of the Year.

2018

MARCH 14

Coach Chervl Reeve was selected as an assistant coach for the 2018 USA Basketball Women's National Team.

APRIL 12

In the 2018 WNBA Draft, the Lynx selected Ji-Su Park and Khalia Lawrence with the 17th and 24thpicks, respectively. before trading both players to the Las Vegas Aces for the 32nd overall selection Jill Barta and the Aces' 2019 secondround selection. With the 36th pick, the Lvnx selected University of Minnesota's Carlie Wagner.

In the WNBA's annual General Manager Survey, Lynx

forward Maya Moore was tabbed as the early favorite to win the MVP.

MAY 20

Maya Moore recreated the famous Michael Jordan "Wings" poster right across from the Lynx offices at Mayo Clinic Square.

MAY 20

In the season opener against the Los Angeles Sparks. the Lynx celebrated the 2017 Championship season and enjoyed a wonderful ring ceremony in front of a boisterous Target Center crowd.

MAY 23

Lindsay Whalen played in her 450th WNBA game, tving Becky Hammon for 9th all time. The Lynx downed the Wings, 76-68.

MAY 23

Sylvia Fowles recorded the first 20 point-20 rebound (23 points, 20 rebounds) game in Lynx regular-season history. The performance was the 18th such accomplishment in league history.

MAY 26

Fowles went 9-for-12 from the free-throw line against the Liberty and had then made 1.001 for her career. She's the 20th player in WNBA history to reach such a mark.

The Lynx celebrated the 2017 Championship with service in the Washington D.C. community. Minnesota teamed up with Samaritan's Feet, a nonprofit that provides new socks and shoes to children in underserved communities. The team also visited Payne Elementary, a D.C. public elementary school where all the students are low-income, and 30 percent are homeless.

With the victory over the Washington Mystics, the trio of Rebekkah Brunson, Maya Moore and Lindsay Whalen earned their 155th win together and became the winningest trio of players in WNBA history.

Additionally, Augustus passed DeLisha Milton-Jones to move to 11th on the WNBA's all-time scoring list. At the time, Augustus had 5,573 career points.

JUNE 16

The Lynx hosted the team's annual Pride Night presented by Xcel Energy, in associated with Lavender Magazine and Twin Cities Pride.

JUNE 19

With the Lynx's victory over the Dallas Wings, coach Cheryl Reeve earned her 200th career win, a milestone only seven other WNBA coaches have reached.

JUNE 25

Maya Moore was named the Western Conference Player of the Week for games played June 18 through June 24. The award was the 18th of her career. During the week, Moore led the West in minutes with 34.3 per game and ranked second in the Western Conference in scoring with 22.3 ppg.

JUNE 26

In the 91-79 win against the Seattle Storm, Maya Moore scored, what was then, a season-high 32 points on 52.2 percent shooting. It was the 21st time in Moore's career she had scored 30 or more points.

JULY 2

Maya Moore was named the Western Conference Player of the Week for games played June 25 through July 1. The award is was her second-straight of the season and the 19th of her career. Moore led all scorers in each of the three Lynx contests, tallying 20+ in all three and averaging 27.3 points per game during that stretch.

JULY 5

In the fourth guarter against the Los Angeles Sparks, Rebekkah Brunson passed Tamika Catchings and claimed the WNBA's all time rebounding record. At the time, she had collected 3,318 career rebounds.

JULY 5

With the Lynx's win over the Sparks on Thursday night, Cheryl Reeve became the winningest female head coach in WNBA history, and the seventh-winningest coach of all

Maya Moore was featured on the cover of SLAM magazine: becoming the second women to featured on the cover

Minnesota Lynx guard Maya Moore received the June WNBA Cares Community Assist Award presented by State Farm for inspiring youth, supporting underprivileged children and improving criminal justice reform.

Seimone Augustus. Sylvia Fowles and Maya Moore were named to the 2018 WNBA All-Star Team. The nomination was Augustus' franchise-record eighth All-Star appearance. Fowles' fifth and Moore's sixth.

JULY 18

Sylvia Fowles earned her 558th career block, moving her to fourth all-time in the WNBA in the Lynx's win against the Indiana Fever.

JULY 19

Maya Moore was named "Best WNBA Player" at the ESPYS. This was her sixth ESPY win after winning the same award in 2014 and 2016, and claiming "Best Female College Athlete" three times during her UConn career.

Lindsay Whalen moved to fifth in steals in Lynx franchise history and 14th in WNBA history. At the time, the guard had nabbed 495 career steals.

JULY 25

Rebekkah Brunson was chosen by WNBA President Lisa Borders as an injury replacement for Los Angeles Sparks forward Nneka Ogwumike in the 2018 Verizon WNBA All-Star game. The selection is the sixth of her career. The Lynx would now have four representatives at the All-Star Game for the second straight year and a WNBA-record fourth time (2011, 2013, 2017).

JULY 28

The 2018 Verizon WNBA All-Star game was hosted by Target Center in Minneapolis. The 15th WNBA All-Star Game was broadcasted nationally by ABC and SiriusXM NBA Radio.

JULY 28

Maya Moore, Rebekkah Brunson and Team Parker defeated Seimone Augustus, Sylvia Fowles and Team Delle Donne 119-112. Moore won the All-Star award, her third in a row. Moore led Team Parker with 18 points, eight rebounds and six assists

AUGUST 5

The Lynx hosted the annual We Are Women Night presented by Xcel energy and featured quest speaker Nora Mclerny. The night celebrated the empowerment of girls and women as strong figures around the world.

AUGUST 10

With Minnesota's 89-73 win over the Aces in Las Vegas on Thursday night, the Lynx clinched their eighth-straight postseason appearance. That streak is the longest such active streak in the WNBA.

AUGUST 12

The Minnesota Lynx hosted their annual Breast Health Awareness Night presented by Mayo Clinic against the Seattle Storm.

AUGUST 13

Minnesota Lynx guard Lindsay Whalen announced her retirement from the WNBA effective at the conclusion of the 2018 season.

AUGUST 13

For the third time in the season. Maya Moore was named the Western Conference Player of the Week. The award was her 20th-career, tving Diana Taurasi for fourth all-time.

AUGUST 17

After declaring her intent to retire, Governor Mark Dayton proclaimed Sunday, August 19, 2018 as "Lindsay Whalen Day" throughout the state.

AUGUST 19

Against the Washington Mystics, Sylvia Fowles set the WNBA single-season rebounding record when she hauled in 14 rebounds, giving her 404 rebounds for the season.

AUGUST 20

Sylvia Fowles won the 2018 WNBA Peak Performer Award for rebounding average. In her 11th season, the 6-6 Fowles set WNBA single-season records for rebounding average (11.88 rpg) and total rebounds (404 in 34 games).

AUGUST 21

Sylvia Fowles was named the AP Defensive Player of the Year. Fowles finished the season with a league-high 8.3 defensive rebounds per game to go with 1.4 steals and 1.2 blocks.

AUGUST 22

Maya Moore and Sylvia Fowles were named to the AP All-WNBA Second Team. Fowles finished the season with averages of 17.7 points, 11.9 rebounds, 2.2 assists, 1.4 steals and 1.2 blocks per game. Moore averaged 18.0 points, 5.1 rebounds, 2.6 assists and 1.6 steals on the season.

AUGUST 30

The WNBA announced that Lynx forward Rebekkah Brunson and center Sylvia Fowles were named to the WNBA All-Defensive Second Team.

SEPTEMBER 7

Katie Smith became the first ever Lynx player to be inducted to the Naismith Memorial Basketball Hall of Fame.

SEPTEMBER 12

Maya Moore was named to the All-WNBA Second Team. The honor is the second of her career (2012).

OCTOBER 25

Lindsay Whalen was named Minnesota's Professional Athlete of the Year by the Minnesota Sports Awards presented by Sports Minneapolis.

NOVEMBER 29

Minnesota Lynx Radio Play-by-Play Announcer John Focke was nominated for Minnesota State Sportscaster of the Year by the National Sports Media Association.

DECEMBER 10

Lindsay Whalen was named The Athletic's Person of the Year for the state of Minnesota.

2019

FEBRUARY 1

Signed free agent forward Karima Christmas-Kelly.

FEBRUARY 5

Maya Moore decides to sit out the 2019 season.

FEBRUARY 25

Cheryl Reeve appeared in the inspiring Nike "Dream Crazier" commercial.

APRIL 10

Drafted Napheesa Collier (sixth), Jessica Shepard (16th), Natisha Hiedeman (18th), Cierra Dillard (20th) and Kenisha Bell (30th) in the 2019 WNBA Draft Minnesot then acquired guard Lexia Brown in a trade with the Connecticut Sun for draft rights to 18th overall pick Hiedeman.

APRIL 18

Announced the franchise will retire Lindsay Whalen's number 13 on Saturday, June 8 when the Lynx host the Los Angeles Sparks.

APRIL 22

The WNBA announced they had finalized a multi-year television partnership with CBS Sports Network. The network will give national coverage of 40 WNBA games.

APRIL 22

Acquired guard Odyssey Sims from the Los Angeles Sparks in exchange for guard Alexis Jones.

APRIL 24

Finalized the team's 2019 training camp roster by signing 2019 draft selections Napheesa Collier, Jessica Shepard, Cierra Dillard and Kenisha Bell, as well as signing forward Shao Ting and guard Taylor Emery.

MAY 1

Hired Sloane Martin as the team's radio play-by-play broadcaster.

MAY 1

The league announced that Twitter will stream 20 live WNBA games during the 2019 season. Two of those games feature the Lynx – at Seattle on June 4 and at Atlanta on August 6.





INDIVIDUAL RECORDS

110	-	-	212	70
MO	51	P	חוע	115

Career:	5,836	Seimone Augustus	
Season:	812	Maya Moore	2014
Game:	48	Maya Moore	vs. Atlanta, 7/22/14 (20T)
	40	Katie Smith	@ Detroit, 6/17/01;
		Maya Moore	@ Tulsa, 8/2/14
Half:	31	Maya Moore	@ Connecticut (2nd), 7/7/16
Quarter:	19	Maya Moore	vs. Tulsa (2nd), 7/12/12;
		Maya Moore	@ Tulsa (1st), 5/23/14
Overtime:	10	Lindsay Whalen	vs. Connecticut, 8/3/10;
		Lindsay Whalen	vs. Connecticut, 5/18/14

MOST FIELD GOALS MADE

Career:	2,381	Seimone Augustus	
Season:	296	Seimone Augustus	2007
Game:	16	Seimone Augustus	@ Sacramento, 7/29/07;
		Maya Moore	vs. Atlanta, 7/22/14 (20T)
Half:	12	Maya Moore	@ Tulsa (2nd), 7/19/15
Quarter:	7	Most recently: Sylvia Fowles	@ Connecticut (1st), 8/17/18
Overtime:	3	Most recently: Lindsay Whalen	vs. Connecticut, 5/18/14

MOST CONSECUTIVE FIELD GOALS MADE

13 Charde Houston 6/6/09 to 6/7/09

MOST FIELD GOALS ATTEMPTED

Career:	4,937	Seimone Augustus	
Season:	620	Seimone Augustus	2006
Game:	32	Maya Moore	vs. Connecticut, 7/22/15 (OT)
	28	Most recently: Maya Moore	@ Phoenix, 7/21/18
Half:	19	Maya Moore	vs. Connecticut (2nd), 7/22/15
Quarter:	12	Maya Moore	vs. Connecticut (4th), 7/22/15
Overtime:	6	Betty Lennox	vs. Utah, 5/25/02;
		Svetlana Abrosimova	vs. Detroit, 8/23/03

HIGHEST FIELD-GOAL PERCENTAGE

Career:	.606	(776-1,280) Sylvia Fowles	
Season:	.668	(129-193) Tamika Williams	2003
Game:	1.000	(11-11) Seimone Augustus	@ Los Angeles, 6/8/07
Half:	1.000	(8-8) Most recently: Sylvia Fowles	@ Connecticut (1st), 8/17/18
Quarter:	1.000	(7-7) Maya Moore	@ Los Angeles (3rd), 6/17/14
		(7-7) Sylvia Fowles	@ Connecticut (1st), 8/17/18

MOST THREE-POINT FIELD GOALS MADE

Career:	530	Maya Moore	
Season:	88	Katie Smith	2000
Game:	7	Katie Smith	@ Seattle, 6/14/03;
		Maya Moore	vs. Atlanta, 7/22/14 (20T)
Half:	5	Most recently: Maya Moore	vs. Los Angeles (2nd), 6/24/16
Quarter:	5	Maya Moore	vs. Indiana (3rd), 9/17/12;
		Maya Moore	vs. Los Angeles (3rd), 6/24/16
Overtime:	2	Lindsay Whalen	vs. San Antonio, 8/28/12

MOST CONSECUTIVE THREE-POINT FIELD GOALS MADE

Svetlana Abrosimova	6/30/05 to 7/15/05;
Seimone Augustus	6/17/12 to 6/27/12

MOST CONSECUTIVE GAMES WITH A THREE-POINT FIELD GOAL

32 Katie Smith 7/31/02 to 8/2/03

MOST THREE-POINT FIELD GOALS ATTEMPTED

Career:	1,381	Maya Moore	
Season:	240	Katie Smith	2001
Game:	14	Maya Moore	@ Chicago, 7/10/15
Half:	9	Most recently: Maya Moore	@ Chicago (2nd), 7/10/15
Quarter:	9	Amber Jacobs	vs. Phoenix (4th), 7/3/07

HIGHEST THREE-POINT FIELD-GOAL PERCENTAGE

Career:	.398	(68-171) Roneeka Hodges	
Season:	.453	(72-159) Maya Moore	2013
Game:	1.000	(6-6) Maya Moore	@ Phoenix, 8/9/11

MOST FREE THROWS MADE

Career:	891	Katie Smith	
Season:	246	Katie Smith	2001
Game:	18	Katie Smith	@ Los Angeles, 7/8/01 (0T)
	14	Katie Smith	@ Miami, 6/10/00;
		Seimone Augustus	vs. San Antonio, 7/9/06
Half:	12	Katie Smith	@ Miami (2nd), 6/10/00;
		Seimone Augustus	@ Sacramento (2nd), 8/10/06
Quarter:	9	Most recently: Maya Moore	@ Phoenix (1st), 7/21/18
Overtime:	6	Lindsay Whalen	vs Connecticut 8/3/10

MOST CONSECUTIVE FREE THROWS MADE

44 Candice Wiggins 9/9/09 to 6/22/10

MOST FREE THROWS ATTEMPTED

Career:	1,039	Katie Smith	
Season:	275	Katie Smith	2001
Game:	19	Katie Smith	@ Los Angeles, 7/8/01 (0T)
	18	Sylvia Fowles	vs. Atlanta, 9/17/16
Half:	14	Katie Smith	@ Miami (2nd), 6/10/00
Quarter:	10	Most recently: Maya Moore	vs. Washington (4th), 9/2/16
Overtime:	6	Rebekkah Brunson	vs. Phoenix (2nd), 7/24/10
		Lindsay Whalen	vs. Connecticut, 8/3/10

HIGHEST FREE-THROW PERCENTAGE

Career:	.860	(890-1,035) Maya Moore	
Season:	.899	(98-109) Katie Smith	2004
Game:	1 000	(13-13) Seimone Augustus	@ Sacramento 8/10/06



INDIVIDUAL RECORDS

	RFR		

Career:	2,158	Rebekkah Brunson	
Season:	404	Sylvia Fowles	2018
Game:	20	Rebekkah Brunson	vs. San Antonio, 8/28/12 (OT)
		Sylvia Fowles	vs. Dallas, 5/23/18
Half:	12	Most recently: Sylvia Fowles	@ Las Vegas (1st), 8/9/18
Quarter:	9	Adrian Williams	vs. New York (2nd), 6/24/06
Overtime:	5	Rebekkah Brunson	vs. Phoenix (2nd), 7/24/10

MOST OFFENSIVE REBOUNDS

Career:	688	Rebekkah Brunson	
Season:	123	Sylvia Fowles	2017
Game:	10	Tamika Williams	@ Phoenix, 6/23/02;
		Rebekkah Brunson	vs. Atlanta, 9/7/12 (20T)
Half:	8	Tamika Williams	@ Phoenix (2nd), 6/23/02
Quarter:	6	Rebekkah Brunson	vs. Atlanta (3rd), 9/7/12
Overtime:	3	Tamika Williams	vs. Houston, 8/4/06;
		Rebekkah Brunson	vs. Phoenix (2nd), 7/24/10

MOST DEFENSIVE REBOUNDS

Career:	1,470	Rebekkah Brunson	
Season:	282	Sylvia Fowles	2018
Game:	16	Sylvia Fowles	@ Las Vegas, 8/9/18
Half:	11	Sylvia Fowles	@ Las Vegas (1st), 8/9/18
Quarter:	7	Sylvia Fowles	@ Las Vegas (2nd), 8/9/18
Overtime:	3	Most recently: Rebekkah Brunson	vs. Atlanta (1st), 9/7/12
Game: Half: Quarter:	16 11 7	Sylvia Fowles Sylvia Fowles Sylvia Fowles	@ Las Vegas, 8/9/18 @ Las Vegas (1st), 8/9/ @ Las Vegas (2nd), 8/9

MOST ASSISTS

Career:	1,394	Lindsay Whalen	
Season:	199	Lindsay Whalen	2011
Game:	14	Noelle Quinn	vs. San Antonio, 8/19/07;
		Lindsay Whalen	vs. Los Angeles, 9/4/13
Half:	9	Noelle Quinn	vs. San Antonio (2nd), 8/19/07;
		Lindsay Whalen	vs. Connecticut (1st), 8/3/10
Quarter:	8	Lindsay Whalen	vs. Connecticut (2nd), 8/3/10
Overtime:	3	Lindsay Whalen	vs. Atlanta (2nd), 9/7/12;
		Janel McCarville	@ Chicago, 9/13/16

MOST BLOCKED SHOTS

Career:	198	Sylvia Fowles	
Season:	68	Vanessa Hayden	2005
Game:	6	Vanessa Hayden	vs. Charlotte, 6/4/05
Half:	4	Most recently: Sylvia Fowles	@ Seattle (2nd), 8/16/17
Quarter:	4	Devereaux Peters	@ Seattle (4th), 6/25/15
Overtime:	1	Most recently: Rebekkah Brunson	@ Chicago, 9/13/16

MOST STEALS

Career:	449	Maya Moore	
Season:	81	Nicky Anosike	2009
Game:	7	Most recently: Maya Moore	vs. Los Angeles, 9/4/12
Half:	5	Most recently: Maya Moore	vs. Connecticut (2nd), 5/18/14
Quarter:	5	Maya Moore	vs. Connecticut (4th), 5/18/14
Overtime:	2	Most recently: Rebekkah Brunson	vs. Atlanta (1st), 9/7/12

MOST PERSONAL FOULS

Career:	686	Maya Moore	
Season:	127	Nicole Ohlde	2007
Game:	6	Several times	
Half:	6	Most recently: Lindsay Whalen	vs. Tulsa (2nd), 6/21/15
Quarter:	6	Lindsay Whalen	vs. Tulsa (4th), 6/21/15
Overtime:	3	Most recently: Rebekkah Brunson	@ Chicago, 8/11/13

MOST DISQUALIFICATIONS (6 FOULS)

Career:	8	Katie Smith	
Season:	6 Tonya Edwards		1999
		Kathrin Ress	2007

MOST TURNOVERS

Career:	593	Seimone Augustus	
Season:	103	Sylvia Fowles	2018
Game:	11	Betty Lennox	@ Houston, 8/9/00
Half:	8	Betty Lennox	@ Houston (1st), 8/9/00
Quarter:	5	Charde Houston	@ Connecticut (4th), 5/27/10
Overtime:	3	Amber Jacobs	vs. Washington, 7/20/07

MOST GAMES PLAYED

Career:	358	Seimone Augustus	
Season:	34	Most recently:	
		Sylvia Fowles, Maya Moore	2018

MOST GAMES STARTED

Career:	358	Seimone Augustus	
Season:	34	Most recently:	
		Sylvia Fowles, Maya Moore	2018

MOST MINUTES PLAYED

Career:	10,763	Seimone Augustus	
Season:	1,234	Katie Smith	2001
Game (Reg):	40	Most recently: Maya Moore	vs. Phoenix, 8/30/15
Game (OT):	49	Sonja Tate	vs. Los Angeles, 7/1/99 (20T)



TEAM HIGHS

MOST POINTS			
Game:	124	vs. Phoenix	7/24/10 (20T)
	114	vs. Los Angeles	5/31/06
1st Half:	68	vs. Indiana	8/18/17
2nd Half:	70	@ Phoenix	9/3/08
1st Quarter:	37	vs. Indiana	8/18/17
2nd Quarter:	36	vs. Connecticut	8/3/10:
Life dealtor.	00	vs. Phoenix	5/20/12
3rd Quarter:	37	vs. Seattle	8/7/07
4th Quarter:	37	@ Phoenix	9/3/08
Overtime:	17	vs. San Antonio	8/28/12
Overtime.	17	vs. San Amonio	0/20/12
MOST FIELD 6	_		
Game:	45	vs. Chicago	9/1/17
Half:	27	vs. Indiana (1st)	8/18/17
Quarter:	14	MR: @ Connecticut (1st)	8/17/18
Overtime:	7	vs. San Antonio	8/28/12
MOST FIELD 6			7/04/40 (007)
Game:	95		7/24/10 (20T)
	86	vs. Phoenix	7/13/11;
	40	@ Los Angeles	7/5/12
Half:	48	vs. Phoenix (1st)	6/27/09
Quarter:	26	vs. Phoenix (2nd)	5/20/12;
		@ Los Angeles (4th)	7/5/12
Overtime:	12	vs. New York	6/29/16
HIGHEST FIEL	D-GOAL	PERCENTAGE	
Game:	.695	(41-59) @ Tulsa	7/10/12
Half:	.800	(12-15) vs. Phoenix (2nd	8/4/03
Quarter:	.929	(13-14) @ Indiana (1st)	6/7/09
Overtime:	.778	(7-9) vs. San Antonio	8/28/12
0.01.01.01		(1 0) 101 0411711101110	0/20/12
MOST THREE-	POINT F	ELD GOALS MADE	
Game:	16	vs. Sacramento	8/28/09
Half:	10	vs. Los Angeles (2nd)	5/31/06
Quarter:	7	vs. Los Angeles (3rd)	5/31/06;
		vs. Detroit (1st)	8/16/07;
		vs. Phoenix (4th)	8/22/17
Overtime:	2	MR: vs. San Antonio	8/28/12
MOSTTUPES	DOINT F	ELD GOALS ATTEMPTE	:D
Game:	33	@ Chicago	8/15/09
Game: Half [,]	33 20	@ Chicago MR: @ Chicago (2nd)	8/15/09
Quarter:	13	@ Sacramento (4th) @ Utah	9/13/09
Overtime:	5	w utan	7/28/01

		T FIELD-GOAL PERCEN	
Game:	.800	(4-5) vs. Connecticut	9/4/16
Half:	1.000	(5-5) vs. Detroit (2nd)	6/5/00;
		(5-5) @ Seattle (2nd)	7/1/06
Quarter:	1.000	(7-7) vs. Detroit (1st)	8/16/07
Overtime:	1.000	(2-2) MR: @ Chicago	8/7/10
MOST FREE	THROWS	MADE	
Game:	37	@ Los Angeles	7/8/01 (OT)
	33	vs. Phoenix	5/31/08
Half:	27	vs. Phoenix (2nd)	8/1/09:
		vs. Dallas (2nd)	6/19/18
Quarter:	16	@ Indiana (4th)	7/24/08;
addi torr		vs. Phoenix (3rd)	8/1/09
Overtime:	10	vs. Phoenix (2nd)	7/24/10:
Overanie.	10	vs. Connecticut	8/3/10
MOCT EDEE	TUDOWC	ATTEMPTED.	
Game:	1 HROW5 45	ATTEMPTED @ Sacramento	8/9/03
Half:	45 34		8/1/09
		vs. Phoenix (2nd)	-, .,
Quarter:	21	vs. Dallas (4th)	5/23/18
Overtime:	14	vs. Washington	7/7/09
HIGHEST FR		V PERCENTAGE	
Game:	1.000	(20-20) vs. Phoenix	8/4/03
MOST REBO	UNDS		
Game:	53	vs. Atlanta	9/7/12 (20T)
	51	@ Atlanta	6/19/11;
		vs. Dallas	7/9/16
Half:	31	vs. Phoenix (1st)	9/12/08
Quarter:	18	MR: vs. Phoenix (1st)	7/31/14
Overtime:	8	vs. Houston	6/30/04:
Ovoranio.	Ü	vs. Houston	8/4/06
MOST OFFE	NCIVE DEE	POLINDS	
Game:	22	vs. Utah	5/25/02 (OT)
dame.	21	@ Houston	7/12/07
Half.	14		7/12/07 7/12/07:
пан:	14	@ Houston (2nd) vs. Los Angeles (2nd)	,
Ouertor	9	@ Indiana (3rd)	8/20/11
Quarter:	9		5/19/07;
Overtime:	6	@ Indiana (3rd) vs. Houston	8/6/17 8/4/06
	-		5, 1, 50
MOST DEFE			7/0/40
Game:	41	vs. Dallas	7/9/16
Half:	22	MR: vs. Dallas (1st)	7/9/16
Quarter:	14	@ Atlanta (4th)	8/25/12
Overtime:	7	vs. Houston	6/30/04

Game:	35	vs. Chicago	9/1/
Half:	22	vs. Chicago (1st)	9/1
Quarter:	13	vs. Chicago (1st)	9/1/
Overtime:	5	vs. Atlanta (2nd)	9/7/
MOST BLOCK		S	
Game:	11	vs. Indiana	5/27
Half:	9	vs. Indiana (1st)	5/27
Quarter:	6	@ Indiana (4th)	7/11/
		vs. Indiana (1st)	5/27/
Overtime:	2	MR: @ Chicago	9/13/
MOST STEALS	5		
Game:	17	@ Atlanta	6/30
Half:	13	vs. San Antonio (1st)	7/28
Quarter:	7	MR: vs. Atlanta (4th)	8/3/
Overtime:	3	vs. Atlanta (2nd)	9/7
MOST PERSO	NAL FOU	ILS	
Game:	36	@ Detroit	6/20/08 (
	33	@ Utah	7/5/
Half:	22	vs. Washington (2nd)	7/20
Quarter:	13	@ Phoenix (4th)	8/9/
Overtime:	8	@ Los Angeles	7/8/
		@ Detroit	6/20
MOST DISQU	ALIFICAT	IONS (6 FOULS)	
Game:	3	vs. Washington	7/20/07 (0
		@ Detroit	6/20/08 (
	2	@ Charlotte	7/21/
		@ Seattle	7/21/
		@ Utah	7/28/01 (0
		@ San Antonio	8/16/
		@ Detroit	8/11/05 (
MOST TURNO			
Game:	32	vs. Washington	7/20/07 (
	27	vs. Phoenix	6/27
Half:	20	vs. Washington (2nd)	7/20
Quarter:	13	vs. Washington (4th)	7/20
Overtime:	4	MR: vs. Connecticut	7/22



TEAM LOWS

FEWEST POI	NTS			FEWEST REB	BOUNDS		
Game:	44	@ San Antonio	5/26/04	Game:	18	@ Los Angeles	8/23/05
1st Half:	11	vs. Houston	6/30/01	Half:	6	vs. Charlotte (1st)	8/3/01:
2nd Half:	18	@ Washington	8/13/10		-	vs. Seattle (2nd)	6/14/06
1st Quarter:	6	vs. Houston	6/21/08	Quarter:	1	@ Los Angeles (2nd)	6/8/07
2nd Quarter:	7	Most recently: @ Chicago	9/11/12	Overtime:	0	@ Detroit	8/11/05
3rd Quarter:	6	vs. Chicago	7/1/08	Ovorumo.	Ü	© Bodon	0/11/00
4th Quarter:	5	@ Atlanta	8/20/13;	FEWEST OFF	ENSIVE R	FROUNDS	
rai quartor.	· ·	vs. Indiana	5/27/16	Game:	1	vs. Indiana	6/22/14;
Overtime:	0	vs. Los Angeles	7/27/08	dano.	•	vs. Los Angeles	7/8/14
Ovoramo.	· ·	10. 2007 angoloo	1721700	Half:	0	Most recently: vs. Chicago (1st)	9/1/17
FEWEST FIE	I D GOALS	MADE		Quarter:	0	Most recently: vs. Washington (1st)	8/19/18
Game:	11	vs. Houston	7/23/01	Overtime:	0	Most recently: @ Chicago	9/13/16
Half:	2	vs. Houston (1st)	6/30/01	Overanie.	U	Most recently. Someage	3/10/10
Quarter:	1	Most recently: vs. Dallas (4th)	6/19/18	FEWEST DEF	ENCIVE D	EROLINDS	
Overtime:	0	vs. Los Angeles	7/27/08	Game:	11	vs. Charlotte	8/3/01
Overunie.	U	Vo. LOS Aligolos	1/21/00	Half:	3	Most recently: vs. Charlotte (2nd)	6/4/05
EEWECT EIE	DEONIE	ATTEMPTED		Quarter:	0	@ Seattle (4th)	6/27/14
Game:	36	@ Miami	5/28/02	Overtime:	0	@ Detroit	8/11/05
Half:	15	vs. Portland (1st)	7/10/02;	Overunie.	U	@ Delion	6/11/03
пан.	10	vs. Phoenix (2nd)	8/4/03	FEWEST ASS	ICTC		
Ougston	8	Most recently: @ Phoenix (4th)	5/25/16	Game:	3	@ Seattle	8/8/03
Quarter: Overtime:	4	@ Detroit	8/11/05	Half:	0	@ New York (2nd)	7/30/06
overume:	4	@ Detroit	6/11/05				
LOWECT FIE	ID COAL I	DEDCENTACE		Quarter:	0	Most recently: @ Phoenix (4th)	7/21/18
		PERCENTAGE	7/00/01	Overtime:	0	Most recently: vs. Phoenix (2nd)	7/24/10
Game:	.200	(11-55) vs. Houston	7/23/01	FEWEGT DI O	CIVED CITY	276	
Half:	.069	(2-29) vs. Houston (1st)	6/30/01	FEWEST BLO			74040
Quarter:	.067	(1-15) vs. Houston (1st)	6/21/08	Game:	0	Most recently: vs. Las Vegas	7/13/18
Overtime:	.000	(0-6) vs. Los Angeles	7/27/08				
EEWEGT THE	SEE BOILE	FIFT D COAL CAMED		FEWEST STE		Maria and the San Adada da	04544
		FIELD GOALS MADE	0/4.4/4.5	Game:	0	Most recently: @ San Antonio	8/15/14
Game:	0	Most recently: @ Phoenix	6/14/15				
Half:	0	Most recently: @ Los Angeles (1st)	8/2/18	FEWEST PER			04040
				Game:	8	vs. Seattle	8/12/18
		FIELD GOALS ATTEMPTED		Half:	2	@ Los Angeles (1st)	8/19/09;
Game:	4	Most recently: vs. Washington	9/2/16			vs. Dallas (1st)	5/23/18
Half:	1	Most recently: vs. Connecticut (1st)	9/4/16	Quarter:	0	Most recently: vs. Washington (2nd)	8/19/18
Quarter:	0	Most recently: vs. Los Angeles (4th)	7/5/18	Overtime:	0	vs. Houston	6/1/03;
						vs. Sacramento	7/11/04
		FIELD-GOAL PERCENTAGE					
Game:	.000	(0-15) @ San Antonio	5/26/04	FEWESTTUR			
				Game:	6	Most recently: vs. New York	7/15/16
FEWEST FRE	E THROW			Half:	1	Most recently: vs. Washington (2nd)	9/3/17
Game:	1	@ Portland	7/14/00	Quarter:	0	Most recently: @ Las Vegas (1st)	8/9/18
Half:	0	Most recently: vs. Seattle (1st)	8/12/18	Overtime:	0	Most recently: @ Dallas	7/17/16
FEWEST FRE	E THROW	SATTEMPTED					
Game:	3	vs. Houston	6/11/06;				
		@ Phoenix	8/7/15				
Half:	0	Most recently: vs. Seattle (1st)	8/12/18				
LOWEST FRE	E-THROW	/ PERCENTAGE					
Game:	.200	(1-5) @ Portland	7/14/00				
		,					

vs. Tulsa, 8/16/14



OPPONENT INDIVIDUAL RECORDS

Season:	116	Diana Taurasi, Phoenix (5 games)	2011
Game:	44	Deanna Nolan	@ Detroit, 6/20/08 (OT)
	38	Elena Delle Donne	vs. Chicago, 7/5/16
Half:	25	Sophia Witherspoon	vs. Portland (2nd), 7/2/00;
		Elena Delle Donne	vs. Chicago (1st), 7/5/16
Quarter:	20	Deanna Nolan	@ Detroit (4th), 6/20/08
Overtime:	11	Diana Taurasi	vs. Phoenix (2nd), 7/24/10

MOST FIELD GOALS MADE

Season:	36	Odyssey Sims, Tulsa (5 games)	2014
Game:	15	Deanna Nolan	@ Detroit, 6/20/08 (OT)
		Lauren Jackson	@ Seattle, 7/5/08;
		Candice Dupree	@ Indiana, 8/6/17

MOST FIELD GOALS ATTEMPTED

Season:	87	Odyssey Sims, Tulsa (5 games)	2014
Game:	29	Renee Montgomery	vs. Connecticut, 8/3/10 (OT)
	27	Cappie Pondexter	vs. Phoenix, 5/31/08;

Odyssey Sims

HIGHEST FIELD-GOAL PERCENTAGE

Season:	.070	(14-16) Janen Burse, Seattle (4 games)	2009
Game:	1.000	(8-8) Chiney Ogwumike	@ Connecticut, 7/7/16 (OT)

MOST THREE-POINT FIELD GOALS MADE

Season:	14	Nicole Powell, Sacramento (4 games)	2009
Game:	7	Diana Taurasi	@ Phoenix, 6/17/09;
		Becky Hammon	@ San Antonio, 7/1/12;
		Ivory Latta	@ Washington, 5/16/14;
		Kristi Toliver	vs. Los Angeles, 6/24/16;
		Sugar Rodgers	vs. New York, 6/29/16 (OT)

MOST THREE-POINT FIELD GOALS ATTEMPTED

Season:	42	Becky Hammon, San Antonio (5 games)	2010
Game:	15	Shanna Crossley	vs. San Antonio, 8/19/07

HIGHEST THREE-POINT FIELD-GOAL PERCENTAGE

Season:	1.000	(6-6) Andrea Congreaves, Orl. (2 games)	1999
Game:	1.000	(6-6) Kristi Toliver	@ Los Angeles, 7/5/12

MOST FREE THROWS MADE

Season:	37	Diana Taurasi, Phoenix (5 games)	2011
Game:	14	Most recently: Glory Johnson	vs. Tulsa. 7/12/12

MOST FREE THROWS ATTEMPTED

Season:	42	Diana Taurasi, Phoenix (5 games)	2011
Game:	17	Yolanda Griffith	@ Sacramento, 8/7/01;
		Candace Parker	@ Los Angeles, 7/5/12

HIGHEST FREE-THROW PERCENTAGE

Season:	1.000	(23-23) Swin Cash, Seattle (4 games)	2011
Game:	1.000	(14-14) Lisa Leslie	@ Los Angeles, 7/15/00;
		(14-14) Diana Taurasi	vs. Phoenix, 7/24/10 (20T)

MOST REBOUNDS

Season:	48	Jayne Appel, San Antonio (5 games)	2014
Game:	23	Michelle Snow	vs. Houston, 8/4/06 (OT)
	20	Érika de Souza	vs. Atlanta, 7/14/10

MOST OFFENSIVE REBOUNDS

Season:	18	Chante Black, Tulsa (5 games)	2010;	
		Courtney Paris, Tulsa (5 games)	2014	

Game: 9	Most recentl	y: Tina Charles	vs. Connecticut	8/3/10 (0T	١
---------	--------------	-----------------	-----------------	----------	----	---

MOST DEFENSIVE REBOUNDS

Season:	35	Candace Parker, Los Angeles (5 games)	2013
Game:	15	Lisa Leslie	@ Los Angeles, 6/11/04;
		Michelle Snow	vs. Houston, 6/30/04 (OT);
		Breanna Stewart	vs Seattle 8/12/18

MOST ASSISTS

Season:	37	Ticna Penicheiro, Sacramento (4 games)	1999
Game:	14	Most recently: Sue Bird	@ Seattle 7/1/06

MOST BLOCKED SHOTS

Season:	23	Brittiey Griller, Priderlix (4 garries)	2015
Game:	9	Margo Dydek	@ San Antonio, 5/26/04;
		Brittney Griner	vs Phoenix 8/30/15

MOST STEALS

Season:	15	Yolanda Griffith, Sacramento (4 games)	2004
Game:	9	Tamika Catchings	@ Indiana, 7/26/02

MOST PERSONAL FOULS

Season:	20	Yolanda Griffith, Sacramento (4 games)	2003;
		Danielle Adams, San Antonio (5 games)	2014

MOST DISQUALIFICATIONS (6 FOULS)

Season:	2	Kamila Vodichkova, Seattle (4 games)	2003;
		Lisa Leslie, Los Angeles (4 games)	2004;
		Kamila Vodichkova, Seattle (3 games)	2004;
		Camille Little, Seattle (4 games)	2010

MOST TURNOVERS

Season:	29	Becky Hammon, San Antonio (5 games)	2010
Game:	9	DeLisha Milton-Jones	vs. Los Angeles, 6/10/09;
		Recky Hammon	@ San Antonio 6/26/10

MOST MINUTES PLAYED

Season:	176	odyssey Sims, Tulsa (5 games)	2014
Game (Reg):	40:00	Most recently: DeWanna Bonner	vs. Phoenix, 8/30/15
Game (OT):	46:35	Sancho Lyttle	vs. Atlanta, 7/22/14 (20T)



OPPONENT TEAM HIGHS

MOST POINTS	5			MOST REBOU	JNDS		
Game:	127	Phoenix @ Minnesota	7/24/10 (20T)	Game:	56	@ San Antonio	6/16/06
	112	Phoenix @ Minnesota	7/13/11				
1st Half:	69	@ Phoenix	7/29/10	MOST OFFEN			
2nd Half:	64	Phoenix @ Minnesota	7/13/11	Game:	24	Connecticut @ Minnesota	8/3/10 (OT)
1st Quarter:	35	Most recently: @ San Antonio	7/1/12		20	Most recently: Los Angeles @ Minneso	ota 7/8/14
2nd Quarter:	35	@ Los Angeles	7/2/13;	MOCT DEFEN	CIVE DED	NINDS	
Oud Occarden	34	Washington Phoenix	5/27/18 7/22/09	MOST DEFEN	40	@ San Antonio	6/16/06
3rd Quarter: 4th Quarter:	34 39	@ Phoenix @ Minnesota	7/22/09 7/13/11	Game:	40	@ San Antonio	6/16/06
Overtime:	39 19	@ Los Angeles	7/13/11	MOST ASSIST	TC		
Overunie.	19	© LOS Aligeles	1/0/01	Game:	31	@ Chicago	7/8/17
MOST FIELD (OALS MA	ADE .		dame.	01	© Officago	7/0/17
Game:	47	Phoenix @ Minnesota	7/24/10 (20T);	MOST BLOCK	ED SHOTS		
		@ Phoenix	7/29/10	Game:	14	Indiana @ Minnesota	6/6/10
MOST FIELD (GOALS AT	TEMPTED		MOST STEAL	S		
Game:	96	Connecticut @ Minnesota	8/3/10 (OT)	Game:	21	Washington @ Minnesota	7/20/07 (OT)
	86	Tulsa @ Minnesota	5/23/10		19	@ Houston	8/9/00
HIGHEST FIEL				MOST PERSO			
Game:	.623	(38-61) @ Los Angeles	6/8/07	Game:	36	Washington @ Minnesota	7/7/09 (OT);
MOSTTUDES	DOINT EI	ELD GOALS MADE				Phoenix @ Minnesota	8/1/09
Game:	15	@ Phoenix	9/11/11;	MOSTTURNO	WEDC		
dame.	13	@ Washington	5/27/18	Game:	28	Most recently: Phoenix @ Minnesota	8/1/09
		@ Washington	3/2//10	dame.	20	MOST recently. Prioenta & Millinesota	0/1/09
MOSTTHREE	-POINT FI	ELD GOALS ATTEMPTED					
Game:	35	@ Washington	5/27/18				
		3					
HIGHEST THR	EE-POINT	FIELD-GOAL PERCENTAGE					
Game:	1.000	(3-3) Houston @ Minnesota	7/8/07;				
		(3-3) @ Los Angeles	9/12/13				
MOST FREE T							
Game:	42	Washington @ Minnesota	7/20/07 (OT)				
	33	@ Seattle	9/6/08				
MOSTEREE	LIDOWS A	TTELEBRE					
MOST FREE T			7/00/07 (OT)				
Game:	55 43	Washington @ Minnesota	7/20/07 (OT) 9/6/08				
	43	@ Seattle	9/0/08				
HIGHEST EDE	E-THPOW	PERCENTAGE					
Game:	1.000	(21-21) @ Seattle	7/1/06;				
dame.	1.000	(21-21) @ Seattle (21-21) @ Phoenix	6/19/13				
		(21 21) STHOOTIN	0/10/10				



OPPONENT TEAM LOWS

FEWEST POIN	ITS		
Game:	44	Miami @ Minnesota	7/28/00
1st Half:	16	Detroit @ Minnesota	6/12/99
2nd Half:	16	Portland @ Minnesota	6/13/02
1st Quarter:	5	Seattle @ Minnesota	9/5/09
2nd Quarter:	4	Dallas @ Minnesota	5/23/18
3rd Quarter:	5	@ New York	9/4/11
4th Quarter:	2	Atlanta @ Minnesota	8/3/17
Overtime:	0	Houston @ Minnesota	6/30/04
FEWEST FIEL	D GOALS I	MADE	
Game:	15	@ Seattle	6/30/00;
		San Antonio @ Minnesota	6/3/04
FEWEGT FIEL	D COM C	ATTEMPTED	
FEWEST FIEL Game	42	Cleveland @ Minnesota	8/16/99
dame.	42	Cievelatiu @ Willinesota	0/10/99
LOWEST FIEL	D-GOAL P		
Game:	.246	(17-69) Dallas @ Minnesota	7/9/16
FEWESTTHR	FE-POINT	FIELD GOALS MADE	
Game:	0	Most recently: @ Chicago	9/13/16 (OT)
		FIELD GOALS ATTEMPTED	
Game:	2	@ Washington	7/23/04
LOWEST THR	FE-POINT	FIELD-GOAL PERCENTAGE	
Game:	000	(0-6) Houston @ Minnesota	8/16/05;
danio	.000	(0-6) Sacramento @ Minnesota	8/27/05
FEWEST FREI			
Game:	1	@ Los Angeles	6/16/15
FEWEST EREI	THROW	SATTEMPTED	
Game:	4	Most recently: Atlanta @ Minnesota	8/3/17
	•		
		PERCENTAGE	
Game:	.250	(1-4) @ Los Angeles	6/16/15

FEWEST REBOUNDS Game: 17		7/26/02
FEWEST OFFENSIV Game: 2		7/28/17
FEWEST DEFENSIV Game: 8		5/28/02
FEWEST ASSISTS Game: 5	Washington @ Minnesota	7/20/07 (OT)
FEWEST BLOCKED S Game:		7/18/18
FEWEST STEALS Game: 1	Most recently: Seattle @ Minnesota	7/30/17
FEWEST PERSONAI Game: 7		6/15/02
FEWEST TURNOVEI Game: 5		6/14/13; 9/14/13

6/7/18



TWO-TEAM RECORDS

MOST POINTS			
Game:	251	Phoenix (127) @ Minnesota (124)	7/24/10 (20T)
	217	Phoenix (112) @ Minnesota (105)	7/13/11
Half:	133	Minnesota (70) @ Phoenix (63), 2nd	9/3/08
Quarter:	70	Minnesota (36) @ Atlanta (34), 4th	6/3/08
Overtime:	33	Minnesota (14) @ Los Angeles (19)	7/8/01
MOST FIELD 6	OALS M	ADE	
Game:	89	Phoenix (47) @ Minnesota (42)	7/24/10 (20T)
	82	Minnesota (35) @ Phoenix (47)	7/29/10
MOST FIELD G	OALS AT	TEMPTED	
Game:	180	Phoenix (95) @ Minnesota (85)	7/24/10 (20T)
	161	Phoenix (78) @ Minnesota (81)	9/12/08
HIGHEST FIEL	D-GOAL I	PERCENTAGE	
Game: .585 (7	72-123)	Minnesota (41-59, .695) @ Tulsa (31-64, .484)	7/10/12
MOST THREE-	POINT FI	ELD GOALS MADE	
Game:	25	Minnesota (11) @ Phoenix (14)	7/22/07:
		Minnesota (12) @ San Antonio (13)	9/23/12
MOST THREE-	POINT FI	ELD GOALS ATTEMPTED	
Game:	56	Minnesota (21) @ Washington (35)	5/27/18
MOST FREE T	UDOWS N	AADE	
Game:	63	Minnesota (29) @ Detroit (34)	6/20/08 (OT)
dame.	56	Most recently: Phoenix (30) @ Minnesota (26)	6/27/09
MOST FREE T			
Game:	83	Minnesota (42) @ Detroit (41)	6/20/08 (OT)
	77	Minnesota (45) @ Sacramento (32)	8/9/03

HIGHEST FREE-THROW PERCENTAGE

Game: .966 (28-29) Minnesota (18-19, .947) @ Washington (10-10)

MOST REBOUNDS							
Game:	98 95	Atlanta (45) @ Minnesota (53) Minnesota (39) @ San Antonio (56)	9/7/12 (20T) 6/16/06				
MOST OFFENSIV	E REBO	UNDS					
Game:	36	Most recently: Atlanta (19) @ Minnesota (17)	9/7/12 (20T)				
MOST DEFENSIV	E REBO	UNDS					
Game:	69	Phoenix (37) @ Minnesota (32)	9/12/08				
MOST ASSISTS							
Game:	59	Chicago (24) @ Minnesota (35)	9/1/17				
MOST BLOCKED S	SHOTS						
Game:	21	Tulsa (12) @ Minnesota (9)	5/23/10				
MOST STEALS							
Game:	31	Minnesota (12) @ Houston (19)	8/9/00				
MOST PERSONAL	FOULS						
Game:	70	Minnesota (36) @ Detroit (34)	6/20/08 (OT)				
	62	Washington (33) @ Minnesota (29)	8/30/08				
MOST TURNOVER	RS						
Game:	52	Washington (20) @ Minnesota (32)	7/20/07 (OT)				
	48	Most recently: Phoenix (28) @ Minnesota (20)	8/1/09				



TWO-TEAM RECORDS

FEWEST PO	INTS		
Game:	93	Minnesota (48) @ Washington (45)	8/21/99
Half:	33	Houston (22) @ Minnesota (11), 1st	6/30/01
Quarter:	15	San Antonio (8) @ Minnesota (7), 2nd	8/4/11
Overtime:	8	Houston (0) @ Minnesota (8)	6/30/04;
		Los Angeles (8) @ Minnesota (0)	7/27/08
FEWEST FII	ELD GOALS I	MADE	
Game:	29	Houston (18) @ Minnesota (11)	7/23/01
FEWEST FII	ELD GOALS /	ATTEMPTED	
Game:	91	Minnesota (47) @ Seattle (44)	6/30/00
I OWEST EII	ELD-COAL D	ERCENTAGE	
	2 (29-115)		7/23/01
Gaille: .252	2 (29-115)	nouston (16-60, .300) @ Millinesota (11-55, .200)	7/23/01
FEWEST TH	REE-POINT	FIELD GOALS MADE	
Game:	2	Most recently: Sacramento (0) @ Minnesota (2)	8/27/05
FEWEST TH	REE-POINT	FIELD GOALS ATTEMPTED	
Game:	11	Chicago (7) @ Minnesota (4)	7/1/08
EEWECT ED	EE THROWS	MADE	
Game:			6/16/15
Game:	5	Minnesota (4) @ Los Angeles (1)	0/10/13
FEWEST FR	EE THROWS	ATTEMPTED	
Game:	10	Seattle (6) @ Minnesota (4)	8/12/18
LOWESTER	FE-THROW	PERCENTAGE	
	35 (10-23)		7/14/00
	(.0 20)		., . 1,00

FEWEST REBOUN Game:	IDS 43	Minnesota (21) @ New York (22)	7/11/99
	. ,	.,.,,,,	
FEWEST OFFENS	IVE REE	BOUNDS	
Game:	5	New York (2) @ Minnesota (3)	7/6/01
FEWEST DEFENS	IVE REE	BOUNDS	
Game:	27	Minnesota (19) @ Miami (8)	5/28/02
FEWEST ASSISTS	5		
Game:	15	Minnesota (8) @ Miami (7)	6/10/00
FEWEST BLOCKE	D SHOT	S	
Game:	0	Cleveland (0) @ Minnesota (0)	5/31/00
		Washington (0) @ Minnesota (0)	8/30/11
		Minnesota (0) @ Tulsa (0)	5/23/14
FEWEST STEALS			
Game:	2	Minnesota (0) @ Charlotte (2)	7/21/99
FEWEST PERSON	IAI EOU	II S	
Game:	16	Seattle (8) @ Minnesota (8)	8/12/18
dame.	10	ocattic (o) & miniicoota (o)	0/12/10
FEWEST TURNOV			
Game:	13	Seattle (7) @ Minnesota (6)	8/7/07



TARGET CENTER RECORDS

INDIVIDUAL RECORDS

Game:

1.000

1.000

(14-14) Diana Taurasi, Phoenix

(13-13) Tina Thompson, Houston

MOST	POINTS				MOST REBOUND	os		
Game:		48	Mava Moore. Minnesota vs. Atlanta	7/22/14 (20T)	Game:	23	Michelle Snow, Houston	8/4/06 (OT)
		38	Elena Delle Donne, Chicago	7/5/16		20	Érika de Souza. Atlanta	7/14/10:
Half:		29	Katie Smith, Minnesota vs. Los Angeles (2nd)	6/3/00			Sylvia Fowles, Minnesota vs. Dallas	5/23/18
Quarte	er:	19	Maya Moore, Minnesota vs. Tulsa (2nd)	7/12/12			.,	
Overtin	me:	11	Diana Taurasi, Phoenix	7/24/10	MOST OFFENSIV	VE REB	DUNDS	
			,		Game:	10	Rebekkah Brunson, Minnesota vs. Atlanta	9/7/12 (20T)
MOST	FIELD GOA	LS M	ADE			8	Most recently: Sylvia Fowles, Minnesota vs. Dallas	5/23/18
Game:		16	Maya Moore, Minnesota vs. Atlanta	7/22/14 (20T)				
		15	Maya Moore, Minnesota vs. Indiana	8/24/13	MOST DEFENSIV	VE REB	DUNDS	
					Game:	15	Michelle Snow, Houston	6/30/04 (OT);
MOS1	FIELD GOA	LS AT	TEMPTED				Rebekkah Brunson, Minnesota vs. San Antonio	8/28/12 (OT);
Game:		32	Maya Moore, Minnesota vs. Connecticut	7/22/15 (OT)			Breanna Stewart, Seattle	8/12/18
		28	Seimone Augustus, Minnesota vs. New York	6/24/06;				
			Maya Moore, Minnesota vs. Phoenix	8/30/15	MOST ASSISTS			
					Game:	14	Noelle Quinn, Minnesota vs. San Antonio	8/19/07;
			PERCENTAGE				Lindsay Whalen, Minnesota vs. Los Angeles	9/4/13
Game:	1.0	000	(8-8) Svetlana Abrosimova, Minnesota vs. Detroit	7/13/05;				
			(8-8) Taj McWilliams-Franklin, Minnesota vs. Seattle	6/6/12	MOST BLOCKED			0.100.14.5
					Game:	9	Brittney Griner, Phoenix	8/30/15
		NTFI	ELD GOALS MADE					
Game:		7	Maya Moore, Minnesota vs. Atlanta	7/22/14 (20T);	MOST STEALS	-	Mark and the Mark Mark Mark Mark Mark Mark Mark Mark	0/4/40
			Kristi Toliver, Los Angeles	6/24/16;	Game:	7	Most recently: Maya Moore, Minnesota vs. Los Angeles	9/4/12
			Sugar Rodgers, New York	6/29/16 (OT)	MOSTTURNOVE	'DC		
MOCT	TUDEE DO	NIT EU	ELD GOALS ATTEMPTED		Game:	. KS	Dethy Lannay Minnageta va Utah	E/0E/00 (OT).
Game:		15		8/19/07	Gaille:	9	Betty Lennox, Minnesota vs. Utah	5/25/02 (OT); 6/10/09
Gaine:		10	Shanna Crossley, San Antonio	0/19/07			DeLisha Milton-Jones, Los Angeles	0/10/09
MOST	FREE THRO)WS N	/ADE		MOST MINUTES	PLAYE	D	
Game:		14	Most recently: Glory Johnson, Tulsa	7/12/12	Game (Reg):	40	Most recently: Maya Moore, Minnesota vs. Phoenix	8/30/15:
			,,,		(9).		DeWanna Bonner. Phoenix	8/30/15
MOST	FREE THRO)WS A	TTEMPTED		Game (OT):	49	Sonja Tate, Minnesota vs. Los Angeles	7/1/99 (20T)
Game:		18	Svetlana Abrosimova, Minnesota vs. Utah	5/25/02 (OT);	` '			` '
			Sylvia Fowles, Minnesota vs. Atlanta	9/17/16				
			•					
HIGH	EST FREE-TI	HROW	/ PERCENTAGE					

7/24/10 (20T)

6/17/03



TARGET CENTER RECORDS

TEAM HIGHS

55

40

HIGHEST FREE-THROW PERCENTAGE 1.000

Game:

Game:

Washington

Minnesota vs. Phoenix

Minnesota vs. Phoenix

(20-20) Los Angeles

(20-20) Minnesota vs. Phoenix

MOST POINTS				MOST REBO	UNDS		
Game:	127	Phoenix	7/24/10 (20T)	Game:	53	Minnesota vs. Atlanta	9/7/12 (20T)
	114	Minnesota vs. Los Angeles	5/31/06		51	Minnesota vs. Dallas	7/9/16
Half:	64	Minnesota vs. Sacramento (1st)	8/28/09;				
		Phoenix (2nd)	7/13/11	MOST OFFE	NSIVE REBO	DUNDS	
Quarter:	39	Phoenix (4th)	7/13/11	Game:	24	Connecticut	8/3/10 (OT)
Overtime:	17	Phoenix (2nd)	7/24/10;		20	Most recently: Los Angeles	7/8/14
		Minnesota vs. San Antonio	8/28/12				
				MOST DEFE	NSIVE REBO	DUNDS	
MOST FIELD GO	DALS M	ADE		Game:	41	Minnesota vs. Dallas	7/9/16
Game:	47	Phoenix	7/24/10 (20T)				
	44	Minnesota vs. Phoenix	5/20/12	MOST ASSIS			
				Game:	30	Most recently: Minnesota vs. Phoenix	6/6/13
MOST FIELD GO	DALS AT	TEMPTED					
Game:	96	Connecticut	8/3/10 (OT)	MOST BLOC			
	86	Most recently: Minnesota vs. Phoenix	7/13/11	Game:	14	Indiana	6/6/10
HIGHEST FIELD	-GOAL	PERCENTAGE		MOSTSTEA	LS		
Game:	.578	(37-64) Minnesota vs. Indiana	8/24/13	Game:	21	Washington	7/20/07 (OT)
		,			18	Phoenix	6/27/03
MOST THREE-F	POINTF	IELD GOALS MADE					
Game:	16	Minnesota vs. Sacramento	8/28/09	MOST PERS	ONAL FOUL	S	
				Game:	36	Washington	7/7/09 (OT);
MOST THREE-F	POINTF	IELD GOALS ATTEMPTED				Phoenix	8/1/09
Game:	34	Seattle	5/27/12				
				MOSTTURN	OVERS		
MOST FREE TH	ROWS	MADE		Game:	32	Minnesota vs. Washington	7/20/07 (OT)
Game:	42	Washington	7/20/07 (OT)		28	Most recently: Phoenix	8/1/09
	33	Minnesota vs. Phoenix	5/31/08				
MOST FREE TH	ROWS	ATTEMPTED					
_							

7/20/07 (OT)

5/31/08;

8/1/09

5/28/03;

8/4/03



TARGET CENTER RECORDS

TEAM LOWS

LOWEST FREE-THROW PERCENTAGE

.286 (2-7) Sacramento

Game:

FEWEST POINT	TS			FEWEST REB	OUNDS		
Game:	44	Miami	7/28/00	Game:	18	Phoenix	6/27/03
Half:	11	Minnesota vs. Houston (1st)	6/30/01				
Quarter:	4	Dallas (2nd)	5/23/18	FEWEST OFF	ENSIVE RI	EBOUNDS	
Overtime:	0	Houston	6/30/04:	Game:	1	Minnesota vs. Indiana	6/22/14;
		Minnesota vs. Los Angeles	7/27/08			Minnesota vs. Los Angeles	7/8/14
		3				3, 11	
FEWEST FIELD	GOALS	MADE		FEWEST DEF	ENSIVE RI	EBOUNDS	
Game:	11	Minnesota vs. Houston	7/23/01	Game:	10	Phoenix	8/4/03
FEWEST FIELD	GOALS	ATTEMPTED		FEWEST ASS	ISTS		
Game:	40	Minnesota vs. Portland	7/10/02	Game:	5	Washington	7/20/07 (OT)
						3	(- /
LOWEST FIELD	-GOAL P	PERCENTAGE		FEWEST BLO	CKED SHO)TS	
Game:	.200	(11-55) Minnesota vs. Houston	7/23/01	Game:	0	Most recently: Indiana	7/18/18
FEWEST THRE	E-POINT	FIELD GOALS MADE		FEWEST STE	ALS		
Game:	0	Most recently: Minnesota vs. Chicago	8/7/14	Game:	0	Minnesota vs. Chicago	9/14/13
FEWEST THRE	E-POINT	FIELD GOALS ATTEMPTED		FEWEST PER	SONAL FO	OULS	
Game:	3	Houston	7/8/07	Game:	8	San Antonio	7/12/15;
						Seattle	8/12/18
LOWEST THRE	E-POINT	FIELD-GOAL PERCENTAGE				Minnesota vs. Seattle	8/12/18
Game:	.000	(0-13) Minnesota vs. New York	7/24/05				
				FEWEST TUR	NOVERS		
FEWEST FREE	THROW	SMADE		Game:	5	Chicago	9/14/13
Game:	2	Most recently: Phoenix	7/7/13				
FEWEST FREE	FEWEST FREE THROWS ATTEMPTED						
Game:	3	Minnesota vs. Houston	6/11/06				

5/24/03



SINGLE GAME

SINGLE GAME		
Longest game (regulation):	2:17	@ Atlanta, 8/14/15
Longest game (overtime):	2:43	vs. Washington, 7/7/09 (OT)
Shortest game:	1:31	vs. Seattle, 8/12/18
Most points scored by Minnesota in a loss:	124	vs. Phoenix (127), 7/24/10 (20T)
Fewest points scored by Minnesota in a victory:	48	@ Washington (45), 8/21/99
Most consecutive points scored, team:	33	vs. Indiana, 1st & 2nd quarters, 8/18/17
Most consecutive points scored to open game, team:	22	@ Seattle, 6/9/11
Most consecutive points allowed, team:	21	@ Charlotte, 1st half, 9/11/04
Most consecutive points allowed to open game, team:	21	@ Charlotte, 9/11/04
Most players scoring in double figures:	6	Most recently: vs. Washington, 8/19/18
(Fowles 26, Moore 16, Zandalasini 12, Augustus 10, Fagbenle 10, Whalen	10)	
Most players scoring 20 or more points:	3	Most recently: vs. Chicago, 9/1/17
(Fowles 27, Montgomery 21, Moore 20)		
Most points off the bench:	57	@ Houston, 7/17/08
(Wiggins 27, Hayden-Johnson 14, Rasmussen 10, Houston 4, Harding 2)		
Quickest disqualification on personal fouls:	8:21	Vanessa Hayden, vs. Los Angeles, 5/31/06
Earliest disqualification on personal fouls:	9:36, 4th quarter	Nicky Anosike, @ San Antonio, 7/19/08
Most technical fouls, team:	4	Most recently: @ Tulsa, 8/2/14
(Janel McCarville 2, Defensive Three Seconds 2)		
(Referees: Michael Price, Sue Blauch, Scott Bolnick.)		
Most technical fouls, both teams:	6	vs. San Antonio, 6/11/13
MIN: Cheryl Reeve, Devereaux Peters, 2 Defensive Three Seconds;		
SAN: Dan Hughes, Defensive Three Seconds)		

SEASON-TEAM

SEASON - I EAM		
Most 80-point games:	26	2012; 2017
Most consecutive 80-point games:	15	6/27/12 thru 9/9/12
Most games under 60 points:	16	1999
Most consecutive games under 60 points:	4	7/11/00 thru 7/20/00; 6/30/01 thru 7/6/01
Most 80-point games allowed:	22	2009
Most consecutive 80-point games allowed:	6	7/10/07 thru 7/25/07
Most games holding the opponent under 60 points:	11	1999
Most consecutive games holding the opponent under 60:	4	6/25/01 thru 7/1/01
Most games to shoot .500+:	14	2013
Most consecutive games to shoot .500+:	5	5/30/12 thru 6/9/12
Most games to shoot under .400:	22	2001
Most consecutive games to shoot under .400:	6	6/30/01 thru 7/10/01
Most games for the opponent to shoot .500+:	12	2009
Most consecutive games for the opponent to shoot .500+:	4	6/4/10 thru 6/13/10
Most games for the opponent to shoot under .400:	20	2001
Most consecutive games for the opponent to shoot under .400:	6	7/7/13 thru 7/21/13

(Referees: Roy Gulbeyan, Byron Jarrett, Thomas Nuñez)

SEASON - INDIVIDUAL

SEASON - INDIVIDUAL		
Most games with 30 or more points:	12	Maya Moore, 2014
Most games with 20 or more points:	23	Seimone Augustus, 2007
Most games with 10 or more points:	34	Seimone Augustus, 2007;
•		Maya Moore, 2014
Most games with 10 or more rebounds:	24	Sylvia Fowles, 2018
Most games with 10 or more assists:	4	Lindsay Whalen, 2010 & 2013
Most consecutive games with 30 or more points:	4	Maya Moore (5/16/14 thru 5/24/14)
Most consecutive games with 20 or more points:	11	Maya Moore (6/27/15 thru 8/1/15)
Most consecutive games with 10 or more points:	88	Seimone Augustus (6/18/06 thru 9/7/08)
Most consecutive games with 10 or more rebounds:	6	Rebekkah Brunson (6/3/11 thru 6/19/11);
•		Sylvia Fowles (8/20/17 thru 9/1/17):
		Sylvia Fowles (8/3/18 thru 8/14/18)
Most times led or shared scoring lead:	29	Seimone Augustus, 2007
Most times led or shared rebounding lead:	30	Sylvia Fowles, 2018
Most times led or shared assist lead:	29	Lindsay Whalen, 2011
		, .



MISCELLANEOUS RECORDS

LYNX HONOR ROLL

WNBA CHAMPIONS			
2017 Minnesota Lynx			
2015 Minnesota Lynx			
2013 Minnesota Lynx			
2011 Minnesota Lynx			

WNBA FINALS MOST VALUABLE **PLAYER**

2017	Sylvia Fowles
2015	Sylvia Fowles
2013	Maya Moore
2011	Seimone Augustus

WNBA MOST VALUABLE PLAYER

2017	Sylvia Fowles
2014	Maya Moore

DEFENSIVE PLAYER OF THE YEAR

2016 Sylvia Fowles

ROOKIE OF THE YEAR

2011	Maya Moore
2006	Seimone Augustus
2000	Betty Lennox

SIXTH WOMAN OF THE YEAR

2008 Candice Wiggins

COACH OF THE YEAR

2016	Cheryl Reeve
2011	Cheryl Reeve
2004	Suzie McConnell Serio

KIM PERROT SPORTSMANSHIP AWARD

2004 Teresa Edwards

ALL-WNBA TEAM

MEE III	IDA I LAM
2018	Maya Moore (2nd)
2017	Sylvia Fowles (1st)
	Maya Moore (1st)
2016	Maya Moore (1st)
	Sylvia Fowles (2nd)
2015	Maya Moore (1st)
2014	Maya Moore (1st)
	Seimone Augustus (2nd)
	Lindsay Whalen (2nd)
2013	Maya Moore (1st)
	Lindsay Whalen (1st)
	Seimone Augustus (2nd)
2012	Seimone Augustus (1st)
	Maya Moore (2nd)
	Lindsay Whalen (2nd)
2011	Lindsay Whalen (1st)
	Seimone Augustus (2nd)
2007	Seimone Augustus (2nd)
2006	Seimone Augustus (2nd)

Katie Smith (1st)

Katie Smith (2nd)

Katie Smith (1st)

Betty Lennox (2nd)

Katie Smith (2nd) **ALL-DEFENSIVE TEAM**

2003

2002

2001

2000

2018	Rebekkah Brunson (2nd
	Sylvia Fowles (2nd)
2017	Sylvia Fowles (1st)
	Rebekkah Brunson (2nd
	Maya Moore (2nd)
2016	Sylvia Fowles (1st)
2014	Maya Moore (2nd)
2013	Rebekkah Brunson (2nd
2011	Rebekkah Brunson (1st)
2010	Rebekkah Brunson (2nd
2009	Nicky Anosike (1st)

ALL-ROOKIE TEAM

ALL ILO	OIVIE I EMIT
2011	Maya Moore
2010	Monica Wright
2009	Renee Montgomery
2008	Nicky Anosike
	Candice Wiggins
2007	Lindsey Harding
2006	Seimone Augustus

NAISMITH MEMORIAL BASKETBALL HALL OF EAME

HALL U	LLWINE
2018	Katie Smith
2011	Teresa Edwards

WOMEN'S BASKETBALL

HALL O	F FAME
2018	Katie Smith
2010	Teresa Edwards
2009	Jennifer Gillom
2008	Suzie McConnell Serio
2007	Andrea Lloyd

FIBA HALL OF FAME

2013 Teresa Edwards

PLAYER OF THE MONTH

2017	Sylvia Fowles (July)
	Sylvia Fowles (June)
	Sylvia Fowles (May)
2016	Maya Moore (September)
	Maya Moore (May)
2015	Maya Moore (July)
2014	Maya Moore (August)
	Maya Moore (July)
	Maya Moore (May)
2013	Maya Moore (September)
	Maya Moore (August)
2011	Lindsay Whalen (August)
	Seimone Augustus (July)
	Rebekkah Brunson (June)

ROOKIE OF THE MONTH

1100111	
2011	Maya Moore (August)
	Maya Moore (July)
2008	Candice Wiggins (June)

COACH OF THE MONTH

2017 Cheryl Reeve (May)

PLAYER OF THE WEEK

PLAYER	R OF THE WEEK
2018	Maya Moore (Aug. 13)
	Maya Moore (July 2)
	Maya Moore (June 25)
2017	Sylvia Fowles (Aug. 14)
	Sylvia Fowles (July 24)
	Sylvia Fowles (June 12)
	Sylvia Fowles (May 30)
	Sylvia Fowles (May 22)
2016	Maya Moore (July 11)
	Maya Moore (June 6)
	Maya Moore (May 23)
2015	Maya Moore (Aug. 17)
	Maya Moore (Aug. 3)
	Maya Moore (July 20)
	Maya Moore (July 13)
	Lindsay Whalen (June 29)
2014	Maya Moore (Aug. 4)
	Maya Moore (July 28)
	Maya Moore (July 21)
	Maya Moore (July 14)
	Lindsay Whalen (June 2)
	Maya Moore (May 27)
2013	Maya Moore (Sept. 16)
	Maya Moore (Aug. 26)
	Maya Moore (Aug. 12)
	Rebekkah Brunson (June 10)
2012	Maya Moore (Sept. 10)
	Maya Moore (Aug. 20)
2011	Seimone Augustus (Aug. 29)
	Seimone Augustus (Aug. 8)
	Seimone Augustus (July 25)
	Rebekkah Brunson (July 18)
	Rebekkah Brunson (June 13)
2010	Lindsay Whalen (Aug. 9)
	Seimone Augustus (June 21)
2009	Candice Wiggins (June 29)
	Seimone Augustus (June 15)
2008	Seimone Augustus (June 2)
2006	Seimone Augustus (June 5)
2001	Katie Smith (June 3)
2000	Katie Smith (June 16)

ALL-STAR GAME

ALL SIA	IN GAIVIE
2018	Seimone Augustus
	Rebekkah Brunson
	Sylvia Fowles*
	Maya Moore* (MVP)
2017	Seimone Augustus
	Rebekkah Brunson
	Sylvia Fowles*
	Maya Moore* (MVP)
2015	Seimone Augustus*
	Maya Moore* (MVP)
	Lindsay Whalen
2014	Seimone Augustus
	Maya Moore*
	Lindsay Whalen
2013	Seimone Augustus*
	Rebekkah Brunson*
	Maya Moore*
	Lindsay Whalen
2011	Seimone Augustus
	Rebekkah Brunson*
	Maya Moore*
	Lindsay Whalen
2010	Rebekkah Brunson
	Lindsay Whalen
2009	Nicky Anosike
	Charde Houston
2007	Seimone Augustus
2006	Seimone Augustus
2005	Katie Smith
2003	Katie Smith
2002	Katie Smith
2001	Katie Smith
2000	Betty Lennox
	Katie Smith*
1999	Tonya Edwards
(*denotes	starter)

BROWN CHRISTMAS-KELLY COATES COLLIER DANTAS FOWLES MOORE SIMS TALBOT TING ADDITIONAL RIGHTS AUGUSTUS ROBINSON SHEPARD



MISCELLANEOUS RECORDS

LYNX AMONG LEAGUE LEADERS

1999

Brandy Reed 7th scoring (16.1) Katie Smith 9th 3FG pct. (.382) Tonya Edwards 11th scoring (14.8)

2000

Katie Smith 1st minutes (37.3), 2nd scoring (20.2), 9th FT pct. (.869)

Betty Lennox 5th 3FG pct. (.396), 10th scoring (16.9)

2001

Katie Smith 1st scoring (23.1), 1st minutes (38.6), 6th FT pct. (.895)

Svetlana Abrosimova 15th scoring (13.2)

2002

Katie Smith 1st minutes (36.7), 8th scoring (16.5) Tamika Williams 2nd FG pct. (.561), 7th rebounding (7.4)

Tamara Moore 5th FT pct. (.857)

2003

Tamika Williams 1st FG pct. (.668)

Katie Smith 5th scoring (18.2), 6th minutes (34.9), 7th FT pct. (.881)

Teresa Edwards 7th assists (4.4)

2004

Katie Smith 1st FT pct. (.899), 3rd minutes (34.8), 5th 3FG pct. (.432)

Tamika Williams 1st FG pct. (.540) Nicole Ohlde 7th blocks (1.32)

2005

Vanessa Hayden 2nd blocks (2.19) Chandi Jones 7th 3FG pct. (.420) Stacey Lovelace 10th 3FG pct. (.413)

2006

Seimone Augustus 2nd scoring (21.9), 5th FT pct. (.897), 6th minutes (33.1)

Vanessa Havden 6th blocks (1.33) Amber Jacobs 8th 3FG pct. (.392)

2007

Svetlana Abrosimova 2nd 3FG pct. (.446)

Seimone Augustus 2nd scoring (22.6), 4th FG pct. (.508), 5th 3FG pct. (.419), 7th FT pct. (.873)

Noelle Quinn 7th assists (4.4)

2008

Nicky Anosike 2nd steals (2.21), 9th rebounding (6.8), 10th blocks (1.26) Seimone Augustus 3rd scoring (19.1), 6th minutes (33.6), 7th FT pct. (.890)

Candice Wiggins 7th steals (1.80), 15th scoring (15.7)

Charde Houston 9th FG pct. (.492)

2009

Nicky Anosike 2nd steals (2.70), 7th rebounding (7.4), 10th FG pct. (.491)

Candice Wiggins 8th FT pct. (.893) Roneeka Hodges 9th 3FG pct. (.398) 2010

Nicky Anosike 2nd steals (2.00), 9th blocks (1.03), 10th rebounding (6.8)

Rebekkah Brunson 2nd rebounding (10.3), 10th blocks (0.97)

3rd assists (5.6), 3rd minutes (33.6), 5th FT pct. (.899) Lindsay Whalen

Seimone Augustus 5th minutes (33.3), 8th scoring (16.9)

2011

Lindsay Whalen 1st assists (5.9), 8th FG pct. (.511) Rebekkah Brunson 3rd rebounding (8.9), 9th FG pct. (.511)

Seimone Augustus 8th scoring (16.2), 9th 3FG pct. (.417), 10th FT pct. (.865)

2012

Lindsay Whalen 1st assists (5.4), 9th FG pct. (.505) Taj McWilliams-Franklin 3rd blocks (1.39), 6th FG pct. (.519) Seimone Augustus 4th 3FG pct. (.437), 9th scoring (16.6)

Rebekkah Brunson 4th rebounding (8.9), 5th blocks (0.94), 8th FG pct. (.505)

Maya Moore 4th FT pct. (.879), 11th scoring (16.4)

2013

Maya Moore 1st 3FG pct. (.453), 3rd scoring (18.5), 6th steals (1.74), 7th FT pct. (.882),

8th minutes (31.4), 10th FG pct. (.509) 3rd assists (5.8), 15th scoring (14.9)

Lindsay Whalen Rebekkah Brunson 5th rebounding (8.9)

Seimone Augustus 7th FG pct. (.516), 8th FT pct. (.879), 9th scoring (16.3)

2014

Maya Moore 1st scoring (23.9), 2nd minutes (34.7), 4th FT pct. (.884), 5th steals (1.88),

8th rebounding (8.1)

Lindsay Whalen 2nd assists (5.6), 14th scoring (14.1)

Devereaux Peters 9th blocks (1.00)

2015

Tricia Liston 2nd 3FG pct. (.429)

2nd scoring (20.6), 3rd minutes (33.4), 5th steals (1.64), 8th rebounding (6.7), Maya Moore

8th assists (3.5)

Lindsay Whalen 4th assists (4.3), 9th FT pct. (.882)

Rebekkah Brunson 5th rebounding (8.1) Sylvia Fowles 8th FG pct. (.507)

2016

Sylvia Fowles 4th rebounding (8.5), 4th blocks (1.79), 4th FG pct. (.595)

Maya Moore 5th scoring (19.3), 6th steals (1.56), 6th 3FG pct. (.404), 8th assists (4.2)

Lindsay Whalen 8th FT pct. (.892) Rebekkah Brunson 10th rebounding (7.3)

2017

Sylvia Fowles 1st FG pct. (.655), 2nd rebounding (10.4), 2nd blocks (1.97), 5th scoring (18.9) Maya Moore 2nd steals (1.88), 5th 3FG pct. (.411), 10th scoring (17.3), 10th minutes (31.3)

2018

Sylvia Fowles 1st rebounds (11.9), 1st FG pct. (.619), 5th steals (1.44), 9th blocks (1.24),

9th minutes (31.9), 11th scoring (17.7)

Maya Moore 1st steals (1.68), 9th scoring (18.0)



MISCELLANEOUS RECORDS

LYNX YEAR-BY-YEAR FINISH

YEAR	HEAD COACH	RECORD	WEST	GB	HOME	ROAD	ATTEND.
1999	Brian Agler	15-17	4th (6)	11	8-8	7-9	10,494
2000	Brian Agler	15-17	6th (8)	13	8-8	7-9	7,290
2001	Brian Agler	12-20	6th (8)	16	6-10	6-10	7,538
2002	Agler/VanDerveer	10-22	8th (8)	15	7-9	3-13	7,819
2003	Suzie McConnell Serio	18-16	4th (7)	6	11-6	7-10	7,074
2004	Suzie McConnell Serio	18-16	3rd (7)	7	11-6	7-10	7,418
2005	Suzie McConnell Serio	14-20	6th (7)	11	11-6	3-14	6,673
2006	McConnell Serio/Jenkins	10-24	7th (7)	15	8-9	2-15	6,442
2007	Don Zierden	10-24	6th (7)	13	7-10	3-14	6,971
2008	Don Zierden	16-18	6th (7)	8	9-8	7-10	7,057
2009	Jennifer Gillom	14-20	5th (6)	9	9-8	5-12	7,537
2010	Cheryl Reeve	13-21	5th (6)	15	7-10	6-11	7,622
2011	Cheryl Reeve	27-7	1st (6)	_	14-3	13-4	8,447
2012	Cheryl Reeve	27-7	1st (6)	_	16-1	11-6	9,683
2013	Cheryl Reeve	26-8	1st (6)	_	15-2	11-6	9,381
2014	Cheryl Reeve	25-9	2nd (6)	4	15-2	10-7	9,333
2015	Cheryl Reeve	22-12	1st (6)	-	13-4	9-8	9,364
2016	Cheryl Reeve	28-6	1st (6)	_	15-2	13-4	9,266
2017	Cheryl Reeve	27-7	1st (6)	_	15-2	12-5	10,407
2018	Cheryl Reeve	18-16	4th (6)	8	9-8	9-8	10,036
TOTALS		365-307			214-122	151-185	•

ALL-TIME LYNX RECORD BY MONTH

YEAR	MAY	JUNE	JULY	AUGUST	SEPTEMBER	OVERALL	
1999		4-3	7-7	4-7		15-17	
2000	1-0	8-5	4-9	2-3		15-17	
2001	1-0	4-6	2-11	5-3		12-20	
2002	1-1	4-7	2-11	3-3		10-22	
2003	2-1	5-5	6-5	5-5		18-16	
2004	2-3	4-5	8-3	1-0	3-5	18-16	
2005	1-2	7-5	3-6	3-7		14-20	
2006	1-3	4-7	4-8	1-6		10-24	
2007	0-5	5-5	2-10	3-4		10-24	
2008	4-0	4-7	5-6	1-0	2-5	16-18	
2009		7-3	3-6	2-8	2-3	14-20	
2010	1-5	4-5	2-6	6-5		13-21	
2011		6-3	7-1	11-2	3-1	27-7	
2012	5-0	8-1	2-3	6-0	6-3	27-7	
2013		7-2	7-1	8-4	4-1	26-8	
2014	6-0	6-5	9-1	4-3		25-9	
2015		7-2	7-2	6-6	2-2	22-12	
2016	6-0	7-3	8-1	1-1	6-1	28-6	
2017	6-0	6-1	7-1	6-5	2-0	27-7	
2018	2-3	7-3	6-4	3-6		18-16	
TOTALS	39-23	114-83	101-104	81-78	30-21	365-307	

YEARLY STATISTICAL RANKINGS

	POI	NTS	FG	1%							
YEAR	OFF	DEF	OFF	DEF	FT%	3PT%	REB	AST	STL	TO	BLK
1999	11	3	12	9	8	5	12	4	11	1	12
2000	9	9	13	8	5	2	15	9	14	8	16
2001	9	9	16	2	4	11	9	13	15	14	6
2002	16	5	12	6	16	7	6	12	13	15	10
2003	5	9	2	11	11	5	2	2	8	13	12
2004	12	2	12	2	12	10	6	7	9	13	3
2005	10	7	10	6	8	3	8	4	6	12	6
2006	8	13	7	12	11	4	9	13	14	6	8
2007	5	12	9	13	5	12	5	4	12	6	13
2008	2	12	2	11	5	11	10	6	3	1	8
2009	3	12	10	13	8	6	9	12	4	4	6
2010	6	9	12	9	9	11	4	11	3	1	9
2011	3	2	2	1	10	4	1	3	9	2	6
2012	1	5	1	2	7	1	2	1	9	5	2
2013	1	3	2	2	4	1	2	1	6	1	4
2014	2	6	2	4	6	4	6	1	9	1	5
2015	5	3	3	4	2	4	5	2	10	4	4
2016	2	2	2	2	5	7	1	2	3	3	5
2017	3	1	2	2	6	2	2	2	3	9	6
2018	9	2	6	6	8	8	2	5	6	10	9

ALL-TIME LYNX RECORD BY CONFERENCE

	WEST	ERN CONFE	RENCE	EASTI	ERN CONFE	RENCE
YEAR	HOME	ROAD	TOTAL	HOME	ROAD	TOTAL
1999	5-5	3-7	8-12	3-3	4-2	7-5
2000	3-7	2-9	5-16	5-1	5-0	10-1
2001	5-6	4-6	9-12	1-4	2-4	3-8
2002	5-5	1-10	6-15	2-4	2-3	4-7
2003	9-3	5-7	14-10	2-3	2-3	4-6
2004	8-3	4-7	12-10	3-3	3-3	6-6
2005	7-4	2-9	9-13	4-2	1-5	5-7
2006	5-5	1-9	6-14	3-4	1-6	4-10
2007	5-6	3-8	8-14	2-4	0-6	2-10
2008	5-5	3-7	8-12	4-3	4-3	8-6
2009	4-6	3-7	7-13	5-2	2-5	7-7
2010	5-6	3-8	8-14	2-4	3-3	5-7
2011	10-1	8-3	18-4	4-2	5-1	9-3
2012	11-0	6-5	17-5	5-1	5-1	10-2
2013	10-1	8-3	18-4	5-1	3-3	8-4
2014	9-2	6-5	15-7	6-0	4-2	10-2
2015	10-1	6-5	16-6	3-3	3-3	6-6
2016	7-1	8-0	15-1	8-1	5-4	13-5
2017	7-1	6-2	13-3	8-1	6-3	14-4
2018	4-4	5-3	9-7	5-4	4-5	9-9
TOTALS	134-72	87-120	221-192	80-50	64-65	144-115



GAMES WITH LARGEST MARGINS

DI	c	26	ST	M	IN	c
DI	יט	JE	31	YY	ш	0

MARGIN	OPPONENT	SCORE	DATE	SITE		
59	Indiana	111-52	8/18/17	Xcel Energy Center		
43	Los Angeles	114-71	5/31/06	Target Center		
37	Dallas	93-56	7/9/16	Target Center		
36	Phoenix	105-69	8/22/17	Xcel Energy Center		
32	Atlanta	110-78	6/10/16	Philips Arena		
32	New York	102-70	6/21/12	Target Center		
32	Phoenix	91-59	7/7/13	Target Center		
31	New York	88-57	8/18/13	Target Center		
30	Tulsa	101-71	6/30/11	BOK Center		
BIGGEST ROAD WINS						

MARGIN	OPPONENT	SCORE	DATE	SITE
32	Atlanta	110-78	6/10/16	Philips Arena
30	Tulsa	101-71	6/30/11	BOK Center
26	Washington	96-70	9/14/08	Verizon Center
26	New York	73-47	8/27/13	Prudential Center
25	Washington	98-73	6/9/17	Verizon Center

BIGGEST LOSSES

MARGIN	OPPONENT	SCORE	DATE	SITE
39	Sacramento	52-91	7/3/01	Target Center
38	Indiana	51-89	6/6/10	Target Center
33	Phoenix	46-79	7/29/99	America West Arena
31	Utah	56-87	7/5/02	Delta Center
31	Phoenix	68-99	8/8/06	US Airways Center
30	San Antonio	60-90	6/16/06	AT&T Center
30	Los Angeles	66-96	7/2/13	Staples Center
BIGGEST HOME LOSSES				

MARGIN	OPPONENT	SCORE	DATE	SITE
39	Sacramento	52-91	7/3/01	Target Center
38	Indiana	51-89	6/6/10	Target Center
27	Sacramento	59-86	7/22/06	Target Center
24	Phoenix	79-103	7/25/07	Target Center
20	Atlanta	66-86	8/5/18	Target Center

ALL-TIME HOME OPENER RESULTS (14-6)

DATE	SCORE	SITE	ATTENDANCE
6/12/99	Minnesota 68, Detroit 51	Target Center	12,122
5/31/00	Minnesota 73, Cleveland 62	Target Center	6,948
6/2/01	Phoenix 89, Minnesota 80	Target Center	10,040
5/25/02	Utah 79, Minnesota 75 (OT)	Target Center	11,481
5/24/03	Minnesota 72, Sacramento 71	Target Center	10,967
5/28/04	Minnesota 73, Washington 62	Target Center	6,361
5/25/05	Minnesota 68, Los Angeles 65	Target Center	5,665
5/23/06	Connecticut 81, Minnesota 69	Target Center	9,471
5/20/07	Sacramento 74, Minnesota 64	Target Center	9,831
5/18/08	Minnesota 84, Detroit 70	Target Center	9,972
6/6/09	Minnesota 102, Chicago 85	Target Center	8,708
5/16/10	Washington 87, Minnesota 76	Target Center	9,985
6/5/11	Minnesota 86, Los Angeles 69	Target Center	10,123
5/20/12	Minnesota 105, Phoenix 83	Target Center	12,611
6/1/13	Minnesota 90, Connecticut 74	Target Center	9,223
5/18/14	Minnesota 90, Connecticut 87 (OT)	Target Center	9,434
6/5/15	Minnesota 83, Tulsa 75	Target Center	9,020
5/14/16	Minnesota 95, Phoenix 76	Target Center	9,221
5/14/17	Minnesota 70, Chicago 61	Xcel Energy Center	9,234
5/20/18	Los Angeles 77, Minnesota 76	Target Center	13,032

ALL-TIME OPENING GAME RESULTS (13-7)

DATE	SCORE	SITE	ATTENDANCE
6/12/99	Minnesota 68, Detroit 51	Target Center	12,122
5/31/00	Minnesota 73, Cleveland 62	Target Center	6,948
5/31/01	Minnesota 82, Portland 65	Rose Garden	10,315
5/25/02	Utah 79, Minnesota 75 (OT)	Target Center	11,481
5/24/03	Minnesota 72, Sacramento 71	Target Center	10,967
5/20/04	Seattle 88, Minnesota 85	KeyArena	6,624
5/22/05	Houston 79, Minnesota 65	Toyota Center	8,250
5/23/06	Connecticut 81, Minnesota 69	Target Center	9,471
5/19/07	Indiana 83, Minnesota 64	Conseco Fieldhouse	9,210
5/18/08	Minnesota 84, Detroit 70	Target Center	9,972
6/6/09	Minnesota 102, Chicago 85	Target Center	8,708
5/15/10	Minnesota 80, Tulsa 74	BOK Center	7,806
6/3/11	Los Angeles 82, Minnesota 74	Staples Center	13,589
5/20/12	Minnesota 105, Phoenix 83	Target Center	12,611
6/1/13	Minnesota 90, Connecticut 74	Target Center	9,223
5/16/14	Minnesota 89, Washington 77	Verizon Center	7,395
6/5/15	Minnesota 83, Tulsa 75	Target Center	9,020
5/14/16	Minnesota 95, Phoenix 76	Target Center	9,221
5/14/17	Minnesota 70, Chicago 61	Xcel Energy Center	9,234
5/20/18	Los Angeles 77, Minnesota 76	Target Center	13,032



ALL-TIME RECORD STREAKS

LONG	SEST WINNING STREAKS	LONGE	ST LOSING STREAKS
13	9/4/11-6/15/12	10	8/8/06-6/3/07
13	5/14/16-6/21/16	10	7/1/07-7/25/07
11	7/10/12-9/9/12	8	7/5/00-7/21/00
11	7/8/14-8/7/14	7	7/3/02-7/19/02
11	9/16/16-6/11/17	7	8/18/05-5/27/06

LONGEST HOME WINNING STREAKS

18	7/12/12-8/4/13
13	7/2/16-5/28/17
11	6/20/14-8/7/14
9	7/16/11-8/30/11
9	9/8/11-6/27/12

LONGEST ROAD WINNING STREAKS

10	8/18/11-6/15/12
8	5/18/16-6/21/16
8	9/16/16-6/30/17
5	6/30/11-8/7/11
5	7/11/13-8/6/13

LON	GEST HOME LOSING STREAKS
5	7/3/07-7/25/07
4	7/3/02-7/19/02
4	7/22/06-8/4/06
4	5/20/07-6/1/07
4	7/10/09-8/1/09

LONGEST ROAD LOSING STREAKS

LUNG	E31 KUAD LUSIN
12	6/4/02-7/31/02
10	7/26/05-6/4/06
9	7/28/06-6/3/07
9	7/31/09-9/13/09

TOP SCORING GAMES OFF THE BENCH

LYNX

PTS	PLAYER	OPPONENT	DATE
32	Monica Wright	Phoenix	6/1/10
27	Candice Wiggins	@ Houston	7/17/08
26	Candice Wiggins	@ New York	6/14/08
26	Charde Houston	@ Phoenix	7/29/10
25	Candice Wiggins	@ Tulsa	7/10/12
24	Candice Wiggins	Houston	6/21/08
24	Candice Wiggins	@ San Antonio	7/19/08
24	Charde Houston	Los Angeles	8/12/10

OPPONENTS

PTS	PLAYER	TEAM	DATE
33	Renee Montgomery	Connecticut	8/3/10 (OT)
30	Angel McCoughtry	Atlanta	9/7/12 (20T)
26	Bridget Pettis	Phoenix	6/2/01
25	Tina Thompson	@ Houston	7/17/08
24	Penny Taylor	@ Phoenix	8/8/06
24	DeWanna Bonner	Phoenix	7/13/11

ALL-TIME COMEBACKS

DEFICIT	SCOF	RE/TIME	VS./@ OPPONENT	FINAL SCORE	DATE
25	25-50	1:30, 2nd Quarter	vs. Atlanta	97-93 (20T)	9/7/12
21	32-53	19:07, 2nd Half	vs. Los Angeles*	74-72	8/28/03
20	35-55	6:42, 2nd Half	vs. Phoenix	61-59	7/9/04
18	8-26	2:12, 1st Quarter	@ San Antonio*	94-89	8/23/14
18	25-43	5:24, 2nd Quarter	@ Seattle	76-73	6/25/15

LEADS THAT GOT AWAY

LEAD	SCOR	E/TIME	VS./@ OPPONENT	FINAL SCORE	DATE
19	40-21	2:27, 1st Half	vs. Los Angeles	77-81 (20T)	7/1/99
18	24-6	1:33, 1st Quarter	@ Washington	78-90	5/27/18
17	66-49	8:28, 4th Quarter	vs. Washington	87-91 (OT)	7/20/07
17	28-11	1:29, 1st Quarter	@ New York	67-80	8/23/09
17	45-28	5:45, 2nd Quarter	vs. Phoenix	124-127 (20T)	7/24/10
17	27-10	8:48, 2nd Quarter	vs. Los Angeles	77-78	8/12/10
*Playoff gan	пе				

LYNX ATTENDANCE

YEAR	TOTAL HOME ATTENDANCE	AVG. HOME ATTENDANCE	WNBA RANK	AVG. ROAD ATTENDANCE	AVG. WNBA ATTENDANCE
1999	167,901	10,494	5th (12)	9,313	10,207
2000	116,638	7,290	12th (16)	8,659	9,040
2001	120,607	7,538	11th (16)	8,899	9,075
2002	125,110	7,819	11th (16)	9,022	9,228
2003	120,253	7,074	12th (14)	8,532	8,826
2004	126,108	7,418	11th (13)	8,925	8,593
2005	113,447	6,673	12th (13)	7,462	8,171
2006	109,522	6,442	12th (14)	7,340	7,443
2007	118,513	6,971	12th (13)	7,754	7,742
2008	119,972	7,057	12th (14)	7,584	7,943
2009	128,127	7,537	9th (13)	8,199	8,024
2010	129,582	7,622	8th (12)	7,069	7,822
2011	143,607	8,447	5th (12)	8,464	7,888
2012	164,617	9,683	2nd (12)	7,267	7,457
2013	159,483	9,381	2nd (12)	7,299	7,531
2014	158,656	9,333	2nd (12)	7,783	7,578
2015	159,189	9,364	2nd (12)	7,154	7,318
2016	157,523	9,266	4th (12)	7,319	7,655
2017	176,919	10,407	2nd (12)	7,914	7,713
2018	170,620	10,036	2nd (12)	7,558	6,770
Totals	2,786,394	8,293	_	7,969	8,256

LYNX ALL-TIME LARGEST CROWDS

HOME			ROAD		
19,423	vs. Los Angeles*	Oct. 20, 2016	19,839	at Washington	Aug. 21, 1999
18,933	vs. Indiana*	Oct. 14, 2015	19,282	at Los Angeles	Aug. 27, 2017
17,933	vs. Indiana	July 18, 2018	18,165	at Indiana*	Oct. 19, 2012
17,834	vs. Dallas	July 19, 2017	17,317	at Sacramento	June 1, 2002
17,414	vs. Connecticut	July 22, 2015	17,317	at Sacramento	May 22, 2004



LYNX ALL-TIME OVERTIME RECORD

		HOME	ROAD	TOTAL
YEAR	GAMES	W-L	W-L	W-L
1999	2	0-2	0-0	0-2
2000	1	0-0	1-0	1-0
2001	3	1-0	0-2	1-2
2002	3	1-1	0-1	1-2
2003	2	1-1	0-0	1-1
2004	2	2-0	0-0	2-0
2005	2	0-0	1-1	1-1
2006	1	0-1	0-0	0-1
2007	3	1-1	0-1	1-2
2008	4	0-1	2-1	2-2
2009	2	1-0	0-1	1-1
2010	4	1-1	2-0	3-1
2011	0	0-0	0-0	0-0
2012	2	2-0	0-0	2-0
2013	1	0-0	0-1	0-1
2014	2	2-0	0-0	2-0
2015	1	0-1	0-0	0-1
2016	4	0-1	1-2	1-3
2017	0	0-0	0-0	0-0
2018	0	0-0	0-0	0-0
Totals	39	12-10	7-10	19-20

OVERTIME SUMMARY

TEAM	DATE	SITE	W/L	MIN-OPP
Atlanta	9/7/12	Target Center	W	97-93 (20T)
	7/22/14	Target Center	W	112-108 (20T)
Chicago	8/7/10	Allstate Arena	W	87-82
	8/11/13	Allstate Arena	L	86-94
	9/13/16	Allstate Arena	L	97-98
Cleveland	6/24/00	Gund Arena	W	60-57
Connecticut	6/13/07	Target Center	W	77-73
	8/3/10	Target Center	W	111-103
	5/18/14	Target Center	W	90-87
	7/22/15	Target Center	L	77-78
	7/7/16	Mohegan Sun Arena	L	89-93
Dallas	7/17/16	College Park Center	W	98-97
Detroit	7/1/02	Target Center	W	85-80
	8/23/03	Target Center	L	77-86
	8/11/05	The Palace	L	66-72
	6/20/08	The Palace	L	93-98
Houston	6/1/03	Target Center	W	68-64
	6/30/04	Target Center	W	58-50
	8/4/06	Target Center	L	73-77
	5/27/08	Reliant Arena	W	98-92
Indiana	7/24/08	Conseco Fieldhouse	W	84-80
	8/22/10	Conseco Fieldhouse	W	83-79
Los Angeles	7/1/99	Target Center	L	77-81 (20T)
	7/8/01	Staples Center	L	95-100
	7/27/08	Target Center	L	84-92
New York	6/29/16	Target Center	L	92-95
Orlando	8/20/99	Target Center	L	80-83
Phoenix	7/24/10	Target Center	L	124-127 (20T)
Sacramento	8/5/01	Target Center	W	79-76
	7/11/04	Target Center	W	83-73
San Antonio	9/1/09	AT&T Center	L	82-84 (20T)
	8/28/12	Target Center	W	96-84
Seattle	6/4/02	KeyArena	L	68-78
	6/15/05	KeyArena	W	86-81
Utah	7/28/01	Delta Center	L	60-68
	5/25/02	Target Center	L	75-79
Washington	7/10/07	Verizon Center	L	83-91
-	7/20/07	Target Center	L	87-91
	7/7/09	Target Center	W	96-94
		-		



YEAR-BY-YEAR LEADERS

TOTAL	. POINTS		FIELD	GOALS MADE		FIELD-	GOAL PERCENTAGE		
2018	Maya Moore	612	2018	Sylvia Fowles	237	2018	Sylvia Fowles	(237-383)	.619
2017	Sylvia Fowles		2017	Sylvia Fowles		2017	Sylvia Fowles		
2016	Maya Moore		2016	Maya Moore		2016	Sylvia Fowles		
2015	Maya Moore		2015	Maya Moore		2015	Sylvia Fowles		
2014	Maya Moore		2014	Maya Moore		2014	Seimone Augustus		
2013	Maya Moore		2013	Maya Moore		2013	Seimone Augustus		
2012	Maya Moore		2012	Maya Moore		2012	Taj McWilliams-Franklin		
2011	Seimone Augustus		2011	Seimone Augustus		2011	Lindsay Whalen		
2010	Seimone Augustus		2010	Seimone Augustus		2010	Seimone Augustus		
2009	Candice Wiggins		2009	Charde Houston		2009	Nicky Anosike		
2008	Seimone Augustus		2008	Seimone Augustus		2008	Charde Houston		
2007	Seimone Augustus		2007	Seimone Augustus		2007	Seimone Augustus		
2006	Seimone Augustus		2006	Seimone Augustus		2006	Seimone Augustus		
2005	Nicole Ohlde		2005	Nicole Ohlde		2005	Nicole Ohlde		
2004	Katie Smith		2004	Katie Smith		2004	Tamika Williams		
2003	Katie Smith	620	2003	Katie Smith	208	2003	Tamika Williams		
2002	Katie Smith		2002	Katie Smith	162	2002	Tamika Williams		
2001	Katie Smith		2001	Katie Smith	204	2001	Katie Smith		
2000	Katie Smith		2000	Katie Smith		2000	Kristin Folkl		
1999	Tonya Edwards	475	1999	Brandy Reed	168	1999	Brandy Reed		
SCORI	NG AVERAGE		FIELD	GOALS ATTEMPTED		FREE 1	THROWS MADE		
2018	Maya Moore	18.0	2018	Maya Moore	527	2018	Sylvia Fowles		. 128
2017	Sylvia Fowles		2017	Maya Moore		2017	Sylvia Fowles		. 136
2016	Maya Moore	19.3	2016	Maya Moore	498	2016	Maya Moore		. 145
2015	Maya Moore	20.6	2015	Maya Moore	566	2015	Maya Moore		. 136
2014	Maya Moore	23.9	2014	Maya Moore		2014	Maya Moore		. 160
2013	Maya Moore	18.5	2013	Maya Moore	458	2013	Lindsay Whalen		. 108
2012	Seimone Augustus		2012	Maya Moore	428	2012	Maya Moore		
2011	Seimone Augustus		2011	Seimone Augustus		2011	Lindsay Whalen		
2010	Seimone Augustus		2010	Seimone Augustus	410	2010	Lindsay Whalen		. 133
2009	Nicky Anosike		2009	Charde Houston		2009	Nicky Anosike		
2008	Seimone Augustus		2008	Seimone Augustus		2008	Candice Wiggins		
2007	Seimone Augustus		2007	Seimone Augustus	583	2007	Seimone Augustus		. 151
2006	Seimone Augustus		2006	Seimone Augustus	620	2006	Seimone Augustus		. 148
2005	Nicole Ohlde		2005	Nicole Ohlde		2005	Nicole Ohlde		
2004	Nicole Ohlde		2004	Katie Smith		2004	Nicole Ohlde		
			0000	Katie Smith		2003	Katie Smith		
2003	Katie Smith	18.2	2003	raue omini	400		raut oiiiui		
	Katie Smith Katie Smith		2003			2003	Katie Smith		
2003		16.5		Katie Smith	401				. 126
2003 2002	Katie Smith	16.5 23.1	2002			2002	Katie Smith		. 126 . 246



YEAR-BY-YEAR LEADERS

FREE :	THROWS ATTEMPTED		THREE	POINT FG MADE		THREE	-POINT FG PERCENTAGE	
2018	Sylvia Fowles	169	2018	Maya Moore	66	2018	Maya Moore(66-1	31) .365
2017	Sylvia Fowles	177	2017	Maya Moore	65	2017	Maya Moore(65-1	58) .411
2016	Maya Moore	167	2016	Maya Moore	65	2016	Maya Moore(65-1	31) .404
2015	Maya Moore	159	2015	Maya Moore	69	2015	Tricia Liston(27-	33) .429
2014	Maya Moore	181	2014	Maya Moore	62	2014	Maya Moore(62-1	35) .335
2013	Lindsay Whalen	138	2013	Maya Moore	72	2013	Maya Moore(72-1	
2012	Rebekkah Brunson	112	2012	Maya Moore	73	2012	Seimone Augustus(45-1)3) .437
2011	Lindsay Whalen	122	2011	Maya Moore		2011	Seimone Augustus(25-	
2010	Rebekkah Brunson	160	2010	Charde Houston		2010	Charde Houston(46-1	
2009	Nicky Anosike		2009	Roneeka Hodges		2009	Roneeka Hodges(68-1	
2008	Candice Wiggins	197	2008	Anna DeForge	47	2008	Anna DeForge(47-1	
2007	Seimone Augustus		2007	Svetlana Abrosimova		2007	Svetlana Abrosimova(45-1	
2006	Seimone Augustus			Amber Jacobs		2006	Amber Jacobs(40-1	
2005	Nicole Ohlde		2005	Katie Smith		2005	Stacey Lovelace(26-	
2004	Nicole Ohlde		2004	Katie Smith		2004	Katie Smith(60-1	
2003	Katie Smith		2003	Katie Smith		2003	Katie Smith(78-2	
2002	Katie Smith		2002	Katie Smith		2002	Tamara Moore(26-	
2001	Katie Smith		2001	Katie Smith		2001	Betty Lennox(20-	
2000	Katie Smith		2000	Katie Smith		2000	Betty Lennox(55-1	
1999	Tonya Edwards	98	1999	Tonya Edwards	66	1999	Katie Smith(52-1	36) .382
FREE-	THROW PERCENTAGE		THREE	POINT FG ATTEMPTED		OFFEN	SIVE REBOUNDS	
FREE- 2018	THROW PERCENTAGE Maya Moore(100-120)			POINT FG ATTEMPTED Maya Moore	181	OFFEN 2018	SIVE REBOUNDS Sylvia Fowles	122
		.833		Maya Moore		_		
2018	Maya Moore(100-120)	.833 .858	2018 2017		158	2018	Sylvia Fowles	123
2018 2017	Maya Moore(100-120) Maya Moore(109-127)	.833 .858 .892	2018 2017	Maya Moore	158 161	2018 2017	Sylvia FowlesSylvia Fowles	123
2018 2017 2016	Maya Moore (100-120) Maya Moore (109-127) Lindsay Whalen (66-74) Lindsay Whalen (67-76) Maya Moore (160-181)	.833 .858 .892 .882 .884	2018 2017 2016	Maya Moore	158 161 192	2018 2017 2016 2015 2014	Sylvia Fowles Sylvia Fowles Sylvia Fowles Rebekkah Brunson Maya Moore	123 84 87 72
2018 2017 2016 2015	Maya Moore (100-120) Maya Moore (109-127) Lindsay Whalen (66-74) Lindsay Whalen (160-181) Maya Moore (160-181) Maya Moore (90-102)	.833 .858 .892 .882 .884	2018 2017 2016 2015 2014 2013	Maya Moore		2018 2017 2016 2015 2014 2013	Sylvia Fowles	123 84 87 72 89
2018 2017 2016 2015 2014	Maya Moore (100-120) Maya Moore (109-127) Lindsay Whalen (66-74) Lindsay Whalen (67-76) Maya Moore (160-181) Maya Moore (99-102) Maya Moore (87-99)	.833 .858 .892 .882 .884 .882 .879	2018 2017 2016 2015 2014 2013	Maya Moore		2018 2017 2016 2015 2014 2013 2012	Sylvia Fowles	123 84 87 72 89 108
2018 2017 2016 2015 2014 2013 2012 2011	Maya Moore (100-120) Maya Moore (109-127) Lindsay Whalen (66-74) Lindsay Whalen (67-76) Maya Moore (160-181) Maya Moore (90-102) Maya Moore (87-99) Seimone Augustus (64-74)	.833 .858 .892 .882 .884 .882 .879	2018 2017 2016 2015 2014 2013 2012 2011	Maya Moore		2018 2017 2016 2015 2014 2013 2012 2011	Sylvia Fowles	123 84 87 72 89 108
2018 2017 2016 2015 2014 2013 2012	Maya Moore (100-120) Maya Moore (109-127) Lindsay Whalen (66-74) Lindsay Whalen (67-76) Maya Moore (160-181) Maya Moore (90-102) Maya Moore (87-99) Seimone Augustus (64-74) Lindsay Whalen (133-148)	.833 .858 .892 .882 .884 .882 .879 .865	2018 2017 2016 2015 2014 2013 2012 2011 2010	Maya Moore		2018 2017 2016 2015 2014 2013 2012 2011 2010	Sylvia Fowles	123 84 72 89 108 96 120
2018 2017 2016 2015 2014 2013 2012 2011 2010 2009	Maya Moore (100-120) Maya Moore (109-127) Lindsay Whalen (66-74) Lindsay Whalen (160-181) Maya Moore (160-181) Maya Moore (87-99) Seimone Augustus (64-74) Lindsay Whalen (133-148) Candice Wiggins (134-150)	.833 .858 .892 .882 .884 .882 .879 .865 .899	2018 2017 2016 2015 2014 2013 2012 2011 2010 2009	Maya Moore		2018 2017 2016 2015 2014 2013 2012 2011 2010 2009	Sylvia Fowles Sylvia Fowles Sylvia Fowles Rebekkah Brunson Maya Moore Rebekkah Brunson Rebekkah Brunson Rebekkah Brunson Rebekkah Brunson Nicky Anosike	123 84 72 89 108 96 120
2018 2017 2016 2015 2014 2013 2012 2011 2010 2009 2008	Maya Moore (100-120) Maya Moore (109-127) Lindsay Whalen (66-74) Lindsay Whalen (67-76) Maya Moore (160-181) Maya Moore (87-90) Seimone Augustus (64-74) Lindsay Whalen (133-148) Candice Wiggins (134-150) Seimone Augustus (105-118)	.833 .858 .892 .882 .884 .882 .879 .865 .899	2018 2017 2016 2015 2014 2013 2012 2011 2010 2009 2008	Maya Moore		2018 2017 2016 2015 2014 2013 2012 2011 2010 2009 2008	Sylvia Fowles Sylvia Fowles Sylvia Fowles Rebekkah Brunson Maya Moore Rebekkah Brunson Rebekkah Brunson Rebekkah Brunson Rebekkah Brunson Rebekkah Brunson Ricky Anosike	123 84 72 89 108 120 73
2018 2017 2016 2015 2014 2013 2012 2011 2010 2009 2008 2007	Maya Moore (100-120) Maya Moore (109-127) Lindsay Whalen (66-74) Lindsay Whalen (67-76) Maya Moore (160-181) Maya Moore (87-90) Seimone Augustus (64-74) Lindsay Whalen (133-148) Candice Wiggins (134-150) Seimone Augustus (105-118) Seimone Augustus (151-173)	.833 .858 .892 .882 .884 .882 .879 .865 .899 .893 .893	2018 2017 2016 2015 2014 2013 2012 2011 2010 2009 2008 2007	Maya Moore		2018 2017 2016 2015 2014 2013 2012 2011 2010 2009 2008 2007	Sylvia Fowles Sylvia Fowles Sylvia Fowles Sylvia Fowles Rebekkah Brunson Maya Moore Rebekkah Brunson Rebekkah Brunson Rebekkah Brunson Rebekkah Brunson Rebekkah Brunson Nicky Anosike Nicky Anosike Nicole Ohlde	123 84 72 89 108 96 120 73 78
2018 2017 2016 2015 2014 2013 2012 2011 2010 2009 2008 2007 2006	Maya Moore (100-120) Maya Moore (109-127) Lindsay Whalen (66-74) Lindsay Whalen (67-76) Maya Moore (90-102) Maya Moore (87-99) Seimone Augustus (64-74) Lindsay Whalen (133-148) Candice Wiggins (134-150) Seimone Augustus (105-118) Seimone Augustus (151-173) Seimone Augustus (151-173) Seimone Augustus (148-165)	.833 .858 .892 .882 .884 .882 .879 .865 .899 .893 .893 .893	2018 2017 2016 2015 2014 2013 2012 2011 2010 2009 2008 2007 2006	Maya Moore Charde Houston Roneeka Hodges Anna DeForge Kristen Mann Amber Jacobs		2018 2017 2016 2015 2014 2013 2012 2011 2010 2009 2008 2007 2006	Sylvia Fowles Sylvia Fowles Sylvia Fowles Sylvia Fowles Rebekkah Brunson Maya Moore Rebekkah Brunson Rebekkah Brunson Rebekkah Brunson Rebekkah Brunson Nicky Anosike Nicole Ohlde Tamika Williams	123 84 87 72 89 108 96 120 73 78 69
2018 2017 2016 2015 2014 2013 2012 2011 2010 2009 2008 2007 2006 2005	Maya Moore (100-120) Maya Moore (109-127) Lindsay Whalen (66-74) Lindsay Whalen (160-181) Maya Moore (160-181) Maya Moore (87-99) Seimone Augustus (64-74) Lindsay Whalen (133-148) Candice Wiggins (134-150) Seimone Augustus (151-173) Seimone Augustus (148-165) Nicole Ohlde (116-142)	.833 .858 .892 .882 .884 .882 .879 .865 .899 .893 .893 .893 .893	2018 2017 2016 2015 2014 2013 2012 2011 2010 2009 2008 2007 2006 2005	Maya Moore Charde Houston Roneeka Hodges Anna DeForge Kristen Mann Amber Jacobs Katie Smith		2018 2017 2016 2015 2014 2013 2012 2011 2010 2009 2008 2007 2006 2005	Sylvia Fowles Sylvia Fowles Sylvia Fowles Sylvia Fowles Rebekkah Brunson Maya Moore Rebekkah Brunson Rebekkah Brunson Rebekkah Brunson Nicky Anosike Nicky Anosike Nicole Ohlde Tamika Williams	123 84 87 72 89 108 96 120 73 78 69 73
2018 2017 2016 2015 2014 2013 2012 2011 2010 2009 2008 2007 2006 2005 2004	Maya Moore (100-120) Maya Moore (109-127) Lindsay Whalen (66-74) Lindsay Whalen (67-76) Maya Moore (160-181) Maya Moore (90-102) Maya Moore (87-99) Seimone Augustus (64-74) Lindsay Whalen (133-148) Candice Wiggins (134-150) Seimone Augustus (105-118) Seimone Augustus (151-173) Seimone Augustus (148-165) Nicole Ohlde (116-142) Katie Smith (98-109)	.833 .858 .892 .882 .884 .882 .879 .865 .899 .893 .890 .873 .897	2018 2017 2016 2015 2014 2013 2012 2011 2010 2009 2008 2007 2006 2005 2004	Maya Moore		2018 2017 2016 2015 2014 2013 2012 2011 2010 2009 2008 2007 2006 2005 2004	Sylvia Fowles Sylvia Fowles Sylvia Fowles Sylvia Fowles Rebekkah Brunson Rebekkah Brunson Rebekkah Brunson Rebekkah Brunson Rebekkah Brunson Rebekkah Brunson Nicky Anosike Nicole Ohlde Tamika Williams Tamika Williams Nicole Ohlde	123 84 87 72 96 120 73 78 78 79 73 76 83
2018 2017 2016 2015 2014 2013 2012 2011 2010 2009 2008 2007 2006 2005 2004 2003	Maya Moore (100-120) Maya Moore (109-127) Lindsay Whalen (66-74) Lindsay Whalen (67-76) Maya Moore (160-181) Maya Moore (87-99) Seimone Augustus (64-74) Lindsay Whalen (133-148) Candice Wiggins (134-150) Seimone Augustus (105-118) Seimone Augustus (148-165) Nicole Ohlde (116-142) Katie Smith (98-109) Katie Smith (98-109) Katie Smith (126-143)	.833 .858 .892 .882 .884 .882 .879 .865 .899 .893 .890 .873 .897 .817	2018 2017 2016 2015 2014 2013 2012 2011 2010 2009 2008 2007 2006 2005 2004 2003	Maya Moore	158	2018 2017 2016 2015 2014 2013 2012 2011 2010 2009 2008 2007 2006 2005 2004 2003	Sylvia Fowles Sylvia Fowles Sylvia Fowles Sylvia Fowles Rebekkah Brunson Rebekkah Brunson Rebekkah Brunson Rebekkah Brunson Rebekkah Brunson Rebekkah Brunson Ricky Anosike Nicky Anosike Nicole Ohlde Tamika Williams Nicole Ohlde Tamika Williams Nicole Ohlde Tamika Williams	123 84 87 72 89 120 73 78 78 78 76 76 76 76 76 76 76
2018 2017 2016 2015 2014 2013 2012 2011 2010 2009 2008 2007 2006 2005 2004 2003 2002	Maya Moore (100-120) Maya Moore (109-127) Lindsay Whalen (66-74) Lindsay Whalen (67-76) Maya Moore (160-181) Maya Moore (87-99) Seimone Augustus (64-74) Lindsay Whalen (133-148) Candice Wiggins (134-150) Seimone Augustus (105-118) Seimone Augustus (151-173) Seimone Augustus (148-165) Nicole Ohlde (116-142) Katie Smith (98-109) Katie Smith (126-143) Tamara Moore (44-53)	.833 .858 .892 .882 .884 .882 .879 .865 .899 .893 .890 .873 .897 .817 .899 .881	2018 2017 2016 2015 2014 2013 2012 2011 2010 2009 2008 2007 2006 2005 2004 2003 2002	Maya Moore		2018 2017 2016 2015 2014 2013 2012 2011 2009 2008 2007 2006 2005 2004 2003 2002	Sylvia Fowles. Sylvia Fowles. Sylvia Fowles Rebekkah Brunson Maya Moore Rebekkah Brunson Nicky Anosike Nicky Anosike Nicole Ohlde Tamika Williams Tamika Williams Tamika Williams Tamika Williams	
2018 2017 2016 2015 2014 2013 2012 2011 2009 2008 2007 2006 2005 2004 2002 2001	Maya Moore (100-120) Maya Moore (109-127) Lindsay Whalen (66-74) Lindsay Whalen (67-76) Maya Moore (160-181) Maya Moore (87-90) Seimone Augustus (64-74) Lindsay Whalen (133-148) Candice Wiggins (134-150) Seimone Augustus (151-173) Seimone Augustus (148-165) Nicole Ohlde (116-142) Katie Smith (98-109) Katie Smith (126-143) Tamara Moore (44-53) Katie Smith (246-275)	.833 .858 .892 .882 .884 .882 .879 .865 .899 .893 .890 .873 .897 .817 .897 .817	2018 2017 2016 2015 2014 2013 2012 2011 2010 2009 2008 2007 2006 2005 2004 2003 2002 2001	Maya Moore Charde Houston Roneeka Hodges Anna DeForge Kristen Mann Amber Jacobs Katie Smith	158	2018 2017 2016 2015 2014 2013 2012 2011 2009 2008 2007 2006 2005 2004 2003 2002 2001	Sylvia Fowles Sylvia Fowles Sylvia Fowles Sylvia Fowles Rebekkah Brunson Maya Moore Rebekkah Brunson Rebekkah Brunson Rebekkah Brunson Rebekkah Brunson Nicky Anosike. Nicky Anosike. Nicky Anosike Nicole Ohlde Tamika Williams Tamika Williams Tamika Williams Tamika Williams Lynn Pride	
2018 2017 2016 2015 2014 2013 2012 2011 2010 2009 2008 2007 2006 2005 2004 2003 2002	Maya Moore (100-120) Maya Moore (109-127) Lindsay Whalen (66-74) Lindsay Whalen (67-76) Maya Moore (160-181) Maya Moore (87-99) Seimone Augustus (64-74) Lindsay Whalen (133-148) Candice Wiggins (134-150) Seimone Augustus (105-118) Seimone Augustus (151-173) Seimone Augustus (148-165) Nicole Ohlde (116-142) Katie Smith (98-109) Katie Smith (126-143) Tamara Moore (44-53)	.833 .858 .892 .882 .884 .882 .879 .865 .899 .893 .890 .873 .897 .817 .899 .881	2018 2017 2016 2015 2014 2013 2012 2011 2010 2009 2008 2007 2006 2005 2004 2003 2002	Maya Moore	158	2018 2017 2016 2015 2014 2013 2012 2011 2009 2008 2007 2006 2005 2004 2003 2002	Sylvia Fowles. Sylvia Fowles. Sylvia Fowles Rebekkah Brunson Maya Moore Rebekkah Brunson Nicky Anosike Nicky Anosike Nicole Ohlde Tamika Williams Tamika Williams Tamika Williams Tamika Williams	

YEAR-BY-YEAR LEADERS

	NSIVE REBOUNDS		ASSIS	TS		BLOCK	(ED SHOTS	
2018	Sylvia Fowles	282	2018	Lindsay Whalen	99	2018	Sylvia Fowles	42
2017	Sylvia Fowles	231	2017	Seimone Augustus	127	2017	Sylvia Fowles	67
2016	Sylvia Fowles	206	2016	Maya Moore	142	2016	Sylvia Fowles	61
2015	Rebekkah Brunson	189	2015	Lindsay Whalen	125	2015	Devereaux Peters	30
2014	Maya Moore	204	2014	Lindsay Whalen	189	2014	Janel McCarville	29
2013	Rebekkah Brunson		2013	Lindsay Whalen	197	2013	Devereaux Peters	34
2012	Rebekkah Brunson	169	2012	Lindsay Whalen		2012	Taj McWilliams-Franklin	46
2011	Rebekkah Brunson	205	2011	Lindsay Whalen		2011	Taj McWilliams-Franklin	24
2010	Rebekkah Brunson		2010	Lindsay Whalen		2010	Nicky Anosike	
2009	Nicky Anosike	149	2009	Candice Wiggins		2009	Nicky Anosike	28
2008	Nicky Anosike	153	2008	Candice Wiggins		2008	Nicky Anosike	43
2007	Nicole Ohlde	139	2007	Noelle Quinn	148	2007	Seimone Augustus	
2006	Nicole Ohlde		2006	Amber Jacobs		2006	Vanessa Hayden	
2005	Nicole Ohlde	131	2005	Kristi Harrower	96	2005	Vanessa Hayden	68
2004	Tamika Williams	123	2004	Helen Darling	115	2004	Nicole Ohlde	
2003	Tamika Williams	117	2003	Teresa Edwards		2003	Janell Burse	28
2002	Tamika Williams		2002	Katie Smith	79	2002	Lynn Pride	25
2001	Svetlana Abrosimova		2001	Kate Paye	97	2001	Erin Buescher	
2000	Betty Lennox		2000	Katie Smith		2000	Kristin Folkl	22
1999	Andrea Lloyd Curry		1999	Sonja Tate	100	1999	Brandy Reed	
TOTA	L REBOUNDS		STEAL	.S		PERSO	ONAL FOULS	
2018	Sylvia Fowles	404	2018	Maya Moore	57	2018	Sylvia Fowles	103
2017	Sylvia Fowles	354	2017	Maya Moore	64	2017	Sylvia Fowles	93
				Maya Maara	=0		0.1.5	101
2016	Sylvia Fowles		2016	Maya Moore	53	2016	Sylvia Fowles	101
	Sylvia Fowles Rebekkah Brunson	290	2016 2015			2016 2015	Sylvia Fowles Maya Moore	
2016	Rebekkah Brunson	290 276		Maya Moore Maya Moore	54			94
2016 2015		290 276 276	2015	Maya Moore	54 64	2015	Maya Moore	94 87
2016 2015 2014	Rebekkah Brunson Maya Moore	290 276 276 294	2015 2014	Maya Moore	54 64 59	2015 2014	Maya Moore Maya Moore Maya Moore	94 87
2016 2015 2014 2013	Rebekkah Brunson Maya Moore Rebekkah Brunson		2015 2014 2013	Maya Moore	54 64 59 50	2015 2014 2013	Maya Moore Maya Moore	94 97 97
2016 2015 2014 2013 2012	Rebekkah Brunson Maya Moore Rebekkah Brunson Rebekkah Brunson		2015 2014 2013 2012	Maya Moore	54 64 59 50 48	2015 2014 2013 2012	Maya Moore	94 97 86 92
2016 2015 2014 2013 2012 2011	Rebekkah Brunson Maya Moore Rebekkah Brunson Rebekkah Brunson Rebekkah Brunson		2015 2014 2013 2012 2011	Maya Moore		2015 2014 2013 2012 2011	Maya Moore Maya Moore Maya Moore Maya Moore	94 87 97 86 92 101
2016 2015 2014 2013 2012 2011 2010	Rebekkah Brunson Maya Moore Rebekkah Brunson Rebekkah Brunson Rebekkah Brunson Rebekkah Brunson Nicky Anosike		2015 2014 2013 2012 2011 2010	Maya Moore		2015 2014 2013 2012 2011 2010	Maya Moore	
2016 2015 2014 2013 2012 2011 2010 2009	Rebekkah Brunson Maya Moore Rebekkah Brunson Rebekkah Brunson Rebekkah Brunson Rebekkah Brunson Nicky Anosike Nicky Anosike	290 276 276 294 297 301 310 222 231	2015 2014 2013 2012 2011 2010 2009	Maya Moore		2015 2014 2013 2012 2011 2010 2009	Maya Moore	94 87 97 86 92 101 107 125
2016 2015 2014 2013 2012 2011 2010 2009 2008 2007	Rebekkah Brunson	290 276 276 278 294 277 301 310 222 231 208	2015 2014 2013 2012 2011 2010 2009 2008	Maya Moore Maya Moore Maya Moore Maya Moore Maya Moore Micky Anosike Nicky Anosike Svetlana Abrosimova	54 64 64 59 50 50 62 62 61 75 64 64 62 62 64 64 64 65 65 65 65 65 65 65 65 65 65 65 65 65	2015 2014 2013 2012 2011 2010 2009 2008	Maya Moore	94 87 97 86 92 101 107 125
2016 2015 2014 2013 2012 2011 2010 2009 2008 2007 2006	Rebekkah Brunson	290 276 276 276 294 277 301 310 222 231 208 190	2015 2014 2013 2012 2011 2010 2009 2008 2007	Maya Moore Maya Moore Maya Moore Maya Moore Maya Moore Micky Anosike Nicky Anosike Nicky Anosike Svetlana Abrosimova Svetlana Abrosimova	54 64 59 59 50 48 62 81 75 44 34	2015 2014 2013 2012 2011 2010 2009 2008 2007 2006	Maya Moore	94 87 97 86 86 101 101 107 125 127 118
2016 2015 2014 2013 2012 2011 2010 2009 2008 2007	Rebekkah Brunson	290 276 276 276 294 277 301 310 222 231 208 190	2015 2014 2013 2012 2011 2010 2009 2008 2007 2006	Maya Moore	54 64 65 59 50 48 62 81 75 44 34	2015 2014 2013 2012 2011 2010 2009 2008 2007	Maya Moore	94 87 97 86 92 101 107 125 127 118
2016 2015 2014 2013 2012 2011 2010 2009 2008 2007 2006 2005 2004	Rebekkah Brunson Maya Moore Rebekkah Brunson Rebekkah Brunson Rebekkah Brunson Nicky Anosike Nicky Anosike Nicle Ohlde Nicole Ohlde Tamika Williams	290 276 276 278 294 277 301 310 222 231 208 190 194 205	2015 2014 2013 2012 2011 2010 2009 2008 2007 2006 2005 2004	Maya Moore	54 64 659 50 48 62 81 75 44 44 44 48	2015 2014 2013 2012 2011 2010 2009 2008 2007 2006 2005 2004	Maya Moore	94 87 97 86 92 101 107 125 127 118 110
2016 2015 2014 2013 2012 2011 2010 2009 2008 2007 2006 2005	Rebekkah Brunson Maya Moore Rebekkah Brunson Rebekkah Brunson Rebekkah Brunson Nicky Anosike Nicky Anosike Nicole Ohlde Nicole Ohlde	290 276 276 294 294 277 301 310 222 231 208 190 194 205 209	2015 2014 2013 2012 2011 2010 2009 2008 2007 2006 2005	Maya Moore Maya Moore Maya Moore Maya Moore Maya Moore Micky Anosike Nicky Anosike Nicky Anosike Svetlana Abrosimova Svetlana Abrosimova Svetlana Abrosimova Svetlana Abrosimova Svetlana Abrosimova Svetlana Abrosimova	54 64 59 59 50 48 62 81 75 44 34 48 48	2015 2014 2013 2012 2011 2010 2009 2008 2007 2006 2005	Maya Moore	94 87 97 86 92 101 107 125 127 118 110 103
2016 2015 2014 2013 2012 2011 2010 2009 2008 2007 2006 2005 2004 2003	Rebekkah Brunson Maya Moore Rebekkah Brunson Rebekkah Brunson Rebekkah Brunson Nicky Anosike Nicky Anosike Nicole Ohlde Nicole Ohlde Tamika Williams Tamika Williams	290 276 276 276 294 294 277 301 310 222 231 208 190 194 205 209 229	2015 2014 2013 2012 2011 2010 2009 2008 2007 2006 2005 2004 2003	Maya Moore	54 64 65 59 50 50 48 62 81 75 44 34 48 47 44	2015 2014 2013 2012 2011 2010 2009 2008 2007 2006 2005 2004 2003	Maya Moore	94 87 97 86 92 101 107 125 127 118 110 103 112 87
2016 2015 2014 2013 2012 2011 2010 2009 2008 2007 2006 2005 2004 2003 2002	Rebekkah Brunson	290 276 276 278 294 294 277 301 310 202 231 208 190 194 205 209 229	2015 2014 2013 2012 2011 2010 2009 2008 2007 2006 2005 2004 2003 2002	Maya Moore Maya Moore Maya Moore Maya Moore Maya Moore Micky Anosike Nicky Anosike Nicky Anosike Svetlana Abrosimova Svetlana Abrosimova Teresa Edwards Svetlana Abrosimova Tamika Williams	54 64 64 59 50 50 48 62 81 75 44 34 48 48 47 44 44 44	2015 2014 2013 2012 2011 2010 2009 2008 2007 2006 2005 2004 2003 2002	Maya Moore	94 87 97 86 96 92 101 107 125 127 118 110 103 112 87



YEAR-BY-YEAR LEADERS

2018	Fowles, Moore, Robinson, Zandalasini
2017	Sylvia Fowles1
2016	Natasha Howard2
2015	Lindsay Whalen 1
2014	Janel McCarville, Monica Wright 1
2013	Maya Moore 2
2012	Maya Moore2
2011	Adair, McWilliams-Franklin, Moore 1
2010	Lindsay Whalen, Monica Wright2
2009	Charde Houston2
2008	Candice Wiggins5
2007	Kathrin Ress6
2006	Vanessa Hayden 2
2005	Vanessa Hayden2
2004	Butts, Ohlde, Smith 1
2003	Burse, Smith, Van Gorp
2002	Katie Smith, Michele Van Gorp
2001	Abrosimova, Buescher, Martin, Pride
2000	Keitha Dickerson, Betty Lennox 4
1999	Tonya Edwards
	•
TURN	OVERS
TURN 0 2018	OVERS Sylvia Fowles
2018	Sylvia Fowles
2018 2017	Sylvia Fowles
2018 2017 2016	Sylvia Fowles 103 Sylvia Fowles 83 Maya Moore 79
2018 2017 2016 2015	Sylvia Fowles 103 Sylvia Fowles 83 Maya Moore 79 Maya Moore 77
2018 2017 2016 2015 2014	Sylvia Fowles 103 Sylvia Fowles 83 Maya Moore 79 Maya Moore 77 Maya Moore 81
2018 2017 2016 2015 2014 2013 2012 2011	Sylvia Fowles 103 Sylvia Fowles 83 Maya Moore 79 Maya Moore 81 Lindsay Whalen 74 Lindsay Whalen 68 Lindsay Whalen 75
2018 2017 2016 2015 2014 2013 2012	Sylvia Fowles 103 Sylvia Fowles 83 Maya Moore 79 Maya Moore 77 Maya Moore 81 Lindsay Whalen 74 Lindsay Whalen 68
2018 2017 2016 2015 2014 2013 2012 2011	Sylvia Fowles 103 Sylvia Fowles 83 Maya Moore 79 Maya Moore 77 Maya Moore 81 Lindsay Whalen 74 Lindsay Whalen 68 Lindsay Whalen 75 Lindsay Whalen 76 Candice Wiggins 81
2018 2017 2016 2015 2014 2013 2012 2011 2010	Sylvia Fowles 103 Sylvia Fowles 83 Maya Moore 79 Maya Moore 81 Lindsay Whalen 74 Lindsay Whalen 68 Lindsay Whalen 75 Lindsay Whalen 76 Candice Wiggins 81 Candice Wiggins 57
2018 2017 2016 2015 2014 2013 2012 2011 2010 2009	Sylvia Fowles 103 Sylvia Fowles 83 Maya Moore 79 Maya Moore 77 Maya Moore 81 Lindsay Whalen 74 Lindsay Whalen 68 Lindsay Whalen 75 Lindsay Whalen 76 Candice Wiggins 81
2018 2017 2016 2015 2014 2013 2012 2011 2010 2009 2008	Sylvia Fowles 103 Sylvia Fowles 83 Maya Moore 79 Maya Moore 81 Lindsay Whalen 74 Lindsay Whalen 68 Lindsay Whalen 75 Lindsay Whalen 76 Candice Wiggins 81 Candice Wiggins 57
2018 2017 2016 2015 2014 2013 2012 2011 2010 2009 2008 2007	Sylvia Fowles 103 Sylvia Fowles 83 Maya Moore 79 Maya Moore 81 Lindsay Whalen 74 Lindsay Whalen 68 Lindsay Whalen 75 Lindsay Whalen 76 Candice Wiggins 81 Candice Wiggins 81 Candice Wiggins 57 Seimone Augustus 83
2018 2017 2016 2015 2014 2013 2012 2011 2010 2009 2008 2007 2006	Sylvia Fowles 103 Sylvia Fowles 83 Maya Moore 79 Maya Moore 81 Lindsay Whalen 74 Lindsay Whalen 68 Lindsay Whalen 75 Lindsay Whalen 76 Candice Wiggins 81 Candice Wiggins 57 Seimone Augustus 83 Amber Jacobs 90
2018 2017 2016 2015 2014 2013 2012 2011 2010 2009 2008 2007 2006 2005	Sylvia Fowles 103 Sylvia Fowles 83 Maya Moore 79 Maya Moore 77 Maya Moore 81 Lindsay Whalen 74 Lindsay Whalen 75 Lindsay Whalen 75 Lindsay Whalen 76 Candice Wiggins 81 Candice Wiggins 57 Seimone Augustus 83 Amber Jacobs 90 Nicole Ohlde 84
2018 2017 2016 2015 2014 2013 2012 2011 2010 2009 2008 2007 2006 2005 2004	Sylvia Fowles 103 Sylvia Fowles 83 Maya Moore 79 Maya Moore 81 Lindsay Whalen 74 Lindsay Whalen 68 Lindsay Whalen 75 Lindsay Whalen 76 Candice Wiggins 81 Candice Wiggins 57 Seimone Augustus 83 Amber Jacobs 90 Nicole Ohlde 84 Teresa Edwards 93 Teresa Edwards 92 Svetlana Abrosimova 92
2018 2017 2016 2015 2014 2013 2012 2011 2010 2009 2008 2007 2006 2005 2004 2003	Sylvia Fowles 103 Sylvia Fowles 83 Maya Moore 79 Maya Moore 77 Maya Moore 81 Lindsay Whalen 74 Lindsay Whalen 68 Lindsay Whalen 75 Candice Wiggins 81 Candice Wiggins 57 Seimone Augustus 83 Amber Jacobs 90 Nicole Ohlde 84 Teresa Edwards 93 Teresa Edwards 92
2018 2017 2016 2015 2014 2013 2012 2011 2010 2009 2008 2007 2006 2005 2004 2003 2002	Sylvia Fowles 103 Sylvia Fowles 83 Maya Moore 79 Maya Moore 81 Lindsay Whalen 74 Lindsay Whalen 68 Lindsay Whalen 75 Lindsay Whalen 76 Candice Wiggins 81 Candice Wiggins 57 Seimone Augustus 83 Amber Jacobs 90 Nicole Ohlde 84 Teresa Edwards 93 Teresa Edwards 92 Svetlana Abrosimova 92

DISQUALIFICATIONS

MINU	res played
2018	Sylvia Fowles
2017	Maya Moore 1,063
2016	Maya Moore 1,009
2015	Maya Moore 1,102
2014	Maya Moore 1,181
2013	Maya Moore 1,068
2012	Maya Moore 1,011
2011	Seimone Augustus
2010	Lindsay Whalen 1,110
2009	Candice Wiggins1,017
2008	Seimone Augustus
2007	Seimone Augustus
2006	Seimone Augustus
2005	Nicole Ohlde
2004	Nicole Ohlde
2003	Katie Smith
2002	Katie Smith
2001	Katie Smith
2000	Katie Smith
1999	Tonya Edwards1,031
	SPLAYED
2018	Sylvia Fowles, Maya Moore
2017	Fowles, Howard, Montgomery, Moore,
0040	Perkins, Pierson
2016	Fowles, Howard, Montgomery, Moore, Perkins 34
2015	Rebekkah Brunson
2014	McCarville, Moore, Whalen, White
2013	Moore, Peters, Whalen
2012 2011	Moore, Wiggins, Wright34 Augustus, Brunson, McWilliams-Franklin,
2011	
2010	Moore, Whalen, Wiggins
2010	
2009	Hollingsworth, Houston, McCants, Miller, Montgomery, Wiggins34
2008	Anosike, DeForge, Ohlde
2008	Abrosimova, Augustus, Mann, Ohlde, Quinn 34
2007	Abrosimova, Augustus, Maini, Onide, Quinn 34 Abrosimova, Augustus, Jacobs, Ohlde 34
2005	Harrower, Lovelace, Ohlde, Williams
2005	Edwards, Lovelace, Ohlde, Williams
2004	Edwards, Lovelace, Office, Williams
2003	Burse, Pride, Smith, Williams31
2002	Buescher, Paye, Pride, Smith
2001	Brumfield, Dickerson, Folkl, Lennox, Smith 32
2000	Drummeru, Dickerson, Poiki, Lennox, Sifilti 32

Edwards, Folkl, Lloyd Curry, Potthoff, Tate....... 32

GAMES	S	T/	١R	ш	ED	
	_			_		

GMIVIES	STARTED	
2018	Sylvia Fowles, Maya Moore	3
2017	Sylvia Fowles, Maya Moore	3
2016	Sylvia Fowles, Maya Moore	3
2015	Rebekkah Brunson	3
2014	McCarville, Moore, Whalen	3
2013	Maya Moore, Lindsay Whalen	3
2012	Maya Moore	3
2011	Augustus, Brunson, Moore, Whalen	3
2010	Lindsay Whalen	3
2009	Candice Wiggins	3
2008	Anosike, DeForge, Ohlde	3
2007	Seimone Augustus, Nicole Ohlde	3
2006	Augustus, Jacobs, Ohlde	3
2005	Kristi Harrower, Nicole Ohlde	3
2004	Teresa Edwards, Nicole Ohlde	3
2003	Edwards, Smith, Williams	3
2002	Katie Smith, Tamika Williams	3
2001	Katie Smith	3
2000	Katie Smith	3
1999	Tonya Edwards	3

THREE-POINT FG MADE

TOTAL POINTS



INDIVIDUAL SEASON HIGHS

TOTAL POINTS		THREE-POINT FG MADE		ASSIST
Maya Moore812	2 2014	Katie Smith88	2000	Lindsay
Seimone Augustus769	9 2007	Katie Smith85	2001	Lindsay
Seimone Augustus74	1 2006	Katie Smith78	2003	Lindsay
Katie Smith739		Maya Moore73	2012	Lindsay
Maya Moore68		Maya Moore72	2013	Lindsay
SCORING AVERAGE		THREE-POINT FG ATTEMPTED		STEAL
Maya Moore23.9	2014	Katie Smith240	2001	Nicky Ar
Katie Smith23.		Katie Smith232	2000	Nicky A
Seimone Augustus		Katie Smith	2003	Maya M
Seimone Augustus		Tonya Edwards	1999	Maya M
Maya Moore20.6		Maya Moore192	2015	Nicky A
FIELD GOALS MADE		THREE-POINT FG PERCENTAGE		BLOCK
	2007		2012	
Seimone Augustus		Maya Moore	2013	Vanessa
Maya Moore299		Svetlana Abrosimova	2007	Sylvia F
Seimone Augustus		Seimone Augustus	2012	Sylvia F
Sylvia Fowles254		Katie Smith	2004	Taj McW
Maya Moore238	3 2015	Tricia Liston429	2015	Nicole C
FIELD GOALS ATTEMPTED		OFFENSIVE REBOUNDS		PERSO
Seimone Augustus620	2006	Sylvia Fowles123	2017	Nicole C
Maya Moore613	3 2014	Sylvia Fowles122	2018	Nicky Ar
Seimone Augustus583		Rebekkah Brunson120	2010	Vanessa
Maya Moore560	3 2015	Rebekkah Brunson108	2012	Candice
Maya Moore527		Tamika Williams96	2002	Betty Le
•		Rebekkah Brunson96	2011	Katie Sr
FIELD-GOAL PERCENTAGE				
Tamika Williams668	3 2003	DEFENSIVE REBOUNDS		DISQU
Sylvia Fowles	5 2017	Sylvia Fowles282	2018	Tonya E
Sylvia Fowles	2018	Sylvia Fowles231	2017	Kathrin
Sylvia Fowles599	5 2016	Sylvia Fowles206	2016	Candice
Tamika Williams	2002	Rebekkah Brunson205	2011	Keitha D
		Rebekkah Brunson205	2013	Betty Le
FREE THROWS MADE				Nicole C
Katie Smith240	5 2001	TOTAL REBOUNDS		
Candice Wiggins16		Sylvia Fowles404	2018	TURNO
Maya Moore160		Sylvia Fowles354	2017	Sylvia F
Katie Smith152		Rebekkah Brunson310	2010	Betty Le
Seimone Augustus		Rebekkah Brunson301	2011	Teresa E
Commond / Laguetta common / Commond		Rebekkah Brunson	2013	Svetlana
FREE THROWS ATTEMPTED			2010	Teresa E
Katie Smith275	5 2001	REBOUNDING AVERAGE		
Candice Wiggins197	7 2008	Sylvia Fowles11.9	2018	MINUT
Nicky Anosike194	1 2009	Sylvia Fowles10.4	2017	Katie Sr
Maya Moore18	2014	Rebekkah Brunson10.3	2010	Katie Sr
Nicole Ohlde177		Rebekkah Brunson8.9	2012	Katie Sr
Sylvia Fowles177		Rebekkah Brunson8.9	2013	Maya M
•	2011		20.0	Katie Sr
FREE-THROW PERCENTAGE	0004	DOUBLE-DOUBLES	0010	
Katie Smith		Sylvia Fowles22	2018	
Lindsay Whalen		Sylvia Fowles20	2017	
Seimone Augustus		Rebekkah Brunson13	2013	
Katie Smith		Rebekkah Brunson12	2010	
Candice Wiggins	3 2009	Maya Moore10	2014	

ASSISTS	
indsay Whalen199	2011
indsay Whalen197	2013
indsay Whalen	2014
indsay Whalen	2010
indsay Whalen	2010
iliusay wilaleii176	2012
STEALS	
Nicky Anosike81	2009
Nicky Anosike75	2008
Maya Moore64	2014
Maya Moore64	2017
Vicky Anosike	2010
vicky Allosike	2010
BLOCKED SHOTS	
/anessa Hayden68	2005
Sylvia Fowles67	2017
Sylvia Fowles61	2016
Faj McWilliams-Franklin46	2012
Vicole Ohlde45	2004
10010 01100 111111111111111111111111111	2001
PERSONAL FOULS	
Nicole Ohlde127	2007
Vicky Anosike125	2008
/anessa Hayden118	2006
Candice Wiggins113	2008
Betty Lennox112	2000
Katie Smith	2003
	2000
DISQUALIFICATIONS	
Tonya Edwards6	1999
Kathrin Ress6	2007
Candice Wiggins5	2008
Keitha Dickerson4	2000
Betty Lennox4	2000
Vicole Ohlde4	2007
	200.
TURNOVERS	
Sylvia Fowles103	2018
Betty Lennox97	2000
Teresa Edwards	2004
Svetlana Abrosimova92	2002
Teresa Edwards92	2003
MINUTES PLAYED	0004
(atie Smith	2001
(atie Smith	2000
Katie Smith	2003
Maya Moore1,181	2014
Katie Smith1,138	2002

ASSISTS



CAREER LEADERS

TOTAL POINTS	
Seimone Augustus	5,836
Maya Moore	4.984
Katie Smith	
Lindsay Whalen	
Rebekkah Brunson	
	_,
SCORING AVERAGE (MIN. 50 GAMES)	
Maya Moore	18.4
Katie Smith	
Sylvia Fowles	
Seimone Augustus	
Betty Lennox	
Detty Leiliox	. 14.4
FIELD GOALS MADE	
Seimone Augustus	2 221
Maya Moore	1,702
Lindsay Whalen	
Katie Smith	
Rebekkah Brunson	941
FIELD GOALS ATTEMPTED	
Seimone Augustus	
Maya Moore	
Katie Smith	
Lindsay Whalen	
Rebekkah Brunson	2,015
FG PERCENTAGE (MIN. 250 FGA)	
Sylvia Fowles	.606
Tamika Raymond	.559
Natasha Howard	.535
Seimone Augustus	.482
Taj McWilliams-Franklin	.480
FREE THROWS MADE	
Katie Smith	891
Maya Moore	
Seimone Augustus	
Lindsay Whalen	
Rebekkah Brunson	. 538
FREE THROWS ATTEMPTED	
Katie Smith	1.039
Maya Moore	
Seimone Augustus	
Lindsay Whalen	
Rebekkah Brunson	
Hebennaii Diulioui	100

FT PERCENTAGE (MIN. 100 FTA)
Maya Moore
Seimone Augustus
Katie Smith
Candice Wiggins
Renee Montgomery
THREE-POINT FG MADE
Maya Moore530
Katie Smith
Seimone Augustus
Candice Wiggins
Svetlana Abrosimova 186
THREE-POINT FG ATTEMPTED
Maya Moore 1,381
Katie Smith
Seimone Augustus
Candice Wiggins
Svetlana Abrosimova
Svetidila Abi Osiiilova 319
3FG PERCENTAGE (MIN. 100 3FGA)
Roneeka Hodges
Maya Moore
Betty Lennox
Katie Smith
Candice Wiggins
Candice Wiggins
OFFENSIVE REBOUNDS
Rebekkah Brunson
Maya Moore
Tamika Raymond
Sylvia Fowles
Nicole Ohlde
DEFENSIVE REBOUNDS
Rebekkah Brunson
Maya Moore 1,127
Seimone Augustus
Sylvia Fowles828
Lindsay Whalen800
•
TOTAL REBOUNDS
Rebekkah Brunson2,158
Maya Moore 1,589
Sylvia Fowles
Seimone Augustus
Tamika Raymond 1,028

REBOUNDING AVG. (MIN. 50 GAMES) Sylvia Fowles	. 8.: . 7.: . 5.:
DOUBLE-DOUBLES Rebekkah Brunson. Sylvia Fowles. Maya Moore Nicky Anosike Lindsay Whalen.	5 3 1
ASSISTS Lindsay Whalen	89 87 49
ASSIST AVERAGE (MIN. 50 GAMES) Lindsay Whalen	. 3. . 3. . 3.
STEALS Maya Moore Svetlana Abrosimova Rebekkah Brunson Seimone Augustus Lindsay Whalen	28 26 26
BLOCKED SHOTS Sylvia Fowles Maya Moore Rebekkah Brunson Vanessa Hayden Nicole Ohlde	17 17 15
TURNOVERS Seimone Augustus Lindsay Whalen Maya Moore Svetlana Abrosimova Katie Smith	54 52 51

PERSONAL FOULS
Maya Moore 686
Rebekkah Brunson 609
Katie Smith
indsay Whalen 524
Vicole Ohlde 509
DISQUALIFICATIONS
Katie Smith8
Vicole Ohlde 7
Tonya Edwards 6
/anessa Hayden 6
Maya Moore 6
Kathrin Ress 6
Candice Wiggins 6
GAMES PLAYED
Seimone Augustus 358
indsay Whalen 283
Maya Moore 271
Rebekkah Brunson261
Katie Smith
GAMES STARTED
Seimone Augustus 358
indsay Whalen280
Maya Moore271
Rebekkah Brunson261
Katie Smith204
MINUTES PLAYED
Seimone Augustus 10,763
Maya Moore 8,466
indsay Whalen
Katie Smith
Rebekkah Brunson

TOP GAMES BY LYNX







32-OR-MORE POINTS

32	OIL MOKE LOUILIS	
48	Maya Moore, vs. Atlanta	7/22/14 (20T)
46	Katie Smith, @ Los Angeles	7/8/01 (OT)
40	Katie Smith, @ Detroit	6/17/01
40	Maya Moore, @ Tulsa	8/2/14
40	Maya Moore, @ Connecticut	7/7/16 (OT)
39	Seimone Augustus, @ Sacramento	7/29/07
38	Maya Moore, @ Tulsa	5/23/14
38	Maya Moore, @ Phoenix	7/21/18
36	Katie Smith, @ Phoenix	
36	Seimone Augustus, vs. Phoenix	
36	Maya Moore, @ Phoenix	6/18/14
36	Maya Moore, @ Atlanta	8/14/15
35	Maya Moore, vs. Indiana	8/24/13
34	Katie Smith, vs. Cleveland	5/31/00
34	Katie Smith, vs. Connecticut	7/10/03
34	Katie Smith, vs. Sacramento	7/11/04 (OT)
34	Katie Smith, @ Phoenix	7/18/04
34	Maya Moore, @ Washington	5/16/14
34	Maya Moore, @ Phoenix	5/25/16
34	Maya Moore, @ Las Vegas	8/9/18
33	Katie Smith, vs. Los Angeles	6/3/00
33	Seimone Augustus, vs. Washington	7/20/07 (OT)
33	Maya Moore, vs. Connecticut	5/18/14 (OT)
33	Maya Moore, @ Tulsa	7/10/14
33	Maya Moore, vs. Chicago	7/5/16
32	Katie Smith, vs. Portland	7/2/00
32	Katie Smith, @ Seattle	6/14/03
32	Seimone Augustus, vs. Seattle	6/14/06
32	Seimone Augustus, vs. Phoenix	6/18/06
32	Seimone Augustus, vs. San Antonio	7/9/06
32	Seimone Augustus, @ New York	7/30/06
32	Monica Wright, vs. Phoenix	6/1/10
32	Maya Moore, vs. Tulsa	7/16/14
32	Maya Moore, @ Tulsa	7/19/15
32	Maya Moore, vs. San Antonio	
32	Maya Moore, vs. Seattle	6/26/18

15-OR-MORE REBOUNDS

12-0	K-MOKE KEDOONDS	
20	Rebekkah Brunson, vs. San Antonio	8/28/12 (OT)
20	Sylvia Fowles, vs. Dallas	5/23/18
19	Sylvia Fowles, @ Dallas	7/17/16 (OT)
19	Sylvia Fowles, @ Las Vegas	8/9/18
18	Rebekkah Brunson, vs. New York	8/8/10
18	Rebekkah Brunson, vs. Atlanta	9/7/12 (20T)
18	Rebekkah Brunson, vs. Tulsa	6/5/15
17	Rebekkah Brunson, vs. Phoenix	7/24/10 (20T)
17	Rebekkah Brunson, @ Washington	6/8/13
17	Sylvia Fowles, vs. Washington	9/2/16
17	Sylvia Fowles, vs. Dallas	6/19/18
17	Sylvia Fowles, vs. Seattle	
17	Sylvia Fowles, vs. Las Vegas	7/13/18
16	Nicky Anosike, vs. Indiana	8/13/09
16	Rebekkah Brunson, vs. Phoenix	7/13/11
16	Maya Moore, @ Phoenix	6/19/13
16	Sylvia Fowles, vs. Indiana	7/18/18
16	Sylvia Fowles, @ Seattle	8/3/18
15	Svetlana Abrosimova, vs. Sacramento	8/5/01 (OT)
15	Nicky Anosike, @ Phoenix	9/3/08
15	Rebekkah Brunson, vs. Phoenix	6/1/10
15	Rebekkah Brunson, @ Los Angeles	6/13/10
15	Rebekkah Brunson, vs. Los Angeles	6/5/11
15	Rebekkah Brunson, vs. Tulsa	6/7/11
15	Rebekkah Brunson, vs. Connecticut	7/22/15 (OT)
15	Sylvia Fowles, vs. Washington	6/23/17
15	Sylvia Fowles, @ New York	8/20/17
15	Sylvia Fowles, vs. Atlanta	6/29/18

10-OD-MODE ACCICTO

10-0	R-MORE ASSISTS	
14	Noelle Quinn, vs. San Antonio	8/19/07
14	Lindsay Whalen, vs. Los Angeles	9/4/13
12	Candice Wiggins, vs. Phoenix	5/31/08
12	Lindsay Whalen, vs. San Antonio	
12	Lindsay Whalen, vs. Connecticut	
12	Lindsay Whalen, vs. Tulsa	6/18/10
11	Andrea Lloyd Curry, @ Charlotte	
11	Lindsay Whalen, @ Tulsa	7/13/13
11	Danielle Robinson, @ Chicago	8/7/18
10	Helen Darling, vs. Seattle	
10	Seimone Augustus, vs. Connecticut	6/10/08
10	Lindsey Harding, @ Seattle	
10	Lindsay Whalen, vs. Phoenix	. 7/24/10 (20T)
10	Lindsay Whalen, @ Seattle	6/9/11
10	Lindsay Whalen, vs. Chicago	
10	Lindsay Whalen, @ Tulsa	
10	Lindsay Whalen, vs. Phoenix	6/6/13
10	Lindsay Whalen, @ San Antonio	8/6/13
10	Lindsay Whalen, @ San Antonio	6/1/14
10	Lindsay Whalen, @ Tulsa	7/10/14
10	Lindsay Whalen, @ San Antonio	8/21/15
10	Maya Moore, vs. Phoenix	5/14/16
10	Renee Montgomery, @ Seattle	6/19/16
10	Lindsay Whalen, vs. San Antonio	5/28/17
10	Seimone Augustus, @ Atlanta	7/28/17

TOP GAMES BY OPPONENTS





MICHELLE SNOW



TICHA PENICHEIRO

31-OR-MORE POINTS

31	OK MOKE FORMIS	
44	Deanna Nolan, @ Detroit	6/20/08 (OT)
38	Elena Delle Donne, vs. Chicago	7/5/16
35	Riquna Williams, @ Tulsa	8/1/15
34	Lauren Jackson, @ Seattle	7/5/08
33	Becky Hammon, vs. New York	6/6/03
33	Renee Montgomery, vs. Connecticut	8/3/10 (OT)
32	Lisa Leslie, @ Los Angeles	7/8/01 (OT)
32	Diana Taurasi, @ Phoenix	
32	Candice Dupree, vs. Phoenix	7/24/10 (20T)
32	Elena Delle Donne, @ Chicago	8/11/13 (OT)
32	Tina Charles, @ New York	7/6/14
32	Angel McCoughtry, @ Atlanta	8/14/15
32	Tina Charles, vs. New York	7/24/18
31	Sophia Witherspoon, vs. Portland	7/2/00
31	Lauren Jackson, @ Seattle	5/20/04
31	Cappie Pondexter, vs. Phoenix	5/31/08
31	Diana Taurasi, vs. Phoenix	9/12/08
31	Iziane Castro Marques, @ Atlanta	6/30/09
31	Diana Taurasi, @ Phoenix	6/10/10
31	Diana Taurasi, vs. Phoenix	7/24/10 (20T)
31	Danielle Adams, @ San Antonio	8/6/13
31	Camille Little, @ Seattle	6/27/14
31	Odyssey Sims, vs. Tulsa	8/16/14
31	Candice Dupree, @ Indiana	8/6/17

15-OR-MORE REBOUNDS

T2-0	JK-MUKE KEBUUNDS	
23	Michelle Snow, vs. Houston	8/4/06 (OT)
21	Tina Charles, vs. Connecticut	8/3/10 (OT)
20	Érika de Souza, vs. Atlanta	7/14/10
18	Sancho Lyttle, @ Houston	7/17/08
18	Tina Charles, @ Connecticut	8/16/11
18	Brittney Griner, @ Phoenix	6/18/14
17	Yolanda Griffith, vs. Sacramento	8/4/00
17	Lisa Leslie, @ Los Angeles	6/11/04
17	Chante Black, vs. Tulsa	5/23/10
17	Breanna Stewart, vs. Seattle	8/12/18
16	Val Whiting, vs. Detroit	6/12/99
16	Lisa Leslie, vs. Los Angeles	6/9/01
16	Yolanda Griffith, vs. Sacramento	7/8/03
16	Candace Parker, @ Los Angeles	9/1/08
16	Candice Dupree, vs. Phoenix	7/24/10 (20T)
16	Érika de Souza, @ Atlanta	8/20/13
16	Tina Charles, vs. New York	7/25/17
15	Lisa Leslie, vs. Los Angeles	8/6/99
15	Michelle Snow, vs. Houston	6/30/04 (OT)
15	Elizabeth Cambage, vs. Tulsa	6/7/11
15	Tina Charles, vs. Connecticut	7/7/12
15	Jessica Breland, @ Chicago	5/26/14
15	A'ja Wilson, vs. Las Vegas	7/13/18
15	Tina Charles, vs. New York	7/24/18

11-OR-MORE ASSISTS

TT-O	K-MUKE ADDIDID	
14	Ticha Penicheiro, @ Sacramento	6/22/99
14	Ticha Penicheiro, @ Sacramento	8/7/01
14	Sue Bird, @ Seattle	7/1/06
13	Ticha Penicheiro, vs. Sacramento	6/29/99
13	Courtney Vandersloot, @ Chicago	7/8/17
12	Ticha Penicheiro, @ Los Angeles	8/20/10
12	Danielle Robinson, @ San Antonio	6/1/14
12	Skylar Diggins, @ Tulsa	7/10/14
11	Ticha Penicheiro, @ Sacramento	6/1/02
11	Shannon Johnson, vs. Connecticut	7/10/03
11	Nikki Teasley, vs. Los Angeles	8/14/03
11	Sue Bird, @ Seattle	7/5/08
11	Skylar Diggins, vs. Tulsa	6/23/13
11	Diana Taurasi, vs. Phoenix	6/15/14
11	Courtney Vandersloot, @ Chicago	5/18/16
11	Sue Bird, @ Seattle	8/3/18

PLAYOFFS



AUGUSTUS BROWN CHRISTMAS-KELLY COATES COLLIER DANTAS FOWLES MOORE ROBINSON SHEPARD SIMS TALBOT TING ADDITIONAL RIGHTS



INDIVIDUAL PLAYOFF RECORDS

OST		

5-Game Series:	102	Maya Moore	vs. Los Angeles, 2016
4-Game Series:	64	Seimone Augustus	vs. Indiana, 2012
3-Game Series:	80	Maya Moore	vs. Los Angeles, 2015
2-Game Series:	59	Maya Moore	vs. Phoenix, 2015
Game:	40	Maya Moore	@ Phoenix, 9/27/15
Half:	23	Seimone Augustus	vs. Indiana (2nd), 10/17/12
Quarter:	15	Seimone Augustus	vs. Atlanta (4th), 10/5/11;
		Seimone Augustus	vs. Indiana (3rd), 10/17/12;
		Maya Moore	vs. Los Angeles (3rd), 9/18/15

MOST FIELD GOALS MADE

5-Game Series:	38	Sylvia Fowles	vs. Los Angeles, 2017
4-Game Series:	25	Seimone Augustus	vs. Indiana, 2012
3-Game Series:	28	Seimone Augustus	vs. San Antonio, 2011;
		Maya Moore	vs. Los Angeles, 2015
2-Game Series:	20	Maya Moore	vs. Phoenix, 2013;
		Maya Moore	vs. Phoenix, 2015
Game:	13	Maya Moore	vs. Los Angeles, 9/18/15;
		Maya Moore	@ Phoenix, 9/27/15

MOST FIELD GOALS ATTEMPTED

5-Game Series:	85	Maya Moore	vs. Indiana, 2015
4-Game Series:	68	Seimone Augustus	vs. Indiana, 2012
3-Game Series:	64	Seimone Augustus	vs. Los Angeles, 2015
2-Game Series:	49	Maya Moore	vs. Phoenix, 2015
Game:	29	Maya Moore	@ Phoenix, 9/27/15

HIGHEST FIELD-GOAL PERCENTAGE

5-Game Series:	.696	(32-46) Sylvia Fowles	vs. Indiana, 2015
4-Game Series:	.525	(21-40) Lindsay Whalen	vs. Indiana, 2012
3-Game Series:	.842	(16-19) Natasha Howard	vs. Phoenix, 2016
2-Game Series:	.643	(9-14) Janel McCarville	vs. San Antonio, 2014
Game:	.786	(11-14) Seimone Augustus	vs. Atlanta, 10/5/11

MOST THREE-POINT FIELD GOALS MADE

14031 HINCEL TO		D GOALS IVIADE	
5-Game Series:	8	Maya Moore	vs. Indiana, 2015
4-Game Series:	10	Maya Moore	vs. Indiana, 2012
3-Game Series:	9	Maya Moore	vs. Washington, 2017
2-Game Series:	8	Maya Moore	vs. Phoenix, 2011;
		Maya Moore	vs. Los Angeles, 2012
Game:	6	Maya Moore	@ Phoenix, 9/25/11

MOST THREE-PO			
5-Game Series:	27	Maya Moore	vs. Indiana, 2015
4-Game Series:	26	Maya Moore	vs. Indiana, 2012
3-Game Series:	20	Maya Moore	vs. Los Angeles, 2015
2-Game Series:	16	Maya Moore	vs. Phoenix, 2015
Game:	10	Maya Moore	vs. Indiana, 10/14/12;
		Maya Moore	@ Phoenix, 9/27/15

HIGHEST THREE-POINT FIELD-GOAL PERCENTAGE

5-Game Series:	.667	(4-6) Alexis Jones	vs. Los Angeles, 2017
4-Game Series:	.500	(3-6) Lindsay Whalen	vs. Indiana, 2012
3-Game Series:	.750	(3-4) Seimone Augustus	vs. Atlanta, 2011;
		(3-4) Renee Montgomery	vs. Phoenix, 2016
2-Game Series:	.727	(8-11) Maya Moore	vs. Phoenix, 2011
Game:	1.000	(2-2) Most recently: Maya Moore	@ Los Angeles, 9/29/17

MOST FREE THROWS MADE

5-Game Series:	24	Maya Moore	vs. Los Angeles, 2016		
4-Game Series:	11	Maya Moore	vs. Indiana, 2012		
3-Game Series:	19	Maya Moore	vs. Phoenix, 2016		
2-Game Series:	13	Maya Moore	vs. Phoenix, 2015		
Game:	13	Seimone Augustus	vs. Atlanta, 10/5/11		

MOST FREE THROWS ATTEMPTED

5-Game Series:	27	Maya Moore	vs. Los Angeles, 2016
4-Game Series:	12	S.Augustus/M.Moore/L.Whalen	vs. Indiana, 2012
3-Game Series:	24	Tamika Williams	vs. Los Angeles, 2003
2-Game Series:	15	Maya Moore	vs. Phoenix, 2015
Game:	16	Seimone Augustus	vs. Atlanta. 10/5/11

HIGHEST FREE THROW PERCENTAGE

5-Game Series:	.909	(10-11) Seimone Augustus	vs. Los Angeles, 2016
4-Game Series:	.917	(11-12) Maya Moore	vs. Indiana, 2012
3-Game Series:	1.000	(19-19) Maya Moore	vs. Phoenix, 2016
2-Game Series:	1.000	(11-11) Maya Moore	vs. San Antonio, 2014
Game:	1.000	(10-10) Maya Moore	vs. Phoenix, 9/28/16

MOST REBOUNDS

75	Sylvia Fowles	vs. Los Angeles, 2017
32	Rebekkah Brunson	vs. Indiana, 2012
39	Rebekkah Brunson	vs. San Antonio, 2011
28	Sylvia Fowles	vs. Phoenix, 2015
20	Sylvia Fowles	vs. Los Angeles, 10/4/17
	32 39 28	32 Rebekkah Brunson 39 Rebekkah Brunson 28 Sylvia Fowles

MOST OFFENSIVE REBOUNDS

5-Game Series:	21	Sylvia Fowles	vs. Los Angeles, 2017
4-Game Series:	15	Rebekkah Brunson	vs. Indiana, 2012
3-Game Series:	14	Rebekkah Brunson	vs. San Antonio, 2011
2-Game Series:	10	Rebekkah Brunson	vs. Los Angeles, 2012
Game:	8	Rebekkah Brunson	@ San Antonio, 9/18/11

MOST DEFENSIVE REBOUNDS

5-Game Series:	54	Sylvia Fowles	vs. Los Angeles, 2017
4-Game Series:	18	Rebekkah Brunson	vs. Indiana, 2012
3-Game Series:	25	Rebekkah Brunson	vs. San Antonio, 2011;
		Rebekkah Brunson	vs. Seattle, 2012
2-Game Series:	25	Sylvia Fowles	vs. Phoenix, 2015
Game:	14	Sylvia Fowles	vs. Los Angeles, 9/26/17

AUGUSTUS BROWN CHRISTMAS-KELLY COATES COLLIER DANTAS FOWLES MOORE ROBINSON SHEPARD SIMS TALBOT TING ADDITIONAL RIGHTS



INDIVIDUAL PLAYOFF RECORDS

MOST ASSISTS

5-Game Series:	27	Maya Moore	vs. Los Angeles, 2016
4-Game Series:	16	Lindsay Whalen	vs. Indiana, 2012
3-Game Series:	19	Teresa Edwards	vs. Los Angeles, 2003
2-Game Series:	17	Maya Moore	vs. San Antonio, 2014
Game:	11	Lindsay Whalen	vs. San Antonio, 8/21/14;
		Maya Moore	vs. Los Angeles, 10/20/16

MOST BLOCKED SHOTS

5-Game Series:	12	Sylvia Fowles	vs. Los Angeles, 2017
4-Game Series:	8	Rebekkah Brunson	vs. Indiana, 2012
3-Game Series:	6	Sylvia Fowles	vs. Los Angeles, 2015
2-Game Series:	6	Maya Moore	vs. San Antonio, 2014
Game:	5	Sylvia Fowles	@ Los Angeles, 10/14/16

MOST STEALS

5-Game Series:	11	Maya Moore	vs. Los Angeles, 2017
4-Game Series:	6	Monica Wright	vs. Indiana, 2012
3-Game Series:	9	Maya Moore	vs. Phoenix, 2014;
		Maya Moore	vs. Los Angeles, 2015
2-Game Series:	6	Maya Moore	vs. Seattle, 2013
Game:	5	Most recently: Monica Wright	vs. Indiana, 10/17/12

MOST PERSONAL FOULS

14031 LEVANIA	LIOULS		
5-Game Series:	20	Maya Moore	vs. Los Angeles, 2017
4-Game Series:	17	Monica Wright	vs. Indiana, 2012
3-Game Series:	14	Maya Moore	vs. Phoenix, 2014;
		Sylvia Fowles	vs. Phoenix, 2016
2-Game Series:	8	Rebekkah Brunson	vs. Los Angeles, 2012;
		R.Brunson/S.Fowles/M.Moore	vs. Phoenix, 2015
Game:	6	Maya Moore	@ San Antonio, 9/18/11;
		Taj McWilliams-Franklin	vs. Indiana, 10/17/12;
		Monica Wright	@ Indiana, 10/19/12;
		Maya Moore	@ Los Angeles, 9/29/17

MOST TURNOVERS

5-Game Series:	17	Maya Moore	vs. Indiana, 2015
4-Game Series:	12	Lindsay Whalen	vs. Indiana, 2012
3-Game Series:	15	Janel McCarville	vs. Atlanta, 2013
2-Game Series:	11	Helen Darling	vs. Seattle, 2004
Game:	8	Janel McCarville	@ Atlanta, 10/10/13

MOST MINUTES PLAYED

5-Game Series:	184	Sylvia Fowles	vs. Los Angeles, 2016
4-Game Series:	130	Seimone Augustus	vs. Indiana, 2012
3-Game Series:	120	Katie Smith	vs. Los Angeles, 2003
2-Game Series:	75	Maya Moore	vs. Phoenix, 2015
Game:	44:01	Maya Moore	@ Seattle, 9/30/12 (20T)



TEAM PLAYOFF RECORDS

MOST DOINT	-			FEWEST DO	NTC		
MOST POINT				FEWEST POI			
Game:	113	vs. Phoenix	9/28/16	Game:	54	@ Seattle	9/27/04
Half:	60	@ Phoenix (2nd)	9/25/11	Half:	24	vs. Seattle (1st)	9/25/04
Quarter:	36	vs. Phoenix (3rd)	9/28/16	Quarter:	8	@ Seattle (2nd)	9/22/13;
Overtime:	5	@ Seattle (1st)	9/30/12			@ Los Angeles (1st)	9/29/17
		()		Overtime:	4	@ Seattle (2nd)	9/30/12
MOST FIELD	GOALS MA	DE			•		
Game:	46	vs. Phoenix	9/28/16	FEWEST FIE	DEOME	MADE	
dame.	40	VS. FILOGIIIX	9/20/10	Game:	20	Most recently: @ Indiana	10/19/12
MOCTELEID	COALCAT	FEMALED		daille.	20	Most recently. @ Indiana	10/19/12
MOST FIELD							
Game:	82	vs. Los Angeles	10/4/12	FEWEST FIE			
				Game:	50	Most recently: @ Seattle	9/27/04
HIGHEST FIE	LD-GOAL P	PERCENTAGE					
Game:	.639	(46-72) vs. Phoenix	9/28/16	LOWEST FIE	LD-GOAL P	ERCENTAGE	
		,		Game:	.325	(25-77) @ Seattle	9/30/12 (20T)
MOST THREE	E-POINT FII	ELD GOALS MADE				(' ', ' ' ' ' ' ' ' ' ' ' ' ' ' ' ' ' '	,
Game:	12	vs. Washington	9/12/17	FEWEST THE	PEF-POINT	FIELD GOALS MADE	
damo.	12	vo. waamiigton	3/12/17	Game:	0	Most recently: vs. Los Angeles	10/9/16
MOCTTUDE	E DOINT EII	ELD GOALS ATTEMPTED		uame.	U	Wost recently. Vs. Los Angeles	10/3/10
			40/4/40	EEWEGT THE	SEE BOINT	FIELD COAL CATTERADTED	
Game:	21	vs. Los Angeles	10/4/12			FIELD GOALS ATTEMPTED	10/0/10
				Game:	1	vs. Atlanta	10/8/13
HIGHEST TH		FIELD-GOAL PERCENTAGE					
Game:	.706	(12-17) vs. Washington	9/12/17	LOWESTTHE	REE-POINT	FIELD-GOAL PERCENTAGE	
				Game:	.000	(0-8) vs. Indiana	10/6/15
MOST FREE	THROWS M	IADE					
Game:	38	vs. Atlanta	10/5/11	FEWEST FRE	E THROWS	MADE	
				Game:	3	vs. Atlanta	10/6/13
MOST FREE	THROWS A	TTEMPTED		aarror	ŭ	70171441144	10/0/10
Game:	46	vs. Atlanta	10/5/11	EEWEST EDE	E THEOWS	ATTEMPTED	
dame.	40	vs. Atlanta	10/3/11	Game:	6	Most recently: vs. Atlanta	10/6/13
UICUECT EDI	EE TUDOW	PERCENTAGE		daille.	U	Wost recently. vs. Atlanta	10/0/13
			10/0/15	LOWECTER	E TUDOW	DED CENTA CE	
Game:	.944	(17-18) vs. Indiana	10/6/15			PERCENTAGE	10/0/10
				Game:	.500	(3-6) vs. Atlanta	10/6/13
MOST REBO							
Game:	48	@ Los Angeles	10/1/17	FEWEST REE			
				Game:	22	vs. Los Angeles	8/28/03
MOST OFFER	NSIVE REB	DUNDS					
Game:	21	@ San Antonio	9/18/11	FEWEST OFF	ENSIVE RE	BOUNDS	
				Game:	3	vs. Seattle	9/28/12
MOST DEFEN	ISIVE RER	NUNDS		aarror	ŭ	To. Courtie	0/20/12
Game:	33	vs. Los Angeles	10/11/16	FEWEST DEF	ENCIVE DE	ROLINDS	
dame.	33	VS. LUS Allycies	10/11/10	Game:	12	@ Indiana	10/7/12
MOCT ACCIC	TC			daille.	12	@ IIIulalia	10/1/12
MOST ASSIS		DI :	0.100.110				
Game:	30	vs. Phoenix	9/28/16	FEWEST ASS			
				Game:	6	@ Indiana	10/11/15
MOST BLOCK	(ED SHOTS						
Game:	11	vs. Atlanta	10/2/11	FEWEST BLO	CKED SHO	TS	
				Game:	0	vs. Los Angeles	8/28/03
MOST STEAL	.S						
Game:	16	vs. Indiana	10/17/12	FEWEST STE	ALS		
				Game:	2	Most recently: @ Indiana	10/21/12
MOST PERSO	ONAL FOLII	S		aarror	_	moot rooming o maiana	10/21/12
Game:	26	Most recently: vs. Phoenix	9/28/16	FEWEST PER	SONAL EO	III S	
uame.	20	wood recently. Vo. Filletilk	3/20/10	Game:	9	vs. Los Angeles	10/20/16
MOCTTURE	OVEDS			danie.	9	va. Lua Allyelea	10/20/10
MOSTTURN		© Las Assols	0/00/00	FFWFATT:	NOVESC		
Game:	24	@ Los Angeles	8/30/03	FEWESTTUR		Maria and the Original	0/00/10
				Game:	7	Most recently: @ Phoenix	9/29/13

AUGUSTUS BROWN CHRISTMAS-KELLY COATES COLLIER DANTAS FOWLES MOORE ROBINSON SHEPARD SIMS TALBOT TING ADDITIONAL RIGHTS



OPPONENT INDIVIDUAL PLAYOFF RECORDS

5-Game Series:	86	Candace Parker	Los Angeles, 2016
4-Game Series:	89	Tamika Catchings	Indiana, 2012
3-Game Series:	93	Angel McCoughtry	Atlanta, 2011
2-Game Series:	58	Candace Parker	Los Angeles, 2012
Game:	38	Angel McCoughtry	Atlanta @ Minnesota, 10/5/11
Half:	27	Angel McCoughtry	Atlanta @ Minnesota (2nd), 10/2/11
Quarter:	19	Angel McCoughtry	Atlanta @ Minnesota (3rd), 10/2/11

MOST FIELD GOALS MADE

5-Game Series:	35	Candace Parker	Los Angeles, 2016
4-Game Series:	27	Tamika Catchings	Indiana, 2012
3-Game Series:	29	Angel McCoughtry	Atlanta, 2011
2-Game Series:	23	Candace Parker	Los Angeles, 2012
Game:	14	Candace Parker	@ Los Angeles, 10/7/12

MOST FIELD GOALS ATTEMPTED

5-Game Series:	79	Candace Parker	Los Angeles, 2016
4-Game Series:	63	Tamika Catchings	Indiana, 2012
3-Game Series:	67	Angel McCoughtry	Atlanta, 2011
2-Game Series:	37	Candace Parker	Los Angeles, 2012
Game:	25	Angel McCoughtry	@ Atlanta, 10/7/11

HIGHEST FIELD-GOAL PERCENTAGE

5-Game Series:	.653	(32-49) Nneka Ogwumike	Los Angeles, 2016
4-Game Series:	.481	(13-27) Erlana Larkins	Indiana, 2012
3-Game Series:	.706	(24-34) Brittney Griner	Phoenix, 2014
2-Game Series:	.625	(10-16) Jia Perkins	San Antonio, 2014
Game:	.889	(8-9) Nneka Ogwumike	Los Angeles @ Minnesota, 10/9/16

MOST THREE-POINT FIELD GOALS MADE

1-1001 11111111 1 011		- COMEDI-IMPE		
5-Game Series:	10	Kristi Toliver	Los Angeles, 2016	
4-Game Series:	8	Tamika Catchings	Indiana, 2012	
3-Game Series:	9	Becky Hammon	San Antonio, 2011	
2-Game Series:	6	Kayla McBride	San Antonio, 2014	
Game:	4	Most recently: Chelsea Gray	@ Los Angeles, 8/21/18	

MOST THREE-POINT FIELD GOALS ATTEMPTED

1-1001 11111111		D GOVERN LEIN LED	
5-Game Series:	27	Kristi Toliver	Los Angeles, 2016
4-Game Series:	24	Tamika Catchings	Indiana, 2012
3-Game Series:	23	Becky Hammon	San Antonio, 2011
2-Game Series:	16	Diana Taurasi	Phoenix, 2013
Game:	11	Diana Taurasi	Phoenix @ Minnesota, 8/31/14

HIGHEST THREE-DOINT EIEI D-GOAL DEDCENTAGE

IIIGIILSI IIIIVLL	CUITT	ILLD GOAL I LIKELINIAGE	
5-Game Series:	.667	(6-9) Tamika Catchings	Indiana, 2015
4-Game Series:	.467	(7-15) Erin Phillips	Indiana, 2012
3-Game Series:	.750	(3-4) Sonja Petrovic	Phoenix, 2016
2-Game Series:	1.000	(2-2) Noelle Quinn	Phoenix, 2015
Game:	1.000	(4-4) Tamika Catchings	Indiana @ Minnesota, 10/14/15;
		(4-4) Essence Carson	@ Los Angeles, 10/14/16

MOST FREE THROWS MADE

	o-Game Series:	19	1.Catchings/B.January	Indiana, 2015;
			Candace Parker	Los Angeles, 2017
4	I-Game Series:	27	Tamika Catchings	Indiana, 2012
3	3-Game Series:	31	Angel McCoughtry	Atlanta, 2011
2	2-Game Series:	13	Diana Taurasi	Phoenix, 2013
(Game:	16	Angel McCoughtry	Atlanta @ Minnesota, 10/5/11

MOST FREE THROWS ATTEMPTED

5-Game Series:	24	Nneka Ogwumike	Los Angeles, 2017
4-Game Series:	28	Tamika Catchings	Indiana, 2012
3-Game Series:	39	Angel McCoughtry	Atlanta, 2011
2-Game Series:	13	Diana Taurasi	Phoenix, 2013
Game:	21	Angel McCoughtry	Atlanta @ Minnesota, 10/5/11

HIGHEST ERFE THROW PERCENTAGE

IIIGIILGI I IVLL I		FILCEILINGE	
5-Game Series:	.950	(19-20) Briann January	Indiana, 2015
4-Game Series:	1.000	(18-18) Shavonte Zellous	Indiana, 2012
3-Game Series:	1.000	(13-13) Tamecka Dixon	Los Angeles, 2003;
		(13-13) Tierra Ruffin-Pratt	Washington, 2017
2-Game Series:	1.000	(13-13) Diana Taurasi	Phoenix, 2013
Game:	1.000	(11-11) Diana Taurasi	Phoenix @ Minnesota, 9/30/16

MOST REBOUNDS

5-Game Series:	50	Nneka Ogwumike	Los Angeles, 2016
4-Game Series:	48	Erlana Larkins	Indiana, 2012
3-Game Series:	32	Candace Parker	Los Angeles, 2015
2-Game Series:	26	Candace Parker	Los Angeles, 2012
Game:	15	Most recently: Candace Parker	Los Angeles @ Minnesota, 10/4/17

MOST OFFENSIVE REBOUNDS

5-Game Series:	18	Erlana Larkins	Indiana, 2015
4-Game Series:	22	Erlana Larkins	Indiana, 2012
3-Game Series:	12	Elena Delle Donne	Washington, 2017
2-Game Series:	8	Danielle Adams	San Antonio, 2014
Game:	8	Érika de Souza	@ Atlanta, 10/7/11;
		Erlana Larkins	@ Indiana, 10/19/12

MOST DEFENSIVE REBOUNDS

5-Game Series:	43	Candace Parker	Los Angeles, 2017
4-Game Series:	26	Erlana Larkins	Indiana, 2012
3-Game Series:	26	Candace Parker	Los Angeles, 2015
2-Game Series:	19	Candace Parker	Los Angeles, 2012
Game:	13	Candace Parker	Los Angeles @ Minnesota, 10/4/17

MOST ASSISTS

5-Game Series:	34	Chelsea Gray	Los Angeles, 2017
4-Game Series:	15	Briann January	Indiana, 2012
3-Game Series:	21	Sue Bird	Seattle, 2012
2-Game Series:	12	Sheri Sam	Seattle, 2004;
		Danielle Robinson	San Antonio, 2014
Game:	11	Sue Bird	Seattle @ Minnesota, 10/2/12

AUGUSTUS BROWN CHRISTMAS-KELLY COATES COLLIER DANTAS FOWLES MOORE ROBINSON SHEPARD SIMS TALBOT TING ADDITIONAL RIGHTS



OPPONENT INDIVIDUAL PLAYOFF RECORDS

MOST BLOCKED SHOTS

5-Game Series: Candace Parker Los Angeles, 2016; 10 Candace Parker Los Angeles, 2017 4-Game Series: Tamika Catchings Indiana, 2012 3-Game Series: Los Angeles, 2003 9 Lisa Leslie 2-Game Series: 5 Janell Burse Seattle, 2004; Candace Parker Los Angeles, 2012 Game: 5 @ Los Angeles, 9/1/03 Lisa Leslie

MOST STEALS

5-Game Series: Candace Parker Los Angeles, 2017 13 4-Game Series: 8 Tamika Catchings Indiana, 2012 3-Game Series: 9 Angel McCoughtry Atlanta, 2011 2-Game Series: 5 Janell Burse Seattle, 2004 Game: 6 Tamecka Dixon @ Los Angeles, 8/30/03

MOST PERSONAL FOULS 5-Game Series: 21 Nneka Ogwumike Los Angeles, 2016 4-Game Series: 13 T.Catchings/S.Zellous Indiana, 2012 DeLisha Milton Los Angeles, 2003; 3-Game Series: 15 Marta Xargay Phoenix, 2016 2-Game Series: Penny Taylor Phoenix. 2011: A.Hornbuckle/D.Taurasi Phoenix, 2013 DeLisha Milton @ Los Angeles, 8/30/03; Game: Atlanta @ Minnesota, 10/5/11; Sancho Lyttle Lauren Jackson @ Seattle, 9/30/12 (20T); Alexis Hornbuckle @ Phoenix, 9/29/13; Angel McCoughtry Atlanta @ Minnesota, 10/8/13: Jayne Appel @ San Antonio, 8/23/14; Ana Dabovic Los Angeles @ Minnesota, 9/22/15; Nneka Ogwumike Los Angeles @ Minnesota, 9/22/15; @ Phoenix, 9/27/15; DeWanna Bonner Indiana @ Minnesota, 10/4/15; **Briann January** Sonja Petrovic Phoenix @ Minnesota, 9/28/16; Phoenix @ Minnesota, 9/30/16; Penny Taylor Nneka Ogwumike Los Angeles @ Minnesota, 10/4/17

MOST TURNOVERS

5-Game Series: 19 T.Catchings/B.January Indiana, 2015 4-Game Series: 13 Briann January Indiana, 2012 3-Game Series: Mwadi Mabika Los Angeles, 2003; 12 Angel McCoughtry Atlanta, 2013; Diana Taurasi Phoenix, 2014 2-Game Series: 9 Diana Taurasi Phoenix, 2013 Game: Mwadi Mabika Los Angeles @ Minnesota, 8/28/03; Tamika Catchings Indiana @ Minnesota, 10/17/12

MOST MINUTES PLAYED

5-Game Series: 177 Chelsea Gray Los Angeles, 2017 Briann January 4-Game Series: 143 Indiana, 2012 3-Game Series: 118 Mwadi Mabika Los Angeles, 2003 2-Game Series: 74 Candice Dupree Phoenix, 2015 Katie Smith @ Seattle, 9/30/12 (20T) Game: 43:22



OPPONENT TEAM PLAYOFF RECORDS

	enix 9/2 a @ Minnesota (1st) 10/5 x @ Minnesota (3rd) 9/28	2/14 Ga 5/11 Ha		21	Indiana @ Minnesota Indiana @ Minnesota (1st) Indiana @ Minnesota (2nd)	10/14/15 10/14/15 10/14/15
	ttle (2nd) 9/30		vertime:		@ Seattle (1st)	9/30/12
MOST FIELD GOALS MADE Game: 39 @ Los	Angeles 10/14		EWEST FIELD GO ame:		NDE Phoenix @ Minnesota	9/24/15
MOST FIELD GOALS ATTEMPTE Game: 78 @ Atla			EWEST FIELD GO ame:		TEMPTED @ Indiana	10/11/15
HIGHEST FIELD-GOAL PERCENT Game: .587 (37-63			OWEST FIELD-GO ame: .3		CCENTAGE (24-77) Atlanta @ Minnesota	10/6/13
MOST THREE-POINT FIELD GOA Game: 9 Recent	LS MADE tly: Washington @ Minnesota 9/12		EWEST THREE-P ame:		ELD GOALS MADE Atlanta @ Minnesota	10/6/13
MOST THREE-POINT FIELD GOA Game: 25 San An	LS ATTEMPTED ntonio @ Minnesota 9/20		EWEST THREE-P ame:	_	ELD GOALS ATTEMPTED @ Los Angeles	9/1/03
HIGHEST THREE-POINT FIELD-G Game: .571 (8-14)	GOAL PERCENTAGE Phoenix @ Minnesota 9/28	_		_	ELD-GOAL PERCENTAGE (0-15) Atlanta @ Minnesota	10/6/13
MOST FREE THROWS MADE Game: 30 Phoeni	ix @ Minnesota 9/30		EWEST FREE TH		IADE @ Los Angeles	10/7/12
MOST FREE THROWS ATTEMPT Game: 32 Atlanta	ED a @ Minnesota 10/5		EWEST FREE TH		TTEMPTED San Antonio @ Minnesota	9/16/11
HIGHEST FREE THROW PERCEN Game: 1.000 (16-16)	TAGE) Indiana @ Minnesota 10/4	_	OWEST FREE TH		RCENTAGE (5-10) @ Los Angeles	10/7/12
MOST REBOUNDS Game: 45 @ Pho	enix 8/29		EWEST REBOUN ame:		Most recently: Phoenix @ Minnesota	9/28/16
MOST OFFENSIVE REBOUNDS Game: 18 @ Los	Angeles 10/7		EWEST OFFENSI ame:		DUNDS Indiana @ Minnesota	10/17/12
MOST DEFENSIVE REBOUNDS Game: 33 Most re	ecently: @ Phoenix 8/29		EWEST DEFENSI ame:		OUNDS Most recently: Phoenix @ Minnesota	9/28/16
MOST ASSISTS Game: 27 Phoeni	ix @ Minnesota 9/28		EWEST ASSISTS ame:		@ Indiana	10/11/15
MOST BLOCKED SHOTS Game: 8 @ Los	Angeles 9/1		EWEST BLOCKEI ame:		G Most recently: Atlanta @ Minnesota	10/8/13
MOST STEALS Game: 15 @ Los	Angeles 8/30		EWEST STEALS ame:	1	Washington @ Minnesota	9/14/17
MOST PERSONAL FOULS Game: 33 Atlanta	a @ Minnesota 10/5		EWEST PERSON ame:		.S Atlanta @ Minnesota	10/6/13
MOST TURNOVERS Game: 24 Indiana	a @ Minnesota 10/17		EWEST TURNOV ame:		@ Phoenix	9/27/15



2015 PLAYER POSTSEASON STATISTICS

					FIELD GOAL	_S		3-POINT F	G	ı	REE THRO)WS		REBOUND	S								
PLAYER	G	GS	MIN	FG	FGA	PCT	FG	FGA	PCT	FT	FTA	PCT	OFF	DEF	TOT	AST	PF	DQ	STL	TO	BLK	PTS	AVG
Moore	10	10	361	83	198	.419	22	63	.349	46	53	.868	30	43	73	26	34	0	23	28	11	234	23.4
Augustus	10	10	344	55	145	.379	2	14	.143	16	21	.762	9	21	30	25	13	0	9	13	3	128	12.8
Fowles	10	10	309	51	82	.622	0	0		24	32	.750	26	71	97	12	29	0	9	25	16	126	12.6
Whalen	10	10	234	24	69	.348	1	8	.125	16	19	.842	8	13	21	33	17	0	4	12	0	65	6.5
Brunson	10	10	295	20	46	.435	0	0		13	20	.650	22	50	72	17	33	0	12	12	5	53	5.3
Cruz	10	0	221	20	52	.385	4	13	.308	8	12	.667	6	15	21	27	21	0	9	16	1	52	5.2
Peters	10	0	139	17	32	.531	0	0		6	6	1.000	12	10	22	9	23	0	5	7	8	40	4.0
Montgomery	9	0	87	11	23	.478	4	13	.308	7	8	.875	0	3	3	8	7	0	6	5	1	33	3.7
Liston	3	0	2	0	0		0	0		1	3	.333	0	0	0	0	0	0	0	0	0	1	0.3
Jones	4	0	8	0	1	.000	0	0		0	0		0	1	1	1	0	0	0	1	0	0	0.0
Kelley	1	0	0	0	0		0	0		0	0		0	0	0	0	0	0	0	0	0	0	0.0
TEAM OPPONENTS	10 10	1	2000 2000	281 258	648 605	.434 .426	33 53	111 135	.297 .393	137 138	174 167	.787 .826	113 83	227 211	340 294	158 150	177 178	0 4	77 72	129 137	45 33	732 707	73.2 70.7

			SIN	IGLE-0	SAME H	IIGHS			AV	ERAGE P	ER GAMI				CA	REER HI	GHS (C=	SET, T=	TIED TH	HIS SEAS	ON)	
PLAYER	MIN	REB	AST	ST	TO	BL	PTS	MIN	REB	AST	STL	TO	BLK	PTS		FG	FGA	FT	FTA	REB	AST	PTS
Moore	40	12	5	4	6	3	40	36.1	7.3	2.6	2.30	2.8	1.10	23.4		13C	29C	10C	12C	12C	10	40C
Augustus	37	7	4	3	2	1	17	34.4	3.0	2.5	0.90	1.3	0.30	12.8		11	23	13	16	8	7	36
Fowles	39	14	4	3	5	3	21	30.9	9.7	1.2	0.90	2.5	1.60	12.6		12	20	8	10	15	4C	27
Whalen	30	6	5	1	2	0	16	23.4	2.1	3.3	0.40	1.2	0.00	6.5		11	23	15	17	10	11	31
Brunson	40	19	5	3	3	3	13	29.5	7.2	1.7	1.20	1.2	0.50	5.3		10	15	7	8	19C	5C	26
Cruz	31	5	5	2	4	1	10	22.1	2.1	2.7	0.90	1.6	0.10	5.2		4C	8C	4C	6C	5C	5C	10C
Peters	24	5	2	3	2	3	12	13.9	2.2	0.9	0.50	0.7	0.80	4.0		5C	7C	2T	3	7	3	12C
Montgomery	23	2	4	3	2	1	12	9.7	0.3	0.9	0.67	0.6	0.11	3.7		4T	9	6	6T	2T	7	16
Liston	2	0	0	0	0	0	1	0.8	0.0	0.0	0.00	0.0	0.00	0.3		0T	0T	1C	3C	0T	0T	1C
Jones	5	1	1	0	1	0	0	1.9	0.3	0.3	0.00	0.3	0.00	0.0		10	22	5	7	11	5	21
Kelley	0	0	0	0	0	0	0	0.1	0.0	0.0	0.00	0.0	0.00	0.0		00	0C	0C	0C	0C	0C	00
TEAM	200	44	20	11	10		01	200.0	240	15.0	7.70	12.0	4.50	72.2		40	02	20	46	45	27	100
TEAM OPPONENTS	200 200	44 36	20 22	11	16 21	8 5	91 81	200.0 200.0	34.0 29.4	15.8 15.0	7.70 7.20	12.9 13.7	4.50 3.30	73.2 70.7		40 37	82 78	38 29	46 32	45 45	27 25	103 96





2015 WNBA FINALS VS. INDIANA

THIRD ROUND: MINNESOTA WINS SERIES, 3-2



GAME ONE AT TARGET CENTER - SUNDAY, OCTOBER 4

MINNESOTA 69. INDIANA 75

Briann January tallied 19 points and six assists and sparked the pivotal second-quarter scoring burst as Indiana opened the 2015 WNBA Finals with a 75-69 victory over the Lynx on Sunday afternoon at Target Center. The teams struggled to a 10-10 draw after one period before Sylvia Fowles gave Minnesota its largest lead at 26-21 with 4:03 left before halftime. However, January responded with a 3-pointer to kick-start a 14-3 finish, capped by Erlana Larkins' buzzer-beating layup, that put the Fever in front 35-29. Indiana boosted its lead to eight late in the third quarter before settling for a 54-47 edge entering the final 10 minutes. Fowles and Seimone Augustus teamed up for seven unanswered points to give the Lynx a brief 62-61 advantage with 4:27 to play, but following a timeout. Marissa Coleman's trey reclaimed the lead for Indiana. Clinquing to a three-point cushion in the closing seconds. Tamika Catchings' steal and free throws sealed the victory. Coleman finished with 16 points for the Feyer while Moore led Minnesota with 27 points and a playoff career-high 12 rebounds, and Fowles contributed 21 points and 11 boards.

ATTENDANCE -11,023 TIME - 2:09

ALIENDAM	CE -T	1,025	I IIAII	2:03	,			
	1	2	3	4	FINAL	HIGH SCORER	HIGH REBOUNDS	HIGH ASSISTS
Indiana	10	25	19	21	75	January, 19	Larkins, 8	January, 6
Minnesota	10	19	18	22	69	Moore, 27	Moore, 12	Augustus/Whalen, 4

GAME TWO AT TARGET CENTER-TUESDAY, OCTOBER 6

MINNESOTA 77. INDIANA 71

Sylvia Fowles tallied 21 points and Maya Moore added 19 as the Lynx overcame a nine-point, second-half deficit to beat Indiana, 77-71, on Tuesday night at Target Center, Marissa Coleman drilled a pair of 3-pointers during an 18-8 start for the Fever before Fowles and Devereaux Peters closed the gap to four entering the second period. Lindsay Whalen put Minnesota in front with 20 seconds left in the half, but Maggie Lucas converted a four-point play to reclaim the lead for Indiana at 41-39. After Tamika Catchings' jumper midway through the third extended it to 54-46, the Lynx closed the quarter with a 17-5 blitz, capped by an Anna Cruz layup, to pull ahead for good at 63-59. After Shenise Johnson made it a two-point game with 5:21 left. Minnesota clung to the lead by holding the Fever without a field goal over the next five minutes - forcing six turnovers - and Cruz sank four free throws in the closing seconds to secure the victory. Moore added five assists, four steals and three blocks for Minnesota while Seimone Augustus put in 11 points. The Fever were led by 17 points from Briann January, with Catchings adding 11 and nine rebounds.

ATTENDANCE -12.134 - TIME - 2:10

	1	2	3	4	FINAL	HIGH SCORER	HIGH REBOUNDS	HIGH ASSISTS
Indiana	24	17	18	12	71	January, 17	Catchings/Larkins, 9	Catchings/January, 5
Minnesota	20	19	24	14	77	Fowles, 21	Fowles, 9	Moore/Cruz. 5

GAME THREE AT BANKERS LIFE FIELDHOUSE - FRIDAY, OCTOBER 9

MINNESOTA 80. INDIANA 77

Maya Moore scored 12 of her 24 points in the fourth quarter, including the game-winning 3-pointer as time expired, to lift the Lynx past Indiana, 80-77, on Friday night at Bankers Life Fieldhouse. Minnesota used six offensive rebounds to help build a 20-19 cushion after one quarter and took its biggest lead with Renee Montgomery and Moore opened the second with back-to-back trevs. However, Shenise Johnson keved a 14-4 finish to the half that vaulted the Fever into a 42-38 lead. Consecutive iumpers from Devereaux Peters helped put the Lynx on top by six late in the third period before Natasha Howard's basket cut the deficit to 59-57 entering the fourth, Indiana pulled even three times before forging ahead 75-73 on Erlana Larkins' layup at the 2:41 mark. Briann January made it a three-point lead, but a longrange strike from Montgomery knotted it at 77-77 with 1:11 left. Minnesota regained possession with 1.7 seconds to play following a Johnson miss, setting the stage for Moore's winner. Sylvia Fowles netted 11 points and 11 rebounds for Minnesota while Johnson led the Fever with 17 points and January added 15 with eight assists.

$\Delta I I = NI) \Delta N (E = 16.337) IIME = 7.0$	FNDΔNCF - 16 332 TI	IMF - 2.	Λ1
---	---------------------	----------	----

	1	2	3	4	FINAL	HIGH SCORER	HIGH REBOUNDS	HIGH ASSISTS
Minnesota	20	18	21	21	80	Moore, 24	Fowles, 11	Cruz, 5
Indiana	19	23	15	20	77	Johnson 17	Catchings 10	January 8



2015 WNBA FINALS VS. INDIANA

THIRD ROUND: MINNESOTA WINS SERIES, 3-2



GAME FOUR AT BANKERS LIFE FIELDHOUSE- SUNDAY, OCTOBER 11

MINNESOTA 69, INDIANA 75

Shenise Johnson scored 15 points and Marissa Coleman keyed the decisive third-quarter surge as Indiana downed the Lynx, 75-69, on Sunday night at Bankers Life Fieldhouse. Minnesota led 20-15 after one quarter, but Natasha Howard's jumper ignited a 10-0 run that put the Fever on top by six midway through the second. A last-second basket from Lindsay Whalen kept the Lynx within 36-32 at intermission and Sylvia Fowles gave Minnesota a brief two-point advantage early in the third period. However, Indiana reeled off the game's next eight points and Coleman's 3-pointer gave the Fever their largest lead of the night at 58-44 with 1:28 left in the guarter. The Lynx then held Indiana to just one field goal the rest of the way, but went scoreless for three minutes themselves until trevs from Renee Montgomery and Maya Moore narrowed the gap to 64-56 with 4:32 to play. Minnesota eventually pulled to within 73-69 in the closing seconds before two Briann January free throws sealed the win. January finished with 13 points and five assists for the Fever, while Moore led Minnesota with 20 points and eight rebounds, and Whalen chipped in 16 points.

ATTENDANCE -10.582 TIME - 2:12

	1	2	3	4	FINAL	HIGH SCORER	HIGH REBOUNDS	HIGH ASSISTS
Minnesota	20	12	14	23	69	Moore, 20	Moore, 8	Six Players, 2
Indiana	15	21	22	17	75	Johnson, 15	Larkins, 6	January, 5

GAME FIVE AT TARGET CENTER - WEDNESDAY, OCTOBER 14

MINNESOTA 69. INDIANA 52

Sylvia Fowles collected 20 points and 11 rebounds, and Rebekkah Brunson added 10 points and 14 points as the Lynx secured their third WNBA championship in five years with a 69-52 victory over Indiana on Oct. 14 at Target Center. Seven points from Briann January helped the Fever build a 17-15 lead after one quarter, but Maya Moore's 3-pointer capped a 6-0 start to the second that put Minnesota in front to stay. Tamika Catchings' basket at the 4:03 mark was Indiana only field goal of the quarter, which ended with the Lynx on top 27-21. Fowles and Seimone Augustus combined for the first six points of the second half, doubling Minnesota's lead, and the Fever could get no closer than 10 the rest of the way, Renee Montgomery beat the third-quarter buzzer to stretch the margin to 48-29, and the Lynx took their largest lead when Fowles made it 57-34 with 7:23 left. Catchings drilled a pair of 3-pointers during Indiana's 11-2 surge before baskets by Lindsay Whalen and Brunson ended the rally. Augustus finished with 16 points for Minnesota while Catchings led the Fever with 18 points and 11 rebounds, and January chipped in 13 points.

ATTENDANCE - 18.933 TIME - 1:59

	1	2	3	4	FINAL	HIGH SCORER	HIGH REBOUNDS	HIGH ASSISTS
Indiana	17	4	8	23	52	Catchings, 18	Catchings, 11	January/Zellous, 3
Minnesota	15	12	21	21	69	Fowles, 20	Brunson, 14	Moore, 5

PLAYER STATISTICS VS. INDIANA: 3-2

					FIELD GOALS			3-P0	INTFG		FREE	THROWS		REBOU	JNDS								
PLAYER	G	GS	MIN	FG	FGA	PCT	FG	FGA	PCT	FT	FTA	PCT	OFF	DEF	TOT	AST	PF	DQ	STL	TO	BLK	PTS	AVG
Moore	5	5	177	35	85	.412	8	27	.296	17	21	.810	18	21	39	12	16	0	10	17	9	95	19.0
Fowles	5	5	159	32	46	.696	0	0		14	18	.778	17	30	47	6	12	0	4	14	5	78	15.6
Augustus	5	5	175	27	72	.375	1	4	.250	4	6	.667	3	9	12	12	5	0	6	6	2	59	11.8
Montgomery	5	0	78	11	22	.500	4	12	.333	7	8	.875	0	3	3	8	7	0	6	3	1	33	6.6
Whalen	5	5	101	13	34	.382	0	2	.000	6	8	.750	6	4	10	16	9	0	3	3	0	32	6.4
Cruz	5	0	119	10	28	.357	1	5	.200	8	10	.800	4	11	15	16	13	0	5	6	0	29	5.8
Brunson	5	5	125	9	25	.360	0	0		3	4	.750	7	19	26	6	14	0	4	6	4	21	4.2
Peters	5	0	65	7	13	.538	0	0		2	2	1.000	6	1	7	5	10	0	1	4	4	16	3.2
Liston	2	0	2	0	0		0	0		1	3	.333	0	0	0	0	0	0	0	0	0	1	0.5
13/813/	-		1000	144	225	442	14		200	63	00	775	61	00	150	01	0.0	•	20	67	25	264	72.0
LYNX	5	-	1000	144	325	.443	14	50	.280	62	80	.775	61	98	159	81	86	U	39	67	25	364	72.8
FEVER	5	-	1000	127	300	.423	26	67	.388	70	79	.886	46	98	144	65	92	1	33	77	18	350	70.0



2015 CONFERENCE FINALS VS. PHOENIX

SECOND ROUND: MINNESOTA WINS SERIES, 2-0



GAME ONE AT TARGET CENTER-THURSDAY, SEPT. 24

MINNESOTA 67, PHOENIX 60

Maya Moore scored 10 of her 19 points in the fourth quarter, and Rebekkah Brunson tallied 13 points and franchise playoff record 19 rebounds in the Lynx' 67-60 win over Phoenix on Friday night at Target Center. The Mercury hit nine of their first 13 shots in sprinting to a 21-12 lead late in the first quarter, but Minnesota tallied 20 of the game's next 22 points to take its largest lead of the night at 32-23 midway through the second. Brunson's tip-in beat the halftime buzzer to keep the Lynx in front, 35-32, and Seimone Augustus stretched the lead to eight with 6:00 left in the third period. Leilani Mitchell sparked a 6-0 rally that brought Phoenix to within 47-46 before Moore's layup sent Minnesota into the fourth with a three-point cushion. Three Augustus baskets kept the Mercury at bay, then Moore drilled a 3- pointer to hike the lead to 63-54 with 1:10 left and enabled the Lynx to withstand a pair of DeWanna Bonner treys in the closing moments. Augustus finished with 14 points and Sylvia Fowles added 12 points and 14 rebounds for Minnesota. The Mercury were paced by 21 points from Bonner while Candice Dupree grabbed 12 boards and Whalen chipped in 16 points.

ATTENDANCE - 8,732 TIME - 2:04

	1	2	3	4	FINAL	HIGH SCORER	HIGH REBOUNDS	HIGH ASSISTS
Minnesota	14	21	14	18	67	Moore, 19	Brunson, 19	Whalen, 5
Phoenix	21	11	14	14	60	Bonner, 21	Dupree, 12	Bonner, 5

GAME TWO AT US AIRWAYS CENTER - SUNDAY, SEPT. 27

MINNESOTA 72, PHOENIX 71

Maya Moore erupted for a playoff career-high 40 points, including the game-winning free throw with 1.5 seconds left, to carry the Lynx to a 72-71 victory over Phoenix on Sept. 27 at Talking Stick Resort Arena. Minnesota shot 71 percent in the opening quarter in building a 25-15 lead, but Brittney Griner keyed an 11-0 start to the second that put the Mercury on top. The lead changed hands five more times in the period before Candice Dupree's free throw made it 41-41 at halftime. Moore tallied the Lynx' first 11 points of the third quarter, but Monique Currie gave Phoenix its biggest lead of the afternoon at 53-47 with 3:41 to play. Two baskets from Sylvia Fowles and one from Seimone Augustus pulled Minnesota within 59-58 entering the fourth, and neither team led by more than three the rest of the way. DeWanna Bonner out the Mercury in front 71-69 in the final minute, only to see Moore tie it with 38.7 seconds left. Moore then stole a Noelle Quinn pass to set up the winning score as the Lynx completed the two-game sweep. Fowles pulled in 14 rebounds for Minnesota while Dupree led the Mercury with 16 points and Griner added 15 and January chipped in 13 points.

AATTENDANCE - 9.871 TIME -1:59

	1	2	3	4	FINAL	HIGH SCORER	HIGH REBOUNDS	HIGH ASSISTS
Phoenix	15	26	18	12	71	Dupree, 16	Currie, 7	Currie, 6
Minnesota	25	16	17	14	72	Moore, 40	Fowles, 14	Whalen, 4

PLAYER STATISTICS VS. PHOENIX: 2-0

					F	IELD GOA	LS		3-POINT FO	ĵ	FRE	ETHROWS	;	REI	BOUNDS								
PLAYER	G	GS	MIN	FG	FGA	PCT	FG	FGA	PCT	FT	FTA	PCT	OFF	DEF	TOT	AST	PF	DQ	STL	TO	BLK	PTS	AVG
Moore	2	2	75	20	49	.408	6	16	.375	13	15	.867	7	8	15	8	8	0	4	4	0	59	29.5
Augustus	2	2	62	10	27	.370	0	3	.000	2	2	1.000	2	2	4	3	2	0	0	2	0	22	11.0
Fowles	2	2	61	10	18	.556	0	0		0	2	.000	3	25	28	0	8	0	1	5	5	20	10.0
Brunson	2	2	71	5	9	.556	0	0		5	7	.714	8	18	26	2	8	0	3	2	1	15	7.5
Cruz	2	0	48	4	11	.364	2	5	.400	0	0		1	1	2	3	2	0	1	5	0	10	5.0
Whalen	2	2	52	3	15	.200	0	2	.000	1	2	.500	0	2	2	9	2	0	1	3	0	7	3.5
Peters	2	0	26	3	5	.600	0	0		0	0		1	2	3	2	6	0	1	1	1	6	3.0
Jones	2	0	0	0	0		0	0		0	0		0	0	0	0	0	0	0	0	0	0	0.0
Kelley	1	0	0	0	0		0	0		0	0		0	0	0	0	0	0	0	0	0	0	0.0
Liston	1	0	0	0	0		0	0		0	0		0	0	0	0	0	0	0	0	0	0	0.0
Montgomery	2	0	3	0	0		0	0		0	0		0	0	0	0	0	0	0	1	0	0	0.0
13/13/			400		104	410		2.0	200	24	20		-				2.0			2.4	_	100	
LYNX	2		400	55	134	.410	8	26	.308	21	28	.750	22	58	80	27	36	0	11	24		139	69.5
MERCURY	2		400	47	117	.402	9	23	.391	28	34	.824	11	45	56	32	30	1	16	18	/	131	65.5



2015 CONFERENCE SEMI-FINALS VS. LOS ANGELES

FIRST ROUND: MINNESOTA WINS SERIES. 2-1



GAME ONE AT TARGET CENTER - FRIDAY. SEPTEMBER 18

MINNESOTA 67, LOS ANGELES 65

Maya Moore poured in a playoff career-high 33 points and Seimone Augustus added 17 to help the Lynx turn back Los Angeles, 67-65, on Friday night at Target Center, Augustus' 3-pointer punctuated a 14-6 start for the Lynx and a late Lindsay Whalen jumper kept them in front 22-15 after one quarter. The Sparks held Minnesota without a basket for six minutes and Candace Parker's layup out L.A. on too 33-25 with 2:45 left in the second, Trailing by three at halftime, the Lynx saw Moore reel off 15 points in five minutes to take their largest lead of the night at 54-43. Ana Dabovic's three-point play whittled the deficit to six entering the fourth quarter, but Augustus rebuilt the margin to 61-51 with 7:46 remaining. Los Angeles countered by scoring the game's next nine points and pulled to within 65-64 on Nneka Ogwumike's basket at the 2:19 mark. However, a Rebekkah Brunson steal led to Moore's breakaway layup with 1:24 left, and Parker misfired on the game-tying attempt as time expired. Sylvia Fowles pulled in nine rebounds for Minnesota, while Parker led the Sparks with 16 points and nine rebounds and Ogwumike chipped in 14.

	- 1	2	3	4	FINAL	HIGH SCORER	HIGH REBOUNDS	HIGH ASSISTS
Los Angeles	15	21	13	16	65	Parker, 16	Parker, 9	Parker, 4
Minnesota	22	11	22	12	67	Moore, 33	Fowles, 9	Cruz, 5

GAME TWO AT WALTER PYRAMID - SUNDAY, SEPTEMBER 20

MINNESOTA 71, LOS ANGELES 81

Candace Parker scored 15 of her 25 points in the pivotal second guarter and added 10 rebounds and six assists in Los Angeles' 81-71 victory over the Lynx on Sunday afternoon at the Walter Pyramid in Long Beach. The Sparks led 24-23 after one guarter, then Parker capped a 17-4 start to the second. Twelve unanswered points later in the period, topped off by a Jantel Lavender jumper, gave Los Angeles its largest lead at 53-31. However, Minnesota netted the final four points of the half and opened the third quarter by outscoring the Sparks 15-2 to get within 55-50 on Maya Moore's 3-pointer at the 4:39 mark. Alana Beard beat the buzzer to send L.A. into the fourth holding a 63-55 lead, but Rebekkah Brunson converted a three-point play to get the Lynx within 65-61. Parker and Ana Dabovic countered with back-to-back treys, only to see Lindsay Whalen's three-point play again narrow the margin to five with 3:17 left. Those turned out to be the Lynx' final points and a Lavender 3-pointer put the game out of reach. Dabovic finished with 19 points and seven assists for the Sparks while Moore led Minnesota with 27 points.

ATTENDANCE -3,112 TIME - 2:01

	1	2	3	4	FINAL	HIGH SCORER	HIGH REBOUNDS	HIGH ASSISTS
Minnesota	23	12	20	16	71	Moore, 27	Augustus/Brunson/Fowles	Whalen, 5
Los Angeles	24	29	10	18	81	Parker.25	Parker, 10	Dabovic, 7

GAME THREE AT TARGET CENTER - TUESDAY, SEPTEMBER 22

MINNESOTA 91. LOS ANGELES 80

Maya Moore's 20 points led five double-figure scorers and the Lynx never trailed in beating Los Angeles, 91-80, on Tuesday night at Target Center to advance to the Western Conference Finals for a fifth straight season. Minnesota led 18-10 after one quarter by limiting the Sparks to 27 percent shooting, and took its largest lead when Lindsay Whalen capped an 8-0 surge that made it 28-14 with 6:02 to play in the second. Trailing by 13 at intermission, Los Angeles opened the third period with six unanswered points before Whalen ended the comeback. Two Nneka Ogwumike free throws in the final seconds narrowed the gap to 63-57 entering the fourth, and Candace Parker brought the Sparks to within one with 8:58 left. Minnesota countered by scoring the game's next nine points, pushing its lead back to 10 on Moore's jumper at the 5:09 mark. Alana Beard sliced the deficit to 84-80 in the final minute, but the Lynx sank seven free throws while L.A. came up empty on its last four possessions. Seimone Augustus added 16 points and Sylvia Fowles contributed 13 for Minnesota, with Candace Parker leading the Sparks with 28 points and 13 rebounds.

AT.	TEN	ID۸	NC	E -	a	Λ1	41	гім	E -	7.	12

	1	2	3	4	FINAL	HIGH SCORER	HIGH REBOUNDS	HIGH ASSISTS
Los Angeles	10	20	27	23	80	Parker, 28	Parker, 13	Ogwumike/Parker, 4
Minnesota	18	25	20	28	91	Moore 20	Moore 8	Brunson 5



2015 CONFERENCE SEMI-FINALS VS. LOS ANGELES

FIRST ROUND: MINNESOTA WINS SERIES, 2-1



PLAYER STATISTICS VS. LOS ANGELES: 2-0

							FIELD G	OALS		3-POINT	-G	FREI	ETHROWS	5	REB0	UNDS							
PLAYER	G	GS	MIN	FG	FGA	PCT	FG	FGA	PCT	FT	FTA	PCT	OFF	DEF	TOT	AST	PF	DQ	STL	TO	BLK	PTS	AVG
Moore	3	3	110	28	64	.438	8	20	.400	16	17	.941	5	14	19	6	10	0	9	7	2	80	26.7
Augustus	3	3	106	18	46	.391	1	7	.143	10	13	.769	4	10	14	10	6	0	3	5	1	47	15.7
Fowles	3	3	89	9	18	.500	0	0		10	12	.833	6	16	22	6	9	0	4	6	6	28	9.3
Whalen	3	3	81	8	20	.400	1	4	.250	9	9	1.000	2	7	9	8	6	0	0	6	0	26	8.7
Peters	3	0	48	7	14	.500	0	0		4	4	1.000	5	7	12	2	7	0	3	2	3	18	6.0
Brunson	3	3	99	6	12	.500	0	0		5	9	.556	7	13	20	9	11	0	5	4	0	17	5.7
Cruz	3	0	53	6	13	.462	1	3	.333	0	2	.000	1	3	4	8	6	0	3	5	1	13	4.3
Jones	2	0	8	0	1	.000	0	0		0	0		0	1	1	1	0	0	0	1	0	0	0.0
Montgomery	2	0	6	0	1	.000	0	1	.000	0	0		0	0	0	0	0	0	0	1	0	0	0.0
LYNX	3	-	600	82	189	.434	11	35	.314	54	66	.818	30	71	101	50	55	0	27	38	13	229	76.3
SPARKS	3	-	600	84	188	.447	18	45	.400	40	54	.741	26	68	94	53	56	2	23	42	8	226	75.3



2014 PLAYER POSTSEASON STATISTICS

				FIELL	D GOALS		3-POIN	IT FG	F	REE THRO	OWS	RE	BOUNDS										
PLAYER	G	GS	MIN	FG	FGA	PCT	FG	FGA	PCT	FT	FTA	PCT	OFF	DEF	TOT	AST	PF	DQ	STL	TO	BLK	PTS	AVG
Whalen	5	5	165	42	80	.525	3	7	.429	16	23	.696	9	21	30	30	13	0	4	11	0	103	20.6
M. Moore	5	5	180	33	75	.440	9	27	.333	24	24	1.000	12	18	30	27	19	0	14	12	8	99	19.8
Augustus	5	5	171	35	79	.443	3	12	.250	20	24	.833	6	10	16	12	7	0	5	5	1	93	18.6
Brunson	5	5	145	15	36	.417	0	1	.000	4	4	1.000	12	23	35	7	12	0	7	4	3	34	6.8
McCarville	5	5	121	13	27	.481	1	3	.333	2	3	.667	6	16	22	9	13	0	0	8	1	29	5.8
Wright	5	0	77	9	23	.391	2	5	.400	3	3	1.000	1	5	6	6	12	0	3	5	1	23	4.6
White	5	0	52	6	18	.333	2	5	.400	2	4	.500	2	4	6	2	6	0	5	1	0	16	3.2
Peters	5	0	57	5	11	.455	0	0		0	0		5	6	11	1	6	0	3	6	1	10	2.0
McKenith	2	0	2	0	1	.000	0	1	.000	2	2	1.000	0	0	0	1	0	0	0	0	0	2	1.0
A. Taylor	2	0	2	1	1	1.000	0	0		0	0		0	0	0	0	0	0	0	0	0	2	1.0
Dantas	3	0	25	1	2	.500	0	0		0	0		0	2	2	1	3	0	0	1	0	2	0.7
Liston	2	0	2	0	0		0	0		0	0		0	0	0	0	0	0	0	0	0	0	0.0
TEAM OPPONENTS	5 5	- 1	1000 1000	160 160	353 322	.453 .497	20 29	61 80	.328 .363	73 82	87 98	.839 .837	53 39	105 129	158 168	96 91	91 87	0	41 32	56 71	15 23	413 431	82.6 86.2
OPPONENTS	5		1000	100	322	.437	29	OU	.505	02	30	.037	22	129	100	31	0/	1	32	/1	25	431	00.2

		9	SINGLE-(GAME I	HIGHS					AVER	RAGE PER	GAME				CAREER HI	GHS (C=	SET, T=	TIED THI	S SEASON	J)
PLAYER	MIN	REB	AST	ST	TO	BL	PTS	MIN	REB	AST	STL	TO	BLK	PTS	FG	FGA	FT	FTA	REB	AST	PTS
Whalen	35	8	11	2	5	0	31	33.0	6.0	6.0	0.80	2.2	0.00	20.6	110	230	15	17	10	11C	31C
M. Moore	40	9	10	4	4	4	32	36.0	6.0	5.4	2.80	2.4	1.60	19.8	12	22	9	10	10	10C	32C
Augustus	37	7	5	2	2	1	23	34.2	3.2	2.4	1.00	1.0	0.20	18.6	11	23	13	16	8	7	36
Brunson	35	10	3	3	2	1	12	29.0	7.0	1.4	1.40	8.0	0.60	6.8	10	15	7	8	16	4	26
McCarville	8	7	4	0	3	1	11	24.2	4.4	1.8	0.00	1.6	0.20	5.8	8	16	7	8	11	7	21
Wright	19	3	4	1	2	1	8	15.4	1.2	1.2	0.60	1.0	0.20	4.6	9	14	5	6	5	4T	20
White	17	3	1	3	1	0	5	10.4	1.2	0.4	1.00	0.2	0.00	3.2	4	12	4	4	4	4	13
Peters	16	4	1	1	3	1	6	11.4	2.2	0.2	0.60	1.2	0.20	2.0	4	6	2	3	7	3	8
McKenith	2	0	1	0	0	0	2	1.2	0.0	0.5	0.00	0.0	0.00	1.0	OT	4	2T	2T	3	3	2T
A. Taylor	2	0	0	0	0	0	2	1.2	0.0	0.0	0.00	0.0	0.00	1.0	10	1C	OC	00	OC	OC	2C
Dantas	10	1	1	0	1	0	2	8.4	0.7	0.3	0.00	0.3	0.00	0.7	10	2C	OC	00	1C	1C	2C
Liston	2	0	0	0	0	0	0	1.2	0.0	0.0	0.00	0.0	0.00	0.0	00	0C	0C	OC	OC	00	С
75444	200	22	27		15	_	0.4	200.0	21.6	10.2	0.20	11.0	2.00	02.6	40	00	20	46	45	276	100
TEAM OPPONENTS	200 200	32 45	27 21	11	15 16	7	94 96	200.0 200.0	31.6 33.6	19.2 18.2	8.20 6.40	11.2 14.2	3.00 4.60	82.6 86.2	40 37C	82 78	38 29	46 32	45 45C	27C 25	103 96C



2014 CONFERENCE FINALS VS. PHOENIX

SECOND ROUND: PHOENIX WINS SERIES. 2-1



GAME ONE AT US AIRWAYS CENTER - FRIDAY, AUGUST 29 MINNESOTA 71. PHOENIX 85

Brittney Griner tallied 23 points and 11 rebounds, Penny Taylor chipped in 16 points, 13 rebounds and seven assists and Phoenix never trailed in cruising to an 85-71 victory over the Lynx on Friday night at US Airways Center. The Mercury scored the game's first nine points before Seimone Augustus pulled Minnesota even at 12-12. Clinging to a four-point lead midway through the second period. DeWana Bonner's 3-pointer ignited an 11-2 burst that carried Phoenix to a 42-31 halftime advantage. The Mercury then broke the game open by reeling off 14 unanswered points (including eight by Taylor) midway through the third period and grabbed their largest lead of the night when Diana Taurasi made it 66-41 with 1:46 left in the guarter. Lindsay Whalen netted 13 points during a Minnesota rally -- capped by a steal and layup at the 5:15 mark of the final stanza -- that whittled the deficit to 75-64. However, the Lynx could get no closer than 10 down the stretch en route to their first-ever loss in a Western Conference Finals series. Whalen finished with 25 points while Augustus and Rebekkah Brunson added 12 apiece for Minnesota.

ATTENDANCE - 10.376 TIME - 1:50

	1	2	3	4	FINAL	HIGH SCORER	HIGH REBOUNDS	HIGH ASSISTS
Minnesota	20	11	16	24	71	Whalen, 25	Brunson, 8	Brunson/Moore, 3
Phoenix	23	19	25	18	85	Griner, 23	Taylor, 13	Taylor, 7

GAME TWO AT TARGET CENTER - SUNDAY, AUGUST 31

MINNESOTA 82, PHOENIX 77

Maya Moore scored 13 of her 32 points in the fourth quarter and Seimone Augustus hit the qo-ahead jumper with 23.3 seconds left as the Lynx rallied for an 82-77 victory over Phoenix on Sunday after noon at Target Center. The Mercury led 22-9 after one quarter before Lindsay Whalen brought Minnesota to within four early in the second. However, Diana Taurasi sank a pair of 3-pointers during a 10-2 burst that helped Phoenix rebuilt the margin to 44-36 by halftime. Treys from Augustus and Moore opened the Lynx' third-quarter scoring and another long-range strike by Moore narrowed the deficit to 56-54 at the 2:21 mark. Up six entering the fourth, the Mercury bumped that to 65-56 on Erin Phillips' 3-pointer, but Minnesota responded by scoring the next 13 points - highlighted by three treys from Moore - to pull ahead 69-65. Phoenix tied it at 75-75 on Candice Dupree's layup with 55.1 seconds left, setting the stage for Augustus' tie-breaking three-point play, and the Lynx sealed the win with free throws from Moore and Rebekkah Brunson, Augustus finished with 23 points for Minnesota while Taurasi's 23 points led the Mercury.

ATTENDANCE - 10,513 TIME - 2:09

	1	2	3	4	FINAL	HIGH SCORER	HIGH REBOUNDS	HIGH ASSISTS
Phoenix	22	22	18	15	77	Taurasi, 23	Dupree, 9	Taurasi, 5
Minnesota	9	27	20	26	82	Moore, 32	Brunson, 10	Whalen, 7

GAME THREE AT US AIRWAYS CENTER - TUESDAY, SEPTEMBER 2

MINNESOTA 78. PHOENIX. 96

Diana Taurasi poured in 31 points, including a key 50-footer to end the third quarter, and Phoenix pulled away for a series-clinching 96-78 victory over the Lynx on Sept. 2 at US Airways Center. The Mercury shot 65 percent in the opening period to grab a 28-21 lead, but Minnesota rallied to within one midway through the second on Monica Wright's three-point play. Taurasi and Brittney Griner combined to score Phoenix' final 15 points of the half as the margin climbed to 50-42. Seimone Augustus led a third-quarter rally with 13 points and Maya Moore's basket at the 1:25 mark drew the Lynx even at 67-67. However, Taurasi responded with a jumper on the next possession before connecting from beyond halfcourt at the buzzer, triggering an 18-0 deluge that saw Minnesota held scoreless for seven minutes. Taurasi had the first 13 of those points and Griner added five more before Lindsay Whalen ended the drought at the 4:23 mark, and the margin reached 22 in the closing moments. Griner finished with 22 points for the Mercury, while Augustus led Minnesota with 21 points and Whalen collected 20 points, eight rebounds and six assists.

ATTENDANCE - 9.749 TIME - 1:51

	1	2	3	4	FINAL	HIGH SCORER	HIGH REBOUNDS	HIGH ASSISTS
Minnesota	21	21	25	11	78	Augustus, 21	Brunson/Whalen, 8	Whalen, 6
Phoenix	28	22	22	24	96	Taurasi 31	Ronner 7	Taurasi 7



2014 CONFERENCE FINALS VS. PHOENIX

SECOND ROUND: PHOENIX WINS SERIES, 2-1



PLAYER STATISTICS VS. PHOENIX: 2-1

				FIELD	D GOALS		3-POIN	TFG	F	REE THRO	OWS	RE	BOUNDS										
PLAYER	G	GS	MIN	FG	FGA	PCT	FG	FGA	PCT	FT	FTA	PCT	OFF	DEF	TOT	AST	PF	DQ	STL	TO	BLK	PTS	AVG
Whalen	3	3	103	27	53	.509	3	7	.429	5	10	.500	6	10	16	15	8	0	2	6	0	62	20.7
M. Moore	3	3	105	19	44	.432	6	18	.333	13	13	1.000	6	10	16	10	14	0	9	11	2	57	19.0
Augustus	3	3	106	19	49	.388	3	10	.300	15	19	.789	2	8	10	7	2	0	3	2	0	56	18.7
Brunson	3	3	91	8	21	.381	0	1	.000	4	4	1.000	10	16	26	5	6	0	4	2	2	20	6.7
Wright	3	0	47	4	15	.267	2	5	.400	3	3	1.000	0	3	3	2	9	0	1	3	1	13	4.3
White	3	0	22	3	9	.333	1	3	.333	2	2	1.000	0	3	3	1	5	0	1	1	0	9	3.0
McCarville	3	3	66	4	13	.308	0	1	.000	0	0		3	9	12	4	7	0	0	3	1	8	2.7
McKenith	2	0	2	0	1	.000	0	1	.000	2	2	1.000	0	0	0	1	0	0	0	0	0	2	1.0
A. Taylor	2	0	2	1	1	1.000	0	0		0	0		0	0	0	0	0	0	0	0	0	2	1.0
Dantas	3	0	25	1	2	.500	0	0		0	0		0	2	2	1	3	0	0	1	0	2	0.7
Liston	2	0	2	0	0		0	0		0	0		0	0	0	0	0	0	0	0	0	0	0.0
Peters	3	0	26	0	3	.000	0	0		0	0		4	3	7	0	2	0	2	4	1	0	0.0
LYNX	3	-	600	86	211	.408	15	46	.326	44	53	.830	31	64	95	46	56	0	22	35	7	231	77.0
MERCURY	3	-	600	95	189	.503	14	48 .	.292 5	4	62	.871	21	87	108	56	52	0	22	43	16	258	86.0



2014 CONFERENCE SEMI-FINALS VS. SAN ANTONIO

FIRST ROUND: MINNESOTA WINS SERIES, 2-0



GAME ONE AT TARGET CENTER - THURSDAY, AUGUST 21

MINNESOTA 88, SAN ANTONIO 84

Maya Moore scored 26 points and Seimone Augustus sank three jumpers down the stretch as the Lynx held off SanAntonio, 88-84, on Thursday night at Target Center. Moore's alley-oop layup from Lindsay Whalen capped a 10-2 burst that helped Minnesota open a 24-16 lead after one quarter. Danielle Adams rallied the Stars to within two midway through the second before Rebekkah Brunson ignited a run of 11 unanswered points as the Lynx rebuilt the margin to 40-30 by halftime. A Kayla McBride 3-pointer brought San Antonio to within seven late in the third period, but Tan White's trey in the closing seconds pushed it back to 12 entering the fourth and Whalen gave the Lynx their largest lead of the night at 70-55 with 9:01 to play. However, the Stars outscored Minnesota 18-2 over the next five minutes, edging ahead 73-72 on a three-point play by Becky Hammon at the 4:12 mark. Moore reclaimed the lead 17seconds later and the Lynx went on to score on their final eight possessions to hang on for the victory. Whalen added 10 points and 11 assists for Minnesota while McBride's 20 points led the Stars and Hammon chipped in 17.

HIGH ASSISTS

ATTENDANCE - 8.523 TIME - 2:02

	1	2	3	4	FINAL	HIGH SCORER	HIGH REBOUNDS	
San Antonio	16	14	23	31	84	McBride, 20	Adams, 10	Robinson, 6
Minnesota	24	16	25	23	88	Moore, 26	Brunson/Whalen, 7	Whalen, 11

GAME TWO AT AT&T CENTER - SATURDAY, AUGUST 23

MINNESOTA 94. SAN ANTONIO 89

Lindsay Whalen scored a playoff career-high 31 points as the Lynx spotted San Antonio an 18-point lead before rallying for a 94-89 victory on Saturday night at the AT&T Center. Danielle Robinson's layup capped a 22-4 start for the Stars, who remained in front by 16 in the second period following a Jia Perkins 3-pointer. However, three straight Whalen layups ignited a 14-2 comeback and Minnesota trailed by just 44-40 at halftime. The Lynx edged in front briefly on Maya Moore's trey early in the third, and after another long-range strike by Perkins rebuilt San Antonio's lead to 59-53, Minnesota reeled off 12 unanswered points and carried a 67-64 lead into the fourth period. Moore's three-point play then topped off an 8-0 burst that gave the Lynx their largest advantage of the night at 79-68 with 6:43 remaining. San Antonio could get no closer than seven until the game's final second as the Lynx completed the sweep of their best-of-three series. Seimone Augustus added 21 points and Moore contributed 16 points, eight rebounds, 10 assists and four blocks for Minnesota, Kayla McBride's 25 points led the Stars while Danielle Adams tallied 23,

ATTENDANCE -7.085 TIME - 2:07

	1	2	3	4	FINAL	HIGH SCORER	HIGH REBOUNDS	HIGH ASSISTS
Minnesota	12	28	27	27	94	Whalen, 31	Moore, 8	Moore, 10
San Antonio	28	16	20	25	89	McBride, 25	Appel, 8	Robinson, 6

PLAYER STATISTICS VS. SAN ANTONIO: 2-0

				FIELL	D GOALS		3-POIN	TFG	F	REE THRO	OWS	RE	BOUNDS										
PLAYER	G	GS	MIN	FG	FGA	PCT	FG	FGA	PCT	FT	FTA	PCT	OFF	DEF	TOT	AST	PF	DQ	STL	TO	BLK	PTS	AVG
M. Moore	2	2	74	14	31	.452	3	9	.333	11	11	1.000	6	8	14	17	5	0	5	1	6	42	21.0
Whalen	2	2	62	15	27	.556	0	0		11	13	.846	3	11	14	15	5	0	2	5	0	41	20.5
Augustus	2	2	65	16	30	.533	0	2	.000	5	5	1.000	4	2	6	5	5	0	2	3	1	37	18.5
McCarville	2	2	55	9	14	.643	1	2	.500	2	3	.667	3	7	10	5	6	0	0	5	0	21	10.5
Brunson	2	2	54	7	15	.467	0	0		0	0		2	7	9	2	6	0	3	2	1	14	7.0
Peters	2	0	31	5	8	.625	0	0		0	0		1	3	4	1	4	0	1	2	0	10	5.0
Wright	2	0	30	5	8	.625	0	0		0	0		1	2	3	4	3	0	2	2	0	10	5.0
White	2	0	30	3	9	.333	1	2	.500	0	2	.000	2	1	3	1	1	0	4	0	0	7	3.5
LYNX	2	- 2	400	74	142	.521	5	15	.333	29	34	.853	22	41	63	50	35	0	19	21	8	182	91.0
STARS	2	-	400	65	133	.489	15	32	.469	28	36	.778	18	42	60	35	35	1	10	28	7	173	86.5



2013 PLAYER POSTSEASON STATISTICS

							FIELD G	OALS		3-POINT	FG	FREI	E THROWS	5	REBO	UNDS							
PLAYER	G	GS	MIN	FG	FGA	PCT	FG	FGA	PCT	FT	FTA	PCT	OFF	DEF	TOT	AST	PF	DQ	STL	TO	BLK	PTS	AVG
M.Moore	7	7	229	52	97	.536	12	29	.414	30	34	.882	13	24	37	20	17	0	11	10	3	146	20.9
Augustus	7	7	224	53	98	.541	3	9	.333	13	19	.684	1	26	27	10	7	0	8	12	5	122	17.4
Brunson	7	7	228	28	55	.509	0	0		18	26	.692	21	50	71	16	15	0	5	12	6	74	10.6
Whalen	7	7	205	25	61	.410	0	1	.000	18	28	.643	5	27	32	32	12	0	7	16	0	68	9.7
Wright	7	0	148	25	52	.481	2	9	.222	12	18	.667	4	14	18	10	15	0	6	11	1	64	9.1
McCarville	7	7	172	17	35	.486	1	2	.500	5	8	.625	9	28	37	25	17	0	8	20	8	40	5.7
Peters	7	0	115	13	24	.542	0	0		1	2	.500	7	17	24	7	17	0	8	7	8	27	3.9
Harris	5	0	15	2	6	.333	0	0		0	0		0	4	4	0	1	0	0	2	1	4	0.8
Jarry	5	0	16	0	4	.000	0	0		3	4	.750	1	3	4	0	1	0	1	4	0	3	0.6
Rodgers	5	0	11	1	4	.250	0	1	.000	1	2	.500	1	0	1	0	3	0	0	0	0	3	0.6
L.Moore	6	0	37	1	6	.167	0	2	.000	0	0		0	2	2	7	4	0	2	4	1	2	0.3
TEAM OPPONENTS	7 7	-	1400 1400	217 174	442 463	.491 .376	18 24	53 111	.340 .216	101 73	141 102	.716 .716	62 57	195 160	257 217	127 90	109 132	0	56 58	101 107	33 18	553 445	79.0 63.6

			SINGLE	-GAME	HIGHS				A	VERAGE F	PER GAME			CA	AREER HIGHS (C=SET, T	=TIED TH	IIS SEAS	SON)			
PLAYER	MIN	REB	AST	ST	TO	BL	PTS	MIN	REB	AST	STL	TO	BLK	PTS	FG	FGA	FT	FTA	REB	AST	PTS
M.Moore	37	8	6	3	3	1	27	32.7	5.3	2.9	1.57	1.4	0.43	20.9	12C	22C	9C	10C	10	6C	27C
Augustus	37	5	3	2	3	1	22	32.0	3.9	1.4	1.14	1.7	0.71	17.4	11	23	13	16	8	7	36
Brunson	37	14	4	3	7	2	18	32.5	10.1	2.3	0.71	1.7	0.86	10.6	10	15	7	8	16	4C	26
Whalen	33	6	7	2	7	0	20	29.3	4.6	4.6	1.00	2.3	0.00	9.7	10C	20	15	17	10	10	27
Wright	26	5	4	3	2	1	20	21.1	2.6	1.4	0.86	1.6	0.14	9.1	9C	14C	5	6	5C	4C	20C
McCarville	27	8	5	2	8	3	11	24.5	5.3	3.6	1.14	2.9	1.14	5.7	8	16	7	8	11	7	21
Peters	25	7	3	4	2	2	8	16.5	3.4	1.0	1.14	1.0	1.14	3.9	4C	6C	2	3	7C	3C	8C
Harris	5	2	0	0	1	1	2	3.0	0.8	0.0	0.00	0.4	0.20	0.8	4	6	1	2	4	1	9
Jarry	6	2	0	1	2	0	2	3.3	0.8	0.0	0.20	0.8	0.00	0.6	0C	2C	2C	2C	2C	OC	2C
Rodgers	4	1	0	0	0	0	2	2.3	0.2	0.0	0.00	0.0	0.00	0.6	1C	2C	1C	2C	1C	OC	2C
L.Moore	11	2	2	1	2	1	2	6.2	0.3	1.2	0.33	0.7	0.17	0.3	1C	2C	OC	0C	20	20	2C
TEAM OPPONENTS	200 200	44 43	23 18	11 12	20 19	8 5	88 77	200.0 200.0	36.7 31.0	18.1 12.9	8.00 8.29	14.4 15.3	4.71 2.57	79.0 63.6	40 35	82 78	38 29	46 32	45 43T	23C 25	103 95



2013 WNBA FINALS VS. ATLANTA

THIRD ROUND: MINNESOTA WINS SERIES, 3-0



GAME ONE AT TARGET CENTER - SUNDAY, OCTOBER 6

MINNESOTA 84. ATLANTA 59

Maya Moore scored 23 points and Monica Wright added 20 off the bench as the Lynx opened the WNBA Finals with an 84-59 victory over Atlanta on Sunday night at Target Center. Minnesota never trailed, with Moore sinking a pair of 3-pointers to help build a 24-16 lead after one quarter. The Dream closed to within 29-23 on Aneika Henry's layup with 6:06 left in the second period, but the Lynx responded by scoring the game's next 15 points. Alex Bentley finally ended Atlanta's five-minute drought with a jumper in the closing moments, narrowing the halftime deficit to 44-25. Nine third-quarter points from Angel McCoughtry kept the Dream within reach before Minnesota finished the period with eight unanswered points -- highlighted by Wright's three-point play and a last-second trey from Seimone Augustus -- to stretch the margin to 68-43. The Lynx took their biggest lead of the night when Wright made it 78-47 with 5:14 remaining, and went on to register the third-largest winning margin in WNBA Finals history. Augustus contributed 19 points for Minnesota, while McCoughtry led the Dream with 17 points and Henry finished with 14 points and 14 rebounds.

ATTENDANCE - 13.804 TIME - 1:53

	1	2	3	4	FINAL	HIGH SCORER	HIGH REBOUNDS	HIGH ASSISTS
Atlanta	16	9	18	16	59	McCoughtry, 17	Henry, 14	Herrington, 3
Minnesota	24	20	24	16	84	M.Moore, 23	Brunson, 8	Whalen, 5

GAME TWO AT TARGET CENTER - TUESDAY, OCTOBER 8

MINNESOTA 88. ATLANTA 63

Seimone Augustus 20 points led five double-figure scorers and the Lynx set a WNBA Finals record by shooting 57 percent from the floor en route to an 88-63 victory over Atlanta on Tuesday night at Target Center. The Dream scored the game's first four points before Augustus sparked an 8-0 burst that put Minnesota in front to stay. The lead grew to 27-16 by quarter's end behind nine points from Lindsay Whalen, and Augustus made it 35-20 midway through the second period. Angel McCoughtry and Aneika Henry tallied seven in a row to get Atlanta within eight, but Janel McCarville beat the buzzer to rebuild the Lynx' advantage to 51-36 at halftime. Tiffany Hark, the Lynx put the gap to 10 with 4:13 left in the third before Minnesota countered with eight answered points and took a 68-52 lead into the fourth quarter. After baskets by Erika de Souza and McCoughtry pulled Atlanta to within 12 at the 7:10 mark, the Lynx put the game away with a 13-1 barrage. Whalen and Maya Moore had 14 points each for Minnesota while Rebekkah Brunson contributed 12 points and 10 rebounds. McCoughtry led the Dream with 15 points and Jasmine Thomas chipped in 11.

ATTENDANCE - 12,313 TIME - 2:05

	1	2	3	4	FINAL	HIGH SCORER	HIGH REBOUNDS	HIGH ASSISTS
Atlanta	16	20	16	11	63	McCoughtry, 15	de Souza, 8	McCoughtry, 4
Minnesota	27	24	17	20	88	Augustus, 20	Brunson, 10	Whalen, 5

GAME THREE AT GWINNETT CENTER - THURSDAY, OCTOBER 10

MINNESOTA 86, ATLANTA 77

Maya Moore scored 23 points and Rebekkah Brunson added 15 points and 12 rebounds as the Lynx completed a sweep of Atlanta, 86-77, on Oct. 10 at Gwinnett Arena to claim their second WNBA championship in three years. Minnesota never trailed, tallying the game's first six points and leading 25-17 after one quarter. However, the Dream narrowed the deficit to 34-32 on Angel McCoughtry's trey and remained within 40-37 at halftime following a three-point play by Alex Bentley in the closing seconds. Monica Wright capped a 9-0 blitz midway through the third period that gave the Lynx their biggest lead of the night at 60-44, but Atlanta whittled that to 10 by quarter's end and pulled to within 70-63 on a Bentley jumper with 7:07 remaining. Minnesota countered with a pair of Seimone Augustus jumpers and two layups from Wright to reestablish a 12-point cushion, and Moore's jumper at the 1:38 mark put the game out of reach at 84-73. Lindsay Whalen finished with 15 points and five assists for Minnesota. Tiffany Hayes led the Dream with 20 points, while Bentley netted 18 points and six assists, and Érika de Souza registered 12 points and 10 rebounds.

ATTEND	ANICE	E 0.40	TIME	2 11
$\Delta I I \vdash MII$	$\Delta NI = -$	5 11411		- / · I I

	1	2	3	4	FINAL	HIGH SCORER	HIGH REBOUNDS	HIGH ASSISTS
Minnesota	25	15	26	20	86	M.Moore, 23	Brunson, 12	Whalen, 6
Atlanta	17	20	19	21	77	Haves, 20	de Souza, 6	Bentley, 6




2013 WNBA FINALS VS. ATLANTA



PLAYER STATISTICS VS. ATLANTA: 3-0

				FIELL	O GOALS		3-POIN	TFG	F	REE THRO	OWS	RE	BOUNDS										
PLAYER	G	GS	MIN	FG	FGA	PCT	FG	FGA	PCT	FT	FTA	PCT	OFF	DEF	TOT	AST	PF	DQ	STL	TO	BLK	PTS	AVG
M.Moore	3	3	93	19	34	.559	5	9	.559	17	20	.850	4	14	18	8	7	0	2	4	1	60	20.0
Augustus	3	3	93	24	41	.585	1	3	.333	4	5	.800	1	11	12	7	3	0	4	7	2	53	17.7
Wright	3	0	71	15	27	.556	0	3	.000	5	6	.833	1	8	9	8	6	0	5	4	1	35	11.7
Whalen	3	3	85	8	17	.471	0	0		16	23	.696	1	12	13	15	4	0	2	10	0	32	10.7
Brunson	3	3	95	13	28	.464	0	0		5	7	.714	11	19	30	8	9	0	1	3	4	31	10.3
McCarville	3	3	75	13	21	.619	1	2	.500	1	2	.500	3	13	16	12	6	0	4	15	2	28	9.3
Peters	3	0	51	5	8	.625	0	0		1	2	.500	5	7	12	4	11	0	5	4	4	11	3.7
Harris	3	0	8	1	5	.200	0	0		0	0		0	3	3	0	1	0	0	1	1	2	0.7
Jarry	3	0	8	0	1	.000	0	0		2	2	1.000	0	3	3	0	1	0	1	2	0	2	0.7
L.Moore	3	0	12	1	3	.333	0	0		0	0		0	0	0	3	0	0	0	1	0	2	0.7
Rodgers	3	0	7	1	3	.333	0	0		0	0		0	0	0	0	2	0	0	0	0	2	0.7
LYNX	3	-	600	100	188	.532	7	17	.412	51	67	.761	26	90	116	65	50	0	24	52	15	258	86.0
DREAM	3	-	600	77	214	360	12	42	286	33	51	647	28	58	86	39	59	1	30	44	8	199	66.3





2013 CONFERENCE FINALS VS. PHOENIX

SECOND ROUND: MINNESOTA WINS SERIES. 2-0



GAME ONE AT TARGET CENTER - THURSDAY, SEPTEMBER 26

MINNESOTA 85. PHOENIX 62

Lindsay Whalen and Maya Moore scored 20 points apiece and Seimone Augustus added 18 as the Lynx opened the Western Conference Finals with an 85-62 victory over Phoenix on Thursday night at Target Center. Minnesota misfired on five of its first six shots before Whalen sparked a 9-for-11 spree that put them in front 24-16 after one quarter. Devereaux Peters capped a 6-0 start to the second that pushed the lead to 14, and the Lynx closed the half with nine straight points -- punctuated by Moore's last-second 3- pointer -- for a 45-22 advantage. The Mercury could get no closer than 22 in the second half, with another late basket from Moore sending Minnesota into the fourth guarter holding a 67-42 margin. After Brittney Griner began the final period with a jumper, the Lynx ran off the next eight points and took their largest lead of the night when Whalen made it 75-44 with 7:55 remaining. Whalen also led Minnesota with six rebounds and five assists, while Monica Wright collected 11 points as the Lynx set a franchise playoff record by holding Phoenix to 34 percent shooting. Diana Taurasi led the Mercury with 15 points and Griner had 13 points and six rebounds.

ATTENDANCE - 8.832 TIME - 1:50

	1	2	3	4	FINAL	HIGH SCORER	HIGH REBOUNDS	HIGH ASSISTS
Seattle	15	21	12	16	64	Johnson, 14	Thompson, 8	Wright/Johnson, 4
Minnesota	16	24	22	18	80	Augustus, 19	Brunson, 9	M.Moore, 6

GAME TWO AT US AIRWAYS CENTER - SUNDAY, SEPTEMBER 29

MINNESOTA 72, PHOENIX 65

Maya Moore scored 27 points and Seimone Augustus added 22 as the Lynx claimed their third straight Western Conference title with a 72-65 victory over Phoenix on Sept. 29 at US Airways Center, Candice Dupree's layup capped a 15-9 start for the Mercury, but Minnesota reeled off 11 unanswered points to pull ahead 28-21 on an Augustus jumper with 7:09 left in the second period. Diana Taurasi keyed a Phoenix rally that knotted the score at 29-29, but the Lynx countered with the next nine points and took a 38-35 lead into halftime. After the Mercury again pulled even on a pair of DeWanna Bonner free throws early in the third, Moore's jumper topped off a 7-0 response and Minnesota entered the fourth quarter holding a 53-45 edge. Moore then scored eight of the Lynx' first 10 points in the final period and Rebekkah Brunson gave Minnesota its largest lead at 69-56 with 3:01 to play. Three straight baskets by Taurasi brought Phoenix to within six and Dupree cut it to 69-65 with 42.8 seconds left before the Lynx sealed it with free throws. Brunson hauled in 14 rebounds for Minnesota, while Taurasi registered 21 points, nine rebounds and six assists for the Mercury.

ATTENDANCE - 3,457 TIME - 1:55

	1	2	3	4	FINAL	HIGH SCORER	HIGH REBOUNDS	HIGH ASSISTS
Minnesota	20	8	14	16	58	M.Moore, 22	Brunson, 13	McCarville, 5
Seattle	16	12	11	16	55	Wright, 16	Thompson, 9	Three players, 2

PLAYER STATISTICS VS. PHOENIX: 2-0

				FIEL	D GOALS		3-F	OINT FG		FRE	E THROV	VS		REBOUN	DS									
PLAYER	G	GS	MIN	FG	FGA	PCT	FG	FGA	PCT	FT	FTA	PCT	OFF	DEF	TOT	AST	PF	DQ	STL	TO	BLK	PTS	AVG	
M.Moore	2	2	64	20	36	.556	3	12	.250	4	5	.800	5	3	8	3	4	0	3	4	1	47	23.5	
Augustus	2	2	62	15	26	.577	1	1	1.000	9	13	.692	0	10	10	1	3	0	3	1	2	40	20.0	
Whalen	2	2	61	11	27	.407	0	0		1	3	.333	1	9	10	12	3	0	2	2	0	23	11.5	
Wright	2	0	46	7	14	.500	1	3	.333	4	8	.500	2	2	4	1	3	0	1	4	0	19	9.5	
Brunson	2	2	66	2	5	.400	0	0		6	8	.750	1	18	19	3	4	0	0	2	2	10	5.0	
McCarville	2	2	48	2	6	.333	0	0		4	6	.667	1	8	9	6	6	0	3	1	3	8	4.0	
Peters	2	0	32	3	7	.429	0	0		0	0		1	6	7	0	2	0	1	1	1	6	3.0	
Harris	1	0	5	1	1	1.000	0	0		0	0		0	1	1	0	0	0	0	1	0	2	2.0	
Jarry	1	0	6	0	2	.000	0	0		1	2	.500	1	0	1	0	0	0	0	2	0	1	1.0	
Rodgers	1	0	2	0	1	.000	0	1	.000	1	2	.500	0	0	0	0	0	0	0	0	0	1	1.0	
L.Moore	1	0	9	0	1	.000	0	1	.000	0	0		0	2	2	1	2	0	1	2	0	0	0.0	
LYNX	2	-	400	61	126	.484	5	18	.278	30	47	.638	12	59	71	27	27	0	14	21	9	157	78.5	
MERCURY	2	-	400	49	138	.355	4	39	.103	25	28	.893	21	55	76	28	39	1	13	32	6	127	63.5	



2013 CONFERENCE SEMI-FINALS VS. SEATTLE

FIRST ROUND: MINNESOTA WINS SERIES. 2-0



GAME ONE AT TARGET CENTER - FRIDAY, SEPTEMBER 20

MINNESOTA 80. SEATTLE 64

Seimone Augustus scored 19 points and Rebekkah Brunson added 18 points and nine rebounds as the Lynx pulled away in the second half for an 80-64 victory over Seattle on Friday night at Target Center. Camille Little's three-point play put the Storm on top 15-12 with 2:47 left in the opening quarter, but Minnesota scored the next eight -- capped by Brunson's putback early in the second -- and extended its lead to 28-19 on an Augustus basket at the 5:06 mark. However, 3-pointers from Alysha Clark and Tanisha Wright began Seattle's rally, and Temeka Johnson's last-second basket kept the Storm within 40 36 at halftime. Augustus capped a 6-0 burst that pushed Minnesota's lead to 10 midway through the third, before Monica Wright and Maya Moore drilled back-to-back trevs in the closing minute to make it 62-48 entering the fourth. The Lynx then held Seattle to just one field goal in the next five minutes and took their biggest lead of the night at 80-58 on Wright's jumper with 2:18 remaining. Moore finished with 17 points and six assists for Minnesota, while Johnson led the Storm with 14 points, Wright added 13 and Clark chipped in a dozen off the bench.

ATTE	NDANCE	-8,83	32 TIME	- 1:50
------	--------	-------	---------	--------

	1	2	3	4	FINAL	HIGH SCORER	HIGH REBOUNDS	HIGH ASSISTS
Seattle	15	21	12	16	64	Johnson, 14	Thompson, 8	Wright/Johnson, 4
Minnesota	16	24	22	18	80	Augustus, 19	Brunson, 9	M.Moore, 6

GAME TWO AT KEY ARENA - SUNDAY, SEPTEMBER 22

MINNESOTA 58. SEATTLE 55

Maya Moore scored 22 points and Seimone Augustus drilled the go-ahead jumper with 25.1 seconds to play as the Lynx completed a sweep of its Western Conference Semifinal series vs. Seattle with a 58-55 victory on Sunday afternoon at the Tacoma Dome. Moore had 10 first-quarter points to help Minnesota build a 20-16 lead, but the Storm pulled ahead 28-24 late in the second before baskets from Moore and Janel McCarville enabled the Lynx to knot the score at halftime. Minnesota took its largest lead when Augustus made it 41-34 midway through the third period, and after Seattle whittled it to 42-39 on a last second jumper by Temeka Johnson, the Lynx extended their lead again to seven on an Augustus layup with 5:04 left. However, Tina Thompson capped a 6-0 rally to narrow the deficit to 51-50, and Thompson but the Storm on too 55-54 at the 1:20 mark, The teams traded turnovers before Augustus' game deciding jumper, and Rebekkah Brunson tacked on two free throws for the final margin. Brunson totaled 15 points and 13 rebounds for Minnesota, while Tanisha Wright led Seattle with 16 points and Thompson added 13 points and nine boards.

AI IENDANCE - 3,45 / IIME - 1:55	AI I	ENDAN	CE -	3,45/	HIME -	T:22
----------------------------------	------	-------	------	-------	--------	------

	1	2	3	4	FINAL	HIGH SCORER	HIGH REBOUNDS	HIGH ASSISTS
Minnesota	20	8	14	16	58	M.Moore, 22	Brunson, 13	McCarville, 5
Seattle	16	12	11	16	55	Wright, 16	Thompson, 9	Three players, 2

PLAYER STATISTICS VS. SEATTLE: 2-0

				FIEL	D GOALS		3-F	POINT FG		FREE	ETHRO	NS		REBOUN	DS								
PLAYER	G	GS	MIN	FG	FGA	PCT	FG	FGA	PCT	FT	FTA	PCT	OFF	DEF	TOT	AST	PF	DQ	STL	TO	BLK	PTS	AVG
M.Moore	2	2	72	13	27	.481	4	8	.500	9	9	1.000	4	7	11	9	6	0	6	2	1	39	19.5
Brunson	2	2	67	13	22	.591	0	0		7	11	.636	9	13	22	5	2	0	4	7	0	33	16.5
Augustus	2	2	69	14	31	.452	1	5	.200	0	1	.000	0	5	5	2	1	0	1	4	1	29	14.5
Whalen	2	2	59	6	17	.353	0	1	.000	1	2	.500	3	6	9	5	5	0	3	4	0	13	6.5
Peters	2	0	32	5	9	.556	0	0		0	0		1	4	5	3	4	0	2	2	3	10	5.0
Wright	2	0	31	3	11	.273	1	3	.333	3	4	.750	1	4	5	1	6	0	0	3	0	10	5.0
McCarville	2	2	49	2	8	.250	0	0		0	0		5	7	12	7	5	0	1	4	3	4	2.0
Harris	1	0	2	0	0		0	0		0	0		0	0	0	0	0	0	0	0	0	0	0.0
Jarry	1	0	2	0	1	.000	0	0		0	0		0	0	0	0	0	0	0	0	0	0	0.0
L.Moore	2	0	16	0	22	.000	0	1	.000	0	0		0	0	0	3	2	0	1	1	1	0	0.0
Rodgers	1	0	2	0	0		0	0		0	0		1	0	1	0	1	0	0	0	0	0	0.0
LYNX	2	-	400	56	128	.438	6	18	.333	20	27	.741	24	46	70	35	32	0	18	28	9	138	69.0
STORM	2	-	400	48	111	.432	8	30	.267	15	23	.652	8	47	55	23	34	0	15	31	4	119	59.5



2012 PLAYER POSTSEASON STATISTICS

				FIE	LD GOA	LS		3-P	OINT FO	i	ı	REE THRO	OWS		REBOL	JNDS										
PLAYER	G	GS	MIN	FG	F	GA	PCT	FC	3 F	GA	PCT	FT	FTA	PC	T C	FF	DEF	TOT	AST	PF	DQ	STL	TO	BLK	PTS	AVG
Augustus	9	9	315	61	1	43	.427	10)	34	.294	29	36	.80	6	6	39	45	19	5	0	14	14	3	161	17.9
Moore	9	9	303	51	1	19	.429	26	6	60	.433	21	23	.91	3	19	28	47	25	29	0	9	15	5	149	16.6
Whalen	9	9	278	45	1	03	.437	3	3	9	.333	27	31	.87	1	10	24	34	38	18	0	9	24	0	120	13.3
Brunson	9	9	303	44		90	.489	()	0		19	24	.79	2	35	52	87	11	29	0	7	19	13	107	11.9
McWilliams-Franklin	9	9	243	22		58	.379	()	0		9	13	.69	2	14	24	38	20	29	1	7	12	13	53	5.9
Wright	9	0	174	17		44	.386		2	7	.286	14	20	.70		6	15	21	10	27	1	14	11	2	50	5.6
Thorn	6	0	18	6		9	.667	3	3	5	.600	1	1	1.00		1	1	2	1	1	0	0	3	1	16	2.7
Harris	6	0	25	4		9	.444	. 1	1	4	.250	1	2	.50	0	1	3	4	0	1	0	0	2	0	10	1.7
Wiggins	9	0	126	4		25	.160		-	17	.235	2	2	1.00		1	8	9	10	11	0	5	10	0	14	1.6
Peters	9	0	62	5		12	.417)	1	.000	2	3	.66	7	5	11	16	3	11	0	4	6	5	12	1.3
Adair	4	0	3	1		1	1.000	()	0		0	0		-	2	0	2	0	2	0	0	0	0	2	0.5
TEAM	9	-	1850	260	61	3 .4	424	49	137	.358	3 12	5 155	.806	100	205	3	05 1	L 3 7 :	163 2	69	9 122	42	2 6	94 77	.1	
OPPONENTS	9	-	1850	252	59	1 .	426	57	171	.333	3 13	3 171	.778	90	204	2	94 1	L46 :	160 1	62	128			94 77		
				SINGLE	-GAME	HIGHS						ΔV	ERAGE PE	R GAME					CAREER HIG	HS (C=	SFT T=T	IFD THIS	SEASO	N)		
PLAYER		MII	N REB		ST	TO	BL	PTS			MIN	REB	AST	STL	TO	Bl	LK I	PTS	CHILLITING	FG	FGA	FT	FTA	REB	AST	PTS
Augustus		4:	3 7	7	3	4	1	27		3	35.0	5.0	2.1	1.56	1.6	0.3	33 1	7.9		11T	230	13	16	8	7T	36
Moore		4	4 10	5	2	4	1	23		3	33.7	5.2	2.8	1.00	1.7	0.5	56 1	6.6		8C	17C	7	8	10C	5T	23C
Whalen		4:	2 6	8	2	4	0	22		3	30.9	3.8	4.2	1.00	2.7	0.0	00 1	3.3		9T	20	15	17	10	10	27
Brunson		39	9 15	3	2	4	4	22		3	33.7	9.7	1.2	0.78	2.1	1.4	44 1	1.9		10	15T	7	8T	16	3T	26
McWilliams-Frank		3	2 6	5	3	2	2	8		2	27.0	4.2	2.2	0.78	1.3	1.4	44	5.9		11	18	9	11	16	7	24
Wright		2	4 4	2	5	3	1	9			19.3	2.3	1.1	1.56	1.2	0.2	22	5.6		4C	10C	5C	6C	4C	2C	9C
Thorn		!	9 1	1	0	3	1	8			3.0	0.3	0.2	0.00	0.5	0.	17	2.7		3T	5		4	5	3	8T
Harris		13	3 4	0	0	1	0	9			4.2	0.7	0.0	0.00	0.3	0.0	00	1.7		4C	6C	10	20	4C	1	9C
Wiggins		2	1 3	3	2	3	0	3		-	14.0	1.0	1.1	0.56	1.1	0.0	00	1.6		5	8	2T	2T	5	3C	14
Peters		1		2	3	2	3	4			6.9	1.8	0.3	0.44	0.7	0.	56	1.3		1C	3C	2C	3C	5C	2C	4C
Adair		:	2 2	0	0	0	0	2			8.0	0.5	0.0	0.00	0.0	0.0	00	0.5		4	7	9	11	5	1	13

18.1

12.9

8.00 14.4

8.29 15.3

79.0

63.6

4.71

2.57

36.7

31.0

200.0

200.0

TEAM

OPPONENTS

200

18

12 19

77

103

95

23C

25

32

43T

AUGUSTUS BROWN CHRISTMAS-KELLY COATES COLLIER DANTAS FOWLES MOORE ROBINSON SHEPARD SIMS TALBOT TING ADDITIONAL RIGHTS



2012 WNBA FINALS VS. INDIANA

THIRD ROUND: INDIANA WINS SERIES, 3-1



GAME ONE AT TARGET CENTER - SUNDAY, OCTOBER 14

INDIANA 76, MINNESOTA 70

Tamika Catchings scored 20 points and Erlana Larkins added 16 points and 15 rebounds as Indiana opened the 2012 WNBA Finals with a 76-70 victory over the Lynx on Sunday night at Target Center. Catchings' 3-pointer capped a 14-7 start for the Fever, who went on to lead 25-20 after one quarter and took their biggest lead when Larkins made it 32-22 early in the second. Seimone Augustus helped rally Minnesota to within three by halftime and tallied seven points during an 11-2 burst that put the Lynx in front 54-50 with 4:25 to play in the third period. Trailing by two following a Lindsay Whalen basket early in the fourth, Jessica Davenport's three-point play ignited the game-deciding 14-2 surge that left the Fever on top by 10 with just over three minutes left. Minnesota misfired on 12 consecutive shots during the drought, finally ending when Maya Moore's 3-pointer narrowed the deficit to 72-67 with 1:20 to play. However, Catchings sealed the victory with four free throws as the Lynx suffered their first postseason home loss since 2004. Augustus finished with 23 points for Minnesota while Moore and Rebekkah Brunson both chipped in double-doubles.

ATTENDANCE - 14,322 TIME - 2:02

	1	2	3	4	FINAL	HIGH SCORER	HIGH REBOUNDS	HIGH ASSISTS
Indiana	25	18	13	20	76	Catchings, 20	Larkins, 15	January, 6
Minnesota	20	20	18	12	70	Augustus 23	Brunson/Moore 10	Whalen 4

GAME TWO AT TARGET CENTER - WEDNESDAY, OCTOBER 17

MINNESOTA 83, INDIANA 71

Seimone Augustus and Maya Moore combined to score 41 of their 50 points in the second half and the Lynx overcame an early 12-point deficit to turn back Indiana, 83-71, on Wednesday night at Target Center. The Fever held Minnesota scoreless for five minutes to build a seven-point lead after one quarter, and the margin swelled to 23-11 on Jeanette Pohlen's 3-pointer early in the second. Monica Wright sparked an 8-0 rally that helped the Lynx pull within two by halftime, but Indiana hiked its lead to 44-38 with a Briann January trey at the 6:37 mark of the third. Augustus scored Minnesota's next eight points and Moore's three-point play with 1:04 left put the Lynx on top to stay, and Augustus punctuated a 15-point quarter with a long-range strike in the closing seconds to make it 60-55. Lindsay Whalen and Augustus fueled an 11-0 fourth-quarter burst that pushed Minnesota's lead to 14, and Moore's 3-pointer with 1:33 remaining gave the Lynx their largest advantage of the night at 81-66. Augustus tallied 27 points and Moore added 23 for Minnesota, while Tamika Catchings topoed the Fever with 27 points and eight rebounds, and Shavonte Zellous chipped in 16 points.

ATTENDANCE - 13,478 TIME - 2:02

	1	2	3	4	FINAL	HIGH SCORER	HIGH REBOUNDS	HIGH ASSISTS
Indiana	18	15	22	16	71	Cathings, 27	Catchings, 8	Philips, 4
Minnesota	11	20	29	23	83	Augustus, 27	Brunson, 7	Three Players, 4

GAME THREE AT BANKERS LIFE FIELDHOUSE - FRIDAY, OCTOBER 19

INDIANA 76. MINNESOTA 59

Shavonte Zellous poured in 30 points and Erlana Larkins grabbed 15 rebounds as Indiana moved within one win of its first WNBA championship by steamrolling the Lynx, 76-59, on Friday night at Bankers Life Fieldhouse. Lindsay Whalen's 3-pointer put Minnesota on top 12-8, but the Fever scored the game's next 11 points and went on to lead 21-16 after one quarter. Indiana ripped off another string of 12 unanswered points midway through the second and went ahead 43-22 on a Zellous trey at the 1:46 mark. Maya Moore beat the halftime buzzer to get the Lynx within 18, but after Taj McWilliams-Franklin's layup opened the third-quarter scoring, the Fever held Minnesota without a basket for the next nine minutes. A long-range strike by Erin Phillips with 4:39 remaining capped a 16-0 blitz that doubled Indiana's lead to 61-29, and the margin crested at 37 when Karima Christmas made it 70-33 with 1:58 to play. The Lynx countered with the next 16, limiting Indiana to one field goal in the fourth quarter to whittle the final margin to 17. Tamika Catchings netted 17 points and Phillips had 13 for the Fever, while Rebekkah Brunson's 12 points and nine rebounds led Minnesota.

ATTENDANCE - 18.165 TIME - 1:59

	1	2	3	4	FINAL	HIGH SCORER	HIGH REBOUNDS	HIGH ASSISTS
Minnesota	16	11	11	21	59	Brunson, 12	Brunson, 9	Wiggins, 3
Indiana	21	24	25	6	76	Zellous, 30	Larkins, 15	Davenport, 4



2012 WNBA FINALS VS. INDIANA



GAME FOUR AT BANKERS LIFE FIELDHOUSE - SUNDAY, OCTOBER 21

INDIANA 87. MINNESOTA 78

Tamika Catchings tallied 25 points and eight assists to lift Indiana to its first-ever WNBA championship with an 87-78 victory over the Lynx on Oct. 21 at Bankers Life Fieldhouse. The Fever sank seven of their first 10 shots in jumping to a an 18-9 lead. Trailing by seven after one quarter, Minnesota closed to within 35-34 behind eight straight points from Lindsay Whalen, and knotted the score on three separate occasions before baskets by Erin Phillips and Briann January restored a 47-42 advantage for Indiana at halftime. Catchings gave the Fever their largest lead of the night at 56-46 early in the third period, the Lynx held Indiana scoreless for the next five minutes and pulled even on Maya Moore's layup at the 2:40 mark. Catchings ended the drought with a 3-pointer that put the Fever on top to stay, and Minnesota came up empty on five straight possessions midway through the fourth quarter while Indiana's lead grew to 75-67 following a Shavonte Zellous trey with 4:59 remaining. Phillips totaled 18 points and January and Zellous added 15 apiece for the Fever. Whalen led Minnesota with 22 points and eight assists, and Moore chipped in 16 points.

ATTENDANCE - 15, 213 TIME - 2:13

	1	2	3	4	FINAL	HIGH SCORER	HIGH REBOUNDS	HIGH ASSIST
Minnesota	18	24	16	20	78	Whalen, 22	Augustus, 7	Whalen, 8
Indiana	25	22	16	24	87	Catchings, 25	Larkins, 13	Catchings, 8

PLAYER STATISTICS VS. INDIANA: 1-3

				FIELD	O GOALS		3-POIN	TFG	F	REE THRO	OWS	RE	BOUNDS										
PLAYER	G	GS	MIN	FG	FGA	PCT	FG	FGA	PCT	FT	FTA	PCT	OFF	DEF	TOT	AST	PF	DQ	STL	TO	BLK	PTS	AVG
Augustus	4	4	130	25	68	.368	5	17	.294	9	12	.750	3	18	21	5	1	0	5	6	1	64	16.0
Moore	4	4	125	20	51	.392	10	26	.385	11	12	.917	12	7	19	9	16	0	3	10	2	61	15.3
Whalen	4	4	120	21	40	.525	3	6	.500	10	12	.833	5	13	18	16	8	0	3	12	0	55	13.8
Brunson	4	4	131	16	40	.400	0	0		5	7	.714	15	17	32	5	10	0	2	6	8	37	9.3
Thorn	2	0	11	5	7	.714	2	3	.667	1	1	1.000	1	1	2	0	1	0	0	3	1	13	6.5
McWilliams-Franklin	4	4	111	10	26	.385	0	0		4	4	1.000	10	6	16	6	14	1	3	6	7	24	6.0
Wright	4	0	77	6	17	.353	0	2	.000	5	8	.625	1	7	8	3	17	1	6	6	0	17	4.3
Peters	4	0	36	4	9	.444	0	1	.000	2	3	.667	3	9	12	2	7	0	3	4	4	10	2.5
Wiggins	4	0	49	2	9	.222	2	7	.286	0	0		1	4	5	4	5	0	3	5	0	6	1.5
Adair	2	0	2	1	1	1.000	0	0		0	0		2	0	2	0	1	0	0	0	0	2	1.0
Harris	3	0	7	0	2	.000	0	1	.000	1	2	.500	0	0	0	0	0	0	0	1	0	1	0.3
LYNX	4	-	800	110	270	.407	22	63	.349	48	61	.787	53	82	135	50	80	2	28	63	23	290	72.5
FEVER	4	-	800	106	256	.414	26	80	.325	72	78	.923	41	87	128	56	69	0	28	56	20	310	77.5



2012 CONFERENCE FINALS VS. LOS ANGELES

SECOND ROUND: MINNESOTA WINS SERIES, 2-0



GAME ONE AT TARGET CENTER - THURSDAY, OCTOBER 4 MINNESOTA 94, LOS ANGELES 77

Maya Moore scored 20 points and Rebekkah Brunson added 14 points and 10 rebounds as the Lynx began the Western Conference Finals with a 94-77 victory over Los Angeles on Thursday night at Target Center. Nine unanswered points put the Sparks on too 15-10 midway through the first quarter, but Minnesota outscored L.A. 36-11 over the next 12 minutes and took a 48-31 lead into halftime when Lindsay Whalen's outback beat the buzzer. Tai McWilliams-Franklin capped a 9-0 spurt to provide the Lynx with their largest lead of the night at 57-33 with 5:57 left in the third period. However, Candace Parker reeled off 12 points in a four-minute stretch to help the Sparks chip the deficit down to 13 entering the fourth. Alana Beard brought Los Angeles to within 71-61 with just over six minutes remaining, but Minnesota scored on its next eight possessions -- including four jumpers by Moore -- to derail the Sparks' comeback bid and extend the Lynx' playoff home winning streak to eight games. Seimone Augustus had 16 points and seven assists for Minnesota, while Parker topped Los Angeles with 25 points, 11 rebounds and four assists, and Beard finished with 16 points.

ATTENDANCE - 8, 513 TIME - 1:56

	1	2	3	4	FINAL	HIGH SCORER	HIGH REBOUNDS	HIGH ASSISTS
Los Angeles	15	16	22	24	77	Parker, 25	Parker, 11	Parker, 4
Minnesota	16	32	18	28	94	Moore, 20	Brunson, 10	Augustus, 7

GAME TWO AT STAPLES CENTER - SUNDAY, OCTOBER 7

MINNESOTA 80. LOS ANGELES 79

Seimone Augustus tallied 21 points, Maya Moore added 20 and Monica Wright sank the go-ahead 3-pointer as the Lynx completed a sweep of their Western Conference Finals series with a narrow 80-79 win over Los Angeles on Sunday afternoon at Staples Center. Minnesota went in front by eight after one quarter and took its biggest lead when Moore made it 29-17 early in the second. However, Candace Parker keyed a comeback that closed the Sparks' deficit to 40-39 by halftime. Trailing 50-45 midway through the third period, L.A. ran off 17 unanswered points over the next five minutes and extended its lead to 65-52 on a Parker trey with 46 seconds left in the quarter. Lindsay Whalen and Moore scored to pull the Lynx within eight heading into the fourth, and Rebekkah Brunson's tip-in gave Minnesota a 77-74 lead with 3:49 to play. Parker beat the shot clock buzzer with a 30-foot heave to put the Sparks back on top 79-77, but Wright countered on the next possession and the Lynx held on as Alana Beard misfired as time ran out. Whalen added 17 points for Minnesota, while Parker exploded for 33 points, 15 rebounds, five assists and four blocks for Los Angeles,

ATTENDANCE - 15, 213 TIME - 2:13

	1	2	3	4	FINAL	HIGH SCORER	HIGH REBOUNDS	HIGH ASSISTS
Minnesota	25	15	17	23	80	Augustus, 21	Brunson, 10	McWilliams-Franklin/Whalen, 5
Los Angeles	17	22	26	14	79	Parker, 33	Parker, 15	Beard, 7

PLAYER STATISTICS VS. LOS ANGELES: 2-0

				FIEL	D GOALS		3-F	OINTFG		FREE	THROV	NS		REBOUN	IDS								
PLAYER	G	GS	MIN	FG	FGA	PCT	FG	FGA	PCT	FT	FTA	PCT	OFF	DEF	TOT	AST	PF	DQ	STL	TO	BLK	PTS	AVG
Moore	2	2	65	14	26	.538	8	15	.533	4	4	1.000	1	8	9	6	4	0	3	3	1	40	20.0
Augustus	2	2	69	15	29	.517	3	10	.300	4	5	.800	1	6	7	10	1	0	3	2	0	37	18.5
Whalen	2	2	60	14	26	.538	0	0		1	1	1.000	3	1	4	8	1	0	3	4	0	29	14.5
Brunson	2	2	59	8	17	.471	0	0		4	4	1.000	10	10	20	4	8	0	1	3	1	20	10.0
Wright	2	0	42	7	17	.412	2	3	.667	1	2	.500	4	1	5	4	3	0	3	1	0	17	8.5
McWilliams-Franklin	2	2	51	7	16	.438	0	0		0	0		2	6	8	6	6	0	2	3	3	14	7.0
Harris	2	0	18	4	7	.571	1	3	.333	0	0		1	3	4	0	1	0	0	1	0	9	4.5
Thorn	2	0	3	1	2	.500	1	2	.500	0	0		0	0	0	0	0	0	0	0	0	3	1.5
Wiggins	2	0	24	1	8	.125	1	6	.167	0	0		0	2	2	3	4	0	2	3	0	3	1.5
Peters	2	0	8	1	2	.500	0	0		0	0		1	0	1	1	4	0	0	1	0	2	1.0
Adair	1	0	1	0	0		0	0		0	0		0	0	0	0	0	0	0	0	0	0	0.0
LYNX SPARKS	2	-	400 400	72 63	150 133	.480 .474	16 9	39 30	.410 .300	14 21	16 33	.875 .636	23 22	37 42	60 64	42 32	32 25	0	17 12	22 31	5	174 156	87.0 78.0
SPARKS			400	03	133	.4/4	9	30	.500	21	55	.030	22	42	04	52	25	U	12	21	8	T30	70.0



2012 CONFERENCE SEMI-FINALS VS. SEATTLE

FIRST ROUND: MINNESOTA WINS SERIES, 2-1



GAME ONE AT TARGET CENTER - FRIDAY. SEPTEMBER 28

MINNESOTA 78. SEATTLE 70

Lindsay Whalen totaled 20 points and six assists, and the Lynx fended off a late Seattle rally to notch a 78-70 series-opening win on Friday night at Target Center. Minnesota never trailed, jumping to a 9-1 lead as the Storm missed their first eight shots. After Seattle drew even late in the first quarter, Maya Moore's 3-pointer at the buzzer made it 18-15. Seimone Augustus hiked the lead to 10 in the second before last-minute baskets from Shekinna Stricklen and Lauren Jackson cut the Storm's halftime deficit to 33-27. Minnesota scored the first six after intermission, and its lead peaked at 57-40 following a Candice Wiggins trey with 2:38 left in the third period. However, Katie Smith and Tina Thompson countered with back-to-back 3-pointers to help narrow the margin to 60-51 entering the fourth. Tanisha Wright sparked Seattle's final comeback bid that saw the Lynx' cushion shrink to six on three occasions, but jumpers by Moore and Augustus in the final two minutes kept the Storm at bay. Augustus finished with 19 points for Minnesota while Moore added 16 and Rebekkah Brunson collected 12 points and 11 rebounds. Stricklen's 13 points and seven rebounds topped Seattle.

ATTENDANCE - 9, 213 TIME - 2:10

	1	2	3	4	FINAL	HIGH SCORER	HIGH REBOUNDS	HIGH ASSISTS
Seattle	15	12	24	19	70	Stricklen, 13	Stricklen/Thompson, 7	Wright, 7
Minnesota	18	15	27	18	78	Whalen, 20	Brunson, 11	Whalen, 6

GAME TWO AT KEY ARENA - SUNDAY, SEPTEMBER 30

SEATTLE 86. MINNESOTA 79

Sue Bird scored 22 points, including a pair of 3-pointers in the second overtime, as Seattle rallied for an 86-79 victory over the Lynx on Sunday night at KeyArena. Trailing 18-15 late in the first quarter, Minnesota reeled off 16 unanswered points and took its biggest lead of the contest when Seimone Augustus' jumper made it 31-18 with 7:09 left in the half. Bird and Tanisha Wright fueled a Seattle comeback that narrowed the gap to 37-36 by halftime, but the Lynx scored the first seven points of the third period to regain control. Trailing by six to begin the fourth, the Storm edged ahead briefly on Camille Little's basket at the 3:10 mark, then after six in a row by Minnesota, Lauren Jackson drilled a 3-pointer with 1.1 seconds left to force OT. Wright duplicated that effort with a late tying trey in the first extra session, and the Lynx misfired on their final possession to leave the score tied at 75-75. Thompson began the seconds with a long-range strike and Seattle never trailed, sealing it on Bird's 3-pointer with 42.2 seconds left. Wright had 18 points and Jackson grabbed 14 rebounds for the Storm, while Rebekkah Brunson led Minnesota with 22 points and 15 boards.

ATTENDANCE - 8, 479 TIME - 2:45

	1	2	3	4	OT	20T	FINAL	HIGH SCORER	HIGH REBOUNDS	HIGH ASSISTS
Minnesota	27	10	22	11	5	4	79	Brunson, 22	Brunson, 15	Whalen, 5
Seattle	18	18	17	17	5	11	86	Bird, 22	Jackson, 14	Bird/Wright, 7

GAME THREE AT TARGET CENTER - TUESDAY, OCTOBER 2

MINNESOTA 73. SEATTLE 72

Seimone Augustus scored 21 points and Rebekkah Brunson added 10 of her 16 points in the fourth quarter as the Lynx held on for a series-clinching 73-72 win over Seattle on Tuesday night at Target Center. After spotting the Storm an 8-2 lead, Minnesota crupted for a 20-4 burst fueled by 10 points from Maya Moore. Seattle held the Lynx to just two baskets during a second quarter that saw the lead change hands six times and ended with Minnesota clinging to a 36-35 halftime edge. The Lynx never trailed after intermission, riding a 12-point third quarter from Augustus to remain in front 56-52 entering the fourth. Katie Smith's 3-pointer brought Seattle to within no before Lauren Jackson tied it at 60-60 with her own long-range strike. A putback from Brunson at the 6:02 mark gave Minnesota the lead for good, but the margin never exceeded five points down the stretch and Sue Bird's trey pulled Seattle to within 73-72 with 35 seconds left. However, following a defensive stop, Jackson's gamewinning attempt misfired at the buzzer. Moore finished with 20 points for Minnesota, while Bird paced the Storm with 19 points and 11 assists and Camille Little added 17 points.

ATTENDANCE - 8, 023 TIME - 1:58

	1	2	3	4	FINAL	HIGH SCORER	HIGH REBOU	NDSHIGH ASSIST
Seattle	14	21	17	20	72	Bird, 19	Jackson, 6	Bird, 11
Minnesota	22	14	20	17	73	Augustus 21	Brunson 9	McWilliams-Franklin 4



2012 CONFERENCE SEMI-FINALS VS. SEATTLE



PLAYER STATISTICS VS. SEATTLE: 2-1

				FIELI	D GOALS		3-POIN	IT FG	F	REE THRO	OWS	RE	BOUNDS											
PLAYER	G	GS	MIN	FG	FGA	PCT	FG	FGA	PCT	FT	FTA	PCT	OFF	DEF	TOT	AST	PF	DQ	STL	TO	BLK	PTS	AVG	
Augustus	3	3	116	21	46	.457	2	7	.286	16	19	.842	2	15	17	4	3	0	6	6	2	60	20.0	
Brunson	3	3	114	20	33	.606	0	0		10	13	.769	10	25	35	2	11	0	4	10	4	50	16.7	
Moore	3	3	112	17	42	.405	8	19	.421	6	7	.857	6	13	19	10	9	0	3	2	2	48	16.0	
Whalen	3	3	98	10	37	.270	0	3	.000	16	18	.889	2	10	12	14	9	0	3	8	0	36	12.0	
Wright	3	0	55	4	10	.400	0	2	.000	8	10	.800	1	7	8	3	7	0	5	4	2	16	5.3	
McWilliams-Franklin	3	3	81	5	16	.313	0	0		5	9	.556	2	12	14	8	9	0	2	3	3	15	5.0	
Wiggins	3	0	53	1	8	.125	1	4	.250	2	2	1.000	0	2	2	3	2	0	0	2	0	5	1.7	
Adair	1	0	0	0	0		0	0		0	0		0	0	0	0	1	0	0	0	0	0	0.0	
Harris	1	0	0	0	0		0	0		0	0		0	0	0	0	0	0	0	0	0	0	0.0	
Peters	3	0	18	0	1	.000	0	0		0	0		1	2	3	0	0	0	1	1	1	0	0.0	
Thorn	2	0	3	0	0		0	0		0	0		0	0	0	1	0	0	0	0	0	0	0.0	
LYNX	3		650	78	193	.404	11	35	.314	63	78	.808	24	86	110	45	51	0	24	37	14	230	76.7	
STORM	3	-	650	83	202	411	22	61	361	40	60	667	27	75	102	58	66	1	22	41	8	228	76.0	



2011 PLAYER POSTSEASON STATISTICS

				FIELL	D GOALS		3-POIN	TFG	I	FREE THR	OWS	RE	BOUNDS										
PLAYER	G	GS	MIN	FG	FGA	PCT	FG	FGA	PCT	FT	FTA	PCT	OFF	DEF	TOT	AST	PF	DQ	STL	TO	BLK	PTS	AVG
Augustus	8	8	264	69	131	.527	7	16	.438	31	35	.886	4	32	36	30	12	0	7	13	5	176	22.0
Moore	8	8	223	38	83	.458	14	35	.400	20	29	.690	19	28	47	18	26	1	8	15	5	110	13.8
Whalen	8	8	256	38	82	.463	2	7	.286	18	22	.818	8	21	29	30	23	0	12	20	4	96	12.0
Brunson	8	8	245	35	74	.473	0	0		25	32	.781	27	59	86	12	20	0	7	13	5	95	11.9
McWilliams-Frank	8	8	242	30	66	.455	0	1	.000	25	30	.833	10	32	42	26	22	0	4	18	10	85	10.6
Adair	8	0	98	15	32	.469	0	0		16	24	.667	13	16	29	2	16	0	5	12	5	46	5.8
Wiggins	8	0	128	10	29	.345	8	23	.348	4	6	.667	1	12	13	10	12	0	2	9	1	32	4.0
Houston	2	0	12	3	8	.375	0	1	.000	0	0		2	2	4	1	2	0	1	0	1	6	3.0
Hornbuckle	4	0	15	3	5	.600	0	1	.000	5	5	1.000	3	2	5	5	1	0	0	1	2	11	2.8
Wright	8	0	85	9	25	.360	1	4	.250	1	3	.333	3	7	10	5	12	0	6	6	2	20	2.5
Harris	6	0	31	4	10	.400	1	1	1.000	0	0		1	6	7	1	1	0	1	0	0	9	1.5
TEAM	8	-	1600	254	545	.466	33	89	.371	145	186	.780	91	217	308	140	147	1	53	110	40	686	85.8
OPPONENTS	8	-	1600	225	561	.401	46	136	.338	109	145	.752	68	176	244	127	150	1	65	95	31	605	75.6



2011 WNBA FINALS VS. ATLANTA

THIRD ROUND: MINNESOTA WINS SERIES, 3-0



GAME ONE AT TARGET CENTER - SUNDAY, OCTOBER 2

MINNESOTA 88, ATLANTA 74

Rebekkah Brunson tallied 26 points and 11 rebounds, and the Lynx withstood a 33-point barrage from Angel McCoughtry to notch an 88-74 victory in Sunday night's WNBA Finals opener at Target Center. Iziane Castro Marques and Lindsey Harding helped stake the Dream to an 18-14 lead after one quarter, and Alison Bales extended that to 29-17 with 6:22 left in the second. However, Seimone Augustus had seven points during a 9-2 rally that helped Minnesota narrow the gap to 39-36 by halftime, and Maya Moore's layup knotted the score at 42-42 early in the third period. McCoughtry scored the game's next seven points, only to see Brunson key a 9-0 counter. Lindsay Whalen opened the fourth with a three-point play, and the Lynx held Atlanta scoreless until Courtney Paris' layup at the 5:26 mark ended the game-turning 15-0 blitz. Augustus gave Minnesota its biggest lead at 77-64 with 5:09 to play and the Dynx, with Whalen adding 15 points and six assists, and McWilliams-Franklin snaring 10 rebounds. Harding collected 20 points and five assists for Atlanta.

ATTENDANCE - 15, 258 TIME - 2:03

	1	2	FINAL	HIGH SCORER	HIGH REBOUNDS	HIGH ASSISTS
Atlanta	39	35	74	McCoughtry, 33	Bales, 9	Harding, 5
Minnesota	36	52	88	Brunson, 26	Brunson, 11	Augustus, 7

GAME TWO AT TARGET CENTER - WEDNESDAY, OCTOBER 5

MINNESOTA 101. ATLANTA 95

Seimone Augustus scored 15 of her 36 points in the fourth quarter to help the Lynx overcome a 10-point deficit and slip past Atlanta, 101-95, on Wednesday night at Target Center. Lindsey Harding capped a 13-2 uprising to give the Dream a 32-22 lead early in the second, but Minnesota pulled even when Augustus' three-point play made it 36-36 at the 6:12 mark. Angel McCoughtry's 3-pointer as time expired topped off a 24-point half and rebuilt Atlanta's lead to 58-50. Minnesota held the Dream to 25 percent shooting in the third but could only shave three points off the deficit, heading into the fourth trailing 74-69. Amber Harris' rev put the Lynx on top with 6:55 remaining, but Sancho Lyttle's three-point play punctuated a 7-0 burst that left Atlanta in front 85-81 two minutes later. However, Augustus scored 10 points in the game-deciding 16-2 run, and Jessica Adair pushed the Lynx into triple digits in the closing seconds. Augustus pulled in eight rebounds while Adair and Lindsay Whalen scored 13 points apiece for Minnesota. The Dream were led by McCoughtry's 38 points, with Harding contributing 16 points and seven assists, and Érika de Souza hauling down 10 rebounds.

ATTENDANCE - 15,124 TIME - 2:25

	1	2	FINAL	HIGH SCORER	HIGH REBOUNDS	HIGH ASSISTS
Atlanta	58	37	95	McCoughtry, 38	de Souza, 10	Harding, 7
Minnesota	50	51	101	Augustus, 36	Augustus, 8	Whalen, 4

GAME THREE AT PHILIPS ARENA - FRIDAY, OCTOBER 7

MINNESOTA 73, ATLANTA 67

Seimone Augustus tallied 16 points, Maya Moore added 15 and the Lynx held Atlanta to 35 percent shooting to complete the sweep and claim their first WNBA championship with a 73-67 victory on Oct. 7 at Philips Arena. Érika de Souza collected eight points and seven rebounds to stake the Dream to a 20-17 lead after one period, but Moore and Candice Wiggins hit back-to-back 3-pointers to spark a 10-0 Minnesota rally early in the second. However, Atlanta forced nine Lynx turnovers in the quarter and reclaimed a 37-33 lead by halftime. Moore put Minnesota ahead to stay midway through the third period and Rebekkah Brunson beat the buzzer to give the Lynx a 52-45 cushion entering the fourth. The margin grew to eight following a Moore trey with 2:10 left, but two Armintie Price steals sparked a Dream comeback, with 12iane Castro Marques cashing in from long range to pull Atlanta to within 64-63. Minnesota held on by sinking nine free throws down the stretch, including four by Taj McCoughtry's 22 points and an 11-point, 15-rebound effort from de Souza.

ATTEND			

	1	2	FINAL	HIGH SCORER	HIGH REBOUNDS	HIGH ASSISTS
Minnesota	33	40	73	Augustus, 16	Brunson, 9	Augustus/McWilliams, 4
Atlanta	37	30	67	McCoughtry, 22	de Souza. 15	Harding, 7



2011 WNBA FINALS VS. ATLANTA



PLAYER STATISTICS VS. ATLANTA: 3-0

				FIELD	O GOALS		3-POIN	TFG	F	REE THRO	OWS	RE	BOUNDS										
PLAYER	G	GS	MIN	FG	FGA	PCT	FG	FGA	PCT	FT	FTA	PCT	OFF	DEF	TOT	AST	PF	DQ	STL	TO	BLK	PTS	AVG
Augustus	3	3	105	27	46	.587	3	4	.750	17	20	.850	1	16	17	14	6	0	1	6	2	74	24.7
Brunson	3	3	100	18	34	.529	0	0		12	15	.800	7	18	25	7	8	0	3	8	3	48	16.0
Whalen	3	3	101	13	31	.419	0	2	.000	9	11	.818	4	4	8	11	10	0	3	8	2	35	11.7
Moore	3	3	79	11	24	.458	3	11	.273	9	12	.750	5	12	17	4	11	0	3	6	2	34	11.3
McWilliams-Franklin	3	3	89	8	25	.320	0	1	.000	9	10	.900	3	16	19	9	5	0	4	7	5	25	8.3
Adair	3	0	39	5	10	.500	0	0		12	15	.800	3	8	11	0	6	0	1	3	3	22	7.3
Wiggins	3	0	46	3	13	.231	3	9	.333	2	4	.500	1	7	8	4	5	0	1	3	1	11	37
Wright	3	0	31	4	11	.364	0	1	.000	0	1	.000	0	2	2	3	6	0	1	1	1	8	2.7
Harris	2	0	9	2	3	.667	1	1	1.000	0	0		1	2	3	0	0	0	0	0	0	5	2.5
LYNX	3		600	91	197	.462	10	29	.345	70	88	.795	25	85	110	52	57	0	17	42	19	262	87.3
DRFAM	3		600	89	229	389	12	33	364	46	64	719	30	67	97	42	66	1	26	29	11	236	78.7



2011 CONFERENCE FINALS VS. PHOENIX

SECOND ROUND: MINNESOTA WINS SERIES, 2-0



GAME ONE AT TARGET CENTER - THURSDAY, SEPTEMBER 22MINNESOTA 95, PHOENIX 67

Seimone Augustus collected 21 points and seven assists as the Lynx opened the Western Conference Finals with a 95-67 victory over Phoenix on Thursday night at Target Center. Augustus' jumper capped a 15-3 start for Minnesota, and the lead grew to 28-11 after one quarter behind 13 points from Maya Moore. The Mercury rallied to within seven on a Marie Ferdinand-Harris 3-pointer with 2:15 to play before halftime, but Rebekkah Brunson's last-second basket rebuilt Minnesota's advantage to 47-36. Diana Taurasis scored the first five points of the third quarter and Phoenix remained with eight following Ferdinand-Harris' three-point play midway through the period. However, the Lynx closed with a16-5 flurry, including a pair of Candice Wiggins treys, to take a 19-point lead into the fourth. The Mercury could get no closer after that, and Monica Wright's jumper pushed the lead to 30 in the closing moments. Moore finished with 15 points, Wiggins and Taj McWilliams-Franklin chipped in 14 a piece, and Brunson registered 13 points and 13 rebounds for Minnesota. Taurasi's 22 points led the Mercury, while DeWanna Bonner had 11 points, eight boards and three blocks.

ATTENDANCE - 8, 912 TIME - 2:01

	- 1	2	FINAL	HIGH SCORER	HIGH REBOUNDS	HIGH ASSISTS
Minnesota	47	48	95	Augustus, 21	Brunson, 13	Augustus, 7
Phoenix	36	31	67	Taurasi, 22	Bonner, 8	Johnson, 4

GAME TWO AT US AIRWAYS ARENA - SUNDAY, SEPTEMBER 25

MINNESOTA 103, PHOENIX 86

Taj McWilliams-Franklin contributed 21 points and seven assists, and Maya Moore scored 16 of her 21 points in the 2nd half as the Lynx pulled away from Phoenix, 103-86, on Sunday afternoon at US Airways Center to sweep its best-of-three Western Conference Finals series. Trailing 24-20 after one quarter, the Mercury opened the second with a 9-1 burst and took their biggest lead when Diana Taurasi made it 45-39. However, a pair of Lindsay Whalen jumpers drew Minnesota within two at intermission, and the Lynx went ahead to stay at 60-59 on Rebekkah Brunson's layup with 3:33 to play in the third period. The margin grew to five entering the fourth, and Jessica Adair capped a 7-0 uprising that made it 77-67 at the 6:49 mark. Treys by Temeka Johnson and Penny Taylor helped Phoenix stay within eight, until Moore converted a four-point play with 3:48 left to ignite a run of eight unanswered points that put the game out of reach. Whalen finished with 18 points and seven rebounds, and Seimone Augustus tallied 16 points for the Lynx. Taurasi and DeWanna Bonner scored 22 points apiece for the Mercury, while Candice Dupree chipped in 18 points and 11 boards.

ATTENDANCE - 8, 617 TIME - 1:55

	1	2	FINAL	HIGH SCORER	HIGH REBOUNDS	HIGH ASSISTS
Minnesota	43	60	103	McWilliams/Moore, 21	Brunson, 9	McWilliams-Franklin, 7
Phoenix	45	41	86	Bonner/Taurasi, 22	Dupree, 11	Johnson, 6

PLAYER STATISTICS VS. PHOENIX: 2-0

				FIEL	D GOALS		3-F	OINT FG		FREI	E THRO	NS		REBOUN	IDS								
PLAYER	G	GS	MIN	FG	FGA	PCT	FG	FGA	PCT	FT	FTA	PCT	OFF	DEF	TOT	AST	PF	DQ	STL	TO	BLK	PTS	AVG
Augustus	2	2	62	14	30	.467	0	3	.000	9	10	.900	0	5	5	8	1	0	3	1	1	37	18.5
Moore	2	2	59	12	21	.571	8	11	.727	4	6	.667	5	9	14	6	5	0	3	3	1	36	18.0
McWilliams-Frank	2	2	66	12	22	.545	0	0		11	12	.917	6	3	9	11	5	0	0	3	1	35	17.5
Brunson	2	2	57	11	18	.611	0	0		3	3	1.000	6	16	22	3	6	0	2	2	2	25	12.5
Whalen	2	2	61	9	19	.474	1	2	.500	3	4	.750	0	10	10	8	7	0	1	5	0	22	11.0
Wiggins	2	0	43	6	11	.545	5	10	.500	2	2	1.000	0	3	3	3	1	0	0	2	0	19	9.5
Adair	2	0	21	6	10	.600	0	0		2	6	.333	5	3	8	0	5	0	2	4	0	14	7.0
Houston	1	0	9	2	5	.400	0	1	.000	0	0		0	2	2	1	2	0	0	0	1	4	4.0
Harris	1	0	4	1	2	.500	0	0		0	0		0	3	3	0	0	0	1	0	0	2	2.0
Hornbuckle	1	0	4	1	1	1.000	0	0		0	0		0	0	0	3	0	0	0	0	2	2	2.0
Wright	2	0	14	1	5	.200	0	1	.000	0	0		1	2	3	0	2	0	0	2	1	2	1.0
LYNX	2	-	400	75	144	.521	14	28	.500	34	43	.791	23	56	79	43	34	0	12	23	9	198	99.0
MERCURY	2	-	400	58	146	.397	11	40	.275	26	33	.788	20	43	63	30	38	0	12	25	7	153	76.5



2011 CONFERENCE SEMI-FINALS VS. SAN ANTONIO

FIRST ROUND: MINNESOTA WINS SERIES, 2-1



GAME ONE AT TARGET CENTER - FRIDAY, SEPTEMBER 16

MINNESOTA 66. SAN ANTONIO 65

Lindsay Whalen tallied 20 points, five rebounds and five assists, and came up with the game-saving steal as the Lynx held off San Antonio for a 66-65 series-opening victory on Friday night at Target Center. The Silver Stars broke on top 14-6 following Danielle Robinson's jumper with 3:32 left in the first quarter. Minnesota took its first lead of the contest when a Seimone Augustus 3-pointer made it 26-25 midway through the second, but Jia Perkins keyed a 7-0 burst that pushed San Antonio in front 35-32 at halftime. The third period ended with the Lynx on top 53-51 courtesy of a late jumper by Augustus. Maya Moore stretched the lead to five with 5:23 remaining, but Danielle Adams' three-point play knotted the score at 62-62 and Becky Hammon's fast break 3-pointer gave the Silver Stars a 65-64 lead with 1:10 to play. Augustus answered on Minnesota's next possession, and the Lynx withstood four missed free throws before Whalen deflected a San Antonio inbound pass to Maya Moore as time expired. Augustus scored 19 points and Rebekkah Brunson grabbed 14 rebounds for Minnesota, while the Silver Stars received 16 points apiece from Hammon and Adams.

ATTENDANCE - 11.891 TIME - 1:50

	1	2	FINAL	HIGH SCORER	HIGH REBOUNDS	HIGH ASSISTS
San Antonio	35	30	65	Adams/Hammon, 16	Young, 9	Young, 6
Minnesota	32	34	66	Whalen, 20	Brunson, 14	Whalen, 5

GAME TWO AT AT&T CENTER - SUNDAY, SEPTEMBER 18

SAN ANTONIO 84. MINNESOTA 75

Jia Perkins scored 24 points and Sophia Young tallied 17 of her 23 points in the second half as San Antonio evened its best-of-three series with the Lynx by notching an 84-75 victory on Sunday afternoon at the AT&T Center. The Silver Stars never trailed, grabbing an 18-14 lead after one quarter behind Perkins' eight points. After Maya Moore tied it at 20-20 early in the second, Perkins ignited an 11-0 San Antonio surge. Lindsay Whalen and Seimone Augustus combined to score Minnesota's next 16 points and help narrow the halftime deficit to 40-37, but after Augustus' jumper began the third-quarter scoring, the Silver Stars reeled off 13 unanswered points and took their biggest lead of the contest when Young made it 57-41 at the 4:44 mark. Trailing by 14 entering the fourth period, the Lynx used a 9-2 spurt to pull within 68-59 on Taj McWilliams-Franklin's basket with 7:17 left. However, Young countered to halt the rally, and Minnesota could get no closer until the final moments. Becky Hammon netted 18 points and six assists for San Antonio. Augustus' 24 points topped the Lynx, while Moore added 16 and Whalen 15, and Rebekkhah Brunson pulled down 16 rebounds.

ATTENDANCE - 7, 023 TIME - 2:05

	1	2	FINAL	HIGH SCORER	HIGH REBOUNDS	HIGH ASSISTS
Minnesota	37	38	75	Augustus, 24	Brunson, 16	Whalen, 3
San Antonio	40	44	84	Perkins, 24	Adams/Perkins, 6	Hammon, 6

GAME THREE AT TARGET CENTER - TUESDAY, SEPTEMBER 20

MINNESOTA 85, SAN ANTONIO 67

Seimone Augustus totaled 22 points and eight rebounds, and the Lynx used a 17-0 second-quarter uprising to roll past San Antonio, 85-67, on Tuesday night at Target Center. Minnesota spotted the Silver Stars a 12-4 start before Taj McWilliams-Franklin and Rebekkah Brunson fueled a 10-0 response. Tully Bevilaqua's 3-pointer opened the second quarter to put San Antonio on top 22-18, but a long-range strike from Maya Moore reclaimed the lead as Minnesota held the Silver Stars scoreless for over four minutes and Augustus' steal and layup capped the barrage to make it 35-22. San Antonio closed to within 44-36 at the half but couldn't whittle the margin further in the third quarter as Augustus and Brunson teamed up to score 15 points. Consecutive baskets from Monica Wright and McWilliams-Franklin bumped the Lynx' advantage to 71-56 early in the fourth period, and the margin remained in double figures the rest of the way. McWilliams-Franklin finished with 16 points and Brunson added 15 with nine rebounds for Minnesota. which won a playoff series for the first time in franchise history. Sophia Young led the Silver Stars with 17 points and Becky Hammon added 15.

ATTENDANCE - 8, 734 TIME - 1:57

	1	2	FINAL	HIGH SCORER	HIGH REBOUNDS	HIGH ASSISTS
San Antonio	36	31	67	Young, 17	Riley, 6	Hammon, 5
Minnesota	44	41	85	Augustus, 22	Brunson, 9	3 Tied, 4



2011 CONFERENCE SEMI-FINALS VS. SAN ANTONIO



PLAYER STATISTICS VS. SAN ANTONIO: 2-1

				FIELD	D GOALS 3-POINT FG FREE THROWS		REBOUNDS																
PLAYER	G	GS	MIN	FG	FGA	PCT	FG	FGA	PCT	FT	FTA	PCT	OFF	DEF	TOT	AST	PF	DQ	STL	TO	BLK	PTS	AVG
Augustus	3	3	98	28	55	.509	4	9	.444	5	5	1.000	3	11	14	8	5	0	3	6	2	65	21.7
Moore	3	3	84	15	38	.395	3	13	.231	7	11	.636	9	7	16	8	10	1	2	6	2	40	13.3
Whalen	3	3	95	16	32	.500	1	3	.333	6	7	.857	4	7	11	11	6	0	8	7	2	39	13.0
McWilliams-Franklin	3	3	87	10	19	.526	0	0		5	8	.625	1	13	14	6	12	0	0	8	4	25	8.3
Brunson	3	3	87	6	22	.273	0	0		10	14	.714	14	25	39	2	6	0	2	3	0	22	7.3
Adair	3	0	38	4	12	.333	0	0		2	3	.667	5	5	10	2	5	0	2	5	2	10	3.3
Wright	3	0	40	4	9	.444	1	2	.500	1	2	.500	2	3	5	2	4	0	5	3	0	1	3.3
Hornbuckle	3	0	11	2	4	.500	0	1	.000	5	5	1.000	3	2	5	2	1	0	0	1	0	9	3.0
Houston	1	0	3	1	3	.333	0	0		0	0		2	0	2	0	0	0	1	0	0	2	2.0
Harris	3	0	19	1	5	.200	0	0		0	0		0	1	1	1	1	0	0	0	0	2	0.7
Wiggins	3	0	39	1	5	.200	0	4	.000	0	0		0	2	2	3	6	0	1	4	0	2	0.7
LYNX	3	-	600	88	204	.431	9	32	.281	41	55	.745	43	76	119	45	56	1	24	45	12	226	75.3
SILVER STARS	3	-	600	78	186	.419	23	63	.365	37	48	.771	18	66	84	55	46	0	27	41	13	216	72.0





2004 PLAYOFFS VS. SEATTLE

FIRST ROUND: SEATTLE WINS SERIES, 2-0



GAME ONE AT TARGET CENTER - SATURDAY, SEPTEMBER 25

SEATTLE 70. MINNESOTA 58

Lauren Jackson and Sheri Sam combined to score 23 of their 25 points in the second half as Seattle handed the Lynx a 70-58 defeat in Game 1 of their WNBA Playoff series on Sept. 25 at Target Center. The Storm held Minnesota without a basket for the opening five minutes to grab an eight-point lead. Trailing 15-7 midway through the first half, the Lynx rattled off 13 unanswered points over a four-minute stretch. Amanda Lassiter fueled the outburst with three 3-pointers, but after Tamika Williams' lavup made it 22-16. Seattle responded with a 12-0 run of its own, Minnesota committed turnovers on seven consecutive possessions, helping the Storm build a 32-24 halftime lead. Two Svetlana Abrosimova baskets cut Seattle's lead to four early in the second half, and the Lynx were within 40-35 before Jackson erupted for 10 points in a span of 3:30 that doubled the Storm's lead to 54-44. After Nicole Ohlde cut the lead to six, Seattle used an 11-4 spurt to grab its biggest lead of the night at 65-52 with 5:40 to play, Tully Bevilagua's trey capped the run, and Minnesota could get no closer than nine the rest of the way as the Storm picked up the first playoff victory in franchise history. Jackson finished with 14 points, while Sam tallied 11 points, a playoff-career-high 10 rebounds and seven assists. Ohlde's 17 points and six assists led the Lynx, with Williams adding 16 points and eight rebounds, and Lassiter scoring nine points.

ATTENDANCE - 4,227 TIME - 1:51

			FINAL	HIGH SCORER	HIGH REBOUNDS	HIGH ASSIST
Seattle	32	38	70	Jackson 14	Sam 10	Sam 7
Minnesota	24	34	58	Ohlde 17	Williams 8	Ohlde 6

GAME TWO AT KEY ARENA - MONDAY, SEPTEMBER 27

SEATTLE 64. MINNESOTA 54

Lauren Jackson scored 18 points and Seattle advanced to the Western Conference finals with a 64-54 victory over the Lynx on Sept. 27, sweeping the best-of-three series. Nicole Ohlde's three-point play triggered a 7-0 spurt that gave Minnesota a 13-10 lead midway through the first half. The Storm, having lost Sue Bird earlier in the contest due to a broken nose, battled back in front when Alicia Thompson converted a three-point play at the 10:16 mark. The Lynx then used a pair of Stacey Lovelace-Tolbert jumpers to reclaim a four-point margin, but after Vanessa Hayden's layup put Minnesota in front 22-19, Seattle held the Lynx without a basket for more than five minutes and Jackson's basket helped the Storm build a 28-27 halftime edge. Down five early in the second half. Minnesota got nine points from Svetlana Abrosimova in a four-minute stretch to jump ahead 45-41. Seattle rallied to tie before Amber Jacobs struck from 3-point distance for a 48-45 Lynx lead with 9:47 to play, but Minnesota endured a seven-minute drought without a field goal as the Storm took control with a 14-1 run. A Janell Burse layup capped the uprising, which left Seattle ahead 59-49 with 2:51 to play, Abrosimova finally ended the scoring Jull, but the Lynx did not threaten down the stretch in suffering their second straight first-round playoff ouster. Abrosimova led Minnesota with 14 points while Ohlde added 11 and Tamika Williams grabbed nine rebounds.

ATTENDANCE - 7, 261 TIME - 2:01

	1	2	FINAL	HIGH SCORER	HIGH REBOUNDS	HIGH ASSISTS
Minnesota	27	27	54	Abrosimova 14	Williams 9	Williams 4
Seattle	28	36	64	Jackson 18	Lennox 7	Sam 5

PLAYER STATISTICS VS. SEATTLE: 0-2

				FIELD GO.	ALS	3-F	POINT FG		FREE THRO	NS	REBO	OUNDS							
PLAYER	G	GS	MIN	FGA	PCT	FGA	PCT	FTA	PCT	OFF	DEF	TOT	AST'	PFDQ	STL	TO	BLK	PTS	AVG
Ohlde	2	2	74	11-23	.478	0-0		6-10	.600	4	6	10	9	5-0	1	6	0	28	14.0
Williams	2	2	72	10-16	.625	0-2	.000	4-4	1.00	5	12	17	6	4-0	1	1	0	24	12.0
Abrosimova	2	2	67	8-23	.348	2-8	.250	2-4	.500	3	6	9	3	7-0	1	3	2	20	10.0
Lassiter	2	0	30	3-7	.429	3-6	.500	0-0		0	4	4	1	5-0	2	4	3	9	4.5
Jacobs	2	0	36	3-5	.600	1-2	.500	1-2	.500	0	1	1	2	0-0	0	4	0	8	4.0
Darling	2	2	44	2-9	.222	2-3	.667	1-2	.500	2	1	3	3	4-0	3	11	0	7	3.5
Edwards	2	2	43	1-6	.167	1-5	.200	3-4	.750	1	4	5	2	5-0	3	4	1	6	3.0
Lovelace-Tolbert	2	0	17	2-4	.500	0-1	.000	2-4	.500	1	2	3	1	0-0	0	1	1	6	3.0
Hayden	2	0	16	2-7	.286	0-0		0-0		0	2	2	0	2-0	0	3	1	4	2.0
Butts	1	0	1	0-0		0-0		0-0		0	0	0	0	1-0	0	2	0	0	0.0
LYNX STORM	2 2	:	400 400	42-100 55-125	.420 .440	9-27 7-20	.333 .350	19-30 17-25	.633 .680	16 20	38 41	54 61	27 40	33-0 34-0	11 24	40 27	8 10	112 134	56.0 67.0



2003 PLAYOFFS VS. LOS ANGELES

FIRST ROUND: LOS ANGELES WINS SERIES, 2-1



GAME ONE AT TARGET CENTER - THURSDAY, AUGUST 28

MINNESOTA 74, LOS ANGELES 72

Tamika Williams' steal and layup with 7.4 seconds remaining capped a monumental comeback as the Lynx handed Los Angeles a 74-72 setback in Game 1 of the best-of-three WNBA Playoff series on Aug. 28 at Target Center. The Sparks stormed out to a 17-6 lead less than five minutes into the contest, hitting eight of their first nine shots. Lisa Leslie poured in 17 points in the first half, which ended with Los Angeles on top 49-32 after Tamecka Dixon's three-pointer in the closing seconds. A jumper by Dixon gave the Sparks a 21-point advantage early in the second half, but Katie Smith ignited a 9-0 burst that sliced Minnesota's deficit to 53-41. Trailing by 10 with under nine minutes remaining, the Lynx outscored Los Angeles 13-2 to take their first lead of the night at 62-61 on a Williams layup. Leslie answered with a three-point play to reclaim the lead for L.A., but Teresa Edwards put Minnesota back in front 69-68 with a three-pointer at the 2:42 mark. Baskets by Mwadi Mabika and Leslie gave the Sparks a three-point edge in the final minute, setting the stage for a game-tying Smith trey that made it 72-72 with 24.4 seconds left. Williams then stole Mabika's inbound pass and drove for the go-ahead score. Edwards and Janell Burse combined to knock the ball loose from Mabika as time expired. Leslie finished with 24 points and Dixon added 18 for Los Angeles, which lost Nikki Teasley to injury midway through the first half. Smith's 23 points topped the Lynx in their first-ever playoff game, while Williams chipped in 16 points and Edwards handed out nine assists. Minnesota set a WNBA playoff record for largest comeback after trailing by as many as 21 points.

ATTENDANCE - 3, 622 TIME - 2:01

	1		FINAL	HIGH SCORER	HIGH REBOUNDS	HIGH ASSIST
Los Angeles	49	23	72	Leslie 24	Leslie/Milton 7	Dixon 5
Minnesota	32	42	74	Smith 23	Burse/Williams 6	Edwards 9

GAME TWO AT STAPLES CENTER - SATURDAY, AUGUST 30

LOS ANGELES 80, MINNESOTA 69

Lisa Leslie had 20 points and nine rebounds as Los Angeles squared its first-round series by downing the Lynx, 80-69, on Aug. 30 at STAPLES Center. Janell Burse's three-point play gave Minnesota its only lead of the night at 5-3, before Mwadi Mabika sank a three-pointer to put the Sparks on top. Leslie's jumper capped a 10-0 surge that stretched L.A.'s lead to 13 midway through the first half. Trailing 30-15, the Lynx used a 9-2 spurt to close within eight on a Svetlana Abrosimova trey. The half ended with Los Angeles in front 36-26, taking advantage of 15 Minnesota turnovers for 16 points. The Sparks reeled off 10 unanswered points — four each by Leslie and Mabika — to open up the biggest lead of the night at 54-32 with 13:17 remaining. Minnesota battled back to within 73-65 when Teresa Edwards connected from long distance at the 3:05 mark, but the Lynx misfired on a pair of three-point attempts that would have sliced the deficit to five. Leslie answered on L.A.'s next possession, and the Sparks sank five consecutive free throws to seal the win. All five Los Angeles starters reached double figures, with DeLisha Milton and Tamecka Dixon tallying 17 points apiece and Milton grabbing 10 rebounds. Katie Smith's 18 points topped Minnesota, while Tamika Williams added 17 points and seven boards.

ATTENDANCE - 8. 128 TIME - 2:10

	1	2	FINAL	HIGH SCORER	HIGH REBOUNDS	HIGH ASSIST
Minnesota	26	43	69	Smith 18	Williams 7	Harrower/Williams 3
Los Angeles	36	44	80	Leslie 20	Milton 10	Teasley 8

GAME THREE AT STAPLES CENTER - MONDAY, SEPTEMBER 1

LOS ANGELES 74. MINNESOTA 64

Lisa Leslie tallied 22 points and five blocks, and all five Los Angeles starters reached double figures in the series-clinching 74-64 win over the Lynx at STAPLES Center. Leslie scored the final two baskets of a 12-2 surge that gave the Sparks a 28-15 lead with 6:06 left in the first half. Minnesota chipped away with a pair of Katie Smith baskets sandwiched around Teresa Edwards' three-pointer to close within seven, but L.A. outscored the Lynx 6-1 down the stretch to take a 38-26 lead at intermission. DeLisha Milton had 12 first-half points to top the Sparks, who shot 50 percent from the floor while holding Minnesota to 32 percent. A three-point play by Leslie in the second half's opening minute gave Los Angeles its biggest lead of the night at 43-28. The Lynx rallied to within eight on a three-point play by Smith with 8:01 remaining, and Kristi Harrower's trey with 6:10 to play narrowed the deficit to 62-55. However, Mwadi Mabika answered on the Sparks' next possession and Leslie followed with a layup to push the margin back to 11, spoiling the second-half effort of Minnesota's Tamika Williams, who scored all 17 of her team-high points after intermission. Smith chipped in 11 points for the Lynx, while Edwards netted eight points and eight assists. Sheri Sam had seven points, eight rebounds and five steals. Tamecka Dixon scored 14 points for Los Angeles, with Milton and Nikki Teasley adding 13 apiece. Teasley also registered eight assists.

ATTENDANCE - 6, 920 TIME - 2:03

	1	2	FINAL	HIGH SCORER	HIGH REBOUNDS	HIGH ASSISTS
Minnesota	26	38	64	Williams 17	Williams 9	Edwards 8
Los Angeles	38	36	74	Leslie 22	Leslie/Mahika 7	Teasley 8



2003 PLAYOFFS VS. LOS ANGELES



STATISTICS VS. LOS ANGELES: 1-2

				FIELL	D GOALS		3-POIN	IT FG	F	REE THR	OWS	RE	BOUNDS										
PLAYER	G	GS	MIN	FG	FGA	PCT	FG	FGA	PCT	FT	FTA	PCT	OFF	DEF	TOT	AST	PF	DQ	STL	TO	BLK	PTS	AVG
Smith	3	3	120	18	42	.429	5	14	.357	11	12	.917	3	10	13	9	11	0	1	8	0	52	17.3
Williams	3	3	116	17	28	.607	0	0		16	24	.667	12	10	22	3	5	0	7	4	1	50	16.7
Sam	3	0	74	10	28	.357	0	4	.000	6	8	.750	5	11	16	8	6	0	6	8	0	26	8.7
Abrosimova	3	3	69	6	22	.273	3	7	.429	8	8	1.00	1	4	5	4	8	0	4	8	1	23	7.7
Edwards	3	3	83	6	19	.316	4	12	.333	4	4	1.00	1	9	10	19	6	0	5	8	1	20	6.7
Burse	3	3	42	6	18	.333	0	0		4	6	.667	2	7	9	2	3	0	4	3	2	16	5.3
Harrower	3	0	65	4	11	.364	2	7	.286	1	2	.500	1	6	7	5	6	0	1	3	0	11	3.7
Van Gorp	3	0	31	2	7	.286	0	0		5	8	.625	0	1	1	3	11	0	1	4	3	9	3.0
LYNX SPARKS	3	:	600 600	69 87	175 180	.394 .483	14 8	44 30	.318 .267	55 44	72 55	.764 .800	25 25	58 59	83 84	53 61	56 65	0 1	29 27	47 47	8 15	207 226	69.0 75.3

PRESEASON



2019 PRESEASON INFORMATION

2019 TRAINING CAMP INFORMATION

TRAINING CAMP PRACTICES: APRIL 29- MAY 17

Media access will be the final 15 minutes of practice. Lynx players and coaches will be available for interviews immediately following practice.

Practices will be held at the Timberwolves and Lynx Courts at Mayo Clinic Square.

LOCATION

The Timberwolves and Lynx Courts at Mayo Clinic Sqaure, 600 Hennepin Avenue, Suite 300, Minneapolis, Minnesota 55403

2019 TRAINING CAMP SCHEDULE

PRACTICE TIMES AND LOCATIONS ARE SUBJECT TO CHANGE WITHOUT NOTICE.

For day-to-day updates on practice and media availability, please contact the Lynx Public Relations department at (612) 673-8413.

DAY	DATE	LOCATION	PRACTICE	MEDIA
Sunday	April 29	The Courts at Mayo Clinic Square	2 p.m 4 p.m.	4:45p.m.
Monday	April 30	The Courts at Mayo Clinic Square	11 a.m. – 2 p.m.	1:45p.m.
Tuesday	May 1	The Courts at Mayo Clinic Square	11 a.m. – 2 p.m.	1:45p.m.
Wednesday	May 2	The Courts at Mayo Clinic Square	11 a.m. – 2 p.m.	1:45p.m.
Thursday	May 3	The Courts at Mayo Clinic Square	11 a.m. – 2 p.m.	1:45p.m.
Friday	May 4	The Courts at Mayo Clinic Square	11 a.m. – 2 p.m.	1:45p.m.
Saturday	May 5	Iowa Wolves Practice Facility (Des Moines)	2 p.m. – 5 p.m.	TBD
Sunday ²	May 6	The Courts at Mayo Clinic Square	11 a.m. – 2 p.m.	1:45p.m.
Monday	May 7	, ,	NO PRACTICE	·
Tuesday	May 8	The Courts at Mayo Clinic Square	11 a.m. – 2 p.m.	1:45p.m.
Wednesday	May 9	The Courts at Mayo Clinic Square	11 a.m. – 2 p.m.	1:45p.m.
Thursday	May 10	The Courts at Mayo Clinic Square	11 a.m. – 2 p.m.	1:45p.m.
Friday	May 11	The Courts at Mayo Clinic Square	11 a.m. – 2 p.m.	1:45p.m.
Saturday	May 12	The Courts at Mayo Clinic Square	11 a.m. – 2 p.m.	1:45p.m.
Sunday ²	May 13	, ,	NO PRACTICE	·
Monday	May 14	The Courts at Mayo Clinic Square	11 a.m. – 2 p.m.	1:45p.m.
Tuesday	May 15	, ,	NO PRACTICE	·
Wednesday	May 16		MEDIA DAY, NO PRACTICE	
Thursday	May 17	The Courts at Mayo Clinic Square	11 a.m. – 2 p.m.	1:45p.m.

2019 PRESEASON RESULTS

2018 PRESEASON RESULTS (1-1)

DATE	SCORE	OPPONENT	SITE	DATE	SCORE	OPPONENT	SITE
05/10/19	86-79	Washington	Target Center	05/06/18	85-90	Washington	Wells Fargo Arena (Des Moines, IA)
05/19/19	79-75	Las Vegas	Cox Pavilion	05/12/18	87-58	Chicago	Target Center



ALL-TIME PRESEASON RESULTS

DATE	W/L	SCORE	OPPONENT	SITE	DATE	W/L	SCORE	OPPONENT	SITE
06/04/99	L	76-80	Orlando Miracle	Mankato, Minn.	05/01/08	W	68-57	Connecticut Sun	Target Center
06/06/99	L	71-81	Orlando Miracle	Orlando Arena	05/07/08	W	78-64	Indiana Fever	Conseco Fieldhouse
					05/11/08	L	105-106 (20T)	Los Angeles Sparks	Betty Englestad Sioux Center (Grand Forks, ND)
05/13/00	L	68-73	Charlotte Sting	Charlotte Coliseum					
05/20/00	W	84-65	Charlotte Sting	Target Center	05/23/09	L	51-68	Indiana Fever	Claire Lynch Hall (College of St. Benedict; St. Joseph, Minn.)
05/24/00	L	65-78	Utah Starzz	Delta Center					, , , , , , , , , , , , , , , , , , , ,
05/26/00	W	95-67	Portland Fire	Rochester, Minn.	04/30/10	1	78-87	Chicago Sky	Galgelhoff Arena (Concordia University, St. Paul)
00/20/00	••	00 0.	· ordana · no	The one of the first of the fir	05/06/10	ī	65-74	Chicago Sky	Allstate Arena
05/12/01	W	67-63	Charlotte Sting	Spartanburg, S.C.	00,00,10	_		omougo ony	7 motato 7 mona
05/16/01	ï	51-53	Portland Fire	Rose Garden	05/24/11	W	71-66	Indiana Fever	Galgelhoff Arena (Concordia University, St. Paul)
05/18/01	w	81-63	Utah Starzz	Target Center	05/31/11	W	76-70	Indiana Fever	Conseco Fieldhouse
05/26/01	W	64-58	Charlotte Sting	Target Center	03/31/11	VV	10-10	ilidialia i evel	Consect Fieldhouse
03/20/01	VV	04-30	Chanotte Sting	larget center	05/10/12	W	87-85	Connecticut Sun	Mohegan Sun Arena
05/11/02	W	59-50	Charlotte Sting	Target Center	05/15/12	W	82-61	Chicago Sky	Sports Pavilion (University of Minnesota)
05/11/02	VV		J	3 - 1 - 1	03/13/12	VV	02-01	Chicago Sky	Sports Favilion (University of Willinesota)
	L	67-76	Charlotte Sting	Charlotte, N.C.	05/40/40	14/	74.57	Marie Control Marie Con	Bis and Bis is Os also (Bis asset N.B.)
05/21/02	L	57-68	Indiana Fever	Target Center	05/18/13	W	74-57	Washington Mystics	Bismarck Civic Center (Bismarck, N.D.)
					05/21/13	L	80-88	Connecticut Sun	Target Center
05/06/03	W	86-72	Detroit Shock	Target Center					
05/09/03	L	46-52	Washington Mystics	Rochester, Minn.	05/05/14	W	82-66	Australia	Target Center
05/14/03	W	72-64	Detroit Shock	Birch Run, Mich.	05/09/14	W	72-64	Phoenix Mercury	ESPN Wide World of Sports Complex, Orlando, FL
					05/11/14	W	76-69	Chicago Sky	ESPN Wide World of Sports Complex, Orlando, FL
05/05/04	W	78-60	Sacramento Monarchs	Albuquerque, N.M.					
05/11/04	W	74-65	Detroit Shock	Target Center	05/27/15	L	63-89	Washington	Verizon Center
05/15/04	W	58-56	Detroit Shock	Pittsburgh, Pa.	06/01/15	W	85-80	New York	Target Center
05/01/05	L	71-76	Connecticut Sun	Uncasville, Conn.	05/05/16	W	77-74	New York	Levien Gymnasium (Columbia University, NY)
05/07/05	L	70-76	Detroit Shock	Kansas City, Mo.	05/08/16	L	85-68	Washington	Verizon Center
05/14/05	L	66-91	Connecticut Sun	Williams Arena (University of Minnesota)					
				, , ,	05/05/17	W	113-67	Atlanta	Xcel Energy Center
05/13/06	W	84-75	Seattle Storm	Sports Pavilion (University of Minnesota)	05/08/17	W	74-59	Washington	Verizon Center
					00/00/17	**	74 00	Washington	VOIIZON OCITICI
05/05/07	1	56-62	San Antonio Silver Stars	Charles Koch Arena (Wichita State Univ.)	05/06/18	L	90-85	Washington	Wells Fargo Arena (Des Moines, IA)
05/13/07	W	63-55	Los Angeles Sparks	Pete Maravich Assembly Center (LSU)	05/12/18	W	87-58	Chicago	Target Center
30/10/01	••	00 00	2007 angoloo oparko	1 oto maravion recombly contor (Loo)					
					05/10/19	W	86-79	Washington	Target Center
					05/19/19	W	79-75	Las Vegas	Cox Pavilion

ALL-TIME PRESEASON RECORD: 27-20

1999: 0-2	2000: 3-1	2001: 3-1	2002: 1-2	2003: 2-1	2004: 3-0	2005: 0-3
2006: 1-0	2007: 1-1	2008: 2-1	2009: 0-1	2010: 0-2	2011: 2-0	2012: 2-0
2013: 1-1	2014: 3-0	2015: 1-1	2016: 1-1	2017: 2-0	2018: 1-1	2019: 2-0







STATE FARM CENTER

1 State Farm Dr, Atlanta, GA 30303 Phone: (404) 878-3000

DREAM OFFICES

101 Marietta Street NW. Suite 200 Atlanta, GA 30303 Main: (678) 510-7704 Fax: (678) 510-7489 Website: www.atlantadream.net

2019 SEASON

July 2 at Minnesota, 7:00 p.m. July 12 at Atlanta, 6:30 p.m. August 6 at Atlanta, 6:00 p.m.

SERIES FACTS

Overall: 18-7 Home: 10-3 Road: 8-4 Preseason: 1-0 Playoffs: 6-0 Current Streak: Overall: L2 Home: L1 Road: L1

Last Home Win: 6/29/18 (85-74) Last Home Loss: 8/5/18 (86-66)

Last Road Win: 8/8/17 (95-87)

Last Road Loss: 5/29/18 (76-74)

Lynx Largest Margin of Victory: 22; 6/10/16, @ Atlanta, 110-78 Lynx High Point Total: 112; 7/22/14, @ Minnesota, 112-108(20T)

Lynx Low Point Total: 58; 7/1/10, @ Atlanta, 58-76 Dream Largest Margin of Victory: 20; 8/5/18 @ Minnesota, 86-66

Dream High Point Total: 108; 7/22/14 @ Minnesota, 112-108(20T) Dream Low Point Total: 54; 8/3/17 @ Minnesota, 69-54

TEAM INFORMATION

Ownership: Dream Too LLC (Mary Brock and Kelly Loeffler) President and General Manager: Chris Sienko

Head Coach: Nicki Collen (Marquette)

Assistant Coaches: Darius Taylor (Michigan), Mike Petersen (Northwest Christian College)

Head Athletic Trainer: Jessica Cohen (Vanderbilt)

Manager of Basketball Ops: Camensky Bryson (Memphis)

Director of Scouting & Video Production: Zach Cooper (Central College)

Public Relations Manager: Kelsey Bibik

Television: Fox Sports South and SportSouth

Home Court 2017 & 2018 Seasons: Hank McCamish Pavilion (8,600)

Team Colors: Sky Blue, Star Blue, Red, White 2018 Season: 23-11, 2nd in the WNBA

2018 Postseason: WNBA Semifinals (lost to Washington 3-2)

2010	LYNX VS.	DDEAM	(1-2)

DATE	SITE	W/L	SCORE	LYNX HIGH	DREAM HIGH	ATTENDANCE
5/29/18	Atlanta	L	76-74	Moore. 18	Hayes, 20	3,785
6/29/18	Minnesota	W	85-74	Moore, 24	McCoughtry, 15	9,209
8/5/18	Minnesota	L	86-66	Fowles, 17	Hayes, 28	9,333

MINNESOTA	1																		
PLAYER	G-GS	MIN	FG-FGA	PCT	3FG-A	PCT	FT-FTA	PCT	OFF	DEF	REB	AST	PF-DQ	STL	TO	BLK	PTS	AVG	н
Moore	3-3	96	21-47	.447	8-19	.421	7-8	.875	6	11	17	9	4-0	3	6	0	57	19.0	24
Fowles	3-3	96	16-31	.516	0-0	.000	11-15	.733	11	27	38	8	6-0	4	11	4	43	14.3	17
Augustus	3-3	77	17-32	.531	3-7	.429	0-0	.000	0	6	6	7	2-0	0	2	1	37	12.3	15
Kizer	1-0	14	3-5	.600	0-0		0-0		0	2	2	0	1-0	0	1	0	6	6.0	6
Robinson	3-0	60	7-16	.438	0-2	.000	4-4	1.000	2	4	6	10	4-0	5	12	0	18	6.0	8
Fagbenle	2-0	23	4-6	.667	0-0		3-4	.750	3	1	4	1	0-0	0	1	2	11	5.5	8
Brunson	3-3	71	6-16	.375	1-2	.500	3-4	.750	2	10	12	6	6-0	3	3	0	16	5.3	10
Zandalasini	2-0	30	4-10	.400	2-3	.667	0-0		0	3	3	3	5-0	0	3	0	10	5.0	8
Whalen	3-3	51	5-23	.217	2-3	.667	1-1	1.000	1	6	7	14	3-0	1	1	1	13	4.3	8
Larkins	1-0	18	1-2	.500	0-0		1-1	1.000	1	2	3	1	3-0	1	0	1	3	3.0	3
Wright	3-0	48	2-7	.286	0-2	.000	2-2	1.000	0	3	3	3	7-0	0	3	0	6	2.0	6
Jones	3-0	9	1-5	.200	1-3	.333	0-0		ĺ	Ō	Ĭ.	Ĭ	2-0	Ō	2	Ō	3	1.0	3
Miyem	2-0	6	1-2	.500	0-0		0-0		0	1	1	0	2-0	0	0	0	2	1.0	
LYNX	3	600	90-186	.484	8-36	.222	52-67	.776	20	78	98	69	43-0	33	45	15	240	80.0	90

ATLANTA																			
PLAYER	G-GS	MIN	FG-FGA	PCT	3FG-A	PCT	FT-FTA	PCT	OFF	DEF	REB	AST	PF-DQ	STL	TO	BLK	PTS	AVG	н
Hayes	3-2	75	15-37	.405	8-20	.400	15-15	1.000	1	3	4	4	5-0	4	5	1	53	17.7	28
Dantas	1-0	18	6-9	.667	2-2	1.000	0-0		0	0	0	0	1-0	2	0	0	14	14.0	14
Bentley (TOT)	2-0	38	10-21	.476	3-9	.333	2-2	1.000	0	1	1	5	6-0	3	4	0	25	12.5	19
Bentley (ATL)	1-0	23	8-13	.615	3-7	.429	0-0		0	1	1	2	3-0	2	3	0	19	19.0	19
McCoughtry	3-3	74	13-36	.361	3-7	.429	6-8	.750	4	12	16	6	8-0	8	4	2	35	11.7	18
Sykes	3-0	72	11-26	.423	1-12	.083	6-10	.600	1	5	6	14	5-0	3	3	2	29	9.7	14
McGee-Stafford	3-1	43	9-14	.643	0-0		2-4	.500	8	6	14	2	8-0	0	7	3	20	6.7	15
Breland	3-3	78	9-19	.474	0-0		1-2	.500	2	22	24	3	2-0	4	4	8	19	6.3	8
Williams	2-2	60	6-12	.500	0-0		0-1	.000	3	9	12	3	7-0	4	2	2	12	6.0	8
Montgomery	3-3	76	5-17	.294	1-11	.091	5-5	1.000	0	4	4	16	3-0	1	7	0	16	5.3	10
Clarendon	2-1	37	4-6	.667	0-0		0-0		Ō	3	3	2	1-0	2	0	Ō	8	4.0	4
Dietrick	2-0	10	2-4	.500	1-1	1.000	0-0		0	2	2	1	0-0	0	2	0	5	2.5	5
Billings	3-0	31	2-3	.667	0-0		2-2	1.000	3	3	6	Ô	5-0	1	2	Ō	6	2.0	4
Lucas	1-0	4	0-1	.000	0-1	.000	0-0		Ö	Ö	Ö	Ö	0-0	i	ī	Ö	Ö	0.0	Ö
DREAM	3	600	90-197	.457	19-61	.311	37-47	.787	22	70	92	53	48-0	32	40	18	236	78.7	86





WINTRUST ARENA

200 East Cermak road Chicago, IL, 60616 Phone: (312) 791-6900

SKY OFFICES

5500 W. Howard Street Skokie, IL 60077 Main: (312) 828-9550 http://sky.wnba.com/

2019 SEASON

SCORE

63-77

85-64

W/L

W

July 7 at Chicago, 7:30 p.m. August 7 at Chicago, 7:30 p.m. August 14 at Minnesota, 7:00 p.m.

LYNX HIGH

Moore, 16

Moore, 31

SERIES FACTS

SKY HIGH

Quigley, 15

Quigley, 22

Overall: 16-13 Home: 10-4 Road: 6-9 Preseason: 3-2
Overall: L1 Home: L1 Road: W1
Last Home Win: 9/1/17(110-87)
Last Home Loss: 8/14/18 (88-91)
Last Road Win: 5/18/16 (97-80)
Last Road Loss: 7/8/17 (76-100)
Lynx Largest margin of victory: 23; 9/1/17, @ Minnesota, 110-87
Lynx High Point Total: 110; 9/1/17, @ Minnesota, 110-87
Lynx Low Point Total: 58; 5/29/10, @ Minnesota, 58-73
Sky largest margin of victory: 24; 7/8/17, @ Chicago, 100-76
Sky High Point Total: 61; 5/14/17, @ Minnesota, 70-61

ATTENDANCE

6.139

6,388

TEAM INFORMATION

Principal Owner: Michael Alter
Chairman/Minority Owner: Margaret Stender
President & CEO: Adam Fox
General Manager & Head Coach: James Wade
Assistant Coaches: Carla D. Morrow, Bridget Pettis
Player Development Coach: Emre Vatansever
Strength & Conditioning Coach: Ann Crosby
Manager of Communications and Media: Kelly Kane
Television: Weigel Broadcasting Company- WClU, The U, The U too
Home Court: Wintrust Arena (10,387)
Team Colors: Sky Blue, Yellow and White
2018 Season: 23-11, 2nd in the WNBA
2018 Postseason: Did not qualify

2018 LYNX VS. SKY (1-2)

SITE

Chicago

Chicago

DATE

7/7/18

8/7/18

8/14/18	Minnes	sota	L	88-91	Mo	ore, 21	DeŠh	ields, 28	9,730										
MINNESOT	Ά																		
PLAYER	G-GS	MIN	FG-FGA	PCT	3FG-A	PCT	FT-FTA	PCT	OFF	DEF	Ri			STL	TO	BLK	PTS	AVG	HI
Moore	3-3	88	26-46	.565	11-18	.611	5-7	.714	4	10		14	4 10-1	3	/	2	68	22.7	31
Fowles	3-3	98	17-27	.630	0-0		9-14	.643	10	27			8 11-0	8	9	5	43	14.3	19
Augustus	3-3	80	16-37	.432	1-4	.250	2-2	1.000	1	6			9 2-0	1	3	1	35	11.7	14
Robinson	2-1	52	8-17	.471	0-0		0-1	.000	1	6			6 2-0	6	6	0	16	8.0	12
Zandalasini	3-2	63	8-20	.400	4-7	.571	4-5	.800	1	5			2 4-0	3	5	1	24	8.0	11
Wright	3-1	67	9-17	.529	3-6	.500	2-3	.667	1	6			0 8-0	2	6	1	23	7.7	12
Whalen	2-1	35	2-8	.250	2-4	.500	2-2	1.000	1	2			5 0-0	2	2	0	8	4.0	6
Colson	1-0	6	1-4	.250	0-2	.000	1-2	.500	1	1		2	2 2-0	0	1	1	3	3.0	3
Brunson	1-1	23	1-8	.125	0-2	.000	0-0		5	2		7	4 1-0	1	4	1	2	2.0	2
Fagbenle	3-0	30	2-8	.250	0-0		1-2	.500	5	1		6	0 1-0	2	4	0	5	1.7	3
Jones	3-0	18	2-11	.182	1-8	.125	0-0		1	3		4	0 1-0	0	2	0	5	1.7	5
Larkins	2-0	32	1-3	.333	0-0		0-0		2	5		7	0 2-0	2	2	0	2	1.0	2
Miyem	2-0	6	1-4	.250	0-3	.000	0-0		0	1		1	1 2-0	0	0	0	2	1.0	2
Kizer	1-0	1	0-1	.000	0-0		0-0		0	1		1	0 0-0	0	0	0	0	0.0	0
LYNX	3	600	94-211	.445	22-54	.407	26-38	.684	33	76	10	9 6	1 46-1	30	54	12	236	78.7	88
CHICAGO																			
PLAYER	G-GS	MIN	FG-FGA	PCT	3FG-A	PCT	FT-FTA	PCT	OFF	DEF	REB	AST	PF-DQ	STL	TO	BLK	PTS	AVG	
Quigley	3-3	88	17-35	.486	9-17	.529	7-8	.875	0	4	4	7	2-0	6	5	1	50	16.7	
DeShields	3-3	80	16-30	.533	6-8	.750	7-9	.778	1	13	14	5	5-0	8	8	2	45	15.0	
Vandersloot	3-3	96	15-30	.500	6-14	.429	3-4	.750	1	13	14	26	10-0	2	11	1	39	13.0	
Parker	3-1	65	12-24	.500	0-2	.000	2-6	.333	6	12	18	2	7-0	3	4	2	26	8.7	
Williams	3-2	69	10-22	.455	0-4	.000	4-4	1.000	3	11	14	4	2-0	3	6	0	24	8.0	
Copper	3-0	51	6-17	.353	2-3	.667	7-7	1.000	1	9	10	2	1-0	2	4	0	21	7.0	
Coates	3-0	37	4-6	.667	0-0		2-4	.500	2	6	8	5	5-0	2	2	0	10	3.3	
Dolson	3-3	79	3-17	.176	0-2	.000	2-2	1.000	1	4	5	4	9-0	1	6	1	8	2.7	
Harper	3-0	26	3-10	.300	1-3	.333	0-0		1	3	4	2	2-0	2	1	0	7	2.3	
Montgomery	1-0	8	1-1	1.000	0-0		0-0		0	2	2	0	0-0	0	1	0	2	2.0	
Ndour	1-0	2	0-0		0-0		0-0		0	0	0	0	0-0	0	0	0	0	0.0	
SKY	3	600	87-192	.453	24-53	.453	34-44	.773	16	77	93	57	43-0	29	50	7	232	77.3	





MOHEGAN SUN ARENA

1 Mohegan Sun Boulevard Uncasville, CT 06382 Phone: (860) 862-4000 Fax: (860) 862-4010

2019 SEASON

June 14 at Minnesota, 7:00 P.M. July 6 at Connecticut, 1:00 P.M. August 9 at Minnesota, 7:00 P.M.

SERIES FACTS

Overall: 20-21 Home: 12-8 Road: 8-13 Preseason: 2-5 Overall: L1 Home: L1 Road: W1 Last Home Win: 5/23/17 (80-78) Last Home Loss: 7/15/18 (64-83) Last Road Win: 5/26/17 (82-68 Last Road Loss: 8/17/18 (79-96) Lynx Largest Margin of Victory: 23; 7/9/11, @ Minnesota, 90-67 Lynx High Point Total: 111; 8/3/10, @ Minnesota, 111-103 (OT) Lynx Low Point Total: 49; 7/21/01, @ Orlando, 71-49 Sun Largest Margin of Victory: 29; 8/16/11, @ Connecticut, 108-79 Sun High Point Total: 108; 8/16/11, @ Connecticut, 108-79 Sun Low Point Total: 52; 7/22/04, @ Connecticut, 68-52 (*Includes results as Orlando Miracle)

TEAM INFORMATION

Ownership: The Mohegan Tribe Chief Executive Officer: Mitchell Etess Vice President: Amber Cox Head Coach & General Manager: Curt Miller Assistant Coaches: Brandi Poole, Chris Koclanes Head Athletic Trainer: Rosemary Ragle Strength & Conditioning Coach: Tim Yuhas Corporate Communications & Community Relations Manager: Jen Hildebrand Radio: www.connecticutsun.com (webcast) Home Court: Mohegan Sun Arena (9,318) Team Colors: Navy, Dark Red, Yellow, White 2018 Season: 21-13, Fourth in WNBA 2018 Postseason: Lost in the second round to Phoenix (96-86)

All-Time Record (Founded): 360-312 (1999 — 2002 Orlando Miracle)

2018 LYNX VS. SUN (0-3)

DATE 6/9/18 7/15/18 8/17/18	SITE Connecticut Minnesota Connecticut	W/L L L L	SCORE 75-89 64-83 79-96	LYNX HIGH Fowles, 20 Fowles, 12 Fowles, 25	SUN HIGH Williams, 22 Tuck, 15 J. Jones, 26	ATTENDANCE 6,771 9,234 7,089

	1																		
PLAYER	G-GS	MIN	FG-FGA	PCT	3FG-A	PCT	FT-FTA	PCT	OFF	DEF	REB	AST	PF-DQ	STL	TO	BLK	PTS	AVG	HI
Fowles	3-3	88	24-39	.615	0-0		9-13	.692	11	19	30	6	7-0	1	7	2	57	19.0	25
Moore	3-3	85	13-42	.310	4-17	.235	4-5	.800	1	12	13	10	8-0	7	5	2	34	11.3	17
Zandalasini	3-1	65	7-17	.412	1-7	.143	10-10	1.000	1	5	6	7	10-1	0	3	0	25	8.3	11
Jones	3-0	44	9-17	.529	5-12	.417	1-3	.333	0	2	2	5	3-0	0	3	0	24	8.0	9
Augustus	3-3	67	9-23	.391	0-3	.000	2-3	.667	0	2	2	7	3-0	1	2	0	20	6.7	12
Miyem	2-0	25	5-13	.385	1-2	.500	0-0		2	1	3	1	1-0	0	0	1	11	5.5	6
Whalen	3-2	50	7-18	.389	0-6	.000	0-0		0	5	5	3	7-0	3	3	0	14	4.7	8
Brunson	1-1	14	1-1	1.000	1-1	1.000	1-2	.500	1	1	2	0	0-0	0	0	0	4	4.0	4
Colson	1-0	11	2-3	.667	0-0		0-0		0	0	0	2	0-0	0	3	0	4	4.0	4
Wright	3-1	66	5-15	.333	1-4	.250	0-0		2	5	7	6	10-0	0	7	1	11	3.7	5
Fagbenle	2-1	42	2-7	.286	0-0		1-2	.500	3	4	7	5	4-0	2	1	1	5	2.5	5
Robinson	2-0	18	2-5	.400	1-2	.500	0-0		Ö	4	4	ĺ	2-0	ō	3	Ó	5	2.5	3
Larkins	2-0	21	1-2	.500	0-0		2-2	1.000	0	2	2	1	3-0	1	3	1	4	2.0	2
Kizer	1-0	5	0-0		0-0		0-0		1	2	3	Ò	1-0	i	Ô	0	Ó	0.0	0
111201		Ü	0 0		0 0		0 0			-	Ü	Ü			· ·	· ·	Ü	0.0	o
LYNX	3	600	87-202	.431	14-54	.259	30-40	.750	22	64	86	54	59-1	16	41	8	218	72.7	79
PHOENIX																			
	G-GS	MIN	FG-FGA	PCT	3FG-A	PCT	FT-FTA	PCT	OFF	DEF	REB	AST	PF-DQ	STL	то	BLK	PTS	AVG	н
PLAYER J. Jones	3-2	69	16-25	.640	9-15	.600	7-9	.778	3	9	12	AST 1	8-0	STL 0	TO 4	5	48	16.0	26
J. Jones C. Williams	3-2 3-3	69 81	16-25 20-39	.640 .513	9-15 2-3	.600 .667	7-9 3-4	.778 .750	3	9 16	12 20	1 7	8-0 2-0	0 1	_	5 0	48 45	16.0 15.0	26 22
J. Jones C. Williams J. Thomas	3-2 3-3 3-3	69 81 87	16-25 20-39 14-34	.640 .513 .412	9-15 2-3 1-8	.600 .667 .125	7-9 3-4 9-10	.778	3 4 3	9	12 20 11	1 7 15	8-0 2-0 1-0	0 1 3	4 5 7	5 0 0	48 45 38	16.0 15.0 12.7	26 22 18
J. Jones C. Williams J. Thomas Stricklen	3-2 3-3 3-3 3-2	69 81 87 58	16-25 20-39 14-34 10-21	.640 .513 .412 .476	9-15 2-3 1-8 7-15	.600 .667	7-9 3-4 9-10 0-0	.778 .750 .900	3	9 16 8 7	12 20 11 7	1 7 15 1	8-0 2-0 1-0 4-0	0 1 3 2	_	5 0	48 45 38 27	16.0 15.0 12.7 9.0	26 22 18 11
J. Jones C. Williams J. Thomas Stricklen A. Thomas	3-2 3-3 3-3 3-2 3-3	69 81 87 58 87	16-25 20-39 14-34 10-21 11-20	.640 .513 .412 .476 .550	9-15 2-3 1-8 7-15 0-0	.600 .667 .125 .467	7-9 3-4 9-10 0-0 5-10	.778 .750 .900 	3 4 3 0 7	9 16 8 7 18	12 20 11 7 25	1 7 15 1 14	8-0 2-0 1-0 4-0 6-0	0 1 3 2 5	4 5 7 0 5	5 0 0 0	48 45 38 27 27	16.0 15.0 12.7 9.0 9.0	26 22 18 11 18
J. Jones C. Williams J. Thomas Stricklen A. Thomas Tuck	3-2 3-3 3-3 3-2 3-3 3-0	69 81 87 58 87 42	16-25 20-39 14-34 10-21 11-20 7-15	.640 .513 .412 .476 .550 .467	9-15 2-3 1-8 7-15 0-0 4-7	.600 .667 .125 .467	7-9 3-4 9-10 0-0 5-10 3-4	.778 .750 .900 .500 .750	3 4 3 0 7 3	9 16 8 7 18 4	12 20 11 7 25 7	1 7 15 1 14 3	8-0 2-0 1-0 4-0 6-0 2-0	0 1 3 2	4 5 7 0 5 3	5 0 0	48 45 38 27 27 21	16.0 15.0 12.7 9.0 9.0 7.0	26 22 18 11 18 15
J. Jones C. Williams J. Thomas Stricklen A. Thomas Tuck Ogwumike	3-2 3-3 3-3 3-2 3-3 3-0 2-2	69 81 87 58 87 42 40	16-25 20-39 14-34 10-21 11-20 7-15 6-14	.640 .513 .412 .476 .550 .467 .429	9-15 2-3 1-8 7-15 0-0 4-7 0-0	.600 .667 .125 .467 .571	7-9 3-4 9-10 0-0 5-10 3-4 1-3	.778 .750 .900 .500 .750 .333	3 4 3 0 7	9 16 8 7 18 4 8	12 20 11 7 25	1 7 15 1 14 3 0	8-0 2-0 1-0 4-0 6-0 2-0 8-0	0 1 3 2 5	4 5 7 0 5	5 0 0 1 0	48 45 38 27 27 21 13	16.0 15.0 12.7 9.0 9.0 7.0 6.5	26 22 18 11 18 15
J. Jones C. Williams J. Thomas Stricklen A. Thomas Tuck Ogwumike Bentley	3-2 3-3 3-3 3-2 3-3 3-0 2-2 1-0	69 81 87 58 87 42 40	16-25 20-39 14-34 10-21 11-20 7-15 6-14 2-8	.640 .513 .412 .476 .550 .467 .429	9-15 2-3 1-8 7-15 0-0 4-7 0-0 0-2	.600 .667 .125 .467 .571 	7-9 3-4 9-10 0-0 5-10 3-4 1-3 2-2	.778 .750 .900 .500 .750 .333 1.000	3 4 3 0 7 3	9 16 8 7 18 4	12 20 11 7 25 7	1 7 15 1 14 3 0 3	8-0 2-0 1-0 4-0 6-0 2-0 8-0 3-0	0 1 3 2 5 0 1	4 5 7 0 5 3 2	5 0 0 1 0 1	48 45 38 27 27 21 13 6	16.0 15.0 12.7 9.0 9.0 7.0 6.5 6.0	26 22 18 11 18 15 11 6
J. Jones C. Williams J. Thomas Stricklen A. Thomas Tuck Ogwumike Bentley Clarendon (TOT	3-2 3-3 3-3 3-2 3-3 3-0 2-2 1-0 7) 4-1	69 81 87 58 87 42 40 15 76	16-25 20-39 14-34 10-21 11-20 7-15 6-14 2-8 10-16	.640 .513 .412 .476 .550 .467 .429 .250 .625	9-15 2-3 1-8 7-15 0-0 4-7 0-0 0-2 0-1	.600 .667 .125 .467 .571 .000	7-9 3-4 9-10 0-0 5-10 3-4 1-3 2-2 4-5	.778 .750 .900 .500 .750 .333 1.000 .800	3 4 3 0 7 3	9 16 8 7 18 4 8 0 6	12 20 11 7 25 7	1 7 15 1 14 3 0 3	8-0 2-0 1-0 4-0 6-0 2-0 8-0 3-0 1-0	0 1 3 2 5 0 1 1 5	4 5 7 0 5 3 2 1 2	5 0 0 1 0 1 0	48 45 38 27 27 21 13 6 24	16.0 15.0 12.7 9.0 9.0 7.0 6.5 6.0 6.0	26 22 18 11 18 15 11 6 14
J. Jones C. Williams J. Thomas Stricklen A. Thomas Tuck Ogwumike Bentley Clarendon (TOT	3-2 3-3 3-3 3-2 3-3 3-0 2-2 1-0 7) 4-1 2-0	69 81 87 58 87 42 40 15 76 39	16-25 20-39 14-34 10-21 11-20 7-15 6-14 2-8 10-16 6-10	.640 .513 .412 .476 .550 .467 .429 .250 .625	9-15 2-3 1-8 7-15 0-0 4-7 0-0 0-2 0-1 0-1	.600 .667 .125 .467 .571 .000 .000	7-9 3-4 9-10 0-0 5-10 3-4 1-3 2-2 4-5 4-5	.778 .750 .900 .500 .750 .333 1.000 .800	3 4 3 0 7 3 6 0 1	9 16 8 7 18 4 8 0 6 3	12 20 11 7 25 7	1 7 15 1 14 3 0 3 12	8-0 2-0 1-0 4-0 6-0 2-0 8-0 3-0 1-0	0 1 3 2 5 0 1	4 5 7 0 5 3 2 1 2 2	5 0 0 1 0 1 0 0	48 45 38 27 27 21 13 6 24 16	16.0 15.0 12.7 9.0 9.0 7.0 6.5 6.0 6.0 8.0	26 22 18 11 18 15 11 6 14
J. Jones C. Williams J. Thomas Stricklen A. Thomas Tuck Ogwumike Bentley Clarendon (TOT Clarendon (CT) Banham	3-2 3-3 3-3 3-2 3-3 3-0 2-2 1-0 4-1 2-0 3-0	69 81 87 58 87 42 40 15 76 39 37	16-25 20-39 14-34 10-21 11-20 7-15 6-14 2-8 10-16 6-10 4-7	.640 .513 .412 .476 .550 .467 .429 .250 .625 .600	9-15 2-3 1-8 7-15 0-0 4-7 0-0 0-2 0-1 0-1 3-5	.600 .667 .125 .467 .571 .000	7-9 3-4 9-10 0-0 5-10 3-4 1-3 2-2 4-5 4-5	.778 .750 .900 .500 .750 .333 1.000 .800 .800	3 4 3 0 7 3 6 0 1 1	9 16 8 7 18 4 8 0 6 3	12 20 11 7 25 7	1 7 15 1 14 3 0 3	8-0 2-0 1-0 4-0 6-0 2-0 8-0 3-0 1-0 0-0 5-0	0 1 3 2 5 0 1 1 5 3 1	4 5 7 0 5 3 2 1 2 2 2	5 0 0 1 0 1 0	48 45 38 27 27 21 13 6 24 16	16.0 15.0 12.7 9.0 9.0 7.0 6.5 6.0 6.0 8.0 5.0	26 22 18 11 18 15 11 6 14
J. Jones C. Williams J. Thomas Stricklen A. Thomas Tuck	3-2 3-3 3-3 3-2 3-3 3-0 2-2 1-0 7) 4-1 2-0	69 81 87 58 87 42 40 15 76 39	16-25 20-39 14-34 10-21 11-20 7-15 6-14 2-8 10-16 6-10	.640 .513 .412 .476 .550 .467 .429 .250 .625	9-15 2-3 1-8 7-15 0-0 4-7 0-0 0-2 0-1 0-1	.600 .667 .125 .467 .571 .000 .000	7-9 3-4 9-10 0-0 5-10 3-4 1-3 2-2 4-5 4-5 4-4	.778 .750 .900 .500 .750 .333 1.000 .800	3 4 3 0 7 3 6 0 1	9 16 8 7 18 4 8 0 6 3	12 20 11 7 25 7 14 0 7	1 7 15 1 14 3 0 3 12	8-0 2-0 1-0 4-0 6-0 2-0 8-0 3-0 1-0	0 1 3 2 5 0 1 1 5	4 5 7 0 5 3 2 1 2 2	5 0 0 1 0 1 0 0	48 45 38 27 27 21 13 6 24 16	16.0 15.0 12.7 9.0 9.0 7.0 6.5 6.0 6.0 8.0	26 22 18 11 18 15 11 6 14
J. Jones C. Williams J. Thomas Stricklen A. Thomas Tuck Ogwumike Bentley Clarendon (TOT Clarendon (CT) Banham	3-2 3-3 3-3 3-2 3-3 3-0 2-2 1-0 4-1 2-0 3-0	69 81 87 58 87 42 40 15 76 39 37	16-25 20-39 14-34 10-21 11-20 7-15 6-14 2-8 10-16 6-10 4-7	.640 .513 .412 .476 .550 .467 .429 .250 .625 .600	9-15 2-3 1-8 7-15 0-0 4-7 0-0 0-2 0-1 0-1 3-5	.600 .667 .125 .467 .571 .000 .000	7-9 3-4 9-10 0-0 5-10 3-4 1-3 2-2 4-5 4-5 4-4 4-4 2-2	.778 .750 .900 .500 .750 .333 1.000 .800 .800	3 4 3 0 7 3 6 0 1 1	9 16 8 7 18 4 8 0 6 3	12 20 11 7 25 7 14 0 7	1 7 15 1 14 3 0 3 12	8-0 2-0 1-0 4-0 6-0 2-0 8-0 3-0 1-0 0-0 5-0	0 1 3 2 5 0 1 1 5 3 1	4 5 7 0 5 3 2 1 2 2 2	5 0 0 1 0 1 0 0	48 45 38 27 27 21 13 6 24 16	16.0 15.0 12.7 9.0 9.0 7.0 6.5 6.0 6.0 8.0 5.0	26 22 18 11 18 15 11 6 14 14
J. Jones C. Williams J. Thomas Stricklen A. Thomas Tuck Ogwumike Bentley Clarendon (TOT Clarendon (CT) Banham B. Jones	3-2 3-3 3-3 3-2 3-3 3-0 2-2 1-0 4-1 2-0 3-0 3-0	69 81 87 58 87 42 40 15 76 39 37 26	16-25 20-39 14-34 10-21 11-20 7-15 6-14 2-8 10-16 6-10 4-7 1-3	.640 .513 .412 .476 .550 .467 .429 .250 .625 .600 .571	9-15 2-3 1-8 7-15 0-0 4-7 0-0 0-2 0-1 3-5 0-0	.600 .667 .125 .467 .571 .000 .000 .000	7-9 3-4 9-10 0-0 5-10 3-4 1-3 2-2 4-5 4-5 4-4	.778 .750 .900 .500 .750 .333 1.000 .800 .800 1.000	3 4 3 0 7 3 6 0 1 1 0 2	9 16 8 7 18 4 8 0 6 3	12 20 11 7 25 7 14 0 7 4 3	1 7 15 1 14 3 0 3 12 10 2	8-0 2-0 1-0 4-0 6-0 2-0 8-0 3-0 1-0 0-0 5-0 6-0	0 1 3 2 5 0 1 1 5 3 1	4 5 7 0 5 3 2 1 2 2 2	5 0 0 1 0 1 0 0 0 0	48 45 38 27 27 21 13 6 24 16 15 6	16.0 15.0 12.7 9.0 9.0 7.0 6.5 6.0 6.0 8.0 5.0 2.0	26 22 18 11 18 15 11 6 14 14 11





COLLEGE PARK CENTER

600 S. Center Street, Arlington, TX 76019 Phone: (817) 272-5584

WINGS OFFICES

JP Morgan Chase Bank Tower 500 E Border Street Suite 250 Arlington, Texas 76010 Main: (817) 469-9464

2018 SEASON

June 1 at Dallas, 7:00 P.M. June 30 at Dallas, 3:00 P.M. August 22 at Minnesota, 7:00 P.M.

SERIES FACTS

Overall: 42-13 Home: 23-5 Road: 19-8 Preseason: 4-1
Overall: W11 Home: W5 Road: W16
Last Home Win: 6/19/18 (91-83)
Last Home Loss: 6/21/15 (78-86)
Last Road Win: 7/1/18 (76-72)
Last Road Loss: 6/4/10 (79-92)
Lynx Largest Margin of Victory: 37; 7/9/16, @ Minnesota, 93-56
Lynx High Point Total: 107; 7/10/12, @ Tulsa, 107-86

Lynx Low Point Total: 56; 8/4/99, @ Detroit, 56-59 Wings Largest Margin of Victory: 13; 6/4/10, @ Tulsa, 92-79 Wings High Point Total: 98; 6/20/08, @ Detroit, 98-93 (0T) Wings Low Point Total: 51; 6/12/99, @ Minnesota, 51-68

(*Includes results as Detriot Shock, Tulsa Shock)

TEAM INFORMATION

Owners: Bill Cameron & Chris Christian
President & Chief Executive Officer: Mary O'Connor
General Manager: Greg Bibb
Head Coach: Brian Agler
Assistant Coaches: Erin Phillips, Crystal Robinson
Director of Player Development: Bryce Agler
Head Athletic Trainer: Allison Russell
Strength & Conditioning Coach: Danny Wardell
Director of Communucation: Sterling Randle
Home Court: College Park Center (7,000)
Team Colors: Dark Blue, Lime Green, White
2018 Season: 15-19, Eighth in WNBA
2018 Postseason: Lost to Phoenix in the First Round (101-83)
All-Time Record (Founded): 311-391 (1998 - 2009 Detroit Shock; 2010-2015

2018	LYNX	/S. WIN	GS	(3-0)
------	------	---------	----	-------

DATE	SITE	W/L	SCORE	LYNX HIGH	SHOCK HIGH	ATTENDANCE
5/23/18	Minnesota	W	76-68	Fowles, 23	Cambage, 14	7,834
6/19/18	Minnesota	W	91-83	Moore, 21	Diggins-Smith, 17	8,023
7/1/18	Dallas	W	76-72	Moore, 26	Diggins-Smith, 16	4,448

MINNESOTA	A																		
PLAYER	G-GS	MIN	FG-FGA	PCT	3FG-A	PCT	FT-FTA	PCT	OFF	DEF	REB	AST	PF-DQ	STL	TO	BLK	PTS	AVG	н
Moore	3-3	100	22-59	.373	3-14	.214	12-15	.800	5	12	17	10	5-0	6	2	2	59	19.7	26
Fowles	3-3	98	20-38	.526	0-0		16-19	.842	14	32	46	3	11-0	13	7	4	56	18.7	23
Augustus	3-3	81	17-34	.500	2-5	.400	4-8	.500	1	7	8	8	2-0	3	6	2	40	13.3	16
Robinson	2-0	37	3-10	.300	0-0		13-13	1.000	0	1	1	4	5-0	2	2	0	19	9.5	15
Brunson	3-3	92	7-23	.304	2-5	.400	7-10	.700	4	17	21	8	5-0	3	4	3	23	7.7	9
Zandalasini	3-0	34	4-8	.500	2-4	.500	2-2	1.000	1	3	4	1	7-0	0	1	0	12	4.0	5
Kizer	2-0	16	1-5	.200	0-1	.000	4-7	.571	1	2	3	2	2-0	0	1	0	6	3.0	6
Jones	3-0	31	3-12	.250	0-3	.000	2-2	1.000	0	4	4	7	5-0	1	3	0	8	2.7	6
Fagbenle	2-0	7	2-3	.667	0-0		1-1	1.000	2	1	3	0	2-0	0	1	0	5	2.5	5
Wright	3-0	38	3-7	.429	0-2	.000	1-1	1.000	1	2	3	1	4-0	0	4	0	7	2.3	3
Whalen	3-3	59	2-11	.182	1-4	.250	0-0		1	2	3	14	3-0	0	5	0	5	1.7	3
Miyem	2-0	8	1-1	1.000	1-1	1.000	0-0		0	0	0	0	1-0	1	2	0	3	1.5	3
LYNX	3	600	85-211	.403	11-39	.282	62-78	.795	30	83	113	58	52-0	29	42	11	243	81.0	91

DALLAS																			
PLAYER	G-GS	MIN	FG-FGA	PCT	3FG-A	PCT	FT-FTA	PCT	OFF	DEF	REB	AST	PF-DQ	STL	TO	BLK	PTS	AVG	н
Diggins-Smith	3-3	103	14-38	.368	8-22	.364	9-12	.750	0	6	6	21	8-0	5	11	2	45	15.0	17
Cambage	3-3	79	18-35	.514	0-1	.000	8-10	.800	4	22	26	9	10-0	3	5	5	44	14.7	16
Thornton	3-2	91	14-26	.538	5-12	.417	1-3	.333	3	13	16	9	7-0	4	4	1	34	11.3	12
Gray	3-3	80	8-28	.286	2-13	.154	9-10	.900	1	5	6	5	4-0	2	9	2	27	9.0	15
Powers	2-0	36	4-10	.400	1-3	.333	6-8	.750	1	6	7	3	5-0	0	4	0	15	7.5	8
Christmas-Kelly	1-1	25	3-8	.375	1-3	.333	0-2	.000	1	3	4	1	5-0	0	2	0	7	7.0	7
Stevens	3-1	60	8-22	.364	2-10	.200	0-1	.000	1	12	13	3	6-0	2	6	3	18	6.0	9
Davis	2-1	34	3-14	.214	1-4	.250	3-4	.750	2	1	3	1	5-0	0	3	0	10	5.0	5
George	1-0	14	2-2	1.000	1-1	1.000	0-0		0	4	4	1	2-0	0	1	0	5	5.0	5
Johnson	2-1	45	3-13	.231	0-3	.000	2-2	1.000	3	9	12	4	4-0	1	2	3	8	4.0	4
Romero	2-0	15	2-2	1.000	0-0		2-2	1.000	1	0	1	1	3-0	0	1	0	6	3.0	6
Chong	1-0	14	1-3	.333	0-0		0-0		0	0	0	1	2-0	0	1	0	2	2.0	2
Lewis	1-0	3	1-2	.500	0-0		0-0		1	0	1	0	0-0	0	0	0	2	2.0	2
Lucas (TOT)	1-0	4	0-1	.000	0-1	.000	0-0		0	0	0	0	0-0	1	1	0	0	0.0	0
WINGS	3	600	81-203	.399	21-72	.292	40-54	.741	18	81	99	59	61-0	17	52	16	223	74.3	83





BANKERS LIFE FIELDHOUSE

125 S. Pennsylvania Street Indianapolis, IN 46204 Main: (317) 917-2500 Fax: (317) 917-2799 Website: http://fever.wnba.com

2019 SEASON

June 25 @ Indiana, 6:00 P.M. August 3 @ Indiana, 6:00 P.M. September 1 @ Minnesota. 6:00 P.M.

SERIES FACTS

Overall: 25-14 Home: 13-7 Road: 12-7 Preseason: 3-2 Playoffs: 4-5 Overall: W2 Home: W1 Road: W2 Last Home Win: 7/18/18 (89-65) Last Home Loss: 7/3/18 (59-71) Last Road Win: 7/11/18 (87-65) Last Road Loss: 8/6/17 (82-84) Lynx Largest Margin of Victory: 59; 8/18/17, at Minnesota, 111-52 Lynx High Point Total: 51: 6/6/10 at Minnesota, 111-52 Lynx Low Point Total: 51: 6/6/10 at Minnesota, 111-59

Lynx High Point Total: 111; 8/18/17, at Minnesota, 111-52 Lynx Low Point Total: 51; 6/6/10, at Minnesota, 51-89 Fever Largest Margin of Victory: 38; 6/6/10, at Minnesota, 99-51 Fever High Point Total: 91; 8/13/09, at Minnesota, 91-81 Fever Low Point Total: 45; 7/19/05, at Minnesota, 45-66

TEAM INFORMATION

Owner: Herbert Simon
President and Chief Operating Officer: Allison Barber
Vice President of Fever Basketball Operations: Tamika Catchings
Head Coach/General Manager: Pokey Chatman
Assistant Coaches: Jessica Miller, Christie Sides
Strength-and-Conditioning Coach: Chase Campbell
Player Development Coach: Tully Bevilaqua
Head Athletic Trainer: Todd Champlin
Director of Media Relations: Kevin Messenger
Television: Fox Sports Indiana, WISH-TV/MyIndy-TV 23

Radio: 1070 The Fan Home Court: Bankers Life Fieldhouse (9,643)

Team Colors: Nacy, Gold, Red, White 2018 Season: 6-28; 12th in the WNBA 2018 Postseason: Did not qualify All-Time Record (Founded): 316-324 (2000)

2018 LYNX V	S. FEVER (2-1)					
DATE	SITE	W/L	SCORE	LYNX HIGH	FEVER HIGH	ATTENDANCE
7/3/18	Minnesota	L	59-71	Brunson, 13	Achonwa, 17	8,632
7/11/18	Indiana	W	87-65	Fowles, 20	Wheeler, 12	10,006
7/18/18	Minnesota	W	89-65	Fowles, 30	Dupree, 20	17,933

7710710	miniooota		00 00	1011100	, 00	Биріс	,0, 20	11,000											
MINNESOTA																			
PLAYER	G-GS	MIN	FG-FGA	PCT	3FG-A	PC		PCT	OFF	DEF	REB	AST	PF-DQ	STL	TO	BLK	PTS	AVG	н
Fowles	3-3	93	25-37	.676	0-0		0 11	.727	10	24	34	7	9-0	1	10	6	58	19.3	30
Moore	3-3	90	13-38	.342	2-12	.167		.769	3	12	15	9	6-0	5	5	1	38	12.7	19
Augustus	3-3	74	13-24	.542	4-10	.400		.500	0	8	8	6	3-0	0	3	0	31	10.3	13
Robinson	2-0	45	7-11	.636	2-4	.500) 4-5	.800	0	3	3	6	5-0	1	1	0	20	10.0	15
Zandalasini	2-0	31	5-16	.313	3-6	.500		1.000	0	2	2	2	1-0	0	2	0	15	7.5	10
Brunson	2-2	52	4-12	.333	2-5	.400	3-5	.600	5	12	17	7	6-0	1	4	0	13	6.5	13
Fagbenle	3-0	27	7-10	.700	0-0		20	.400	5	4	9	3	4-0	1	0	1	16	5.3	10
Wright	3-0	49	5-9	.556	3-5	.600	2-3	.667	1	4	5	7	5-0	1	1	0	15	5.0	6
Larkins	1-0	24	2-6	.333	0-0				1	5	6	8	1-0	2	0	0	4	4.0	4
Jones	3-0	27	3-11	.273	3-9	.333	3 2-2	1.000	1	2	3	2	3-0	0	1	0	11	3.7	8
Whalen	3-3	51	3-10	.300	0-2	.000	5-6	.833	3	5	8	9	3-0	1	4	1	11	3.7	6
Miyem	3-1	33	1-10	.100	0-3	.000) 1-1	1.000	1	2	3	3	1-0	1	0	1	3	1.0	3
Kizer	1-0	5	0-0		0-0		- 0-0		0	1	1	0	1-0	0	1	0	0	0.0	0
LYNX	3	600	88-194	.454	19-56	.339	40-55	.727	30	84	114	69	48-0	14	33	10	235	78.3	89
INDIANA																			
PLAYER	G-GS	MIN	FG-FGA	PCT	3FG-A	PCT F	Г-FTА	PCT	OFF	DEF	REB	AST	PF-DQ	STL	то	BLK	PTS	AVG	н
Achonwa	3-3	77	15-20	.750	0-0		6-7	.857	5	13	18	4	12-0	3	0	3	36	12.0	17
Dupree	3-3	96	14-37	.378	0-0		6-7	.857	3	16	19	3	5-0	1	3	0	34	11.3	20
K. Mitchell	3-2	70	9-28	.321	3-13	.231	5-6	.833	0	4	4	10	6-0	2	7	0	26	8.7	11
Wheeler	3-1	55	10-27	.370	0-2	.000	3-4	.750	2	8	10	11	7-0	5	1	0	23	7.7	12
Pondexter (TOT)	5-1	84	12-38	.316	1-3		10-11	.909	2	9	11	6	8-0	2	5	0	35	7.0	12
Pondexter (IND)	3-1	71	12-36	.333	1-3	.333	6-7	.857	2	7	9	5	6-0	1	4	0	31	10.3	12
Vivians	3-3	97	7-21	.333	4-10	.400	0-0		1	6	7	2	8-0	3	4	0	18	6.0	13
T. Mitchell	3-2	51	5-14	.357	1-2	.500	5-6	.833	1	6	7	4	3-0	1	4	1	16	5.3	9
McCall	3-0	24	4-8	.500	0-0		1-1	1.000	3	3	6	0	1-0	0	0	1	9	3.0	5
Alexander	3-0	32	3-4	.750	0-0		0-0		0	7	7	0	7-0	1	1	2	6	2.0	6
Taylor	3-0	16	1-3	.333	0-1	.000	0-0		1	1	2	1	1-0	0	1	0	2	0.7	2
				000	0.0		0 0		_	-		_	3-0	0		Λ	•		0
Mavunga	2-0	12	0-1	.000	0-0		0-0		2	1	3	0	3-0	0	2	U	0	0.0	U





MANDALAY BAY EVENTS CENTER

3950 S Las Vegas Blvd, Las Vegas, NV 89109

2019 SEASON

June 16 at Minnesota, 6:00 P.M. July 21 at Las Vegas, 5:00 P.M. August 25 at Minnesota, 6:00 P.M.

Website: http://aces.wnba.com

SERIES FACTS

Overall: 53-22 Home: 32-6 Road: 21-16 Playoffs: 4-1 Preseason: 1-2 Current Streak: W1 Home: L1 Road: W7 Last Home Win: 6/25/17 (87-78) Last Home Loss: 7/13/18 (77-85) Last Road Win: 8/9/18 (89-73) Last Road Loss: 8/15/14 (76-92) Lynx Largest Margin of Victory: 27; 7/25/03, at Minnesota, 81-54 Lynx High Point Total: 96; 8/28/12, at Minnesota, 90-78 Lynx Low Point Total: 44; 5/26/04, at San Antonio, 44-56 Aces Largest Margin of Victory: 31; 7/5/02, at Utah, 87-56 Aces High Point Total: 99; 9/23/12, at San Antonio, 84-99 Aces Low Point Total: 47; 6/3/04, at Minnesota, 47-55

(*Includes results as Utah Starzz and San Antonio Stars)

TEAM INFORMATION

Ownership Group: MGM Resorts International President of Basketball Operations/Head Coach: Bill Laimbeer Assistant Coaches: Vickie Johnson, Kelly Schumacher Assistant General Manager/Strength Coach: Laura Ramus Director of Media Relations: John Maxwell Television: N/A

Radio: N/A

Home Court: Mandalay Bay Events Center (12,000) Team Colors: Red, Black and White

2018 Season: 14-20; 9th in WNBA 2018 Postseason: Did not qualify

All-Time Record (Founded): 297-399 (1997-2002-Utah Jazz; 2003-2013 San Antonio Silver Stars; 2014-2017 San Antonio Stars; 2018- Present Las Vegas Aces)

2018 LYNX VS. ACES (2-1)

DATE SITE W/L SCORE LYNX HIGH STARS HIGH ATTENDANCE	
6/24/18 Las Vegas W 88-73 Moore, 23 McBride, 18 4,816	
7/13/18 Minnesota L 77-85 Whalen, 22 McBride, 24 9,813	
8/9/18 Las Vegas W 89-73 Moore, 34 Wilson, 18 4,497	

MINNESOTA																			
PLAYER	G-GS	MIN	FG-FGA	PCT	3FG-A	PCT	FT-FTA	PCT	OFF	DEF	REB	AST	PF-DQ	STL	то	BLK	PTS	AVG	н
Moore	3-3	103	25-51	.490	9-18	.500	10-11	.909	3	11	14	11	3-0	8	2	2	69	23.0	34
Whalen	2-2	51	8-16	.500	3-4	.750	7-7	1.000	0	10	10	14	2-0	1	4	0	26	13.0	22
Fowles	3-3	98	15-30	.500	0-0		7-11	.636	10	36	46	4	9-0	4	5	5	37	12.3	20
Augustus	3-3	82	16-33	.485	2-8	.250	2-3	.667	0	3	3	8	4-0	1	4	0	36	12.0	14
Brunson	1-1	30	5-5	1.000	1-1	1.000	0-0		1	5	6	3	5-0	1	1	0	11	11.0	11
Larkins	1-0	20	4-6	.667	0-0		0-0		1	1	2	3	3-0	0	0	0	8	8.0	8
Zandalasini	3-1	53	8-21	.381	1-8	.125	1-2	.500	2	4	6	2	7-0	1	4	0	18	6.0	8
Wright	3-0	67	7-19	.368	2-9	.222	0-2	.000	2	7	9	7	11-0	5	5	0	16	5.3	16
Robinson	3-1	40	7-17	.412	0-4	.000	1-2	.500	0	2	2	5	0-0	2	5	Ō	15	5.0	7
Fagbenle	3-1	43	6-11	.545	0-0		2-2	1.000	6	7	13	3	6-0	1	1	1	14	4.7	10
Kizer	1-0	2	1-2	.500	0-0		0-0		0	0	0	0	1-0	0	1	0	2	2.0	2
Miyem	3-0	7	1-3	.333	0-0		0-0		Õ	ĭ	ĭ	Õ	4-0	Õ	i	Õ	2	0.7	2
Jones	1-0	2	0-0		0-0		0-0		Ō	0	0	0	1-0	Ō	0	Ō	0	0.0	0
00.100		_	0 0		0.0		0 0		ŭ	ŭ	ŭ	Ü		Ü	Ü	·	ŭ	0.0	Ü
LYNX	3	600	103-214	.481	18-52	.346	30-40	.750	25	87	112	60	56-0	24	34	8	254	84.7	89
LAS VEGAS																			
PLAYER	G-GS	MIN	FG-FGA	PCT	3FG-A	PCT	FT-FTA	PCT	OFF	DEF	REB	AST	PF-DQ	STL	то	BLK	PTS	AVG	н
McBride	3-3	97	17-42	.405	2-18	.111	13-13	1.000	2	15	17	15	2-0	1	11	1	49	16.3	24
Young	3-2	88	18-34	.529	1-2	.500	4-7	.571	1	9	10	7	6-0	2	8	1	41	13.7	16
Wilson	3-3	94	12-41	.293	0-0		15-16	.938	5	23	28	6	6-0	1	2	6	39	13.0	18
Plum	3-3	91	13-25	.520	7-14	.500	4-4	1.000	1	2	3	11	5-0	3	4	1	37	12.3	15
Swords	3-1	61	9-12	.750	0-0		1-1	1.000	3	18	21	3	5-0	1	1	1	19	6.3	11
Hamby	3-0	42	6-17	.353	2-4	.500	3-4	.750	3	5	8	5	6-0	4	4	1	17	5.7	9
Jefferson	2-0	32	2-6	.333	1-3	.333	5-6	.833	0	1	1	5	6-0	3	1	0	10	5.0	6
Bone	2-1	26	3-4	.750	0-0		0-0		1	3	4	5	6-0	0	0	0	6	3.0	4
	3-1	30	2-8	.250	0-0		3-4	.750	1	5	6	1	5-0	1	3	1	7	2.3	3
Coffey						F00	0-0		Λ	Û	0	0	1-0	0	Û	Λ	5	1.7	3
Coffey Nared	3-0	9	2-3	.667	1-2	.500	0-0												
Nared		9 20	2-3 0-3	.667 .000	1-2 0-0	.500	1-2	.500	2	1	3	ĭ	2-0	2	2	2	1	0.3	1
	3-0								2	1 0	3	1 3	2-0 0-0	2	2 0	2 0	1 0		1 0





STAPLES CENTER

1111 S Figueroa Street, Suite 104 Los Angeles, CA 90017

SPARKS OFFICES

5120 Goldleaf Circle, Suite 130 Los Angeles, CA 90056 Main: (213) 929-1300 Fax: (213) 929-1325 Website: www.lasparks.com

2018 SEASON

June 8 at Minnesota, 2:30 P.M. August 20 at Los Angeles, 9:30 P.M. September 8 at Los Angeles, 4:00 P.M.

SERIES FACTS

Overall: 57-47 Home: 18-19 Road: 9-28 Preseason: 1-1 Playoffs: 10-9 Overall: L1 Home: W1 Road: L3 Last Home Win: 7/5/18 (83-72) Last Home Loss: 5/20/18 (76-77) Last Road Win: 9/6/16 (77-74) Last Road Win: 9/6/16 (77-74) Last Road Loss: 8/2/18 (57-79) Lynx Largest Margin of Victory: 43; 5/31/06, @ Minnesota, 114-71 Lynx High Point Total: 114; 5/31/06, at Minnesota, 114-71 Lynx Low Point Total: 54: 8/18/09 at Los Angeles 54-72

Lynx Low Point Total: 54; 8/18/99, at Los Angeles, 54-72 Sparks Largest Margin of Victory: 30; 7/2/13, at Los Angeles, 66-69 Sparks High Point Total: 100; 7/8/01, at Los Angeles, 100-95 (0T) Sparks Low Point Total: 58; (2x) MR: 6/16/07, at Minnesota, 58-83

TEAM INFORMATION

Ownership: Eravin "Magic" Johnson and Mark R. Walter Executive VP/General Manager: Penny Toler President & COO: Christine N. Simmons Assistant General Manager: Michael Fischer Head Coach: Derek Fisher Assistant Coaches: Latricia Trammell, Fred Williams Strength and Conditioning Coach: Kelly Dormandy Head Athletic Trainer: Courtney Watson Director of Public Relations & Communications: Eli Horowitz Television: Time Warner Cable SportsNet Home Court: Staples Center (13,141) Team Colors: Purple, Teal, Gold 2018 Season: 26-8; Second in the WNBA 2017 Postseason: Defeated Phoenix 3-0 in the Semifinals; Lost to Minnesota 3-2 in the WNBA Finals All-Time Record (Founded): 424-272 (1997)

2018 IVNX VS SPARKS (1-3)

AUKO (T-O)				
E W/L	SCORE	LYNX HIGH	SPARKS HIGH	ATTENDANCE
nesota L	76-77	Whalen, 17	Sims, 21	13,032
Angeles L	69-77	Moore, 18	Parker, 19	13,500
nesota W	83-72	Fowles, 27	Parker, 22	9,303
Angeles L	57-79	Fowles, 14	Parker, 23	9,542
	inesota L Angeles L	E W/L SCORE Inesota L 76-77 Angeles L 69-77 Inesota W 83-72	E W/L SCORE LYNX HIGH	W/L SCORE LYNX HIGH SPARKS HIGH inesota L 76-77 Whalen, 17 Sims, 21 Angeles L 69-77 Moore, 18 Parker, 19 inesota W 83-72 Fowles, 27 Parker, 22

PLAYER	G-GS	MIN	FG-FGA	PCT	3FG-A	PCT	FT-FTA	PCT	OFF	DEF	REB	AST	PF-DQ	STL	TO	BLK	PTS	AVG	HI
owles	4-4	126	27-44	.614	0-0		16-20	.800	8	29	37	15	16-0	1	20	6	70	17.5	27
/loore	4-4	129	16-44	.364	4-12	.333	9-14	.643	3	16	19	7	7-0	7	11	0	45	11.3	18
Brunson	4-4	100	15-28	.536	4-7	.571	5-5	1.000	5	26	31	7	7-0	1	6	1	39	9.8	15
Robinson	4-0	77	12-20	.600	0-1	.000	4-6	.667	1	6	7	11	9-1	3	8	0	28	7.0	12
Augustus	4-4	107	12-28	.429	1-4	.250	2-2	1.000	1	4	5	8	2-0	3	8	1	27	6.8	8
Whalen	4-4	74	7-15	.467	2-2	1.000	11-12	.917	1	7	8	13	2-0	0	4	0	27	6.8	17
Zandalasini	3-0	47	7-15	.467	2-7	.286	1-3	.333	0	9	9	2	3-0	0	2	0	17	5.7	9
Jones	3-0	55	6-15	.400	3-8	.375	0-0		0	7	7	1	5-0	1	5	1	15	5.0	10
Larkins	1-0	9	1-1	1.000	0-0		0-0		Ō	3	3	Ó	2-0	Ó	Ō	Ó	2	2.0	2
Wright	3-0	25	1-9	.111	1-2	.500	3-4	.750	1	1	2	1	1-0	Ō	1	Ō	6	2.0	4
Fagbenle	4-0	38	3-6	.500	0-0		1-2	.500	i	7	8	i	7-0	1	5	ñ	7	1.8	3
Kizer	2-0	7	0-1	.000	0-0		2-2	1.000	i	2	3	3	1-0	ò	Ô	ñ	2	1.0	2
Miyem	1-0	6	0-1	.000	0-1	.000	0-0		i	0	1	1	1-0	0	n	ñ	Ū	0.0	0
Wilyom	1 0	O	0 1	.000	0 1	.000	0 0		'	U			1 0	O	O	U	O	0.0	Ü
	_																		
	4 S	800	107-227	.471	17-44	.386	54-70	.771	23	117	140	70	63-1	17	74	9	285	71.3	83
LOS ANGELE	S																		
LOS ANGELE	S G-GS	MIN	FG-FGA	PCT	3FG-A	РСТ	FT-FTA	PCT	OFF	DEF	REB	AST	PF-DQ	STL	то	9 BLK	PTS	AVG	н
LOS ANGELE PLAYER Parker	G-GS 3-3	MIN 93	FG-FGA 25-47	PCT .532	3FG-A 6-13	PCT .462	FT-FTA 8-12	PCT .667		DEF 20	REB 25	AST 12	PF-DQ 7-0	STL 3	TO 6		PTS 64	AVG 21.3	HI 23
LYNX LOS ANGELE PLAYER Parker Gray	G-GS 3-3 4-4	MIN 93 134	FG-FGA 25-47 24-52	PCT .532 .462	3FG-A 6-13 5-17	PCT .462 .294	FT-FTA 8-12 8-9	PCT .667 .889	OFF	DEF 20 11	REB 25 13	AST	PF-DQ 7-0 8-0	STL	то		PTS 64 61	AVG 21.3 15.3	HI 23 18
LOS ANGELE PLAYER Parker Gray Ogwumike	G-GS 3-3 4-4 4-4	MIN 93 134 121	FG-FGA 25-47 24-52 27-50	PCT .532 .462 .540	3FG-A 6-13 5-17 1-4	PCT .462 .294 .250	FT-FTA 8-12 8-9 6-8	PCT .667 .889 .750	OFF	DEF 20 11 20	REB 25 13 27	AST 12	PF-DQ 7-0 8-0 14-0	STL 3	TO 6		PTS 64 61 61	AVG 21.3 15.3 15.3	HI 23 18 19
LOS ANGELE PLAYER Parker Gray Ogwumike Gims	G-GS 3-3 4-4 4-4 4-3	MIN 93 134 121 109	FG-FGA 25-47 24-52 27-50 14-34	PCT .532 .462 .540 .412	3FG-A 6-13 5-17 1-4 2-8	PCT .462 .294 .250 .250	FT-FTA 8-12 8-9 6-8 11-16	PCT .667 .889 .750 .688	OFF	DEF 20 11	REB 25 13	AST 12 31 5 8	PF-DQ 7-0 8-0 14-0 9-0	STL 3	TO 6 6 6 5		PTS 64 61 61 41	AVG 21.3 15.3 15.3 10.3	HI 23 18 19 21
LOS ANGELE PLAYER Parker Gray Dgwumike Sims Carson	G-GS 3-3 4-4 4-4 4-3 4-2	MIN 93 134 121 109 97	FG-FGA 25-47 24-52 27-50 14-34 10-24	PCT .532 .462 .540 .412 .417	3FG-A 6-13 5-17 1-4 2-8 2-8	PCT .462 .294 .250 .250	FT-FTA 8-12 8-9 6-8 11-16 0-0	PCT .667 .889 .750 .688	OFF	DEF 20 11 20	REB 25 13 27	AST 12	PF-DQ 7-0 8-0 14-0 9-0 8-0	STL 3	TO 6		PTS 64 61 61 41 22	AVG 21.3 15.3 15.3 10.3 5.5	HI 23 18 19 21 10
LOS ANGELE PLAYER Parker Gray Dgwumike Sims Carson Beard	G-GS 3-3 4-4 4-4 4-3 4-2 4-4	MIN 93 134 121 109 97 119	FG-FGA 25-47 24-52 27-50 14-34 10-24 9-21	PCT .532 .462 .540 .412 .417 .429	3FG-A 6-13 5-17 1-4 2-8 2-8 1-1	PCT .462 .294 .250 .250 .250 1.000	FT-FTA 8-12 8-9 6-8 11-16 0-0 2-3	PCT .667 .889 .750 .688667	OFF	DEF 20 11 20	REB 25 13 27	AST 12 31 5 8	PF-DQ 7-0 8-0 14-0 9-0 8-0 12-0	STL 3	TO 6 6 6 5		PTS 64 61 61 41 22 21	AVG 21.3 15.3 15.3 10.3 5.5 5.3	HI 23 18 19 21 10
COS ANGELE PLAYER Parker Gray Ogwumike Gims Carson Beard Villiams	G-GS 3-3 4-4 4-4 4-3 4-2 4-4 3-0	MIN 93 134 121 109 97 119 45	FG-FGA 25-47 24-52 27-50 14-34 10-24 9-21 5-16	PCT .532 .462 .540 .412 .417 .429 .313	3FG-A 6-13 5-17 1-4 2-8 2-8 1-1 2-9	PCT .462 .294 .250 .250	FT-FTA 8-12 8-9 6-8 11-16 0-0 2-3 2-2	PCT .667 .889 .750 .688 .667	OFF	DEF 20 11 20 10 7 4	REB 25 13 27	AST 12 31 5 8	PF-DQ 7-0 8-0 14-0 9-0 8-0 12-0 7-0	STL 3	TO 6 6 6 5		PTS 64 61 61 41 22	AVG 21.3 15.3 15.3 10.3 5.5 5.3 4.7	HI 23 18 19 21 10
COS ANGELE PLAYER Parker Gray Gr	G-GS 3-3 4-4 4-4 4-3 4-2 4-4 3-0 2-0	MIN 93 134 121 109 97 119 45 10	FG-FGA 25-47 24-52 27-50 14-34 10-24 9-21 5-16 2-3	PCT .532 .462 .540 .412 .417 .429 .313 .667	3FG-A 6-13 5-17 1-4 2-8 2-8 1-1 2-9 0-0	PCT .462 .294 .250 .250 .250 1.000	FT-FTA 8-12 8-9 6-8 11-16 0-0 2-3 2-2 2-2	PCT .667 .889 .750 .688667	OFF	DEF 20 11 20 10 7 4 0 3	REB 25 13 27	AST 12 31 5 8	PF-DQ 7-0 8-0 14-0 9-0 8-0 12-0 7-0 3-0	STL 3	TO 6 6 6 5		PTS 64 61 61 41 22 21	AVG 21.3 15.3 15.3 10.3 5.5 5.3 4.7 3.0	HI 23 18 19 21
COS ANGELE PLAYER Parker Park	G-GS 3-3 4-4 4-4 4-3 4-2 4-4 3-0 2-0 3-0	MIN 93 134 121 109 97 119 45 10 33	FG-FGA 25-47 24-52 27-50 14-34 10-24 9-21 5-16 2-3 4-9	PCT .532 .462 .540 .412 .417 .429 .313 .667	3FG-A 6-13 5-17 1-4 2-8 2-8 1-1 2-9 0-0	PCT .462 .294 .250 .250 .250 1.000 .222	FT-FTA 8-12 8-9 6-8 11-16 0-0 2-3 2-2 2-2 0-0	PCT .667 .889 .750 .688667 1.000 1.000	OFF	DEF 20 11 20 10 7 4 0 3 3	REB 25 13 27	AST 12 31 5 8	PF-DQ 7-0 8-0 14-0 9-0 8-0 12-0 7-0 3-0	STL 3	TO 6 6 6 5		PTS 64 61 61 41 22 21	AVG 21.3 15.3 15.3 10.3 5.5 5.3 4.7 3.0 2.7	HI 23 18 19 21 10
COS ANGELE PLAYER Parker Faray Dgwumike Birms Carson Beard Williams Padeeva Aavender Pondexter	G-GS 3-3 4-4 4-4 4-3 4-2 4-4 3-0 2-0 3-0 2-0	MIN 93 134 121 109 97 119 45 10 33 13	FG-FGA 25-47 24-52 27-50 14-34 10-24 9-21 5-16 2-3 4-9 0-2	PCT .532 .462 .540 .412 .417 .429 .313 .667 .444	3FG-A 6-13 5-17 1-4 2-8 2-8 1-1 2-9 0-0 0-0	PCT .462 .294 .250 .250 .250 1.000 .222	FT-FTA 8-12 8-9 6-8 11-16 0-0 2-3 2-2 2-2 0-0 4-4	PCT .667 .889 .750 .688 .667 1.000	OFF	DEF 20 11 20 10 7 4 0 3 3 2	REB 25 13 27 10 7 9 2 4 4 4 2	AST 12 31 5 8	PF-DQ 7-0 8-0 14-0 9-0 8-0 12-0 7-0 3-0 0-0	STL 3	TO 6 6 6 5		PTS 64 61 61 41 22 21	AVG 21.3 15.3 15.3 10.3 5.5 5.3 4.7 3.0 2.7 2.0	HI 23 18 19 21 10 9 6 6 4
COS ANGELE PLAYER Parker Fary gwumike Firms Carson Beard Villiams Fadeeva Avender Fondexter Fondexter Fondesson	G-GS 3-3 4-4 4-4 4-3 4-2 4-4 3-0 2-0 3-0 2-0 3-0	MIN 93 134 121 109 97 119 45 10 33 13 20	FG-FGA 25-47 24-52 27-50 14-34 10-24 9-21 5-16 2-3 4-9 0-2 1-7	PCT .532 .462 .540 .412 .417 .429 .313 .667	3FG-A 6-13 5-17 1-4 2-8 2-8 1-1 2-9 0-0 0-0 1-7	PCT .462 .294 .250 .250 .250 1.000 .222	FT-FTA 8-12 8-9 6-8 11-16 0-0 2-3 2-2 2-2 0-0	PCT .667 .889 .750 .688667 1.000 1.000	OFF	DEF 20 11 20 10 7 4 0 3 3	REB 25 13 27	AST 12 31 5 8	PF-DQ 7-0 8-0 14-0 9-0 8-0 12-0 7-0 3-0 0-0 2-0 2-0	STL 3	TO 6 6 6 5 3 5 1 0 1 1		PTS 64 61 61 41 22 21	AVG 21.3 15.3 15.3 10.3 5.5 5.3 4.7 3.0 2.7 2.0 1.0	HI 23 18 19 21 10 9 66 4 2
COS ANGELE PLAYER Parker Park	G-GS 3-3 4-4 4-4 4-3 4-2 4-4 3-0 2-0 3-0 2-0	MIN 93 134 121 109 97 119 45 10 33 13	FG-FGA 25-47 24-52 27-50 14-34 10-24 9-21 5-16 2-3 4-9 0-2	PCT .532 .462 .540 .412 .417 .429 .313 .667 .444	3FG-A 6-13 5-17 1-4 2-8 2-8 1-1 2-9 0-0 0-0	PCT .462 .294 .250 .250 .250 1.000 .222	FT-FTA 8-12 8-9 6-8 11-16 0-0 2-3 2-2 2-2 0-0 4-4	PCT .667 .889 .750 .688667 1.000 1.000 1.000	OFF	DEF 20 11 20 10 7 4 0 3 3 2	REB 25 13 27 10 7 9 2 4 4 4 2	AST 12 31 5 8	PF-DQ 7-0 8-0 14-0 9-0 8-0 12-0 7-0 3-0 0-0	STL 3	TO 6 6 6 5		PTS 64 61 61 41 22 21	AVG 21.3 15.3 15.3 10.3 5.5 5.3 4.7 3.0 2.7 2.0	HI 23





NEW YORK LIBERTY

198 Central Ave. White Plains, NY 10606 Main: (914) 908-5980 Website: http://liberty.wnba.com

2019 SEASON

June 12 at New York, 6:00 P.M. June 22 at Minnesota, 7:00 P.M. August 13 at New York, 6:00 P.M.

SERIES FACTS

Overall: 21-19 Home: 10-11 Road: 10-11 Preseason: 2-0 Overall: L1 Home: W2 Road: L1 Last Home Win: 7/24/18 (Last Home Loss: 6/29/16 (92-95 0T) Last Road Win: 5/18/17 (90-71) Last Road Loss: 8/20/17 (61-70) Lynx Largest Margin of Victory: 32; 6/21/12, at Minnesota, 102-70 Lynx High Point Total: 102; 6/21/12, at Minnesota, 102-70 Lynx Low Point Total: 47; 7/24/05, at Minnesota, 47-59 Liberty Largest Margin of Victory: 16; 9/2/11, at Minnesota, 62-78 Liberty High Point Total: 95; 6/29/16, at Minnesota, 92-95 (OT) Liberty Low Point Total: 47; 8/27/13, at New York, 47-73

TEAM INFORMATION

Owner: Joe Tsai Chief Operating Officer: Keia Clarke General Manager: Jonathan Kolb Head Coach: Katie Smith Assistant Coaches: Herb Williams and Charmin Smith Director of Player Development: Teresa Weatherspoon Head Athletic Trainer: Theresa D. Acosta Director of Communications: Alesia Howard Television: MSG Network Home Court: Westchester County Center (5,000) Team Colors: Blue, Seafoam Green, Orange, Black 2018 Season: 7-27; 11th in the WNBA 2018 Postseason: Did not qualify All-Time Record (Founded): 378-352 (1997)

2018 I VNX VS. LIBERTY (3-0)

		-,				
DATE	SITE	W/L	SCORE	LYNX HIGH	LIBERTY HIGH	ATTENDANCE
5/25/18	New York	W	78-72	Augustus, 20	Charles, 19	2,315
6/16/18	Minnesota	W	85-71	Fowles, 25	Charles, 12	9,114
7/24/18	Minnesota	W	85-82	Fowles, 27	Charles, 32	9,830

PLAYER	G-GS	MIN	FG-FGA	PCT	3FG-A	PCT	FT-FTA	PCT	OFF	DEF	REB	AST	PF-DQ	STL	TO	BLK	PTS	AVG	HI
Fowles	3-3	104	23-32	.719	0-0		21-28	.750	12	19	31	2	8-0	2	2	2	67	22.3	27
Augustus	2-2	55	16-29	.552	1-4	.250	2-2	1.000	1	3	4	5	4-0	0	1	0	35	17.5	21
Moore	3-3	97	18-49	.367	6-21	.286	10-11	.909	7	13	20	9	4-0	5	4	2	52	17.3	20
Zandalasini	2-0	32	6-10	.600	3-6	.500	1-1	1.000	0	3	3	3	2-0	3	3	0	16	8.0	13
Brunson	3-3	91	6-23	.261	1-10	.100	8-16	.500	7	16	23	7	10-0	5	5	1	21	7.0	10
Robinson	3-0	58	8-19	.421	0-2	.000	5-6	.833	3	7	10	14	4-0	3	1	0	21	7.0	13
Whalen	3-3	58	6-17	.353	1-3	.333	2-3	.667	0	9	9	7	4-0	1	5	1	15	5.0	10
Wright	3-1	49	4-13	.308	1-5	.200	1-2	.500	1	5	6	5	4-0	2	8	1	10	3.3	5
Fagbenle	3-0	16	3-5	.600	0-0		1-1	1.000	0	3	3	1	1-0	0	3	0	7	2.3	7
Jones	2-0	24	1-8	.125	0-2	.000	0-0		1	0	1	2	3-0	1	1	0	2	1.0	2
Kizer	2-0	14	1-10	.100	0-2	.000	0-0		2	4	6	1	2-0	0	0	0	2	1.0	2
Larkins	1-0	1	0-0		0-0		0-0		0	0	0	0	2-0	0	0	0	0	0.0	0
Miyem	1-0	2	0-0		0-0		0-0		Ō	0	Ō	0	1-0	Ō	0	0	0	0.0	0
,		_								_	-			-	-	-	-		-
LYNX	3	600	92-215	.428	13-55	.236	51-70	.729	34	82	116	56	49-0	22	37	7	248	82.7	85
NEW YORK																			
PLAYER	G-GS	MIN	FG-FGA	РСТ	3FG-A	PCT	FT-FTA	РСТ	OFF	DEF	REB	AST	PF-DO	STL	то	BLK	PTS	AVG	н
Charles	3-3	98	25-48	.521	5-13	.385	7-10	.700	8	23	31	5	13-0	1	4	1	62	20.7	32
R. Allen	2-0	29	6-11	.545	2-5	.400	4-4	1.000	1	2	3	0	2-0	i	2	i	18	9.0	9
		70	9-26	.346	2-7	.286	5-5	1.000	2	6	8	13	4-0	3	6	Ö	25	8.3	12
																	20		
Hartley	3-2 3-0								2	-	-		5-0	Λ	1	1	25	83	14
Hartley Nurse	3-0	79	8-25	.320	4-13	.308	5-5	1.000	_	8	10	4	5-0 10-0	0	1	1	25 24	8.3 8.0	14 15
Hartley Nurse Zahui B.	3-0 3-0	79 55	8-25 9-23	.320 .391	4-13 4-13	.308 .308	5-5 2-2	1.000 1.000	_	-	10 11	4 3	10-0	0 1 1	1 5 1	1 0 0	24	8.0	15
Hartley Nurse Zahui B. Zellous	3-0 3-0 2-2	79 55 37	8-25 9-23 5-13	.320 .391 .385	4-13 4-13 0-2	.308 .308 .000	5-5 2-2 5-8	1.000 1.000 .625	_	-	10 11 5	4 3 5	10-0 6-0	0 1 1	1 5 1 3	Ō	24 15	8.0 7.5	15 9
Hartley Nurse Zahui B. Zellous Prince	3-0 3-0 2-2 2-0	79 55 37 25	8-25 9-23 5-13 4-10	.320 .391 .385 .400	4-13 4-13 0-2 1-5	.308 .308 .000 .200	5-5 2-2 5-8 3-3	1.000 1.000 .625 1.000	_	-	10 11	4 3 5 4	10-0 6-0 3-0	1 1 0	1 5 1 3	0	24 15 12	8.0 7.5 6.0	15 9 8
Hartley Nurse Zahui B. Zellous Prince Boyd	3-0 3-0 2-2 2-0 2-1	79 55 37 25 40	8-25 9-23 5-13 4-10 5-10	.320 .391 .385 .400 .500	4-13 4-13 0-2 1-5 1-4	.308 .308 .000 .200 .250	5-5 2-2 5-8 3-3 0-0	1.000 1.000 .625 1.000	2 4 0 1 0	-	10 11 5 2 5	4 3 5 4 12	10-0 6-0 3-0 3-0	1 1 0 3	3	0 0 0	24 15 12 11	8.0 7.5 6.0 5.5	15 9 8 7
Hartley Nurse Zahui B. Zellous Prince Boyd Rodgers	3-0 3-0 2-2 2-0 2-1 2-1	79 55 37 25 40 42	8-25 9-23 5-13 4-10 5-10 3-10	.320 .391 .385 .400 .500 .300	4-13 4-13 0-2 1-5 1-4 1-6	.308 .308 .000 .200 .250 .167	5-5 2-2 5-8 3-3 0-0 1-1	1.000 1.000 .625 1.000	2 4 0 1 0 3	-	10 11 5 2 5 8	4 3 5 4 12 6	10-0 6-0 3-0 3-0 4-0	1 1 0 3 2	3	0 0 0 0	24 15 12 11 8	8.0 7.5 6.0 5.5 4.0	15 9 8 7 5
Hartley Nurse Zahui B. Zellous Prince Boyd Rodgers Coleman	3-0 3-0 2-2 2-0 2-1 2-1 3-3	79 55 37 25 40 42 50	8-25 9-23 5-13 4-10 5-10 3-10 5-15	.320 .391 .385 .400 .500 .300	4-13 4-13 0-2 1-5 1-4 1-6 1-7	.308 .308 .000 .200 .250 .167 .143	5-5 2-2 5-8 3-3 0-0 1-1 0-0	1.000 1.000 .625 1.000 1.000	2 4 0 1 0	8 7 5 1 5 5	10 11 5 2 5	4 3 5 4 12 6 2	10-0 6-0 3-0 3-0 4-0 3-0	1 1 0 3 2 0	3 2 2	0 0 0 0	24 15 12 11 8 11	8.0 7.5 6.0 5.5 4.0 3.7	15 9 8 7 5 8
Hartley Nurse Zahui B. Zellous Prince Boyd Rodgers Coleman Vaughn	3-0 3-0 2-2 2-0 2-1 2-1 3-3 2-2	79 55 37 25 40 42 50 21	8-25 9-23 5-13 4-10 5-10 3-10 5-15 3-6	.320 .391 .385 .400 .500 .300 .333	4-13 4-13 0-2 1-5 1-4 1-6 1-7 0-0	.308 .308 .000 .200 .250 .167 .143	5-5 2-2 5-8 3-3 0-0 1-1 0-0 0-0	1.000 1.000 .625 1.000 1.000	2 4 0 1 0 3	8 7 5 1 5 5	10 11 5 2 5 8 4 4	4 3 5 4 12 6 2	10-0 6-0 3-0 3-0 4-0 3-0 7-0	1 1 0 3 2 0 2	3	0 0 0 0 0	24 15 12 11 8 11 6	8.0 7.5 6.0 5.5 4.0 3.7 3.0	15 9 8 7 5 8 4
Hartley Nurse Zahui B. Zellous Prince Boyd Rodgers Coleman Vaughn Russell	3-0 3-0 2-2 2-0 2-1 2-1 3-3 2-2 1-0	79 55 37 25 40 42 50 21	8-25 9-23 5-13 4-10 5-10 3-10 5-15 3-6 1-2	.320 .391 .385 .400 .500 .300 .333 .500	4-13 4-13 0-2 1-5 1-4 1-6 1-7 0-0	.308 .308 .000 .200 .250 .167 .143	5-5 2-2 5-8 3-3 0-0 1-1 0-0 0-0	1.000 1.000 .625 1.000 1.000	2 4 0 1 0 3 2 0 0	8 7 5 1 5 5 2 4 2	10 11 5 2 5 8 4 4 2	4 3 5 4 12 6 2 0	10-0 6-0 3-0 3-0 4-0 3-0 7-0 1-0	1 1 0 3 2 0	3 2 2	0 0 0 0 0 0	24 15 12 11 8 11 6 2	8.0 7.5 6.0 5.5 4.0 3.7 3.0 2.0	15 9 8 7 5 8 4 2
Hartley Nurse Zahui B. Zellous Prince Boyd Rodgers Coleman	3-0 3-0 2-2 2-0 2-1 2-1 3-3 2-2	79 55 37 25 40 42 50 21	8-25 9-23 5-13 4-10 5-10 3-10 5-15 3-6	.320 .391 .385 .400 .500 .300 .333	4-13 4-13 0-2 1-5 1-4 1-6 1-7 0-0	.308 .308 .000 .200 .250 .167 .143	5-5 2-2 5-8 3-3 0-0 1-1 0-0 0-0	1.000 1.000 .625 1.000 1.000	2 4 0 1 0 3	8 7 5 1 5 5 2 4	10 11 5 2 5 8 4 4	4 3 5 4 12 6 2	10-0 6-0 3-0 3-0 4-0 3-0 7-0	1 1 0 3 2 0 2	3 2 2	0 0 0 0 0	24 15 12 11 8 11 6	8.0 7.5 6.0 5.5 4.0 3.7 3.0	15 9 8 7 5 8 4





TALKING STICK RESORT ARENA

Packing S1 text RESURI ARENA 201 E. Jefferson Street Phoenix, AZ 85004 Main: (602) 514-8333 Fax: (602) 379-7540 Website: http://mercury.wnba.com

2018 SEASON

June 1 at Minnesota, 7:00 P.M. June 22 at Phoenix, 9:00 P.M. July 21 at Phoenix, 9:00 P.M.

SERIES FACTS

Overall: 42-34 Home: 25-12 Road: 17-22 Preseason: 1-1 Playoffs: 10-2 Overall: W2 Home: L1 Road: W5 Last Home Wii: 8/22/17 (105-69) Last Home Loss: 6/1/18 (85-90) Last Road Wii: 7/22/18 (80-75)

Last Road Loss: 8/23/15 (67-79)
Lynx Largest Margin of Victory: 36; 8/22/17, at Minnesota (105-69)
Lynx High Point Total: 124; 7/24/10, at Minnesota, 124-127 (20T)
Lynx Low Point Total: 45; 7/29/02, at Phoenix, 45-57
Mercury Largest Margin of Victory: 33; 7/29/99, at Phoenix, 79-46
Mercury High Point Total: 127; 7/24/10, at Minnesota, 127-124 (20T)
Mercury Low Point Total: 47; 7/3/99, at Minnesota, 47-56

TEAM INFORMATION

Managing Partner: Robert Sarver General Manager: Jim Pitman Vice President: Ann Meyers Drysdale Head Coach: Sandy Brondello Assistant Coach: Julie Hairgrove Director of Player Development and Performance: Penny Taylor Strength-and-Conditioning Coach: Jonathan Mak Head Athletic Trainer: Alicia Yamamoto Manager of Basketball Communications: Bryce Marsee Televison: Fox Sports Arizona Home Court: Talking Stick Resort Arena (18,055) Team Colors: Orange, Purple, Silver 2018 Season: 20-14; Fifth in the WNBA 2018 Postseason: Defeated Dallas 101-83 in the First Round; Defeated Connecticut 96-86 in the Second Round; Lost to Seattle 3-2 in the WNBA Semifinals All-Time Record (Founded): 378-352 (1997)

2018 LYNX VS. MERCURY (2-1)

ZUIU LI IIA V	J. PILICONT (2 1	-,				
DATE	SITE	W/L	SCORE	LYNX HIGH	MERCURY HIGH	ATTENDANCE
6/1/18	Minnesota	L	85-95	Moore, 25	Taurasi, 16	8,830
6/22/18	Phoenix	W	83-72	Moore, 23	Taurasi, 23	11,349
7/21/18	Phoenix	W	80-75	Moore, 38	Bonner, 29	11,473

MINNESOT	ΓA																		
PLAYER	G-GS	MIN	FG-FGA	PCT	3FG-A	PCT	FT-FTA	PCT	OFF	DEF	REB	AST	PF-DQ	STL	TO	BLK	PTS	AVG	н
Moore	3-3	103	30-63	.476	7-21	.333	19-22	.864	7	7	14	8	6-0	2	10	0	86	28.7	38
Augustus	3-3	84	16-36	.444	3-7	.429	6-8	.750	0	4	4	6	5-0	2	3	2	41	13.7	15
Fowles	3-3	83	12-23	.522	0-0		7-11	.636	7	18	25	8	16-1	4	7	2	31	10.3	16
Brunson	3-3	102	8-17	.471	3-6	.500	2-3	.667	4	27	31	3	10-0	2	2	4	21	7.0	10
Robinson	3-0	64	8-21	.381	0-1	.000	4-4	1.000	1	3	4	10	4-0	4	4	0	20	6.7	16
Whalen	3-3	56	8-19	.421	1-3	.333	3-4	.750	1	8	9	6	10-0	5	6	0	20	6.7	15
Wright	3-0	50	6-8	.750	3-3	1.000	3-3	1.000	2	1	3	5	7-0	1	2	0	18	6.0	15
Zandalasini	2-0	24	3-8	.375	1-3	.333	0-0		0	4	4	2	5-0	1	0	0	7	3.5	7
Fagbenle	3-0	16	2-7	.286	0-0		0-0		2	0	2	0	6-0	1	2	0	4	1.3	4
Jones	1-0	1	0-0		0-0		0-0		0	0	0	0	0-0	0	0	0	0	0.0	0
Kizer	1-0	2	0-5	.000	0-0		0-0		1	0	1	0	1-0	0	0	0	0	0.0	0
Larkins	1-0	15	0-1	.000	0-0		0-0		5	3	8	2	4-0	2	2	0	0	0.0	0
Miyem	1-0	1	0-0		0-0		0-0		0	0	0	0	0-0	0	0	0	0	0.0	0
LYNX	3	600	93-208	.447	18-44	.409	44-55	.800	30	75	105	50	74-1	24	39	8	248	82.7	85
PHOENIX																			
PLAYER	G-GS	MIN	FG-FGA	PCT	3FG-A	PCT	FT-FTA	PCT	OFF	DEF	REB	AST	PF-DQ	STL	то	BLK	PTS	AVG	н
Taurasi	3-3	81	25-45	.556	8-23	.348	8-12	.667	0	6	6	14	9-0	5	9	3	66	22.0	29
Bonner	3-3	102	22-52	.423	5-23	.217	12-12	1.000	2	11	13	4	4-0	4	7	0	61	20.3	29
Bonner	3-3	109	18-40	.423 .450	0-1	.000	13-16	.813	2 7	11 20		4 5	12-0	4	7 3	0 6	61 49	16.3	29 21
Bonner Griner January	3-3 3-3	109 89	18-40 4-15	.423 .450 .267	0-1 2-6	.000 .333	13-16 7-8	.813 .875	2 7 0	20 4	13	5 4	12-0 11-0	4 1 3	5 5	6	49 17	16.3 5.7	29 21 10
Bonner Griner January Talbot	3-3 3-3 3-0	109 89 37	18-40 4-15 4-6	.423 .450 .267 .667	0-1 2-6 1-1	.000 .333 1.000	13-16 7-8 6-6	.813 .875 1.000	2 7 0 2	20 4 2	13	5 4 5	12-0 11-0 3-0	4 1 3 2	7 3 5 3	6	49 17 15	16.3 5.7 5.0	29 21 10 15
Bonner Griner January Talbot Turner	3-3 3-3 3-0 3-0	109 89 37 30	18-40 4-15 4-6 4-9	.423 .450 .267 .667 .444	0-1 2-6 1-1 4-7	.000 .333 1.000 .571	13-16 7-8 6-6 0-2	.813 .875 1.000 .000	2 7 0	20 4 2 7	13	5 4 5 3	12-0 11-0 3-0 2-0		5 2	6	49 17 15 12	16.3 5.7 5.0 4.0	29 21 10 15 6
Bonner Griner January Talbot Turner Little	3-3 3-3 3-0 3-0 3-1	109 89 37 30 64	18-40 4-15 4-6 4-9 3-9	.423 .450 .267 .667 .444	0-1 2-6 1-1 4-7 2-3	.000 .333 1.000	13-16 7-8 6-6 0-2 2-2	.813 .875 1.000 .000 1.000	2 7 0 2 0 1	20 4 2 7 10	13 27 4 4 7 11	5 4 5 3 5	12-0 11-0 3-0 2-0 5-0	2 1 1	5 2	6 0 0 1 0	49 17 15 12 10	16.3 5.7 5.0 4.0 3.3	29 21 10 15 6 5
Bonner Griner January Talbot Turner Little Lyttle	3-3 3-3 3-0 3-0 3-1 2-2	109 89 37 30 64 47	18-40 4-15 4-6 4-9 3-9 2-6	.423 .450 .267 .667 .444 .333 .333	0-1 2-6 1-1 4-7 2-3 0-0	.000 .333 1.000 .571 .667	13-16 7-8 6-6 0-2 2-2 2-3	.813 .875 1.000 .000 1.000 .667	2 7 0 2	20 4 2 7	13	5 4 5 3 5 3	12-0 11-0 3-0 2-0 5-0 4-0		5 2	6 0 0	49 17 15 12	16.3 5.7 5.0 4.0 3.3 3.0	29 21 10 15 6 5
Bonner Griner January Talbot Turner Little Lyttle Mitchell	3-3 3-3 3-0 3-0 3-1 2-2 2-0	109 89 37 30 64 47 23	18-40 4-15 4-6 4-9 3-9 2-6 1-5	.423 .450 .267 .667 .444	0-1 2-6 1-1 4-7 2-3 0-0 1-4	.000 .333 1.000 .571 .667	13-16 7-8 6-6 0-2 2-2 2-3 2-2	.813 .875 1.000 .000 1.000 .667 1.000	2 7 0 2 0 1 3	20 4 2 7 10 10 3	13 27 4 4 7 11	5 4 5 3 5 3 2	12-0 11-0 3-0 2-0 5-0 4-0 3-0	2 1 1	5 2	6 0 0 1 0	49 17 15 12 10	16.3 5.7 5.0 4.0 3.3 3.0 2.5	29 21 10 15 6 5
Bonner Griner January Talbot Turner Little Lyttle Mitchell Gulich	3-3 3-3 3-0 3-0 3-1 2-2 2-0 2-0	109 89 37 30 64 47 23 7	18-40 4-15 4-6 4-9 3-9 2-6 1-5 0-0	.423 .450 .267 .667 .444 .333 .333 .200	0-1 2-6 1-1 4-7 2-3 0-0 1-4 0-0	.000 .333 1.000 .571 .667	13-16 7-8 6-6 0-2 2-2 2-3 2-2 1-2	.813 .875 1.000 .000 1.000 .667	2 7 0 2 0 1 3 1	20 4 2 7 10 10 3 0	13 27 4 4 7 11 13 4	5 4 5 3 5 3	12-0 11-0 3-0 2-0 5-0 4-0 3-0 1-0	2 1 1 0 1 0	5 2	6 0 0 1 0	49 17 15 12 10	16.3 5.7 5.0 4.0 3.3 3.0 2.5 0.5	29 21 10 15 6 5 3 1
Bonner Griner January Talbot Turner Little Lyttle Mitchell	3-3 3-3 3-0 3-0 3-1 2-2 2-0	109 89 37 30 64 47 23	18-40 4-15 4-6 4-9 3-9 2-6 1-5	.423 .450 .267 .667 .444 .333 .333	0-1 2-6 1-1 4-7 2-3 0-0 1-4	.000 .333 1.000 .571 .667	13-16 7-8 6-6 0-2 2-2 2-3 2-2	.813 .875 1.000 .000 1.000 .667 1.000	2 7 0 2 0 1 3	20 4 2 7 10 10 3	13 27 4 4 7 11 13	5 4 5 3 5 3 2	12-0 11-0 3-0 2-0 5-0 4-0 3-0	2 1 1 0 1	5 2	6 0 0 1 0	49 17 15 12 10	16.3 5.7 5.0 4.0 3.3 3.0 2.5	29 21 10 15 6 5





STORM OFFICES

3421 Thorndyke Ave W, Seattle, WA 98119 Main: (206) 217-2706 Fax: (206) 281-5817 Website: http://storm.wnba.com

2019 SEASON

May 29 at Minnesota, 7:00 P.M. June 4 at Seattle, 9:00 P.M. July 17 at Minnesota, 7:00 P.M. August 18 at Seattle, 6:00 P.M.

SERIES FACTS

Overall: 38-31Home: 26-9 Road: 12-22 Preseason: 1-0 Playoffs: 4-3 Overall: L2 Home: L1 Road: L2 Last Home Win: 6/26/18 (91-79) Last Home Loss: 8/12 Last Road Win: 6/3/17 (100-77) Last Road Loss: 8/16/17 (61-62)

Lynx Largest Margin of Victory: 25, MR: 7/3/15 @ Minnesota, 82-57 Lynx High Point Total: 124; 7/24/10, at Minnesota, 124-127 20T Lynx Low Point Total: 55; MR: 6/24/11 @ Seattle, 55-65 Storm Largest Margin of Victory: 28; 6/19/09, @ Seattle, 62-90 Storm High Point Total: 96, MR: 9/6/08, @ Seattle, 88-96 Storm Low Point Total: 53; 6/30/00, @ Seattle, 65-53

TEAM INFORMATION

Ownership: Force 10 Hoops, LLC
CEO & General Manager: Alisha Valavanis
Assistant General Manager: Talisa Rhea
Head Coach: Dan Hughes
Assistant Coaches: Gary Kloppenburg, Noelle Quinn
Player Development Coach: Ryan Webb
Head Athletic Trainer: Tom Spencer
Public Relations Manager: Riley Foreman
Television: JoeTV
Home Courts: Alaska Airlines Arena (10,000) and
Angel of the Winds Arena (10,000)
Team Colors: Storm Green, Storm Gold, Storm Red, Storm Bronze
2018 Season: 26-8; First in the WNBA
2018 Postseason: Defeated Phoenix 3-2 in the WNBA Semifinals; Defeated Washington 3-0 in the WNBA Finals

All-Time Record (Founded): 314-290 (2000)

2018 LYNX	VS. STORM (1-2)					
DATE	SITE	W/L	SCORE	LYNX HIGH	STORM HIGH	ATTENDANCE
6/28/18	Minnesota	W	91-79	Moore, 32	Stewart, 27	8,634
8/3/18	Seattle	L	75-85	Fowles, 20	Stewart, 20	12,064
8/12/18	Minnesota	1	72-81	Fowles 28	Howard 21	9 123

PLAYER	G-GS	MIN	FG-FGA	PCT	3FG-A	PCT	FT-FTA	PCT	OFF	DEF	REB	AST	PF-DQ	STL	TO	BLK	PTS	AVG	HI
Fowles	3-3 3-3	100	32-47 19-46	.681 .413	0-0	407	12-13 6-6	.923 1.000	14 6	32 14	46	7 7	3-0 4-0	6	14 3	5	76	25.3 17.0	28
Moore Brunson	3-3 2-2	90 62	8-19	.413	7-15 1-5	.467 .200	0-0 4-4	1.000	2	7	20 9	11	4-0 7-0	2	5 5	1	51 21	17.0	32 12
Jones	1-0	6	4-6	.667	2-3	.667	0-0	1.000	0	'n	0	0	0-0	0	0	0	10	10.5	10
Augustus	3-3	78	10-31	.323	1-8	.125	0-0		0	6	6	10	1-0	1	4	0	21	7.0	13
Whalen	3-2	63	9-22	.409	2-4	.500	1-2	.500	Ö	9	9	6	6-0	i	2	Ö	21	7.0	12
Fagbenle	3-0	18	4-5	.800	0-0		2-2	1.000	Ĭ	2	3	Ö	2-0	Ó	2	3	10	3.3	6
Zandalasini	3-1	56	4-14	.286	2-4	.500	0-0		0	7	7	5	3-0	0	3	0	10	3.3	7
Robinson	2-0	32	1-5	.200	0-0		3-4	.750	0	2	2	7	2-0	0	3	1	5	2.5	4
Larkins	2-0	26	2-6	.333	0-0		0-0		3	1	4	2	1-0	1	1	0	4	2.0	4
Miyem	2-0	6	2-3	.667	0-0		0-0		1	1	2	0 7	0-0	0	0	0	4	2.0	4
Wright	3-1	62	2-11	.182	1-2	.500	0-0		0	4	4	7	2-0	1	1	1	5	1.7	
LYNX	3	600	97-215	.451	16-41	.390	28-31	.903	27	85	112	62	31-0	19	38	13	238	79.3	91
SEATTLE																			
PLAYER	G-GS	MIN	FG-FGA	PCT	3FG-A	PCT	FT-FTA	PCT	OFF	DEF	REB	AST	PF-DQ	STL	TO	BLK	PTS	AVG	н
Stewart	3-3	95	24-47	.511	8-12		8-11	.727				7	2-0	7	3	6			
			72.22			.667			3	27	30	- 1			3	Ö	64	21.3	27
Howard	3-3	79	18-33	.545	3-7	.429	3-6	.500	4	7	30 11	1	9-0	10	7	4	42	14.0	21
Bird	3-3	82	12-23	.545 .522	3-7 8-13	.429 .615	3-6 0-0	.500	3 4 1	7 6	11 7	1 24	9-0 6-0	1	7 9	4 0	42 32	14.0 10.7	21 14
Bird Loyd	3-3 3-3	82 88	12-23 12-35	.545 .522 .343	3-7 8-13 4-14	.429 .615 .286	3-6 0-0 3-6	.500 .500	4 1 1	7 6 12	11 7 13	14	9-0 6-0 1-0		7	4 0 0	42 32 31	14.0 10.7 10.3	21 14 14
Bird Loyd Canada	3-3 3-3 3-0	82 88 44	12-23 12-35 9-18	.545 .522 .343 .500	3-7 8-13 4-14 2-9	.429 .615 .286 .222	3-6 0-0 3-6 5-6	.500	3 4 1 1 0	7 6 12 6	11 7		9-0 6-0 1-0 2-0	1	7 9 6 5	4 0	42 32 31 25	14.0 10.7 10.3 8.3	21 14 14 13
Bird	3-3 3-3 3-0	82 88	12-23 12-35	.545 .522 .343	3-7 8-13 4-14	.429 .615 .286	3-6 0-0 3-6	.500 .500 .833	3 4 1 1 0 1	7 6 12	11 7 13	14	9-0 6-0 1-0	1 3 1	7 9	4 0 0	42 32 31	14.0 10.7 10.3	21 14 14
Bird Loyd Canada Mosqueda-Lewis	3-3 3-3 3-0 3-1 3-2 1-0	82 88 44 38 76 7	12-23 12-35 9-18 9-20 7-16 1-1	.545 .522 .343 .500 .450 .438 1.000	3-7 8-13 4-14 2-9 4-8 2-9 1-1	.429 .615 .286 .222 .500	3-6 0-0 3-6 5-6 0-0 0-0	.500 .500 .833	3 4 1 1 0 1 0	7 6 12 6 3 6	11 7 13 6 4 6 0	14	9-0 6-0 1-0 2-0 2-0 7-0 0-0	1 3 1	7 9 6 5 2	4 0 0	42 32 31 25 22	14.0 10.7 10.3 8.3 7.3 5.3 3.0	21 14 14 13 12
Bird Loyd Canada Mosqueda-Lewis Clark Quinn Langhorne	3-3 3-3 3-0 3-1 3-2 1-0 3-0	82 88 44 38 76 7	12-23 12-35 9-18 9-20 7-16 1-1 4-10	.545 .522 .343 .500 .450 .438 1.000 .400	3-7 8-13 4-14 2-9 4-8 2-9 1-1 0-0	.429 .615 .286 .222 .500 .222	3-6 0-0 3-6 5-6 0-0 0-0 0-0	.500 .500 .833 	3 4 1 0 1 0 0	7 6 12 6 3	11 7 13 6 4 6 0 6	14	9-0 6-0 1-0 2-0 2-0 7-0 0-0 1-0	1 3 1 0 1	7 9 6 5 2	4 0 0	42 32 31 25 22 16 3 8	14.0 10.7 10.3 8.3 7.3 5.3 3.0 2.7	21 14 14 13 12 9 3 4
Bird Loyd Canada Mosqueda-Lewis Clark Quinn Langhorne Paris	3-3 3-3 3-0 3-1 3-2 1-0 3-0 3-0	82 88 44 38 76 7 41 25	12-23 12-35 9-18 9-20 7-16 1-1 4-10 1-4	.545 .522 .343 .500 .450 .438 1.000 .400	3-7 8-13 4-14 2-9 4-8 2-9 1-1 0-0 0-0	.429 .615 .286 .222 .500 .222 1.000	3-6 0-0 3-6 5-6 0-0 0-0 0-0 0-0	.500 .500 .833 	3 4 1 1 0 1 0 0 1 5	7 6 12 6 3 6 0 5 7	11 7 13 6 4 6 0 6	14 6 4 8	9-0 6-0 1-0 2-0 2-0 7-0 0-0 1-0 2-0	1 3 1 0 1 0 1	7 9 6 5 2	4 0 0 0 0 1 0 0	42 32 31 25 22 16 3 8	14.0 10.7 10.3 8.3 7.3 5.3 3.0 2.7 0.7	21 14 14 13 12 9 3 4
Bird Loyd Canada Mosqueda-Lewis Clark Quinn Langhorne Paris Russell (TOT)	3-3 3-3 3-0 3-1 3-2 1-0 3-0 3-0 4-0	82 88 44 38 76 7 41 25 25	12-23 12-35 9-18 9-20 7-16 1-1 4-10 1-4 1-2	.545 .522 .343 .500 .450 .438 1.000 .400 .250	3-7 8-13 4-14 2-9 4-8 2-9 1-1 0-0 0-0	.429 .615 .286 .222 .500 .222 1.000	3-6 0-0 3-6 5-6 0-0 0-0 0-0 0-0 0-0	.500 .500 .833 	3 4 1 0 1 0 0 1 5	7 6 12 6 3 6 0 5 7	11 7 13 6 4 6 0 6 12 2	14 6 4 8	9-0 6-0 1-0 2-0 2-0 7-0 0-0 1-0 2-0 2-0	1 3 1 0 1 0 1 1 2	7 9 6 5 2	4 0 0 0 0 0 1 0 0	42 32 31 25 22 16 3 8 2	14.0 10.7 10.3 8.3 7.3 5.3 3.0 2.7 0.7	21 14 14 13 12 9 3 4 2
Bird Loyd Canada Mosqueda-Lewis Clark Quinn Langhorne Paris	3-3 3-3 3-0 3-1 3-2 1-0 3-0 3-0	82 88 44 38 76 7 41 25	12-23 12-35 9-18 9-20 7-16 1-1 4-10 1-4	.545 .522 .343 .500 .450 .438 1.000 .400	3-7 8-13 4-14 2-9 4-8 2-9 1-1 0-0 0-0	.429 .615 .286 .222 .500 .222 1.000	3-6 0-0 3-6 5-6 0-0 0-0 0-0 0-0	.500 .500 .833 	3 4 1 0 1 0 0 1 5 0 0	7 6 12 6 3 6 0 5 7	11 7 13 6 4 6 0 6	14 6 4 8	9-0 6-0 1-0 2-0 2-0 7-0 0-0 1-0 2-0	1 3 1 0 1 0 1	7 9 6 5 2	4 0 0 0 0 1 0 0	42 32 31 25 22 16 3 8	14.0 10.7 10.3 8.3 7.3 5.3 3.0 2.7 0.7	21 14 14 13 12 9 3 4





CAPITAL ONE ARENA

601 F Street NW Washington, D.C. 20004 Main: (202) 527-7540 Fax: (202) 527-7539 Website: http://mystics.wnba.com

2019 SEASON

July 24 @ Minnesota, 12:00 P.M. August 11 @ Washington, 2:00 P.M. August 16 @ Minnesota, 7:00 P.M.

SERIES FACTS

Overall: 23-17 Home: 12-7 Road: 11-10 Preseason: 2-4 Playoffs: 3-0 Overall: W2 Home: W4 Road: W1 Last Home Win: 8/19/18 (88-83) Last Home Loss: 8/19/15 (61-79) Last Road Win: 6/7/18 (88-80) Last Road Loss: 5/27/18 (78-90) Lynx Largest Margin of Victory: 29; 8/17/12, at Minnesota, 98-69 Lynx High Point Total: 98; MR: 6/9/17 at Washington, 98-73 Lynx Low Point Total: 48; 8/21/99, at Washington, 48-45 Mystics Largest Margin of Victory: 24; 6/26/16, at Washington, 63-87 Mystics High Point Total: 94; 7/7/09, at Minnesota, 94-96 OT Mystics Low Point Total: 45; 8/21/99, at Washington, 45-48

TEAM INFORMATION

Owner: Ted Leonsis

Vice Chairman, President & Managing Partner: Sheila C. Johnson General Manager & Head Coach: Mike Thibault Assistant Coaches: Marianne Stanley, Eric Thibault

Athletic Trainer: Chalisa Fonza

Director of Corporate & Mystics Communications: Ketsia Colimon

Radio: www.washingtonmystics.com (webcast)

Home Court: Capital One Arena (10,100)

Team Colors: Red, White, Navy, Silver

2017 Season: 18-16: Sixth in the WNBA

2017 Postseason: 2017 Postseason: Defeated Dallas 86-76 in the First Round; Defeated New York 82-68 in the Second Round; Lost to Minnesota 3-0 in the WNBA Semifinals

All-Time Record (Founded): 273-395 (1998)

2018 LYNX VS. MYSTICS (2-1)

Walker-Kimbrough

Currie

Thomas

MYSTICS

Ruffin-Pratt

2-0

3-1

3-1

3-1

3

11

47

47

26

600

6-7

6-13

1-12

102-205

4-6

.857

.462

.083

.667

.498

1-1

1-4

0-7

0-0

26-74

1.000

.250

.000

.351

0-0

5-6

6-8

0-0

23-28

.833

.750

.821

DATE	SITE	W/L	SCORE	LYNX HIGH	MYSTICS HIGH	ATTENDANCE
5/27/18	Washington	L	78-90	Moore, 18	Toliver, 19	5,723
6/7/18	Washington	W	88-80	Fowles, 21	Cloud, 17	8,587
8/19/18	Minnesota	W	88-83	Fowles, 26	Toliver, 17	13,013

PLAYER Fowles Moore Augustus Wright Robinson Whalen Fagbenle Brunson Zandalasini Jones Kizer Larkins Miyam	G-GS 3-3 3-3 3-0 2-0 3-3 2-0 2-2 3-1 3-0 2-0 1-0	MIN 103 99 80 65 37 67 23 54 43 11 12 2	FG-FGA 26-35 20-42 14-27 7-18 6-14 8-20 4-9 3-6 5-10 3-6 2-4 0-0	743 476 .519 .389 .429 .400 .444 .500 .500 .500	3FG-A 0-0 5-14 3-6 4-8 0-3 1-7 0-0 2-4 2-5 1-2 0-0	.357 .500 .500 .000 .143 .500 .400 .500	FT-FTA 12-14 8-8 3-4 6-7 3-3 5-5 2-2 0-0 0-0 1-1 0-1 0-0	857 1.000 .750 .857 1.000 1.000 1.000 1.000 	0FF 15 2 1 0 0 2 0 1 1 1 1 0	DEF 19 9 6 4 4 9 2 9 3 0 1	REB 34 11 7 4 4 11 2 10 4 1 1 0	AST 6 4 11 13 8 8 8 3 4 4 3 0 2 0 0 0 0	PF-DQ 7-0 5-0 4-0 4-0 1-0 2-0 2-0 3-0 4-0 3-0 5-0	5TL 5 4 2 4 0 6 0 1 0 0	TO 11 5 4 4 4 5 2 3 5 0 1 1 0	BLK 1 0 1 0 0 0 0 1 1 1 0 0	PTS 64 53 34 24 15 22 10 8 12 8 4 0	AVG 21.3 17.7 11.3 8.0 7.5 7.3 5.0 4.0 2.7 2.0 0.0	H 26 19 16 16 16 16 16 16 16 16 16 16 16 16 16
Miyem LYNX	1-0 3		0-0 98-191	.513	0-0 18-49	.367	0-0 40-45	.889	0 23	0 66	0 89	0 62	0-0 40-0	0 23	0 45	0 5	0 254	0.0 84.7	8
WASHINGTO	N																		
PLAYER Toliver Cloud Atkins Powers (TOT) Powers (WAS)	G-GS 3-3 3-2 3-2 3-0 1-0	88 89 68 54	FG-FGA 17-31 16-35 13-31 8-17 4-7	.548 .457 .419 .471 .571	3FG-A 9-15 4-14 5-17 2-6 1-3	PCT .600 .286 .294 .333 .333	8-8 0-1 0-0 6-8 0-0	PCT 1.000 .000 .750	OFF 1 2 3 1	DEF 3 10 5 7	REB 4 12 8	11 20 6 5	PF-DQ 1-0 7-0 10-0 6-0 1-0	STL 6 3 0	TO 7 6 1 4	BLK 0 1 2 0	51 36 31 24	17.0 12.0 10.3 8.0 9.0	1: 1: 1:

0

0

3

3

24

0

6

2

2

57

0

6

5

5

81

0

3

4

0

56

1-0

6-0

6-0

5-0

58-0

2

0

2

0

25

0

3

35

0

0

0

9

13

18

8

8

253

6.5

6.0

2.7

2.7

84.3

9

8

6

4

90



2018 WNBA FINAL STANDINGS

WESTERN CONFERENCE

EASTERN CONFERENCE

TEAM	W	L	PCT	GB	HM	RD	L-10	STK	TEAM	w	L	PCT	GB	НМ	RD
Atlanta	23	11	.676	-	13-4	10-7	8-2	W1	Seattle	26	8	0.765	-	13-4	13-4
Washington	22	12	.647	1	12-5	10-7	8-2	L1	Phoenix	20	14	0.588	6	9-8	11-6
Connecticut	21	13	.618	2	13-4	8-9	9-1	W4	Los Angeles	19	15	0.559	7	11-6	8-9
Chicago	13	21	.382	10	7-10	6-11	5-5	L1	Minnesota	18	16	0.529	8	9-8	9-8
New York	7	27	.206	16	4-13	3-14	0-10	L13	Dallas	15	19	0.441	11	10-7	5-12
Indiana	6	28	.176	17	2-15	4-13	3-7	W1	Las Vegas	14	20	0.412	12	8-9	6-11

2018 WNBA PLAYOFFS

(Team who won listed in blue)

**Teams were reseeded after single elimination in rounds 1 and 2

FIRST ROUND

Phoenix - 101 / Dallas - 83 Los Angeles - 75 / Minnesota - 68

SECOND ROUND

Phoenix - 96 / Connecticut - 86 Washington - 96 / Los Angeles - 64

SEMI-FINALS

Seattle - 91 / Phoenix - 87 Seattle - 86 / Phoenix - 72 Phoenix - 86 / Seattle - 66 Phoenix - 86 / Seattle - 84 Seattle - 98 / Phoenix - 84

(Seattle wins series, 3-2)

Washington - 87 / Atlanta - 84 Atlanta - 78 / Washington - 75 Atlanta - 81 / Washington - 76 Washington - 97 / Atlanta - 76 Washington - 86 / Atlanta - 81 (Washington wins series, 3-2)

WNBA FINALS

Seattle - 89 / Washington - 76 Seattle - 75 / Washington - 73 Seattle - 98 / Washington - 82 (Seattle wins series, 3-0)

2018 WNBA AWARD WINNERS

WNBA Most Valuable Player
WNBA Defensive Player of the Year
WNBA Most Improved Player
WNBA Rookie of the Year
WNBA Coach of the Year
WNBA Executive of the Year
Kim Perrot Sportsmanship Award
WNBA Sixth Woman of the Year

Breanna Stweart, Seattle Storm Alana Beard, Los Angeles Sparks Natasha Howard, Seattle Storm A'ja Wilson, Las Vegas Aces Nicki Collen, Atlanta Dream Chris Sienko, Atlanta Dream Sue Bird, Seattle Storm Jonquel Jones. Connecticut Sun

WNBA ALL-ROOKIE TEAM

ALL-WNBA FIRST TEAM

ALL-WNBA SECOND TEAM

L-10

8-2

5-5

5-5

4-6

1-9

3-7

STK

W3

W4

L2

W1

L1

L2

G G F	Ariel Atkins Diamond DeShields Kelsey Mitchell Azurá Stevens A'ia Wilson	Washington Mystics Chicago Sky Indiana Fever Dallas Wings Las Vegas Aces	F C F G	Breanna Stewart Liz Cambage Elena Delle Donne Diana Taurasi Tiffany Hayes	Seattle Storm Dallas Wings Washington Mystics Phoenix Mercury Atlanta Dream	F G F C	Candace Parker Skyler Diggins-Smith Maya Moore Brittney Griner Courtney Vandersloot	Los Angeles Sparks Dallas Wings Minnesota Lynx Phoenix Mercury Chicago Sky
-------------	--	--	------------------	---	---	------------------	--	---



2018 WNBA INDIVIDUAL LEADERS

(Minnesota players listed in blue)

SCORING AVERAGE

	G	FG	FT	PTS	AVG
Cambage, Dallas	32	278	169	737	23.0
Stewart, Seattle	34	270	141	742	21.8
Taurasi, Phoenix	33	202	172	682	20.7
Wilson, Las Vegas	33	245	192	682	20.7
Delle Donne, Wash.	29	220	110	599	20.7
Griner, Phoenix	34	266	164	697	20.5
Charles, New York	33	263	94	651	19.7
McBride, Las Vegas	31	197	121	563	18.2
Moore, Minnesota	34	223	100	612	18.0
Diggins-Smith, Dallas	32	186	151	574	17.9
Parker, Los Angeles	31	198	118	555	17.9

STEALS PER GAME

	G	STL	AVG
Moore, Minnesota	34	57	1.68
Williams, Chicago	34	56	1.65
Ogwumike, Los Angeles	27	42	1.56
Beard, Los Angeles	30	44	1.47
Fowles, Minnesota	34	49	1.44
Gray, Los Angeles	34	48	1.41
Diggins-Smith, Dallas	32	45	1.41
Stewart, Seattle	34	46	1.35
Atkins, Washington	29	39	1.34
Vandersloot, Chicago	30	40	1.33

FIELD GOAL PCT

	FGM	FGA	PCT
Fowles, Minnesota	237	383	.619
Sanders, Washington	116	191	.607
Ogwumike, Connecticut	176	292	.603
Cambage, Dallas	278	472	.589
J. Jones, Connecticut	149	271	.550
Williams, Atlanta	121	221	.548
Howard, Seattle	175	320	.547
Griner, Phoenix	266	489	.544
Parker, Chicago	128	241	.531
Stewart, Seattle	270	510	.529

ASSISTS

G	ASI	AVG
30	258	8.6
31	221	7.1
32	199	6.2
33	176	5.3
30	159	5.3
34	175	5.1
34	163	4.8
31	146	4.7
27	125	4.6
33	146	4.4
	30 31 32 33 30 34 34 31 27	30 258 31 221 32 33 176 30 159 34 175 34 163 31 146 27 125

MINUTES PER GAME

	G	MIN	AVG
Diggins-Smith, Dallas	32	1092	34.1
Charles, New York	33	1088	33.0
Toliver, Washington	33	1087	33.0
Bonner, Phoenix	34	1120	32.9
Gray, Los Angeles	34	1111	32.7
Griner, Phoenix	34	1108	32.6
McBride, Las Vegas	31	1000	32.3
Delle Donne, Washington	29	34	32.2
Fowles, Minnesota	34	1086	31.9
Vandersloot, Chicago	30	955	31.8

FREE THROW PCT

	FTM	FTA	PCT
Taurasi, Phoenix	172	186	.925
Toliver, Washington	89	97	.918
McBride, Las Vegas	121	132	.917
Delle Donne, Washington	110	124	.887
Montgomery, Atlanta	59	67	.881
Nurse, New York	67	77	.870
Sanders, Washington	53	61	.869
Bonner, Phoenix	117	135	.867
Gray, Dallas	82	95	.863
Quigley, Chicago	54	63	.857
Gray, Dallas	82	95	.863

3-PT FG PCT

	3FG	3FGA	PCT
January, Phoenix	47	100	.470
J. Jones, Connecticut	50	107	.467
Bird, Seattle	60	134	.448
Plum, Las Vegas	47	107	.439
Stricklen, Connecticut	58	135	.430
Mosqueda-Lewis, Seattle	34	81	.420
Quigley, Chicago	73	174	.420
Stewart, Seattle	61	147	.415
Delle Donne, Washington	49	121	.405
Vivians, Indiana	65	163	.399

REBOUNDS PER GAME

	G	OFF	DEF	TOT	AVG
Fowles, Minnesota	34	122	282	404	11.9
Cambage, Dallas	32	75	234	309	9.7
Stewart, Seattle	34	38	246	284	8.4
Parker, Los Angeles	31	51	202	253	8.2
Wilson, Las Vegas	33	66	198	264	8.0
Breland, Atlanta	34	58	211	269	7.9
Griner, Phoenix	34	63	199	262	7.7
Ogwumike, Connecticut	31	85	142	227	7.3
Delle Donne, Wash.	29	43	167	210	7.2
Bonner, Phoenix	34	47	199	246	7.2

BLOCKS PER GAME

	G	BLK	AVG
Griner, Phoenix	34	87	2.56
Howard, Seatle	34	67	1.97
Breland, Atlanta	34	65	1.91
Williams, Atlanta	33	59	1.79
Cambage, Dallas	32	54	1.69
Wilson, Las Vegas	33	55	1.67
Stewart, Seattle	34	49	1.44
Delle Donne, Washington	29	40	1.38
Fowles, Minnesota	34	42	1.24
J. Jones, Connecticut	34	42	1.24



2018 WNBA TEAM LEADERS

TEAM STATISTICS

		FIELD GOALS			3-PT FIELD GOALS		FR	FREE THROWS			REBOUNDS			MISCELLANEOUS					SCORING		
TEAM	G	MADE	ATT.	PCT.	MADE	ATT.	PCT.	MADE	ATT.	PCT.	OFF.	DEF.	TOT.	AST	PF	DQ	STL	TO	BLK	PTS	AVG.
Connecticut	34	1144	2455	.466	258	703	.367	433	579	.748	375	879	1254	666	661	6	244	458	101	2979	87.6
Seattle	34	1093	2335	.468	307	816	.376	473	586	.807	284	920	1204	721	559	2	266	456	149	2966	87.2
Dallas	34	1037	2349	.441	229	752	.305	643	813	.791	359	886	1245	614	631	7	228	481	158	2946	86.6
Phoenix	34	1016	2221	.457	288	799	.360	596	702	.849	245	864	1109	700	641	5	198	462	160	2916	85.8
Washington	33	1006	2244	.448	277	773	.358	500	583	.858	284	792	1076	587	606	4	236	401	127	2789	84.5
Las Vegas	33	1032	2334	.442	125	361	.346	597	774	.771	310	906	1216	668	584	2	208	422	128	2786	84.4
Chicago	34	1055	2330	.453	244	671	.364	494	619	.798	278	846	1124	721	629	3	227	522	132	2848	83.8
Atlanta	34	1016	2383	.426	199	626	.318	551	739	.746	332	885	1217	618	620	2	259	456	180	2782	81.8
Minnesota	34	1032	2290	.451	183	529	.346	437	561	.779	304	895	1199	665	563	4	235	483	100	2684	78.9
Los Angeles	34	1026	2268	.452	204	588	.347	427	527	.810	245	819	1064	623	558	2	270	411	96	2683	78.9
New York	34	1001	2315	.432	226	713	.317	413	541	.763	294	867	1161	662	703	5	224	499	93	2641	77.7
Indiana	34	981	2414	.406	192	591	.325	443	547	.810	304	819	1123	544	634	5	218	412	92	2597	76.4

OPPONENTS' STATISTICS

		F	3-PT	3-PT FIELD GOALS			FREE THROWS			REBOUNDS				MISCELLANEOUS						SCORING			
TEAM	G	MADE	ATT.	PCT.	MADE	ATT.	PCT.	MADE	ATT.	PCT.	OFF	DEF.	TOT.	AS	PF	DQ	STL	TO	BLK	PTS	AVG.	DIFF	
Los Angeles	34	984	2186	.450	186	593	.314	464	587	.790	286	906	1192	63	567	2	223	509	91	2618	77.0	+1.9	
Minnesota	34	1010	2268	.445	235	679	.346	406	513	.791	23	828	1059	62:	590	0	250	432	119	2661	78.3	+0.7	
Atlanta	34	1004	2375	.423	213	664	.321	483	620	.779	332	908	1240	65	669	6	232	511	138	2704	79.5	+2.3	
Seattle	34	1033	2377	.435	209	619	.338	434	542	.801	303	854	1157	61	554	4	223	455	110	2709	79.7	+7.6	
Washington	33	988	2209	.447	216	639	.338	493	603	.818	298	829	1127	62	579	6	198	451	93	2685	81.4	+3.2	
Connecticut	34	1017	2295	.443	227	661	.343	516	638	.809	265	822	1087	62	600	4	229	472	127	2777	81.7	+5.9	
Phoenix	34	1035	2402	.431	226	625	.362	534	672	.795	340	830	1170	58	706	5	225	423	106	2830	83.2	+2.5	
New York	34	1014	2312	.439	267	751	.356	589	756	.779	294	904	1198	66	578	3	247	439	119	2884	84.8	-7.1	
Dallas	34	1060	2367	.448	233	643	.362	549	691	.795	294	800	1094	66	699	9	274	438	146	2902	85.4	+1.3	
Indiana	34	1086	2298	.473	225	647	.348	516	662	.779	29	966	1257	69	581	1	181	461	134	2913	85.7	-9.3	
Las Vegas	33	1064	2371	.449	264	744	.355	479	598	.801	294	877	1171	66	662	4	234	420	172	2871	87.0	-2.6	
Chicago	34	1144	2478	.462	231	657	.352	544	689	.790	386	854	1240	73	604	3	297	452	161	3063	90.1	-6.3	

	ICS. RANK	

	TEAMS' STATISTICS, RANK WITHIN LEAGUE													OPPONENTS' STATISTICS, RANK WITHIN LEAGUE											
	ATL	CHI	CT	DAL	IND	LA	MIN	NY	PH0	SA	SEA	WAS		ATL	CHI	CT	DAL	IND	LA	MIN	NY I	PHO	SA	SEA	WAS
Points/game	8	7	1	3	12	6	10	9	11	4	2	5	Points/game	3	12	6	9	10	11	1	2	8	7	4	5
FG pct.	11	4	2	9	12	8	5	6	10	3	1	7	FG pct.	1	11	5	8	12	9	10	6	4	2	3	7
FT pct.	12	6	11	7	4	9	3	8	10	2	5	1	FT pct.	1	4	11	7	3	10	5	6	2	8	9	12
3-pt FG pct.	10	3	2	12	9	7	6	8	11	4	1	5	3-pt FG pct.	2	8	5	12	7	9	1	6	10	11	3	4
Off. Reb./gm	3	10	1	2	5t	4	11t	5t	7	11t	9	8	Off. Reb./gm	10	12	2	5t	4	7	3	1	5t	11	8	9
Def. Reb./gm	5	9	6	4	10t	1	10t	3	7	8	2	12	Def. Reb./gm	11	5t	2	1	12	8	10	3	9	4	5t	7
Rebounds/game	4	8	1	3	9	2	12	6	7	10	5	11	Rebounds/game	10t	10t	2	3	12	9	7	1	8	6	4	5
Assists/game	9	1t	5	10	12	4	8	6	7	3	1t	11	Assists/game	7	12	3	8	11	10	5	4	9	1	2	6
Steals/game	3	8	4	7	10	- 11	1	6	9	12	2	5	Steals/game	7	12	6	11	1	8	3t	10	9	5	3t	2
Turnovers/gm	5t	12	7	9	2	4	1	10	11	8	5t	3	Turnovers/gm	1	7	3	9	5	10	2	11	8	12	6	4
Blocks/gm	1	5	8	3	12	6	10	9	11	2	4	7	Blocks/gm	9	11	7	10	8	12	1	5t	5t	3	4	2
Pers.Fouls/gm	5	7	11	8	9	4	1	3	12	10	2	6	Pers.Fouls/gm	4	5	6	2	9	3	11	8	10	1	12	7
DQ/game	1t	5	11	12	8t	4	1t	6	8t	8t	1t	7	DQ/game	3	8t	6t	1	11	5	10	12	8t	4	6t	2







The goal of the FastBreak Foundation and Community Relations efforts of the Minnesota Lynx is to deepen the bonds between the team and the community in which we operate. We have a special affinity for supporting the elements of the community that are near and dear to our hearts, including ticket holders, the basketball community and those in need. We give back to the community that gives so much to us.

The mission of the Minnesota Lynx FastBreak Foundation is to support organizations that make our community a great place to work, live and play.

The FastBreak Foundation has 5 main area of focus, including Basketball, Education, Health & Wellness, Military and Hunger. Throughout the season the Foundation works to make an impact in the community through featured events, volunteering, in-game elements and grants.

BASKETBALL

Providing youth the opportunity to play and learn through basketball, with an emphasis on growing the game, building future leaders and developing life skills.

EDUCATION

Fostering the love of education with an emphasis on social education to drive change.

HEALTH & WELLNESS

Taking an active role in becoming aware of and making choices toward a healthy and fulfilling life, while supporting the communities that do not have access to those opportunities.

MILITARY

To honor and recognize military troops and their families.

HUNGER

Working with the community to help eliminate hunger for children and families in Minnesota and across the world.











FOUNDATION EVENTS



DREAM TEAM

The Minnesota Lynx FastBreak Foundation, in partnership with Slumberland, will select five new honorary members to sign to their roster. Each new member is paired with a Lynx player as a mentor throughout the season. In addition to signing an honorary contract, the new members of the Lynx team will have one-on-one time with their mentor, take part in practice, be honored with an on-court presentation and attend events during the season.

HOMEGROWN HERO

During each home game, the Minnesota Lynx FastBreak Foundation along with Disabled American Veterans of Minnesota honor a local female veteran. Every honoree is recognized for their services with an on-court presentation and a team signed basketball.





INSPIRING WOMEN

As a part of the Minnesota Lynx Inspiring Women platform, presented by Rasmussen College, the Lynx celebrate women throughout Minnesota who inspire, motivate and encourage others through their personal and professional leadership. During the 2019 season, the Lynx will honor 5 women with an on-court presentation and a team signed basketball.

TICKETS FOR KIDS

Each season, the FastBreak Foundation works with players, coaches, owners and donors to purchase tickets for children who might not otherwise have the opportunity to experience a Lynx game in person. The Foundation works with more than 300 organizations across the state of Minnesota that provide services for underserved youth and has provided tickets to over 150,000 children and their families.





BOOK MOBILE

The Minnesota Timberwolves and Lynx FastBreak Foundation are proud to foster the love of reading with Minnesota youth. The Foundation has created the Timberwolves and Lynx Book Mobile, a traveling library, to spread the love of reading throughout Minnesota. The Book Mobile offers students an incentive to read by giving them a chance to pick out their very own book to keep, allowing them to read at school and at home. Students also receive fun prizes and meet Timberwolves mascot Crunch or Lynx mascot Prowl.