

R I S E T O G E T H E R

2019 MEDIA GUIDE

TABLE OF CONTENTS



THE ORGANIZATION

Staff Directory	6
Majority Owner Bill Cameron	
Vice Chairman Chris Christian	8
President & CEO Greg Bibb	9
Vice Presidents	10-11
Front Office	12

BASKETBALL OPERATIONS

Head Coach Brian Agler	14
Assistant Coaches	
Basketball Operations	18

THE DALLAS WINGS

Brooke McCarty-Williams	
Tayler Hill	21-22
Kaela Davis	23-24
Skylar Diggins-Smith	25-27
Kayla Thornton	
Megan Gustafson	
Allisha Gray	
Isabelle Harrison	33-34
Arike Ogunbowale	
Glory Johnson	
Azurá Stevens	
Imani McGee-Stafford	41-42
Theresa Plaisance	

2018 SEASON

2018 Season Rewind	46-48
2018 Regular Season Statistics	
2018 Scoring Breakdown	
Team Highs and Lows	
Record vs. Opponents	54

RECORDS

Regular Season Records	
Career Records	
All-Time 20-Point Games	
All-Time Head Coach Records	64
Year-by-Year Leaders	65-66
Playoff Records	67-68

TEAM HISTORY

Dallas Wings Year-By-Year Results	70-75
Tulsa Shock Year-By-Year Results	
Detroit Shock Year-By-Year Results	
All-Time Draft History	112-113
All-Time Franchise WNBA Awards	114

WNBA

4 // 2019 DALLAS WINGS MEDIA GUIDE

All-Time WNBA Award Winners	117-120
Playoff Format	121
WNBA Playoff History	122
2019 WNBA Draft	123

OPPONENTS

Atlanta Dream	
Chicago Sky	
Connecticut Sun	
Indiana Fever	
Las Vegas Aces	
Los Angeles Sparks	
Minnesota Lynx	
New York Liberty	
Phoenix Mercury	
Seattle Storm	
Washington Mystics	

OUR HOME

College Park Center	137
About City of Arlington	138

IN GAME ENTERTAINMENT

Family Fun Entertainment	140
Lightining the Mascot	141

COMMUNITY RELATIONS

Dallas Wings Community Foundation14	43
Dallas Wings Youth Basketball14	44

MEDIA

Public Relations Staff	
Media Information	147
WNBA Media Directory	148
Broadcast	149
WNBA Key Dates	150
College Park Center Information	151
Ticket Information	152
Dallas Wings 2019 Schedule	154

ARLINGTON

IN GAME

MEDIA

2019 SCHEDULE



ORGANIZATION



STAFF DIRECTORY

OWNERSHIP

Majority Owner & Chairman Vice Chairman & Managing Partner President, CEO and Partner Partners Bill Cameron Chris Christian Greg Bibb Todd Baird, Albert Black, David Box Sam Combs, Diane Durant, Paula Marshall, Jim Turner, Brad Hilsabeck

ADMINISTRATION

Director of Business Administration Vice President of Finanace & Controller Accounting Clerk

BASKETBALL OPERATIONS

lead Coach	Brian Agler
Assistant Coach	Erin Phillips
Assistant Coach	Crystal Robinson
Director of Basketball Operations	Travis Charles
lead Athletic Trainer	Allison Russell
Director of Player Development	Bryce Agler
itrength & Conditioning Coach	Danny Wardell
Nutritionist	Brittney Bearden
Psychologist	Dr. Trent Petrie
Psychologist	Dr. Erica Force
lead Team Physician	Dr. Richard Rhodes
ēam Physician	Virgil Medlock, MD
ēam Physician	Sheena Black, MD
ēam Physician	Ahmer Khan, DO
ēam Physician	Jit Mookerjee, DO
ēam Physician	David Lofthus, MD

MARKETING

Vice President of Marketing Director of Game Presentation and Events Digital Content Manager Social Responsibility Manager

Communications

Director of Communications

BROADCASTING

Play-by-Play Color Analyst

PARTNERSHIPS

Sr. Vice President, Corporate Partnerships Manager of Partnership Services

TICKET ADMINISTRATION

Vice President, Ticket Sales and Services Senior Director of Ticket Sales and Operations Director of Community Development and Service Manager of Ticket Sales and Service Account Executives, Membership Sales Account Executives, Ticket Sales Account Executives Fan Relations





Donovan Reta

Linda Webber

Paulina Chapa

Mackenzie Friedman

Antoinette Iroko

Sterling A. Randle

Ron Thulin

Raegan Pebley

Charles Johnson

Marissa Neumann

Ian Davis

Dascia Villa

PONE

INGTON

IN GAME



BILL CAMERON

MAJORITY OWNER & CHAIRMAN

William "Bill" Cameron currently serves as Chairman of the Board and Chief Executive Officer of American Fidelity Assurance Company (AFA), a private, family-owned life and health insurance company that provides voluntary supplemental health insurance products and tax deferred annuities. He is also Chairman of the Board of First Fidelity Bank, N.A., and a director of Insurica Insurance Management Network.

In October 2009, Cameron purchased the Detroit Shock and relocated the team to Tulsa after the franchise took home its third championship. In 2015, after five seasons in Tulsa, Cameron moved the team to the Dallas-Fort Worth region and renamed the team the Dallas Wings. The Dallas Wings currently play home games at the University of Texas at Arlington College Park Center.



Cameron is also part owner and serves on the board of the Oklahoma City Thunder. He is an advocate of women's basketball and a supporter of University of Oklahoma women's basketball and the team's head coach Sherri Coale.

Active in several community and civic organizations, Cameron serves as past chairman of the Oklahoma City Public Schools Foundation. He currently serves on the board and executive committee of the Amazon Conservation Team, in Arlington, VA, and gives his time as a board member for Oklahoma State Chamber of Commerce, Oklahoma City Museum of Art, State Fair of Oklahoma, Oklahoma Medical Research Foundation and Westminster School. He is also a past regional chair and international board member of the Young Presidents' Organization, and is active in the U.S. Life & Health Insurance industry's trade associations through his service as a director and a member of the executive committee of America's Health Insurance Plans and a former board member for American Council of Life Insurers.

He also has business interests in the Dallas-Fort Worth area and is excited about the potential of the WNBA in this market.

Cameron received his bachelor's degree in history from Dartmouth College in Hanover, NH. He has three daughters.

2019 SCHEDUL

OWNERSHIP



CHRIS CHRISTIAN

VICE CHAIRMAN & MANAGING PARTNER

Christian is vice chairman and managing partner for the Dallas Wings. Christian became a team owner in 2009, and played a pivotal role in moving the team to the Dallas-Fort Worth area in 2015.

Christian is known as a performer, songwriter, publishing company executive, record producer, record label executive, as well as the founder and chief executive officer of his own music production and publishing companies: Home Sweet Home Records, YMC Records, LCS Music Group, Inc. and previously owned the largest motion picture soundstage in the south, The Studios at Las Colinas. Christian was the CEO of the first virtually integrated media company World Digital Media Group owned by RadioShack, Dish Network, Sirius/XM radio, and CC Entertainment.



More than 30 years in the music industry, Christian has received nine Grammy Award nominations and four wins as a music producer, artist and publisher. He has also been nominated for seven Gospel Music Association Dove Awards as an artist, music producer, publisher and songwriter, resulting in five Dove awards. Christian is also responsible for starting the career of Amy Grant, and has produced over 100 albums that have sold more than 10 million copies. He has written songs for Elvis Presley, Olivia Newton-John, Amy Grant, Natalie Cole, BJ Thomas, The Carpenters, and many more.

In addition to his work in the mainstream music industry, Christian has written jingles for Fortune 500 companies such as Coca-Cola, GMC, Frito-Lay, Chick Fil-A, McDonald's and Stouffers. He also has worked on special projects like the Dallas Cowboys 1985 and 1986 Christmas albums, the 1989 tribute to Tom Landry titled "The Man Behind the Man" and scored the major motion picture "Dakota." He has also written original songs and scoring for the national children's television show "Gerbert," which won an ACE Award. He has written and produced music for several CBS Sports broadcasts including The Masters Golf Tournament, the Super Bowl, the 1994 Winter Olympics, the U.S. Open Tennis Championship, the NCAA Basketball Tournament and "NFL Today."

Christian graduated from Abilene Christian University, and continues to live in Dallas, Texas.

INGTON

GREG BIBB

PRESIDENT, CEO & PARTNER

Greg Bibb was named President and Chief Executive Officer of the Dallas Wings in April of 2017 after serving as the team's General Manager since November of 2015. In his role, Bibb leads all the organization's business and basketball initiatives.

With an extensive background in sports, Bibb has been the guiding force for the Wings on and off-court initiatives. Over the past two years, Bibb has revamped the Wings front office, restructured the team's ticket offerings, and secured key multi-year corporate partnerships. These efforts have helped significantly elevate the team's profile in the Dallas-Fort Worth marketplace while allowing the Wings to make significant gains in attendance, corporate partnerships, media reach and brand awareness.



On the court, Bibb has assembled a talented and versatile roster complimented by an experienced staff. The Wings have qualified for the WNBA Playoffs each of the past two seasons while Wings players have garnered numerous accolades and honors including multiple WNBA All-Rookie and All-League selections. Bibb's most significant basketball-related acquisition to date, however, may have come off of the court when he signed Head Coach Brian Agler to a multi-year contract in December of 2018.

Outside of the Wings organization, Bibb serves as the Chief Executive Officer of Capital Sports Ventures (CSV) and is a member of the company's board of managers. Prior to launching CSV, Bibb served three years as the Executive Vice President of Business Operations for the Washington Wizards and five seasons as the Washington Mystics Chief Operating Officer. His responsibilities with both teams included overseeing numerous business functions including marketing, communications, community relations, game operations, digital media, video production, analytics, and the camps and clinics program.

A 21-year veteran of the sports industry, Bibb spent two years as the President of Hantz Group Sports & Entertainment where he was instrumental in the launch of the Detroit Ignition of the Major Indoor Soccer League (MISL). He also served as the Executive Vice President and General Manager of the Philadelphia KiXX soccer team. Prior to joining KiXX, he was the MISL's Director of Public and Media Relations.

A Magna Cum Laude graduate of Marist College, Bibb was named a member of the Washington Business Journal's 2010 40 Under 40 Class. He has served as a board member for various non-profit organizations including Boys and Girls Clubs of Greater Washington, The Greater Washington Sports Alliance, and Most Valuable Kids. He currently serves as an advisor of both the Arlington and Dallas Sports Commissions. Bibb has also spent time as an adjunct professor in the Sports Industry Management program at Georgetown University. The native of Hershey, PA and his wife Tara currently reside in Fort Worth with their two children, Adelyn and Caden.

ARLINGTON

ADMINISTRATION

CHARLES JOHNSON

SENIOR VICE PRESIDENT, CORPORATE PARTNERSHIPS

Charles Johnson joined the Wings organization as Senior Vice President of Corporate Partnerships in August 2017. He is charged with leading all corporate partnership initiatives by expanding the team's brand and awareness throughout the North Texas region.

With more than 10 years of experience in developing and executing sales and marketing strategies, Johnson has attained success in highly competitive organizations in the sports and entertainment industry with a focus on sales, marketing and sponsorships.

Prior to his role with the Wings, he served as Manager of Corporate Partnerships for the Dallas Cowboys Football Club, where he was responsible for identifying and securing six-figure-plus multi-year corporate partnerships with local, regional, and national brands like P&G, New Era Cap, Jack In the Box, and Lucchese.

His career on the business side of sports began in 2006, when he joined the Texas Rangers Baseball Club as an inside sales representative. He then moved on to

the Dallas Cowboys as a sales consultant, where he was recognized as a top sales performer for the organization generating over \$22 million in contractual sales revenue during his three-year tenure. With his successes within the Cowboys organization, he was then recommended to MLB's New York Yankees as a sales manager where he directed the growth of a \$19 million membership account base and secured \$42 million dollars in contractual membership revenue.

Following his tenure with the Yankees, Johnson joined the NBA family where he was appointed Director of Ticket Sales for the Philadelphia 76ers. While there, he managed a \$30 million dollar revenue department, and led his team to generate \$5 million in new business revenue resulting in the team being recognized and awarded for NBA membership sales.

Outside of the Wings organization, Johnson serves on the Board of Directors and President of Shameka's Angels HIV & AIDS Foundation. He is also a mentor in the Frisco High School Mentorship Program. Johnson is a graduate of Texas Tech University with a Bachelor of Arts in Communications and a Master of Science in Interdisciplinary Studies. He and his wife Varatip reside in Mansfield, TX with their two children.

LINDA WEBBER

VICE PRESIDENT OF FINANCE & CONTROLLE

Linda Webber joined the Wings in December of 2017 and is currently in her second season with the Team. As Vice President of Finance, she is responsible for all financial and accounting operations for the organization. Webber brings more than 25 years of accounting experience to this role.


Her accounting experience covers multiple industries, including non-profit, healthcare, retail, and distribution. She has lead teams that were responsible for the day-to-day management of general ledger accounting, financial reporting, accounts payable, collections, cash applications and daily invoicing. She has also been a member and project manager of the software implementation teams at her last two companies prior to joining the Wings.

Prior to her role with the Wings, Webber spent seven years at PrimeSource Building Products, Inc., where she was promoted from accountant to accounting supervisor. While there she was voted to PrimeSource's Team of the Year (2014) and was part of the team responsible for the



acquisition of a Canadian distribution company in the building products industry. She also served as a member of the Special Projects Team implementing new processes for the field, as well as improving the functionality of the software that resulted in better financial visibility.

Webber is a CPA and graduate of Louisiana Tech where she received a Bachelor's Degree in Education. She also received her Master of Business Administration and Accounting degree from The University of Phoenix. She is a native of Patterson, LA and has lived in the Dallas-Fort Worth area for over 30 years. Linda currently resides in Savannah, TX with her husband Mark.



PAULINA CHAPA

VICE PRESIDENT, MARKETING

Paulina Chapa enters her second season with the Dallas Wings bringing with her significant sports marketing, advertising, and brand management experience with various companies, including the National Basketball Association, Foote, Cone & Belding, and the Chicago White Sox.

As Vice President of Marketing, Chapa is responsible for building the Dallas Wings brand, creating customer awareness and advocacy and driving customer preference and loyalty for the organization through all channels.

In her role, Chapa oversees the management of all aspects of the Dallas Wings' brand and strategy. This includes digital and social media marketing, advertising and paid media, content marketing, and consumer insights. She also directs creative development and agency management, business intelligence solutions, and social responsibility.

Prior to joining the Dallas Wings, Chapa spent five years with the NBA where she supported brand management, marketing strategy, and creative execution

for the NBA, WNBA, and NBA G League properties globally. During her tenure at the NBA, she worked on some of the league's most exciting marketing campaigns and platforms including the NBA's first-ever integrated marketing platform targeted to the bilingual/bicultural Latino fan, which generated record-breaking results for the Association.

Her career in sports marketing began with the Chicago White Sox where she focused on growing the team's brand and driving ticket sales.

A native of Monterrey, Mexico, Chapa earned her Bachelor's Degree from The University of Chicago. Paulina currently lives in Dallas, Texas with her husband Agustin and their dog Oso.

ROBERT MILLER

VICE PRESIDENT, TICKET SALES AND SERVICES

Robert Miller is in his third year as Vice President of Ticket Sales and Service. As the leader of the ticketing team, Miller is responsible for all ticket sales, service, and operations initiatives.

Prior to joining the Dallas Wings, Miller worked with SMI Corporation - Texas Motor Speedway for three years (2013-2016) as Director of Ticket Sales, where he created the first ticket sales and service team focused on season tickets and group sales. During his tenure, Miller increased the number of new season tickets sold each year as well as the attendance in the speedway's premium offering, the Victory Lane Club.

Miller started his career with the New Orleans Hornets as an inside sales rep in 2003. He ascended the ranks to Manager of Season Tickets Sales and Service, and led group sales in his seven seasons with the Hornets. He led the ticket sales team to a franchise record in new full season tickets sold in 2008 and increased ticket sales annually.

Following his stint with the Hornets, Miller joined the NHL's Florida Panthers where he re-shaped the culture of the sales staff and brought in over 30% more new business revenue. Following the Panthers, he was named General Manager of IMG's University of South Florida ticket sales business where he maximized opportunities selling across all revenue generating sports. During his tenure, he led a team that generated over \$675,000 in new ticket sales in football and men's basketball.

Miller graduated from the University of Southern Mississippi in 2003 with a Bachelor's Degree in Business Management. He also attended Game Face Inc., a sales and consulting academy, in 2005. He resides in Argyle, Texas with his wife Joanna and their two boys, Cole and Michael.





FRONT OFFICE





Greg Bibb President, CEO & Partner



Linda Webber VP of Finance & Controller



Donovan Reta Director of Business Administration



Dascia Villa Accounting Clerk



Travis Charles Director of Basketball Operations



Paulina Chapa VP of Marketing



lan Davis Manager Game Presentation and Live Events



Mackenzie Friedman Digital Content Manager



Antoinette Iroko Social Responsibility Manager



Sterling A. Randle Director of Communications



Jarrod Allison Lead Graphic Designer



Charles Johnson Sr. VP of Partnership Services



Marissa Neumann Manager of Partnership Services



Isaac Solomon Manager of Corporate Partnership Services



Robert Miller VP, Ticket Sales and Services



McKenna Moffett Box Office Manager, Account Executive



Taylor Segner Sr. Director, Ticket Sales and Operations



Jordan Baccus Account Executive Ticket Sales



Sean Alexander Director of Community Development



Nicole Chavez Account Executive Fan Relations



RJ Guse Manager of Ticket Sales and Services



Ian Baucher Account Executive Ticket Sales



Kristin Mee Account Executive Membership Sales



Matthew Brumbaugh Account Executive Ticket Sales

BASKETBAL OPERATIONS

IN GAME

COMMUNITY RELATIONS

MEDIA



BASKETBALL OPERATIONS

COACHING STAFF



BASKETBALL

2018 SEASON

FEAM

VNBA



Brian Agler HEAD COACH

On Dec. 18, 2018, the Dallas Wings hired Brian Agler – the winningest head coach in U.S. women's professional basketball history and the only head coach to guide two different WNBA teams to the league championship – to serve as the team's head coach. For Agler, whose first pro head coaching duty included two-plus seasons in the ABL, the 2019 campaign marks his 16th season as a WNBA head coach. He enters the season with 341 combined regular-season head coaching wins on the professional level (269 in the WNBA and 72 in the ABL).

In all, Agler, 60, brings 32 years of coaching experience to Dallas. He most recently served four years as the head coach of the Los Angeles Sparks where he compiled a combined regular-season mark of 85-51 and a 13-9 mark in the playoffs. Agler guided the Sparks to four straight playoff appearances, winning the 2016 WNBA Championship and reaching the Finals again in 2017. Agler's stint in LA also included back-to-back 28-6 seasons in 2016 and 2017. While with the Sparks, Agler coached 2016 MVP Nneka Ogwumike, 2016 Finals MVP Candace Parker and two-time WNBA

Defensive Player of the Year Alana Beard.

Prior to his stint with the Sparks, Agler spent seven seasons as head coach and general manager of the Seattle Storm, guiding that team to the playoffs in each of his first six campaigns while compiling a regular season record of 136-102. Agler was recognized as the WNBA Coach of the Year in 2010, the same year his Storm captured the WNBA Championship.

Agler first joined the WNBA as head coach and general manager of the expansion Minnesota Lynx from 1999-2002. Following his time in Minnesota, he was an assistant with the Phoenix Mercury in 2004 before spending the 2005-07 seasons as an assistant under Dan Hughes with the San Antonio Stars.

In 1996, Agler began his career in professional basketball serving as head coach of the American Basketball League's Columbus Quest from 1996-1999. In the team's short stint, Agler played a prominent role, leading the team to back-to-back championships in 1997 and 1998, and was named ABL Coach of the year for the 1996-97 campaign. In three seasons, Agler complied a 72-18 regular season record and 10-4 mark in the postseason.

The Prospect, OH native spent 15 seasons coaching in the collegiate ranks, including 13 seasons as a head coach. He posted a collegiate record of 248-135. From 1993-96 he served as the head women's basketball coach at Kansas State. In 1988, Agler took over as the head women's coach at the University of Missouri-Kansas City. In five seasons at UMKC, he was 85-54 and took the Kangaroos from a 9-16 record in 1988-89 to four straight winning seasons between 1989-90 and 1992-93.

AGLER AS A WNBA HEAD COACH

IN GAME	REGULAR Year 1999 2000 2001 2002	SEASON Team Minnesota Minnesota Minnesota Minnesota	G 32 32 32 19	W 15 15 12 6	L 17 17 20 13	PC PCT .469 .469 .375 .316	DST-SEASON Finish T4th/West 6th/West 6th/West	G	W	L	PCT
RELATIONS	2008 2009 2010 2011 2012 2013 2014	Seattle Seattle Seattle Seattle Seattle Seattle Seattle Seattle Seattle	34 34 34 34 34 34 34 34	22 20 28 21 16 17 12	13 12 14 6 13 18 17 22	.647 .588 .824 .618 .471 .500 .353	2nd/West 2nd/West 1st/West 2nd/West 4th/West 4th/West T4th/West	3 3 7 3 3 2	1 1 7 1 1 0	2 2 0 2 2 2	.333 .333 1.000 .333 .333 .000
ILE MEDIA	2015 2016 2017 2018 TOTALS	Los Angeles Los Angeles Los Angeles Los Angeles (15 years)	34 34 34 34 489	14 26 26 19 269	20 8 8 15 220	.412 .765 .765 .559 .550	4th/West 2nd/West 3rd/WNBA	3 9 8 2 43	1 6 5 1 24	2 3 1 19	.333 .667 .625 .500 .558





ERIN PHILLIPS

ASSISTANT COACH

Erin Phillips returned as an assistant coach under Head Coach Brian Agler and is in her second season on the Wings' coaching staff. She was first brought on after the 2017 season, replacing the retired Bridget Pettis.

In May of 2017, Phillips officially retired from the game after playing in the WNBA for nine seasons, and moved into a leadership role as the club's Director of Player and Franchise Development. In that role, Phillips worked closely with the Wings basketball operations department in many capacities that included on-court player development, game planning, scouting and draft preparation. She also assisted the players with off-court development initiatives, serving as a liaison between the roster and staff in areas such as strength and conditioning, nutrition and sports psychology. She also served the organization in a business role, assisting with corporate partnership engagement, ticket sales initiatives, and community relations.

Phillips joined the Wings organization as a player in 2016 after a multi-faceted trade between the team and the Los Angeles Sparks in March of 2016. As a player, the two-

time WNBA champion played 229 games (101 starts), averaging 20.0 minutes per game and scoring 6.3 points per game for four franchises: the Indiana Fever, Phoenix Mercury, Connecticut Sun and the Wings. She was seen as a leader on and off the court and helped players develop and perfect their skills. She also performed as a two-time Olympian for her native Australia, winning a silver medal in the 2008 Beijing games.

A native of Carlton, Victoria in South Australia, Phillips now resides in McKinney, TX with her wife Tracy and their twins, Brooklyn and Blake.



basketball program in the same capacity for the 2013-14 season.

CRYSTAL ROBINSON

ASSISTANT COACH

Crystal Robinson comes to the Wings after winning the 2018 WNBA Championship as an assistant coach with the Seattle Storm. Before joining the coaching ranks, Robinson played for the Colorado Xplosion of the ABL and was then drafted by the WNBA's New York Liberty in 1999. The Atoka, Oklahoma native played eight seasons in the WNBA, ending her playing career with the Washington Mystics during the 2007 season.

Robinson's first coaching experience came immediately after retiring, spending the 2007 and 2008 campaigns on the Mystics' sideline. She would continue her coaching career at the high school and collegiate levels before returning to the WNBA with the Storm.

Robinson's collegiate coaching career began in her native Oklahoma, as the Murray State College women's basketball head coach, leading the Lady Buffs to an overall record of 79-37 spanning 2009-12. She spent one season as an assistant at Utah State (2012-13), and the following year, joined the Texas Christian University women's

A 2011 Oklahoma Sports Hall of Fame inductee, Robinson played her collegiate basketball at Southeastern Oklahoma State University. She graduated in 1996, re-writing the program's history books, leaving her name in the top 10 in all statistical categories except one (FG%). She is still the program's all-time leader in points (3,023), rebounds (1,165), assists (547), and steals (376), and has since been inducted into the Southeastern Oklahoma State University Hall of Fame. Upon graduation, Robinson competed for the USA Basketball Women's National Select Team in 1997.

ARLINGTON

MEDIA

COACHING STAFF



BASKETBALL OPERATIONS

ARLINGTON

IN GAME

WNBA

2019 SCHEDULE

16 // 2019 DALLAS WINGS MEDIA GUIDE





TRAVIS CHARLES

Director of Basketball Operations

Travis Charles is going into his sixth season overall with the team, his first as the Director of Basketball Operations. Charles had previously been the squad's Manager of Basketball Logistics, aiding the team's coaching staff by overseeing all logistics and strategy for basketball operations in video, scouting and travel.

Charles has played a versatile role for the team's coaching staff by overseeing all logistics and strategy for basketball operations in video, scouting and travel.

Charles brings over six years of experience in playing key roles for WNBA teams. He has extensive experience in scouting by assisting coaching staffs on what is needed to form a championship team.

In 2011, Charles began his career in the WNBA when he joined the Atlanta Dream. While there, he supported the coaching staff and team in basketball operations, scouting and strategizing of scouting reports. He played a pivotal position in helping the Dream coaching staff take the team to the WNBA finals in 2013.

Charles is originally from Canada, where he graduated from Concordia University with a bachelor's in interdisciplinary studies.



Bryce Agler

Director of Player Development

Bryce Agler, the son of Head Coach Brian Agler, will fill the role of Director of Player Development. Agler had previously served as a Development Coach for Los Angeles Sparks, helping the Sparks to a WNBA Championship in 2016. Additionally, Agler was an assistant coach at Eastern Illinois University.

In addition to his work with Los Angeles, Agler also has basketball experience at the collegiate level, most recently as the video coordinator for the women's basketball program at Southern Methodist University (2017-18). Prior to SMU, Agler worked as an assistant coach for the men's basketball program at his alma mater, Wittenberg University

Agler graduated from Wittenberg University in Springfield, Ohio, in 2014 with a B.A. in Communications and a minor in Sports Management. While studying at Wittenberg, Agler worked as a student coach with the men's basketball team, assisting in on-court drills during practices and individual workouts.

ARLINGTON

COMMU RFI ATI

DIA

BASKETBALL OPERATIONS





ALLISON RUSSELL

HEAD ATHLETIC TRAINER

Allison Russell enters her sixth season as Head Athletic Trainer. In her role, she implements and supervises all sports medicine services for the Dallas Wings players.

Russell joined the franchise in 2011 where she served in a part-time basis for two seasons, when it was located in Tulsa, OK. Prior to arriving with the team, she had served as a Clinical Athletic Trainer with STI: Physical Therapy and Rehab in Phoenix, AZ from 2008-2011.

In March of 2014, Russell became a full-time member of the franchise as Head Athletic Trainer and Director of Basketball Operations where she oversaw all medical aspects, as well as the day-to-day operations for the team.

After completing her bachelor's program at the University of Tulsa, Russell was offered a graduate assistantship in the Sports Medicine Department at Oral Roberts University (ORU) in the fall of 2004. While at ORU, she began her Masters in public school administration while working with ORU's women's soccer and women's basketball programs. In May of 2005, she was hired as the director of sports medicine at ORU where she oversaw the Sports Medicine Department and continued to work primarily with women's basketball and women's soccer.

The Tulsa, OK native earned her bachelor's degree in Athletic Training in 2004. While at Tulsa, she worked with their football, women's soccer, women's basketball, and men's and women's track and field programs.



DANNY WARDELL

STRENGTH & CONDITIONING

Danny Wardell is in his third year as the Dallas Wings strength and conditioning coach. Wardell comes from the University of Texas at Arlington where he works with the men's and women's basketball teams. Prior to joining his stints with the Dallas Wings and UTA, Wardell worked with the men's basketball program at Northwestern State University in Natchitoches, Louisiana.

A native of Great Britain, Wardell worked as a graduate assistant at Northwestern State University for one year, working primarily with the women's basketball team and assisting with men's basketball and football. The Demons men's basketball team went on to participate in the NCAA tournament after winning the Southland Conference Tournament.

In the summer of 2013, Wardell spent time with the University of Arkansas, where he was the assistantant strength & conditioning coach for the Razorbacks men's

basketball team. At Arkansas, Wardell worked under David Deets, one of the most well respected basketball strength coaches in the country.

Prior to his move to the USA, Wardell was the head of youth strength & conditioning coach for the Huddersfield Giants Rugby League team, handling duties for both scholarship and academy squads.

Wardell earned a master's degree in health and human performance at Northwestern State University, and graduated from the University of Huddersfield with a Bachelor of Science degree in sports coaching with Honors. He is a Certified Strength and Conditioning Specialist (CSCS) from the National Strength and Conditioning Association (NSCA), and he also holds the Certification in Applied Functional Science (CAFS) from the Gray Institute and Sports Performance Certification from United States Weightlifting (USAW). His hometown is Huddersfield, England.



DALLAS WINGS





1 BROOKE McCARTY-WILLIAMS

POSITION: GUARD HEIGHT/WEIGHT: 5-4/123 YEARS PRO: ROOKIE COLLEGE: TEXAS BIRTH DATE: 10/2/1995 PLACE: MADISONVILLE, TX



COLLEGE

At Texas, Brooke McCarty-Williams averaged 11.6 points per game and 3.0 assists per outing for her career, appearing in 139 games. She is the Longhorn's 15th all-time leading scorer and 10th all-time assist leader, holds the fourth best three-point percentage (39.8 percent), made the second most three-pointers in UT history (245), started the seventh most games in program history (118) and played the fifth most games in Longhorn women's basketball history. Scored in double figures 84 times in her career. Three career double-doubles. Played 4,166 minutes in her Longhorn career – more total minutes than any other player in program history. Played eight career games of 40 or more minutes. One of just six players in program history to earn First-Team All-Conference honors in three different season.

HIGH SCHOOL

Played four varsity seasons at Clear Springs High School under coach Pam Crawford. Ranked as No. 11 overall recruit and No. 6 guard in the country, according to ESPN.com. Played in the McDonald's All American Game in Chicago [April 2, 2014]. Registered two points, two steals and an assist in 12 minutes of action. Scored more than 2,000 career points at Clear Springs High School. Three-time TABC first-team all-state 5A, first-team all-region, first-team all-district. Three-time district 24-5A MVP. As a senior in 2013-14, averaged 27.3 points per game, 3.3 rebounds per game, 5.2 assists per game and 4.5 steals per game. As a junior in 2012-13, was TGCA first-team all-state 5A, lead her team to the UIL state semifinals in Austin and averaged 19.8 points per game, 4.9 assists per game and 4.0 steals per game. As a sophomore in 2011-12, averaged 18.4 points per game, 4.3 assists per game, 3.5 steals per game and shot 48 percent from three-point range. As a freshman in 2010-11, averaged 20.5 points per game, 3.6 assists per game, 4.9 steals per game and shot 41 percent from three-point range. Member of the Cy-Fair Shock AAU team that won the 2013 Nike National Championship.

PERSONAL

Born Brooke Michelle McCarty on October 2, 1995 in Madisonville, Texas. Daughter of Lisa Garrett. Has one younger brother, Tyler. Married to Kamron Williams.

CAREER TRANSACTIONS

Signed by the Wings before the 2019 season started. Spent training camp with the Los Angeles Sparks prior to the 2018 WNBA season.

I TAYLER HILL

POSITION: GUARD HEIGHT/WEIGHT: 5-9/145 YEARS PRO: 7 **COLLEGE: OHIO STATE** BIRTH DATE: 10/23/1990 PLACE: MINNEAPOLIS, MN





2018

Debuted with the Wings on 7/31 against Chicago... Scored four points with just seven mintues played... Played 13 games with the Mystics be- 2013 fore joining the Wings... Averaged 6.2 point per game with 0.9 assists Started in the first seven games for the Mystics... averaged 17.4 minutes and 2.5 rebounds...

2017

Started in 16 out of 18 games played...averaged 25.6 minutes per game...averaged 13.3 points per game including a season high of 21 points in back-to-back games...scored 10+ points in eight games and 20+ points in four games...posted a career high in field goals made (8) against Minnesota on 6/23...averaged 2.6 assists per game, including a career high eight assists against Connecticut on 5/31...averaged .938 from the free throw line ...

2016

Started in 32 out of 32 games played...led team in points per game (15.4), the highest average of her career...led team in minutes per game (29.3), also the highest average of her career...scored 10+ points in 18 games and 20+ points in nine games...led team in points in 15 contests... averaged 2.9 assists per game...posted a career high night against San Antonio on 8/28 where she scored a career high 26 points, shooting conference in scoring across all games (13th in the nation). Also ranked 7-of-16 from the field, including a career high 5-of-10 shooting from three-point range...shot a career high 11-of-15 from the free throw nationally) and was third in the league in steals. 2010-11: Breakout line against Dallas on 5/18...averaged .351 from three-point range... averaged .829 from the free throw line...ended the season just 42 points and All-Conference Honorable Mention honors after taking over at the shy of her 1,000th career point...scored 493 total points this season, 2 guard opposite Prahalis. PREP/MISC: State of Minnesota's all-time more than her combined total over the first three seasons (465)...

2015

Saw action in 32 games this season...averaged 17.0 minutes per game... averaged 7.5 points per game...scored a career high 20 points vs. Connecticut on 8/9...averaged .319 from three-point range...played a career high 34 minutes vs. Indiana on 9/8...connected on four threepoint shots in two games this season, tying her career high...collected a A native of Minneapolis, MN, Hill is the all-time leading scorer (boy or career high four steals in two games this season ...

2014

5 in a victory over New York, following the birth of her son on June 18... averaged 7.8 minutes and one point per game in a brief stint towards

the end of the regular season ...

per game (eighth amongst rookies)...scored 6.5 points per game (sixth amongst rookies)...dished out 1.5 assists per game (eighth amongst rookies)...second amongst rookies in three-point percentage (.333)... scored a career-high 16 points on three occasions, including the last two games of the regular season...

College: A two-time selection to the All-Big Ten First Team and a threetime choice for the conference's All-Defensive team. As a four-year starter for the Buckeyes, played alongside a pair of WNBA first round draft picks (Jantel Lavender and Samantha Prahalis). 2012-13: Voted by media and coaches to All-Big Ten First Team for the second straight year, this time after leading the conference in points per game and minutes played. Increased her streak of double-figure scoring games to 64 en route to capping her career as the fifth-leading scorer in school history. 2011-12: Playing in the backcourt with Prahalis and earned All-America Honorable Mention (WBCA), All-Big Ten First Team, and All-Big Ten All-Defensive Team honors in a season in which she led atop the Big Ten in made 3-pt. FGs per game in conference action (12th season on both ends of floor resulted in Big Ten All-Defensive Team career points leader. Her cousin, Devon George (also of Minneapolis), was part of three NBA championship teams over 13 seasons; brother P.J. played at Ohio State.

PERSONAL

girl) with 3,888 points in Minnesota high school history.

CAREER TRANSACTION

Saw action in five games after returning to the Mystics lineup on August Selected in the first round (4th overall) of the 2013 WNBA Draft... Traded to the Dallas Wings on Ju;y 23, 2018...

TAYLER HILL

PLAYERS

2018 SEAS 0N

RECORDS

TEAM HISTORY

WNBA

OPPONENTS

ARLINGTON

IN GAME

COMMUNITY RELATIONS

MEDIA



CAREER REGULAR SEASON

<u>% ORB</u>	DRB	TRB	AST	STL	DIV	TOV	DE	DTC
0			7.51	JIL	BLK	TOV	PF	PTS
13 8	50	58	51	23	3	38	30	220
0 00	1	1	2	1	0	0	0	5
26 10	33	43	28	29	3	28	31	240
9 13	71	84	93	35	4	40	66	493
88 5	29	34	47	16	1	26	30	240
9 3	12	15	20	3	2	17	8	74
7 1	7	8	13	2	1	11	6	39
000 2	5	7	7	1	1	6	2	35
1 39	100	225	2/1	107	12	1/0	165	1272
29 .7 00	3 1 10 2	3 12 1 7 10 2 5	3 12 15 1 7 8 0 2 5 7	3 12 15 20 1 7 8 13 0 2 5 7 7	3 12 15 20 3 1 7 8 13 2 0 2 5 7 7 1	3 12 15 20 3 2 1 7 8 13 2 1 0 2 5 7 7 1 1	3 12 15 20 3 2 17 1 7 8 13 2 1 11 0 2 5 7 7 1 1 6	3 12 15 20 3 2 17 8 1 7 8 13 2 1 11 6 0 2 5 7 7 1 1 6 2

CAREER	PLAYOF	F ST	ATISTIC	CS																			
SEASON	TEAM	G	MP	FG	FGA	3P	3PA	FT	FTA	ORB	TRB	AST	STL	BLK	TOV	PF	PTS	FG%	FT%	MP	PTS	TRB	AST
2013	WAS	3	55	7	19	4	12	1	2	2	5	2	3	0	1	4	19	.368	.500	18.3	6.3	1.7	0.7
2014	WAS	1	4	0	2	0	1	0	0	0	1	2	0	0	0	1	0	.000	.000	4.0	0.0	1.0	2.0
2015	WAS	3	79	10	23	6	13	10	12	2	9	2	1	1	3	7	36	.435	.833	26.3	12.0	3.0	0.7
Car		7	138	17	44	10	26	11	14	4	15	6	4	1	4	12	55	.386	.786	19.7	7.9	2.1	0.9

SEASON/CAREER/PLAYOFFS HIGHS:

	2018	CAREER	PLAYOFFS
PTS	11 vs PHX 6/30	26 vs SA 8/28/16	19 vs NYL 9/20/15
FGM	3 vs PHX 6/30	8 vs 6/23/17	6 vs NYL 9/20/15
FGA	8 vs PHX 6/30	22 (2 Times)	10 vs NYL 9/20/15
3FGM	2(2 Times)	5 (2 Times)	6 vs NYL 9/20/15
3FGA	4 (2 Times)	10 vs SA 8/28/16	7 vs NYL 9/20/15
FTM	5 vs PHX 6/30		7 vs NYL 9/18/15
FTA	6 vs PHX 6/30		8 vs NYL 9/18/15
OR	2 vs PHX 6/12	2 (7 Times)	2 vs NYL 9/22/15
DR	2 (Two Times)	6 vs NY 5/14/16	3 vs NYL 9/22/15
TR	3 vs ATL 8/11	8 vs NY 5/14/16	5 vs NYL 9/22/15
AST	2 (4 Times)	8 vs CON 5/31/17	2 vs IND 8/23/14
STLS	2 (Two Times)	4 (3 Times)	2 vs ATL 9/19/13
BLKS	1 vs PHX 6/30	2 vs IND 9/10/17	1 vs NYL 9/20/15
MIN	32 vs CON 8/14	32 vs CON 8/14	31 vs NYL 9/18/15

22 // 2019 DALLAS WINGS MEDIA GUIDE

2019 SCHEDULE



3 | KAELA DAVIS

POSITION: GUARD HEIGHT/WEIGHT: 6-2/170 YEARS PRO: 3 COLLEGE: SOUTH CAROLINA BIRTH DATE: 3/15/1995 PLACE: SUWANEE, GA

WNBA AWARDS 2017: All-WNBA Rookie Team



2018

Made her first career start at Indiana on 6/8... Scored a season-high 15 points off the bench against the Atlanta Dream on 5/26... Grabbed a season high of seven rebounds and co-led the team in total boards alongside Liz Cambage against the Storm on 6/2... Played 12 minutes in the season opener and led the Wings in scoring off the bench with 10 points against the Mercury.

2017

Played in 33 of the 34 games in 2017... Averaged 6.1 points, 1.4 rebounds, 1.0 assists and 15.9 minutes per game... Set a career high on 7/16 vs Chicago, scoring 23 points... Is the first rookie to score 23 points since the 2014 season... Also set a career high in minutes playerd with 28... Became the first rookie in franchise history to score 20 points in a season opener... Finished in the top five amongst rookies in free throw percentage at .754... Recorded a new season high in assists with four.... Finished in the top five in five categories for rookie leaders in the league, that includes fourth in scoring for all rookie leaders... Named to the WNBA All-Rookie Team.

COLLEGE

Renounced remaining season of college eligibility on 4/3/17 to enter the draft.... NCAA Stockton Regional Most Outstanding Player.... SEC All-Tournament Team.... CoSIDA Academic All-District 4.... Finished season 24th in SEC in scoring (12.7 ppg), 9th in 3s made per game (1.6).... Averaged 15.8 points in the postseason (SEC and NCAA Tournaments).... Powered Gamecocks to third-straight SEC Tournament title with 16.3 points per game on 50.0 percent shooting, including 71.4 percent from 3-point range.... Four of her eight 20-point games this season came in the postseason, including both games of the Stockton Regional to put Gamecocks into second Final Four in three seasons.... Shot 67.9 percent in two games of the Stockton Regional, including five 3s against Quinnipiac in Sweet 16.... Locked in on defense to shut down opponents' top perimeter threat late in the season.... Prior to South Carolina, played two seasons at Georgia Tech earning All-ACC honors in both (first team in 2015, second team in 2014).... Fastest player in Georgia Tech history to reach 1,000 career points (52 games).... Two-time First-Team All-ACC selection.... Led the ACC in scoring in league games, pouring in 19.2 points per game as a sophomore.... Ranks seventh in Georgia Tech history with 153 career

made 3-pointers and is tied for second with seven made 3s against Alabama A&M on Dec. 7, 2013.

INTERNATIONAL

Entered her first season of international play in January of 2018 with team Galatasaray of Turkey... Saw action in 17 games averaging 10.3 points and 3.2 rebounds per game... On April 18, she led her team to a eurocup championship recording 21 points and aided in taking team Galatasaray to the Turkish league quarter finals.

PERSONAL

Daughter of Kendra and Antonio Davis; has a twin brother A.J., who plays basketball at Central Florida.... Father spent 13 years in the NBA playing for four teams – the Pacers, Raptors, Bulls and Knicks – and is currently an analyst at ESPN.... Went to Buford High School and ranked as the No. 1 guard and the No. 2 overall recruit in the 2013 class by ESPN.... Named a McDonald's and a WBCA High School All-American..... Was a three-time all-state and all-county selection (2010, 2011, 2012).... Led Norcross to a 5A state title as a freshman (2010) and Buford to a 2A state title as a sophomore (2011) and runner-up honors as a junior (2012)..... Sat out the second half of her senior season due to a medical issue.... Has three gold medals with USA Basketball – 2012 FIBA U17 World Championships, 2012 FIBA 3x3 U18 World Championships and 2011 FIBA Americas U16 Championship.

CAREER TRANSACTIONS

Selected by the Dallas Wings as the tenth overall pick in the 2017 WNBA Draft

GAME

KAELA DAVIS





CAREER REGULAR SEASON

SEASON	TEAM	G	GS	MP	FG-FGA	FG%	6 3P	3PA	3P%	FT	FTA	FT%	ORB	DRB	TRB	AST	STL	BLK	TOV	PF	PTS
2017	DAL	33	0	511	68-175	.389	15	35	.429	49	65	.754	10	36	46	33	16	3	50	56	200
2018	DAL	27	6	453	50-144	.347	10	41	.244	25	39	.641	13	42	55	37	9	1	35	57	135
Car		60	6	964	118-319	.370) 25	76	.329	74	104	.712	23	78	101	70	25	4	85	113	335
CAREER F	LAYOFF TEAM		TISTI MP	CS FG	FGA	3P	3PA FT	FTA	ORB	TRB	AST	STL	BLK	TOV PF	PTS	5 FG%	FT%	MP	PTS	TRE	AST
2017	DAL	1	6	0	1	0	1 0	0	0	1	1	0	0	0 1	0	.000	.000	6.0	0.0	1.0	1.0
2017																					

SEASON/CAREER/PLAYOFFS HIGHS

	2018	CAREER	PLAYOFFS
PTS	15 (2 Times)	23 vs CHI 7/16/17	
FGM	6 vs IND 8/2	9 vs CHI 7/16/17	
FGA	12 vs ATL 5/20	13 vs. CHI 7/16/2017	
3FGM	3 vs. CHI 7/20	3 (2 Times)	
3FGA	6 (2 Times)	6 (2 Times)	
FTM	4 vs ATL 5/20	8 vs PHX 5/14/17	
FTA	6 vs ATL 5/20	8 vs PHX 5/14/17	
OR	2 vs SEA 6/2	2 vs SEA 6/2/18	
DR	5 (Two Times)	5 (Two Times)	
TR	7 vs SEA 6/2	7 vs SEA 6/2/18	
AST	5 vs. ATL 5/20	5 vs. ATL 5/20/18	
STLS	2 (Two Times)	3 vs. SA 6/23/17	
BLKS	1 vs CON 7/22	1 (4 Times)	
MIN	38 vs WAS 8/5	38 vs WAS 8/5/18	3 vs WAS 9/6/17

IN GAME

COMMUNITY RELATIONS

MEDIA

2019 SCHEDULE



4 | SKYLAR DIGGINS-SMITH

POSITION: GUARD HEIGHT/WEIGHT: 5' 9"/145 YEARS PRO: 7 BIRTH DATE: 8/2/1990 COLLEGE: NOTRE DAME PLACE: SOUTH BEND, IN

WNBA AWARDS

2018: Dawn Staley Community Leadership Award
2018: Named to 2018 All-Star Game
2017: All-WNBA First Team
2017: Named 2017 All-Star Reserve
2015: Western Conference Player of the Month (June)
2014: Named 2014 All-Star Starter (June)
2014: Most Improved Player
2014: All-WNBA First Team
2013: All-Rookie Team

2018

Ranked third in the league in assists, dishing out 6.3 per game... Ranked in the top 10 in the league in points per game with a 19.5 ppg average... Recorded a new career performance at Indiana on 6/8 with 35 points and 12 rebounds... Recorded her 12th 20-point game on 7/20 against Chicago... Scored 18 points in the opening game against Phoenix, including 11 points in the fourth quarter... Tied a season-high 11 assists on 7/12 against the Sparks. Set the franchise records for most 20-point plus and 30-point plus games on 7/8/2018... Shattered her career best in points, rebounds and free throws made at Indiana on 6/8 with 35 points, 12 boards and 14-of-16 free throws made...

2017

Started and played in her first career playoff game on 9/6... Played and started in all 34 games... Averaged 18.5 points, 5.9 assists, 3.5 rebounds and 1.3 steals per game... Led the team in scoring (18.5), assists (5.8) blocks (0.82) and free throw percentage (.894)... Led the league in minutes per game (34.2), finished seventh in the league in scoring average, and fourth in assists per game... Recorded a historical game on 6/23 against San Antonio, scoring 30 points and setting a career high and franchise record for most 3-point shots made going 7-for-12... Set career highs in defensive rebounds (7) and total rebounds (8) on 6/9 against Los Angeles... Broke a career high in blocks with four on 8/30 against Chicago... Started her 100th career WNBA game on 6/13 against Los Angeles... Recorded her 1500th career point along with teammate Karima Christmas-Kelly on 5/25... Recorded her 2000th career point on 8/19... Was named to her third all-star game as a reserve in July... Was named to the All-WNBA First Team.

2016


Played in 28 games and started 27... Averaged 13.1 points per game, 3.4 assists per game and 1.9 rebounds per game... Missed seven games after recovering from an ACL injury that occurred in 2015... Was the second highest scorer for the team with 13.1 points per game... Recorded the second highest assists for the team with 3.4 per game... Ranked in the top 20 of the WNBA in scoring (13.1) and assists (3.4)... Scored season-high 29 points twice (at Los Angeles on 6/28 and at Atlanta on 7/22)... Recorded the most points scored by a Wings player for the season in the first quarter (15 points) against Atlanta on 7/22... Tied a season high of nine assists and four steals vs. Chicago on 8/28... Scored 20 points or more six times.

2015

Appeared and started in the first nine games for the Tulsa Shock leading



Scored 1000th point on June 9, 2015 Played her 100th game on September 11, 2016 Scored her 1500th point on May 25, 2017 Started her 100th career game on June 13, 2017 Recorded a franchise record in 3-pointers made on June 25, 2017 Scored her 2000th point on August 19, 2017 Recorded a franchise record for most 20 and 30-point games in a season on July 8, 2017



the team to a 8-1 record... Averaged 17.8 points per game, 5 assists per game, 1.5 steals per game, and 2.7 rebounds per game through nine games... Suffered an ACL tear on June 28 against Seattle, ending her season... Scored her 1000th career points on June 9 vs. Seattle... Scored a season-high 31 points on June 28 against Seattle... Attempted career-high eight three- pointers on June 28 against Seattle... Named Western Conference Player of the Month for June... Named the WNBA Western Conference Player of the Week for the second week of the season.

2014

Appeared and started in all 34 games for the Tulsa Shock... Averaged a career-high 20.1 points per game, a career-high 2.5 rebounds per game, a career-high 5.0 assists per game, a career-high 1.5 steals per game and a career-high 35.1 minutes per game... Shot a career-high 42.3 percent from the field and shot a career-high 28.2 percent from three... Scored a career-high 34 points, made a career-high 14 field goals and attempted a career-high 23 field goals in San Antonio on July 22... Totaled a career-high 12 assists vs. Minnesota on July 10... Grabbed a career-high eight rebounds in San Antonio on May 17... Played a career-high 43 minutes in Indiana on June 25... Scored a total of 683 points, breaking the Shock single-season record in total points previously held by Deanna Nolan (559)... Averaged 20.1 points per game, breaking the Shock single-season record in scoring average previously held by Deanna Nolan (16.9)... Totaled 170 assists, breaking the Shock single-season record in total assists previous held by Deanna Nolan (150)... Scored in double-figures in 33 out of 34 games... Ranked second in the WNBA in points per game (20.1)... Ranked fourth in the WNBA in assists per game (5.0)... Ranked first in the WNBA in minutes played (35.1)... Scored 27 points in the 2014 All-Star game, the second most scored in All-Star game history... Named a 2014 WNBA All-Star Starter... Named the WNBA Western Conference Player of the Week for the fourth week of the season... Named the 2014 Most Improved WNBA Player... Named to the First Team All-WNBA Team.

2013

Appeared in 32 games, starting 21 for the Tulsa Shock... Averaged 8.5 points , per game, 1.9 rebounds per game, 26.4 minutes per game and led the Shock in assists per game (3.8)...Shot 32.8 percent from the field...Scored in double figures 12 times...Scored a career-high 22 points and matched a career-high 15 field goal attempts vs. Phoenix on June 16...Earned 11 assists twice against Washington on May 27 and at Minnesota on June 23...Earned career-high 42 minutes played



twice in a row vs. Washington on May 27 and in New York May 31... Ranked third amongst rookies averaging 8.5 points per game...Ranked tenth amongst rookies averaging 1.9 per game...Ranked first amongst rookies (11th in the league) in assists per game with 3.8...Ranked first amongst rookies with 1.28 steals per game...Ranked second amongst rookies in minutes per game with 26.4...Ranked tenth amongst rookies shooting 32.8 percent from the field...Named to All-Rookie Team.

COLLEGE

Three-time All-American at Notre Dame ... Led Notre Dame to NCAA title game as a sophomore and junior, earning Regional MOP and Final Four All-Tournament honors each time... BIG EAST Player of Year as junior and senior; three-time All-BIG EAST First Team and three-time BIG EAST All-Academic selection... Teammates for 3 years with current WNBA 1st round pick Devereaux Peters, as Irish went to Final Four in 2012 and 2013... Notre Dame's all-time leader in career scoring and steals, she also ranks No. 2 in assists... First Notre Dame player to reach 2,000 pts, 500 assists, 500 rebounds in career... Fighting Irish career leader in steals, FTs made and attempted, games started, minutes played... Started all but one game in her career, giving up starting role on February 26, 2011 in order for walk-on Mary Forr to start on Senior Day... 2012-13: Finalist for Wooden and Lieberman awards as well as Naismith Trophy... BIG EAST Player of Year... Led Irish to a No. 1 seed in NCAAs... 2011-12: Leiberman Award winner as nation's top guard... All-America pick (State Farm Coaches, AP, Wooden), BIG EAST POY, First-Team all-conference, Raleigh Regional MOP and All-Final Four Teams... Fourth Div. I player since 2001-02 to register 600 points, 200 assists, 100 steals in a season... Among BIG EAST leaders, ranked first in assists and steals, fourth in scoring... Set Notre Dame season steals record... Had Notre Dame's first post-season triple-double (in NCAA Regional vs. Maryland, 22 pts, 11 assts, 10 rebs)... 2010-11: All-America (State Farm), First-Team All-BIG EAST, Dayton Regional MOP,

Final Four All-Tournament Team... 2009 Gatorade Nat'l HS Athlete of Year... Two-time Gatorade Indiana POY... Worked at ESPN during the summer of 2013.

PERSONAL

Born and raised in South Bend, Indiana...Attended Washington High School (Ind.), where she led the team to a 26-1 slate, a runner-up finish in the 2009 Indiana Class 4A State Tournament and a No. 4 national and No. 2 Midwest Region ranking by USA Today...Finished prep career with 2,790 points (25.9 ppg.), the third-highest girls' scoring total in Indiana history..... McDonald's All-American (2009), was named co-MVP of the McDonald's High School All-American Game... At Notre Dame majored in Business Management... Maintained a 3.91 GPA in high school, ranked No. 6 among 300 students in AP and honors courses and was a member of the National Honor Society... Daughter of Renee Scott and Tige Diggins and stepdaughter to Maurice Scott... Has three brothers, Destyn Diggins, Maurice Scott, Jr. and Tige Diggins, Jr.; and one sister, Haneefah Davis... Was married on April 29, 2017 to Daniel Smith.

CAREER TRANSACTIONS

Selected in the first round (3rd overall) by the Tulsa Shock in the 2013 WNBA Draft... Signed a multi-year contract extension with the Dallas Wings on March 15, 2016.

A



CAREER REGULAR SEASON

SEASON	TEAM	G	GS	MP	FG-FGA	FG%	3P	3PA	3P%	FT	FTA	FT%	ORB	DRB	TRB	AST	STL	BLK	τον	PF	PTS
2013	TUL	32	21	845	89-271	.328	19	78	.244	75	90	.833	15	46	61	123	41	8	92	65	272
2014	TUL	34	34	1192	232-547	.424	33	116	.284	186	221	.842	25	61	86	170	50	20	97	88	683
2015	TUL	9	9	289	51-126	.405	13	29	.448	45	49	.918	11	13	24	45	14	3	18	16	160
2016	DAL	27	25	765	113-290	.390	23	77	.299	104	132	.788	12	39	51	91	29	8	63	53	353
2017	DAL	34	34	1162	192-455	.422	49	140	.350	195	218	.894	23	95	118	198	45	28	94	80	628
2018	DAL	32	32	1092	186-461	.403	51	172	.297	151	180	.839	21	86	107	199	46	17	81	73	57
CAREER		168	155	5345	863-2150	.401	188	612	.307	756	890	.849	107	340	447	826	225	84	445	375	2670

CAREER P	LAYOF	F ST/	ATISTIC	S																		
SEASON	TEAN	1 G	MP	FG	FGA	3P	3PA	FT	FTA	ORB	TRB	AST	STL	BLK	TO\	/ PF	PTS FG%	FT%	MP	PTS	TRB	AST
2017	DAL	1	35	6	18	1	5	2	2	0	2	3	0	0	2	3	15 .333	1.000	35.0	15.0	2.0	3.0
2018	DAL	1	38	8	19	1	6	6	6	1	4	7	0	0	5	3	23 .421	1.000	38.0	23.0	4.0	7.0
CAREER		2	73	14	37	2	11	8	8	1	6	10	0	0	7	6	38 .378	1.000	36.5	19.0	3.0	5.0

SEASON/CAREER/PLAYOFFS HIGHS

•	•		
	2018	CAREER	PLAYOFFS
PTS	35 vs IND 6/8	35 vs IND 6/8/18	23 vs PHX 8/21/18
FGM	11 vs ATL 8/11	14 vs SA 7/22/14	8 vs PHX 8/21/18
FGA	27 vs ATL 8/11	23 vs SA 7/22/14	19 vs PHX 8/21/18
3FGM	6 vs ATL 5/20	7 (three times)	1 vs PHX 8/21/18
3FGA	10 vs NYL 5/29	11 vs 6/23/18	6 vs PHX 8/21/18
FTM	14 vs IND 6/8	14 vs IND 6/8/18	6 vs PHX 8/21/18
FTA	16 vs IND 6/8	16 vs IND 6/8/18	6 vs PHX 8/21/18
OR	2 (Two Times)	5 vs SA 5/17/14	1 vs PHX 8/21/18
DR	11 vs IND 6/8	11 vs IND 6/8/18	3 vs PHX 8/21/18
TR	12 vs IND 6/8	12 vs IND 6/8/18	4 vs PHX 8/21/18
AST	11 (Two Times)	12 vs MIN 7/10/14	7 vs PHX 8/21/18
STLS	3 vs SEA 6/2	6 vs CHI 6/22/14	0 vs PHX 8/21/18
BLKS	2 vs ATL 5/20	4 vs CHI 8/30/17	0 vs PHX 8/21/18
MIN	40 vs IND 6/8	44 vs CHI 7/16/17	3 vs WAS 9/6/17

WNBA

COMMUNITY RELATIONS

IN GAME

2019 SCHEDULE **6 | KAYLA THORNTON**

14 Associated Press Honorable All-American... UTEP's career record holder for doubles (40), field goals (600) & attempts (1,387), free throws (390) & attempts (530), points (1,679) & rebounds (1032)...Three-time All C-USA pick, Two-Time All-Defensive Team selections... Compiled a record of 96-36 during her career, the best four-year stretch in program history, which was aided by an unprecedented three straight 20-plus win seasons... Tabbed to the All C-USA second team for a second straight season... First Miner since Jareica Hughes (four straight years, 2007-10) & fifth overall to garner multiple all-league accolades... Paced the team in double-doubles (13) and steals (61)... Was one of two players in C-USA to have a top-10 ranking for both boards & scoring... Garnered placement on the All Conference USA second team and was a C-USA All-Tournament team member as well... Among C-USA leaders for FG% (fifth), offensive

rebounds (seventh), rebounding (10th) and scoring (22nd)... Started

every game she played in (32), only missing the regular-season finale.

Started playing overseas in 2014 for the BSNF league out of Puerto Rico,

where she was named Forward and Import Player of the Year for two

seasons (2014 & 2016)... In 2015 she joined the Israeli league, and was

part of the starting five for Maccabi Ramat Hen for two seasons (2015

& 2016)... Was named to the Eurobasket.com All-Israeli League 1st

Team and All-Imports Team in back-to-back seasons (2015 & 2016)...

Reached the Israeli Cup Semifinals and Israeli League Semifinals in

2015... Was also named Eurobasket.com All-Israeli League Honorable

Mention in 2016 and reached the Israeli cup and league finals, along

Mention and All-Imports Team... Won 2018 WKBL title with KB Stars... Thornton was also named Player of the Year, Import Player of the Year

and First-Team All-Korea by Asia-Basket.com.

2018

POSITION: FORWARD HEIGHT/WEIGHT: 6' 1"/190

BIRTH DATE: 10/20/1992 **COLLEGE: UT-EL PASO**

PLACE: EL PASO, TX

YEARS PRO: 4

Scored a career high in points with 18 on 7/14/2018 against Seattle... Tallied double figures in 18 games, the most in her career... Scored four 3-point shots on 8/5 against Washington a new season/career high... She recorded a season-high 13 points and added five rebounds against the Dream on 5/20.

2017

Played in all 34 games... Started in one game... Averaged 6.8 points, 3.3 rebounds, and 17.2 minutes per game... Broke her own career high in points four times this season... The latest was on 8/23 with 15... Set a new career high in total rebounds with nine, and a new career high in defensive boards with seven... Set a new career high in free throws made with three... Played in her first playoff game on 9/6 against the Washington Mystics.

2015

Played in the WNBA in 2015 with the Washington Mystics for 10 games, where she averaged 2.2 points and 2.1 rebounds per game.

Second overall at UTEP for career double-doubles (21), third in career

rebounds (688) & ninth in scoring (1,016)... One of three Miners in

program history with at least 800 points, 100 steals & 600 boards...

Became the first player in program history to average a double-double

(19.5 points per game, 10.1 rebounds per contest). She also set single-

season school standards for consecutive double-digit scoring contests

(32), double-doubles (19), total points (663) and rebounds (344)... 2013-

COLLEGE Two-time All-Conference USA second-team honoree (2012 & 2013)...

with a regular season championship... Currently she is in her second season in the WKBL with the Shinhan Bank S-Birds, where she was named Asia-Basket.com All Korean WKBL First team... Was ranked third in scoring and in steals averaging 16.97 points and 1.83 steals per game... Began her stint in the WKBL in late 2016 where she was named player of the week 13 times... Was also named to the Korean WKBL All-Star Game, and earned Asia-Basket.com All-Korean WKBL Honorable

PERSONAL

INTERNATIONAL

Daughter of Lewis and Merteen Thornton... has two brothers... degree in criminal justice... Enjoys studying and being in the gym playing basketball in her spare time... Pre-game ritual includes praying... lists Candace Parker as her favorite basketball player ... Born in Germany due to her parents serving overseas in the military... Four-year standout at Irvin High School ... Graduated as the school's career record holder for points (1,953) while also amassing 884 rebounds... Number two scorer in the state among Texas 4A players ... Texas Girls Coaches Association all-state and all-star game honoree ... Was a standout in track & field, and claimed the district title in the 100-meter hurdles, long jump and triple jump while securing second place in the 100-meter dash.

CAREER TRANSACTIONS

Signed to a training camp contract with the Washington Mystics in 2015... Waived by the Mystics on July 16, 2015... Signed to a training camp contact to the Dallas Wings on April 6, 2017... Re-signed with the Wings on February 1, 2018.





KAYLA THORNTON





CAREER I	REGULA	R SE	ASON																				
SEASON	TEAM	G	GS	MP	FG-	FGA	FG%	3	P 3	3PA	3P%	FT	FTA	FT%	ORB	DRB	TRB	AST	STL	BLK	TOV	PF	PTS
2015	WAS	10	0	88	9-2	.7	.333	0)	1	.000	4	6	.667	12	9	21	1	3	3	5	12	22
2017	DAL	34	1	586	73-	-177	.412	1	.7	61	.279	68	85	.800	40	72	112	29	22	8	24	75	231
2018	DAL	34	32	971	114	4-255	.447	4	.3	121	.355	43	50	.860	44	93	137	62	35	12	37	93	314
CAREER		78	33	1645	196	6-459	.427	6	0	183	.328	115	141	.816	96	174	270	92	60	23	66	180	567
CAREER I	PLAYOF	F ST/	ATISTIC	S																			
SEASON	TEAM	G	MP	FG	FGA	3P	3PA	FT	FTA	ORB	TRB	AST	STL	BLK	TOV	PF	PTS	FG%	FT%	MP	PTS	TRB	AST
2017	DAL	1	6	0	1	0	1	0	0	0	1	1	0	0	0	1	0	.000	.000	6.0	0.0	1.0	1.0
2018	DAL	1	30	4	7	0	2	0	0	0	3	0	0	0	0	4	8	.571	.000	30.0		3.0	0.0
Car		2	36	4	8	0	3	0	0	0	4	1	0	0	0	5	8	.500	.000	18.0	4.0	2.0	0.5

SEASON/CAREER/PLAYOFFS HIGHS

	2018	CAREER	PLAYOFFS
PTS	18 vs SEA 7/14	18 vs SEA 7/14/18	8 vs PHX 8/21/18
FGM	5 (Two Times)	5 (Three Times)	4 vs PHX 8/21/18
FGA	11 (Three Times)	14 vs CHI 7/16/17	7 vs PHX 8/21/18
3FGM	4 vs WAS 8/5	4 vs WAS 8/5/18	
3FGA	7 (Two Times)	7 (Two Times)	2 vs PHX 8/21/18
FTM	6 vs ATL 5/20	6 vs ATL 5/20/18	
FTA	8 vs ATL 5/20	8 vs ATL 5/20/18	
OR	3 vs PHX 6/12	3 vs PHX 6/12/18	
DR	8 vs MIN 5/23	8 vs MIN 5/23/18	3 vs PHX 8/21/18
TR	9 vs MIN 5/23	9 (Twice)	3 vs PHX 8/21/18
AST	4 vs MIN 5/23	4 vs MIN 5/23/18	
STLS	4 vs NYL 5/29	4 vs NYL 5/29/18	
BLKS	1 (Two Times)	2 (Two Times)	
MIN	36 vs MIN 5/23	36 vs MIN 5/23/18	29 vs PHX 8/21/18

ARLINGTON

2019 SCHEDULE

29 // 2019 DALLAS WINGS MEDIA GUIDE



13 | MEGAN GUSTAFSON

POSITION: FORWARD HEIGHT: 6-3 YEARS PRO: ROOKIE **COLLEGE: IOWA** BIRTH DATE: 12/13/1996 PLACE: PORT WING, WI



COLLEGE

player in college basketball, and became one of only four NCAA Women's Big Ten All-Freshman Team. Appeared in every game of her Hawkeye career Basketball players to score 1,000 points in a single-season. She topped the with 14 starts. Only freshman in the Big Ten and one of three players in rankings in numerous categories in 2019 including points per game (27.9) the conference overall who led her tema in field goal percentage (.554), and field goal percentage (69.6). The Port Wing, Wisconsin native was also blocked shots (58), and rebounds (225). Compiled the third-most blocks the Big Ten Player of the Year and was First Team All-Conference in 2018- (58), fourth-most rebounds (225), and seventh-most points (352) of all 2019 and 2017-2018. The post player left lowa as the Hawkeye's all-time freshmen in program history. Led lowa in blocks 21 times, rebounds 17 leading scorer (women's and men's programs) with 2,804 points. 2017-2018, times, and scoring six times. Blocked three or more shots in 10 games. Played and started all 32 contests. Named an All-American by seven outlets. including Sports Illustrated (first team), the Associated Press (second team), HIGH SCHOOL USBWA (second team), College Sports Madness (second team), USA Today Ranked No. 12 at her position and No. 80 in her class by ESPN HoopGurlz. (second team), ESPNW (third team), and WBCA (honorable mention).

All-Big Ten selection (Coaches and Media). Big Ten All-Tournament Team Hawkeye Challenge All-Tournament Team. John R. Wooden Award National regional championships as a sophomore. Secured conference and regional Ballot, Late Season Top-20, and Midseason Top-25. Lisa Leslie Award Top- championships as a junior. Led her team to conference, sectional and 10 Finalist. Naismith Trophy Watch List, Late Season Top-30. 9-time Big Ten regional championships as a senior. Compiled 3,229 points, 1724 rebounds, Player of the Week – a Big Ten single season record. 6-time Big Ten Player and 628 blocks in her career. All-time scoring leader in Wisconsin, and the of the Week Honor Roll. 4-time College Sports Madness Player of the Week only player in state history to eclipse 3,000 points. Scored a single game, USBWA Player of the Week (Jan. 3). NCAA Statistical Champion in points state-record 64 points as a senior. Scored more than 50 points in back-toper game (25.7), field goal percentage (67.1), and field goals made (320). back nights. Scored 1,127 points in a season, another record for the state Finished the year ranked in the top-9 nationally in nine statistical categories. of Wisconsin. ESPN Top 100 recruit. Four-time all-conference selection in She led the nation in points per game (25.7), field goal percentage (67.1), and volleyball, and competed in the shot put, discus, triple jump, 300-meter field goals made (320), ranked third in double-double (28) and total points hurdles, and 100-meter hurdles in track. National Honor Society member, (823), fourth in defensive rebounds per game (9), fifth in rebounds per game has been an honor roll student throughout high school. Played AAU for the (12.8), sixth in total rebounds (411), and ninth in free throws made (183). Viking Club for one year, Team Wisconsin for one year, and Team Wisconsin One of only two NCAA women's basketball players in the last 10 years to Select Black for three years. Won the North Tartan Meltdown with Team average 24 or more points and 12 or more rebounds (Chiney Ogwumike, Wisconsin Select Black, the eighth-best team in the country in 2014. 2014). Only player in the country that averaged over 25 points. Only player in the country that shot over 67 percent from the field. Scored 20 or more PERSONAL points 24 times. Netted 30 or more points eight times. Pulled down 15 or Parents are Eva and Clendon Gustafson. Has one sister, Emily, who played more rebounds 11 times. Shot 70 percent or better from the field 15 times. basketball at Upper Iowa. Father played basketball at UW-Superior. Mother Academic All-Big Ten Selection. 2016-2017, Named first team All-Big Ten played basketball and volleyball at St. Scholastica by the league coaches and media. Started all 34 contests. Registered 18 double-doubles. Scored a career-high 33 points on a career-best 15-of-16 CAREER TRANSACTIONS shooting from the field in Iowa's WNIT win over South Dakota on March 18 Drafted No. 17 overall in the 2019 WNBA Draft by the Dallas Wings. Waived Became lowa's single-season rebounding record holder with 10 boards on May 22. Re-signed on June 13. against Missouri State on March 16. Led the team with 19 points on a perfect 7-for-7 performance from the field in Iowa's win at Rutgers on Jan. 17. Scored 16 points and had 11 boards against No. 1 Notre Dame on Nov. 39

Named to the 2016 Cancun Challenge All-Tournament Team. Named to the Was the 2019 Citizen Naismith Trophy Award winner, given to the best 2016 Hawkeye Challenge All-Tournament Team. 2015-2016, Named to the

Four-time first team all-conference honoree, three-time first team all-Big Ten Player of the Year as voted on by the Media. Unanimous first team state selection, and three-time team captain. Four-year letterwinner at South Shore High School. Guided her team to conference, sectional and

15 | ALLISHA GRAY

Scored a season high of 18 points against the Sun on 8/14... Dished

out a new career high of nine assists on 7/31 versus against Chica-

go... Also had two takeaways the most stolen this season... Grabbed

a season high in total boards with six on 5/26 against Atlanta....Five of

them on the defensive side... Recorded three steals for a new season

Started and played in all 34 games... Named WNBA Rookie of the

month for May and June... Averaged 13.0 points per game, the

third highest for the Wings... Tied a career high on 7/28 against

Seattle in steals with three... Grabbed a career high in rebounds

twice with nine.. Recorded a career high in points with 21 against

Connecticut on 8/12... Ranked first amongst rookie leaders in points

scored per game... Ranked first among rookies in blocks, steals,

assists and minutes... Also finised the season in the top five in three

other categories for all rookie leaders in the league... Named WNBA

Renounced remaining season of college eligibility on 4/3/17 after

winning the 2017 NCAA Championship in order to enter the draft....

NCAA Final Four All-Tournament.... NCAA Stockton Regional All-Tournament.... 19th in SEC in scoring (13.2 ppg) ... Second on the

team in double-figures scoring games (29).... Shot 51.0 percent on the

season, including 56.8 percent in the NCAA Tournament.... Second

on team in scoring and assists (2.5 per game).... Steady contributor in all aspects of the game – 18 games of five or more rebounds, 9 games of four or more assists.... Team's second-leading scorer and rebounder in NCAA Tournament action (16.5 ppg, 8.3 rpg.... 2015 First-Team All-ACC and WBCA All-Region.... Prior to South Carolina, played two seasons at North Carolina (2014-15).... Became 35th player in program history to score 1,000 career points with her 1,053 the second most scored in a Tar Heel's first two seasons.... Named First-Team All-ACC and WBCA All-America Honorable Mention after leading the team in scoring at 15.2 points per game to rank eighth in the league, while her 7.6 rebounds per game were second on the team and 11th in the conference.... Was named to the Naismith and

POSITION: GUARD HEIGHT/WEIGHT: 6'0/167 YEARS PRO: 3 COLLEGE: SOUTH CAROLINA BIRTH DATE: 1/12/1995 PLACE: SANDERSVILLE, GA

WNBA AWARDS WNBA Rookie of the Year (2017) WNBA All-Rookie Team (2017)

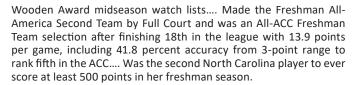
high on 6/22 against Los Angeles.

2018

2017

Rookie of the Year.

COLLEGE



PERSONAL

Daughter of Annie and Dr. Allen Gray, has an older brother, Marlo East, a younger brother A.J. Gray, who plays football at Georgia Tech, and a younger sister, Ashley Gray.... Born Jan. 12, 1995, in Greenwood, S.C.... Will graduate this May from South Carolina with a major in Broadcast/Journalism... Attended Washington County where she ranked as the No. 7 overall and No. 4 guard in the 2013 class according to ESPN.... Three-time Class 3A Player of the Year (2010, 2011, 2012) by the Georgia Athletic Coaches Association (GACA), two-time selection by the Atlanta Journal Constitution (2011, 2012).... Sat out her senior season with an injury.... Led Washington County to the 3A state title in 2011 and a runner-up finish her junior year (2012).... Paced the state with 28.4 points per game as a sophomore (2011) and averaged 32.0 points, 3.4 assists and 5.2 steals as a junior (2012).... Was named to the 2012 USA Basketball U18 National Team, missing the FIBA Americas U18 Championship with an injury.

CAREER TRANSACTIONS

Selected by the Dallas Wings as the fourth overall pick in the 2017 WNBA Draft.

MEDIA





ALLISHA GRAY





CAREER REGULAR SEASON

SEASON	TEAM	G	G	S I	MP	FG-FG	i A I	FG%	3P	3PA	3P%	FT	FTA	FT%	ORB	DRB	TRB	AST	STL	BLK	TOV	PF	PTS
2017	DAL	34	1 34	1 9	924	150-39	94 .	.381	35	117	.299	106	132	.803	55	79	134	45	52	20	42	71	441
2018	DAL	34	1 34	1 9	907	100-24	. 84	.403	30	111	.270	82	95	.863	40	75	115	82	44	8	47	76	312
CAREER		68	3 68	3	1831	250-64	12 .	.389	65	228	.285	188	227	.828	95	154	249	127	96	28	89	147	753
CAREER I SEASON		F ST/ G	ATISTI MP	CS FG	FGA	3P	3PA	FT	FTA	ORB	TRB	AST	STL	BLK	τον	PF	PTS	FG%	FT%	MP	PTS	TRB	
SEASON 2017			MP 16		FGA 8	3P	3PA 3	FT 3	FTA	ORB	TRB 3	AST 0	STL	BLK 0	1 TOV	PF 2	PTS 3	.000	FT% .750	MP 16.0		TRB 3.0	AST 0.0
SEASON	TEAM		MP			3P 0 0	3PA 3 4	FT 3 3	4	ORB 1 2	TRB 3 4	AST 0 1	STL 1 1	BLK 0 0	1 0	PF 2 4	PTS 3 3				3.0 3.0		

SEASON/CAREER/PLAYOFFS HIGHS

	2018	CAREER	PLAYOFFS
PTS	18 vs CON 8/14	21 vs CON 8/12/2017	3 (Two Times)
FGM	6 (Three Times)	8 vs CON 8/23/17	
FGA	13 (Three Times)	19 vs ATL 7/5/17	8 vs WAS 9/6/17
3FGM	3 vs LA 6/22	4 vs CHI 7/12/17	
3FGA	7 vs CON 8/16	8 vs CON 8/16	4 vs PHX 8/21/18
FTM	5 (Two Times)	5 (Two Times)	3 (Two Times)
FTA	6 (Two Times)	6 (Two Times)	4 vs WAS 9/6/17
OR	4 vs WAS 8/12	5 vs LA 8/6/17	2 vs PHX 8/21/18
DR	8 vs WAS 8/12	8 vs WAS 8/12/18	2 (Two Times)
TR	8 vs CHI 7/31	12 vs WAS 8/12/18	4 vs PHX 8/21/18
AST	10 vs CHI 7/31	10 vs CHI 7/31/18	1 vs PHX 8/21/18
STLS	3 vs LA 6/22	4 (Two Times)	1 (Two Times)
BLKS	2 (Two Times)	2 (Seven Times)	
MIN	40 vs WAS 8/12	40 vs WAS 8/12/18	36 vs PHX 8/21/18

ARLINGTON

IN GAME

COMMUNITY RELATIONS



32 // 2019 DALLAS WINGS MEDIA GUIDE



20 | ISABELLE HARRISON

POSITION: FORWARD HEIGHT/WEIGHT: 6'3/183 YEARS PRO: 4 COLLEGE: TENNESSEE BIRTH DATE: 9/27/1993 PLACE: NASHVILLE, TN



2018

Did Not Play - placed on the temporarily suspended list...

2017

Ranked 15th in the WNBA in rebounding, 16th in blocked shots and 13th in field goal percentage... Ranked second on the team in scoring, first in rebounding, first in blocked shots, and second among league qualifiers in field goal percentage... Scored in doublefigures on 20 occasions, and 20 or more points 3 times... Grabbed 10 or more rebounds on 6 occasions, and recorded 5 double-doubles Scored a career-high 23 points vs. Atlanta on August 12... Grabbed a season-high 13 rebounds on two occasions—at Phoenix on July 30, and vs. Seattle on August 5... Handed out a career-high 6 assists vs. Chicago on June 30... Blocked a career-high 5 shots vs. Dallas on May 25

2016

Appeared in 26 games... Scored in double figures on 2 occasions, netting a season-high 12 points at Seattle on June 3... Grabbed a season-high 6 rebounds vs. Dallas on June 18

COLLEGE

Played at the University of Tennessee from 2011-15... As a senior the Vols went to the NCAA Elite Eight... Also SEC Regular Season Co-Champions... John Wooden Midseason Top-20... Naismith Trophy Women's 50 Watch List ... Wade Trophy Watch List ... espnW Midseason No. 1 WNBA Draft Pick... espnW Preseason All-America, Second Team... All-SEC First Team (AP, College Sports Madness)... WBCA All-Region 3 Team... Senior CLASS Award, Second Team... SEC Player of the Week (December 29, January 26)... SEC Academic Honor Roll... Became the 39th player in Lady Vols history to score more than 1,000 points in her career when she netted 19 vs. Kentucky on January 29... Suffered a torn ACL in her right knee vs. Kentucky on February 15, and missed the remainder of the season after playing 20 games... Took the floor for five seconds on Senior Day... Scored 10 or more points on 14 occasions and 20-plus points on four occasions, including a season-high 25 vs. LSU... Recorded 7 doubledoubles... Led the team in rebounding on 8 occasions... As a junior her squad went to NCAA Sweet 16... Third-Team All-American (Full

Court)... Honorable Mention All-American (AP, WBCA)... WBCA All-Region 3 Team... All-SEC First Team (AP, Coaches)... SEC Tournament Champion... SEC Tournament MVP... SEC All-Tournament Team... SEC Academic Honor Roll... Ranked first in the SEC in field goal percentage, second in rebounds, and 18th in scoring... Scored in double-figures on 31 occasions, including 20 games in a row from November 29 through February 20... Had 20 games with 10 or more rebounds... Recorded 18 double-doubles—second most in a season, posted seven-straight games with double-doubles, setting a Lady Vol program record for consecutive double-doubles... Scored a season-high 26 points against Lipscomb on December 29... Matched her season scoring high with 26 points vs. LSU... Grabbed a careerhigh 18 rebounds vs. Georgia Tech on November 17 ... Averaged 19.0 points and 10.0 rebounds in the SEC Tournament... Sophomore year... NCAA Elite Eight... SEC Regular Season Champion... SEC Tournament MVP... SEC All-Tournament Team... SEC Academic Honor Roll... Missed 10 games due to injury... Scored in double-figures on 14 occasions... Grabbed 10 or more rebounds on 10 occasions... Recorded season highs of 18 points, 14 rebounds and 7 blocked shots at South Carolina... Tied her season high with 18 points vs. Rutgers and North Carolina... Posted 6 double-doubles... Freshman Year... NCAA Elite Eight... SEC Tournament Champion... SEC First-Year Academic honor Roll... Scored in double figures on 3 occasions...

PERSONAL

Full name is Isabelle Hannah Harrison... Parents are Dennis and Ida Harrison... Harrison has 11 siblings... Two of her older brothers have played basketball overseas... Older sister is a former middle blocker on the Lady Vol volleyball team who also played professionally Her father played in the NFL for 10 seasons with the Philadelphia Eagles, Los Angeles Rams, San Francisco 49ers and Atlanta Falcons...

CAREER TRANSACTIONS

Selected by the Phoenix Mercury in the first round (No. 12 overall) in the 2015 WNBA Draft... Traded to the San Antonio Stars, along with the No. 5 pick in the 2017 WNBA Draft (Nia Coffey), in exchange for Danielle Robinson... Traded to the Dallas Wings from the Las Vegas Aces on May 16, 2019...

ISABELLE HARRISON





CAREER REGULAR SEASON

SEASON	TEAM	G	(SS	MP	FG-FG	iA	FG%	3P	3PA	3P%	FT	FTA	FT%	ORB	DRB	TRB	AST	STL	BLK	τον	PF	PTS
2016	PHO	26	51	_	193	32-61		.525	0	0	.000	17	25	.680	17	30	47	1	11	2	18	36	81
2017	SAS	34	4 3	3	905	163-3	26	.500	1	2	.500	61	96	.635	72	144	216	48	28	68	25	103	388
CAREER		60) 3	34	1,098	195 - 3	87	.521	1	2	.500	78	121	.644	89	174	263	49	39	70	43	139	469
CAREER I	PLAYOFF	: ST	ATIST	ICS																			
SEASON	TEAM	G	MP	FC	G FG/	A 3P	3P/	A FT	FTA	ORB	TRB	AST	STL	BLK	TOV	PF	PTS	FG%	FT%	MP	PTS	TRB	AST
2016	PHO	3	41	8	13	8 0	0	0	2	5	13	0	0	0	2	7	16	61.5	.000	13.6	5.3	6.0	0.0
CAREER		3	41	8	13	8 0	0	0	2	5	13	0	0	0	2	7	16	61.5	.000	13.6	5.3	6.0	0.0

SEASON/CAREER/PLAYOFFS HIGHS

	2017	CAREER	PLAYOFFS
PTS	23 vs ATL 8/12	23 vs ATL 8/12	6 (Two Times)
FGM	10 (Two Times)	10 (Two Times)	3 (Two Times)
FGA	15 at LAS 6/15	15 at LAS 6/15	6 vs MIN 10/2/16
3FGM	1 vs CHI 6/30	1 vs CHI 6/30	
3FGA	1 (Two Times)	1 (Two Times)	
FTM	6 vs PHO 5/19	6 vs PHO 5/19	
FTA	10 vs PHO 5/19	10 vs PHO 5/19	2 at MIN 9/28/16
OR	6 vs SEA 8/5	6 vs SEA 8/5	2 (Two Times)
DR	10 (Two Times)	10 (Two Times)	7 at MIN 9/30/16
TR	13 (Two Times)	13 (Two Times)	9 at MIN 9/30/16
AST	6 vs CHI 6/30	6 vs CHI 6/30	
STLS	2 (Nine Times)	2 (Nine Times)	
BLKS	5 vs DAL 5/25	5 vs DAL 5/25	
MIN	35 (Two Times)	35 (Two Times)	6 (Two Times)

OPPONENTS

COMMUNITY RELATIONS

IN GAME

MEDIA

2019 SCHEDULE



24 ARIKE OGUNBOWALE

POSITION: GUARD HEIGHT/WEIGHT: 5-8/165 **YEARS PRO: ROOKIE COLLEGE: NOTRE DAME** BIRTH DATE: 3/2/1997 PLACE: MILWAUKEE, WI



COLLEGE

Ogunbowale was a four-year letter winner at Notre Dame and passed Dallas' Middleton... As a junior, averaged 22.7 points, 12.3 rebounds, 3.8 assists own Skylar Diggins-Smith this season to become the program's all-time and 2.8 steals per game with 19 double-doubles while leading her team leading scorer (2,626 points). Started every game her senior and junior year. to a 20-5 record and Greater Metro Conference title... As a sophomore, The 2018 and 2019 All-American was All-ACC First-Team in the same years. paced Divine Savior Holy Angels to a 21-4 record and a spot in WIAA The 5-foot-8 guard's late game heroics helped Notre Dame take home the Division I sectional semifinals as well as a runner-up finish in the Greater National Championship in 2018 and she was a finalist for the Wade Trophy, Metro Conference... As a freshman, helped her school to a 17-6 record and Drysdale Award and Staley Award during the 2019 season. Ogunbowale a second-place finish in the Greater Metro Conference while collecting 17.3 averaged 17.6 points per game, 2.4 assists per game and shot 44 percent points, 8.3 rebounds, 3.6 assists and 1.9 steals with seven double-doubles, from the field during her time in South Bend. The Milwaukee. Wisconsin shooting 46.3 percent from the field as well as 34.3 percent from the threeproduct's 31 total points against Baylor in this year's championship game point line... Holds Divine Savior Holy Angels single-season school records were the second most points in championship game history. Ogunbowale for points, rebounds and fewest turnovers (12 in 2012-13)... Played AAU is one of 18 players from Notre Dame that have been selected in the WNBA basketball for Minnesota North Tartan club and head coach Greg Dietel... Draft and the third by the Wings organization. Her 21.8 points per game Also played on AAU circuit for Wisconsin's Playground Elite, helping club to average this season were twelfth best in the NCAA her senior year. Other 2011 AAU Under-15 national championship... collegiate career honors: 2017-18: Ann Meyers Drysdale Award Top-5 Finalist. WBCA All-American // AP Second Team All-American // USBWA PERSONAL Second Team All-American // USA Today Second Team All-American // First name means "something that you see and you cherish" in her espnW Second Team All-American. Final Four Most Outstanding Player. ACC father's native Nigeria... Daughter of Yolanda and Gregory Ogunbowale. Mary Garber Award - Top Female Athlete of the Year. Spokane All-Regional Youngest of three children... Older brother, Dare, was a running back at the Team and MVP. Naismith Trophy Semifinalist. Wooden Award National University of Wisconsin... Mother, Yolanda, was a softball pitcher at DePaul Ballot. WBCA Wade Trophy Watch List. All-ACC Tournament First Team. University... Father, Gregory, played soccer and rugby and later served in One-time ACC Player of the Week. Gulf Coast Showcase All-Tournament Nigerian Army... An extremely gifted soccer player in her youth, winning Team. 2016-17: Naismith Trophy Top-30. NCAA Regional Most Outstanding four Wisconsin State Cup championships during her club soccer days with Performer. NCAA All-Regional Team. WBCA All-Region Team. ACC All- Lake Country United (2010-12) and FC Milwaukee (2009)... Was member of Tournament First-Team. EspnW National Player of the Week (11/21/16). high school's Sister of Culture Club and Student-Athlete Advisory Council Preseason WNIT Tournament MVP. ACC Player of the Week (11/14/16). Naismith Trophy Watch List. 2015-16: ACC All-Freshman Team (Blue Ribbon CAREER TRANSACTIONS & Coaches). ACC All-Academic Team. ACC Rookie of the Week (12/14/15)

HIGH SCHOOL

Graduated from Divine Savior Holy Angels High School in Milwaukee, Wisconsin... Career per-game statistical averages of 22.2 points, 9.6 rebounds, 3.5 assists and 2.2 steals with .544 field-goal percentage and .389 three-point percentage... Scored 2,240 points in her career, good for sixth on Wisconsin all-time scoring list... As a senior in 2014-15, averaged 27.2 points (second in state), 9.2 rebounds, 2.8 assists and 2.5 steals per game with three double-doubles, pacing DSHA to a 25-2 record, Wisconsin Interscholastic Athletic Association (WIAA) Division I state championship and Greater Metro Conference title... Scored 763 total points, tying for seventhhighest single-season performance in state history... Posted eight 30-point

games, including a school-record 55 points in state semifinal win over

Selected No. 5 overall by the Wings in the 2019 WNBA Draft.

ARLINGTON

GLORY JOHNSON | FORWARD

25 | GLORY JOHNSON



POSITION: FORWARD HEIGHT/WEIGHT: 6'3/170 YEARS PRO: 7 COLLEGA: TENNESSEE BIRTH DATE: 7/27/1990

WNBA AWARDS

• All-Star (2013, 2014)

PLACE: KNOXVILLE, TN

- All-Defensive Second Team (2013)
- All-Rookie Team (2012)



2018

Returned to action after being out with a hamstring injury on 6/8... Recorded a new season high in total and defensive boards on 7/5 against Indiana... Scored a new season high against Las Vegas on 6/27 with 14 points... Tied her career high and recorded a new season high with five steals against Phoenix on 7/10... Recorded a new season high in total boards with 14.

2017

Started and played in 33 of 34 games this season... Sat out one game due to suspension... Averaged 14.9 points per game with 9.1 rebounds per game... Was the second highest scorer for the team... Tied a season high in minutes played with 37 against the Connecticut Sun on 8/12... Set season highs in points against Washington on 6/18 with 27... Recorded five consecutive doubledoubles, tying a career high for most consecutive double-doubles in a season... Posted 13 double-doubles overall... Highest doubledouble of the season was 25 points and 15 rebounds on 8/10... Finished fifth in the league in total rebounds... Recorded her first double-double of the season against San Antonio on 5/25... Started her 100th career WNBA game on 6/2... Recorded her 1000th career rebound on 5/30.

2016

Appeared in 18 games and started in six for the Dallas Wings.... Missed 16 games due to league suspension and injury....Averaged 11.3 points per game, 8.9 rebounds per game and 1.3 assists per game....Returned on 6/8 after serving a seven game league suspension.... Ranked second for the Wings with a .442 field goal percentage.... Finished third in total rebounds with 161 recorded in 18 games....Among the top 10 for the team in free throw percentage at .753....Scored a season high of 23 points and a career high of 22 rebounds on 7/5 vs. Phoenix....Became first WNBA player to be part of the 20-20 club since 2013 on 7/5Recorded six double-doubles....Suffered a toe injury in Atlanta on 7/8....Suffered a season-ending MCL injury on 9/4 vs. Washington.

2015

Missed the 2015 season to give birth to her twins, Ava Simone and Solei Diem

2014

Appeared and started in 33 games for the Tulsa Shock... Averaged 14.7 points per game, a career-high 9.2 rebounds per game, a careerhigh 1.4 assists and a career-high 32.4 minutes per game... Shot 44.9 percent from the field... Scored a total of 485 points and grabbed a total of 305 rebounds... Earned a career-high 17 double-doubles tying the Shock record (Cheryl Ford in 2006) for most double-doubles in a season... Scored in double-figures in 27 games... Scored a season-high 22 points twice and grabbed a season-high 13 rebounds twice... Tied a career-high five assists in vs. Seattle on June 15...Ranked third in the league in rebounds (9.2)... Ranked eighth in the league in minutes per game (32.4)... Ranked first in the league in double-doubles (17)... Named a 2014 All-Star.

2013

Appeared in 29 games for the Tulsa Shock, starting in 28... Averaged 15.0 points per game, 8.9 rebounds per game, and 30.2 minutes per game... Shot 44.6 percent from the field... Scored a career-high 32 points, 12 field goals made, 23 field goals attempted, grabbed 12 offensive rebounds and hit her first three point shot vs. Phoenix June 16... Grabbed a career-high 17 rebounds vs. Connecticut on July 19... Earned 12 double-doubles... Scored in double figures in 24 out of the 29 games she played in... Led the Shock in rebounds (8.9)... Ranked sixth in the league in rebounds (8.9)... Named a 2013 All-Star... Named to All-Defensive Second Team... Named the WNBA Western Conference Player of the Week on June 24, the first honor by a Shock player since the team relocated to Tulsa.

2012

Appeared in all 34 games, starting 28 for the Tulsa Shock... Averaged 11.5 points, 6.8 rebounds, 1.1 assists and 2.2 steals per game... Became one of 13 players in history to have a double-double in her WNBA debut with eleven points and ten rebounds vs. San Antonio on May 19... Scored then career-high 30 points, went 14-of-15 at the free throw line and attempted 19 field goals at Minnesota on July 12... It was the Shock's first 30 point performance in a game since the team moved to Tulsa in 2010, and contributed 14 rebounds, three steals and two blocks... Grabbed then career-high 15 rebounds at Connecticut on August 21... Named to the All-Rookie Team... Ranked



fourth in the WNBA and led all rookies in steals (2.15)... Led the Shock and ranked 13th in the WNBA in rebounds (6.8)... Ranked third among rookies with 11.5 points per game... Ranked second among rookies with 6.8 rebounds per game... Ranked fourth among rookies in field goal percentage with 48.2.

COLLEGE

Finished career at Tennessee with 1,643 points and 1,218 rebounds... In the NCAA First Round recorded 36th career double-double against UT Martin (3/17) with 14 points and 12 rebounds (2011-12)... In the NCAA Second Round: Pulled down 21 rebounds in the win over DePaul (3/19), the first 20+ board performance since 1991 (2011-12)... Named SEC Tournament MVP and went 6-12 from the floor for 20 points and 11 rebounds in the Championship win over LSU (3/4) (2011-12)... Captured All-SEC First Team honors from the league's coaches and the Associated Press, named to the SEC All-Defensive Team and the SEC All-Tournament Team after helping lead the Lady Vols to a second straight SEC league and tournament sweep, named to the Paradise Jam All-Tournament Team and earned Capital One All-Academic Second Team for District 4 honors (2010-11)... Selected to SEC All-Freshman Team... Scored in double figures 16 times. grabbed at least 10 boards seven times and recorded five doubledoubles (2008-09) ... Posted a double-double in her first official game with 17 points and 12 rebounds in only 26 minutes (2008-09).

INTERNATIONAL

Played in Turkey and China after the 2018 season... Entered her fifth season in overseas play with Guangdong China on December 30, 2017... Averaged 19.7 points per game with 11.9 total boards per game... On 1/29/18 scored a high of 38 points with 11 rebounds, giving team Guangdon a 10-point edge that night... Recorded 11 double-doubles out of the 14 games played... Reached the semi-finals in the Chinese League, falling early in the playoff round... Before joining team Guangdong, played in three games for the Montenegro National team... Averaged 12.7 points and 11.7 rebounds per contest... In 2016-17 Johnson played for the Xinjian Tianshan Deers in China, where she was named Asia-Basket.com All-Chinese WCBA 1st Team and Asia-Basket.com Chinese WCBA All-Imports Team... Johnson began her overseas trek with team Vologda-Chevakata of Russia's Professional Basketball League, and was part of the starting five for two seasons... Played in 22 games during her first

year, and was named Eurobasket.com All-Euro-Cup Player of the Year, Forward of the Year, Import of the Year and First Team... Made it to the Eurocup Semifinals and was awarded Eurobasket.com All-Russian PBL Forward of the Year, First Team and All-Imports Team... In her second season with the team she played in nine games, averaging 12.1 points per game with 6.4 rebounds per game and 1.2 steals per game... Was Eurobasket.com All-Euroleague and all-Russian PBL Honorable Mention, and a Russian PBL Regular Season Runner-Up, and finalist... In 2016 enterted her third season overseas with Xinjiang Tianshan Deers out of China's WCBA... Named to the starting five, playing 24 games, averaging 25.8 points per game and 15.1 rebounds per game... Named by Asia-Basket.com to the All-Chinese WCBA First Team and WCBA All-Imports Team.

PERSONAL

Born in Colorado Springs, Colo. and raised in Knoxville, Tenn... Parents are Mercy and Bassey Johnson Udofot... Has four siblings, Dorothy, Isaac, Judy and Grace... Attended Webb High School and was named the 2007 Tennessee Miss Basketball for Division II, Women's Basketball Coaches Association All-America Team (2008), McDonald's All-American (2008) and Parade Magazine All-American (2007 and 2008)... Two-time Gatorade State Player of the Year (2007 and 2008)... The 2007 MVP of the State Division II Tournament after leading her team to victory at the 2007 State Championship... Earned four varsity letters in both basketball and track and field and one varsity letter in field hockey in her high school career... A member of the Fellowship of Christian Athletes, Physics Club and Spanish Club in high school... Completed her undergraduate degree in global studies in just three years before taking 16 and 15 credits in her fourth year at the University of Tennessee to complete her Masters in journalism and electronic media... Johnson's Master's thesis was an insider's perspective on Pat Summitt's final season as head basketball coach at the University of Tennessee.

CAREER TRANSACTIONS

Selected in the first round (fourth overall) by the Tulsa Shock in the 2012 WNBA Draft on April 16, 2012.

GLORY JOHNSON





CAREER REGULAR SEASON

SEASON	TEAM	G	GS	MP	FG-FGA	FG%	3P	3PA	3P%	FT	FTA	FT%	ORB	DRB	TRB	AST	STL	BLK	TOV	PF	PTS
2012	TUL	34	28	958	131-272	.482	0	0		130	192	.677	95	137	232	38	73	20	71	103	392
2013	TUL	29	28	875	152-341	.446	1	3	.333	130	174	.747	95	163	258	33	30	12	60	71	435
2014	TUL	33	33	1070	173-385	.449	0	3	.000	139	183	.760	95	210	305	46	45	13	87	107	485
2016	DAL	18	6	502	72-163	.442	4	14	.286	55	73	.753	48	113	161	23	17	11	26	39	203
2017	DAL	33	33	1022	187-403	.464	21	67	.313	98	128	.766	79	221	300	53	41	13	73	97	493
2018	DAL	29	17	652	85-204	.417	17	54	.315	46	59	.780	47	126	173	39	29	14	39	61	233
CAREER		176	145	5079	800-1768	.452	43	141	.305	598	809	.739	459	970	1429	232	235	83	356	478	2241

CAREER	PLAYOF	F ST	ATISTIC	CS																			
SEASON	TEAM	G	MP	FG	FGA	3P	3PA	FT	FTA	ORB	TRB	AST	STL	BLK	τον	PF	PTS	FG%	FT%	MP	PTS	TRB	AST
2017	DAL	1	37	6	16	0	1	3	4	4	14	0	1	1	1	2	15	.375	.750	37.0	15.0	14.0	0.0
2018	DAL	1	22	3	6	1	3	0	0	2	5	2	1	0	1	0	7	.500		22.0	7.0	5.0	2.0
CAREER		2	59	9	22	1	4	3	4	6	19	2	2	1	2	2	22	.409	.750	29.5	11.0	9.5	1.0

SEASON/CAREER/PLAYOFFS HIGHS

	2018	CAREER	PLAYOFFS
PTS	16 vs SEA 8/19	32 vs PHX 6/16/13	15 vs WAS 9/6/17
FGM	6 (Two Times)	12 vs PHX 6/16/13	6 vs WAS 9/6/17
FGA	15 vs PHX 5/18	23 vs PHX 6/16/13	16 vs WAS 9/6/17
3FGM	2 vs (Three Times)	3 vs ATL 8/19/17	1 vs PHX 8/21/18
3FGA	6 vs PHX 5/18	6 vs PHX 5/18/18	3 vs PHX 8/21/18
FTM	4 vs LA 6/22	10 (Two Times)	3 vs WAS 9/6/17
FTA	4 vs LA 6/22	13 vs WAS 7/12/14	4 vs WAS 9/6/17
OR	7 vs CHI 7/31	12 vs PHX 6/16/13	4 vs WAS 9/6/17
DR	11 vs IND 7/5	13 (Two Times)	10 vs WAS 9/6/17
TR	6 vs CON 8/8	14 vs CHI 7/28/17	15 vs WAS 9/6/15
AST	4 vs WAS 8/5	5 (Three Times)	2 vs PHX 8/21/18
STLS	5 (Two Times)	5 (Five Times)	1 (Two Times)
BLKS	1 vs PHX 7/10	3 (Two Times)	1 vs WAS 9/6/17
MIN	33 vs PHX 5/18	42 vs LA 8/25/13	37 vs WAS 9/6/17

ARLINGTON

IN GAME



30 | AZURÁ STEVENS

POSITION: FORWARD HEIGHT/WEIGHT: 6'6/180 YEARS PRO: 2 COLLEGE: UCONN BIRTH DATE: 2/1/1996 PLACE: RALEIGH, NC

WNBA AWARDS

All-Rookie Team (2018)



2018

Scored a career high of 26 points against Indiana on 7/5, her first WNBA 20-point game... Went 50 percent from the field (8-for-16)... Also played a career high in minutes (33:02) against the Mercury... Tied her season/ career high in total rebounds for the fourth time this season, grabbing six... Broke a career high in steals with nine against Chicago on 7/20... Fifth among rookies with 3.8 rebounds per game. Made her WNBA debut on 5/18... Scored her first WNBA points on 5/18 (3pts)...

COLLEGE

Played in all 37 games with eight starts at UCONN... Named 2018 American Athletic Conference Newcomer and Sixth Player of the Year... 2018 American Conference Tournament MOP... American Athletic Conference Second Team... Averaged 14.7 points per game... Tied for team lead with 7.4 rebounds per game... Led the Huskies with 76 blocks... Had eight double doubles... Had career-high 26 points vs. Saint Francis (3/17)... Career-high 16 rebounds vs. ECU (1/3)... During her two-year stint at Duke she was an All-ACC First Team selection her sophomore season and a Second Team pick as a freshman... She averaged 16.2 points, 8.8 rebounds and shot 52.3 percent from the field in 58 games for the Blue Devils... An Honorable Mention All-America selection as a sophomore, the Raleigh, N.C. native led the ACC with 14 double-doubles and 9.6 rebounds per game.

USA BASKETBALL EXPERIENCE

Helped lead the USA Basketball Team in the 2015 FIBA U19 World Championship to a gold medal in Chekhov, Russia with an 8-0 record ... averaged 11.1 points and 5.1 rebounds for USA, while starting all eight games ... scored 18 points in the gold medal game against Russia ... Was joined on the team by Napheesa Collier and Crystal Dangerfield.

HIGH SCHOOL

Parade Magazine All-America as a senior ... 2014 SWAC Player of the Year and North Carolina District 5 Player of the Year selection ... 2014 USA Today All-North Carolina First Team, Associated Press All-State, All-SWAC First Team and North Carolina Basketball Coaches Association All-State First Team selection ... WBCA High School All-America Honorable Mention ... compiled 1,550 points, 789 rebounds and 145 blocked shots over her high school career ... as a senior, averaged 29.6 points, 18.1 rebounds, 3.3

blocks, 1.8 assists and 1.1 steals ... posted 21 double-doubles, including 12 straight to open the season ... led Cary to a 28-4 record and the 2014 SWAC championship ... scored 40 or more points in three games, 30 or more points in 12 contests and 20 or more points in 20 games ... scored a season-high 47 points, grabbed 17 rebounds and had five blocks in her final high school game against Riverside ... pulled down a season-high 29 rebounds versus Athens Drive ... had nine games with 20 or more rebounds ... ranked the No. 2 recruit in the state of North Carolina by the Raleigh News & Observer heading into her senior campaign ... named captain of her Cary H.S. squad as a sophomore and senior ... collected career highs of 38 points, 25 rebounds, 15 blocks and 12 assists in high school ... played in only seven games as a junior after suffering a broken left fibula ... averaged 11.7 points, 6.3 rebounds, 2.0 blocks, 1.0 assists and 1.0 steals ... as a sophomore, averaged 16.0 points, 13.0 rebounds, 6.0 blocks and 5.0 assists ... a 2012 All-SWAC Second Team honoree ... as a freshman, averaged 13.1 points, 8.0 rebounds, 4.0 blocks and 3.0 assists ... earned 2011 All-SWAC First Team honors ... MVP of her high school team as a freshman and sophomore ... played AAU for the Garner Flames ... guided the Flames to a championship win in 2012 ... invited to try out for the 2014 USA Basketball U18 National Team.

PERSONAL

Full name is Azurá Breeona Stevens ... Born on February 1, 1996 in Pawtucket, R.I. ... Daughter of Damon and Kaasha Stevens ... Has two sisters, Da'Shena (25) and Kayla (15) ... Her sister, Da'Shena played basketball at St. John's (2008-12) and is now an assistant coach with the Red Storm ... Participated in The Miracle League of the Triangle as a sophomore and junior ... An All-Academic selection each of her four years at high school ... A 2015-16 ACC Honor Roll selection.

CAREER TRANSACTIONS

Selected by the Dallas Wings as the sixth overall pick in the 2018 WNBA Draft.

ARLINGTON

AZURÁ STEVENS





SEASON	TEAM	G	GS	MP	FG-F	GA	<u>FG%</u>	<u>3P</u>	<u> 3P</u>	<u>A 3P%</u>	<u>6 FT</u>	FTA	<u>FT%</u>	ORB	DRB	TRB	AST	STL	BLK	TOV	PF	PT
2018	DAL	34	9	700	111-2	258	.430	28	88	.318	52	66	.788	59	96	155	44	31	39	51	70	30
CAREER		34	9	700	111-2	258	.430	28	88	.318	52	66	.788	59	96	155	44	31	39	51	70	30
CAREER P	LAYOFF	STA	ristic	s																		
	LAYOFF		LISTIC MP	S FG	FGA 3	3P	3PA F	-т I	FTA (ORB 1	RB	AST S	FL BI	к то	/ PF	PTS	FG%	FT%	MP	PTS	TRB	ļ
CAREER P SEASON		GI			FGA 3	<u>ЗР</u> 1	3PA F	-T I 0	FTA (<u>) 1</u>	RB /	AST S	<u>FL BI</u>) (<u>.K TO'</u>) 0	<mark>/ PF</mark> 2	PTS	FG% 1.000	FT%	MP 13.0	PTS 7.0	TRB 2.0	4

SEASON/CAREER/PLAYOFFS HIGHS

	2018	CAREER	PLAYOFFS
PTS	26 vs IND 7/5	26 vs IND 7/5/18	7 vs PHX 8/21/18
FGM	8 vs IND 7/5	8 vs IND 7/5/18	3 vs PHX 8/21/18
FGA	16 vs IND 7/5	16 vs IND 7/5/18	3 vs PHX 8/21/18
3FGM	3 vs LA 6/22	3 vs LA 6/22/18	1 vs PHX 8/21/18
3FGA	6 vs PHX 5/18	6 vs PHX 5/18/18	1 vs PHX 8/21/18
FTM	8 vs IND 7/5	8 vs IND 7/5/18	
FTA	9 vs IND 7/5	9 vs IND 7/5/18	
OR	4 vs PHX 7/10	4 vs PHX 7/10/18	1 vs PHX 8/21/18
DR	6 vs IND 8/2	6 vs IND 8/2/18	1 vs PHX 8/21/18
TR	9 (Two Times)	9 (Two Times)	2 vs PHX 8/21/18
AST	3 vs IND 8/2	3 vs IND 8/2/18	
STLS	3 vs PHX 7/10	3 vs PHX 7/10/18	
BLKS	3 vs LV 8/17	3 vs LV 8/17/18	
MIN	33 vs PHX 7/10	33 vs PHX 7/10/18	13 vs PHX 8/21/18

ARLINGTON

IN GAME

COMMUNITY RELATIONS

MEDIA

2019 SCHEDULE

40 // 2019 DALLAS WINGS MEDIA GUIDE



34 IMANI McGEE-STAFFORD

POSITION: CENTER HEIGHT/WEIGHT: 6'7/215 YEARS PRO: 4 **COLLEGE: TEXAS** BIRTH DATE: 10/11/1994 PLACE: LOS ANGELES, CA



2018

rebounds per game... Scored a season-high 15 points, with 7-10 field goals in the class of 2012 by ESPN.com... 2012 McDonald's All-American...2012 made, and 5 rebounds against Minnesota (6/29)... Recorded 12 rebounds against New York (7/19)

2017

trade deadline... Played 10 games for Atlanta... Averaged 4.1 points and Division IV Championship with a 30-4 record... Scored 18 points with 19 3.9 rebounds in her second season in the WNBA... Tied season-high with rebounds in the state championship game against St. Mary's Berkeley on 14 points on 7-of-8 from the field vs Connecticut (8/15)... Finished with 12 points in 18 minutes at Los Angeles (7/20)... Scored 12 points and grabbed 10 rebounds vs Indiana (6/28)... Scored 14 points in 6-9 shooting vs Phoenix (6/1).

2016

Averaged 6.7 points in 31 games, including 16 starts for the Sky... Helped PERSONAL the Sky to the WNBA Semifinals, where the team fell to the eventual Brother is NBA's JaVale McGee (No. 18 pick by Wizards in '08)... Has two champion Los Angeles Sparks... She contributed a playoff career high of younger sisters TaKenya and Torrey... Daughter of Kevin Stafford and Pam 15 points vs. Los Angeles Sparks on Oct. 4... Finished with a career high 16 McGee (2-time NCAA champ; '84 Olympic gold-medalist; 2nd pick in '97 points, including 11 defensive rebounds, vs. Indiana (6/10)... Recorded a WNBA Draft; former asst. under Bill Laimbeer with 2003 champ Detroit career high 13 rebounds vs. Phoenix (7/10)... Played a playoff career high Shock)...cousin, Annette Smith-Knight, played basketball at Texas and was of 31 minutes vs. Los Angeles Sparks... She contributed a playoff career a member of the 1986 NCAA Championship team... Aunt, Trisha Staffordhigh of 15 points vs. Los Angeles Sparks... Had a playoff career high of Odom, is the head coach at NC Central, played collegiately at Cal and 11 rebounds (2 times)... She also had a playoff career high of 6 blocks vs. professionally in the WNBA... Cousin, Jarron Gilbert, played in the NFL. Atlanta Dream...

COLLEGE

First Texas woman with 1,000 points, 1,000 rebounds and 200 blocks... Draft by the Chicago Sky...Traded to the Atlanta Dream along with Tamera Averaged 10.8 points, 8.1 rebounds, and 2.4 blocks per game... All-Big Young and a 2018 second round pick for Atlanta's 2018 first round draft 12 First Team as junior and senior... Big 12 All-Defensive Team last three pick on July 31, 2017. Was traded to the Dallas Wings from the Atlanta years... Three-time Big 12 All-Academic honoree... Big 12 Co-Defensive Dream on May 16, 2019... Player of the Year... Led Big 12 in blocks... 2015 National Honda Inspiration Award... 2015 Big 12 Female Sportsperson of the Year... Only player to start in all 36 games for the Longhorns... Led the team with 322 rebounds and 104 blocks... Was second in points with 405.

HIGH SCHOOL

McDonald's All-American and state champion at Windward School in Appeared in 29 games and started in two... Averaged 10.5 minutes and 3.4 Los Angeles... third-ranked post recruit and 11th-ranked overall recruit Women's Basketball Coaches Association (WBCA) High School All-American... 2012 Slam All-American Second Team honoree... 2011 California Interscholastic Federation (CIF) Player of the Year... Threetime Sporting News All-American (2010, 2011, 2012)... 2011 Parade Played in 22 games for Chicago before being traded to the Dream at the All-American Third Team... Led Windward School to the 2011 CIF State March 26, 2011... As a senior in 2011-12, averaged 9.7 ppg and 10.0 rpg... As a junior in 2010-11, averaged 12.2 ppg, 12.1 rpg and 4.3 bpg... As a sophomore in 2009-10, averaged 14.0 ppg, 15.8 rpg, 1.3 spg and 6.6 bpg... As a freshman in 2008-09, averaged 4.7 ppg, 6.4 rpg and 3.7 bpg... Played AAU for Finest Basketball Club.

CAREER TRANSACTIONS

Drafted with the 10th overall pick in the first round of the 2016 WNBA

IMANI McGEE-STAFFORD





CAREER REGULAR SEASON

SEASON	TEAM	G	GS	MP	FG-FGA	FG%	3P	3PA	3P%	FT	FTA	FT%	ORB	DRB	TRB	AST	STL	BLK	τον	PF	PTS
2016	CHI	31	16	587	87-157	.554	0	0	.000	33	50	.660	54	121	175	18	19	42	28	94	207
2017	CHI/AT	L 32	4	430	57-123	.463	1	3	.333	15	23	.652	45	80	125	14	9	24	24	63	130
2018 CAREER	ATL	29	2	305	39-86	.453	0	0	.000	7	15	.467	39	60	99	18	13	11	23	44	85

CAREER	PLAYOF	F ST	ATISTI	CS																			
SEASON	TEAM	G	MP	FG	FGA	3P	3PA	FT	FTA	ORB	TRB	AST	STL	BLK	TOV	PF	PTS	FG%	FT%	MP	PTS	TRB	AST
2016	CHI	5	102	18	36	0	0	6	10	16	41	4	0	10	5	19	42	.500	.600	20.4	8.4	8.2	0.8
2018	ATL	4	23	2	6	0	0	1	2	4	8	0	0	1	0	2	5	.333	.500	5.4	1.3	2.0	0.0
CAREER		9	125	20	42	0	0	7	12	20	49	4	0	11	5	21	47	.415	.550	12.9	4.8	5.1	

SEASON/CAREER/PLAYOFFS HIGHS

	2018	CAREER	PLAYOFFS
PTS	15 vs MIN 6/29	16 vs IND 6/10/16	15 vs LAS, 10/04/16
FGM	7 vs MIN 6/29	8 vs IND 6/10/16	6 (Two Times)
FGA	10 vs MIN 6/29	12 (Three Times)	11 (Two Times)
3FGM		1 vs LAS 6/6/17	
3FGA		1 (Three Times)	
FTM	2 vs NYL 7/19	3 (Three Times)	3 vs LAS 10/04/16
FTA	2 (Seven Times)	4 (Three times)	6 vs LAS 10/04/16
OR	6 vs NYL 7/19	6 (Three Times)	5 vs LAS 10/02/16
DR	6 vs NYL 7/19	11 vs IND 6/10/16	7 vs Atlanta 9/25/16
TR	12 vs NYL 7/19	13 vs PHX 7/10/16	11 (Two Times)
AST	3 vs IND, 7/13	3 vs PHX 6/16/17	1 (Four Times)
STLS	2 (Three Times)	3 vs IND 6/29/16	
BLKS	2 (Two Times)	4 (Four Times)	6 vs ATL 9/25/16
MIN	23 vs IND 7/1	31 vs MIN 5/14	31 vs LAS 10/04/16

ARLINGTON

COMMUNITY RELATIONS



55 | THERESA PLAISANCE

POSITION: FORWARD HEIGHT/WEIGHT: 6'5/200 YEARS PRO: 6 COLLEGE: LSU BIRTH DATE: 5/18/1992 PLACE: NEW ORLEANS, LA



2018

Grabbed a season high in six rebounds twice, most recently against Washington on 8/16... Also recorded a new season high in defensive boards with three multiple times... Returned to action on 7/31 against Chicago after recovering from an ACL injury.

2017

Played in 34 games with 25 starts... Averaged 7.7 points per game and 4.3 rebounds per game... Averaged 20.3 minutes per game... Finished tied for second in free throw percentage (.862)... Recorded her first double-double of the season on 8/23 with 12 points and 10 total rebounds... Broke a career high in total rebounds with 10 on 8/23 against Atlanta... Tied a career high in steals against Minnesota with three... Recorded a season high with 19 points on 6/25 against San Antonio... Broke a career high in blocks on 6/25 against Connecticut... Surpassed averages in her career in nine categories.

2016

Appeared in 27 games, averaging 4.0 points per game... Missed five games from 5/21-6/14 due to an ankle injury... Averaged 2.5 rebounds per game and ended the 2016 season shooting 39.8 percent from the field and 63.6 percent from the free throw line... Set career and season highs in points twice, with 22 points leading the team against Connecticut on 9/16... Led the team in points on 9/16 with 22... Set career high in field goals made with nine... Ranked in the top five for the team in 3-point field goal percentage at 33.3 percent.

2015

Appeared in 25 games for the Tulsa Shock, starting one... Averaged 1.9 points per game, 1.9 rebounds per game, 0.2 assists per game, and 8.2 minutes per game... Scored a career-high seven points twice on July 2 and September 8... Played a career-high 33 minutes on September 11 against Chicago and attempted career-high ten field goals and five three-point field goals... Had a career-high two blocks against San Antonio on September 8... Scored two three-point field goals against Minnesota on July 19.

2014

Appeared in 19 games for the Tulsa Shock... Averaged 0.6 points per game, 0.8 rebounds per game, 0.3 assists per game and 4.7 minutes

per game... Scored a career-high five points, grabbed a career-high four rebounds, totaled a career-high three assists and played a career-high eleven minutes in Los Angeles on June 19... Had a career-high three steals in Washington on July 25.

COLLEGE

Named to All-SEC First Team (Coaches) (2013, 2014), All-SEC Second Team (AP)(2014), WBCA All-America Honorable Mention (2013) and All-SEC Defensive Team (2013)... Finished career with 1,293 career points and 637 rebounds... Produced 65 double-figure scoring games, 18 double-figure rebound contests and 17 double-doubles... During her senior year (2013-2014), became the 18th player in program history to amass 1,000 points and 500 rebounds during her career... Had seven 20-point performances... Averaged 15.3 points, 7.9 rebounds. 1.4 blocks, and 1.0 steals per game... During her junior year (2012-2013), was the SEC scoring champion, averaging 17.0 points per game... Played in all 34 games with 33 starts... Recorded 31 consecutive double-figure scoring games (Nov. 16 to March 24)... Scored in double figures in all but two games (31 times) and tallied eight double-doubles... Finished fourth in the SEC in rebounding (8.3 RPG), sixth in field goal percentage (43.7), second in blocks (2.5 BPG) and 10th in free throw percentage (72.8)... The only player in the SEC to rank in the top 10 in all five of those categories... Averaged 17.0 points per game, 8.3 rebounds per game and shot 43.7 percent from the field... Had a total of 85 blocks on the season... During her sophomore year (2011-2012), one of the Lady Tigers' top performers off the bench, who played in all 34 games... Put up 4.5 points per game and buried 13 three-pointers during the year... Produced the first double-figure scoring game of her career with 11 points on 5-of-8 shooting against Arkansas-Pine Bluff (Nov. 21)... During her freshman year (2010-2011), played in 21 games all off the bench and averaged 2.1 points per game... Daughter of Nicholls State head coach DoBee Plaisance... Registered eight points and five rebounds in rare motherdaughter meeting at Nicholls State (Nov. 30).

INTERNATIONAL

Played for Shaanxi of the WCBA during 2018-2019... Averaged 22.6 points per game... Entered her fourth season in 2017 overseas with CCC Polkowice of the Turkish Basketball League (TKBL)... Suffered a season ending ACL injury early in the season... Started playing overseas

ARLINGTON

THERESA PLAISANCE



starting five, and played in 23 games... Averaged 8.2 points and 5.3 rebounds per game... Played in 10 Euro Cup games and averaged 11.9 points, 8.0 rebounds and 1.6 assists per game... In December of 2015 she signed on with team Maccabi Bnot Ashdod for the Israel D1 league... Was an Israeli Cup winner... As a starter she played in 21 games and averaged 12.4 points, 7.3 rebounds and 1.4 blocks per game... Named Eurobasket.com All-Israeli League Honorable Mention CAREER TRANSACTIONS and Israeli League Champion.

in 2014 with team Botasspor Adana under the TKBL.. Was part of their Times Picayune Female Athlete of the Year at Ursuline... Made the USA Basketball U18 Women's National Team and then helped the Americans earn a gold medal at the FIBA Americas 18 Championship in the summer of 2010... Averaged 7.8 points in five games and ranked second among all players in the tournament with nine total blocks... Majored in sports administration with a leadership concentration.

Selected third in the third round (27th overall) by the Tulsa Shock in the 2014 WNBA Draft.



PERSONAL

Born on May 18, 1992, in New Orleans... Daughter of Scott and DoBee Plaisance... Mother, DoBee, is the head women's basketball coach at Nicholls State... Has one younger brother, Scott, Jr. who plays basketball at New Orleans... Started at Ursuline Academy of New Orleans as a freshman and sophomore before transferring to Vandebilt Catholic High School in Houma for her junior and senior seasons... Transferred because her mother was named the head women's basketball coach at Nicholls State... Ranked No. 3 by ESPN HoopGurlz.com at that position and No. 40 overall... Voted a 2010 McDonald's All-American and the two-time Gatorade Louisiana Player of the Year... Led her team to a state runner-up finish as a junior, averaging 17.5 points, 9.2 rebounds and 1.2 blocks per game... Followed that season up with Vandebilt Catholic's first state championship as she posted 16.0 points and 10.0 boards per contest... Scored a game-high 24 points with 11 rebounds, five blocked shots and three assists to win the state championship game's most outstanding player award... Named the New Orleans

CANEEN	LOOLA		-450																					
SEASON	TEAM	G	i	GS	MP	FG-FG	iΑ	FG%	3P	3PA	3P	% F	т	FTA	FT%	ORB	DRE	B TF	RB A	ST ST	'L BLK	(то\	/ PF	PTS
2014	TUL	1	9	0	89	3-20		.150	2	5	.40	0 4	↓ ∠	1	1.000	6	9	15	5	4	5	3	22	12
2015	TUL	2	5	1	205	16-57		.281	8	25	.32	0 7	' 1	10	.700	19	29	48	5	6	4	2	29	47
2016	DAL	2	7	1	320	43-108	3	.398	15	45	.33	3 7	' 1	11	.636	22	45	67	8	7	11	19	61	108
2017	DAL	3	4	25	690	97-255	5	.380	42	122	.34	4 2	25 2	29	.862	43	104	14	7 33	L 25	24	29	94	261
2018	DAL	7		0	81	14-36		.389	9	19	.47	'4 C) 2	2	.000	10	16	26	5	2	2	8	13	37
CAREER		1	12	27	1385	173-47	76	.363	76	216	.35	2 4	13 5	56	.768	100	203	30	3 54	1 44	46	61	219	465
CAREER I		= ST/ G	ATIST MP		G F	GA 3I		SPA F	r c'	ΓΑ Ο	RB	TRB	AST	- с т	ri Rii	с тоу	DE	PTS	FG%	FT%	МР	PTS	TRB	AST
2015	TUL	2	7					1 0			יו נט ר	0	1	31			0	0	.000	.000	3.5	0.0	0.0	0.5
2015	DAL	2	24	1	2	2 0		1 U 3 1		· ·	ן ר	5	3	1	0	2	4	7	.000	1.000	0.0	7.0	5.0	3.0
CAREER	DAL	3	31		3	, 0 9 0		4 1		1 (5 D	5	4	1	1	3	4	7	.333	1.000		2.3	1.7	1.3

SEASON/CAREER/PLAYOFFS HIGHS

CAREER REGULAR SEASON

	2018	CAREER	PLAYOFFS
PTS	13 (Two Times)	22 vs CON 9/16/16	7 vs WAS 9/6/17
FGM	5 vs CON 8/8	9 vs CON 9/16/16	3 vs WAS 9/6/17
FGA	11 vs CON 8/8	19 vs CON 8/23/17	7 vs WAS 9/6/17
3FGM	3 vs CON 8/8	4 (Two Times)	
3FGA	6 vs CON 8/8	7 (Five Times)	3 vs WAS 9/6/17
FTM		4 (Two Times)	1 vs WAS 9/6/17
FTA	2 vs IND 8/2	4 (Two Times)	1 vs WAS 9/6/17
OR	3 vs CON 8/8	4 (Two Times)	
DR	3 (Four Times)	8 vs CON 6/25/17	5 vs WAS 9/6/17
TR	6 (Two Times)	9 (Two Times)	5 vs WAS 9/6/17
AST	2 (Two Times)	3 vs LA 6/19/14	3 vs WAS 9/6/17
STLS	-	3 (Two Times)	1 vs WAS 9/6/17
BLKS	2 vs CON 8/8	3 (Two Times)	1 vs WAS 9/6/17
MIN	23 vs ATL 8/11	33 (Two Times)	4 vs PHX 9/17/15



2018 SEASON



PLAYOFF BOUND

The Wings secured its spot in the 2018 WNBA playoffs with a 107-102 win over the Las Vegas Aces on August 17th. Dallas matched up against the fifth-seed Phoenix Mercury in the first round of the playoffs, falling the first back-to-back playoff appearance for franchise since 2008 and 2009, and the 11th appearance overall.

The Wings are 30-22 all-time in the playoffs, dating back to the franchise's first appearance in 1999. Interim head coach Taj McWilliams-Franklin was the fifth coach to lead the team to postseason play. Dallas had three players - Liz Cambage, Leticia Romero and Azurá Stevens- who made their first WNBA playoff appearance.

Dating back to the franchise's inception as the Detroit Shock in 1999, the team has three WNBA championships and has advanced to the WNBA finals four times, both most recently in 2008. The first came in 2003 with a 2-1 series win over the Los Angeles Sparks, the second came after a 3-2 win over the Sacramento Monarchs and the third championship trophy was hoisted after sweeping the San Antonio Silver Stars 3-0 in 2008. McWilliams-Franklin was on that 2008 team and also won a championship with the Minnesota Lynx in 2011.

This is the franchise's second playoff appearance since moving to Dallas in 2016. The Wings lost to the Washington Mystics in a single-elimination game in the 2017 playoffs.

HIGH-SCORING OFFENSE

The Dallas Wings had one of the most prolific offenses in franchise history, setting records for most points in a season with 2,946 and most field goals in a season, 1,037. The Wings ranked in the top three in league standings in both categories, as well as leading the league in free throws made and free throws attempted.

The Wings reached the 100-point mark in six games during the 2018 season, the most in a single season in franchise history. Dallas scored at least 90 points in 13 games this year, including a stretch of five straight from July 3rd to July 12th.

In the 34 games played, the Wings recorded 70-plus points in 33 out of 34 games and kept its opponents to an averge of 85.4 point per game. Against the Sky, the Wings recorded a season-high 62 points in the paint. Cambage and Diggins-Smith lead the Wings, averaging 23.4 and 18.3 points per game, respectively. Their 41.7 points per game made them the second-highest scoring duo in the league in 2018.

FACE OF THE FRANCHISE

In her sixth season in the league, Wings guard Skylar Diggins-Smith cemented herself as one of the all-time greats in franchise history. Diggins-Smith moved up in the franchise history books to the top five in starts (5th) and minutes played (4th). She is also now top three in assists (3rd), steals (t-2nd), and points scored (2nd), and has become the all-time franchise leader in free throws made with 756. She has done it all in only 168 games played, which ranks eighth in franchise history.

Diggins-Smith and Cambage, were named 2018 WNBA All-Stars. It was Diggins-Smith's second straight selection and fourth overall, becoming one of four players in franchise history to earn back-to-back nods. Diggins-Smith turned in an all-time performance on June 8th in her home state of Indiana, recording career highs in points (35) and rebounds (12) in a win versus the Fever.

On July 8 in New York, Diggins-Smith recorded her 54th career 20-point game and her eighth career 30-point game on the road. In both categories, Diggins-Smith moved ahead of Deanna Nolan for the lead in franchise history. Against the Lynx, she moved ahead of Swin Cash as the second-highest scorer in franchise history. Diggins-Smith scored a career-high 35 points, grabbed a career-high 12 rebounds and added six assists against the Fever on June 8. The game was her second straight



ARLINGTON

IN GAME

2018 SEASON RECAP



25/5/5 game after she scored 27 points, grabbed five rebounds and dished out seven assists. Before the two performances, there had never been a 25/5/5 game in Wings history.

DYNAMIC DUO

Cambage and Diggins-Smith teamed up this year to become one of the formattable duos in the league. The two were top-scoring teammates in the league, averaging a combined 38.5 points per game. There were 12 games where duo scored higher than 50 percent of the team's total, finishing with 45 percent of the Wings scoring overall. There were 15 games where the two finished with over 40 combined points, with season-high of 66 combined points in the Wings 107-point win on August 17th to clinch a playoff spot.

YOUTH MOVEMENT


Following her Rookie of the Year selection in 2017, Wings guard Allisha Gray provided a steady performance in 2018 as the only Wings player to start every game on the year. She recorded her first two career double-doubles, turning in a 12-point, 10-assist performance on July 31st and 12-point, 12-rebound game on August 12th. Gray and Diggins-Smith are the only two Wings players with multiple double-doubles in separate categories this season.

Rookie Azurá Stevens, the sixth overall pick in the 2018 draft, played in every game for the Wings this season and started seven. She was one of only three players (along with Cambage and Diggins-Smith) to lead the team in scoring this season, turning in a 26-point performance versus Indiana on July 5th. She ranked in the top five in rookie scoring, rebounding and field goal percentage.

SPARK PLUGS

In her second season with the Wings, forward Kayla Thornton provided a burst of energy every time she entered the court. Over last season, the third-year player has increased her scoring, rebounding, assists per game and has seen her minutes played rise from 17.2 per game to 29 per game. She has also set single-game career highs in points, field goals, 3-pt field goals, rebounds, and assists this year while starting in 32 games.

Forward Glory Johnson came back from an early-season injury to provide savvy veteran leadership and a tough rebounding presence for the Wings. Johnson turned in two point-rebound double-doubles this year and ranked second on the team in rebounds per game behind Cambage.



PROTECTING THE HOUSE

The Wings recorded the second best record at home this season recording a 10-7 record. Within those 10 wins, six of them were 100-point games, which is the most recorded on the team's home court in franchise history.

OFF THE BENCH

The Wings bench scored a new season high of 49 points against the Indiana Fever. Stevens led all reserves in the win with her career high of 26 points. It marked as the third time that the bench out supported their starting five. On June 22, the reserves led the way for the second straight game with 41 points against the Los Angeles Sparks. Aerial Powers led the way for the Wings off the bench with 16 points on 6-of-12 shoooting from the field. Five bench players contributed to the scoring, including Glory Johnson, who scored eight points and grabbed six rebounds. Cayla George scored her first points of the season and finished with six points in the blowout win. Rookie Leticia Romero added six points off the bench in just seven minutes of action. The Wings bench went off for 39 points in a blowout victory over the Sparks. Azura Stevens scored 16 points, while Cayla George added a season-high 12 points on 6-for-7 from the field. ARLINGTON

2018 SEASON RECAP



FIVE GAME WIN STREAK

ORGANIZATION

BASKETBAL OPERATIONS

PLAYERS

2018 SEASON

RECORDS

TEAM HISTORY

WNBA

ARLINGTON

IN GAME

COMMUNITY RELATIONS

MEDIA

In a span of nine days at the start of July, the Wings strung together five straight wins- the longest streak since the team moved to Arlington. The team's average margin of victory in that time was 20.8 points per game, outscoring opponents by an average score of 97.6 to 76.8. The scoring outbreak was supported by the Dallas bench, which averaged 34.8 points per game in the win streak compared to 17.9 average in the other 29 games. The bench was led by performances from Stevens, who averaged 16.4 points per game in that stretch, seven points above her overall season average.



2018 SEASON RECAP - REGULAR SEASON



WIN-LOSE STREAKS

ORGANIZATION

2018 SEASON

HOME/ROAD - REGULAR SEASON

BY MONTH - REGULAR SEASON

	RECORD	HOME	ROAD	от	May	2-3	OVERALL	HOME	ROAD	AL NS
All Games	15-19	10-7	5-12	0-0	June	5-4	Loss-1	Loss-1	Win-2	TIONS
vs. Eastern	8-10	5-4	3-6	0-0	July	7-4	Win-4	Win-5	Win-2	SKE ERA
vs. Western	7-9	5-3	2-6	0-0	August	1-7	Loss-3	Loss-2	Loss-7	BA

2018 PLAYER STATISTICS

					-FIEL	DGO	ALS-	3	POIN	T FG	-FRE	E THR	OWS-	RE	BOU	NDS								
	PLAYER	G	GS	MIN	FG	FGA	PCT	FG3	FG3A	3PCT	FT	FTA	PCT	OR	DR	REB	AST	PF	DQ	STL	то	BLK	PTS	AVG
	Cambage	32	32	945	278	472	.589	12	37	.324	169	229	.738	75	234	309	73	89	1	15	89	54	737	23.0
	Diggins-Smith	32	32	1092	186	461	.403	51	172	.297	151	180	.839	21	86	107	199	73	0	45	81	17	574	17.9
	Christmas-Kelly	6	6	167	13	29	.448	4	9	.444	26	32	.813	11	22	33	9	14	0	2	9	2	56	9.3
	Thornton	34	32	971	114	255	.447	43	121	.355	43	50	.860	44	93	137	62	93	1	35	37	12	314	9.2
	Gray	34	34	907	100	248	.403	30	111	.270	82	95	.863	40	75	115	82	76	1	44	47	8	312	9.2
	Stevens	34	9	700	111	258	.430	28	88	.318	52	66	.788	59	96	155	44	70	2	31	51	39	302	8.9
	Johnson	29	17	652	85	204	.417	17	54	.315	46	59	.780	47	126	173	39	61	1	29	39	14	233	8.0
	Powers	15	0	231	30	82	.366	5	28	.179	28	34	.824	11	26	37	13	21	0	7	24	2	93	6.2
	Plaisance	7	0	81	14	36	.389	9	19	.474	0	2	.000	10	16	26	5	13	1	2	8	2	37	5.3
	Davis	27	6	453	50	144	.347	10	41	.244	25	39	.641	13	42	55	37	57	0	9	35	1	135	5.0
	Hill (TOT)	20	1	235	24	84	.286	13	45	.289	13	14	.929	3	12	15	20	8	0	3	17	2	74	3.7
	Hill (DAL)	7	1	118	13	45	.289	7	24	.292	2	2	1.000	2	5	7	7	2	0	1	6	1	35	5.0
	George	23	1	245	34	78	.436	12	39	.308	3	6	.500	15	49	64	16	31	0	2	14	5	83	3.6
	Lewis	6	0	26	3	10	.300	0	0		1	1	1.000	3	4	7	0	6	0	0	3	1	7	1.2
	Romero	21	0	146	5	16	.313	1	5	.200	13	15	.867	8	9	17	23	21	0	1	15	0	24	1.1
	Chong	5	0	43	1	6	.167	0	1	.000	2	3	.667	0	3	3	5	3	0	3	1	0	4	0.8
	Lucas (TOT)	8	0	56	1	16	.063	1	13	.077	0	0		1	2	3	0	0	0	3	6	0	3	0.4
	Lucas (DAL)	1	0	20	0	5	.000	0	3	.000	0	0		0	0	0	0	0	0	2	1	0	0	0.0
	Muldrow (TOT)	4	0	9	0	1	.000	0	1	.000	0	0		0	1	1	0	1	0	0	0	0	0	0.0
	Muldrow (DAL)	1	0	3	0	0		0	0		0	0		0	0	0	0	1	0	0	0	0	0	0.0
	WINGS	34	-	6800	1037	234	9.441	229	752	.305	643	813	.791	359	886	1245	614	631	7	228	481	158	2946	86.6
	OPPONENTS	34	-	6800	1060	236	7 .448	233	643	.362	549	691	.795	294	800	1094	667	699	9	274	438	146	2902	85.4

WNBA

OPPONENTS

ARLINGTON

IN GAME

COMMUNITY RELATIONS

TEAM HISTORY

		- SING	GLE-G/	١ME	HIG	HS			A\	/ERAG	E PER	GAME				AVI	ERAGE	PER 40 I	иілит	'ES	
PLAYER	MIN	REB	AST	ST	то	BL	PTS	MIN	REB	AST	STL	то	BLK	PTS	FG	FGA	FT	FTA	REB	AST	PTS
Cambage	38	18	5	2	7	5	53	29.5	9.7	2.3	0.47	2.8	1.69	23.0	17C	25C	15C	17C	18C	5C	53C
Diggins-Smith	40	12	11	5	5	3	35	34.1	3.3	6.2	1.41	2.5	0.53	17.9	14	27C	14C	16C	12C	12	35C
Christmas-Kelly	34	10	4	2	3	2	15	27.8	5.5	1.5	0.33	1.5	0.33	9.3	10	19	12	14T	15	6	27
Thornton	38	9	6	4	4	2	18	28.6	4.0	1.8	1.03	1.1	0.35	9.2	7C	14	6T	8C	9T	6C	18C
Gray	40	12	10	4	4	2	18	26.7	3.4	2.4	1.29	1.4	0.24	9.2	8	19	8T	10	12C	10C	21
Stevens	33	9	4	3	4	5	26	20.6	4.6	1.3	0.91	1.5	1.15	8.9	8C	16C	8C	9C	9C	4C	26C
Johnson	35	14	4	5	3	3	16	22.5	6.0	1.3	1.00	1.3	0.48	8.0	12	23	14	15	22	5	32
Powers	22	8	3	2	3	1	18	15.4	2.5	0.9	0.47	1.6	0.13	6.2	7	19	10	12	10	4	23
Plaisance	23	6	2	1	2	2	13	11.6	3.7	0.7	0.29	1.1	0.29	5.3	9	19	4	4	10	3	22
Davis	38	7	5	2	7	1	15	16.8	2.0	1.4	0.33	1.3	0.04	5.0	9	13	8	8	7C	5C	23
Hill (TOT)	32	3	3	1	3	1	11	11.7	0.8	1.0	0.15	0.9	0.10	3.7	8	22	11	15	8	8	26
Hill (DAL)	32	3	3	1	3	1	10	16.9	1.0	1.0	0.14	0.9	0.14	5.0							
George	20	6	3	1	2	2	12	10.7	2.8	0.7	0.09	0.6	0.22	3.6	6T	11	4	4	14	3T	14
Lewis	6	2	0	0	1	1	3	4.3	1.2	0.0	0.00	0.5	0.17	1.2	1T	5	3	4	3	1	3T
Romero	21	2	3	1	3	0	6	6.9	0.8	1.1	0.05	0.7	0.00	1.1	2C	3C	3C	4C	2C	3C	6C
Chong	14	1	2	2	1	0	2	8.5	0.6	1.0	0.60	0.2	0.00	0.8	4	7	4	4	3	6	10
Lucas (TOT)	20	2	0	2	3	0	3	7.0	0.4	0.0	0.38	0.8	0.00	0.4	7	12	4	5	3	4	23
Lucas (DAL)	20	0	0	2	1	0	0	20.4	0.0	0.0	2.00	1.0	0.00	0.0							
Muldrow (TOT)	4	1	0	0	0	0	0	2.1	0.3	0.0	0.00	0.0	0.00	0.0	0C	1C	0C	0C	1C	0C	0C
Muldrow (DAL)	3	0	0	0	0	0	0	2.8	0.0	0.0	0.00	0.0	0.00	0.0							
WINGS	200	47	27	14	24	12	108	200.0	36.6	18.1	6.71	14.1	4.65	86.6	45C	97	41	54	62	28	117
OPPONENTS	200	50	30	14	22	10	114	200.0	32.2	19.6	8.06	12.9	4.29	85.4	46	88	36	49	57	33	123

MEDIA



2018 PLAYER STATISTICS - PLAYOFFS

ORGANIZATION	2018 PLAYEF	r st	ΑΤΙ	STICS	- PLA	YOF	FS																	
ORG					-FIE	LD GO	DALS-	3-	POINT	FG	-FRE	E THR	ows-	REI	BOUN	DS								
	PLAYER	G	GS	MIN	FG	FGA	РСТ	FG	FGA	РСТ	FT	FTA	РСТ	OFF	DEF	тот	AST	PF	DQ	STL	то	BLK	PTS	AVG
_ v	Diggins-Smith	1	1	38	8	19	.421	1	6	.167	6	6	1.000	1	3	4	7	3	0	0	5	0	23	23.0
BASKETBAL OPERATIONS	Cambage	1	1	35	8	16	.500	0	1	.000	6	9	.667	4	8	12	6	3	0	0	3	3	22	22.0
RAT	Thornton	1	1	30	4	7	.571	0	2	.000	0	0		0	3	3	0	4	0	0	0	0	8	8.0
OPE	Johnson	1	1	22	3	6	.500	1	3	.333	0	0		2	3	5	2	0	0	1	1	0	7	7.0
	Lucas	1	0	19	3	6	.500	1	2	.500	0	0		0	0	0	1	2	0	0	0	0	7	7.0
	Stevens	1	0	13	3	3	1.000	1	1	1.000	0	0		1	1	2	0	2	0	0	0	0	7	7.0
S	George	1	0	5	2	4	.500	0	0		0	0		0	1	1	0	1	0	0	1	0	4	4.0
PLAYERS	Gray	1	1	37	0	7	.000	0	4	.000	3	3	1.000	2	2	4	1	4	0	1	0	0	3	3.0
PLA	Romero	1	0	2	0	0		0	0		2	2	1.000	0	0	0	0	0	0	0	0	0	2	2.0
	WINGS	1	-	200	31	68	.456	4	19	.211	17	20	.850	10	21	31	17	19	0	2	10	3	83	83.0
	MERCURY	1	-	200	39	72	.542	13	29	.448	10	15	.667	8	22	30	28	18	0	7	8	2	101	101.0

RECORDS

TEAM HISTORY

WNBA

2018 PLAYER STATISTICS - PLAYOFFS

		SINGL	E-GAN	NE H	IIGH	s			AV	/ERAG	E PER	GAM	E			AVE	RAG	E PER	40 MIN	UTES	
PLAYER	MIN	REB	AST	ST	то	BL	PTS	MIN	REB	AST	STL	то	BLK	PTS	FG	FGA	FT	FTA	REB	AST	PTS
Diggins-Smith	38	4	7	0	5	0	23	37.6	4.0	7.0	0.00	5.0	0.00	23.0	8C	19C	6C	6C	4C	7C	23C
Cambage	35	12	6	0	3	3	22	35.0	12.0	6.0	0.00	3.0	3.00	22.0	8C	16C	6C	9C	12C	6C	22C
Thornton	30	3	0	0	0	0	8	29.5	3.0	0.0	0.00	0.0	0.00	8.0	4C	7C	0T	0T	3C	1	8C
Johnson	22	5	2	1	1	0	7	22.1	5.0	2.0	1.00	1.0	0.00	7.0	6	16	3	4	14	2C	15
Lucas	19	0	1	0	0	0	7	19.3	0.0	1.0	0.00	0.0	0.00	7.0	3T	8	1	1	1	1C	8
Stevens	13	2	0	0	0	0	7	12.5	2.0	0.0	0.00	0.0	0.00	7.0	3C	3C	0C	0C	2C	0C	7C
George	5	1	0	0	1	0	4	5.1	1.0	0.0	0.00	1.0	0.00	4.0	2T	5	0T	0T	6	3	6
Gray	37	4	1	1	0	0	3	36.6	4.0	1.0	1.00	0.0	0.00	3.0	0T	8	3T	4	4C	1C	3T
Romero	2	0	0	0	0	0	2	2.4	0.0	0.0	0.00	0.0	0.00	2.0	0C	0C	2C	2C	0C	0C	2C
WINGS	200	31	17	2	10	3	83	200.0	31.0	17.0	2.00	10.0	3.00	83.0	37	82	35	42	50	25	108
OPPONENTS	200	30	28	7	8	2	101	200.0	30.0	28.0	7.00	8.0	2.00	101.0	39C	84	34	38	52	28C	108

T=Tied C=Set

IN GAME



2018 SEASON RECAP - GAME RESULTS



2010 0										V		Z
DATE	AME-BY-C OPP	W-L	RESULTS	нм	RD	тот	HIGH SCORING	HIGH REBOUNDS	HIGH ASSISTS	OPP. SCORING	ATTEN.	ATIO
May 18	at Phx	L	78-86			0-1	Cambage-18	Cambage-9 Diggins-Smith-18	Diggins-Smith-9	Taurasi-26	11,210	ORGANIZATION
May 20	ATL	W	101-78	1-0	0-1	1-1	Diggins-Smith-25	Christmas-Kelly-10	Davis-5	Montgomery-14 Sykes-14	5,907	BASKETBAL OPERATIONS
May 23	@Minn	L	68-76	1-0	0-2	1-2	Cambage-14	Cambage-12	Diggins-Smith-7	Hayes-14 Fowles-23	7,834	SKET
May 26	@Atl	Ŵ	78- 70			2-2	Diggins-Smith-24	Cambage-14	Diggins-Smith-4 Christmas-Kelly-4	McCoughtry-19	4,749	BAS
May 29	@NY	L	89-94	1-0	1-3	2-3	Cambage-28	Cambage-16	, Diggins-Smith-7	Charles-34	1,516	
Jun 2	SEA	W	94-90	2-0	1-3	3-3	Diggins-Smith-27	Cambage-7 Davis-7	Diggins-Smith-7	Stewart-28	5,191	PLAYERS
Jun 8	@Ind	W	89-83	2-0	2-3	4-3	Diggins-Smith-35	Diggins-Smith-12	Diggins-Smith-6	K. Mitchell-26	5,675	
Jun 12	PHX	L	72-75			4-4	Diggins-Smith-16	Thornton-8	Diggins-Smith-4	Taurasi-21	4,026	
Jun 15	LV	W	77- 67			5-4	Cambage-28	Cambage-18	Diggins-Smith-6	McBride-22	4,549	NO
Jun 19	@Minn	L	83-91	3-1	2-4	5-5	Diggins-Smith-17	Cambage-9	Diggins-Smith-7	Moore-21	8,023	2018 SEASON
Jun 22	LA	W	101-72	4-1	2-4	6-5	Cambage-20	Powers-8	Diggins-Smith-11	Ogwumike-17	5,672	18 SI
Jun 24	SEA	L	76-97	4-2	2-4	6-6	Cambage-23	Cambage-9	Diggins-Smith-7	Stewart-28	4,084	20
Jun 26	@LA	L	83-87	4-2	2-5	6-7	Cambage-25	Cambage-14	Diggins-Smith-5	Parker-29	10,002	
Jun 27	@LV	W	97-91		3-5	7-7	Diggins-Smith-29	Cambage-11	Diggins-Smith-8	McBride-38	5,246	
Jul 1	MINN	L	72-76			7-8	Diggins-Smith-16	Johnson-8	Diggins-Smith-7	Moore-26	4,448	RDS
Jul 3	CHI	W	108-85	5-3	3-5	8-8	Cambage-37	Cambage-10	Gray-5 Diggins-Smith-5	DeShields-20	4,012	RECORDS
Jul 5	IND	W	90- 63	6-3	3-5	9-8	Stevens-26	Johnson-11	Diggins-Smith-7	Dupree-21	4,043	
Jul 8	@NY	W	97-87	6-3	4-5	10-8	Diggins-Smith-32	Cambage-12	Gray-6	Charles-26	1,719	RY
Jul 10	PHX	W	101-72	7-3	4-5	11-8	Diggins-Smith-20	Johnson-9	Davis-4 Diggins-Smith-4	Griner-21	4,034	TEAM HISTORY
Jul 12	@LA	W	92-77	7-3	5-5	12-8	Diggins-Smith-22	Johnson-7	Diggins-Smith-11	Parker-21	13,502	TEA
Jul 14	@Sea	L	84-91	7-3	5-6	12-9	Cambage-23	Stevens-9	Diggins-Smith-7	Stewart-35	9,686	
Jul 17	NY	W	104-87	8-3	5-6	13-9	Cambage-53	Cambage-10	Diggins-Smith-7	Nurse-25	6,459	
Jul 19	WAS	W	90-81	9-3	5-6	14-9	Cambage-35	Cambage-17	Diggins-Smith-7	Sanders-25	4,411	×8
Jul 20	@Chi	L	99-114	9-3	5-7	14-10	Cambage-23	Stevens-9	Cambage-5 Diggins-Smith-5	Copper-23	4,962	WNBA
Jul 22	CON	L	75-92	9-4	5-7	14-11	Cambage-25	Cambage-10	Cambage-5 Gray-5	Stricklen-24	4,935	10
Jul 31	CHI	L	91-92	9-5	5-7	14-12	Cambage-33	Johnson-14	Gray-10	Quigley-22	3,696	ENT
Aug 2	@Ind	L	78- 84	9-5	5-8	14-13	Cambage-37	Cambage-9 Stevens-9	Tied with-3	Pondexter-18	5,981	OPPONENTS
Aug 5	WAS	L	74- 76	9-6	5-8	14-14	Cambage-16 Thornton-16	Cambage-14	Cambage-4 Johnson-4	Toliver-16	5,623	
Aug 8	CON	L	92-101	9-7	5-8	14-15	Cambage-29	Cambage-9 Stevens-9	Cambage-4	A. Thomas-22	3,483	ARLINGTON
Aug 11	@Atl	L	82-92	9-7	5-9	14-16	Diggins-Smith-26	Stevens-6	Diggins-Smith-10	Montgomery-24	4,937	ARL
Aug 12	@Was	L	80-93		5-10		Diggins-Smith-17	Gray-12	Diggins-Smith-6	Atkins-26	6,362	
Aug 14	@Con	L	76-96			14-18	Gray-18	Cambage-13	Diggins-Smith-8	J. Jones-27	6,365	
Aug 17	LV	W	107-102	10-7	5-11	15-18	, Cambage-43	Cambage-13	Diggins-Smith-8	Wilson-34	6,209	ų
Aug 19	@Sea	L	68- 84		5-12		Johnson-16	Johnson-7	Diggins-Smith-4	Stewart-15 Langhorne-15	12,574	IN GAME
2010 51 4				TC								

2018 PLAYOFFS GAME-BY-GAME RESULTS

DATE	OPP	W-L	RESULT	HM RI	о тот	HIGH SCORING	HIGH REBOUNDS	HIGH ASSISTS	OPP. SCORING	ATTEN
Aug 21	@Phx	L	83-101	0-0 0-	1 0-1	Diggins-Smith-23	Cambage-12	Diggins-Smith-7	Bonner-29	4,976

COMMUNITY COMMUNITY

2018 SEASON RECAP - GAME HIGHS



ORGANIZATION	PLAYER ELIZABETH CAMBAGE	MIN 38C July 22 vs Conn.	FG 17C July 17 vs N.Y.	FT 15C July 17 vs N.Y.	OFF REB 7 Aug. 17 vs L.V.	DEF REB 16C June 15 vs L.V.	TOTAL REB 18C June 15 vs L.V.	AST 5C(3) July 22 vs Conn.	STL 2 (2) July 3 vs Chi.	TO 7C Aug. 2 at Ind.	BLK 5 July 17 vs N.Y.	POINTS 53C July 17 vs N.Y.
'BAL IONS	SANIYA CHONG	14 May 23 at Minn.	1 May 23 at Minn.	1 (2) May 29 at N.Y.	0	1 (3) May 29 at N.Y.	1 (3) May 29 at N.Y.	2 May 29 at N.Y.	2 May 20 vs Atl.	1 May 23 at Minn.	0	2 May 23 at Minn.
BASKETBAL OPERATIONS	Karima Christmas-Kelly	34 May 26 at Atl.	3 (3) May 29 at N.Y.	11 May 20 vs Atl.	5 May 20 vs Atl.	5 (2) May 29 at N.Y.	10 May 20 vs Atl.	4 May 26 at Atl.	2 May 26 at Atl.	3 May 20 vs Atl.	2 May 26 at Atl.	15 May 20 vs Atl.
SNI	KAELA DAVIS	38C Aug. 5 vs Wash.	6 Aug. 2 at Ind.	4 May 20 vs Atl.	2C June 2 vs Sea.	5C(2) June 12 vs Phoe.	7C June 2 vs Sea.	5C May 20 vs Atl.	2 (2) July 20 at Chi.	7C Aug. 2 at Ind.	1T July 22 vs Conn.	15 (2) Aug. 2 at Ind.
PLAYERS	skylar Diggins-smith	40 (2) June 27 at L.V.	11 Aug. 11 at Atl.	14C June 8 at Ind.	3 June 15 vs L.V.	11C June 8 at Ind.	12C June 8 at Ind.	11 (2) July 12 at L.A.	5 July 14 at Sea.	5 (2) June 19 at Minn.	3 May 26 at Atl.	35C June 8 at Ind.
ASON	CAYLA GEORGE	20 Aug. 19 at Sea.	6T July 12 at L.A.	1 (3) Aug. 17 vs L.V.	2 (4) Aug. 14 at Conn.	5 Aug. 11 at Atl.	6 Aug. 8 vs Conn.	3T Aug. 17 vs L.V.	1 (2) Aug. 19 at Sea.	2 (4) Aug. 19 at Sea.	2 Aug. 19 at Sea.	12 July 12 at L.A.
2018 SEASON	Allisha Gray	40C Aug. 12 at Wash.	6 (3) Aug. 14 at Conn.	8T Aug. 12 at Wash.	4 (2) Aug. 14 at Conn.	8C Aug. 12 at Wash.	12C Aug. 12 at Wash.	10C July 31 vs Chi.	4T Aug. 14 at Conn.	4C June 19 at Minn.	2T(2) June 26 at L.A.	18 Aug. 14 at Conn.
DS	TAYLER HILL WasDal.	32 Aug. 14 at Conn.	3 (4) Aug. 11 at Atl.	5 June 30 vs Phoe.	1 (3) Aug. 11 at Atl.	2 (3) Aug. 11 at Atl.	3 Aug. 11 at Atl.	3 Aug. 12 at Wash.	1 (3) Aug. 14 at Conn.	3 (2) Aug. 14 at Conn.	1 (2) Aug. 14 at Conn.	11 June 30 vs Phoe.
RECORDS	TAYLER HILL Dal.	32 Aug. 14 at Conn.	3 (3) Aug. 11 at Atl.	2 Aug. 11 at Atl.	1 (2) Aug. 11 at Atl.	2 (2) Aug. 11 at Atl.	3 Aug. 11 at Atl.	3 Aug. 12 at Wash.	1 Aug. 14 at Conn.	3 Aug. 14 at Conn.	1 Aug. 14 at Conn.	10 Aug. 11 at Atl.
TORY	GLORY JOHNSON	35 July 19 vs Wash.	6 (2) Aug. 19 at Sea.	5 (2) Aug. 17 vs L.V.	7 July 31 vs Chi.	11 July 5 vs Ind.	14 July 31 vs Chi.	4 Aug. 5 vs Wash.	5T(2) July 17 vs N.Y.	3 (5) Aug. 11 at Atl.	3T July 1 vs Minn.	16 Aug. 19 at Sea.
TEAM HISTORY	BREANNA LEWIS	6 May 20 vs Atl.	1T(3) May 26 at Atl.	1 May 26 at Atl.	1T(3) May 26 at Atl.	1 (4) May 29 at N.Y.	2 (2) May 26 at Atl.	0	ОТ	1 (3) June 2 vs Sea.	1C May 29 at N.Y.	3T May 26 at Atl.
	MAGGIE LUCAS AtlDal.	20 Aug. 19 at Sea.	1 May 20 at Dal.	0	1T June 19 at N.Y.	1 (2) June 19 at N.Y.	2 June 19 at N.Y.	0	2T Aug. 19 at Sea.	3 May 23 at Chi.	0	3 May 20 at Dal.
WNBA	MAGGIE LUCAS Dal.	20 Aug. 19 at Sea.	0	0	0	0	0	0	2T Aug. 19 at Sea.	1 Aug. 19 at Sea.	0	0
ITS	TEANA MULDROW SeaDal.	4C May 27 at L.V.	0C	OC	OC	1C May 23 at Phoe.	1C May 23 at Phoe.	0C	0C	0C	0C	0C
OPPONENTS	TEANA MULDROW Dal.	3 June 22 vs L.A.	ОТ	ОТ	OT	0	0	ОТ	ОТ	ОТ	OT	OT
NO	THERESA PLAISANCE	23 Aug. 11 at Atl.	5 (2) Aug. 11 at Atl.	0	3 (2) Aug. 12 at Wash.	3 (4) Aug. 12 at Wash.	6 (2) Aug. 12 at Wash.	2 (2) Aug. 19 at Sea.	1 (2) Aug. 19 at Sea.	2 (2) Aug. 12 at Wash.	2 Aug. 8 vs Conn.	13 (2) Aug. 11 at Atl.
ARLINGT	AERIAL POWERS	22 June 22 vs L.A.	6 (2) July 10 vs Phoe.	6 July 10 vs Phoe.	2 June 12 vs Phoe.	7 June 22 vs L.A.	8 June 22 vs L.A.	3 July 12 at L.A.	2 (2) July 3 vs Chi.	3 (2) July 1 vs Minn.	1 (2) July 12 at L.A.	18 July 10 vs Phoe.
ш	LETICIA ROMERO	21C Aug. 19 at Sea.	2C June 19 at Minn.	3C June 22 vs L.A.	2C Aug. 17 vs L.V.	2C July 5 vs Ind.	2C(4) Aug. 17 vs L.V.	3C(2) Aug. 2 at Ind.	1C Aug. 19 at Sea.	3C June 15 vs L.V.	0C	6C(2) June 22 vs L.A.
IN GAME	AZURA STEVENS vs Phoe.	33C July 10 vs Ind.	8C July 5 vs Ind.	8C July 5 vs Conn.	6C Aug. 8 at Wash.	7C Aug. 12 vs Conn.	9C(4) Aug. 8 vs L.V.	4C Aug. 17 at L.A.	3C(2) July 12 at L.A.	4C(2) July 12 at Ind.	5C Aug. 2 vs Ind.	26C July 5
NITY ONS	KAYLA THORNTON at Sea.	38C July 14 at Sea.	7C(2) July 14 vs Atl.	6T May 20 vs Ind.	4C July 5 at Minn.	8C May 23 at Minn.	9T May 23 vs N.Y.	6C July 17 at N.Y.	4C May 29 at Atl.	4C Aug. 11 at Atl.	2T May 26 at Sea.	18C July 14
COMMUNITY RELATIONS	WINGS High Games at Sea.	200 (34) Aug. 19 vs Chi.	45 July 3 vs Atl.	33 May 20 vs L.V.	19 (2) Aug. 17 at Atl.	39 May 26 vs Ind.	47 (2) July 5 vs N.Y.	27 July 17 vs Phoe.	14 July 10 at Atl.	24 May 26 at Atl.	12 May 26 vs Chi.	108 July 3
A	WINGS Low Games at Sea.	200 (34) Aug. 19 at Atl.	22 May 26 vs Wash.	3 (2) Aug. 5 vs Conn.	5 (3) July 22 vs Conn.	17 (2) Aug. 8 vs Sea.	22 June 24 vs Phoe.	11 June 12 at N.Y.	1 July 8 at Sea.	10 Aug. 19 vs Wash.	1 (3) Aug. 5 at Sea.	68 (2) Aug. 19
MEDIA	OPPONENTS High Games at Sea.	200 (34) Aug. 19 at Chi.	42 July 20 at Minn.	30 June 19 at Sea.	17 July 14 at Minn.	36 May 23 at Minn.	50 May 23 vs L.V.	30 Aug. 17 at L.A.	14 June 26 vs Phoe.	22 July 10 at Phoe.	10 May 18 at Chi.	114 July 20
2019 SCHEDULE	OPPONENTS Low Games at Sea.	200 (34) Aug. 19 vs Ind.	24 (3) July 5 at Sea.	5 Aug. 19 vs L.V.	1 June 15 vs Phoe.	15 July 10 vs Phoe.	21 July 10 vs Ind.	10 July 5 vs L.V.	2 Aug. 17 at N.Y.	6 July 8 at Conn.	0 Aug. 14 vs Ind.	63 July 5
21 SCHE	52 // 2	019 DA	LLAS WI	NGS ME	DIA GUIC) E						

2018 DALLAS WINGS HIGHS AND LOWS

Total Points (REGULATION) Total Points (OVERTIME) Points, 1st Half Points, 2nd Half Points, 1st Quarter Points, 2nd Quarter Points, 3rd Quarter Points, 4th Quarter Points, Overtime Period Field Goals Made **Field Goals Attempted Field Goal Percentage** 3-Point Field Goals Made **3-Point Field Goals Attempted** 3-Point Field Goal Percentage Free Throws Made Free Throws Attempted Free Throw Percentage **Offensive Rebounds Defensive Rebounds Total Rebounds** Assists Steals Turnover **Blocked Shots** Points In The Paint Second Chance Points

2018 OPPONENTS HIGHS AND LOWS HIGHS

Total Points (REGULATION) Total Points (OVERTIME) Points, 1st Half Points, 2nd Half Points, 1st Quarter Points, 2nd Quarter Points, 3rd Quarter Points, 4th Quarter Points, Overtime Period

Field Goals Made **Field Goals Attempted** Field Goal Percentage 3-Point Field Goals Made 3-Point Field Goals Attempted **3-Point Field Goal Percentage** Free Throws Made Free Throws Attempted Free Throw Percentage **Offensive Rebounds Defensive Rebounds Total Rebounds** Assists Steals Turnover **Blocked Shots** Points In The Paint Second Chance Points

HIGHS 108, vs CHI, 7/3 59 (twice), last vs PHX 7/10 60, vs CON, 8/8 34, vs SEA, 6/2 37, vs ATL, 5/20 36, vs CHI, 7/31 32, vs CON, 8/8 45, vs CHI, 7/3 81, at MIN, 5/23 .570, vs CHI, 7/3 13, at NYL, 5/29 31, at NYL, 5/29 .480, vs LAS, 6/22 33, vs ATL, 5/20 42, vs ATL, 5/20 .900, vs CHI, 7/3 19 (twice), last vs LAS, 8/17 39, at ATL, 5/26 47 (twice), last vs IND, 7/5 27, vs NYL, 7/17 14, vs PHX, 7/10 24, at ATL, 5/26 12, at ATL, 5/26 62, vs CHI, 7/13 24, at LVA, 6/26

114, at CHI, 7/20 --57 (three times), last at SEA, 8/19 57 (twice), last at CHI, 7/20 31 (twice), last at CHI, 7/20 31 (twice), at SEA, 8/19 32 (twice), last vs CON, 8/8 35, at NYL, 5/29 --

42, at CHI, 7/20 85, at ATL, 5/26 .577, vs LVA, 8/17 13, vs SEA, 6/24 32, vs WAS, 8/5 .667, vs LVA, 6/15 30, at MIN, 5/23 35, at MIN, 6/19 .923 (twice), vs WAS, 7/19 17, at SEA, 7/14 36, at MIN, 5/23 50, at MIN, 5/23 30, vs LVA, 8/17 14, at LA, 6/26 22, vs PHX, 7/10 10, at PHX, 5/18 52, vs CON, 8/8 22. at IND. 8/2



LOWS 68 (twice), Last at SEA, 8/19 21, at MIN, 5/23 23, at SEA, 8/19 15, vs CHI, 7/31 4, at MIN, 5/23 9, at SEA, 8/19 12, vs SEA, 6/24 22, at ATL, 5/26 58, at ATL, 5/26 .346, at MIN, 5/23 1, vs LVA, 6/15 15, vs LVA, 6/15 .067, vs LVA, 6/15 3 (twice), last vs WAS, 8/5 7 (twice), last vs WAS, 8/5 .429, vs WAS, 8/5 5 (three times), last vs CON, 7/22 17, vs CON, 8/8 22, vs SEA, 6/24 11, vs PHX, 6/12 1, at NYL, 7/8 10, at SEA, 8/19 1 (three times), last vs WAS, 8/5 20 (twice), last at CON, 8/14

LOWS

63, vs IND, 7/5

5, at SEA, 7/14

36, vs SEA, 6/2
27 (twice), last at SEA, 8/19
14 (three times), last vs NYL, 7/17
15 (four times), last vs CON, 7/22
9, at MIN, 5/23
5, at SEA, 8/19

24 (three times), vs IND, 7/5 64, at PHX, 5/18 .282, at ATL, 5/26 2, vs IND, 7/5 6, vs LVA, 6/15 .200, vs LAS, 6/22 5, at SEA, 8/19 13 (four times), last vs WAS, 8/5 .679 (twice), last at NYL, 7/8 1, vs LVA, 6/15 15, vs PHX, 7/10 21, vs. PHX, 7/10 10, vs IND, 7/5 2, vs LVA, 8/17 6, at NYL, 7/8 0, at CON, 8/14 20 (twice), last vs WAS, 8/5 2 (four times), last vs WAS, 7/19

2018 SEASON RECAP - RECORD VS OPPONTENTS



OVERALL RECORD

WINGS RECORD	W-15	L-19	PCT441
HOME	W-10	L-7	PCT588
ROAD	W-5	L-13	PCT277

EASTERN CONFERENCE

	но	ME	RO	AD	то	TAL
OPPONENT	W-L	PCT.	W-L	PCT.	W-L	PCT.
ATLANTA	1-0	1.000	1-1	.500	2-1	.667
CHICAGO	1-1	.500	0-1	.500	1-2	.333
CONNECTICUT	0-2	.000	0-1	.000	0-0	.000
INDIANA	1-0	1.000	1-1	.500	2-1	.667
NEW YORK	1-0	1.000	1-1	.500	2-1	.667
WASHINGTON	1-1	.500	0-1	.000	1-2	.333

WESTERN CONFERENCE

	но	ME	RO	AD	то	TAL
OPPONENT	W-L	PCT.	W-L	PCT.	W-L	PCT.
LAS VEGAS	2-0	1.000	1-0	1.000	3-0	1.000
LOS ANGELES	1-0	1.000	1-1	.500	2-1	.667
MINNESOTA	0-1	.000	0-2	.000	0-3	.000
PHOENIX	1-1	.000	0-1	.500	1-2	.333
SEATTLE	1-1	.500	0-2	.000	1-3	.250



ARLINGTON

IN GAME

COMMUNITY RELATIONS

MEDIA



RECORDS

ORDS (HIGHS)



2017

8/7/98 (4/4)

6/27/01 (8/8)

5/25/08 (8/8)

7/25/10 (4/4)

8/25/11 (8/8)

6/28/16 (7/7)

2006 & 2008

2003 & 2007

2003

2007

2005

2007

7

6/14/15

Many Times

7/19/13

9/14/13 (19/19) 6/5/15 (12/12)

REGL	JLAR	SEASC)N RE
MOST PC Season	2946 2946		2018
Game		T) at PHX	6/18/16
Half	62	vs CHI	6/6/15
Quarter	36	vs CHI (3rd)	7/31/18
ОТ	25	vs CHI	7/16/17
MOST FIE	LD GOA	LS MADE	
Season	1037		2018
Game	45	vs CHI	7/3/18
Half	22		Many Times
Quarter	15 4	vs SEA	6/2/18 6/23/16
ОТ	4	vs LV	6/23/16
		LS ATTEMPT	
Season	1214		2017
Game Half	97 45	vs CHI	7/16/17
Quarter	45 25	at ATL (2nd)	6/22/08 (Two Times)
OT	12	vs CHI	7/16/17
INCUEST	CCODIN		
HIGHEST Season Game Half Quarter OT	86.6	G AVERAGE	2018
BEST FIE	LD GOAL	. PERCENTAG	E
Season	.589		2003
Game	.619	at PHX	7/10/99
Half		63) vs SEA	6/16/16
Quarter OT	.789 (15- .571(4-7)	19) vs SEA (1st) vs LV	6/2/18 6/23/16
01	.37 ±(17)	V 3 LV	0/20/20
MOST 3-	-	G MADE	2012
Season	271	vs SEA	2012
Game Half	16 13	vs SEA vs SEA	8/4/17 7/4/17
Quarter (2)	-	vs SEA	7/4/17
OT	2	vs MIN	7/17/16
MOST 2		G ATTEMPTE	n
Season	742	GATTENIFTE	2016
Game	34	vs. PHX	6/16/13 (01
		at NY	6/14/16
Half	17	at Ind (2nd)	6/1/02
Quarter	10	at Sac (4th)	6/6/08
Overtime	???		
BEST 3-P Season Game	OINT FG .387	PERCENTAG	E 2003
MOST FR	EE THRO	OWS MADE	
Season	744		2017
Game	41 (3OT)	at PHX	6/18/16
Half	27	vs. IND (2nd)	
	47	vs. WAS (4th)	E /20/07
Quarter OT	17	VS. VVAS (411)	5/50/07

MOST OFFENSIVE REBOUNDS 412 (12.1) Season Game 30 at SAN Half 15 vs. SAN Quarter 9 OT MOST DEFENSIVE REBOUNDS 931 (27.4) Season Game 12

BEST FREE THROW PERCENTAGE

vs. HOU

at CHAR

vs. NY

at SEA

at SEA

at SEA

at MIN

vs. CON

vs. PHO (2nd) 7/8/10

at WAS (2nd) 7/28/07

at LA

.823

1.000

BEST WINNING PERCENTAGE .735 (25-9)

.824 (14-3)

.706 (12-5)

1311 (38.6)

MOST REBOUNDS

62

30

21

Season

Game

Season

Home Road

Season

Quarter

Game

Half

OT

Game	42	vs. PHX	7/8/07
Half	23	vs. PHX (2nd)	7/8/07
Quarter OT	14	vs. CON	6/10/07

MOST ASSISTS

931 (27.4)		2007
42	vs. PHX	7/8/07
17	vs. ATL (2nd)	6/29/08
11, twice la	ast vs. SEA (1st)	8/9/07
	931 (27.4) 42 17	931 (27.4) 42 vs. PHX

MOST PERSONAL FOULS

Season	728 (22.8)		1999
Game	34	at ORL	8/18/99
		at IND	5/20/06
		vs. MIN	6/20/08 (OT)
Half	24	vs. SAC (2nd)	7/4/99

MOST STEALS

Season	332 (9.8)		2010
Game	20	vs. IND	6/18/00

MOST BLOCKED SHOTS

Season Game Half	158 (4.7) 12	at MIN	2003 5/23/10
Quarter			
ОТ			

MOST TURNOVERS

Season	616 (18.1)	2010	
Game	29	at SA	6/11/10
Half			
Quarter			

2018 SEAS 0N

BASKETBAL

I GAME

Season

Game

Quarter

Half

904 (26.6)

54

32

17

OT

vs. IND

vs. IND (2nd) 6/18/00

vs. WAS (4th) 5/30/07

2017

6/18/00

REGULAR SEASON RECORDS (HIGHS)

2011



٢	٦	г	
ι			

MOST POINTS ALLOWED

Season	3053 (89.8)		2010
Game	123	vs. PHX	

HIGHEST OPPONENT FIELD GOAL

Season .484 (1046/2159) Game

MOST TURNOVERS

Season	624 (18.6)	2012	
Game	32	at WAS	5/26/12

MOST VICTORIES

Overall	25	2003
Home	14	2006 & 2008
Road	12	2003 & 2007

LARGEST MARGIN OF VICTORY, OVERTIME PERIOD

11	vs. NY	9/14/04 (82-71)
9	vs. LA	6/17/03 (87-78)
	at CON	6/22/03 (82-73)
	at MIN	8/23/03 (86-77)

LARGEST LEAD AT HALFTIME

30	at CHI	8/4/06 (49-19)
29	vs. CHI	8/10/06 (50-21)

LARGEST DEFICIT AT HALFTIME OVERCOME TO WIN GAME

19	at IND	6/9/04 (trailed 32-51; won 83-79)
	at CHI	9/12/09 (trailed 22-41; won 80-69)
15	at CLE	6/27/98 (trailed 36-51; won 84-73)
	at IND 6/25/	(14 (ot) (trailed 36-51: won 107-102)

MOST CONSECUTIVE GAMES WON

Overall	8	2003, 2006 & 2015
Season	8	2003 & 2015
Home	13	7/20/05-6/25/06
Road	6	6/2-22/07 & 7/12-8/3/07

MOST CONSECUTIVE GAMES LOST

Overall	20	6/21-8/25/11
Season	20	6/21-8/25/11
Home	11	6/21-8/23/11
Road	22	7/17/10-8/25/11

MOST OVERTIME GAMES, SEASON 2009

Overall 7

MOST CONSECUTIVE OVERTIME GAMES, SEASON

3		6/22-28/14
2		7/6-10/99
		7/22-24/01
		7/5-11/09
		8/21-24/12
		5/27-31/13

MOST OVERTIME GAMES WON, SEASON

4	2003
3	2001 & 2009

MOST OVERTIME GAMES WON, NO LOSSES, SEASON

4	2003	
1	2006	
MOST CONSECUTIVE OVERTIME GAMES WON		

-
6/17-8/23/03
8/21/15-6/23/16

MOST OVERTIME GAMES LOST, SEASON 013

4

3

5 Δ

5	2013
4	2009

MOST OVERTIME GAMES LOST, NO WINS, SEASON 2013 5

1999, 2002 2 MOST CONS

ECUTIVE OVERTIME	GAMES LOST
	5/27-8/25/13

5/2/-0/25/15
7/20/10-8/2/12
, , , , , , , , , , = -

MOST OVERTIME PERIODS, GAME

3	at PHX	6/18/16
2	at Utah	7/6/99
	vs. WAS	7/10/99
	at CHAR	6/16/01
	at CHAR	8/6/05
	at LA	8/25/13
	vs. CHI	7/16/17

MOST PERSONAL FOULS

Season	766 (22.5)	2009
Game	614 (18.1)	2013

MOST DISQUALIFICATIONS

3 2

Season	13 (0.44)		1999
Game	3	vs ATL	5/27/16

MOST DISQUALIFICATIONS, GAME

vs. ATL	5/27/16
at UTH	7/6/99 (2 ot)
vs. WAS	7/10/99 (2 ot)
at PHX	8/11/99
vs. MIN	6/20/08 (ot)
at SA	7/1/08 (ot)
at NY	7/2/09
vs. CON	7/5/09 (ot)
at LA	7/20/10 (ot)
at LA	8/6/10
at SEA	8/10/14

MOST POINTS ALLOWED PER GAME, SEASON

89.8	2010
88.8	2017



RECORDS

REGULAR SEASON RECORDS (LOWS)

2002

8/11/13

7/6/02



LEAST POINTS

Season	2087	1998	
Game	40	at HOU	7/6/02
Quarter	14	at WAS (1st)	7/18/08
Halftime	8	at HOU	7/6/02
Overtime	21	at UTA (2OT)	7/6/99

LEAST FIELD GOALS MADE

Season 766 (23.9) Game 14 a Half 3 a Quarter 2 I

) at PHX at HOU (1st) Many Times

LEAST FIELD GOALS ATTEMPTED Season - 2004 (58.9), 2003 Game- 42 at Phoenix, 7/26/01

vs. Charlotte, 6/10/05 Quarter Halftime

Halftime Overtime

LOWEST FIELD GOAL PERCENTAGE

Season - .395 (907/2298), 2015 Game- .243 (17/70), at Washington, 6/30/13 Quarter Halftime Overtime

LEAST 3-POINT FG MADE

Season - 62 (1.8), 2004 Game- 0, Many Times

LEAST 3-POINT FG ATTEMPTED

Season - 209 (6.2), 2004 Game- 1,at Charlotte, 9/4/04 Quarter Halftime Overtime

LOWEST 3-POINT FG PERCENTAGE

Season - .278 (76/273), 2000 Game-Quarter Halftime Overtime

LEAST FREE THROWS MADE

Season - 412 (12.9), 2001 Game - 2, at Sacramento, 6/6/08 Quarter Halftime Overtime

LEAST FREE THROWS ATTEMPTED

Season - 542 (16.9), 2001 Game - 4, vs. Houston, 8/7/98 at Seattle, 7/25/12 at San Antonio, 8/25/12 Quarter

Halftime Overtime

LOWEST FREE THROW PERCENTAGE

Season - .658 (509/774), 2005 Game- .333 (2/6), at Sacramento, 6/6/08 Quarter Halftime Overtime

LEAST REBOUNDS Season - 1311 (38.6), 2007 Game- 62, vs. Connecticut, 7/19/13 Quarter Halftime Overtime

LEAST OFFENSIVE REBOUNDS

Season - 303 (8.9), 2011 Game- 2, at Chicago, 6/2/13 vs. Indiana, 8/30/15 Quarter Halftime Overtime

LEAST DEFENSIVE REBOUNDS

Season - 621 (19.4), 2001 Game - 10, vs. Utah, 8/7/01

LEAST ASSISTS

Season - 621 (19.4), 2001 Game - 10, vs. Utah, 8/7/01 Quarter Halftime Overtime

LEAST PERSONAL FOULS

Season - 605 (17.8), 2003 Game- 7, vs. Washington, 8/25/03 Quarter Halftime Overtime

LEAST STEALS

Season - 213 (6.26), 2006 Game -0, vs. Indiana, 8/11/07 Quarter Halftime Overtime

LEAST BLOCKED SHOTS

Season - 82 (2.6), 2001 Game -0, Many Times. Most Recent: vs. Phoenix, 7/5/16 Quarter Halftime Overtime

LEAST TURNOVERS

Season - 427 (12.6), 2015 Game - 5 vs. Minnesota, June 14, 2013 vs. Phoenix, August 20, 2013 vs. Los Angeles, July 11, 2015 Half Quarter

LEAST POINTS ALLOWED

Season - 2287 (67.3), 2005 Game - 40, vs. Indiana, 8/25/05 Half Quarter

LOWEST OPPONENT FIELD GOAL PERCENTAGE

Season - .388 (840/2164), 2006 Game - .238 (15/63) vs. Seattle, 6/9/15 Half Quarter

LEAST TURNOVERS

Season - 461, (13.56), 2016 Game Half Quarter

PLAYE

RECORDS

SEASONS PLAYED

SLASONS FLAT	
	SEASONS
1. Deanna Nolan	9
2. Plenette Pierso	
t3. Barbara Farris	
t3. Cheryl Ford	7
t3. Elaine Powell	7
t6. Kara Braxton	6
t6. Skylar Diggins-Sr	nith 6
t6. Glory Johnson	6
9. Astou Ndiaye-Dia	
10. Courtney Pari	s 5
GAMES PLAYED	
PLAYER	GAMES
1. Deanna Nolan	293
2. Elaine Powell	265
3. Cheryl Ford	196
4. Plenette Pierson	
5. Swin Cash	183
6. Kara Braxton	181
7. Glory Johnson	176
8. Barbara Farris	171
9. Skylar Diggins-Sn	nith 168
10. Courtney Paris	145
GAMES STARTED	
PLAYER	GAMES
1. Deanna Nolan	262
2. Cheryl Ford	196
3. Swin Cash	190
4. Skylar Diggins-Sn	
5. Glory Johnson	145
6. Katie Smith	138
7. Ruth Riley	135
8. Elaine Powell	121
9. Karima Christmas-	
10. Astou Ndiaye-Di	atta 98

MINUTES

PLAYER	MINUTES
1. Deanna Nash	9175
2. Swin Cash	5689
3. Cheryl Ford	5571
4. Skylar Diggins-Sm	ith 5345
5. Glory Johnson	5080
6. Katie Smith	4748
7. Plenette Pierson	4209
8. Ruth Riley	3763
9. Elaine Powell	3519
10. Karima Christmas-k	elly 3172

TOTAL POINTS

PLAYER	PTS
1. Deanna Nolan	3971
2. Skylar Diggins-Smith	2670
3. Swin Cash	2369
4. Glory Johnson	2241
5. Cheryl Ford	2116
6. Plenette Pierson	1927
7. Katie Smith	1841
8. Plenette Pierson	1607
9. Liz Cambage	1443
10. Odyssey Sims	1413

POINTS PER GAME

FOINTSFERGAME	
PLAYER	PPG
1. Liz Cambage	17.0
2. Skylar Diggins-Smith	15.9
3. Odyssey Sims	15.5
4. Sandy Brondello	13.7
5. Deanna Nolan	13.6
6. Liz Cambage	13.3
7. Swin Cash	12.9
8. Glory Johnson	12.7
9. Katie Smith	12.6
10. Wendy Palmer	12.3
FIELD GOALS MADE	
PLAYER	FGM

	1 0101
1. Deanna Nolan	1474
2. Skylar Diggins-Smith	863
3. Swin Cash	817
4. Cheryl Ford	780
5. Glory Johnson	715
6. Plenette Pierson	714
7. Katie Smith	576
8. Kara Braxton	542
9. Astou Ndiaye-Diatta	520
10. Liz Cambage	518

FIELD GOALS ATTEMPTED

FGA
3546
2151
1923
1768
1706
1361
1237
1180
1125
1125

3-PT FIELD GOALS MADE

PLAYER	3FGM
Deanna Nolan	340
1. Katie Smith	271
Skylar Diggins	188
Ivory Latta	155
4. Jordan Hooper	112
Roneeka Hodges	111
6. Odyssey Sims	107
7. Jennifer Lacy	107
8. Karima Christmas	96
9. Riquna Williams	89
10. Theresa Plaisance	76

3-PT FIELD GOALS ATT.

PLAYER	3FGA
1. Deanna Nolan	973
2. Katie Smith	755
3. Skylar Diggins-Smith	613
4. Riquna Williams	424
5. Ivory Latta	404
6. Odyssey Sims	373
7. Jennifery Lacy	365
Roneeka Hodges	335
9. Jordan Hooper	333
10. Karima Christmas-Kelly	301

FREE THROWS MADE	
PLAYER	FTM
1. Skylar Diggins-Smith	756
2. Swin Cash	699
3. Deanna Nolan	679
4. Glory Johnson	598
5. Cheryl Ford	556
6. Plenette Pierson	448
7. Katie Smith	418
8. Liz Cambage	395
9. Karima Christmas-Kelly	
10. Odyssey Sims	370
10. Ouyssey Sims	570
FREE THROWS ATT.	
PLAYER	FTA
1. Swin Cash	956
2. Cheryl Ford	
	935
3. Skylar Diggins-Smith	
4. Deanna Nolan	837
5. Glory Johnson	809
6. Plenette Pierson	577
7. Liz Cambage	517
8. Karima Christmas-Kelly	
9. Katie Smith	478
10. Dominique Canty	417
REBOUNDS	
PLAYER	REB
1. Cheryl Ford	1907
2. Glory Johnson	1429
3. Deanna Nolan	1112
4. Courtney Paris	1104
5. Swin Cash	1068
6. Kara Braxton	819
7. Plenette Pierson	792
8. Ruth Riley	721
9. Astou Ndyaye-Diatta	
10. Liz Cambage	631
10. LIZ Callibage	031
OFFENSIVE REBOUN	5
PLAYER	
	ORB
1. Cheryl Ford	639
2. Glory Johnson	459
3. Swin Cash	410
4. Courtney Paris	406
5. Plenette Pierson	302
6. Kara Braxton	279
7. Deanna Nolan	234
8. Karima Christmas-Kelly	
9. Ruth Riley	206
10. Tiffany Jackson-Jones	204
DEFENSIVE REBOUNI	DS
PLAYER	DRB
1. Cheryl Ford	1269
2. Glory Johnson	970
3. Deanna Nolan	878
4. Courtney Paris	742
5. Swin Cash	689
6. Ruth Riley	515
7. Plennette Pierson	510
8. Liz Cambage	452
9. Astou Ndiaye-Diatta	434
10. Wendy Palmer	415
To: wenay ranner	



- 1					
- i					
				, ,	
		ļ	5		2
				/ 2	
				/ Z	
	4				
	28				
	4			2	
	28				
	KE BA			2	
	28				
	SKEIBA		ī.	F K A I I N	
	ASKEIBA		Ę		
	ASKEIBA		ī.		

IN GAME

REGULAR SEASON CAREER RECORDS

AST

930



ORGANIZATION BASKETBAL

ASSISTS

PLAYER

1. Deanna Nolan

2. Skylar Diggins-Smith 826

2. Skylar Diggins Shinth	020
Swin Cash	568
4. Elaine Powell	494
5. Katie Smith	475
6. Odyssey Sims	361
7. Plennette Pierson	287
8. Ivory Latta	259
9. Dominique Canty	235
10. Edwina Brown	217
STEALS	
PLAYER	STL
1. Deanna Nolan	388
2. Glory Johnson	235
3. Skylar Diggins-Smith	
4. Cheryl Ford	224
5. Swin Cash	175
6. Elaine Powell	154
7. Alexis Hornbuckle	144
8. Riquna Williams	136
9. Dominque Canty	127
10. Katie Smith	125
BLOCKED SHOTS	
PLAYER	BLK
1. Ruth Riley	206
2. Cheryl Ford	160
3. Courtney Paris	133
4. Liz Cambage	131
5. Swin Cash	113
6. Deanna Nolan	101
7. Plenette Pierson	100
8. Kara Braxton	99

9. Skylar Diggins-Smith 84 10. Glory Johnson

PERSONAL FOULS

PLAYER

1. Cheryl Ford

2. Deanna Nolan

5. Kara Braxton 6. Plenette Pierson

8. Courtney Paris 9. Glory Johnson

10. Skylar Diggins-Smith 375

4. Skylar Diggins-Smith 447

7. Swin Cash

TURNOVERS

2. Swin Cash

3. Kara Braxton

5. Glory Johnson

7. Elaine Powell

8. Ruth Riley

9. Katie Smith 10. Liz Cambage

6. Plenette Pierson

PLAYER 1. Deanna Nolan

3. Plenette Pierson 4. Ruth Riley

83

PF

713

628 548

490 470

451 444

421

417

то

669

505

473

356

321

288

286 283

230

60 // 2019 DALLAS WINGS MEDIA GUIDE

REGULAR SINGLE SEASON RECORDS

POINTS

POINTS		
PLAYER	POINTS	YR
1. Liz Cambage	737	2018
2. Skylar Diggins-Smith	683	2014
3. Skylar Diggins-Smith	628	2017
4. Skylar Diggins-Smith	574	2018
5. Odyssey Sims	569	2014
6. Deanna Nolan	559	2009
7. Deanna Nolan	553	2007
8. Swin Cash	548	2003
9. Deanna Nolan	538	2008
10. Swin Cash	526	2004
20101111000011	010	
SCORING AVERAGE		
PLAYER	AVG	YR
1. Liz Cambage	23.0	2018
2. Skylar Diggins-Smith	20.1	2014
3. Skylar Diggins-Smith	18.5	2017
4. Skylar Diggins-Smith	17.9	2018
5. Skylar Diggins-Smith	17.8	2010
6. Deanna Nolan	16.9	2015
	16.7	2009
7. Odyssey Sims		
8. Swin Cash	16.6	2003
9. Swin Cash	16.4	2004
10. Deanna Nolan	16.3	2007
FIELD GOALS MADE		VD
PLAYER	FGM	YR
1. Liz Cambage	278	2018
2. Skylar Diggins-Smith		2014
3. Deanna Nolan	221	2007
4. Deanna Nolan	216	2008
5. Deanna Nolan	214	2009
Odyssey Sims	201	2014
7. Swin Cash	195	2003
8. Skylar Diggins-Smith		2017
9. Glory Johnson	187	2017
10. Skylar Diggins-Smith	186	2018
FIELD GOALS ATTEM		
PLAYER	FGA	YR
1. Skylar Diggins-Smith	547	2014
2. Deanna Nolan	525	2009
Odyssey Sims	495	2014
 Liz Cambage 	472	2018
5. Deanna Nolan	480	2007
6. Deanna Nolan	465	2008
7. Deanna Nolan	462	2005
8. Skylar Diggins-Smith	461	2018
9. Skylar Diggins-Smith		2017
10. Deanna Nolan	435	2004
FG PERCENTAGE (MIN	100)	
PLAYER	PCT	YR
1. Sherill Baker	.667	2009
t2. Vicki Baugh	.589	2014
t2. Liz Cambage	.589	2018
4. Courtney Paris	.574	2014
5. Liz Cambage	.561	2013
6. Courtney Paris	.548	2016
7. Chante Black	.537	2010
8. Plenette Pierson	.535	2010
t9. Kara Braxton	.527	2009
t9. Katie Mattera	.527	2005

FREE THROWS MADE		
PLAYER	FTM	YR
1. Skylar Diggins-Smith	195	2017
2. Skylar Diggins-Smith	186	2014
3. Swin Cash	173	2002
4. Liz Cambage	169	2018
5. Swin Cash	158	2004
6. Shavonte Zellous	155	2009
7. Skylar Diggins-Smith		2018
8. Swin Cash	146	2003
9. Glory Johnson	139	2014
10. Riquna Williams	136	2015
FREE THROWS ATTEM	PTED	
PLAYER	FTA	YR
1. Liz Cambage	229	2018
2. Swin Cash	227	2002
Skylar Diggins	221	2014
4. Swin Cash	219	2004
5. Skylar Diggins-Smith	218	2017
6. Swin Cash	214	2003
7. Cheryl Ford	199	2006
8. Glory Johnson	192	2012
9. Skylar Diggins-Smith		2014
10. Glory Johnson	183	2014
FREE THROW PERCENT	AGE	
PLAYER	РСТ	YR
1. Sandy Brondello	.923	1998
2. Katie Smith	.918	2009
3. Elena Thornikidou	.914	2000
4. Katie Smith	.912	2006
5. Taj McWilliams-Franklir	n.909	2008
6. Erin Phillips	.906	2016
7. Oksana Zakaluzhnaya		2000
8. Carla Boyd	.901	2001
9. Riquna Williams	.900	2013
10. Skylar Diggins-Smith	.894	2017
MINUTES PLAYED		
PLAYER	MIN	YR
1. Deanna Nolan	1213	2005
2. Skylar Diggins-Smith		2014
3. Deanna Nolan	1175	2007
4. Odyssey Sims	1169	2014
5. Katie Smith	1166	2007
6. Skylar Diggins-Smith	1162	2017
7. Tiffany Jackson-Jones	1152	2011
t7. Katie Smith	1152	2008
9. Deanna Nolan	1144	2008
10. Katie Smith	1140	2006
3-POINT FG MADE		
PLAYER	3FGM	YR
1. Katie Smith	76	2008
2. Ivory Latta	69	2012
3. Katie Smith	61	2007
4. Katie Smith	59	2006
t5. Katie Smith	57	2009
t5.Shanna Zolman	57	2010
t5. Candice Wiggins	57	2013
8. Riquna Williams	56	2015
9. Skylar Diggins-Smith		2018
10. Kedra Holland-Corn	50	2003

3-POINT FG ATTEMPTS		
PLAYER	3-FGA	YR
1. Katie Smith	211	2008
2. Katie Smith	196	2007
Ivory Latta	177	2011
4. Riquna Williams	162	2015
5. Katie Smith	161	2006
6. Candice Wiggins	157	2013
7. Odyssey Sims	150	2016
t8. Jordan Hooper	140	2014
t8. Skylar Diggins-Smith		2017
10. Odyssey Sims	136	2017
10. Ouyssey Sinis	120	2014
	1 40	
3FG PERCENTAGE (MI		VD
PLAYER	РСТ	YR
1. Temeka Johnson	.531	2012
2. Jennifer Azzi	.517	1999
3. Angel Goodrich	.500	2014
4. Sany Brondello	.487	1999
5. Theresa Plaisance	.474	2018
t6. Ivory Latta	.449	2007
t6. Elena Tornikidou	.449	2001
8. Skylar Diggins-Smith	.448	2001
9. Jene Morris	.444	2012
10. Katie Smith	.432	2009
REBOUNDS		
PLAYER	REB	YR
1. Cheryl Ford	363	2006
2. Courtney Paris	347	2014
3. Cheryl Ford	334	2003
4. Chery Ford	322	2005
5. Courtney Paris		
	317	2015
6. Liz Cambage	309	2018
7. Glory Johnson	305	2014
8. Cindy Brown	301	1998
9. Glory Johnson	300	2017
10. Cheryl Ford	297	2004
DEFENSIVE REBOUN	DS	
PLAYER	DREB	YR
1. Cheryl Ford	235	2003
2. Cheryl Ford	233	2005
-		
3. Cindy Brown	231	1998
4. Glory Johnson	221	2017
5. Courtney Paris	215	2015
6. Glory Johnson	210	2014
7. Cheryl Ford	209	2005
8. Cheryl Ford	193	2004
9. Tiffany Jackson	186	2011
10. Glory Johnson	163	2013
10. Clory series of	100	2010
ASSISTS		
	100	2017
1. Skylar Diggins-Smith	198	2017
2. Skylar Diggins-Smith		2014
Deanna Nolan	150	2008
4. Odyssey Sims	142	2014
5. Katie Smith	137	2008
t6. Swin Cash	135	2014
t6. Temeka Johnson	135	2012
8. Elaine Powell	134	2004
9. Deanna Nolan	132	2004
10. Odyssey Sims	131	2016

IN GAME

MEDIA

REGULAR SINGLE SEASON RECORDS

 Ruth Riley Ruth Riley Cheryl Ford Courtney Paris Cheryl Ford Wendy Palmer Shavonte Zellous 	143 131 128 121 118 115 114 112 111
 2. Glory Johnson 3. Deanna Nolan 4. Deanna Nolan 5. Scholanda Dorrell t6. Cindy Brown t6. Riquna Williams t8. Dominique Canty t8. Deanna Nolan 	111 79 73 66 55 53 51 49 49 47
t2. Deanna Nolan 4. Skylar Diggins-Smith 5. Tiffany Jackson-Jones 6. Skylar Diggins 7. Deanna Nolan 8. Liz Cambage 9. Swin Cash	108 100 97 95 92 90 89 88 88
t2. Liz Cambage t2. Chante Black 4. Ruth Riley 5. Ruth Riley 6. Liz Cambage t7. Cheryl Ford t7. Deanna Nolan 9. Azurá Stevens t10. Ayana Walker	58 54 53 49 48 46 46 39 34 34
POINTS PER GAME 1. Liz Cambage 2. Skylar Diggins 3. Skylar Diggins-Smith 4. Skylar Diggins-Smith 5. Skylar Diggins 6. Deanna Nolan 7. Swin Cash 8. Swin Cash	23.0 20.1 18.5 17.9 17.8 16.9 16.6 16.4 16.3 16.3
2. Skylar Diggins-Smith	36.8 35.1 34.6

 Swin Cash Katie Smith Skylar Diggins-Smith Skylar Diggins-Smith Tiffany Jackson Katie Smith Korie Hlede 	34.5 34.3 34.2 34.1 33.9 33.9 33.8	2004 2007 2017 2018 2011 2008 1998
REBOUNDS PER GAN 1. Cheryl Ford 2. Cheryl Ford 3. Cheryl Ford 4. Cindy Brown 5. Cheryl Ford 6. Liz Cambage 7. Cheryl Ford 8. Wendy Palmer 9. Glory Johnson 10. Glory Johnson	ME 11.3 11.2 10.4 10.0 9.8 9.7 9.6 9.5 9.2 9.1	2006 2007 2003 1998 2005 2018 2004 1999 2014 2017
DEFENSIVE REBOUN 1. Cheryl Ford 2. Cindy Brown t3. Cheryl Ford t3. Cheryl Ford t3. Llz Cambage 6. Wendy Palmer 7. Glory Johnson 8. Glory Johnson t9. Cheryl Ford t9. Courtney Paris	IDS PER GA 8.0 7.7 7.3 7.3 7.3 7.1 6.7 6.4 6.3 6.3	ME 2007 1998 2006 2003 2018 1999 2017 2014 2005 2015
OFFENSIVE REBOUN 1. Cheryl Ford 2. Cheryl Ford 3. Cheryl Ford 4. Glory Johnson 5. Cheryl Ford t6. Cheryl Ford t6. Cheryl Ford t8. Tiffany Jackson t8. Glory Johnson 10. Glory Johnson	IDS PER GA 4.1 3.4 3.3 3.2 3.1 3.1 2.9 2.9 2.8	ME 2006 2005 2004 2013 2007 2008 2003 2011 2014 2012
ASSISTS PER GAME 1. Skylar Diggins-Smith 2. Temeka Johnson 3. Elaine Powell 4. Deanna Nolan 5. Swin Cash t6. Elaine Powell t6. Katie Smith t7. Elaine Powell t7. Ivory Latta t7. Deanna Nolan PERSONAL FOUL AV 1. Cheryl Ford t2. Ayana Walker t2. Ruth Riley t2. Wendy Palmer t5. Ruth Riley t5. Cheryl Ford 7. Jennifer Azzi	4.7 4.5 4.4 4.2 4.0 4.0 3.9 3.9 3.9 3.9 ERAGE 4.3 4.0 4.0 4.0 4.0 3.8 3.8 3.8 3.7	2018 2012 2004 2008 2002 2008 2003 2010 2007 2005 2007 2005 1999 2003 2004 1999
t8. Cheryl Ford	3.6	2009

t8. Cheryl Ford	3.6	2006,
t8. Ruth Riley	3.6	2004
STEALS PER GAME		
1. Alexis Hornbuckle	2.32	2008
2. Glory Johnson	2.15	2012
3. Deanna Nolan	1.94	2004
4. Cheryl Ford	1.87	2007
5. Dominique Canty	1.75	2000
6. Cindy Brown	1.7	1998
7. Deanna Nolan	1.67	2005
8. Scholanda Robinso		2010
9. Elaine Powell	1.53	2002
t10. Skylar Diggins-Smi		2014
t10. Skylar Diggins-Smi	th 1.5	2013
t10. Allisha Gray	1.5	2017
TURNOVERS PER G		
1. Swin Cash	3.27	2003
2. Korie Hlede	3.26	1998
3. Swin Cash	3.13	2002
4. Liz Cambage	3.1	2013
5. Deanna Nolan	3.03	2005
6. Ayana Walker	3.0	2007
t7. Ivory Latta	2.88	2011
t7. Skylar Diggins-Smit		2014
t7. Skylar Diggins-Smit	h 2.88	2013
t10. Cheryl Ford	2.8	2007
t10. Liz Cambage	2.8	2018
BLOCKED SHOTS PE	-	
1. Liz Cambage	2.4	2013
2. Ruth Riley	1.71	2003
Liz Cambage	1.7	2018
 Chante Black 	1.59	2010
5. Ruth Riley	1.56	2004
6. Ruth Riley	1.44	2006
t7. Cheryl Ford	1.39	2005
t7. Ruth Riley	1.39	2005
9. Plenette Pierson	1.21	2008
10. Azurá Stevens	1.1	2018

t8. Cheryl Ford

3.6

MEDIA

ORGANIZATION

BASKETBAL OPERATIONS

PLAYERS

2018 SEASON

RECORDS

TEAM HISTORY

WNBA

OPPONENTS

ARLINGTON

IN GAME

COMMUNITY RELATIONS

20+ POINT - CAREER

Skylar Diggins-Smith - 60
 Deanna Nolan - 53
 Swin Cash - 26
 Glory Johnson - 24
 Liz Cambage - 19

MOST CONSECUTIVE GAMES-20 OR MORE POINTS

7	7/14-8/2/18
6	7/27-8/8/14
6	7/5-25/17
5	7/1-10/14
4	8/27-9/4/09
4	7/8-7/14/18
4	5/26-6/8/18
4	6/6-15/14
4	6/19-25/14
4	8/30-9/8/15
4	8/6-19/17
	6 5 4 4 4 4 4

30+ POINTS-CAREER

1.	Skylar	Diggins-Smith	-	8
----	--------	----------------------	---	---

- 2. Deanna Nolan 7
- 3. Liz Cambage 6
- 4. Odyssey Sims 5

30 POINTS OR MORE IN A GAME

SUPPRINTS ON MORE IN A	JAIVIL	
1. Liz Cambage	vs. NYL	7/7/18
FG-17 3FG-4 FT-15 PTS-53		
2. Riquna Williams	at SA	9/8/13
FG-17 3FG-8 FT-9 PTS-51		
3. Deanna Nolan	vs. MIN	6/20/08
FG-15 FT-10 PTS-44		
4. Liz Cambage	vs. LVA	8/17/18
FG-14 3FG-2 FT-13 PTS-43		
5. Odyssey Sims	at SA	7/22/14
FG-15 FT-7 PTS-39		
6. Liz Cambage	at IND	8/2/18
FG-15 3FG-1 FT-6 PTS-37		
7. Liz Cambage	vs. CHI	7/3/18
FG-16 3FG-1 FT-4 PTS-37		
8. Deanna Nolan	at CON	7/24/07
FG-16 FT-2 PTS-36		
9. Liz Cambage	vs. WAS	7/19/18
FG-12 FT-11 PTS-35		
16. Skylar Diggins-Smith	at IND	6/8/18
FG-10 3FG-1 FT-14 PTS-35		
10. Deanna Nolan	vs. NY	6/3/05 (OT)
FG-9 FT-13 PTS-34		
11. Deanna Nolan	vs. NY	9/10/09
FG-11 FT-6 PTS-34		
12. Deanna Nolan	at SA	8/29/09
FG-12 FT-5 PTS-34		
13. Skylar Diggins	at SA	7/22/14
FG-14 FT-5 PTS-34		
14. Liz Cambage	vs. CHI	7/31/18
FG-12 FT-9 PTS-33		
15. Katie Smith	vs. SEA	6/4/08
FG-10 FT-10 PTS-33		
16. Deanna Nolan	at ATL	5/23/08
FG-13 FT-4 PTS-33		,

17. Skylar Diggins	at CHI	6/22/14
FG-11 FT-10 PTS-33		
18. Skylar Diggins-Smith	at NYL	7/8/18
FG-9 3FG-3 FT-11 PTS-32		
19. Glory Johnson	vs. PHX	6/16/13
FG-12 FT-7 PTS-32		
20. Skylar Diggins	at IND	6/25/14
FG-9 FT-11 PTS-32		
21. Glory Johnson	at MIN	7/12/12
FG-8 FT-14 PTS-30		
22. Skylar Diggins-Smith	at SA	6/23/17
FG-10 FT-3 PTS-30		



WNBA

IN GAME

ALL-TIME HEAD COACHES RECORDS



					REGULAR SEAS		ASON		POSTSE	ASON
					ног	ME	ROA	D		
YEAR	HEAD COACH	W-L	PCT.	FINISH	W-L	PCT.	W-L	PCT.	W-L	PCT.
1998	Nancy Lieberman-Cline	17-13	.567	4th	11-4	.733	6-9	.400		
1999	Nancy Lieberman-Cline	15-17	.469	2nd	7-9	.438	8-8	.500	0-1	.000
2000	Nancy Lieberman-Cline	14-18	.438	5th	8-8	.500	6-10	.375		
TOTALS		46-48	.489		26-21	.553	20-27	.426	0-1	.000
2001	Greg Williams	10-22	.313	7th	6-10	.375	4-12	.333		
2002	Greg Williams	0-10	.000	8th	0-2	.000	0-8	.000		
TOTALS		10-32	.238		6-12	.333	4-20	.166		
2002	Bill Laimbeer	9-13	.429	8th	7-9	.438	2-4	.333		
2003	Bill Laimbeer	25-9	.735	1st	13-4	.765	12-5	.706	6-2	.750
2004	Bill Laimbeer	17-17	.500	3rd	8-9	.471	9-8	.529	1-2	.333
2005	Bill Laimbeer	16-18	.470	4th	12-5	.706	4-13	.235	0-2	.000
2006	Bill Laimbeer	23-11	.676	2nd	14-3	.824	9-8	.529	7-3	.700
2007	Bill Laimbeer	24-10	.706	1st	12-5	.706	12-5	.706	6-5	.545
2008	Bill Laimbeer	22-12	.647	1st	14-3	.827	8-9	.471	7-2	.777
2009	Bill Laimbeer	18-16	.529	3rd	11-6	.647	7-10	.412	2-3	.400
TOTALS		154-106	5.592		91-44	.674	63-62	.504	29-19	.592
2010	Nolan Richardson	6-28	.214	6th	4-13	.307	2-15	.133		
2011	Nolan Richardson	1-10	.091	6th	1-5	.166	0-5	.000		
TOTALS		7-38	.156		5-18	.217	2-10	.166		
2011	Teresa Edwards	2-21	.087	6th	1-10	.091	1-11	.083		
TOTALS		2-21	.087		1-10	.091	1-11	.083		
2012	Gary Kloppenburg	9-26	.264	5th	6-11	.353	3-14	.176		
2013	Gary Kloppenburg	11-23	.323	6th	7-10	.411	4-13	.235		
TOTALS		20-49	.289		13-21	.617	7-27	.206		
2014	Fred Williams	12-22	.353	5th	8-9	.471	4-13	.235		
2015	Fred Williams	18-16	.529	3rd	12-5	.706	6-11	.353	0-2	.000
2016	Fred Williams	11-23	.324	5th	6-11	.353	5-12	.294		
2017	Fred Williams	16-18	.471	5th	10-7	.588	6-11	.353	0-1	.000
2018	Fred Williams	14-16	.466	8th	9-7	.562	5-9	.357		
TOTALS		81-95	.460		45-39	.535	21-47	.309	0-3	.000
2018	Taj McWilliams-Franklin	1-3	.250	8th	1-0	1.00	0-2	.000	0-1	.000
TOTALS		1-3	.250		1-0	1.00	0-2	.000	0-1	.000

COMMUNITY RELATIONS

MEDIA

YEAR BY YEAR LEADERS



2018 SEASON

RECORDS

POINTS

2018- Liz Cambage (737) 2017 - Skylar Diggins-Smith (628) 2016 - Odyssey Sims (476) 2015- Riguna Williams (452) 2014- Skylar Diggins-Smith (683) 2013- Glory Johnson (435) 2012- Ivory Latta (487) 2011- Tiffany Jackson-Jones (423) 2010- Schlanda Dorrell (405) 2009- Deanna Nolan (559) 2008- Deanna Nolan (538) 2007- Deanna Nolan (553) 2006- Deanna Nolan (468) 2005- Deanna Nolan (524) 2004-Swin Cash (526) 2003-Swin Cash (548) 2002- Swin Cash (474) 2001-Astou Ndiae-Diatta (376) 2000- Wendy Palmer (441) 1999- Sandy Brondello (424) 1998- Sandy Brondello (426)

SCORING AVERAGE

2018- Liz Cambage (23.0) 2017 - Skylar Diggins-Smith (18.5) 2016 - Odyssey Sims (14.0) 2015- Odyssey Sims (16.0) 2014- Skylar Diggins-Smith (20.1) 2013- Liz Cambage (16.3) 2012- Ivory Latta (14.3) 2011- Tiffany Jackson-Jones (12.4) 2010- Ivory Latta (12.4) 2009- Deanna Nolan (16.9) 2008- Deanna Nolan (15.8) 2007- Deanna Nolan (16.3) 2006- Ford/Nolan (13.8) 2005- Deanna Nolan (15.9) 2004-Swin Cash (16.4) 2003-Swin Cash (16.6) 2002-Swin Cash (14.8) 2001- Astou Ndiaye-Diatta (11.8) 2000- Wendy Palmer (13.8) 1999- Sandy Brondello (13.3) 1998- Sandy Brondello (14.2)

MINUTES

2018 - Skylar Diggins-Smith (1092) 2017 - Skylar Diggins-Smith (1162) 2016 - Odyssey Sims (1074) 2015- Karima Christmas (919) 2014- Skylar Diggins-Smith (1192) 2013- Candice Wiggins (876) 2012- Ivory Latta (962) 2011- Tiffany Jackson-Jones (1152) 2010- Scholanda Dorrell (836) 2009- Deanna Nolan (1113) 2008- Katie Smith (1152) 2007- Deanna Nolan (1175) 2006- Katie Smith (1140) 2005- Deanna Nolan (1213) 2004- Deanna Nolan (1138) 2003-Swin Cash (1097) 2002-Swin Cash (1079) 2001- Astou Ndiaye-Diatta (913) 2000- Wendy Palmer (914) 1999- Sandy Brondello (1002) 1998-Sandy Brondello (993)

FIELD GOALS MADE

2018- Liz Cambage - (278) 2017- Skylar Diggins-Smith (192) 2016- Odyssey Sims (153) 2015- Plenette Pierson (152) 2014- Skylar Diggins-Smith (199) 2013- Glory Johnson (152) 2012- Ivory Latta (175) 2011- Tiffany Jackson-Jones (151) 2010- Sholanda Dorrell (145) 2009- Deanna Nolan (214) 2008- Deanna Nolan (216) 2007- Deanna Nolan (221) 2006- Deanna Nolan (172) 2005- Deanna Nolan (184) 2004-Swin Cash (180) 2003- Swin Cash (195) 2002- Swin Cash (144) 2001- Astou Ndiaye-Diatta (156) 2000- Wendy Palmer (167) 1999- Sandy Brondello (152) 1998- Sandey Brondello (157)

FIELD GOALS ATTEMPTED

2018- Liz Cambage (472) 2017 - Skylar Diggins-Smith (455) 2016- Odyssey Sims (433) 2015- Riguna Williams (369) 2014- Skylar Diggins-Smith (431) 2013- Riquna Williams (350) 2012- Ivory Latta (407) 2011- Tiffany Jackson- Jones (331) 2010- Scholanda Dorrell (361) 2009- Deanna Nolan (525) 2008- Deanna Nolan (465) 2007- Deanna Nolan (480) 2006- Deanna Nolan (425) 2005- Deanna Nolan (462) 2004- Deanna Nolan (435) 2003- Swin Cash (430) 2002- Swin Cash (353) 2001- Astou Ndiaye-Diatta (341) 2000- Wendy Palmer (373) 1999- Sandy Brondello (347) 1998- Sandy Brondello (367)

FG PERCENTAGE (MIN. 100 ATT.)

2018- Liz Cambage (.589) 2017 - Courtney Paris (.559) 2016 - Courtney Paris (.548) 2015- Tiffany Jackson (.500) 2014- Courtney Paris (.574) 2013- Liz Cambage (.561) 2012- Glory Johnson (.482) 2011- Liz Cambage (.511) 2010- Chante Black (.537) 2009- Kara Braxton (.527) 2008- Cheryl Ford (.481) 2007- Katie Mattera (.527) 2006- Cheryl Ford (.498) 2005- Kara Braxton (.462) 2004- Swin Cash (.469) 2003- Ruth Riley (.498) 2002- Astou Ndiaye-Diatta (.467) 2001- Astou Ndiaye-Diatta (.457) 2000- Elena Tornikidou (.506) 1999- Jennifer Azzi (.514) 1998- Razija Brcaninovic (.520)

2018- Liz Cambage (169) 2017 - Skylar Diggins-Smith (195) 2016 - Karima Christmas (129) 2015- Riguna Williams (136) 2014- Skylar Diggins-Smith (186) 2013- Glory Johnson (130) 2012- Glory Johnson (130) 2011- Tiffany Jackson- Jones (121) 2010- Scholanda Dorrell (92) 2009- Shavonte Zellous (155) 2008- Katie Smith (110) 2007- Katie Smith (133) 2006- Cheryl Ford (129) 2005- Deanna Nolan (128) 2004- Swin Cash (158) 2003- Swin Cash (146) 2002- Swin Cash (173) 2001- Elena Tornikidou (63) 2000- Wendy Palmer (95) 1999- Doninique Canty (94) 1998- Sandy Brondello (96)

FREE THROWS ATTEMPTED

2018- Liz Cambage (229) 2017 - Skylar Diggins-Smith (218) 2016 - Karima Christmas (162) 2015- Riguna Williams (160) 2014- Skylar Diggins-Smith (221) 2013- Glory Johnson (174) 2012- Glory Johnson (192) 2011- Tiffany Jackson-Jones (156) 2010- Scholanda Dorrell (130) 2009- Shavonte Zellous (181) 2008- Katie Smith (124) 2007- Katie Smith (157) 2006- Cheryl Ford (199) 2005- Deanna Nolan (160) 2004- Swin Cash (219) 2003- Swin Cash (214) 2002- Swin Cash (227) 2001- Astou Ndiaye-Diatta (76) 2000- Wendy Palmer (135) 1999- Dominique Canty (136) 1998- Cindy Brown (114)

3-POINTERS MADE

2018- Skylar Diggins-Smith (51) 2017- Skylar Diggins-Smith (49) 2016- Odyssey Sims (42) 2015- Riquna Williams (56) 2014- Odyssey Sims (47) 2013- Candice Wiggins (57) 2012- Ivory Latta (69) 2011- Ivory Latta (34) 2010- Shanna Zolman (57) 2009- Katie Smith (57) 2008- Katie Smith (76) 2007- Katie Smith (61) 2006- Katie Smith (59) 2005- Deanna Nolan (28) 2004- Deanna Nolan (33) 2003- Kendra Holland-Corn (50) 2002- Deanna Nolan (42) 2001- Jae Kingi-Cross (33) 2000- Claudia Neves (28) 1999- Sandy Brondello (37) 1998- Korie Hlede (29)

3-POINTERS ATTEMPTED

2018- Skylar Diggins-Smith (172) 2017- Skylar Diggins-Smith (140) 2016- Odyssey Sims (150) 2015- Riguna Williams (162) 2014- Jordan Hooper (140) 2013- Candice Wiggins (157) 2012- Ivory Latta (177) 2011- Andrea Riley (112) 2010- Shanna Zolman (135) 2009- Katie Smith (132) 2008- Katie Smith (211) 2007- Katie Smith (196) 2006- Katie Smith (161) 2005- Deanna Nolan (90) 2004- Deanna Nolan (114) 2003- Kedra Holland-Corn (124) 2002- Deanna Nolan (114) 2001- Jae Kingi-Cross (88) 2000- Claudia Neves (92) 1999- Sandy Brondello (76) 1998- Korie Hlede (74)

FT PERCENTAGE (MIN. 60 ATT.)

2018- Allisha Gray (.863) 2017- Skylar Diggins-Smith (.894) 2016- Erin Phillips (.906) 2015- Riguna Williams (.850) 2014- Skylar Diggins-Smith (.842) 2013- Riguna Williams (.900) 2012- Johnson/Latta (.840) 2011- Liz Cambage (.794) 2010- Amber Holt (.802) 2009- Katie Smith (.918) 2008- Katie Smith (.887) 2007- Katie Smith (.847) 2006- Katie Smith (.912) 2005- Nolan/Riley (.800) 2004- Ruth Riley (.816) 2003- Deanna Nolan (.792) 2002- Swin Cash (.762) 2001- Elana Tornikidou (.887) 2000- Elana Tornikidou (.914) 1999- Sandy Brondello (.847) 1998- Sandy Brondello (.923)

3-POINT PCT (MIN. 40 ATT.)

2018- Kayla Thorton (.355) 2017- Skylar Diggins-Smith (.894) 2016- Erin Phillips (.383) 2015- Karima Christmas (.386) 2014- Odyssey Sims (.346) 2013- Riguna Williams (.381) 2012- Temeka Johnson (.531) 2011- Ivory Latta (.351) 2010- Shanna Zolman (.422) 2009- Katie Smith (.432) 2008- Deanna Nolan (.374) 2007- Ivory Latta (.449) 2006- Katie Smith (.366) 2005- Katie Smith (.327) 2004- Deanna Nolan (.289) 2003- Deanna Nolan (.421) 2002- Deanna Nolan (.368) 2001- Elana Tornikidou (.449) 2000- Anna DeForge (.321) 1999- Jennifer Azzi (.517) 1998- Korie Hlede (.392)

REBOUNDS

2018- Liz Cambage (309) 2017- Glory Johnson (300) 2016- Courtney Paris (271) 2015- Courtney Paris (317) 2014- Courtney Paris (258) 2013- Glory Johnson (332) 2012- Glory Johnson (232) 2011- Tiffany Jackson-Jones (286) 2010- Chante Black (222) 2009- Taj McWilliams-Franklin (225) 2008- Cheryl Ford (208) 2007- Plenette Pierson (197) 2006- Cheryl Ford (363) 2005- Cheryl Ford (322) 2004- Cheryl Ford (297) 2003- Cheryl Ford (334) 2002- Swin Cash (222) 2001- Astou Ndiaye-Diatta (171) 2000- Wendy Palmer (219) 1999- Val Whiting-Raymond (207) 1998- Cindy Brown (301)

ASSISTS

2018- Skylar Diggins-Smith (199) 2017- Skylar Diggins-Smith (198) 2016- Odyssey Sims (131) 2015- Odyssey Sims (88) 2014- Skylar Diggins-Smith (170) 2013- Skylar Diggins-Smith (123) 2012- Temeka Johnson (135) 2011- Ivory Latta (77) 2010- Ivory Latta (71) 2009- Deanna Nolan (116) 2008- Deanna Nolan (150) 2007- Deanna Nolan (132) 2006- Deanna Nolan (124) 2005- Deanna Nolan (121) 2004-Swin Cash (135) 2003- Elaine Powell (129) 2002- Swin Cash (135) 2001- Edwina Brown (87) 2000- Canty/Tornikidou (82) 1999- Jennifer Azzi- 106 1998- Sandy Brondello (98)

PERSONAL FOULS

2018- Kayla Thornton (93) 2017- Karima Christmas-Kelly (99) 2016- Courtney Paris (111) 2015- Courtney Paris (105) 2014- Courtney Paris (115) 2013- Candice Wiggins (93) 2012- Glory Johnson (103) 2011- Liz Cambage (95) 2010- Scholanda Dorrell (93) 2009- Shavonte Zellous (111) 2008- Plenette Pierson (99) 2007- Plenette Pierson (110) 2006- Cheryl Ford (114) 2005- Cheryl Ford (143) 2004- Ruth Riley (121) 2003- Ruth Riley (128) 2002- Swin Cash (85) 2001- Edwina Brown (83) 2000- Wendy Palmer (112) 1999- Jennifer Azzi (103) 1998- Cindy Brown (105)



2018- Skylar Diggins-Smith (45) 2017- Allisha Gray (52) 2016- Karima Christmas (41) 2015- Riguna Williams (43) 2014- Skylar Diggins (50) 2013- Skylar Diggins (41) 2012- Glory Johnson (73) 2011- Tiffany Jackson-Jones (40) 2010- Scholanda Dorrell (53) 2009- Deanna Nolan (44) 2008- Alexis Hornbuckle (79) 2007- Deanna Nolan (49) 2006- Deanna Nolan (47) 2005- Deanna Nolan (55) 2004- Deanna Nolan (66) 2003- Elaine Powell (45) 2002- Swin Cash (37) 2001- Edwina Brown (33) 2000- Dominique Canty (49) 1999- Val Whiting-Raymond (40) 1998- Cindy Brown

TURNOVERS

2018- Liz Cambage (89) 2017- Skylar Diggins-Smith (95) 2016- Odyssey Sims (86) 2015- Odyssey Sims (64) 2014- Skylar Diggins-Smith (97) 2013- Skylar Diggins-Smith (92) 2012- Temeka Johnson (79) 2011- Tiffany Jackson-Jones (95) 2010- Karima- Scholanda Dorrell (86) 2009- Shavonte Zellous (77) 2008- Katie Smith (80) 2007- Deanna Nolan (82) 2006- Swin Cash (88) 2005- Deanna Nolan (100) 2004- Deanna Nolan (90) 2003- Swin Cash (108) 2002- Swin Cash (100) 2001- Astou Ndiaye-Diatta (73) 2000-Tornikidou/Brown (68) 1999- Sandy Brondello (75) 1998- Korie Hlede (88)

BLOCKED SHOTS

2018- Liz Cambage (54) 2017- Skylar Diggins-Smith (28) 2016- Courtney Paris (29) 2015- Courtney Paris (41) 2014- Courtney Paris (36) 2013- Liz Cambage (48) 2012- Glory Johnson (20) 2011- Liz Cambage (48) 2010- Chante Black (54) 2009- Kara Braxton (18) 2008- Plenette Pierson (34) 2007- Plenette Pierson (29) 2006- Ruth Riley (49) 2005- Ford/Riley (46) 2004- Ruth Riley (53) 2003- Ruth Riley (58) 2002- Ayana Walker (34) 2001- Astou Ndiaye-Diatta (28) 2000- Astou Ndiaye-Diatta (22) 1999- Val Whiting-Raymond (31) 1998- Razija Brcaninovic (26)

RECORDS

OPPONE

- COMMUNIT'

PLAYOFF RECORDS



FRANCHISE GAME-BY-GAME PLAYOFF RECORDS

DATE	W/L	OUTCOME	СОАСН
08/24/99	L	DET 54 vs CHA 60 *K*	Nancy Lieberman
08/29/03	W	DET 76 at CLE 74 *1*	Bill Laimbeer
08/31/03	L	DET 59 vs CLE 66 *C*	Bill Laimbeer
09/02/03	W	DET 77 vs CLE 63 *C*F*D*	Bill Laimbeer
09/05/03	W	DET 73 at CT 63 *1*	Bill Laimbeer
09/07/03	W	DET 79 vs CT 73 *C*	Bill Laimbeer
09/12/03	L	DET 63 at LA 75 *1*	Bill Laimbeer
09/14/03	W	DET 62 vs LA 61 *F*	Bill Laimbeer
09/16/03	W	DET 83 vs LA 78 *C*F*D*	Bill Laimbeer
09/24/04	L	DET 62 vs NY 75 *1*	Bill Laimbeer
09/26/04	W	DET 76 at NY 66 *F*	Bill Laimbeer
09/28/04	L	DET 64 at NY 66 *C*F*D*	Bill Laimbeer
08/31/05	L	DET 62 vs CT 73 *1*	Bill Laimbeer
09/02/05	L	DET 67 at CT 75 *F*	Bill Laimbeer
08/17/06	W	DET 68 at IND 56 *1*	Bill Laimbeer
08/19/06	W	DET 98 vs IND 83 *C*	Bill Laimbeer
08/24/06	W	DET 70 vs CT 59 *1*	Bill Laimbeer
08/26/06	L	DET 68 at CT 77 *C*	Bill Laimbeer
08/27/06	W	DET 79 at CT 55 *C*F*D*	Bill Laimbeer
08/30/06	L	DET 71 vs SAC 95 *1*	Bill Laimbeer
09/01/06	W	DET 73 vs SAC 63	Bill Laimbeer
09/03/06	L	DET 69 at SAC 89	Bill Laimbeer
09/06/06	W	DET 72 at SAC 52 *F*	Bill Laimbeer
09/09/06	W	DET 80 vs SAC 75 *C*F*D*	Bill Laimbeer
08/24/07	L	DET 51 at NY 73 *1*	Bill Laimbeer
08/26/07	W	DET 76 vs NY 73 *F*	Bill Laimbeer
08/28/07	W	DET 71 vs NY 70 *C*F*D*	Bill Laimbeer Bill Laimbeer
08/31/07 09/02/07	L W	DET 65 at IND 75 *1* DET 77 vs IND 63 *F*	Bill Laimbeer
09/02/07	W	DET 81 vs IND 65 *C*F*D*	Bill Laimbeer
09/05/07	W	DET 108 vs PHO 1 *1*	Bill Laimbeer
09/08/07	L	DET 70 vs PHO 98	Bill Laimbeer
09/11/07	Ŵ	DET 88 at PHO 83	Bill Laimbeer
09/13/07	L	DET 76 at PHO 77 *C	Bill Laimbeer
09/16/07	Ĺ	DET 92 vs PHO 10 *C*F*D*	Bill Laimbeer
09/19/08	Ŵ	DET 81 at IND 72 *1*	Bill Laimbeer
09/21/08	Ľ	DET 82 vs IND 89 *C*	Bill Laimbeer
09/23/08	Ŵ	DET 80 vs IND 61 *C*F*D*	Bill Laimbeer
09/26/08	L	DET 56 at NY 60 *1*	Bill Laimbeer
09/28/08	W	DET 64 vs NY 55 *F*	Bill Laimbeer
09/29/08	W	DET 75 vs NY 73 *C*F*D*	Bill Laimbeer
10/01/08	W	DET 77 at SA 69 *1*	Bill Laimbeer
10/03/08	W	DET 69 at SA 61	Bill Laimbeer
10/05/08	W	DET 76 vs SA 60 *C*	Bill Laimbeer
09/16/09	W	DET 94 vs ATL 89 *1*	Rick Mahorn
09/18/09	W	DET 94 at ATL 79 *C*	Rick Mahorn
09/23/09	W	DET 72 vs IND 56 *1*	Rick Mahorn
09/25/09	L	DET 75 at IND 79 *C*	Rick Mahorn
09/26/09	L	DET 67 at IND 72 *C*F*D*	Rick Mahorn
09/17/15	L	TUL 55 at PHO 88 *1*	Fred Williams
09/19/15	L	TUL 67 vs PHO 91 *F*	Fred Williams
09/06/17	L	DAL 76 at WAS 86 *K*	Fred Williams
08/21/18	L	DAL 83 at PHX 101*K*	Taj McWilliams-Franklin

K = knockout game (single-game match, not series), *1* = first game of series, *C* = can-clinch (can win series with this game), *F* = face-elim (can lose series with this game), *D* = decisive (either team can win series with this game) RECORDS

ARLINGTON



FRANCHISE SERIES PLAYOFF RECORDS

Series	W: 12	L: 5
All Games	W: 30	L: 22
Home Games	W: 19	L: 9
Road Games	W: 11	L: 13
Knockout Games	W: 0	L: 2
Series Game 1	W: 9	L: 8
Can Clinch	W: 12	L: 8
Facing Elim.	W: 14	L: 6
Decisive Games	W: 8	L: 4

FRANCHISE PLAYOFF RECORD WHEN...

CATEGORY	HOME	ROAD	OVERALL
Led at halftime	7-3	4-4	11-7
Trailed at halftime	1-2	0-5	1-7
Tied at halftime -		1-1	1-1
Shoot higher FG percentage than opponent	3-0	2-2	5-2
Shoot lower FG percentage than opponent	5-5	3-8	8-13
Shoot equal to or higher than .400 FG percentage	5-1	3-4	8-5
Shoot lower than .400 FG percentage	3-4	2-6	5-10
Shoot higher 3FG percentage than opponent	4-1	5-1	9-2
Shoot lower 3FG percentage than opponent	4-4	0-8	4-12
Shoot same 3FG percentage as opponent	-	0-1	0-1
Make more 3FG than opponent	6-3	4-5	10-8
Make fewer 3FG than opponent	2-2	0-5	2-7
Make same amount of 3FG as opponent	-	1-0	1-0
Attempt more FT than opponent	6-3	1-6	7-9
Attempt fewer FT than opponent	2-2	3-4	5-6
Attempt same amount of FT as opponent	-	1-0	1-0
Record more assists than opponent	6-0	2-0	8-0
Record fewer assists than opponent	2-5	2-10	4-15
Record same amount of assists as opponent	-	1-0	1-0
Outrebound opponent	5-1	3-5	8-6
Outrebounded by opponent	3-3	2-5	5-8
Record the same number of rebounds as opponent	0-1	-	0-1
Commit more TO than opponent	3-2	3-4	6-6
Commit fewer TO than opponent	4-3	2-5	6-8
Commit as many TO as opponent	1-0	0-1	1-1
Score fewer than 70 points	1-2	0-4	1-6
Score 70-79 points	2-1	1-2	3-3
Score 80-89 points	3-1	4-3	7-4
Score 90-99 points	1-1	0-1	1-2
Score 100+ points	1-0	-	1-0
Allow fewer than 70 points	5-0	1-1	6-1
Allow 70-79 points	1-3	3-1	4-4
Allow 80-89 points	1-1	1-6	2-7
Allow 90-99 points	1-1	0-1	1-2
Allow 100+ points	-	0-1	0-1
Outscore opponent's bench	5-2	2-4	7-6
Outscored by opponent's bench	2-3	2-6	4-9
Both benches score same amount	1-0	1-0	2-0
Three players score 10+ points	1-3	3-2	4-5
Four players score 10+ points	6-1	2-0	8-1
Five or more players score 10+ points	-	0-3	0-3

2019 SCHEDULE

 $6\,8$ // 2019 DALLAS WINGS MEDIA GUIDE



TEAM HISTORY



YEAR-BY-YEAR RESULTS | 2018 | DALLAS WINGS



HOME/ROAD - REGULAR SEASON

	RECORD	HOME	ROAD	ОТ
All Games	15-19	10-7	5-12	0-0
vs. Eastern	8-10	5-4	3-6	0-0
vs. Western	7-9	5-3	2-6	0-0

BY MONTH - RE	GULAR SEASON	WIN	-LOSE STRE	AKS	
May	2-3	OVERALL	HOME	ROAD	
June	5-4	Win - 5	Win - 5	Win - 3	
July	7-5	Loss - 9	Loss - 4	Loss - 7	
August	1-7				

PLAYER STATISTICS

				-F	IELD (GOALS-	-3-	POINT	FG-	-FRE	E THF	ROWS-	-RE	BOU	NDS-									
PLAYER	G	GS	MIN	FG	FGA	РСТ	3FG	3FGA	ЗРСТ	FT	FTA	РСТ	OR	DR	REB	AST	PF	DQ	STL	то	BLK	PTS	AVG	
Cambage, L	32	32	944:54	278	472	.589	12	37	.324	169	229	.738	75	234	309	73	89	1	15	89	54	737	23.0	
Diggins-Smith, S	32	32	1092:18	186	461	.403	51	172	.297	151	180	.839	21	86	107	199	73	0	45	81	17	574	17.9	
Christmas-Kelly, K	6	6	166:48	13	29	.448	4	9	.444	26	32	.813	11	22	33	9	14	0	2	9	2	56	9.3	
Thornton, K	34	32	971:08	114	255	.447	43	121	.355	43	50	.86	44	93	137	62	93	1	35	37	12	314	9.2	
Gray, A	34	34	906:50	100	248	.403	30	111	.27	82	95	.863	40	75	115	82	76	1	44	47	8	312	9.2	
Stevens, A	34	9	700:08	111	258	.430	28	88	.318	52	66	.788	59	96	155	44	70	2	31	51	39	302	8.9	
Johnson, G	29	17	652:28	85	204	.417	17	54	.315	46	59	.78	47	126	173	39	61	1	29	39	14	233	8.0	
Powers, A	15	0	230:56	30	82	.366	5	28	.179	28	34	.824	11	26	37	13	21	0	7	24	2	93	6.2	
Plaisance, T	7	0	81:00	14	36	.389	9	19	.474	0	2	0	10	16	26	5	13	1	2	8	2	37	5.3	
Davis, K	27	6	452:37	50	144	.347	10	41	.244	25	39	.641	13	42	55	37	57	0	9	35	1	135	5.0	
Hill, T	7	1	118:14	13	45	.289	7	24	.292	2	2	1	2	5	7	7	2	0	1	6	1	35	5.0	
George, C	23	1	245:30	34	78	.436	12	39	.308	3	6	0.5	15	49	64	16	31	0	2	14	5	83	3.6	
Lewis, B	6	0	25:55	3	10	.3	0	0	0	1	1	1	3	4	7	0	6	0	0	3	1	7	1.2	
Romero, L	21	0	145:33	5	16	.313	1	5	.2	13	15	.867	8	9	17	23	21	0	1	15	0	24	1.1	
Chong, S	5	0	42:32	1	6	.167	0	1	0	2	3	.667	0	3	3	5	3	0	3	1	0	4	0.8	
Lucas, M	1	0	20:21	0	5	0	0	3	0	0	0	0	0	0	0	0	0	0	2	1	0	0	0.0	
Muldrow, T	1	0	2:50	0	0	0	0	0	0	0	0	0	0	0	0	0	1	0	0	0	0	0	0.0	
WINGS	34	-	6800	1037	2349	.441	229	752	.305	643	813	.791	359	886	1546	614	631	7	228	481	158	2946	86.6	
OPPONENTS	34	-	6800	1060	2367	.448	233	643	.362	549	691	.795	294	800	1385	667	699	9	274	438	146	2902	85.4	

	S	INGL	E-GAI	ME F	IIGHS	S				AVER	AGE PE	R GAN	1E		AVERAGE PER 40 MINUTES						
PLAYER	MIN	REB	AST	ST	то	BL	PTS	MIN	REB	AST	STL	то	BLK	PTS	REB	AST	STL	то	BLK	PTS	
Cambage, L	38:01	18	5	2	7	5	53	29:31	9.7	2.3	0.47	2.8	1.69	23	13.1	3.1	0.63	3.8	2.29	31.2	
Diggins-Smith, S	40:00	12	11	5	5	3	35	34:08	3.3	6.2	1.41	2.5	0.53	17.9	3.9	7.3	1.65	3	0.62	21	
Christmas-Kelly, K	34:02	10	4	2	3	2	15	27:48	5.5	1.5	0.33	1.5	0.33	9.3	7.9	2.2	0.48	2.2	0.48	13.4	
Thornton, K	37:33	9	6	4	4	2	18	28:33	4	1.8	1.03	1.1	0.35	9.2	5.6	2.6	1.44	1.5	0.49	12.9	
Gray, A	40:00	12	10	4	4	2	18	26:40	3.4	2.4	1.29	1.4	0.24	9.2	5.1	3.6	1.94	2.1	0.35	13.8	
Stevens, A	33:02	9	4	3	4	5	26	20:35	4.6	1.3	0.91	1.5	1.15	8.9	8.9	2.5	1.77	2.9	2.23	17.3	
Johnson, G	34:37	14	4	5	3	3	16	22:29	6	1.3	1	1.3	0.48	8	10.6	2.4	1.78	2.4	0.86	14.3	
Powers, A	22:18	8	3	2	3	1	18	15:23	2.5	0.9	0.47	1.6	0.13	6.2	6.4	2.3	1.21	4.2	0.35	16.1	
Plaisance, T	23:23	6	2	1	2	2	13	11:34	3.7	0.7	0.29	1.1	0.29	5.3	12.8	2.5	0.99	4	0.99	18.3	
Davis, K	38:21	7	5	2	7	1	15	16:45	2	1.4	0.33	1.3	0.04	5	4.9	3.3	0.8	3.1	0.09	11.9	
Hill, T	32:14	3	3	1	3	1	10	16:53	1	1	0.14	0.9	0.14	5	2.4	2.4	0.34	2	0.34	11.8	
George, C	19:49	6	3	1	2	2	12	10:40	2.8	0.7	0.09	0.6	0.22	3.6	10.4	2.6	0.33	2.3	0.81	13.5	
Lewis, B	6:02	2	0	0	1	1	3	4:19	1.2	0	0	0.5	0.17	1.2	10.8	0	0	4.6	1.54	10.8	
Romero, L	21:28	2	3	1	3	0	6	6:55	0.8	1.1	0.05	0.7	0	1.1	4.7	6.3	0.27	4.1	0	6.6	
Chong, S	14:11	1	2	2	1	0	2	8:30	0.6	1	0.6	0.2	0	0.8	2.8	4.7	2.82	0.9	0	3.8	
Lucas, M	20:21	0	0	2	1	0	0	20:21	0	0	2	1	0	0	0	0	3.93	2	0	0	
Muldrow, T	2:50	0	0	0	0	0	0	2:50	0	0	0	0	0	0	0	0	0	0	0	0	
WINGS	200	47	27	14	24	12	108	200	45.5	18.0	6.70	14.1	4.64	86.6	45.4	18.0					
OPPONENTS	200	50	30	14	22	10	114	200	40.7	19.6	8.05	12.8	4.29	85.3	40.7	19.6					

BASKETBAL OPERATIONS

PLAYERS

ARLINGTON

IN GAME

YEAR-BY-YEAR RESULTS | 2018 | DALLAS WINGS



ORGANIZATION

BASKETBAL OPERATIONS

2017 GAME-BY-GAME RESULTS

Date May 18	Opponent @Phoenix	Res. L	Score 78- 86	Streak	Home 0-0	Road 0-1	Total 0-1	High Scoring Cambage-18 Diggins-Smith-18	High Rebounds Cambage-9	High Assists Diggins-Smith-9	Opp. Scoring Taurasi-26	Atten. 11,210	ORGANI
May 20	ATLANTA	W	101- 78	W1	1-0	0-1	1-1	Diggins-Smith-25	Christmas-Kelly-10	Davis-5	Montgomery-14 Sykes-14 Hayes-14	5,907	ASKETBAL
May 23	@Minnesota	L	68- 76	L1	1-0	0-2	1-2	Cambage-14	Cambage-12	Diggins-Smith-7	Fowles-23	7,834	BA
May 26	@Atlanta	W	78- 70	W1	1-0	1-2	2-2	Diggins-Smith-24	Cambage-14	Diggins-Smith-4 Christmas-Kelly-4	McCoughtry-19	4,749	S
May 29	@New York	L	89- 94	L1	1-0	1-3	2-3	Cambage-28	Cambage-16	Diggins-Smith-7	Charles-34	1,516	PLAYERS
Jun 2	SEATTLE	W	94- 90	W1	2-0	1-3	3-3	Diggins-Smith-27	Cambage-7 Davis-7	Diggins-Smith-7	Stewart-28	5,191	PLA
Jun 8	@Indiana	W	89- 83	W2	2-0	2-3	4-3	Diggins-Smith-35	Diggins-Smith-12	2 Diggins-Smith-6	K. Mitchell-26	5,675	
Jun 12	PHOENIX	L	72- 75	L1	2-1	2-3	4-4	Diggins-Smith-16	Thornton-8	Diggins-Smith-4	Taurasi-21	4,026	SON
Jun 15	LAS VEGAS	W	77- 67	W1	3-1	2-3	5-4	Cambage-28	Cambage-18	Diggins-Smith-6	McBride-22	4,549	2018 SEAS ON
Jun 19	@Minnesota	L	83-91	L1	3-1	2-4	5-5	Diggins-Smith-17	Cambage-9	Diggins-Smith-7	Moore-21	8,023	018
Jun 22	LOS ANGELES	W	101- 72	W1	4-1	2-4	6-5	Cambage-20	Powers-8	Diggins-Smith-11	. Ogwumike-17	5,672	2(
Jun 24	SEATTLE	L	76- 97	L1	4-2	2-4	6-6	Cambage-23	Cambage-9	Diggins-Smith-7	Stewart-28	4,084	
Jun 26	@Los Angeles	L	83- 87	L2	4-2	2-5	6-7	Cambage-25	Cambage-14	Diggins-Smith-5	Parker-29	10,002	S
Jun 27	@Las Vegas	W	97-91	W1	4-2	3-5	7-7	Diggins-Smith-29	Cambage-11	Diggins-Smith-8	McBride-38	5,246	RECORDS
Jul 1	MINNESOTA	L	72- 76	L1	4-3	3-5	7-8	Diggins-Smith-16	Johnson-8	Diggins-Smith-7	Moore-26	4,448	REC
Jul 3	CHICAGO	W	108-85	W1	5-3	3-5	8-8	Cambage-37	Cambage-10	Gray-5 Diggins-Smith-5	DeShields-20	4,012	
Jul 5	INDIANA	W	90- 63	W1	6-3	3-5	9-8	Stevens-26	Johnson-11	Diggins-Smith-7	Dupree-21	4,043	ORY
Jul 8	@New York	W	97- 87	W2	6-3	4-5	10-8	Diggins-Smith-32	Cambage-12	Gray-6	Charles-26	1,719	HIST
Jul 10	PHOENIX	W	101-72	W3	7-3	4-5	11-8	Diggins-Smith-20	Johnson-9	Davis-4 Diggins-Smith-4	Griner-21	4,034	TEAM HISTORY
Jul 12	@Los Angeles	W	92- 77	W4	7-3	5-5	12-8	Diggins-Smith-22	Johnson-7	Diggins-Smith-11	Parker-21	13,502	
Jul 14	@Seattle	L	84-91	L1	7-3	5-6	12-9	Cambage-23	Stevens-9	Diggins-Smith-7	Stewart-35	9,686	
Jul 17	NEW YORK	W	104- 87	W1	8-3	5-6	13-9	Cambage-53	Cambage-10	Diggins-Smith-7	Nurse-25	6,459	WNBA
Jul 19	WASHINGTON	W	90-81	W2	9-3	5-6	14-9	Cambage-35	Cambage-17	Diggins-Smith-7	Sanders-25	4,411	M
Jul 20	@Chicago	L	99-114	L1	9-3	5-7	14-10	Cambage-23	Stevens-9	Cambage-5 Diggins-Smith-5	Copper-23	4,962	
Jul 22	CONNECTICUT	L	75-92	L2	9-4 Gray-5	5-7	14-11	Cambage-25	Cambage-10	Cambage-5	Stricklen-24	4,935	OPPONENTS
Jul 31	CHICAGO	L	91-92	L3	9-5	5-7	14-12	Cambage-33	Johnson-14	Gray-10	Quigley-22	3,696	PPO
Aug 2	@Indiana	L	78- 84	L4	9-5	5-8	14-13	Cambage-37	Cambage-9 Stevens-9	Tied with-3	Pondexter-18	5,981	0
Aug 5	WASHINGTON	L	74- 76	L5	9-6	5-8	14-14	Cambage-16 Thornton-16	Cambage-14	Cambage-4 Johnson-4	Toliver-16	5,623	ARLINGTON
Aug 8	CONNECTICUT	L	92-101	L6	9-7	5-8	14-15	Cambage-29	Cambage-9 Stevens-9	Cambage-4	A. Thomas-22	3,483	ARLIN
Aug 11	@Atlanta	L	82-92	L8	9-7	5-9	14-16	Diggins-Smith-26	Stevens-6	Diggins-Smith-10	Montgomery-24	4,937	
Aug 12	@Washington	L	80- 93	L9	9-7	5-10	14-17	Diggins-Smith-17	Gray-12	Diggins-Smith-6	Atkins-26	6,362	
Aug 14	@Connecticut	L	76-96	L10	9-7	5-11	14-18	Gray-18	Cambage-13	Diggins-Smith-8	J. Jones-27	6,365	AME
Aug 17	LAS VEGAS	W	107-102	W1	10-7	5-11	15-18	Cambage-43	Cambage-13	Diggins-Smith-8	Wilson-34	6,209	IN GAME
Aug 19	@Seattle	L	68- 84	L1	10-7	5-12	15-19	Johnson-16	Johnson-7	Diggins-Smith-4	Stewart-15	12,574	
2019 \	NBA PLAYOFF	ç									Langhorne-15		
	@Phoenix	L	83-101	L2	0-0	0-1	0-1	Diggins-Smith-23	Cambage-12	Diggins-Smith-7	Bonner-29	4,976	MUNITY



HOME/ROAD - REGULAR SEASON

	RECORD	HOME	ROAD	ОТ
All Games	16-18	10-7	6-11	1-2
vs. Eastern	9-9	6-3	3-6	1-1
vs. Western	7-9	4-4	3-5	0-1

BY MONTH - REGULAR SEASON WIN-LOSE STREAKS May 3-2 OVERALL HOME ROAD June 5-6 Loss-1 Win-2 Loss-1 July 3-6 Win-4 Win-5 Win-2 August September 5-3 0-1 Loss-3 Loss-2 Loss-7

2017 PLAYER STATISTICS

					-FIELI	D GOA	LS-	3-P0	DINT F	G	-FREE	THRO	WS-	REB	OUN	DS								
	PLAYER	G	GS	MIN	FG	FGA	РСТ	3FG	3FGA	3PCT	FT	FTA	РСТ	OR	DR	REB	AST	PF	DQ	STL	то	BLK	PTS	AVG
R	Diggins-Smith	34	34	1162	192	455	.422	49	140	.350	195	218	.894	23	95	118	198	80	0	45	95	28	628	18.5
TEAM HISTORY	Johnson	33	33	1022	187	403	.464	21	67	.313	98	128	.766	79	221	300	53	97	1	41	73	13	493	14.9
Ξ	Gray	34	34	924	150	394	.381	35	117	.299	106	132	.803	55	79	134	45	71	0	52	41	20	441	13.0
AM	Powers	12	1	244	40	118	.339	13	42	.310	36	44	.818	17	33	50	18	20	0	5	18	6	129	10.8
Ë	Christmas-Kelly	34	34	1011	100	263	.380	26	89	.292	126	148	.851	58	85	143	75	99	1	43	57	8	352	10.4
	Plaisance	34	25	690	97	255	.380	42	122	.344	25	29	.862	43	104	147	31	94	1	25	29	24	261	7.7
	Thornton	34	1	586	73	177	.412	17	61	.279	68	85	.800	40	72	112	29	75	2	22	24	8	231	6.8
\triangleleft	Davis	33	0	511	68	175	.389	15	35	.429	49	65	.754	10	36	46	33	56	0	16	50	3	200	6.1
WNBA	Paris	20	8	273	38	68	.559	0	0		8	16	.500	33	41	74	14	54	0	7	19	11	84	4.2
\leq	Chong	33	0	364	28	78	.359	9	38	.237	25	29	.862	9	21	30	34	19	0	22	25	3	90	2.7
	Akhator	15	0	61	4	16	.250	0	0		5	6	.833	7	2	9	0	6	0	1	5	3	13	0.9
	Lewis	13	0	52	2	12	.167	0	0		3	4	.750	2	7	9	2	16	0	0	7	0	7	0.5
S	WINGS	34	-	6900	979	2414	.406	227	711	.319	744	904	.823	376	796	1172	532	687	5	279	469	127	2929	86.1
ENT:	OPPONENTS	34	-	6900	1115	2317	.481	185	535	.346	604	752	.803	298	881	1179	670	744	6	250	506	173	3019	88.8

2		S	INGLE	-GAM	EHI	GHS				AVE	RAGE	PER G	AME -				AVE	RAGE	PER 40	MINU.	TES	
5	PLAYER	MIN	REB	AST	ST	то	BL	PTS	MIN	REB	AST	STL	то	BLK	PTS	REB	AST	PF	STL	то	BLK	PTS
	Diggins-Smith	44	8	11	4	6	4	30	34.2	3.5	5.8	1.32	2.8	0.82	18.5	14	23	12T	13T	8T	12	34
	Johnson	41	16	5	4	7	2	27	31.0	9.1	1.6	1.24	2.2	0.39	14.9	12	23	14	15	22	5T	32
5	Gray	36	9	3	4	3	2	21	27.2	3.9	1.3	1.53	1.2	0.59	13.0	8C	19C	8C	10C	9C	3C	21C
D	Powers	31	9	4	1	4	3	23	20.3	4.2	1.5	0.42	1.5	0.50	10.8	7	19	10T	12	10	4T	23C
2	Christmas-Kelly	38	9	5	3	4	2	27	29.7	4.2	2.2	1.26	1.7	0.24	10.4	10C	19	12C	14T	15	6	27C
≪	Plaisance	33	10	2	3	3	3	19	20.3	4.3	0.9	0.74	0.9	0.71	7.7	9	19C	4T	4T	10C	3	22
	Thornton	35	9	3	3	3	2	15	17.2	3.3	0.9	0.65	0.7	0.24	6.8	5C	14C	6C	6C	9C	3C	15C
	Davis	29	4	4	3	5	1	23	15.5	1.4	1.0	0.48	1.5	0.09	6.1	9C	13C	8C	8C	4C	4C	23C
	Paris	22	10	4	2	3	2	9	13.7	3.7	0.7	0.35	1.0	0.55	4.2	9	15	4	8	19	4T	22
N N	Chong	23	3	6	3	4	1	10	11.0	0.9	1.0	0.67	0.8	0.09	2.7	4C	7C	4C	4C	3C	6C	10C
z	Akhator	6	1	0	1	2	1	2	4.1	0.6	0.0	0.07	0.3	0.20	0.9	1C	3C	2C	2C	1C	0C	2C
	Lewis	14	3	1	0	2	0	3	4.0	0.7	0.2	0.00	0.5	0.00	0.5	1C	5C	3C	4C	3C	1C	3C
	WINGS	250	47	22	13	20	7	112	202.9	34.5	15.6	8.21	13.8	3.74	86.1	42	97C	41	54	62	28	117
	OPPONENTS	250	44	33	12	22	12	109	202.9	34.7	19.7	7.35	14.9	5.09	88.8	46	88	36	49	57	33C	123
ONS	T=Tied C=Set																					

BASKETBAL OPERATIONS

MEDIA



ORGANIZATION

BASKETBAL OPERATIONS

2017 GAME-BY-GAME RESULTS

Date	Opponent	Res	S. Score	Streak	Home	Road	Total	High Scoring	High Rebounds	High Assists	Opp. Scoring	Atten.
May 14		W	68-58	W1	0-0	1-0	1-0	Davis-20	Johnson-14	Davis-4	Griner-18	9,640
May 20	MINNESOTA	L	87-89	L1	0-1	1-0	1-1	Diggins-Smith-22	Johnson-7	Diggins-Smith-8	Fowles-27	5,169
, May 25	@San Antonio	W	94- 82	W1	0-1	2-0	2-1	Christmas-Kelly-18	Johnson-11	Diggins-Smith-7		9,621
May 27	@Phoenix	L	65-107	L1	0-1	2-1	2-2	Johnson-12	Thornton-6	Diggins-Smith-4		9,245
									Gray-6			
May 30	INDIANA	W	89- 62	W1	1-1	2-1	3-2	Christmas-Kelly-27	Gray-9	Diggins-Smith-7	Achonwa-13	3,076
Jun 2	@New York	L	89- 93	L1	1-1	2-2	3-3	Diggins-Smith-20	Christmas-Kelly-9	Diggins-Smith-3	Charles-36	7,426
									Gray-3			
Jun 3	@Indiana	L	85-91	L2	1-1	2-3	3-4	Johnson-22	Johnson-13	Diggins-Smith-5	Dupree-18	6,529
Jun 6	WASHINGTON	L	89-101	L3	1-2	2-3	3-5	Diggins-Smith-23	Plaisance-8 Johnson-8	Diggins-Smith-7	Delle Donne-23	2,085
Jun 9	LOS ANGELES	W	96-90	W1	2-2	2-3	4-5	Johnson-24	Johnson-12	Diggins-Smith-8	Ogwumike-28	3,169
Jun 11	MINNESOTA	L	74-91	L1	2-3	2-3	4-6	Christmas-Kelly-21	Johnson-8	Diggins-Smith-4	Fowles-30	3,998
Jun 13	@Los Angeles		87-97	L2	2-3	2-4	4-7	Diggins-Smith-28	Johnson-10	Diggins-Smith-7	Gray-24	7,233
Jun 16	NEW YORK	L	93-102(OT)	L3	2-4	2-4	4-8	Diggins-Smith-23	Johnson-11	Johnson-3	Zellous-28	3,152
Jun 18	@Washington	W	87-83	W1	2-4	3-4	5-8	Johnson-27	Plaisance-8	Diggins-Smith-8	Hill-21	7,285
un 21	SAN ANTONIO	W	81-78	W2	3-4	3-4	6-8	Johnson-25	Johnson-10	Diggins-Smith-6	Currie-29	4,617
Jun 23	@San Antonio		81-69	W3	3-4	4-4	7-8	Diggins-Smith-30	Plaisance-8	Diggins-Smith-5	McBride-20	7,086
0			02 00		U 1				Christmas-Kelly-5	00		,
un 25	CONNECTICUT	W	96- 82	W4	4-4	4-4	8-8	Christmas-Kelly-24	Plaisance-9	Diggins-Smith-9	A. Thomas-19	3,408
ul 1	SEATTLE	L	69-89	L1	4-5	4-4	8-9	Johnson-18	Johnson-10	Diggins-Smith-4	Stewart-30	4,038
ul 5	ATLANTA	W	94-84	W1	5-5	4-4	9-9	Diggins-Smith-21	Johnson-7	Diggins-Smith-7	Hayes-16	3,555
ul 9	@Atlanta	L	78-98	L1	5-5	4-5	9-10	Diggins-Smith-22	Johnson-13	Diggins-Smith-7	Hayes-19	4,019
ul 12	@Chicago	L	84-90	L2	5-5	4-6	9-11	Diggins-Smith-20	Plaisance-5	Diggins-Smith-5	Quigley-22	14,102
ul 16	CHICAGO		112-106(2OT)	W1	6-5	4-6	10-11	Diggins-Smith-26	Johnson-9	Christmas-Kelly-3	0,	3,693
ul 19	@Minnesota	L	74-100	L1	6-5	4-7	10-12	Diggins-Smith-23	Johnson-8	Diggins-Smith-9	Fowles-24	17,834
ul 25	INDIANA	w	84-82	W1	7-5	4-7	11-12	Diggins-Smith-21	Paris-10	Diggins-Smith-4	January-16	3,701
ul 28	@Seattle	L	93-109	L1	7-5	4-8	11-13	Diggins-Smith-18	Johnson-8	Diggins-Smith-7	Loyd-27	7,797
ul 30	@Los Angeles	L	74-95	L2	7-5	4-9	11-14	Powers-23	Johnson-5	Diggins-Smith-6	Parker-23	11,053
Aug 4	SEATTLE	W	93-80	W1	8-5	4-9	12-14	Diggins-Smith-23	Johnson-16	Diggins-Smith-7	Loyd-23	3,712
Aug 6	LOS ANGELES	Ŵ	85-79	W2	9-5	4-9	13-14	Johnson-23	Johnson-13	Powers-3	Parker-21	3,903
							10 11			Gray-3	Ogwumike-21	_,
										, Diggins-Smith-3		
Aug 10	PHOENIX	L	100-101(OT)	L1	9-6	4-9	13-15	Johnson-25	Johnson-15	Johnson-5	Currie-29	4,165
Aug 12	@Connecticut		88-96	L2	9-6	4-10	13-16	Gray-21	Johnson-12	Diggins-Smith-5	A. Thomas-21	
Aug 19	ATLANTA	W	90-86	W1	10-6	4-10	14-16	, Johnson-23	Johnson-13	Diggins-Smith-11		4,962
Aug 23	@Connecticut	L	87-93	L1	10-6	4-11	14-17	Diggins-Smith-19	Thornton-9	Diggins-Smith-6	, A. Thomas-23	6,465
Aug 26	@Washington	W	83- 78	W1	10-6	5-11	15-17	Diggins-Smith-20	Johnson-11	Diggins-Smith-7	Delle Donne-29	8,656
Aug 30	@Chicago	W	99- 96	W2	10-6	6-11	16-17	Diggins-Smith-28	Johnson-9 Christmas-Kelly-9	Diggins-Smith-8	Quigley-25	5,896
Sep 3	NEW YORK	L	81-82	L1	10-7	6-11	16-18	Johnson-17	Johnson-8	Paris-4	Prince-20	4,701
										Diggins-Smith-4		,
2017 \A	/NBA PLAYOFF	s										
Sep 6	@Washington	-	76- 86	L1	0-0	0-1	0-1	Powers-21	Johnson-14	Tied with-3	Delle Donne-25	6.483
JCP U	@ Washington	L	/0 00		00	0 1	0 1		JOIIIJOII 14		Dene Donne=25	0,-00

YEAR-BY-YEAR RESULTS | 2016 | DALLAS WINGS



HOME/ROAD - REGULAR SEASON

	RECORD	HOME	ROAD	от
All Games	11-23	6-11	5-12	2-2
vs. Eastern	3-15	1-8	2-7	0-1
vs. Western	8-8	5-3	3-5	2-1

BY MONTH - RE	GULAR SEASON	WIN	-LOSE STRE	AKS
May	3-3	OVERALL	HOME	ROAD
June	5-6	Win - 4	Win - 3	Win - 1
July	1-7	Loss - 11	Loss - 5	Loss - 6
August	0-3			
September	2-4			

PLAYER STATISTICS

				-F	IELD	GOALS-	-3-	POINT	FG-	-FRE	E THF	ROWS-	-RE	BOU	NDS-									
PLAYER	G	GS	MIN	FG	FGA	РСТ	3FG	3FGA	ЗРСТ	FT	FTA	РСТ	OR	DR	REB	AST	PF	DQ	STL	то	BLK	PTS	AVG	
Odyssey Sims	34	30	1074	153	433	.353	42	150	.280	128	145	.883	20	66	86	131	78	0	37	86	7	476	14.0	
Skylar Diggins	27	25	765	113	290	.390	23	77	.299	104	132	.788	12	39	51	91	53	0	29	63	8	353	13.1	
Karima Christmas	34	34	1075	128	320	.400	38	120	.317	129	162	.796	82	118	200	71	93	1	41	51	23	423	12.4	
Plenette Pierson	27	27	718	116	300	.387	30	89	.337	58	70	.829	36	87	123	53	96	1	22	48	10	320	11.9	
Glory Johnson	18	6	502	72	163	.442	4	14	.286	55	73	.753	48	113	161	23	39	1	17	26	11	203	11.3	
Aerial Powers	32	2	614	100	254	.394	32	87	.368	101	121	.835	27	60	87	35	74	1	33	51	7	333	10.4	
Courtney Paris	34	32	827	119	217	.548	0	1	.000	25	45	.556	94	177	271	38	111	0	14	27	29	263	7.7	
Erin Phillips	32	12	466	49	112	.438	23	60	.383	29	32	.906	15	22	37	38	32	0	5	25	3	150	4.7	
Theresa Plaisance	27	1	320	43	108	.398	15	45	.333	7	11	.636	22	45	67	8	61	0	7	19	11	108	4.0	
Jordan Hooper	32	1	291	42	112	.375	28	82	.341	7	8	.875	8	29	37	5	31	0	6	16	2	119	3.7	
Tiffany Bias	10	0	64	8	23	.348	3	11	.273	10	12	.833	1	4	5	6	5	0	2	11	0	29	2.9	
Ruth Hamblin	20	0	130	8	32	.250	0	0		5	7	.714	9	20	29	4	13	0	2	4	9	21	1.1	
Brianna Kiesel	14	0	103	4	23	.174	1	6	.167	3	4	.750	1	5	6	18	15	0	5	10	0	12	0.9	
WINGS	34	-	6950	955	2387	.400	239	742	.322	661	822	.804	375	785	1160	521	701	4	220	475	120	2810	82.6	
OPPONENTS	34	-	6950	1104	2321	.476	161	477	.338	631	790	.799	325	907	1232	659	744	6	264	461	200	3000	88.2	

	IIGHS	;			,	AVER	AGE PE	R GAM	IE				AVERA	GE PER 4	40 MIN	UTES					
PLAYER	MIN	REB	AST	ST	то	BL	PTS	MIN	REB	AST	STL	то	BLK	PTS	REB	AST	PF	STL	то	BLK	PTS
Odyssey Sims	47	6	9	4	7	2	26	31.6	2.5	3.9	1.09	2.5	0.21	14.0	3.2	4.9	2.9	1.38	3.2	0.26	17.7
Skylar Diggins	42	7	9	4	6	3	29	28.3	1.9	3.4	1.07	2.3	0.30	13.1	2.7	4.8	2.8	1.52	3.3	0.42	18.5
Karima Christmas	45	15	6	4	4	3	23	31.6	5.9	2.1	1.21	1.5	0.68	12.4	7.4	2.6	3.5	1.53	1.9	0.86	15.7
Plenette Pierson	39	11	7	2	6	2	23	26.6	4.6	2.0	0.81	1.8	0.37	11.9	6.9	3.0	5.3	1.23	2.7	0.56	17.8
Glory Johnson	39	22	2	4	4	2	23	27.9	8.9	1.3	0.94	1.4	0.61	11.3	12.8	1.8	3.1	1.35	2.1	0.88	16.2
Aerial Powers	32	10	4	3	4	2	21	19.2	2.7	1.1	1.03	1.6	0.22	10.4	5.7	2.3	4.8	2.15	3.3	0.46	21.7
Courtney Paris	34	15	4	2	2	3	14	24.3	8.0	1.1	0.41	0.8	0.85	7.7	13.1	1.8	5.4	0.68	1.3	1.40	12.7
Erin Phillips	27	5	5	1	4	1	16	14.6	1.2	1.2	0.16	0.8	0.09	4.7	3.2	3.3	2.7	0.43	2.1	0.26	12.9
Theresa Plaisance	28	6	1	1	3	2	22	11.8	2.5	0.3	0.26	0.7	0.41	4.0	8.4	1.0	7.6	0.88	2.4	1.38	13.5
Jordan Hooper	23	6	1	2	2	1	14	9.1	1.2	0.2	0.19	0.5	0.06	3.7	5.1	0.7	4.3	0.82	2.2	0.27	16.4
Tiffany Bias	14	2	3	1	3	0	10	6.4	0.5	0.6	0.20	1.1	0.00	2.9	3.1	3.8	3.1	1.25	6.9	0.00	18.1
Ruth Hamblin	19	5	1	1	1	2	4	6.5	1.5	0.2	0.10	0.2	0.45	1.1	8.9	1.2	4.0	0.62	1.2	2.77	6.5
Brianna Kiesel	15	2	4	1	3	0	3	7.4	0.4	1.3	0.36	0.7	0.00	0.9	2.3	7.0	5.8	1.94	3.9	0.00	4.7
WINGS	275	49	24	13	21	8	117	204.4	34.1	15.3	6.47	14.0	3.53	82.6	33.4	15.0	20.2	6.33	13.7	3.45	80.9
OPPONENTS	275	51	28	15	21	11	111	204.4	36.2	19.4	7.76	13.6	5.88	88.2	35.5	19.0	21.4	7.60	13.3	5.76	86.3

PLAYERS

RECORDS

ARLINGTON

IN GAME



YEAR-BY-YEAR RESULTS | 2016 | DALLAS WINGS



GAME-BY-GAME RESULTS - 2016

Date	Opponent	Res.	Score	Streak	Home	Road	Total	High Points	High Reb.	High Assists	Opp. Scoring	Att.
May 14	@Indiana	W	90-79	W1	0-0	1-0	1-0	17-Pierson	9- Paris 6	(2)-Christmas/Sims	18-Mitchell	8569
May 15	@New York	L	71-79	L1	0-0	1-1	1-1	14-Sims/Plaisance	12- Paris	5- Phillips	24- Charles/Rodgers	10,120
May 18	@Washington	W	87-77	W1	0-0	2-1	2-1	22- Sims	10- Christmas	4- Paris	20- Hill	5618
May 21	SAN ANTONIO	W	82-77	W2	1-0	2-1	3-1	23-Sims	15-Paris	4-Phillips	29-McBride	7275
May 27	ATLANTA	L	93-102	L1	1-1	2-1	3-2	16- Powers/ Pierson	14- Paris	5- Sims	26- McCoughtry	4712
May 29	CHICAGO	L	87-92	L2	1-2	2-1	3-3	23- Sims	9- Paris	6- Christmas	18- Pondexter	5297
Jun 4	@Minnesota	L	63-80	L3	1-2	2-2	3-4	20-Powers	8-Paris	4-Sims/Kiesel	16- Fowels	7634
Jun 8	WASHINGTON	L	79-87	L4	1-3	2-2	3-5	17- Powers	10- Christmas	9- Sims	23- Meesseman	4177
Jun 11	LOS ANGELES	L	73-97	L5	1-4	2-2	3-6	18-Sims	6-Johnson	3-Sims	32-Ogwumike	5061
Jun 14	@New York	L	88-91	L6	1-4	2-3	3-7	21-Christmas	10-Paris	5-Sims	28-Charles	7939
Jun 16	SEATTLE	W	88-79	W1	2-4	2-3	4-7	17-Sims/Christmas	10- Paris	5-Diggins	29-Stewart	4622
Jun 18	@Phoenix	W	117-111 (3OT) W2	2-4	3-3	5-7	27-Dlggins	12-Paris	6-Sims	38-Bonner	10, 235
Jun 21	PHOENIX	W	100-90	W3	3-4	3-3	6-7	20-Diggins	8-Paris	9-Sims	26-Bonner	6819
Jun 23	SAN ANTONIO	W	97-90 (OT)	W4	4-4	3-3	7-7	21-Pierson	11-Johnson	5-Diggins/Sims	18-Hamby/McBride	4027
Jun 25	INDIANA	L	92-87	L1	4-5	3-3	7-8	21-Christmas	12-Christmas	4-Christmas/Diggins	19-Larkins	5206
Jun 28	@Los Angeles	L	89-84	L2	4-5	3-4	7-9	29- Diggins	7-Christmas/ Paris	7- Diggins	31- Parker	7823
Jun 30	@Seattle	W	83-78	W1	4-5	4-4	8-9	19- Powers	12- Paris	5- Christmas	24- Loyd	5365
Jul 2	CONNECTICUT	L	86-83	L1	4-6	4-4	8-10	16-Johnson	12-Johnson	2-Christmas	24-Bentley	5108
								Diggins, Sims				
Jul 5	PHOENIX	W	77-74	W1	5-6	4-4	9-10	23-Johnson	22-Johnson	4-Diggins	22-Taurasi	5480
Jul 8	@Atlanta	L	95-90	L1	5-6	4-5	9-11	18-Christmas 1	15-Christmas/Johnson	5- Sims	27- McCourghtry	6745
Jul 9	@Minnesota	L	93-56	L2	5-6	4-6	9-12	9-Phillips/Powers	6-Paris	2-Sims/Phillips/Kiesel	22-Whalen	7613
Jul 15	@Chicago	L	84-77	L3	5-6	4-7	9-13	20-Pierson	8-Paris	6-Sims	24-Delle Donne	6012
Jul 17	MINNESOTA	L	98-97	L4	5-7	4-7	9-14	21-Pierson	11-Pierson	9-Diggins	20-Moore	5752
Jul 20	CONNECTICUT	L	89-78	L5	5-8	4-7	9-15	20-Sims	11-Paris	8-Sims	26-Ogwumike	4873
Jul 22	@Atlanta	L	88-93	L6	5-8	4-8	9-16	29- Diggins	10- Paris	7-Pierson	22- Gray	4749
Jul 26	@Phoenix	L	72-98	L7	5-8	4-9	9-17	23- Pierson	8- Pierson	3-Bias/Sims/ Diggins	22-Taylor	11,396
Jul 28	CHICAGO	L	85-92	L8	5-9	4-9	9-18	22- Sims	8- Powers	6- Pierson	18- Delle Donne	5651
Jul 31	@Seattle	L	66-78	L9	5-9	4-10	9-19	19-Pierson	9-Johnson	5-Diggins	23-Loyd	6771
Aug 2	LOS ANGELES	L	79-87	L10	5-10	4-10	9-20	26-Sims	15-Johnson	2- four tied	28-Ogwumike	5176
Aug 4	WASHINGTON	L	83-88	L11	5-11	4-10	9-21	25-Diggins	11-Pierson	4-Diggins	25-Hill	6162
Aug 9	@San Antonio	W	92-84	W1	5-11	5-10	10-21	20- Sims	11- Paris	7- Sims	27- Jefferson	7425
Aug 11	NEW YORK	W	84-81	W2	6-11	5-10	11-21	23- Christmas	12- Paris	2- Sims	29- Charles	5662
Aug 16	@Connecticut	L	74-107	L1	6-11	5-11	11-22	22-Plaisance	7-Paris	5-Diggins	15-Williams/Little	6228
Aug 18	@Indiana	L	60-83	L2	6-11	5-12	11-23	12-Christmas	5-Plaisance/Paris	4-Sims/Diggins	16-Kizer/Catchings	17,704

PLAYERS

IN GAME



	RECORD	HOME	ROAD	от
All Games	18-16	12-5	6-11	2-0
vs. Eastern	7-5	4-2	3-3	0-0
vs. Western	11-11	8-3	3-8	2-0

BY MONTH - RE	GULAR SEASON	WIN	-LOSE STRE	AKS
June	8-2	OVERALL	HOME	ROAD
July	2-7	Win - 8	Win - 7	Win - 3
August	5-5	Loss - 10	Loss - 4	Loss - 5
September	3-2			
Playoffs	0-2			

PLAYER STATISTICS

FIELD GOALS				S	3-	POINT	FG	FRE	ETHR	OWS	REE	BOUNE	S								
RDS	PLAYER	G	GS	MP	FG	FGA	FG%	3P	3PA	3P%	FT	FTA	FT%	ORB	DRB	TR	AST	STL	BLK	PF	PTS
00	Skylar Diggins	9	9	32.1	5.7	14.0	.405	4.2	10.8	.392	5.0	5.4	.918	1.2	1.4	2.7	5.0	1.6	0.3	1.8	17.8
	Odyssey Sims	23	19	31.4	5.0	13.4	.369	4.2	9.7	.432	5.3	6.3	.847	0.7	2.7	3.4	3.8	1.1	0.0	2.4	16.0
	Riquna Williams	29	20	28.0	4.5	12.7	.352	2.6	7.1	.357	4.7	5.5	.850	0.6	2.9	3.4	2.6	1.5	0.5	2.7	15.6
ORY	Plenette Pierson	30	29	28.1	5.1	11.6	.437	4.5	10.0	.449	2.1	2.6	.808	1.2	2.9	4.1	1.9	1.0	0.4	2.9	12.8
HIST	Karima Christmas	32	32	28.7	3.2	8.0	.396	1.0	5.4	.401	3.3	4.2	.782	2.3	2.7	5.0	1.7	1.1	0.3	1.8	10.6
AM	Courtney Paris	34	34	25.0	3.1	6.3	.486	3.1	6.3	.486	0.5	1.2	.425	3.0	6.3	9.3	1.3	0.4	1.2	3.1	6.6
Ħ	Vicki Baugh	34	6	15.7	2.0	4.3	.473	2.0	4.3	.476	1.3	1.8	.738	1.4	2.7	4.1	0.6	0.5	0.4	2.0	5.4
	Brianna Kiesel	34	15	18.1	1.8	5.3	.333	1.4	3.8	.375	1.2	1.6	.755	0.2	0.6	0.8	1.9	0.8	1.2	1.8	5.1
A	Jordan Hooper	34	5	17.1	1.6	4.4	.358	0.5	1.2	.400	0.4	0.6	.684	0.7	1.4	2.1	0.3	0.4	0.1	1.1	4.7
WNB	Tiffany Jackson	12	0	14.6	1.4	2.8	.500	1.4	2.8	.500	1.3	1.5	.833	1.3	3.0	4.3	0.7	0.5	0.4	0.9	4.1
	Amanda Zahui B.	31	0	9.7	1.3	3.5	.361	0.9	2.3	.375	0.5	0.6	.750	0.8	1.6	2.4	0.3	0.2	0.6	1.9	3.4
	Theresa Plaisance	25	1	8.2	0.6	2.3	.281	0.3	1.3	.250	0.3	0.4	.700	0.8	1.2	1.9	0.2	0.2	0.2	1.2	1.9
S	Brittany Hrynko	2	0	1.5	0.0	0.5	.000	0.0	0.0	.000	0.0	0.0	0.0	0.0	0.0	0.0	0.0	0.0	0.0	00.	0.0
N E N .	Team		34	201.3	26.7	67.6	.395	206	634	.325	622	785	.792	393	819	1212	480	236	127	663	77.7
0440	Opponent		34	201.3	28.3	63.8	.445	162	480	.338	530	669	.792	287	857	1144	556	211	194	720	77.1

	SINGLE-GAME HIGHS									A	VERA	GE PER	GAME				AVE	RAGE	PER 40	MINU	ITES	
	PLAYER	MIN	REB	AST	ST	то	BL	PTS	MIN	REB	AST	STL	то	BLK	PTS	REB	AST	PF	STL	то	BLK	PTS
ĉ	Skylar Diggins	35	6	8	3	5	2	31	32.2	2.7	5.0	1.56	2.0	0.33	17.8	3.3	6.2	2.2	1.94	2.5	0.42	22.1
	Odyssey Sims	41	7	7	3	6	1	30	31.4	3.4	3.8	1.09	2.8	0.04	16.0	4.3	4.9	3.0	1.38	3.5	0.06	20.4
	Riquna Williams	39	7	6	4	5	2	35	28.0	3.4	2.6	1.48	1.6	0.52	15.6	4.9	3.6	3.8	2.12	2.3	0.74	22.2
	Plenette Pierson	38	9	5	3	5	1	24	28.1	4.1	1.9	0.97	1.8	0.40	12.8	5.8	2.7	4.1	1.38	2.6	0.57	18.2
	Karima Christmas	36	10	5	3	5	2	24	28.7	5.0	1.7	1.06	1.2	0.28	10.6	6.9	2.4	2.6	1.48	1.7	0.39	14.7
	Courtney Paris	37	19	4	3	5	5	16	25.0	9.3	1.3	0.35	1.0	1.21	6.6	14.9	2.0	4.9	0.57	1.6	1.93	10.6
~	Vicki Baugh	36	8	3	3	4	2	22	15.7	4.1	0.6	0.53	1.3	0.35	5.4	10.5	1.5	5.1	1.35	3.2	0.90	13.7
	Brianna Kiesel	40	3	8	4	7	2	28	18.1	0.8	1.9	0.82	1.2	0.06	5.1	1.8	4.2	4.0	1.82	2.7	0.13	11.2
LAI	Jordan Hooper	37	7	2	2	2	1	16	17.1	2.1	0.3	0.41	0.5	0.12	4.7	4.8	0.8	2.5	0.96	1.2	0.28	10.9
Y	Jackson-Jones	24	10	3	2	3	1	12	14.6	4.3	0.7	0.50	1.3	0.42	4.1	11.7	1.8	2.5	1.37	3.7	1.14	11.2
	Amanda Zahui B.	20	8	4	2	3	5	15	9.7	2.4	0.3	0.23	0.6	0.61	3.4	10.0	1.3	7.7	0.93	2.7	2.53	14.0
	Theresa Plaisance	33	7	1	1	1	2	7	8.2	1.9	0.2	0.24	0.1	0.16	1.9	9.4	1.0	5.7	1.17	0.4	0.78	9.2
2	Brittany Hrynko (TU	L) 2	0	0	0	0	0	0	1.6	0.0	0.0	0.00	0.0	0.00	0.0	0.0	0.0	0.0	0.00	0.0	0.00	0.0
2	SHOCK	225	57	23	12	18	7	101	201.5	35.6	14.1	6.94	12.6	3.74	77.7	35.4	14.0	19.4	6.89	12.5	3.71	77.1
	OPPONENTS	225	48	23	12	26	11	98	201.5	33.6	16.4	6.21	13.7	5.76	77.1	33.4	16.2	21.0	6.16	13.6	5.72	76.5

PLAYERS

ARLINGTON

IN GAME

YEAR-BY-YEAR RESULTS | 2015 | TULSA SHOCK



ORGANIZATION

GAME-BY-GAME RESULTS - 2015

Date	Opponent	W/L	Result	Home	Road	Total	High Scorer	High Rebounds	High Assists	Opp. Scoring	Att.	BAL
June 5	@Minnesota	L	75-83	0-0	0-1	0-1	Pierson-18	Paris-10	Sims-7	Whalen-26	9,020	KETI
June 6	CHICAGO	W	101-93	1-0	0-1	1-1	Sims-23	Paris-9	Diggins-8	Della Donne-40	7,256	BASP
June 9	SEATTLE	W	68-45	2-0	0-1	2-1	Pierson/Sims-12	Paris-11	Diggins-5	Montgomery-10	4,149	
June 14	@San Antonio	W	73-62	2-0	1-1	3-1	Diggins-21	Paris-19	Pierson-3	McBride-17	7,305	
June 16	SAN ANTONIO	W	88-61	3-0	1-1	4-1	Pierson-20	Paris-13	Kiesel-8		5,000	ERS
June 19	@Washington	W	86-82	3-0	2-1	5-1	Pierson-24	Paris-14	Diggins-5	Meeseman-24	7,099	PLAYERS
June 21	@Minnesota	W	86-78	3-0	3-1	6-1	Diggins-26	Paris-11	Diggins-8	Brunson-18	8,823	Latin .
June 26	NEW YORK	W	71-62	4-0	3-1	7-1	Williams-11	Christmas-6	Diggins/Williams-4	Rodgers-12	5,125	
June 28	SEATTLE	W	93-89	5-0	3-1	8-1	Diggins-31	Christmas/Paris-9	Diggins-6	Loyd/Tokashiki-21	4,985	NOS
June 30	@Seattle	L	69-74	5-0	3-2	8-2	Williams-23	Paris-7	Kiesel-5	Bird-17	4,352	SEA
July 2	@Phoenix	L	55-86	5-0	3-3	8-3	Christmas-11	Christmas-10	Christmas-4	Dupree-16	8,996	2018 SEASON
July 3	@Los Angeles	L	95-98	5-0	3-4	8-4	Williams-22	Paris-10	Pierson-5	Toliver-43	6,358	
July 7	@Atlanta	W	85-75	5-0	4-4	9-4	Pierson-24	Paris-10	Paris/Kiesel-4	McCoughtry-25	6,744	
July 11	LOS ANGELES	W	82-67	6-0	4-4	10-4	Christmas-24	Paris-6	Sims-6	Ogwumike-22	6,144	RDS
July 15	@Indiana	L	80-83	6-0	4-5	10-5	Williams-31	Paris-8	Pierson-4	Zellous-16	6,435	RECORDS
July 17	@San Antonio	L	58-65	6-0	4-6	10-6	Sims-14	Paris/Baugh-6	Williams-3	Young-Malcolm-18	9,080	<u>62</u>
July 19	MINNESOTA	L	72-79	6-1	4-6	10-7	Williams-19	Sims/Paris-7	Williams/Sims-4	Moore-32	5,987	
July 21	WASHINGTON	L	69-76	6-2	4-6	10-8	Christmas-15	Paris-19	Sims-3	Dolson-18	6,147	ORY
July 30	PHOENIX	L	66-78	6-3	4-6	10-9	Sims-16	Paris-7	Sims-4	Bonner-24	4,637	HIST
Aug. 1	MINNESOTA	L	80-86	6-4	4-6	10-10	Williams-35	Pierson/Paris-8	Sims-6	Moore-20	4,776	TEAM HISTORY
Aug. 4	@Phoenix	L	84-87 (OT)	6-4	4-7	10-11	Christmas/Williams -17	Paris-16	Pierson-4	Bonner-25	8,824	Ħ
Aug. 6	@Los Angeles	L	57-84	6-4	4-8	10-12	Pierson-14	Paris/Zahui B-6	Williams/Baugh-4	Ogwumike-26	8,056	
Aug. 9	ATLANTA	L	90-98	6-5	4-8	10-13	Williams-35	Paris-11	Sims/Christmas-4	McCoughtry-23		×
Aug. 12	@Connecticut	L	74-80	6-5	4-9	10-14	Sims/Christmas-15	Paris-9	Sims-6	Bentley-25	4,682	WNBA
Aug. 15	@New York	W	81-76	7-5	4-9	11-14	Sims-27	Paris-10	Sims-7	Boyd-22	9,857	
Aug. 18	PHOENIX	W	74-59	8-5	4-9	12-14	Williams-18	Paris-11	Williams-6	Dupree-18	4,566	
Aug. 21	CONNECTICUT	W	84-76 (OT)	9-5	4-9	13-14	Williams-22	Christmas-8	Lacy-22		4,225	IS
Aug. 28	LOS ANGELES	W	76-66	10-5	4-9	14-14	Sims/Williams-15	Paris-13	Sims/Williams-4	Parker-24	4,776	OPPONENTS
Aug. 30	INDIANA	W	76-70	11-5	4-9	15-14	Sims-30	Baugh-5	Sims-5	Catchings-22	4,512	PPO
Sept. 3	@Seattle	W	85-67	11-5	5-9	16-14	Sims-24	3 with 8	Sims-4	Loyd-16	4,352	0
Sept. 6	@Los Angeles	L	73-92	11-5	5-10	16-15	Pierson/Sims-21	Paris-6	Sims-6	Parker-33		
Sept. 8	SAN ANTONIO	W	74-64	12-5	5-10	17-15	Sims-27	3with 7	Sims/Kiesel-2	Perkins-24	4,145	ARLINGTON
Sept. 11	@Chicago	L	71-92	12-5	5-11	17-16	Baugh-22	Jackson-Jones-9	Kiesel-8	Della Donne-21	7,753	LING
Sept. 13	PHOENIX	W	91-87	13-5	5-11	18-16	Kiesel-28	Zahui B-8	Kiesel-5	Currie-26	6,064	AR
Playoffs												
Sept. 17	@Phoenix	L	55-88				Sims-18	Paris-7	Sims-3	Griner-18	8,509	IN GAME
Sept. 19	PHOENIX	L	67-91				Sims-22	Paris-8	Sims-7	Griner-23	3,261	IN 6



	RECORD	HOME	ROAD	от
All Games	12-22	8-9	4-13	2-1
vs. Eastern	5-7	2-4	3-3	2-0
vs. Western	7-15	6-6	1-9	0-1

BY MONTH - R	EGULAR SEASON	WIN	-LOSE STRE	AKS
May	0-4	OVERALL	HOME	ROAD
June	6-5	Win - 4	Win - 4	Win - 2
July	4-9	Loss - 5	Loss - 6	Loss - 6
August	2-5			

PLAYER STATISTICS

ORGANIZATION

BASKETBAL OPERATIONS

PLAYERS

2018 SEAS 0N

OPPONENTS

					FII	ELD GO/	ALS	3	B-POINT	FG	FRI	EE THR	OWS	R	EBOUN	DS					
BS	PLAYER	G	GS	MP	FG	FGA	FG%	3P	3PA	3P%	FT	FTA	FT%	ORB	DRB	TRB	AST	STL	BLK	PF	PTS
COR	Skylar Diggins	34	34	35.1	6.8	16.1	.424	1.0	3.4	.284	5.5	6.5	.842	0.7	1.8	2.5	5.0	1.5	0.6	2.6	20.1
R	Odyssey Sims	34	31	34.4	5.9	14.6	.406	1.4	4.0	.346	3.5	4.2	.839	0.8	2.0	2.8	4.2	1.3	0.3	2.6	16.7
	Glory Johnson	33	33	32.4	5.2	11.7	.449	0.0	0.1	.000	4.2	5.5	.760	2.9	6.4	9.2	1.4	1.4	0.4	3.2	14.7
	Courtney Paris	34	34	27.6	4.1	7.1	.574	0.0	0.0		1.0	2.1	.493	4.0	6.2	10.2	1.1	0.8	1.1	3.4	9.2
ORY	Riquna Williams	11	2	15.8	2.5	6.3	.406	0.5	2.5	.222	1.3	1.4	.933	0.5	1.4	1.8	1.2	1.4	0.2	1.5	6.9
HIST	Jordan Hooper	34	1	19.0	2.0	5.6	.354	1.4	4.1	.329	0.4	0.6	.714	0.7	1.7	2.4	0.6	0.4	0.2	1.4	5.8
EAM H	Roneeka Hodges	34	34	21.2	1.9	5.4	.346	0.9	3.3	.259	0.7	0.9	.793	0.6	1.2	1.8	1.4	0.5	0.1	2.0	5.3
TEA	Jennifer Lacy	34	1	10.5	1.2	3.3	.369	0.6	1.7	.322	0.5	0.9	.581	0.5	0.9	1.5	0.3	0.2	0.1	1.9	3.5
	Vicki Baugh	33	0	8.1	1.0	1.7	.589	0.0	0.0		0.5	0.7	.727	1.1	1.8	2.9	0.2	0.3	0.2	1.7	2.5
	Tiffany Jackson-Jones	7	0	10.1	0.9	2.1	.400	0.0	0.0		0.4	0.6	.750	0.4	1.4	1.9	0.1	0.6	0.1	1.3	2.1
<	Angel Goodrich	28	0	6.3	0.4	0.9	.500	0.0	0.1	.500	0.1	0.3	.571	0.1	0.3	0.4	0.8	0.3	0.0	0.5	1.0
WNBA	Theresa Plaisance	19	0	4.7	0.2	1.1	.150	0.1	0.3	.400	0.2	0.2	1.000	0.3	0.5	0.8	0.3	0.2	0.3	1.2	0.6
\leq	Team		34	6881	1002	2343	.428	183	600	.305	577	751	.768	396	782	1178	519	245	110	691	81.3
	Opponent		34	6881	1039	2221	.468	149	411	.363	604	753	.802	316	833	1149	601	228	150	682	83.3

PPOI			SIN	GLE-G	GAM	E HIO	SHS			A	VERA	GE PER	GAME				AVE	RAGE	PER 40) MINU	TES	
0	PLAYER	MIN	REB	AST	ST	то	BL	PTS	MIN	REB	AST	STL	то	BLK	PTS	REB	AST	PF	STL	то	BLK	PTS
	Skylar Diggins	43	8	12	6	7	2	34	35.1	2.5	5.0	1.50	2.9	0.59	20.1	2.9	5.7	3.0	1.71	3.3	0.67	22.9
TON	Odyssey Sims	42	7	10	5	6	2	39	34.4	2.8	4.2	1.29	2.1	0.29	16.7	3.3	4.9	3.0	1.51	2.4	0.34	19.5
ARLINGTON	Glory Johnson	41	13	5	3	7	2	22	32.4	9.2	1.4	1.36	2.6	0.39	14.7	11.4	1.7	4.0	1.68	3.3	0.49	18.1
ARI	Courtney Paris	37	16	3	5	3	5	22	27.6	10.2	1.1	0.82	1.1	1.06	9.2	14.8	1.6	4.9	1.19	1.5	1.53	13.3
	Riquna Williams	32	4	3	5	4	1	27	15.8	1.8	1.2	1.36	1.4	0.18	6.9	4.6	3.0	3.7	3.45	3.4	0.46	17.5
	Jordan Hooper	31	6	4	2	4	1	12	19.0	2.4	0.6	0.35	0.8	0.21	5.8	5.0	1.2	2.8	0.74	1.7	0.43	12.2
GAME	Roneeka Hodges	30	5	4	2	3	2	16	21.2	1.8	1.4	0.50	0.6	0.15	5.3	3.3	2.6	3.8	0.94	1.1	0.28	10.0
5 N	Jennifer Lacy	28	5	1	2	4	2	12	10.5	1.5	0.3	0.18	0.8	0.12	3.5	5.6	1.2	7.3	0.67	3.1	0.45	13.3
	Vicki Baugh	19	9	2	2	2	1	10	8.1	2.9	0.2	0.33	0.5	0.21	2.5	14.3	0.8	8.3	1.65	2.4	1.05	12.3
	Tiffany Jackson-Jone	es 15	4	1	2	1	1	4	10.1	1.9	0.1	0.57	0.6	0.14	2.1	7.3	0.6	5.1	2.25	2.3	0.56	8.5
MUNITY ATIONS	Angel Goodrich	15	3	3	1	2	0	6	6.3	0.4	0.8	0.31	0.7	0.00	1.0	2.4	5.1	2.9	1.99	4.4	0.00	6.4
ATIO	Theresa Plaisance	11	4	3	3	2	1	5	4.7	0.8	0.3	0.21	0.2	0.26	0.6	6.7	2.2	9.9	1.80	1.3	2.25	5.4
COM REL.	SHOCK	225	43	21	11	21	10	107	202.2	34.7	15.3	7.24	13.6	3.24	81.2	34.3	15.1	20.1	7.16	13.5	3.20	80.3
	OPPONENTS	225	49	27	11	23	13	102	202.2	33.8	17.7	6.71	13.6	4.41	83.3	33.5	17.5	19.8	6.63	13.5	4.36	82.4



YEAR-BY-YEAR RESULTS | 2014 | TULSA SHOCK



ORGANIZATION

BASKETBAL OPERATIONS

PLAYERS

2018 SEASON

TEAM HISTORY

WNBA

OPPONENTS

ARLINGTON

GAME-BY-GAME RESULTS - 2014

Date	Opponent	W/L	Result	Home	Road	Total	High Scorer	High Rebounds	High Assists	Opp. Scoring	Att.
May 17	@San Antonio	L	76-80	0-0	0-1	0-1	Diggins-20	Paris-14	Diggins-9	Perkins-20	7,665
May 23	MINNESOTA	L	93-94	0-1	0-1	0-2	Diggins-21	Paris-12	Sims-6	M. Moore-38	7,256
May 28	@San Antonio	L	79-82	0-1	0-2	0-3	Johnson-18	Paris-10	Diggins-7	McBride-30	5,286
May 30	@Phoenix	L	78-100	0-1	0-3	0-4	Williams-27	Johnson-8	Diggins/Hodges-4	Taurasi-16	7,923
Jun 1	@Seattle	L	60-62	0-1	0-4	0-5	Johnson-21	Paris/Johnson-9	Sims-6	Langhorne-23	6,128
Jun 6	PHOENIX	W	94-78	1-1	0-4	1-5	Sims-21	Johnson-12	Diggins-9	Taurasi-22	4,975
Jun 10	NEW YORK	W	72- 57	2-1	0-4	2-5	Diggins-21	Paris-16	Diggins-7	Charles-25	4,542
Jun 13	LOS ANGELES	W	69-67	3-1	0-4	3-5	Diggins-22	Paris-15	Sims-6	Parker-18	5,058
Jun 15	SEATTLE	W	85-79	4-1	0-4	4-5	Diggins-26	Johnson-13	Sims-6	Wright-24	4,141
Jun 19	@Los Angeles	L	77- 87	4-1	0-5	4-6	Johnson-22	Johnson-10	Diggins-4	Parker-24	8,953
Jun 20	@Phoenix	L	80-91	4-1	0-6	4-7	Johnson-20	Paris-15	Diggins-7	Griner-28	9,098
Jun 22	@Chicago	W	105- 99(OT)	4-1	1-6	5-7	Diggins-33	Paris-14	Sims-9	Breland-26	6,711
Jun 25	@Indiana	W	107-102(OT)	4-1	2-6	6-7	Diggins-32	Paris-11	Hooper/Diggins-4	Zellous-33	7,367
Jun 28	LOS ANGELES	L	89- 92(OT)	4-2	2-6	6-8	Diggins-29	Paris-15	Sims-10	Ogwumike-22	5,136
Jun 29	PHOENIX	L	77- 80	4-3	2-6	6-9	Sims/Johnson/Diggi	ns-16 Paris-9	Diggins-7	Griner-21	5,939
Jul 1	@New York	L	74-90	4-3	2-7	6-10	Diggins-23	Paris-12	Diggins-6	Charles-28	7,414
Jul 3	@Connecticut	W	96-83	4-3	3-7	7-10	Sims-30	Paris-15	Sims-5	Thomas-24	5,396
Jul 5	CONNECTICUT	L	76- 78	4-4	3-7	7-11	Diggins-30	Johnson-11	Diggins-6	Douglas-18	5,943
Jul 8	INDIANA	L	76- 78	4-5	3-7	7-12	Diggins-23	Baugh/Johnson-9	Sims/Diggins-4	Catchings-23	4,107
Jul 10	MINNESOTA	L	85-91	4-6	3-7	7-13	Diggins-21	Johnson-12	Diggins-12	M. Moore-33	4,961
Jul 12	WASHINGTON	L	74-91	4-7	3-7	7-14	Johnson-20	Johnson-11	Sims-6	Meesseman/Latta-15	5,958
Jul 16	@Minnesota	L	82-93	4-7	3-8	7-15	Diggins-19	Paris-12	Hodges-4	M. Moore-32	16,413
Jul 17	SAN ANTONIO	W	95-90	5-7	3-8	8-15	Paris-22	Johnson-10	Diggins-8	Adams-17	6,165
Jul 22	@San Antonio	L	93-95	5-7	3-9	8-16	Sims-39	Johnson-10	Diggins-5	McBride-26	6,041
Jul 25	@Washington	L	77- 82	5-7	3-10	8-17	Diggins-19	Paris-16	Sims/Diggins-5	Latta-17	8,616
Jul 27	CHICAGO	W	79-69	6-7	3-10	9-17	Sims-24	Johnson-11	Sims-8	Quigley/Prince-14	5,540
Jul 29	SEATTLE	W	80- 74	7-7	3-10	10-17	Sims-21	Johnson-13	Sims/Diggins/Hodges-	Bird-15	4,735
Jul 31	ATLANTA	L	75-85	7-8	3-10	10-18	Sims-22	Paris/Johnson-9	Diggins-4	Hayes-27	6,841
Aug 2	MINNESOTA	L	75-84	7-9	3-10	10-19	Sims-25	Paris/Johnson-10	Sims-4	M. Moore-40	6,339
Aug 5	@Los Angeles	W	96-90	7-9	4-10	11-19	Sims-30	Paris/Johnson-9	Sims-7	Ogwumike-35	7,832
Aug 8	SAN ANTONIO	W	79-62	8-9	4-10	12-19	Sims-22	Johnson-12	Diggins-8	Hammon-16	6,990
Aug 10	@Seattle	L	68- 74	8-9	4-11	12-20	Diggins-23	Paris-14	Sims-4	Bird-22	6,079
Aug 15	@Atlanta	L	76-92	8-9	4-12	12-21	Diggins-24	Paris-12	Sims/Diggins-4	de Souza-21	9,439
Aug 16	@Minnesota	L	63-80	8-9	4-13	12-22	Sims-31	Baugh/Paris-7	Diggins-4	M. Moore-19	9,505



	RECORD	HOME	ROAD	от
All Games	11-23	7-10	4-13	0-5
vs. Eastern	4-8	4-2	0-6	0-2
vs. Western	7-15	3-8	4-7	0-3

BY MONTH -	REGULAR SEASON	WIN	-LOSE STRE/	AKS
May	0-3	OVERALL	HOME	ROAD
June	3-7	Win - 3	Win - 2	Win - 3
July	3-4	Loss - 6	Loss - 3	Loss - 4
August	3-6			
September	2-3			

PLAYER STATISTICS

ORGANIZATION

BASKETBAL OPERATIONS

PLAYERS

2018 SEAS 0N

			FI	IELD GO	ALS	3	B-POIN	T FG	F	REE TH	ROWS	;	REBO	UNDS -							
RDS	PLAYER	G	GS	MP	FG	FGA	FG%	3P	3PA	3P%	FT	FTA	FT%	ORB	DRB	TRB	AST	STL	BLK	PF	PTS
RECOL	Liz Cambage	20	16	25.0	5.3	9.5	.561	0.0	0.0		5.7	7.4	.776	2.5	5.8	8.3	1.1	0.5	2.4	2.9	16.3
02	Riquana Williams	27	6	22.7	5.1	13.0	.397	1.7	4.4	.381	3.7	4.1	.900	0.5	1.9	2.4	1.8	1.0	0.3	2.2	15.6
	Glory Johnson	29	28	30.2	5.2	11.8	.446	0.0	0.1	.333	4.5	6.0	.747	3.3	5.6	8.9	1.1	1.0	0.4	2.4	15.0
ORY	Candace Wiggins	32	31	27.4	3.2	8.9	.363	1.8	4.9	.363	1.9	2.4	.792	0.8	2.0	2.9	2.0	1.2	0.2	2.9	10.1
теам нізтоку	Skylar Diggins	32	21	26.4	2.8	8.5	.328	0.6	2.4	.244	2.3	2.8	.833	0.5	1.4	1.9	3.8	1.3	0.3	2.0	8.5
EAM	Nicole Powell	32	20	22.4	2.3	5.6	.406	1.2	3.3	.362	0.7	0.8	.815	1.0	2.8	3.7	1.3	0.8	0.2	1.7	6.4
₽	Roneeka Hodges	33	8	17.1	1.8	4.5	.387	1.2	3.5	.360	0.2	0.2	.875	0.1	1.2	1.2	1.0	0.5	0.1	0.9	5.0
	Angel Goodrich	31	16	21.9	1.9	4.4	.423	0.3	1.0	.250	0.4	0.7	.545	0.5	1.4	1.8	2.9	1.2	0.1	1.1	4.4
\triangleleft	Tiffany Jackson-Jones	19	10	20.7	1.7	4.4	.393	0.0	0.0		0.9	1.4	.654	1.9	2.6	4.5	0.7	1.3	0.2	2.2	4.4
WNBA	Jennifer Lacy	32	7	14.1	1.4	4.3	.324	0.6	2.2	.254	0.6	0.7	.818	0.4	1.0	1.3	0.7	0.2	0.2	1.9	3.9
	Kayla Pedersen	9	5	18.0	1.8	4.2	.421	0.0	0.0		0.3	0.7	.500	1.4	2.4	3.9	1.6	0.8	0.9	1.3	3.9
	Courtney Paris	23	2	12.0	1.8	3.9	.461	0.0	0.0	.000	0.3	0.4	.667	1.8	2.3	4.1	0.5	0.3	0.7	1.6	3.8
S	SHOCK	34	-	6950	913	2252	.405	227	679	.334	564	718	.796	351	765	1116	514	272	126	614	77.0
PONENTS	OPPONENTS	34	-	6950	1013	2247	.451	165	500	.330	502	642	.782	337	876	1213	560	293	175	658	79.2
001		SINGLE-	GAM	FHIGH	s						GAMI	F				AVE	RAGE			TES	

			SIN	GLE-G	iAM	E HIG	GHS -			A	VERA	GE PER	GAME				AVE	RAGE	PER 40	MINU	TES	
	PLAYER	MIN	REB	AST	ST	то	BL	PTS	MIN	REB	AST	STL	то	BLK	PTS	REB	AST	PF	STL	то	BLK	PTS
	Liz Cambage	36	17	3	3	6	6	28	25.0	8.3	1.1	0.50	3.1	2.40	16.3	13.3	1.8	4.6	0.80	5.0	3.85	26.1
	Riquana Williams	35	9	6	4	4	2	51	22.7	2.4	1.8	1.00	1.5	0.26	15.6	4.2	3.2	3.9	1.76	2.6	0.46	27.6
	Glory Johnson	42	17	3	3	8	3	32	30.2	8.9	1.1	1.03	2.1	0.41	15.0	11.8	1.5	3.2	1.37	2.7	0.55	19.9
	Candace Wiggins	41	8	5	3	6	1	25	27.4	2.9	2.0	1.22	1.8	0.22	10.1	4.2	2.9	4.2	1.78	2.7	0.32	14.8
	Skylar Diggins	42	5	11	4	7	2	22	26.4	1.9	3.8	1.28	2.9	0.25	8.5	2.9	5.8	3.1	1.94	4.4	0.38	12.9
	Nicole Powell	37	9	6	2	4	2	21	22.4	3.7	1.3	0.75	0.9	0.19	6.4	6.7	2.3	3.0	1.34	1.6	0.34	11.5
	Roneeka Hodges	35	4	4	2	3	1	22	17.2	1.2	1.0	0.52	0.5	0.06	5.0	2.8	2.3	2.1	1.20	1.2	0.14	11.6
	Angel Goodrich	37	5	11	5	5	1	14	21.9	1.8	2.9	1.23	1.7	0.06	4.4	3.4	5.4	2.1	2.24	3.1	0.12	8.0
	Tiffany Jackson-Jones	31	10	3	3	3	1	13	20.7	4.5	0.7	1.32	1.4	0.21	4.4	8.8	1.3	4.2	2.54	2.7	0.41	8.4
2	Jennifer Lacy	28	5	4	1	2	1	21	14.1	1.3	0.7	0.22	0.7	0.19	3.9	3.8	1.9	5.3	0.62	2.0	0.53	11.2
c.	Kayla Pedersen	28	7	4	2	2	2	10	18.0	3.9	1.6	0.78	0.9	0.89	3.9	8.6	3.5	3.0	1.73	2.0	1.98	8.6
	Courtney Paris	30	13	3	2	1	3	13	12.0	4.1	0.5	0.30	0.5	0.70	3.8	13.8	1.6	5.2	1.01	1.7	2.32	12.8
	SHOCK	250	62	25	14	24	8	103	204.4	32.8	15.1	8.00	15.1	3.71	77.0	32.1	14.8	17.7	7.83	14.8	3.63	75.3
	OPPONENTS	250	48	24	16	24	13	108	204.4	35.7	16.5	8.62	15.4	5.15	79.2	34.9	16.1	18.9	8.43	15.1	5.04	77.5

COMMUNITY RELATIONS

ARLINGTON

IN GAME

YEAR-BY-YEAR RESULTS | 2013 | TULSA SHOCK



GAME-BY-GAME RESULTS - 2013

Date	Opponent	W/L	Result	Home	Road	Total	High Scorer	High Rebounds	High Assists	Opp. Scoring	Att.
May 25	@Atlanta	L	81-98	0-0	0-1	0-1	Williams-22	Cambage-8	Wiggins-4	Hayes-21	7,519
May 27	WASHINGTON	L	90- 95(OT)	0-1	0-1	0-2	Hodges-22	Johnson-14	Diggins-11	Latta-27	7,381
May 31	@New York	L	76- 78(OT)	0-1	0-2	0-3	Cambage-22	Johnson-11	Wiggins-4	Carson-18	7,532
Jun 2	@Chicago	L	71-92	0-1	0-3	0-4	Johnson-15	Johnson-13	Diggins/Hodges/Williams-3	Prince-19	6,811
Jun 7	@Seattle	W	67-58	0-1	1-3	1-4	Johnson-17	Johnson-9	Diggins/Johnson/Hodges-	3 Thompson-17	6,879
Jun 8	@Los Angeles	L	69- 76(OT)	0-1	1-4	1-5	Johnson-17	Johnson-8	Wiggins-5	Toliver-21	6,118
Jun 14	MINNESOTA	L	74-83	0-2	1-4	1-6	Johnson-22	Johnson-9	Goodrich-5	Brunson-19	5,273
Jun 16	PHOENIX	L	103-108(OT)	0-3	1-4	1-7	Johnson-32	Johnson-15	Diggins-8	Taurasi-29	4,206
Jun 20	CHICAGO	W	83- 74	1-3	1-4	2-7	Williams-21	Johnson-10	Diggins/Lacy-4	Fowles-17	4,161
Jun 22	SEATTLE	W	92-70	2-3	1-4	3-7	Hodges-19	Johnson-12	Diggins-6	Hawkins-17	4,327
Jun 23	@Minnesota	L	79-88	2-3	1-5	3-8	Johnson-24	Johnson-8	Diggins-11	Augustus/Moore-22	8,423
Jun 28	@Indiana	L	69-80	2-3	1-6	3-9	Powell-21	Johnson-11	Diggins-5	Catchings-28	6,957
Jun 30	@Washington	L	61-84	2-3	1-7	3-10	Hodges-16	Johnson/Paris-7	Diggins/Williams-3	Latta-15	6,511
Jul 2	@Connecticut	L	69-88	2-3	1-8	3-11	Williams-23	Johnson-15	Diggins-3	Hightower-18	5,701
Jul 11	LOS ANGELES	L	78-94	2-4	1-8	3-12	Diggins-19	Jackson-Jones-7	Goodrich-5	Parker-30	6,278
Jul 13	MINNESOTA	L	75-86	2-5	1-8	3-13	Williams-22	Cambage-8	Diggins-4	Whalen-25	6,171
Jul 17	@Seattle	W	86- 59	2-5	2-8	4-13	Williams-26	Cambage/Powell-	8 Wiggins/Powell-	4 Little-11	9,686
Jul 19	CONNECTICUT	W	64-58	3-5	2-8	5-13	Johnson-14	Cambage/Johnso	n-17 Wiggins-2	Hightower-14	5,294
Jul 21	ATLANTA	W	90-63	4-5	2-8	6-13	Johnson-24	Cambage-15	Powell-6	McCoughtry-21	4,107
Jul 25	INDIANA	L	60-71	4-6	2-8	6-14	Cambage-13	Johnson-5	Williams/Goodrich/Hodges-2	2 Catchings-23	5,018
Aug 2	LOS ANGELES	W	96-89	5-6	2-8	7-14	Cambage-28	Cambage-8	Goodrich-9	Toliver-23	6,168
Aug 4	@San Antonio	L	65-69	5-6	2-9	7-15	Johnson-19	Johnson-11	Diggins-5	Robinson-19	7,950
Aug 9	@Phoenix	L	67-70	5-6	2-10	7-16	Cambage-19	Wiggins-6	Goodrich-4	Taurasi-23	8,547
Aug 11	@Phoenix	L	56-77	5-6	2-11	7-17	Diggins/Cambage-	19 Cambage/Paris	-6 Diggins-3	Bonner-21	5,972
Aug 16	@Minnesota	W	83-77	5-6	3-11	8-17	Cambage-27	Cambage-8	Goodrich-8	Augustus-29	9,422
Aug 20	PHOENIX	L	86-89	5-7	3-11	8-18	Williams-23	Cambage-13	Wiggins-5	Taurasi-28	4,261
Aug 23	SAN ANTONIO	W	73-67	6-7	3-11	9-18	Cambage-20	Cambage-8	Goodrich-4	Christon-18	5,923
Aug 25	@Los Angeles	L	88- 90(2OT)	6-7	3-12	9-19	Wiggins-20	Cambage-14	Goodrich/Williams/Wiggin	s-3 Parker-26	9,973
Aug 30	SAN ANTONIO	L	65-74	6-8	3-12	9-20	Williams-18	Johnson-12	Diggins-7	Perkins-19	5,452
Sep 1	NEW YORK	W	93-88	7-8	3-12	10-20	Wiggins-25	Paris-13	Williams-6	Braxton/Pondexter-20	5,818
Sep 6	LOS ANGELES	L	70- 74	7-9	3-12	10-21	Johnson-19	Paris-9	Diggins-3	Parker-20	6,704
Sep 8	@San Antonio	W	98-65	7-9	4-12	11-21	Williams-51	Paris-8	Goodrich-11	Perkins-21	6,560
Sep 12	SEATTLE	L	67-76	7-10	4-12	11-22	Williams-17	Jackson-Jones-10	Williams-4	Stricklen-26	6,513
Sep 14	@Seattle	L	73-85	7-10	4-13	11-23	Lacy-21	Williams-5	Williams-4	Thompson-22	8,978

PLAYERS

MEDIA



	RECORD	HOME	ROAD	от
All Games	9-25	6-11	3-14	1-2
vs. Eastern	4-8	3-3	1-5	1-2
vs. Western	5-17	3-8	2-9	0-0

BY MONTH - REG	ULAR SEASON	WI	N-LOSE STRE	AKS
May	0-4	OVERALL	HOME	ROAD
June	2-8	Win - 3	Win - 2	Win - 2
July	1-3	Loss - 9	Loss - 4	Loss - 10
August	1-3			
September	0-0			

PLAYER STATISTICS

FIELD GOALS	3	3-POI	NT FG -		FREE	THROV	VS	RE	BOUND	os											
PLAYER	G	GS	MIN	FG	FGA	РСТ	3P	3GA	3P%	FT	FTA	РСТ	OFF	DEF	TRB	AST	PF	STL	то	BLK	PTS
lvory Latta	34	18	962	175	407	.430	69	177	.390	68	81	.840	14	61	75	111	75	31	73	3	14.3
Temeka Johnson	29	28	833	128	308	.416	34	64	.531	63	75	.840	18	75	93	135	70	34	79	1	12.2
Glory Johnson	34	28	958	131	272	.482	0	0		130	192	.677	95	137	232	38	103	73	71	20	11.5
Riquna Williams	33	3	671	116	337	.344	38	117	.325	75	91	.824	25	55	80	69	65	51	47	9	10.5
Jennifer Lacy	26	6	573	77	198	.389	44	109	.404	24	37	.649	25	43	68	22	76	16	36	9	8.5
Roneeka Hodges (TUL)	20	16	510	73	174	.420	41	109	.376	17	22	.773	9	45	54	37	17	16	33	4	10.2
Amber Holt	24	18	456	57	134	.42 5	17	49	.347	9	16	.563	10	35	45	28	25	11	16	0	5.8
Scholanda Dorrell	26	8	385	37	113	.327	16	50	.320	20	30	.667	13	19	32	13	46	25	25	3	4.2
Kayla Pedersen	27	25	626	44	148	.297	3	12	.250	23	39	.590	36	82	118	42	74	26	34	13	4.2
Karima Christmas	14	6	161	14	42	.333	5	16	.313	17	23	.739	15	12	27	3	22	14	6	4	3.6
Courtney Paris (TUL)	23	0	225	36	66	.545	0	0		9	23	.391	33	44	77	11	25	7	14	10	3.5
Chante Black	29	13	366	35	70	.500	0	0		22	32	.688	26	51	77	10	33	15	24	18	3.2
Lynetta Kizer	7	0	66	3	17	.176	0	2	.000	13	14	.929	7	8	15	0	7	4	3	0	2.7
Jene Morris	9	1	82	6	16	.375	4	9	.444	1	2	.500	5	4	9	2	11	6	4	0	1.9
SHOCK	34	-	6875	932	2302	.405	271	714	.380	491	677	.725	331	671	1002	521	649	329	501	94	77.2
OPPONENTS	34	-	6875	1047	2197	.477	240	635	.378	529	668	.792	342	919	1261	668	651	265	624	154	84.2

		HS -	-		A	VERA	GE PEF	GAME				AVE	RAGE	EPER 4	0 MINU	JTES						
	PLAYER MIN REB AST ST TO BL								MIN	REB	AST	STL	то	BLK	PTS	REB	AST	PF	STL	то	BLK	PTS
L NG	Ivory Latta	37	6	14	3	6	1	25	28.3	2.2	3.3	0.91	2.1	0.09	14.3	3.1	4.6	3.1	1.29	3.0	0.12	20.2
AK	Temeka Johnson	38	9	9	4	6	1	26	28.7	3.2	4.7	1.17	2.7	0.03	12.2	4.5	6.5	3.4	1.63	3.8	0.05	17.0
	Glory Johnson	36	15	5	5	5	3	30	28.2	6.8	1.1	2.15	2.1	0.59	11.5	9.7	1.6	4.3	3.05	3.0	0.84	16.4
	Riquana Williams	32	6	6	5	4	1	27	20.3	2.4	2.1	1.55	1.4	0.27	10.5	4.8	4.1	3.9	3.04	2.8	0.54	20.6
AME	Jennifer Lacy	40	6	2	4	4	2	19	22.0	2.6	0.8	0.62	1.4	0.35	8.5	4.7	1.5	5.3	1.12	2.5	0.63	15.5
Z	Roneeka Hodges	38	7	7	2	5	2	22	25.5	2.7	1.9	0.80	1.7	0.20	10.2	4.2	2.9	1.3	1.25	2.6	0.31	16.0
	Amber Holt	29	6	4	2	2	0	14	19.0	1.9	1.2	0.46	0.7	0.00	5.8	3.9	2.5	2.2	0.96	1.4	0.00	12.3
	Scholanda Dorrell	32	3	2	4	4	1	17	14.8	1.2	0.5	0.96	1.0	0.12	4.2	3.3	1.4	4.8	2.60	2.6	0.31	11.4
ONS	Kayla Pedersen	36	10	5	3	5	2	14	23.2	4.4	1.6	0.96	1.3	0.48	4.2	7.5	2.7	4.7	1.66	2.2	0.83	7.3
TA.	Karima Christmas	20	4	1	3	2	2	11	11.5	1.9	0.2	1.00	0.4	0.29	3.6	6.7	0.7	5.5	3.48	1.5	0.99	12.4
2	Courtney Paris	19	11	2	1	5	2	11	9.8	3.3	0.5	0.30	0.6	0.43	3.5	13.7	2.0	4.4	1.24	2.5	1.78	14.4
	Chante Black	29	7	3	2	3	2	10	12.6	2.7	0.3	0.52	0.8	0.62	3.2	8.4	1.1	3.6	1.64	2.6	1.97	10.1
	Lynetta Kizer	16	6	0	2	1	0	7	9.4	2.1	0.0	0.57	0.4	0.00	2.7	9.1	0.0	4.2	2.42	1.8	0.00	11.5
M	Jene Morris	18	3	1	2	1	0	9	9.1	1.0	0.2	0.67	0.4	0.00	1.9	4.4	1.0	5.4	2.93	2.0	0.00	8.3
Σ	SHOCK	225	39	24	17	20	6	99	202.2	29.5	15.3	9.68	14.7	2.76	77.2	29.1	15.2	18.9	9.57	14.6	2.73	76.4
	OPPONENTS	225	45	29	13	32	12	107	202.2	37.1	19.6	7.79	18.4	4.53	84.2	36.7	19.4	18.9	7.71	18.2	4.48	83.3

BASKETBAL OPERATIONS

ARLINGTON

IN GAME

YEAR-BY-YEAR RESULTS | 2012 | TULSA SHOCK



ORGANIZATION

BASKETBAL OPERATIONS

PLAYERS

2018 SEAS 0N

TEAM HISTORY

WNBA

OPPONENTS

ARLINGTON

GAME-BY-GAME RESULTS - 2012

Date	Opponent	W/L	Result	Home	Road	Total	High Scoring	High Rebounds	High Assists	Opponent Scoring	Att.
May 19	SAN ANTONIO	L	79-88	0-1	0-0	0-1	T. Johnson-21	G. Johnson-10	T. Johnson-9	Young-20	7,509
May 22	PHOENIX	L	87-89	0-2	0-0	0-2	T. Johnson/Latta-16	Black-7	T. Johnson-7	Dupree-31	5,341
May 26	@Washington	L	61-64	0-2	0-1	0-3	Latta-16	T. Johnson/Kizer-5	T. Johnson-4	Ajavon-19	11,866
May 29	@Los Angeles	L	75-76	0-2	0-2	0-4	Williams-19	G. Johnson-5 T.	Johnson/Williams/Pedersen	-5 Milton-Jones/Toliver-16	8,312
Jun 1	@Seattle	L	58-76	0-2	0-3	0-5	Lacy-12	G. Johnson/Pedersen-	6 Williams-3	Bird-27	7,489
Jun 3	@Phoenix	L	72-79	0-2	0-4	0-6	Lacy-19	T. Johnson-9	T. Johnson/Latta-3	Bonner-23	7,178
Jun 8	@Chicago	L	91- 98(OT)	0-2	0-5	0-7	Latta-25	Pedersen-9	T. Johnson/Latta-6	Prince-32	5,019
Jun 9	MINNESOTA	L	73-93	0-3	0-5	0-8	Lacy-15	Pedersen-10	T. Johnson-6	Moore-26	5,113
Jun 15	SEATTLE	L	73-86	0-4	0-5	0-9	Lacy-16	Tied with 5	T. Johnson-8	Bird-21	5,100
Jun 17	PHOENIX	W	87-75	1-4	0-5	1-9	T. Johnson-22	G. Johnson-9	T. Johnson-5	Bonner-24	4,200
Jun 20	@Los Angeles	L	79-95	1-4	0-6	1-10	G. Johnson-19	G. Johnson/Paris-8	T. Johnson-4	Parker-33	8,388
Jun 23	INDIANA	L	70-73	1-5	0-6	1-11	G. Johnson-22	Paris-11	Latta-5	Catchings-16	4,209
Jun 26	LOS ANGELES	W	91-75	2-5	0-6	2-11	Williams-27	G. Johnson/Pedersen-	6 Latta-8	Toliver-21	4,102
Jun 29	ATLANTA	L	92-102	2-6	0-6	2-12	G. Johnson/Latta-16	Pedersen-8	T. Johnson-8	McCoughtry-24	4,235
Jul 6	CONNECTICUT	Ľ	75-86	2-7	0-6	2-13	Latta-24	G. Johnson-7	Pedersen-5	Charles-24	4,318
Jul 8	WASHINGTON	W	78- 62	3-7	0-6	3-13	Latta-18	Latta-6	T. Johnson/Latta-3	Langhorne-13	4,003
Jul 10	MINNESOTA	L	86-107	3-8	0-6	3-14	Latta-25	Tied with 3	T. Johnson-7	Wiggins-25	6,012
Jul 12	@Minnesota	L	74-89	3-8	0-7	3-15	G. Johnson-30	G. Johnson-14	Hodges/Latta-4	Moore-28	15,318
Aug 17	SAN ANTONIO	L	79-89	3-9	0-7	3-16	Williams-17	Pedersen-8	T. Johnson-6	Young-20	6,270
Aug 19	@Minnesota	L	59-83	3-9	0-8	3-17	G. Johnson-17	G. Johnson-12	T. Johnson-6	Moore-22	10,223
Aug 21	@Connecticut	L	80- 82(OT)	3-9	0-9	3-18	T. Johnson/Lacy-14	G. Johnson-15	T. Johnson-7	Lawson-19	6,745
Aug 24	CHICAGO	W	81- 78(OT)	4-9	0-9	4-18	Hodges/Williams-22	G. Johnson-12	G. Johnson-5	Vandersloot-23	5,147
Aug 25	@San Antonio	L	71-91	4-9	0-10	4-19	Williams-17	G. Johnson-9	Latta-5	Perkins-21	9,029
Aug 28	@Atlanta	W	84-80	4-9	1-10	5-19	Hodges-20	G. Johnson-8	T. Johnson-6	de Souza-16	2,813
Aug 30	LOS ANGELES	W	99-85	5-9	1-10	6-19	Latta-21	Holt/G. Johnson-6	Latta-14	Toliver-21	5,275
Aug 31	@Minnesota	L	83-92	5-9	1-11	6-20	Williams-21	G. Johnson-6	G. Johnson/Latta-4	Brunson/Moore/Whalen-19	9,213
Sep 6	@Seattle	L	74-101	5-9	1-12	6-21	Latta-18	Hodges-7	Williams-5	Jackson-23	5,948
Sep 8	SEATTLE	L	66-89	5-10	1-12	6-22	Latta-14	Pedersen-7	Williams-6	Little-28	7,415
Sep 12	SAN ANTONIO	L	67- 78	5-11	1-12	6-23	G. Johnson-18	Hodges-6	T. Johnson-4	Christon-17	4,543
Sep 14	@Phoenix	W	92-84	5-11	2-12	7-23	Latta-20	G. Johnson/Williams-6	6 Williams-4	Kizer-19	6,719
Sep 16	@San Antonio	W	80-70	5-11	3-12	8-23	T. Johnson-18	G. Johnson-11	Latta-4	Young-15	5,246
Sep 20	NEW YORK	W	78-66	6-11	3-12	9-23	T. Johnson-26	G. Johnson-7	T. Johnson-6 в	raxton/Pondexter/Pierson-14	5,661
Sep 22	@New York	L	74-91	6-11	3-13	9-24	Latta-16	Tied with 4	Latta-6	Pierson-19	8,508
Sep 23	@Indiana	L	58-91	6-11	3-14	9-25	Latta-16	G. Johnson-11	Latta-4	Phillips-21	9,225



	RECORD	HOME	ROAD	от
All Games	3-31	2-15	1-16	0-1
vs. Eastern	2-10	1-5	1-5	0-0
vs. Western	1-21	1-10	0-11	0-1

BY MONTH - F	REGULAR SEASON	WIN	I-LOSE STRE	AKS
June	1-9	OVERALL	HOME	ROAD
July	0-8	Win - 2	Win - 1	Win - 1
August	2-8	Loss - 20	Loss - 11	Loss - 13
September	0-5			

PLAYER STATISTICS

OFAG					FIE	LD GO/	ALS		3-POIN	T FG	FI	REE THI	ROWS	F	REBOU	NDS							
0 0	PLAYER	G	GS	MP	FG	FGA	FG%	3P	3PA	3P%	FT	FTA	FT%	ORB	DRB	TRB	AST	STL	BLK	тоу	PF	PTS	
	Tiffany Jackson-Jones	34	32	33.9	4.4	9.7	.456	0.0	0.0	.000	3.6	4.6	.776	2.9	5.5	8.4	2.0	1.2	0.6	2.8	2.8	12.4	
	Ivory Latta	24	24	28.5	4.6	11.1	.414	1.4	4.0	.351	1.6	2.0	.830	0.4	1.6	2.0	3.2	1.2	0.1	2.9	2.4	12.2	
202	Liz Cambage 33	11	20.0	4.1	7.9	.511	0.0	0.2	.000	3.4	4.3	.794	1.6	3.1	4.7	0.5	0.8	0.9	2.4	2.9	11.5		
	Sheryl Swoopes	33	28	26.6	3.1	7.7	.398	0.9	2.8	.319	1.2	1.4	.870	0.6	3.5	4.1	2.3	0.8	0.3	1.4	1.4	8.2	
5	Kayla Pedersen	33	20	23.8	2.4	6.0	.402	0.7	2.1	.324	1.3	1.6	.796	0.8	2.9	3.6	1.8	1.1	0.4	1.3	2.4	6.8	
	Amber Holt	26	24	25.6	2.3	7.8	.302	0.6	2.7	.214	1.5	1.6	.905	1.1	2.0	3.1	2.4	0.7	0.1	1.3	2.2	6.7	
	Jennifer Lacy	34	18	19.2	2.4	6.0	.402	0.8	2.4	.350	0.6	0.9	.700	0.9	1.8	2.6	1.0	0.6	0.5	1.5	2.5	6.3	
	Doneeka Lewis	5	2	20.2	2.4	8.6	.279	1.4	5.2	.269	0.0	0.0		0.6	1.6	2.2	2.8	0.8	0.2	2.6	1.4	6.2	
E A M	Andrea Riley	33	10	19.0	1.9	6.2	.314	0.7	3.4	.214	1.4	1.7	.855	0.2	1.0	1.2	1.8	1.0	0.1	2.0	2.3	6.0	
	Chasity Reed	11	1	13.2	1.5	4.2	.370	0.0	0.1	.000	0.4	0.5	.667	0.2	1.7	1.9	0.7	0.3	0.1	1.1	2.4	3.5	
	Karima Christmas	17	0	9.8	1.0	2.7	.370	0.2	1.0	.235	0.9	1.2	.800	0.6	0.5	1.2	0.4	0.4	0.2	0.9	1.1	3.2	
Y	Miranda Ayim	3	0	14.0	1.3	3.0	.444	0.0	0.0		0.0	0.7	.000	1.3	1.0	2.3	0.7	0.7	0.3	1.3	2.3	2.7	
AV IN E	Betty Lennox	9	0	6.1	0.4	2.6	.174	0.4	1.9	.235	0.6	0.7	.833	0.2	0.7	0.9	0.6	0.2	0.0	0.7	0.8	1.9	
	Abi Olajuwon	16	0	6.2	0.4	1.6	.269	0.0	0.0		0.1	0.1	1.000	0.2	0.6	0.8	0.1	0.0	0.1	0.3	0.6	1.0	
	Marion Jones	14	0	6.5	0.3	1.5	.190	0.0	0.3	.000	0.1	0.3	.500	0.3	0.1	0.4	0.2	0.5	0.1	0.4	0.8	0.7	
0	Jacinta Monroe	4	0	5.3	0.0	1.0	.000	0.0	0.0		0.0	0.0		0.5	0.5	1.0	0.3	0.0	0.0	0.5	0.8	0.0	
	SHOCK		34	6825	848	2140	.396	167	589	.284	490	611	.802	303	740	1043	491	251	106	582	681	69.2	
	OPPONENTS		34	6825	1046	2159	.484	187	472	.396	512	679	.754	282	828	1110	608	292	139	485	590	82.1	

	SINGLE-G	GAME	HIGH	s					AVEF	RAGE F	PER GA	AME		-	A	VERAGE	PER 4		IUTES -			
	PLAYER	MIN	REB	AST	ST	то	BL	PTS	MIN	REB	AST	STL	то	BLK	PTS	REB	AST	PF	STL	то	BLK	PTS
	Tiffany Jackson-Jone	es 43	17	6	4	10	3	27	33.9	8.4	2.0	1.18	2.8	0.62	12.4	9.9	2.4	3.3	1.39	3.3	0.73	14.7
AR	Ivory Latta	36	6	7	3	7	1	26	28.5	2.0	3.2	1.21	2.9	0.08	12.2	2.8	4.5	3.3	1.70	4.0	0.12	17.1
	Liz Cambage	34	15	3	3	6	3	24	20.0	4.7	0.5	0.85	2.4	0.88	11.5	9.5	1.0	5.8	1.70	4.8	1.76	23.1
	Sheryl Swoopes	42	9	6	3	5	2	22	26.6	4.1	2.3	0.76	1.4	0.27	8.2	6.2	3.5	2.1	1.14	2.0	0.41	12.3
MM	Kayla Pedersen	40	9	7	4	4	2	18	23.8	3.6	1.8	1.06	1.3	0.36	6.8	6.1	3.0	4.0	1.79	2.1	0.61	11.5
	Amber Holt	38	8	7	4	3	1	18	25.6	3.1	2.4	0.69	1.3	0.12	6.7	4.8	3.7	3.4	1.08	2.0	0.18	10.5
	Jennifer Lacy	34	8	5	2	6	3	18	19.2	2.6	1.0	0.59	1.5	0.50	6.3	5.5	2.1	5.3	1.23	3.1	1.04	13.0
	Doneeka Lewis	30	6	9	2	5	1	11	20.2	2.2	2.8	0.80	2.6	0.20	6.2	4.4	5.5	2.8	1.58	5.1	0.40	12.3
UNS	Andrea Riley	39	7	6	5	6	1	20	19.0	1.2	1.8	0.97	2.0	0.09	6.0	2.4	3.7	4.9	2.04	4.3	0.19	12.7
P	Chasity Reed	34	5	4	2	3	1	10	13.2	1.9	0.7	0.27	1.1	0.09	3.5	5.8	2.2	7.2	0.83	3.3	0.28	10.5
х	Karima Christmas	26	4	1	2	2	1	12	9.8	1.2	0.4	0.35	0.9	0.18	3.2	4.8	1.4	4.6	1.45	3.9	0.72	13.0
	Miranda Ayim	19	5	1	1	2	1	4	14.0	2.3	0.7	0.67	1.3	0.33	2.7	6.7	1.9	6.7	1.90	3.8	0.95	7.6
	Betty Lennox	10	3	2	2	2	0	5	6.1	0.9	0.6	0.22	0.7	0.00	1.9	5.8	3.6	5.1	1.45	4.4	0.00	12.4
Y N	Abi Olajuwon	19	2	1	0	2	1	4	6.2	0.8	0.1	0.00	0.3	0.13	1.0	4.8	0.8	3.6	0.00	2.0	0.81	6.5
	Marion Jones	11	2	1	2	2	1	6	6.5	0.4	0.2	0.50	0.4	0.14	0.7	2.6	1.3	4.8	3.08	2.2	0.88	4.4
	Jacinta Monroe	7	2	1	0	1	0	0	5.3	1.0	0.3	0.00	0.5	0.00	0.0	7.6	1.9	5.7	0.00	3.8	0.00	0.0
	SHOCK	225	40	22	12	28	7	94	200.7	30.7	14.4	7.38	17.1	3.12	69.2	30.6	14.4	20.0	7.36	17.1	3.11	69.0
	OPPONENTS	225	44	28	15	22	11	102	200.7	32.6	17.9	8.59	14.3	4.09	82.1	32.5	17.8	17.3	8.56	14.2	4.07	81.8

BASKETBAL OPERATIONS

ORGANIZATION

2018 SEAS 0N

ARLINGTON

IN GAME

YEAR-BY-YEAR RESULTS | 2011 | TULSA SHOCK



ORGANIZATION

GAME-BY-GAME RESULTS - 2011

DeponentV/LResultsHomeRodeTotalHigh ScoringHigh ReboundsHigh AsbartsOpp-ScoringAttJun 4@San AntonioL7.330.00.10.1Cambage-16Cambage-13Cambage-13JackSon-Jones-4Young-207.733Jun 10SAN ANTONIOL6.5-750.00.20.03Cambage-16Cambage-16Skono-Jones-10Hodges-107.733Jun 12@ConnecticutL7.9200.10.40.4Latta-26Pedersen-7Skono-Jones-10Hodges-106.024Jun 12@IndinanL7.4221.10.41.5Latkson-Jones-10Pedersen-7Colemar/Langhorn-124.024Jun 21SKATTLEL7.7531.10.41.5Lackson-Jones-20Jackson-Jones-10Pedersen-9Colemar/Langhorn-124.024Jun 21SKATTLEL7.7521.10.41.5Cakson-Jones-10Pedersen-9Latta-7Vaughn-244.622Jun 20@WashingtonL82.941.30.41.5Cakson-Jones-10Pedersen-9Latta-7Vaughn-244.622Jun 30MINNESOTAL7.831.30.51.8Cambage-15Cambage-15Jackson-Jones-10Padersen-9Latta-7Jackson-Jones-1Jackson-Jones-1Jackson-Jones-1Jackson-Jones-1Jackson-Jones-1Jackson-Jones-1Jackson-Jones-1Jackson-Jones-1Jackson-Jones-1Jackson-Jones-1Jackson-Jones-1<							-					
Jun 7 GMinnesota L 65-75 0-0 0-2 0-2 Cambage-16 Cambage-15 Jackson-Jones-3 Brunson-17 7.13 Jun 10 SAN ANTON0 L 62-33 0-1 0-2 0-3 Cambage/Pedersen-12 Pedersen-7 Swoopes-4 Hodges-19 6,500 Jun 14 @Indiana L 74-82 0-4 Latta-19 Jackson-Jones-30 Pedersen-7 Colman/Langhorme-12 4,423 Jun 13 WASHINGTON W 77-59 1-1 0-4 1-5 Latta-20 Jackson-Jones-9 Pedersen-7 Colman/Langhorme-12 4,423 Jun 21 SEATTLE L 77-82 1-1 0-4 1-5 Latta-20 Jackson-Jones-6 Latta-7 Vaughn-24 4,682 Jun 20 Washington L 82-94 1-6 1-7 Cambage-19 Pedersen-7 Latta-5 Langhorne-23 10,675 Jun 30 MINNESOTA L 71-10 1-1 Jackson-Jones-11 Jackson-Jones-5 Fowles-21<	Date	Opponent	W/L	Results	Home	Road	Total	High Scoring	High Rebounds	High Assists	Opp. Scoring	Att.
Jun 10 SAN ANTONIO L 6.2-93 0-1 0-2 0-3 Cambage/Pedersen-12 Pedersen-7 Swoopes-4 Hodges-19 7,509 Jun 12 @Connecticut L 7.9-90 0-1 0-3 0-4 Latta-26 Pedersen-5 Pedersen-5 Charles-19 6,204 Jun 14 @RASINGTON W 77.59 1-1 0-4 1-5 Latta-21 Jackson-Jones-10 Pedersen-7 Coleman/Langtorne-12 4,423 Jun 21 SEATTLE L 77.82 1-2 0-4 1-6 Jackson-Jones-20 Jackson-Jones-6 Latta-7 Vaughn-24 4,612 Jun 23 NEW YORK L 82-94 1-3 0-4 1-7 Cambage-12 Carbos-10 Pedersen-7 Latta-7	Jun 4	@San Antonio	L	73-93	0-0	0-1	0-1	Cambage-18	Cambage-10	Jackson-Jones-4	Young-20	12,406
Jun 12@ConnecticutL79-900-10-30-4Latta-26Pedersen-8Pedersen-5Charles-196,200Jun 14@IndianL74.820-10-40-5Latta-19Jackson-Jones-10Latta-5Douglas-226,024Jun 13SEATTIEL77.821-20-41-5Latta-20Jackson-Jones-10Pedersen-4Bird-214,262Jun 24SEATTIEL77.821-20-41-6Jackson-Jones-20Jackson-Jones-50Latta-7Vaughn-244,662Jun 26@WashingtonL63-831-30-51-8Cambage-15Cambage-7Latta-5Latta-6Langhorne-231,070Jun 30MINKESOTAL71.001-40.51-9Latta-13Lacy-7Pedersen-7Riley-5Tavais-174,081Jul 13@ChicagoL78.021-50-61-11Jackson-Jones-10Holt-5Tolver-255,034Jul 14@PhoenixL63.701-60.71-13Riley-15Jackson-Jones-10Holt-5Tolver-255,034Jul 15LOS ANGELESL77.881-60.71-13Rathes-16Jackson-Jones-10Holt-5Tolver-255,034Jul 14@New YorkL5.761-70-81-16Cambage-16Jackson-Jones-10Holt-6Tolwer-548,004Jul 15LOS ANGELESL7.781-60.71-13	Jun 7	@Minnesota	L	65-75	0-0	0-2	0-2	Cambage-16	Cambage-15	Jackson-Jones-3	Brunson-17	7,713
Jun 14 @Indiana L 74-82 0-1 0-4 0-5 Latta-19 Jackson-Jones-11 Latta-5 Douglas-22 6,024 Jun 18 WASHINGTON W 77-59 1-1 0-4 1-5 Latta-22 Jackson-Jones-9 Pedersen-7 Coleman/Langhtome-12 4,423 Jun 21 SEATTLE L 77-82 1-2 0-4 1-6 Jackson-Jones-20 Jackson-Jones-6 Latta-7 Vaughn-24 4,682 Jun 26 @Washington L 63-83 1-3 0-5 1-8 Cambage-15 Cambage-7 Latta-5 Langhorne-23 10,675 Jun 30 MINNESOTA L 71-101 1-4 0-5 1-9 Latta-13 Lacy-7 Pedersen-7 Riley-5 Tavarsi-17 4,081 Jul 10 @Phoenix L 63-102 1-5 0-7 1-12 Lacy-13 Jackson-Jones-10 Holt-5 Tavarsi-17 4,081 Jul 13 @Chicago L 74-79 1-6 0-7	Jun 10	SAN ANTONIO	L	62-93	0-1	0-2	0-3	Cambage/Pedersen-1	2 Pedersen-7	Swoopes-4	Hodges-19	7,509
Jun 18 WASHINGTON W 77-59 1-1 0-4 1-5 Latta-22 Jackson-Jones-30 Pedersen-7 Colemar/Langhorne-12 4,423 Jun 21 SEATTLE L 77-82 1-2 0-4 1-6 Jackson-Jones-20 Jackson-Jones-70 Pedersen-4 Bird-21 4,612 Jun 26 @Washington L 63-83 3-3 0-5 1-8 Cambage-22 Jackson-Jones-60 Latta-7 Vaghn-24 4,682 Jun 26 @Washington L 63-83 1-5 0-5 1-8 Cambage-19 Pedersen-9 Latta-5 Langhorne-21 3,700 Jul 10 @Phoenix L 78-86 1-5 0-7 1-12 Lacy-13 Jackson-Jones-11 Jackson-Jones-5 Fowles-21 13,838 Jul 17 @New York L 57-88 1-6 0-8 1-14 Jackson-Jones-11 Holt-4 Pondester-18 6,33 Jul 17 @New York L 57-88 1-6 0-8 1-16	Jun 12	@Connecticut	L	79-90	0-1	0-3	0-4	Latta-26	Pedersen-8	Pedersen-5	Charles-19	6,520
Jun 21 SEATTLE L 77-82 1-2 0-4 1-6 Jackson-Jones-20 Jackson-Jones-60 Pedersen-4 Bird-21 4,612 Jun 23 NEW YORK L 82-94 1-3 0-4 1-7 Cambage-12 Jackson-Jones-6 Latta-7 Vaughn-24 4,682 Jun 20 MINNESOTA L 63-83 1-3 0-5 1-8 Cambage-19 Cambage-7 Latta-7 Vaughn-24 4,682 Jun 30 MINNESOTA L 63-66 1-5 0-5 1-10 Cambage-19 Pedersen-7 Reley-5 Taurasi 17 4,081 Jul 13 @Chicago L 64-72 1-5 0-7 1-12 Lacy-13 Jackson-Jones-10 Holt-5 Tolyor-18 76,06 Jul 13 @Chicago L 54-72 1-6 0-7 1-12 Lacy-13 Jackson-Jones-11 Holt-5 Tolyor-18 50,34 Jul 12 @Nt York L 57.84 1-6 8.8 1-6 Lacy-13	Jun 14	@Indiana	L	74- 82	0-1	0-4	0-5	Latta-19	Jackson-Jones-11	Latta-5	Douglas-22	6,024
Jun 23 NEW YORK L 82-94 1-3 0-4 1-7 Cambage-22 Jackson-Jones-6 Latta-7 Vaughn-24 4,682 Jun 26 @Washington L 63-83 1-3 0-5 1.8 Cambage-15 Cambage-7 Latta-5 Langhorne-23 10,675 Jun 30 MINNESOTA L 71-101 1-4 0-5 1-9 Latta-13 Lacy-7 Pedersen-5 Whalen-21 3,970 Jul 8 PHOENIX L 63-62 1-5 0-6 1-11 Jackson-Jones-19 Pedersen-7 Riley-5 Taylor-18 7,696 Jul 15 LOS ANGELIS L 74-79 1-6 0-7 1-12 Lacy-13 Jackson-Jones-10 Holt-5 Tolylor-18 7,693 Jul 26 ATLANTA L 68-76 1-7 0-8 1-15 Cambage-16 Jackson-Jones-10 Swoope/Jackson-Jones-30 Backson-Jones-30 Backson-Jones-30 Jackson-Jones-30 Jackson-Jones-30 Jackson-Jones-30 Jackson-Jones-30 Jackson-Jones-	Jun 18	WASHINGTON	W	77- 59	1-1	0-4	1-5	Latta-22	Jackson-Jones-9	Pedersen-7	Coleman/Langhorne-12	4,423
Jun 26 @Washington L 63-83 1-3 0-5 1-8 Cambage-15 Cambage-7 Latta-5 Latta-5 Lattgorne-23 10,775 Jun 30 MINNESOTA L 71-101 1-4 0-5 1-9 Latta-13 Lacy-7 Pedersen-5 Whalen-21 3,970 Jul 13 @Chicago L 54-72 1-5 0-6 1-11 Jackson-Jones-19 Pedersen-7 Riley-5 Taylor-18 7,696 Jul 13 @Chicago L 54-72 1-5 0-7 1-12 Lacy-13 Jackson-Jones-11 Jackson-Jones-5 Fowles-21 1,383 Jul 17 @New York L 57.88 1-6 0-7 1-13 Riley-15 Jackson-Jones-11 Holt-5 Fowles-14 4,012 Jul 28 CHICAGO L 57-64 1-7 0-8 1-17 Jackson-Jones-16 Swoopes/Jackson-Jones-3 Davenport-17 5,034 Jul 20 SEATTLE L 72.89 1-9 1-7 Jackson-J	Jun 21	SEATTLE	L	77- 82	1-2	0-4	1-6	Jackson-Jones-20	Jackson-Jones-10	Pedersen-4	Bird-21	4,612
Jun 30 MINNESOTA L 71-101 1-4 0-5 1-9 Lata-13 Lacy-7 Pedersen-5 Whalen-21 3,970 Jul 8 PHOENIX L 78-86 1-5 0-5 1-10 Cambage-19 Pedersen-9 Lewis-9 Taurasi-17 4,081 Jul 10 @Phoenix L 63-102 1-5 0-6 1-11 Jackson-Jones-19 Pedersen-7 Riley-5 Taylor-18 7,696 Jul 13 @Chicago L 54-72 1-5 0-7 1-12 Lacy-13 Jackson-Jones-10 Holt-5 Toliver-25 5,034 Jul 17 @New York L 57-88 1-6 0-8 1-14 Jackson-Jones-17 Jackson-Jones-17 Money Jackson-Jones-17 Money Jackson-Jones-17 Money Jackson-Jones-17 Money Jackson-Jones-34 Holt-5 Fowles-14 4,012 Jul 26 ATLANTA L 68-76 1-7 0-8 1-17 Jackson-Jones-16 Swoopes-8 Lacy-5 Bird-29 5,067 Jul 30 SEATTLE L 68-75 1-10 0-8 1-18 Lacy/Jacks	Jun 23	NEW YORK	L	82-94	1-3	0-4	1-7	Cambage-22	Jackson-Jones-6	Latta-7	Vaughn-24	4,682
Jul 8 PHOENIX L 78-86 1-5 0-5 1-10 Cambage-19 Pedersen-9 Lewis-9 Taurasi-17 A081 Jul 10 @Phoenix L 63-102 1-5 0-6 1-11 Jackson-Jones-19 Pedersen-7 Riley-5 Taylor.18 7,696 Jul 13 @Chicago L 54-72 1-5 0-7 1-12 Lacy-13 Jackson-Jones-11 Jackson-Jones-55 Fowles-21 13,838 Jul 17 @New York L 67-78 1-6 0-7 1-13 Riley-15 Jackson-Jones-11 Holt-5 Toplor.48 6,737 3,435 Jul 26 ATLANTA L 68-76 1-7 0-8 1-15 Cambage-16 Jackson-Jones-17 Woopes/Jackson-Jones/Jau-3 McCoughtry-37 3,435 Jul 30 SEATTLE L 72-89 1-9 0-8 1-17 Jackson-Jones-16 Swoopes/Jackson-Jones/Jau-3 Jackson-Jones/Jau-3 Jackson-Jones/Jau-3 Jackson-Jones/Jau-3 Jackson-Jones/Jau-3 Jackson-Jones/Jau-3 J	Jun 26	@Washington	L	63-83	1-3	0-5	1-8	Cambage-15	Cambage-7	Latta-5	Langhorne-23	10,675
Jul 10 @Phoenix L 63-102 1-5 0-6 1-11 Jackson-Jones-19 Pedersen-7 Riley-5 Taylor-18 <	Jun 30	MINNESOTA	L	71-101	1-4	0-5	1-9	Latta-13	Lacy-7	Pedersen-5	Whalen-21	3,970
Jul 13 @Chicago L 54-72 1-5 0-7 1-12 Lacy-13 Jackson-Jones-11 Jackson-Jones-5 Fowles-21 1,3838 Jul 15 LOS ANGELES L 74-79 1-6 0-7 1-13 Riley-15 Jackson-Jones-10 Holt-5 Toliver-25 5,034 Jul 26 ATLANTA L 68-76 1-7 0-8 1-15 Cambage-16 Jackson-Jones-17 Swooper/Jackson-Jones/Jatks3 MCCoughtry-37 3,435 Jul 26 ATLANTA L 68-76 1-7 0-8 1-16 Latta-20 Jackson-Jones-17 Swooper/Jackson-Jones/Jatk3 MCCoughtry-37 3,435 Jul 30 SEATTLE L 72-89 1-9 0-8 1-17 Jackson-Jones-18 Backson-Jones-8 Jackson-Jones-3 Davenport-17 5,013 Aug 5 INDIANA L 65-85 1-10 0-8 1-17 Jackson-Jones-10 Cambage/Riley-3 Young-20 8,255 Aug 1 @Seattle L 66-71 1-10	Jul 8	PHOENIX	L	78-86	1-5	0-5	1-10	Cambage-19	Pedersen-9	Lewis-9	Taurasi-17	4,081
Jul 15 LOS ANGELES L 74-79 1-6 0-7 1-13 Riley-15 Jackson-Jones-10 Holt-5 Toliver-25 5,034 Jul 17 @New York L 57-88 1-6 0-8 1-14 Jackson-Jones-17 Jackson-Jones-11 Holt-4 Pondexter-18 6,735 Jul 26 ATLANTA L 68-76 1-7 0-8 1-15 Cambage-16 Jackson-Jones-14 Holt-5 Fowles-14 4,012 Jul 30 SEATTLE L 72-89 1-9 0-8 1-17 Jackson-Jones-14 Holt-5 Fowles-14 4,012 Jul 30 SEATTLE L 72-89 1-9 0-8 1-17 Jackson-Jones-12 Lacy/Jackson-Jones-8 Jackson-Jones-3 Davenport-17 5,013 Aug 5 INDIANA L 65-85 1-10 0-9 1-19 Jackson-Jones-10 Cambage/All Cambage-10 Swoopes-4 Penichero-2 8,235 Aug 1 @Stan Antonio L 63-77 1-10 0-12 <t< td=""><td>Jul 10</td><td>@Phoenix</td><td>L</td><td>63-102</td><td>1-5</td><td>0-6</td><td>1-11</td><td>Jackson-Jones-19</td><td>Pedersen-7</td><td>Riley-5</td><td>Taylor-18</td><td>7,696</td></t<>	Jul 10	@Phoenix	L	63-102	1-5	0-6	1-11	Jackson-Jones-19	Pedersen-7	Riley-5	Taylor-18	7,696
Jul 17@New YorkL57.881-60-81-14Jackson-Jones-17Jackson-Jones-11Holt-4Pondexter-186,735Jul 26ATLANTAL68.761-70-81-15Cambage-16Jackson-Jones-17Swoopes/Jackson-Jones/Jatta-3MCCoughtry-373,435Jul 28CHICAGOL55.641-80-81-16Latta-20Jackson-Jones-14Holt-5Fowles-144,012Jul 30SEATTLEL72.891-90-81-17Jackson-Jones-16Swoopes-8Lacy-5Bird-295,067Aug 5INDIANAL65.851-100-81-18Lacy/Jackson-Jones-2Lacy/Jackson-Jones-8Jackson-Jones-3Davenport-175,013Aug 6@San AntonioL64.721-100-91-19Jackson-Jones-27LacyJackson-Jones-8Jackson-Jones-3Davenport-175,013Aug 6@San AntonioL66.771-100-101-20Jackson-Jones-12LacyJackson-Jones-8Jackson-Jones-4Pencheiro-238,275Aug 1@SeattleL63.771-100-111-21Cambage-24Cambage-10Swoopes-3Little-196,503Aug 14@MinnesotaL54.821-100-121-22Swoopes-17Jackson-Jones-11Latta-6Parker-236,012Aug 24@MinnesotaL57.731-110-121-23Swoopes-17Jackson-Jones-11Latta-6Parker-236,012	Jul 13	@Chicago	L	54-72	1-5	0-7	1-12	Lacy-13	Jackson-Jones-11	Jackson-Jones-5	Fowles-21	13,838
Jul 26 ATLANTA L 68-76 1-7 0-8 1-15 Cambage-16 Jackson-Jones-17 swoopes/Jackson-Jones/Latta-3 McCoughtry-37 3,435 Jul 28 CHICAGO L 55-64 1-8 0-8 1-16 Latta-20 Jackson-Jones-14 Holt-5 Fowles-14 4,012 Jul 30 SEATTLE L 72-89 1-9 0-8 1-17 Jackson-Jones-16 Swoopes-8 Lacy-5 Bird-29 5,067 Aug 5 INDIANA L 65-85 1-10 0-8 1-18 Lacy/Jackson-Jones-12 Lacy/Jackson-Jones-3 Davenport-17 5,013 Aug 6 @San Antonio L 64-72 1-10 0-9 1-19 Jackson-Jones-27 Jackson-Jones-10 Cambage/Riley-3 Young-20 8,273 Aug 1 @Seattle L 66-71 1-10 0-11 1-21 Cambage-24 Cambage-10 Swoopes-3 Little-19 6,503 Aug 11 @Seattle L 67-73 1-11 0-12 1-22 Swoopes-17 Jackson-Jones-11 Latta-6 Parker-23 6,012	Jul 15	LOS ANGELES	L	74- 79	1-6	0-7	1-13	Riley-15	Jackson-Jones-10	Holt-5	Toliver-25	5,034
Jul 28CHICAGOL55 641.80.81.16Latta-20Jackson-Jones-14Holt-5Fowles-144,012Jul 30SEATTLEL72.891.90.81.17Jackson-Jones-16Swoopes-8Lacy-5Bird-295,067Aug 5INDIANAL65.851.100.81.18Lacy/Jackson-Jones-12Jackson-Jones-18Jackson-Jones-9Jackson-Jones-9Jackson-Jones-19Jackson-Jones-10Cambage/Riley-3Voung-208,273Aug 9@Los AngelesL66.711.000.101.20Jackson-Jones-12Jackson-Jones-10Swoopes-4Penicheiro-238,255Aug 14@MinnesotaL63.771.100.111.21Cambage-24Cambage-10Swoopes-3Little-196,303Aug 14@MinnesotaL54.821.100.121.22Swoopes-3Cambage-50Swoopes-3Augustus-168,388Aug 21LOS ANGELESL67.731.110.121.23Swoopes-17Jackson-Jones-11Latta-6Parker-236,014Aug 23@SeattleL67.731.110.121.23Swoopes-1Jackson-Jones-11Latta-6Augustus-168,383Aug 24@Los AngelesL57.741.120.121.24Holt-18Jackson-Jones-10Latta-7Millin-Jones-10Augustus-168,393Aug 25@SeattleGLos AngelesL57.741.120.133.25Swoopes	Jul 17	@New York	L	57-88	1-6	0-8	1-14	Jackson-Jones-17	Jackson-Jones-11	Holt-4	Pondexter-18	6,735
Jul 30SEATTLEL72-891-90-81-17Jackson-Jones-16Swoopes-8Lacy-5Bird-29SyodpAug 5INDIANAL65-851-100-81-18Lacy/Jackson-Jones-12Lacy/Jackson-Jones-30Dackson-Jones-3Davenport-175,013Aug 6@San AntonioL64-721-100-91-19Jackson-Jones-12Lacy/Jackson-Jones-10Cambage/Riley-3Young-208,273Aug 9@Los AngelesL66-711-100-101-20Jackson-Jones-18Holt-6Swoopes-4Penicheiro-238,255Aug 14@MinnesotaL54-821-100-111-21Cambage-24Cambage-10Swoopes-3Little-196,503Aug 14@MinnesotaL54-821-100-121-22Swoopes-9Cambage-10Swoopes-3Augustus-168,388Aug 21LOS ANGELESL67-731-110-121-23Swoopes-17Jackson-Jones-10Latta-6Parker-236,012Aug 23MINNESOTAL72-781-120-121-23Swoopes-17Jackson-Jones-10Latta-6Parker-236,012Aug 25@SeattleL57-741-120-131-25Jackson-Jones-20Jackson-Jones-10Latta-6Parker-238,979Aug 26@Los AngelesW77-751-121-133-25Swoopes-22Jackson-Jones-11Holt-7Milton-Jones-248,979Aug 26<	Jul 26	ATLANTA	L	68-76	1-7	0-8	1-15	Cambage-16	Jackson-Jones-17	Swoopes/Jackson-Jones/Lat	a-3 McCoughtry-37	3,435
Aug 5INDIANAL65-851-100-81-18LacyJackson-Jones-12LacyJackson-Jones-8Jackson-Jones-3Davenport-175,013Aug 6@San AntonioL64-721-100-91-19Jackson-Jones-27Jackson-Jones-10Cambage/Riley-3Young-208,273Aug 9@Los AngelesL66-711-100-101-20Jackson-Jones-18Holt-6Swoopes-4Penicheiro-238,253Aug 11@SeattleL63-771-100-111-21Cambage-24Cambage-10Swoopes-3Augustus-168,388Aug 21LOS ANGELESL67-731-110-121-22Swoopes-17Jackson-Jones-11Latta-6Parker-236,012Aug 23MINNESOTAL72-781-120-121-22Swoopes-17Jackson-Jones-10Latta-7McWilliams-Frank-13,750Aug 25@SeattleL67-731-110-121-23Swoopes-17Jackson-Jones-10Latta-7McWilliams-Frank-13,750Aug 26@Los AngelesL57-741-120-131-25Jackson-Jones-20Jackson-Jones-10Latta-7McWilliams-Frank-16,887Aug 26@Los AngelesW77-751-121-132-25Jackson-Jones-20Jackson-Jones-11Holt-7Milton-Jones-248,997Aug 28CONNECTICUTW83-722-141-133-25Swoopes-22Jackson-Jones-12Latta-6Charles-21 <td>Jul 28</td> <td>CHICAGO</td> <td>L</td> <td>55-64</td> <td>1-8</td> <td>0-8</td> <td>1-16</td> <td>Latta-20</td> <td>Jackson-Jones-14</td> <td>Holt-5</td> <td>Fowles-14</td> <td>4,012</td>	Jul 28	CHICAGO	L	55-64	1-8	0-8	1-16	Latta-20	Jackson-Jones-14	Holt-5	Fowles-14	4,012
Aug6@San AntonioL64-721-100-91-19Jackson-Jones-27Jackson-Jones-10Cambage/Riley-3Your 208,273Aug 9@Los AngelesL66-711-100-101-20Jackson-Jones-18Holt-6Swoopes-4Penicheiro-238,255Aug 11@SeattleL63-771-100-111-21Cambage-24Cambage-10Swoopes-3Little-196,503Aug 14@MinnesotaL54-821-100-121-22Swoopes-9Cambage-5Swoopes-3Augustus-168,388Aug 21LOS ANGELESL67-731-110-121-23Swoopes-17Jackson-Jones-11Latta-6Parker-236,012Aug 23MINNESOTAL72-781-120-121-24Holt-18Jackson-Jones-10Latta-7McWilliams-Frank-13,750Aug 25@SeattleL57-741-120-131-25Jackson-Jones/Swoopes-12Jackson-Jones-9Latta-7McWilliams-Frank-16,887Aug 26@Los AngelesW77-751-121-132-25Jackson-Jones-20Jackson-Jones-11Holt-7Milton-Jones-248,997Aug 28CONNECTICUTW83-722-121-133-25Swoopes-22Jackson-Jones-11Holt-7Milton-Jones-248,997Aug 29PHOENIXL72-782-141-133-26Cambage-16Pedersen-7Latta-6Bonner-253,590S	Jul 30	SEATTLE	L	72- 89	1-9	0-8	1-17	Jackson-Jones-16	Swoopes-8	Lacy-5	Bird-29	5,067
Aug 9@Los AngelesL66-711-100-101-20Jackson-Jones-18Holt-6Swoopes-4Penicheiro-238,255Aug 11@SeattleL63-771-100-111-21Cambage-24Cambage-10Swoopes-3Little-196,503Aug 14@MinnesotaL54-821-100-121-22Swoopes-9Cambage-5Swoopes-3Augustus-168,388Aug 21LOS ANGELESL67-731-110-121-23Swoopes-17Jackson-Jones-11Latta-6Parker-236,012Aug 23MINNESOTAL72-781-120-121-24Holt-18Jackson-Jones-10Latta-7McWilliams-Frank-13,750Aug 25@SeattleL57-741-120-131-25Jackson-Jones-10Latta-7McWilliams-Frank-18,987Aug 26@Los AngelesW77-751-121-132-25Jackson-Jones-12Latta-6Charles-214,813Aug 28CONNECTICUTW83-722-121-133-25Swoopes-22Jackson-Jones-12Latta-6Charles-214,813Aug 30PHOENIXL74-962-131-33-26Cambage-16Pedersen-7Latta-6Bonner-253,590Sep 4@AtlantaL52-732-141-133-27Lacy-18Jackson-Jones-11Swoopes-6Bird-216,117Sep 4@AtlantaL52-732-141-133-27 <td< td=""><td>Aug 5</td><td>INDIANA</td><td>L</td><td>65-85</td><td>1-10</td><td>0-8</td><td>1-18</td><td>Lacy/Jackson-Jones-12</td><td>Lacy/ Jackson-Jones-</td><td>B Jackson-Jones-3</td><td>B Davenport-17</td><td>5,013</td></td<>	Aug 5	INDIANA	L	65-85	1-10	0-8	1-18	Lacy/Jackson-Jones-12	Lacy/ Jackson-Jones-	B Jackson-Jones-3	B Davenport-17	5,013
Aug 11@SeattleL63-771-100-111-21Cambage-24Cambage-10Swoopes-3Little-196,03Aug 14@MinnesotaL54-821-100-121-22Swoopes-9Cambage-5Swoopes-3Augustus-168,388Aug 21LOS ANGELESL67-731-110-121-23Swoopes-17Jackson-Jones-11Latta-6Parker-236,012Aug 23MINNESOTAL72-781-120-121-24Holt-18Jackson-Jones-10Latta-7McWilliams-Frank-13,750Aug 25@SeattleL57-741-120-131-25Jackson-Jones/Swoopes-12Jackson-Jones-9Latta/Riley-3Jackson-146,887Aug 26@Los AngelesW77-751-121-132-25Jackson-Jones-20Jackson-Jones-11Holt-7Milton-Jones-248,997Aug 30PHOENIXL74-962-131-133-25Swoopes-22Jackson-Jones-12Latta-6Charles-214,813Aug 30PHOENIXL74-962-131-133-26Cambage-16Pedrsen-7Latta-6Bonner-253,590Sep 2SEATTLEL52-732-141-133-27Lacy-18Jackson-Jones-10Swoopes-4McCoughtry-197,661Sep 4@AtlantaL52-732-141-143-28Jackson-Jones-15Jackson-Jones-10Riley-5Taurasi-218,189Sep 9@PhoenixL<	Aug 6	@San Antonio	L	64-72	1-10	0-9	1-19	Jackson-Jones-27	Jackson-Jones-10	Cambage/Riley-3	Young-20	8,273
Aug 14@MinnesotaL54-821-100-121-22Swoopes-9Cambage-5Swoopes-3Augustus-168,388Aug 21LOS ANGELESL67-731-110-121-23Swoopes-17Jackson-Jones-11Latta-6Parker-236,012Aug 23MINNESOTAL72-781-120-121-24Holt-18Jackson-Jones-10Latta-7McWilliams-Frank-13,750Aug 25@SeattleL57-741-120-131-25Jackson-Jones/Swoopes-12Jackson-Jones-9Latta/Riley-3Jackson-146,887Aug 26@Los AngelesW77-751-121-132-25Jackson-Jones-20Jackson-Jones-11Holt-7Milton-Jones-248,997Aug 30PHOENIXL74-962-131-133-25Swoopes-22Jackson-Jones-10Latta-6Bonner-253,590Sep 2SEATTLEL72-782-141-133-26Cambage-16Pedersen-7Latta-6Bonner-253,590Sep 4@AtlantaL52-732-141-133-27Lacy-18Jackson-Jones-10Swoopes-4McCoughtry-197,661Sep 8@PhoenixL76-912-141-153-29Cambage-22Jackson-Jones-10Riley-5Taurasi-218,189Sep 9@Los AngelesL73-842-141-163-30Cambage/Riley-18Jackson-Jones-9Holt-5Lavender-1910,299	Aug 9	@Los Angeles	L	66-71	1-10	0-10	1-20	Jackson-Jones-18	Holt-6	Swoopes-4	Penicheiro-23	8,255
Aug 21LOS ANGELESL67-731-110-121-23Swoopes-17Jackson-Jones-11Latta-6Parker-236,012Aug 23MINNESOTAL72-781-120-121-24Holt-18Jackson-Jones-10Latta-7McWilliams-Frank-13,750Aug 25@SeattleL57-741-120-131-25Jackson-Jones/Swoopes-12Jackson-Jones-9Latta-7McWilliams-Frank-16,887Aug 26@Los AngelesW77-751-121-132-25Jackson-Jones-20Jackson-Jones-11Holt-7Milton-Jones-248,997Aug 28CONNECTICUTW83-722-121-133-25Swoopes-22Jackson-Jones-12Latta-6Charles-214,813Aug 30PHOENIXL74-962-131-133-26Cambage-16Pedersen-7Latta-6Bonner-253,590Sep 2SEATTLEL72-782-141-133-27Lacy-18Jackson-Jones-10Swoopes-6Bird-216,117Sep 4@AtlantaL52-732-141-143-28Jackson-Jones-15Jackson-Jones-11Swoopes-4McCoughtry-197,661Sep 4@AtlantaL76-912-141-153-29Cambage-22Jackson-Jones-10Riley-5Taurasi-218,189Sep 9@Los AngelesL73-842-141-163-30Cambage/Riley-18Jackson-Jones-9Holt-5Lavender-1910,299	Aug 11	@Seattle	L	63-77	1-10	0-11	1-21	Cambage-24	Cambage-10	Swoopes-3	Little-19	6,503
Aug 23MINNESOTAL72-781-120-121-24Holt-18Jackson-Jones-10Latta-7McWilliams-Frank-13,750Aug 25@SeattleL57-741-120-131-25Jackson-Jones/Swoopes-12Jackson-Jones-99Latta-7McWilliams-Frank-16,887Aug 26@Los AngelesW77-751-121-132-25Jackson-Jones-20Jackson-Jones-11Holt-7Milton-Jones-248,997Aug 28CONNECTICUTW83-722-121-133-25Swoopes-22Jackson-Jones-12Latta-6Charles-214,813Aug 30PHOENIXL74-962-131-133-26Cambage-16Pedersen-7Latta-6Bonner-253,590Sep 2SEATTLEL72-782-141-133-27Lacy-18Jackson-Jones-10Swoopes-6Bird-216,117Sep 4@AtlantaL52-732-141-143-28Jackson-Jones-15Jackson-Jones-11Swoopes-4McCoughtry-197,661Sep 4@AtlantaL76-912-141-143-29Cambage-22Jackson-Jones-10Riley-5Taurasi-218,189Sep 9@Los AngelesL73-842-141-163-30Cambage/Riley-18Jackson-Jones-9Holt-5Lavender-1910,299	Aug 14	@Minnesota	L	54-82	1-10	0-12	1-22	Swoopes-9	Cambage-5	Swoopes-3	Augustus-16	8,388
Aug 25@SeattleL57- 741-120-131-25Jackson-Jones/Swoopes-12Jackson-Jones-9Latta/Riley-3Jackson-146,887Aug 26@Los AngelesW77- 751-121-132-25Jackson-Jones-20Jackson-Jones-11Holt-7Milton-Jones-248,997Aug 28CONNECTICUTW83- 722-121-133-25Swoopes-22Jackson-Jones-12Latta-6Charles-214,813Aug 30PHOENIXL74- 962-131-133-26Cambage-16Pedersen-7Latta-6Bonner-253,590Sep 2SEATTLEL72- 782-141-133-27Lacy-18Jackson-Jones-10Swoopes-6Bird-216,117Sep 4@AtlantaL52- 732-141-143-28Jackson-Jones-15Jackson-Jones-11Swoopes-4McCoughtry-197,661Sep 8@PhoenixL76- 912-141-153-29Cambage-22Jackson-Jones-10Riley-5Taurasi-218,189Sep 9@Los AngelesL73- 842-141-163-30Cambage/Riley-18Jackson-Jones-9Holt-5Lavender-1910,299	Aug 21	LOS ANGELES	L	67-73	1-11	0-12	1-23	Swoopes-17	Jackson-Jones-11	Latta-6	Parker-23	6,012
Aug 26@Los AngelesW77-751-121-132-25Jackson-Jones-20Jackson-Jones-11Holt-7Milton-Jones-248,997Aug 28CONNECTICUTW83-722-121-133-25Swoopes-22Jackson-Jones-12Latta-6Charles-214,813Aug 30PHOENIXL74-962-131-133-26Cambage-16Pedersen-7Latta-6Bonner-253,590Sep 2SEATTLEL72-782-141-133-27Lacy-18Jackson-Jones-10Swoopes-6Bird-216,117Sep 4@AtlantaL52-732-141-143-28Jackson-Jones-15Jackson-Jones-10Swoopes-4McCoughtry-197,661Sep 8@PhoenixL76-912-141-153-29Cambage-22Jackson-Jones-10Riley-5Taurasi-218,189Sep 9@Los AngelesL73-842-141-163-30Cambage/Riley-18Jackson-Jones-9Holt-5Lavender-1910,299	Aug 23	MINNESOTA	L	72- 78	1-12	0-12	1-24	Holt-18	Jackson-Jones-10	Latta-7	McWilliams-Frank-1	3,750
Aug 28CONNECTICUTW83-722-121-133-25Swoopes-22Jackson-Jones-12Latta-6Charles-214,813Aug 30PHOENIXL74-962-131-133-26Cambage-16Pedersen-7Latta-6Bonner-253,590Sep 2SEATTLEL72-782-141-133-27Lacy-18Jackson-Jones-10Swoopes-6Bird-216,117Sep 4@AtlantaL52-732-141-143-28Jackson-Jones-15Jackson-Jones-11Swoopes-4McCoughtry-197,661Sep 8@PhoenixL76-912-141-153-29Cambage-22Jackson-Jones-10Riley-5Taurasi-218,189Sep 9@Los AngelesL73-842-141-163-30Cambage/Riley-18Jackson-Jones-9Holt-5Lavender-1910,299	Aug 25	@Seattle	L	57- 74	1-12	0-13	1-25	Jackson-Jones/Swoopes-1	2 Jackson-Jones-9	Latta/Riley-3	Jackson-14	6,887
Aug 30PHOENIXL74-962-131-133-26Cambage-16Pedersen-7Latta-6Bonner-253,590Sep 2SEATTLEL72-782-141-133-27Lacy-18Jackson-Jones-10Swoopes-6Bird-216,117Sep 4@AtlantaL52-732-141-143-28Jackson-Jones-15Jackson-Jones-11Swoopes-4McCoughtry-197,661Sep 8@PhoenixL76-912-141-153-29Cambage-22Jackson-Jones-10Riley-5Taurasi-218,189Sep 9@Los AngelesL73-842-141-163-30Cambage/Riley-18Jackson-Jones-9Holt-5Lavender-1910,299	Aug 26	@Los Angeles	W	77-75	1-12	1-13	2-25	Jackson-Jones-20	Jackson-Jones-11	Holt-7	Milton-Jones-24	8,997
Sep 2SEATTLEL72-782-141-133-27Lacy-18Jackson-Jones-10Swoopes-6Bird-216,117Sep 4@AtlantaL52-732-141-143-28Jackson-Jones-15Jackson-Jones-11Swoopes-6McCoughtry-197,661Sep 8@PhoenixL76-912-141-153-29Cambage-22Jackson-Jones-10Riley-5Taurasi-218,189Sep 9@Los AngelesL73-842-141-163-30Cambage/Riley-18Jackson-Jones-9Holt-5Lavender-1910,299	Aug 28	CONNECTICUT	W	83-72	2-12	1-13	3-25	Swoopes-22	Jackson-Jones-12	Latta-6	Charles-21	4,813
Sep 4 @Atlanta L 52-73 2-14 1-14 3-28 Jackson-Jones-15 Jackson-Jones-11 Swoopes-4 McCoughtry-19 7,661 Sep 8 @Phoenix L 76-91 2-14 1-15 3-29 Cambage-22 Jackson-Jones-10 Riley-5 Taurasi-21 8,189 Sep 9 @Los Angeles L 73-84 2-14 1-16 3-30 Cambage/Riley-18 Jackson-Jones-9 Holt-5 Lavender-19 10,299	Aug 30	PHOENIX	L	74-96	2-13	1-13	3-26	Cambage-16	Pedersen-7	Latta-6	Bonner-25	3,590
Sep 8 @Phoenix L 76-91 2-14 1-15 3-29 Cambage-22 Jackson-Jones-10 Riley-5 Taurasi-21 8,189 Sep 9 @Los Angeles L 73-84 2-14 1-16 3-30 Cambage/Riley-18 Jackson-Jones-9 Holt-5 Lavender-19 10,299	Sep 2	SEATTLE	L	72- 78	2-14	1-13	3-27	Lacy-18	Jackson-Jones-10	Swoopes-6	Bird-21	6,117
Sep 9 @Los Angeles L 73-84 2-14 1-16 3-30 Cambage/Riley-18 Jackson-Jones-9 Holt-5 Lavender-19 10,299	Sep 4	@Atlanta	L	52-73	2-14	1-14	3-28	Jackson-Jones-15	Jackson-Jones-11	Swoopes-4	McCoughtry-19	7,661
	Sep 8	@Phoenix	L	76-91	2-14	1-15	3-29	Cambage-22	Jackson-Jones-10	Riley-5	Taurasi-21	8,189
Sep 11 SAN ANTONIO L 94-102(OT) 2-15 1-16 3-31 Swoopes/Riley-20 Jackson-Jones-9 Holt-7 Robinson-36 5,949	Sep 9	@Los Angeles	L	73-84	2-14	1-16	3-30	Cambage/Riley-18	Jackson-Jones-9	Holt-5	Lavender-19	10,299
	Sep 11	SAN ANTONIO	L	94-102(OT)	2-15	1-16	3-31	Swoopes/Riley-20	Jackson-Jones-9	Holt-7	Robinson-36	5,949

YEAR-BY-YEAR RESULTS | 2010 | TULSA SHOCK



HOME/ROAD - REGULAR SEASON

	RECORD	HOME	ROAD	от
All Games	6-28	4-13	2-15	0-1
vs. Eastern	2-10	2-4	0-6	0-0
vs. Western	4-18	2-9	2-9	0-1

BY MONTH - R	REGULAR SEASON	WIN	I-LOSE STRE	AKS
May	2-3	OVERALL	HOME	ROAD
June	1-9	Win - 2	Win - 2	Win - 2
July	0-8	Loss - 12	Loss - 9	Loss - 9
August	2-8			
September	0-5			

PLAYER STATISTICS

20					FIE	LD GO	ALS	3-	POIN	T FG	FR	EE THI	ROWS	R	EBOU	NDS							
	PLAYER	G	GS	MIN	FG	FGA	РСТ	FG	FGA	РСТ	FT	FTA	РСТ	OFF	DEF	тот	AST	PF	STL	то	BLK	PTS	AVG
S	Ivory Latta	18	16	517	78	185	.422	30	81	.370	38	49	.776	7	19	26	71	32	18	39	2	224	12.4
CORDS	Plenette Pierson	8	1	126	38	71	.535	3	7	.429	18	21	.857	6	14	20	10	17	10	13	3	97	12.1
2 2 2 2	Scholanda Dorrell	34	33	836	145	361	.402	23	76	.303	92	130	.708	29	51	80	57	93	53	86	12	405	11.9
	Shanna Zolman	30	16	639	105	260	.404	57	135	.422	24	30	.800	9	33	42	48	38	26	49	2	291	9.7
	Kara Braxton	22	16	369	90	180	.500	1	4	.250	23	36	.639	27	74	101	29	55	25	66	17	204	9.3
ORY	Amber Holt	33	9	697	98	240	.408	27	86	.314	65	81	.802	28	73	101	59	51	30	37	7	288	8.7
IST0	Jennifer Lacy	24	3	402	54	141	.383	17	44	.386	42	56	.750	26	46	72	19	56	19	34	7	167	7.0
M	Tiffany Jackson-Jones	25	17	593	69	173	.399	1	1	1.000	51	64	.797	49	95	144	34	49	34	53	8	190	7.6
ΓEΑ	Natasha Lacy	16	3	293	38	80	.475	3	12	.250	22	37	.595	5	32	37	56	30	23	38	3	101	6.3
	Alexis Hornbuckle	15	10	316	31	83	.373	10	25	.400	15	18	.833	13	39	52	40	40	23	27	10	87	5.8
	Kiesha Brown	27	8	481	56	144	.389	18	46	.391	23	28	.821	9	44	53	64	37	15	40	0	153	5.7
~	Rashanda McCants	6	4	106	14	40	.350	5	18	.278	2	5	.400	4	8	12	9	15	5	6	3	35	5.8
WNB	Chante Black	34	23	712	80	149	.537	0	0		17	49	.347	85	137	222	22	72	18	43	54	177	5.2
\leq	Nicole Ohlde	12	9	301	39	88	.443	0	0		17	22	.773	15	31	46	17	35	8	26	9	95	7.9
	Shavonte Zellous	4	1	67	5	31	.161	1	10	.100	5	6	.833	1	2	3	10	7	2	2	0	16	4.0
	Marion Jones	33	1	311	42	80	.525	2	8	.250	25	42	.595	29	24	53	19	33	18	23	7	111	3.4
S	Amanda Thompson	7	0	49	2	14	.143	0	0		7	10	.700	2	9	11	3	8	3	4	0	11	1.6
N U	Ashley Walker	2	0	9	0	3	.000	0	1	.000	0	0		0	0	0	0	3	2	2	0	0	0.0
PON	SHOCK	34	-	6825	984	2323	.424	198	554	.357	486	684	.711	344	731	1075	567	671	332	616	144	2652	78.0
9	OPPONENTS	34	-	6825	1092	2324	.470	270	688	.392	599	759	.789	383	893	1276	722	656	340	602	145	3053	89.8

			- SIN	GLE-0	GAM	E HI	GHS -			AVE	RAGE	E PER G	AME -				AVE	RAGE	PER 40	MINUT	ES	
	PLAYER	MIN	REB	AST	ST	то	BL I	PTS	MIN	REB	AST	STL	то	BLK	PTS	REB	AST	PF	STL	то	BLK	PTS
	Ivory Latta	37	6	7	3	4	1	26	28.7	1.4	3.9	1.00	2.2	0.11	12.4	2.0	5.5	2.5	1.39	3.0	0.15	17.3
	Plenette Pierson	25	4	3	4	4	3	18	15.8	2.5	1.3	1.25	1.6	0.38	12.1	6.3	3.2	5.4	3.17	4.1	0.95	30.8
	Scholanda Dorrell	33	6	4	6	6	3	21	24.6	2.4	1.7	1.56	2.5	0.35	11.9	3.8	2.7	4.4	2.54	4.1	0.57	19.4
	Shanna Zolman	33	5	4	4	5	1	21	21.3	1.4	1.6	0.87	1.6	0.07	9.7	2.6	3.0	2.4	1.63	3.1	0.13	18.2
	Kara Braxton	24	10	4	5	6	4	18	16.8	4.6	1.3	1.14	3.0	0.77	9.3	10.9	3.1	6.0	2.71	7.2	1.84	22.1
	Amber Holt	32	7	4	3	4	2	20	21.1	3.1	1.8	0.91	1.1	0.21	8.7	5.8	3.4	2.9	1.72	2.1	0.40	16.5
	Jennifer Lacy	26	6	3	3	4	2	16	16.8	3.0	0.8	0.79	1.4	0.29	7.0	7.2	1.9	5.6	1.89	3.4	0.70	16.6
	Tiffany Jackson-Jones	35	13	4	3	4	2	17	23.7	5.8	1.4	1.36	2.1	0.32	7.6	9.7	2.3	3.3	2.29	3.6	0.54	12.8
	Natasha Lacy	32	8	7	4	5	1	15	18.3	2.3	3.5	1.44	2.4	0.19	6.3	5.1	7.6	4.1	3.14	5.2	0.41	13.8
2	Alexis Hornbuckle	30	8	6	3	4	3	12	21.1	3.5	2.7	1.53	1.8	0.67	5.8	6.6	5.1	5.1	2.91	3.4	1.27	11.0
	Kiesha Brown	32	4	7	2	4	0	14	17.8	2.0	2.4	0.56	1.5	0.00	5.7	4.4	5.3	3.1	1.25	3.3	0.00	12.7
í.	Rashanda McCants	31	4	4	3	2	2	8	17.7	2.0	1.5	0.83	1.0	0.50	5.8	4.5	3.4	5.7	1.89	2.3	1.13	13.2
2	Chante Black	30	17	5	2	3	6	12	20.9	6.5	0.6	0.53	1.3	1.59	5.2	12.5	1.2	4.0	1.01	2.4	3.03	9.9
	Nicole Ohlde	37	7	3	2	5	3	16	25.1	3.8	1.4	0.67	2.2	0.75	7.9	6.1	2.3	4.7	1.06	3.5	1.20	12.6
	Shavonte Zellous	24	2	4	1	1	0	14	16.8	0.8	2.5	0.50	0.5	0.00	4.0	1.8	6.0	4.2	1.19	1.2	0.00	9.6
	Marion Jones	24	6	3	2	2	2	14	9.4	1.6	0.6	0.55	0.7	0.21	3.4	6.8	2.4	4.2	2.32	3.0	0.90	14.3
	Amanda Thompson	11	3	1	1	2	0	4	7.0	1.6	0.4	0.43	0.6	0.00	1.6	9.0	2.4	6.5	2.45	3.3	0.00	9.0
	Ashley Walker	6	0	0	2	1	0	0	4.5	0.0	0.0	1.00	1.0	0.00	0.0	0.0	0.0	13.3	8.89	8.9	0.00	0.0
	SHOCK	225	41	25	16	29	12	96	200.7	31.6	16.7	9.76	18.1	4.24	78.0	31.5	16.6	19.7	9.73	18.1	4.22	77.7
	OPPONENTS	225	57	30	22	26	12 1	123	200.7	37.5	21.2	10.00	17.7	4.26	89.8	37.4	21.2	19.2	9.96	17.6	4.25	89.5

ARLINGTON

YEAR-BY-YEAR RESULTS | 2010 | TULSA SHOCK



ORGANIZATION

BASKETBAL OPERATIONS

PLAYERS

2018 SEAS 0N

TEAM HISTORY

WNBA

OPPONENTS

ARLINGTON

GAME-BY-GAME RESULTS - 2010

DATE	OPPONENT	W/L	RESULTS	HOME	ROAD	TOTAL	HIGH SCORING	HIGH REBOUNDS	HIGH ASSISTS	OPP. SCORING	ATT.
May 15	MINNESOTA	L	74- 80	0-1	0-0	0-1	Holt-16	Black-10	N. Lacy-5	Houston-21	7,806
May 20	SAN ANTONIO	L	74-83	0-2	0-0	0-2	Braxton-15	Braxton/Holt-6	Zellous-4	Young-23	4,636
May 23	@Minnesota	W	94-82	0-2	1-0	1-2	Pierson/Zellous-14	Black-17	N. Lacy-7	Houston-23	6,822
May 25	PHOENIX	L	96-110	0-3	1-0	1-3	Holt-20	Black-12	N. Lacy-7	Taurasi-35	4,100
May 29	INDIANA	W	79- 74	1-3	1-0	2-3	Holt-16	Black-11	N. Lacy-5	Catchings-15	4,005
Jun 4	MINNESOTA	W	92-79	2-3	1-0	3-3	Dorrell-20	Black-11	N. Lacy-6	Brunson-23	4,521
Jun 5	@Chicago	L	70-95	2-3	1-1	3-4	Zolman-20	Braxton-9	N. Lacy-7	Fowles-32	4,549
Jun 11	@San Antonio	L	75-87	2-3	1-2	3-5	Braxton-14	Black-9	N. Lacy-5	Holdsclaw-19	7,076
Jun 12	@Phoenix	L	84-116	2-3	1-3	3-6	Zolman-17	Hornbuckle-8	Braxton/Zolman-4	Dupree/Taurasi-18	6,580
Jun 18	@Minnesota	L	67-78	2-3	1-4	3-7	Brown-14	Braxton-7	Zolman/N. Lacy-3	Augustus-27	6,953
Jun 19	MINNESOTA	L	78-92	2-4	1-4	3-8	Dorrell-14	Jackson-Jones-6	Hornbuckle/Dorrell-4	Wiggins-19	5,013
Jun 23	@Atlanta	L	90-96	2-4	1-5	3-9	Dorrell-17	Black-12	Brown-7	McCoughtry-29	9,598
Jun 25	NEW YORK	L	78-92	2-5	1-5	3-10	J. Lacy-16	Black-9	Hornbuckle/Dorrell-3	8 Mitchell-20	4,554
Jun 27	SEATTLE	L	72-83	2-6	1-5	3-11	Dorrell-16	Jackson-Jones-8	Brown/ Jackson-Jones-3	Jackson-24	4,865
									J. Lacy-3		
Jun 29	CONNECTICUT	L	89-101	2-7	1-5	3-12	Dorrell-19	Black-6	Brown-7	Gruda/Lawson-17	3,649
Jul 3	WASHINGTON	L	54-69	2-8	1-5	3-13	Dorrell-16	Black/ Jackson-Jone	s-5 Brown-2	Currie-17	3,516
Jul 8	@Indiana	L	72-100	2-8	1-6	3-14	Holt-18	Black-12	Black-5	Catchings-24	7,077
Jul 13	LOS ANGELES	L	71-87	2-9	1-6	3-15	Brown-14	Braxton-10	Latta-6	Thompson-24	7,073
Jul 16	@San Antonio	W	75-70	2-9	2-6	4-15	Latta-15	Braxton/Jackson-Jo	ones-5 Latta-4	Holdsclaw-20	9,298
								J. Lacy-5			
Jul 17	@Phoenix	L	88-97	2-9	2-7	4-16	Dorrell-15	Black-13	Brown-7	Taylor-29	8,564
Jul 20	@Los Angeles	L	83-86(OT)	2-9	2-8	4-17	Dorrell-19	Jackson-Jones-9	Latta-7	Milton-Jones-23	14,413
Jul 22	PHOENIX	L	91-123	2-10	2-8	4-18	Braxton-18	Jackson-Jones-9	Latta-6	Taurasi-26	3,333
Jul 25	@Seattle	L	59-75	2-10	2-9	4-19	Zolman-19	Dorrell-6	Brown/ Jackson-Jone	s-2 Jackson-16	9,686
Jul 27	ATLANTA	L	89-105	2-11	2-9	4-20	Latta-23	Ohlde-7	Latta-6	Castro Marques-23	3,800
Jul 30	SAN ANTONIO	L	85-101	2-12	2-9	4-21	Latta-19	Jackson-Jones-7	Brown-5	Hammon-22	5,203
Aug 1	@Washington	L	62-87	2-12	2-10	4-22	Jackson-Jones-14	Jackson-Jones-7	Brown-3	Currie/Smith-15	9,008
Aug 3	SEATTLE	W	84-75	3-12	2-10	5-22	Dorrell-21	Jackson-Jones-5	Latta-7	Bird-19	3,697
Aug 6	@Los Angeles	L	70- 77	3-12	2-11	5-23	Latta-16 E	Black/Jackson-Jones	-9 McCants-4	Milton-Jones-23	8,962
Aug 7	@Seattle	L	65-111	3-12	2-12	5-24	Latta-14	Jackson-Jones-6	Jackson-Jones/Jones-2	Abrosimova-20	9,686
									Latta-2		
Aug 13	@San Antonio	L	74-94	3-12	2-13	5-25	Dorrell-14	Jackson-Jones-5	Latta-5	Holdsclaw-18	10,244
Aug 14	LOS ANGELES	L	87-92	3-13	2-13	5-26	Latta-26	Jackson-Jones-13	Holt/Latta-4	Thompson-24	5,719
Aug 17	@Connecticut	L	62-90	3-13	2-14	5-27	Dorrell-18	Holt-7	Holt-3	Montgomery-22	8,828
Aug 19	@New York	L	85-95	3-13	2-15	5-28	Zolman-21	Black-9 Ja	ckson-Jones/Dorrell-	4 Powell-20	8,766
Aug 21	CHICAGO	W	84-71	4-13	2-15	6-28	Jackson-Jones/Zolman-17	Jackson-Jones-9	Latta-5	Fowles-16	6,321



	RECORD	HOME	ROAD	от
All Games	18-16	11-6	7-10	3-4
vs. Eastern	11-11	6-5	5-6	3-2
vs. Western	7-5	5-1	2-4	0-2

BY MONTH - REG	ULAR SEASON	WIN	I-LOSE STRE	AKS
June	2-5	OVERALL	HOME	ROAD
July	4-4	Win - 4	Win - 6	Win - 4
August	7-6	Loss - 4	Loss - 1	Loss - 4
September	5-1			

PLAYER STATISTICS

j	FIELD GOALS 3-POINT FG FREE THROWS REBOUNDS																						
	PLAYER	G	GS	MIN	FG	FGA	РСТ	FG	FGA	РСТ	FT	FTA	РСТ	OFF	DEF	тот	AST	PF	STL	то	BLK	PTS	AVG
	Deanna Nolan	33	33	1113	214	525	.408	40	123	.325	91	116	.784	36	105	141	116	91	44	73	10	559	16.9
	Katie Smith	27	27	894	128	294	.435	57	132	.432	56	61	.918	13	50	63	76	69	21	62	2	369	13.7
	Shavonte Zellous	34	4	802	118	297	.397	15	49	.306	155	181	.856	25	81	106	62	111	27	77	17	406	11.9
	Taj McWilliams-Frank	34	34	1032	139	283	.491	3	15	.200	51	68	.750	65	160	225	98	86	33	66	16	332	9.8
	Kara Braxton	28	2	504	106	201	.527	0	0		40	62	.645	66	101	167	41	79	19	51	18	252	9.0
	Cheryl Ford	29	29	755	97	227	.427	0	3	.000	55	100	.550	71	144	215	25	105	28	49	13	249	8.6
	Sherill Baker	1	0	11	2	3	.667	0	0		3	3	1.000	1	0	1	1	1	1	1	0	7	7.0
	Alexis Hornbuckle	32	21	850	81	213	.380	25	64	.391	26	48	.542	46	112	158	86	93	42	69	9	213	6.7
	Nikki Teasley	11	7	222	15	39	.385	10	30	.333	2	2	1.000	1	13	14	24	16	6	16	4	42	3.8
	Olayinka Sanni	31	1	298	47	98	.480	0	0		25	36	.694	27	30	57	16	56	11	30	5	119	3.8
	Crystal Kelly	11	0	84	8	22	.364	0	0		15	18	.833	6	8	14	4	16	4	11	1	31	2.8
	Kristin Haynie	20	2	161	17	40	.425	3	13	.231	7	9	.778	5	20	25	11	14	14	10	0	44	2.2
	Tanae Davis-Cain	1	0	4	1	5	.200	0	3	.000	0	1	.000	2	0	2	0	0	0	0	0	2	2.0
	Anna DeForge	7	7	113	5	18	.278	0	4	.000	0	0		6	14	20	10	7	4	7	0	10	1.4
	Barbara Farris	13	3	110	2	9	.222	0	0		13	16	.813	3	15	18	5	17	5	9	0	17	1.3
	Britany Miller	1	0	8	0	1	.000	0	0		0	0		0	0	0	0	1	1	0	0	0	0.0
	Plenette Pierson	1	0	5	0	2	.000	0	0		0	0		0	0	0	0	2	1	0	1	0	0.0
	Kelly Schumacher	1	0	10	0	0		0	0		0	0		0	0	0	0	2	0	0	1	0	0.0
	SHOCK	34	-	6975	980	2277	.430	153	436	.351	539	721	.748	373	853	1226	575	766	261	546	97	2652	78.0
	OPPONENTS	34	-	6975	902	2201	.410	208	611	.340	632	813	.777	320	781	1101	524	716	279	531	110	2644	77.8

	SINGLE-GAME HIGHS						AV	ERAG	E PER G	SAME				AVI	ERAGE	PER 40	MINU	TES				
N	PLAYER	MIN	REB	AST	ST	то	BL	PTS	MIN	REB	AST	STL	то	BLK	PTS	REB	AST	PF	STL	то	BLK	PTS
ARLINGTON	Deanna Nolan	45	14	9	4	5	2	34	33.7	4.3	3.5	1.33	2.2	0.30	16.9	5.1	4.2	3.3	1.58	2.6	0.36	20.1
KLIN	Katie Smith	40	7	5	2	6	1	31	33.1	2.3	2.8	0.78	2.3	0.07	13.7	2.8	3.4	3.1	0.94	2.8	0.09	16.5
AI	Shavonte Zellous	37	7	5	3	5	2	25	23.6	3.1	1.8	0.79	2.3	0.50	11.9	5.3	3.1	5.5	1.35	3.8	0.85	20.2
	Taj McWilliams-Frank	42	13	6	3	6	2	21	30.4	6.6	2.9	0.97	1.9	0.47	9.8	8.7	3.8	3.3	1.28	2.6	0.62	12.9
	Kara Braxton	31	13	4	3	5	4	25	18.0	6.0	1.5	0.68	1.8	0.64	9.0	13.3	3.3	6.3	1.51	4.0	1.43	20.0
GAME	Cheryl Ford	35	12	4	3	4	2	22	26.0	7.4	0.9	0.97	1.7	0.45	8.6	11.4	1.3	5.6	1.48	2.6	0.69	13.2
	Sherill Baker	11	1	1	1	1	0	7	11.0	1.0	1.0	1.00	1.0	0.00	7.0	3.6	3.6	3.6	3.64	3.6	0.00	25.5
\geq	Alexis Hornbuckle	40	12	7	3	5	2	14	26.6	4.9	2.7	1.31	2.2	0.28	6.7	7.4	4.0	4.4	1.98	3.2	0.42	10.0
	Nikki Teasley	36	3	5	3	4	2	8	20.2	1.3	2.2	0.55	1.5	0.36	3.8	2.5	4.3	2.9	1.08	2.9	0.72	7.6
	Olayinka Sanni	28	8	3	2	4	2	13	9.6	1.8	0.5	0.35	1.0	0.16	3.8	7.7	2.1	7.5	1.48	4.0	0.67	16.0
IT Y NS	Crystal Kelly	18	8	2	1	4	1	9	7.6	1.3	0.4	0.36	1.0	0.09	2.8	6.7	1.9	7.6	1.90	5.2	0.48	14.8
NIL	Kristin Haynie	22	4	3	4	2	0	8	8.1	1.3	0.6	0.70	0.5	0.00	2.2	6.2	2.7	3.5	3.48	2.5	0.00	10.9
COMMUNI	Tanae Davis-Cain	4	2	0	0	0	0	2	4.0	2.0	0.0	0.00	0.0	0.00	2.0	20.0	0.0	0.0	0.00	0.0	0.00	20.0
<u> </u>	Anna DeForge	38	8	2	2	2	0	6	16.1	2.9	1.4	0.57	1.0	0.00	1.4	7.1	3.5	2.5	1.42	2.5	0.00	3.5
	Barbara Farris	24	5	2	2	3	0	4	8.5	1.4	0.4	0.38	0.7	0.00	1.3	6.5	1.8	6.2	1.82	3.3	0.00	6.2
	Britany Miller	8	0	0	1	0	0	0	8.0	0.0	0.0	1.00	0.0	0.00	0.0	0.0	0.0	5.0	5.00	0.0	0.00	0.0
\triangleleft	Plenette Pierson	5	0	0	1	0	1	0	5.0	0.0	0.0	1.00	0.0	1.00	0.0	0.0	0.0	16.0	8.00	0.0	8.00	0.0
MEDIA	Kelly Schumacher	10	0	0	0	0	1	0	10.0	0.0	0.0	0.00	0.0	1.00	0.0	0.0	0.0	8.0	0.00	0.0	4.00	0.0
\geq	SHOCK	225	49	25	13	24	6	101	205.1	36.1	16.9	7.68	16.1	2.85	78.0	35.2	16.5	22.0	7.48	15.7	2.78	76.0
	OPPONENTS	225	50	23	14	23	7	100	205.1	32.4	15.4	8.21	15.6	3.24	77.8	31.6	15.0	20.5	8.00	15.2	3.15	75.8

2018 SEAS 0N

BASKETBAL OPERATIONS

YEAR-BY-YEAR RESULTS | 2009 | DETROIT SHOCK



ORGANIZATION

BASKETBAL OPERATIONS

COMMUNITY RELATIONS

GAME-BY-GAME RESULTS - 2009

DATE	OPPONENT	W/L	RESULTS	номе	ROAD	TOTAL	HIGH SCORING	HIGH REBOUNDS	HIGH ASSISTS	OPP. SCORING	ATT	0
Jun 6	@Los Angeles	L	58-78	0-0	0-1	0-1	Nolan-15	Sanni-8	McWilliams-Frank-4	Thompson-18	13,154	AL
Jun 8	LOS ANGELES	W	81- 52	1-0	0-1	1-1	Nolan-27 N	AcWilliams-Frank/Hornbuck	le-7 Haynie/Hornbuckle-3 Smith-3	Thompson-14	13,915	BASKETBAL
Jun 10	WASHINGTON	L	69-75	1-1	0-1	1-2 M	AcWilliams-Frank/Smith	-14 Zellous/Sanni-7	Nolan-6	Beard-15	7,329	80
Jun 19	INDIANA	L	54-66	1-2	0-1	1-3	Nolan-13	Hornbuckle-10 McWilliams-Frank-10	Hornbuckle/Nolan-2 0 Smith-2	Catchings-15	7,725	10
Jun 21	@Indiana	L	70-82	1-2	0-2	1-4	Nolan-16	Nolan-8	Nolan-6	Douglas-23	7,610	PLAYERS
Jun 26	@Atlanta	L	86-96	1-2	0-3	1-5	Zellous-25	McWilliams-Frank-9	Nolan-2 McWilliams-Frank-2	Holdsclaw-28	5,935	PLA
Jun 28	SACRAMENTO	W	86-72	2-2	0-3	2-5	Zellous-18	Ford-8	McWilliams-Frank/Smith-3	Brunson-16	7,277	
Jul 2	@New York	L	64-80	2-2	0-4	2-6	Ford-13	Hornbuckle/Ford-10) Smith-5	Christon-25	8,018	2018 SEAS 0N
Jul 5	CONNECTICUT	L	92- 95(OT)	2-3	0-4	2-7	Smith-28	Hornbuckle-12	McWilliams-Frank-5	Gruda-23	6,981	SEA
Jul 11	@Connecticut	W	79- 77(OT)	2-3	1-4	3-7	Smith-25	Braxton-13	Smith-3	Jones-23	6,342	018
Jul 15	@Seattle	W	66-63	2-3	2-4	4-7	Smith-19	Ford-8	Nolan-7	Little-12	6,821	2
Jul 18	@Phoenix	L	90- 97(OT)	2-3	2-5	4-8	Smith-21	McWilliams-Frank-1	. Smith-5	Pondexter-26	8,288	
Jul 19	@Sacramento	W	69-65	2-3	3-5	5-8	McWilliams-Frank-2	McWilliams-Frank-1	Tied with-3	Powell-12	7,538	S
Jul 22	ATLANTA	L	95- 98(OT)	2-4	3-5	5-9	Braxton-25	Braxton-12	Nolan-9	Latta-22	14,439	RECORDS
Jul 31	MINNESOTA	W	91-83	3-4	3-5	6-9	Nolan-22	Ford-9	Nolan/ McWilliams-Frank-	6 Houston/McCants-14	9,314	E C
Aug 2	CONNECTICUT	L	65-83	3-5	3-5	6-10	Nolan-20	Ford-9	Nolan-4	Whalen-22	7,814	
Aug 4	NEW YORK	W	76-64	4-5	3-5	7-10	Nolan-26	Nolan-14	Nolan/ McWilliams-Frank- Smith-4	4 Christon-14	7,014	TEAM HISTORY
Aug 7	@Washington	L	66-70	4-5	3-6	7-11	Braxton-14	McWilliams-Frank-7	Nolan-6	Beard-15	10,637	HIS
Aug 9	CHICAGO	W	64-58	5-5	3-6	8-11	Zellous-19	McWilliams-Frank-1	. Smith-4	Dupree-16	6,893	EAM
Aug 11	@Washington	W	81-77	5-5	4-6	9-11	Nolan-23	McWilliams-Frank-1	. McWilliams-Frank-4 Zellous-4	Beard-17	10,398	F
Aug 13	@Atlanta	L	75-80	5-5	4-7	9-12	Nolan-20	McWilliams-Frank-1	McWilliams-Frank-5 C	astro Marques-16	5,641	-
Aug 15	@Indiana	L	59-82	5-5	4-8	9-13	Zellous-16	Braxton-10	McWilliams-Frank-3 Zellous-3	Douglas-19	9,963	WNBA
Aug 18	SEATTLE	L	75-79	5-6	4-8	9-14	Nolan-29	McWilliams-Frank-8	S Smith-5	Jackson-36	7,392	
Aug 22	@Chicago	W	76-67	5-6	5-8	10-14	Smith-17	Ford-9	Tied with-4	Dupree-20	5,167	
Aug 23	SAN ANTONIO	W	99-84	6-6	5-8	11-14	Smith-31	McWilliams-Frank-7 Nolan-7	Hornbuckle-7	Young-19	7,130	OPPONENTS
Aug 25	@Connecticut	W	90-70	6-6	6-8	12-14	Smith-19	Kelly-8	Zellous-5	Gruda-19	6,811	0PP(
Aug 27	ATLANTA	W	87-83	7-6	6-8	13-14	Nolan-29	Ford-12	Hornbuckle-5 C	astro Marques-19	5,695	
Aug 29	@San Antonio	L	88-100(OT)	7-6	6-9	13-15	Nolan-34	Braxton-7	Teasley-5	Hammon-32	7,735	
Sep 1	PHOENIX	W	101-99	8-6	6-9	14-15	Ford-22	Ford-11	Zellous/Teasley-5	Pondexter-25	5,239	TON
Sep 4	INDIANA	W	70- 63(OT)	9-6	6-9	15-15	Nolan-22	Ford-12	Nolan-4	Catchings-14	7,230	ARLINGTON
Sep 6	CHICAGO	W	84-75	10-6	6-9	16-15	Nolan-19	Nolan-8	Braxton/Nolan-4 Hornbuckle-4	Dupree/Ely-Gash-18	6,619	ARL
Sep 9	@Minnesota	L	72-75	10-6	6-10	16-16	Ford-16	Ford-12	Ford/Zellous/Teasley-4	McCants/Montanana-12 Montgomery-12	7,423	ų
Sep 10	NEW YORK	W	94- 87(OT)	11-6	6-10	17-16	Nolan-34	Braxton-8 McWilliams-Frank-8	Hornbuckle/Zellous-5	Carson-28	8,178	IN GAME
Sep 12	@Chicago	W	80- 69	11-6	7-10	18-16	Zellous-20	McWilliams-Frank-1	Nolan/Zellous-4	Dupree-27	5,334	
Playof	fs											COMMUNITY Rei Ations
Sep 16	ATLANTA	W	94-89				Nolan-25	Ford-10	Hornbuckle-5			MUN
Sep 18	@Atlanta	W	94-79				Nolan-22	Hornbuckle-8	Nolan-5			REL
Sep 23	INDIANA	W	72-56				Zellous-23	Braxton-8 Braxton-9	Braxton-5 Zellous-5			
								Ford-9				M
Sep 25	@Indiana	L	79-75				Nolan-23	Ford-13	Zellous/Nolan-3 Hornbuckle-3			MEDIA
Sep 26	@Indiana	L	72-67				Nolan-16	Ford-11	Hornbuckle/Nolan-4 McWilliams-Franklin-4			1.1



	RECORD	HOME	ROAD	от
All Games	22-12	14-3	8-9	1-1
vs. Eastern	16-4	10-0	6-4	0-0
vs. Western	6-8	4-3	2-5	1-1

BY MONTH - REC	SULAR SEASON	WIN	I-LOSE STRE	AKS
May	5-1	OVERALL	HOME	ROAD
June	7-4	Win - 6	Win - 10	Win - 3
July	4-6	Loss - 4	Loss - 3	Loss - 4
August	1-1			
September	5-0			

PLAYER STATISTICS

2				FIE	LD GO	ALS		3-POINT	FG	Fl	REE THR	ows		REBOU	NDS	-							
1	PLAYER	G	GS	MIN	FG	FGA	РСТ	FG	FGA	РСТ	FT	FTA	РСТ	OFF	DEF	тот	AST	PF	STL	то	BLK	PTS	AVG
	Deanna Nolan	34	34	1144	216	465	.465	43	115	.374	63	73	.863	26	107	133	150	68	42	73	10	538	15.8
2	Katie Smith	34	34	1152	157	410	.383	76	211	.360	110	124	.887	10	84	94	137	70	32	80	3	500	14.7
	Taj McWilliams-Frank	7	7	185	27	64	.422	1	1	1.000	20	22	.909	17	30	47	13	18	3	9	5	75	10.7
j.	Plenette Pierson	28	0	649	122	267	.457	0	2	.000	88	117	.752	64	72	136	63	99	24	48	34	332	11.9
-	Cheryl Ford	24	24	637	89	185	.481	0	0		65	116	.560	74	134	208	22	70	24	23	9	243	10.1
	Kara Braxton	33	10	590	107	258	.415	0	2	.000	81	109	.743	48	120	168	27	84	14	54	24	295	8.9
2	Tasha Humphrey	22	16	297	62	124	.500	15	39	.385	21	22	.955	25	38	63	22	59	13	24	6	160	7.3
2	Alexis Hornbuckle	34	0	747	63	178	.354	16	45	.356	42	66	.636	53	85	138	71	97	79	49	10	184	5.4
É	Stacey Lovelace	7	2	44	2	7	.286	2	5	.400	4	6	.667	1	6	7	1	6	1	4	0	10	1.4
ŝ	Elaine Powell	16	16	313	24	49	.490	1	2	.500	9	12	.750	18	32	50	35	21	6	18	1	58	3.6
	Okayinka Sanni	31	9	325	41	82	.500	0	1	.000	24	37	.649	26	38	64	6	59	11	40	7	106	3.4
	Sheri Sam	32	15	478	34	110	.309	6	21	.286	18	26	.692	29	62	91	38	36	19	31	3	92	2.9
	Shay Murphy	13	3	122	12	40	.300	5	19	.263	4	6	.667	8	13	21	7	16	6	9	2	33	2.5
	Ashley Shields	7	0	44	8	22	.364	3	9	.333	3	4	.750	0	3	3	2	3	1	6	0	22	3.1
	Kelly Schumacher	7	0	89	6	16	.375	0	2	.000	2	2	1.000	4	16	20	5	13	2	8	3	14	2.0
	LaToya Thomas	7	0	40	4	15	.267	0	2	.000	0	0		2	3	5	1	3	1	2	1	8	1.1
	Chrissy Givens	3	0	10	0	2	.000	0	0		2	2	1.000	0	0	0	2	2	0	2	0	2	0.7
2	Nancy Lieberman	1	0	9	0	1	.000	0	0		0	0		0	0	0	2	0	0	2	0	0	0.0
	Wanisha Smith	1	0	0	0	0		0	0		0	0		0	0	0	0	0	0	0	0	0	0.0
	SHOCK	34	-	6875	974	2295	.424	168	476	.353	556	744	.747	405	843	1248	604	724	278	496	118	2672	78.6
5	OPPONENTS	34	-	6875	872	2151	.405	215	616	.349	563	740	.761	324	761	1085	520	762	229	572	119	2522	74.2

		SING	iLE-G	AME	HIG	iHS			AVI	ERAGE	PER G	AME -				AVE	RAGE	PER 40	MINU.	TES	
PLAYER	MIN	REB	AST	ST	то	BL	PTS	MIN	REB	AST	STL	то	BLK	PTS	REB	AST	PF	STL	то	BLK	PTS
Deanna Nolan	45	10	11	4	5	2	44	33.6	3.9	4.4	1.24	2.1	0.29	15.8	4.7	5.2	2.4	1.47	2.6	0.35	18.8
Katie Smith	43	7	9	3	6	1	33	33.9	2.8	4.0	0.94	2.4	0.09	14.7	3.3	4.8	2.4	1.11	2.8	0.10	17.4
Taj McWilliams-Frank	35	11	4	1	4	2	21	26.4	6.7	1.9	0.43	1.3	0.71	10.7	10.2	2.8	3.9	0.65	1.9	1.08	16.2
Plenette Pierson	34	11	5	3	5	6	25	23.2	4.9	2.3	0.86	1.7	1.21	11.9	8.4	3.9	6.1	1.48	3.0	2.10	20.5
Cheryl Ford	37	14	4	5	3	2	20	26.5	8.7	0.9	1.00	1.0	0.38	10.1	13.1	1.4	4.4	1.51	1.4	0.57	15.3
Kara Braxton	35	9	4	3	7	3	26	17.9	5.1	0.8	0.42	1.6	0.73	8.9	11.4	1.8	5.7	0.95	3.7	1.63	20.0
Tasha Humphrey	31	9	3	5	3	2	28	13.5	2.9	1.0	0.59	1.1	0.27	7.3	8.5	3.0	7.9	1.75	3.2	0.81	21.5
Alexis Hornbuckle	32	15	5	7	4	1	12	22.0	4.1	2.1	2.32	1.4	0.29	5.4	7.4	3.8	5.2	4.23	2.6	0.54	9.9
Stacey Lovelace	12	2	1	1	1	0	5	6.3	1.0	0.1	0.14	0.6	0.00	1.4	6.4	0.9	5.5	0.91	3.6	0.00	9.1
Elaine Powell	29	7	5	2	4	1	14	19.6	3.1	2.2	0.38	1.1	0.06	3.6	6.4	4.5	2.7	0.77	2.3	0.13	7.4
Okayinka Sanni	33	7	1	5	5	2	16	10.5	2.1	0.2	0.35	1.3	0.23	3.4	7.9	0.7	7.3	1.35	4.9	0.86	13.0
Sheri Sam	33	9	8	2	4	1	9	14.9	2.8	1.2	0.59	1.0	0.09	2.9	7.6	3.2	3.0	1.59	2.6	0.25	7.7
Shay Murphy	24	5	2	2	4	2	13	9.4	1.6	0.5	0.46	0.7	0.15	2.5	6.9	2.3	5.2	1.97	3.0	0.66	10.8
Ashley Shields	18	3	2	1	3	0	9	6.3	0.4	0.3	0.14	0.9	0.00	3.1	2.7	1.8	2.7	0.91	5.5	0.00	20.0
Kelly Schumacher	18	6	2	2	2	1	4	12.7	2.9	0.7	0.29	1.1	0.43	2.0	9.0	2.2	5.8	0.90	3.6	1.35	6.3
LaToya Thomas	10	2	1	1	1	1	4	5.7	0.7	0.1	0.14	0.3	0.14	1.1	5.0	1.0	3.0	1.00	2.0	1.00	8.0
Chrissy Givens	5	0	1	0	1	0	2	3.3	0.0	0.7	0.00	0.7	0.00	0.7	0.0	8.0	8.0	0.00	8.0	0.00	8.0
Nancy Lieberman	9	0	2	0	2	0	0	9.0	0.0	2.0	0.00	2.0	0.00	0.0	0.0	8.9	0.0	0.00	8.9	0.00	0.0
Wanisha Smith	0	0	0	0	0	0	0	0.0	0.0	0.0	0.00	0.0	0.00	0.0	0.0*	*****	****	******	*****	*****	*****
SHOCK	225	51	26	15	23	7	100	202.2	36.7	17.8	8.18	14.6	3.47	78.6	36.3	17.6	21.1	8.09	14.4	3.43	77.7
OPPONENTS	225	42	25	12	27	9	93	202.2	31.9	15.3	6.74	16.8	3.50	74.2	31.6	15.1	22.2	6.66	16.6	3.46	73.4

2018 SEAS 0N

ARLINGTON

IN GAME

YEAR-BY-YEAR RESULTS | 2008 | DETROIT SHOCK



GAME-BY-GAME RESULTS - 2008

DATE	OPPONENT W/	L RESULTS	номе	ROAD	TOTAL	HIGH SCORING	HIGH REBOUNDS	HIGH ASSISTS	OPP. SCORING	ATT	0
May 17	HOUSTON W		1-0	0-0	1-0	K. Smith-21	Ford-11	Ford-4	Thompson-17	13,824	NS
May 18	@Minnesota L		1-0	0-1	1-1	K. Smith-17	Ford-9	Nolan-6	Houston-21	9,972	BASKETBAL OPERATIONS
May 21	INDIANA W		2-0	0-1	2-1	Braxton-22	Ford-10	Nolan-8	Douglas-26	6,842	ASKI
May 23	@Atlanta W		2-0	1-1	3-1	Nolan-33	Ford-13	Nolan-8	Lennox-21	10,185	0 B/
May 25	NEW YORK W		3-0	1-1	4-1	Pierson-25	Braxton-7	Nolan/Powell-7	Jackson-Jones/Willis-12		
May 31	@Indiana W		3-0	2-1	5-1	K. Smith-19	Ford/Pierson-8	Nolan/Powell-3	White-14	9,219	10
Jun 4	SEATTLE W		4-0	2-1	6-1	K. Smith-33	Ford-11	Nolan-8	Jackson-27	8,108	PLAYERS
Jun 6	@Sacramento W	84-70	4-0	3-1	7-1	K. Smith-30	Ford/Braxton-6	Nolan-9	Powell-17	6,663	PLA
	C						Nolan-6			-,	
Jun 7	@Seattle L	67- 75	4-0	3-2	7-2	K. Smith-18	Pierson-10 H	ornbuckle/Pierson-3	3 Jackson-24	7,105	
Jun 11	@Los Angeles L	73-80	4-0	3-3	7-3	K. Smith-16	Pierson/ K. Smith-7	K. Smith-4	Leslie-17	8,520	NOS
Jun 14	@Phoenix W	89-79	4-0	4-3	8-3	Humphrey-28	Hornbuckle-15	Nolan-8	Pondexter-28	7,696	EAS
Jun 20	MINNESOTA W	98- 93(OT)	5-0	4-3	9-3	Nolan-44	Ford-14	Pierson-4	Augustus-26	8,916	2018 SEASON
Jun 22	@Atlanta W	97-76	5-0	5-3	10-3	Ford-20	Ford-12	Nolan-7	Latta-26	7,865	2(
Jun 24	@Connecticut L	68-85	5-0	5-4	10-4	Nolan-17	Ford-11	K. Smith-4	Jones-20	7,501	
Jun 26	CONNECTICUT W	/ 70-61	6-0	5-4	11-4	Nolan-13	Ford-9	K. Smith-5	Jones-14	8,636	S
Jun 28	@Chicago L	59-76	6-0	5-5	11-5	Murphy-13	Ford-8 H	lornbuckle/Sam-4	Dupree-18	3,407	RECORDS
Jun 29	ATLANTA W	100-92	7-0	5-5	12-5	Braxton-26	Braxton-9	Nolan-11	Young-26	8,798	REC
Jul 1	@San Antonio L	72- 79(OT)	7-0	5-6	12-6	K. Smith-17	Ford/Sam-8	K. Smith-9	Young-27	5,656	
Jul 8	CONNECTICUT W	. ,	8-0	5-6	13-6	Pierson-23	Braxton-8	Nolan-8	Jones-21	7,623	
Jul 11	WASHINGTON V		9-0	5-6	14-6	K. Smith-23	Braxton/Ford-7	Nolan-4	Miller-15	8,596	ТЕАМ НІЗТОRY
Jul 12	@New York L	64-74	9-0	5-7	14-7	Pierson/K. Smith-		Nolan-4	Christon-19	8,661	HIST
Jul 16	CHICAGO W		10-0	5-7	15-7	Ford-14		Nolan/K. Smith-4	Perkins-26	15,210	AMI
Jul 18	@Washington W		10-0	6-7	16-7	Nolan-26	Hornbuckle/Braxton-		McWilliams-Frank-1	6,834	E
Jul 20	SACRAMENTO I		10-1	6-7	16-8	Nolan-27	Ford-10	K. Smith-6	Brunson-18	9,138	
Jul 22	LOS ANGELES		10-2	6-7	16-9	K. Smith-20		ornbuckle/K. Smith-		12,930	
Jul 24	@Houston L	61-79	10-2	6-8	16-10	Nolan-23	Nolan/Sam-9	Nolan-4	Hodges-18	7,261	WNBA
Jul 27	SAN ANTONIO	64-76	10-3	6-8	16-11	Nolan-25	Braxton-9	K. Smith-6	Hammon-23	9,537	\gg
Aug 29	NEW YORK W		11-3	6-8	17-11	Nolan-26	Braxton-7	K. Smith-6	McCarville-21	11,516	
							McWilliams-Frank-7				
Aug 31	@Chicago L	81- 82(OT)	11-3	6-9	17-12	K. Smith-23	McWilliams-Frank-1	Nolan-6	Dupree-24	4,197	NTS
Sep 5	INDIANA W	90-68	12-3	6-9	18-12	Pierson-20	Pierson-6	Pierson-4	Catchings-20	9,287	ONE
							N	1cWilliams-Frank-4			OPPONENTS
Sep 6	@Washington V	V 84-69	12-3	7-9	19-12	McWilliams-Frank	-2 Nolan-10	K. Smith-8	Currie-15	9,976	
Sep 9	PHOENIX V	/ 89-78	13-3	7-9	20-12	Nolan-18	Hornbuckle/Braxton-8	Pierson/K. Smith-5	Pondexter-23	7,495	
							McWilliams-Frank-8				ARLINGTON
Sep 11	WASHINGTON V	V 78-66	14-3	7-9	21-12	Nolan-17	McWilliams-Frank-8	K. Smith-6	Currie/Beard-16	8,145	ING
Sep 14	@New York W	61-59	14-3	8-9	22-12	Pierson/Nolan-1	1 Hornbuckle/Nolan-7	Powell-4	Larkins-13	10,042	ARI
Playoff											
Sep 19	@Indiana W					Nolan-22	McWilliams-Franklin-7				IN GAME
Sep 21	INDIANA L	89-82(OT)				Nolan-16	Pierson-7	Pierson-5			N G
						Pierson-16	Powell-7				_
Sep 23	INDIANA W	80-61				Nolan-21	Hornbuckle-8	Hornbuckle-4			
								McWilliams-Franl			≥ s
Sep 26	@New York L	60-56				Nolan-22	Hornbuckle-7	Nolan/Hornbuckl			COMMUNITY RELATIONS
							McWilliams-Franklin-7	Braxton/McWillia			MMI
Sep 28	NEW YORK W	64-55				Nolan-22	McWilliams-Franklin-1	•			S RE
								Pierson/McWillia	ms-Franklin-4		
Sep 29	NEW YORK W	75-73				Nolan-23	McWilliams-Franklin-8	Nolan-3			
								Smith-3			AIC
Oct 1	@San Antonio W	77-69				Smith-25	Smith-9	Hornbuckle-5			MEDIA
Oct 3	@San Antonio W	69-61				Smith-22	Nolan-7	Smith-6			
							McWilliams-Franklin-7	,			
Oct 5	SAN ANTONIO W	76-60				Smith-18	Hornbuckle-9	Hornbuckle-5			ш
							Braxton-9	Nolan-5			EDULE
											ОШ

YEAR-BY-YEAR RESULTS | 2007 | DETROIT SHOCK



HOME/ROAD - REGULAR SEASON

	RECORD	HOME	ROAD	от
All Games	24-10	12-5	12-5	1-1
vs. Eastern	15-6	7-3	8-3	1-1
vs. Western	9-4	5-2	4-2	0-0

BY MONTH - RE	GULAR SEASON	WIN	I-LOSE STRE	AKS
May	3-0	OVERALL	HOME	ROAD
June	8-3	Win - 7	Win - 4	Win - 6
July	10-3	Loss - 4	Loss - 2	Loss - 3
August	3-4			

PLAYER STATISTICS

FIELD GOALS 3-POINT F										REE THR	ows -		REBOU	JNDS								
PLAYER	G	GS	MIN	FG	FGA	РСТ	FG	FGA	РСТ	FT	FTA	РСТ	OFF	DEF	тот	AST	PF	STL	то	BLK	PTS	AVG
Deanna Nolan	34	34	1175	221	480	.460	46	117	.393	65	79	.823	35	113	148	132	69	49	82	12	553	16.3
Katie Smith	34	34	1166	128	355	.361	61	196	.311	133	157	.847	18	110	128	124	81	42	59	3	450	13.2
Cheryl Ford	15	15	460	71	143	.497	0	0		53	83	.639	48	120	168	22	54	28	42	11	195	13.0
Plenette Pierson	34	0	858	149	312	.478	0	5	.000	98	130	.754	70	127	197	59	110	26	79	29	396	11.6
Swin Cash	31	31	959	126	307	.410	0	3	.000	92	121	.760	54	135	189	79	70	19	81	13	344	11.1
Kara Braxton	31	20	545	84	188	.447	0	0		39	58	.672	54	112	166	16	91	14	62	16	207	6.7
Shannon Johnson	33	8	559	57	166	.343	29	70	.414	50	61	.820	18	43	61	56	68	20	40	2	193	5.8
Katie Mattera	34	12	447	69	131	.527	0	0		39	53	.736	55	111	166	7	77	7	40	25	177	5.2
Ayana Walker	2	1	43	3	7	.429	0	0		1	3	.333	0	6	6	1	8	1	6	2	7	3.5
Ivory Latta	31	1	221	34	87	.391	22	49	.449	3	7	.429	4	15	19	20	24	8	16	2	93	3.0
Tausha Mills	5	1	51	6	21	.286	0	0		3	4	.750	10	8	18	2	11	0	6	0	15	3.0
Elaine Powell	32	12	323	22	54	.407	0	0		16	23	.696	11	23	34	44	33	12	29	2	60	1.9
Tyresa Smith	1	0	7	0	2	.000	0	0		1	2	.500	1	1	2	0	0	1	0	0	1	1.0
Iciss Tillis	8	1	26	2	6	.333	0	2	.000	0	0		2	5	7	1	3	0	7	0	4	0.5
Amy Sanders	6	0	9	0	2	.000	0	0		2	4	.500	0	2	2	0	3	0	2	0	2	0.3
SHOCK	34	-	6850	972	2261	.430	158	442	.357	595	785	.758	380	931	1311	563	702	227	564	117	2697	79.3
OPPONENTS	34	-	6850	895	2262	.396	203	610	.333	547	718	.762	309	780	1089	546	767	276	529	117	2540	74.7

			SING	iLE-G	AME	HIG	HS -			AVE	RAGE	PER G	AME -				AVE	RAGE	PER 40	MINUT	TES	
	PLAYER	MIN	REB	AST	ST	то	BL	PTS	MIN	REB	AST	STL	то	BLK	PTS	REB	AST	PF	STL	то	BLK	PTS
	Deanna Nolan	45	10	8	3	5	2	36	34.6	4.4	3.9	1.44	2.4	0.35	16.3	5.0	4.5	2.3	1.67	2.8	0.41	18.8
AR	Katie Smith	43	11	10	4	6	1	28	34.3	3.8	3.6	1.24	1.7	0.09	13.2	4.4	4.3	2.8	1.44	2.0	0.10	15.4
	Cheryl Ford	42	18	5	6	5	2	22	30.7	11.2	1.5	1.87	2.8	0.73	13.0	14.6	1.9	4.7	2.43	3.7	0.96	17.0
	Plenette Pierson	32	14	5	4	5	4	22	25.2	5.8	1.7	0.76	2.3	0.85	11.6	9.2	2.8	5.1	1.21	3.7	1.35	18.5
MM	Swin Cash	40	13	7	2	6	2	21	30.9	6.1	2.5	0.61	2.6	0.42	11.1	7.9	3.3	2.9	0.79	3.4	0.54	14.3
	Kara Braxton	31	12	2	3	5	3	17	17.6	5.4	0.5	0.45	2.0	0.52	6.7	12.2	1.2	6.7	1.03	4.6	1.17	15.2
	Shannon Johnson	35	6	8	5	3	1	23	16.9	1.8	1.7	0.61	1.2	0.06	5.8	4.4	4.0	4.9	1.43	2.9	0.14	13.8
	Katie Mattera	29	13	1	2	4	3	19	13.1	4.9	0.2	0.21	1.2	0.74	5.2	14.9	0.6	6.9	0.63	3.6	2.24	15.8
UNS	Ayana Walker	25	3	1	1	4	1	4	21.5	3.0	0.5	0.50	3.0	1.00	3.5	5.6	0.9	7.4	0.93	5.6	1.86	6.5
LA	Ivory Latta	29	4	3	3	3	1	15	7.1	0.6	0.6	0.26	0.5	0.06	3.0	3.4	3.6	4.3	1.45	2.9	0.36	16.8
х	Tausha Mills	16	9	1	0	3	0	5	10.2	3.6	0.4	0.00	1.2	0.00	3.0	14.1	1.6	8.6	0.00	4.7	0.00	11.8
	Elaine Powell	39	5	6	2	6	1	8	10.1	1.1	1.4	0.38	0.9	0.06	1.9	4.2	5.4	4.1	1.49	3.6	0.25	7.4
	Tyresa Smith	7	2	0	1	0	0	1	7.0	2.0	0.0	1.00	0.0	0.00	1.0	11.4	0.0	0.0	5.71	0.0	0.00	5.7
Y N	Iciss Tillis	7	2	1	0	3	0	2	3.3	0.9	0.1	0.00	0.9	0.00	0.5	10.8	1.5	4.6	0.00	10.8	0.00	6.2
>	Amy Sanders	4	1	0	0	1	0	1	1.5	0.3	0.0	0.00	0.3	0.00	0.3	8.9	0.0	13.3	0.00	8.9	0.00	8.9
	SHOCK	225	55	28	12	24	11	111	201.5	38.6	16.6	6.68	16.6	3.44	79.3	38.3	16.4	20.5	6.63	16.5	3.42	78.7
	OPPONENTS	225	43	24	15	23	9	88	201.5	32.0	16.1	8.12	15.6	3.44	74.7	31.8	15.9	22.4	8.06	15.4	3.42	74.2

ARLINGTON

COMMUNITY RELATIONS



ORGANIZATION

BASKETBAL OPERATIONS

PLAYERS

2018 SEASON

TEAM HISTORY

WNBA

OPPONENTS

ARLINGTON

IN GAME

COMMUNITY RELATIONS

GAME-BY-GAME RESULTS - 2007

DATE	OPPONENT	W/L	RESULTS	номе	ROAD	TOTAL	HIGH SCORING	HIGH REBOUNDS	HIGH ASSISTS	OPP. SCORING	ATT
May 19	SACRAMENTO	W	75- 68	1-0	0-0	1-0	Pierson-22	Pierson-8	Nolan/Pierson-4 K. Smith-4	Lawson/Newton-14	13,689
May 22	MINNESOTA	W	85-75	2-0	0-0	2-0	Nolan-21	K. Smith-8	K. Smith-6	Augustus-19	7,421
May 30	WASHINGTON	W	94-79	3-0	0-0	3-0	Cash-21	Ford-9	Nolan-8	Milton-Jones-18	7,915
Jun 2	@Houston	W	77- 71	3-0	1-0	4-0	K. Smith-17	Ford-14	K. Smith-5	Snow/Thompson-20	8,249
Jun 8	@New York	W	67- 57	3-0	2-0	5-0	Nolan-17	Ford-11	Nolan/K. Smith-4	Christon-18	7,320
Jun 10	@Connecticut	W	79- 74	3-0	3-0	6-0	K. Smith-23	Ford-13	Cash-5	Jones-20	7,724
Jun 15	CONNECTICUT	W	75-72	4-0	3-0	7-0	Nolan-18	Ford-16	K. Smith-10	Sales-18	8,484
Jun 16	INDIANA	L	67-77	4-1	3-0	7-1	Mattera/Nolan-14	Mattera-11	Pierson-4	Catchings-26	8,812
Jun 18	@Los Angeles	W	79-73	4-1	4-0	8-1	K. Smith-18	K. Smith-9	Cash-7	L. Thomas-19	7,520
Jun 20	@Seattle	W	87-71	4-1	5-0	9-1	K. Smith-23	Pierson-8	Nolan/K. Smith-5	Burse-21	7,335
Jun 22	@Phoenix	W	87-84	4-1	6-0	10-1	Johnson-23	Braxton-12	Nolan-5	Taylor-23	6,614
Jun 23	@Sacramento	L	75-85	4-1	6-1	10-2	Nolan-23	Braxton-9	Powell-6	Dorrell-13	11,309
Jun 27	CONNECTICUT	W	77- 74	5-1	6-1	11-2	Cash-18	Cash-13	Nolan/K. Smith-4	Jones-16	8,521
Jun 29	@Washington	L	64-65	5-1	6-2	11-3	Nolan-26	Cash-10	K. Smith-5	Milton-Jones-19	7,407
Jul 1	SAN ANTONIO	L	68-71	5-2	6-2	11-4	Nolan-24	Ford-12	K. Smith-5	Perperoglou-23	8,963
Jul 6	NEW YORK	L	81-82(OT)	5-3	6-2	11-5	Ford-22	Ford-18	Nolan-8	McCarville-18	8,949
Jul 8	PHOENIX	W	111- 82	6-3	6-2	12-5	K. Smith-20	Pierson-14	Johnson-8	Ta. Smith-16	9,156
Jul 10	CHICAGO	W	92-84	7-3	6-2	13-5	Cash-20	Ford/Pierson-10	Nolan-7	Perkins-22	8,975
Jul 12	@Chicago	W	78- 65	7-3	7-2	14-5	Nolan-18	Ford/Pierson-9	K. Smith-4	Perkins-17	3,085
Jul 18	NEW YORK	W	87- 82(OT)	8-3	7-2	15-5	Nolan-21	Ford-18	Nolan-7	McCarville-17 Battle-17	14,109
Jul 20	@Indiana	W	89-80	8-3	8-2	16-5	K. Smith-28	Ford-11	K. Smith-4	Sutton-Brown-16	9,210
Jul 21	WASHINGTON	W	66-58	9-3	8-2	17-5	K. Smith-13	K. Smith-11	Cash/Pierson-3	Beard-16	8,655
Jul 24	@Connecticut	W	92-88	9-3	9-2	18-5	Nolan-36	Braxton-10	Nolan-7	Whalen-33	8,192
Jul 26	CHICAGO	L	73-83	9-4	9-2	18-6	Mattera/Latta-13	Mattera-8	Nolan-3	Dupree-24	9,238
Jul 28	@Washington	W	76-64	9-4	10-2	19-6	K. Smith-21	Cash-10	Nolan-4	Milton-Jones-17	8,700
Jul 29	LOS ANGELES	W	75-73	10-4	10-2	20-6	Pierson-21	Cash-10	Cash/Nolan-4	McWilliams-Frank-1	11,425
Jul 31	@San Antonio	W	84-79	10-4	11-2	21-6	Pierson-22	K. Smith-7	Nolan/K. Smith-3	Hammon-26	8,267
Aug 3	@Chicago	W	66-60	10-4	12-2	22-6	Pierson-15	Cash/Mattera-8	Cash/K. Smith-6	Perkins-19	4,635
Aug 9	SEATTLE	W	97- 70	11-4	12-2	23-6	Nolan-18	Mattera-10	Nolan-7	Castro Marques-24	9,355
Aug 11	INDIANA	W	74- 69	12-4	12-2	24-6	Nolan-26	Nolan-10	Pierson/K. Smith-5	White-15	10,857
Aug 12	@New York	L	84-85	12-4	12-3	24-7	Nolan-19	Mattera-13	K. Smith/Powell-3	Jackson-Jones-16	11,247
Aug 14	HOUSTON	L	73-81	12-5	12-3	24-8	Nolan-20	Mills-9	Nolan-5	Thompson-25	11,214
Aug 16	@Minnesota	L	77- 87	12-5	12-4	24-9	Latta-15	Mattera/Pierson-10	Powell-5	Abrosimova-25	5,318
Aug 19	@Indiana	L	66-72	12-5	12-5	24-10	Johnson/Pierson-13	Mattera-7	Johnson-3	Whitmore-18	8,899
PLAYOF	FFS										
Aug 24	@New York	L	51-73	12-5	12-6	24-11	Nolan-16	Pierson-8	Two Players-2	Christon-16	
Aug 26	NEW YORK	W	76-73	13-5	12-6	25-11	Nolan-16	Pierson-12	Smith-6	Christon/McCarville-19	
Aug 28	NEW YORK	W	71-70(OT)	14-5	12-6	26-11	Nolan-22	Ford-10	Pierson-4	Kraayeveld-16	
Aug 31	@Indiana	L	65-75	14-5	12-7	26-12	Pierson-19	Ford-11	Nolan-6	Catchings-22	
Sep 2	INDIANA	W	77-63	15-5	12-7	27-12	Nolan-24	Cash/Pierson-9	Smith/Nolan-6	DeForge-13	
Sep 3	INDIANA	W	81-65	16-5	12-7	28-12	Nolan-30	Ford-15	Smith-7	Sutton-Brown-17	
Sep 5	PHOENIX	W	108-100	17-5	12-7	29-12	Pierson-26	Braxton-12	Smith/Johnson-4	Taylor-32	
Sep 8	PHOENIX	L	70-98	17-6	12-7	29-13	Nolan-12	Braxton-9	Pierson-3	Taurasi-30	
Sep 11	@Phoenix	W	88-83	17-6	13-8	30-14	Smith-22	Ford-13	Nolan-6	Taurasi-22	
Sep 13	@Phoenix	L	76-77	17-7	13-8	30-15	Nolan-17	Ford-14	Nolan-5	Pondexter-26	
Sep 16	PHOENIX	L	92-108	17-8	13-8	30-16	Nolan-27	Smith-6	Smith-5	Taylor-30	

MEDIA

YEAR-BY-YEAR RESULTS | 2006 | DETROIT SHOCK



HOME/ROAD - REGULAR SEASON

	RECORD	HOME	ROAD	ОТ
All Games	23-11	14-3	9-8	1-0
vs. Eastern	14-6	9-1	5-5	1-0
vs. Western	9-5	5-2	4-3	0-0

BY MONTH - RE	GULAR SEASON	WIN	I-LOSE STRE	AKS
May	2-1	OVERALL	HOME	ROAD
June	9-4	Win - 6	Win - 6	Win - 4
July	7-3	Loss - 2	Loss - 1	Loss - 2
August	5-3			

PLAYER STATISTICS

					FII	ELD GO	DALS	3	-POIN	NT FG	FRE	E TH	ROWS	R	EBOU	INDS							
n	PLAYER	G	GS	MIN	FG	FGA	РСТ	FG	FGA	РСТ	FT	FTA	РСТ	OFF	DEF	тот	AST	PF	STL	то	BLK	PTS	AVG
	Cheryl Ford	32	32	919	157	315	.498	0	0		129	199	.648	130	233	363	45	114	38	58	25	443	13.8
	Deanna Nolan	34	34	1090	172	425	.405	39	113	.345	85	100	.850	32	121	153	124	79	47	86	11	468	13.8
	Katie Smith	34	34	1140	123	302	.407	59	161	.366	93	102	.912	19	73	92	112	78	25	65	4	398	11.7
	Swin Cash	34	34	991	124	323	.384	1	13	.077	109	143	.762	63	105	168	106	85	20	88	11	358	10.5
	Ruth Riley	34	34	876	115	252	.456	3	9	.333	16	18	.889	36	129	165	52	110	18	54	49	249	7.3
É	Plenette Pierson	34	0	566	82	180	.456	0	3	.000	56	80	.700	44	88	132	24	84	18	37	14	220	6.5
EA	Kara Braxton	34	1	360	58	143	.406	0	2	.000	30	48	.625	42	75	117	26	83	11	53	11	146	4.3
	Kedra Holland-Corn	34	0	401	51	142	.359	28	84	.333	10	16	.625	12	28	40	43	29	23	40	2	140	4.1
	Elaine Powell	11	0	117	3	16	.188	0	2	.000	8	14	.571	7	6	13	15	11	3	9	0	14	1.3
Y OF	Angelina Williams	21	0	130	14	43	.326	2	8	.250	11	17	.647	3	10	13	12	9	7	15	6	41	2.0
AA	Jacqueline Batteast	26	1	174	15	54	.278	2	14	.143	4	7	.571	13	12	25	7	21	2	4	3	36	1.4
	Sabrina Palie	11	0	50	5	25	.200	2	5	.400	0	0		4	0	4	6	9	1	10	1	12	1.1
	Irina Osipova	2	0	12	0	0		0	0		2	2	1.000	1	0	1	0	1	0	1	0	2	1.0
	SHOCK	34	-	6825	919	2220	.414	136	5 414	.329	553	746	.741	406	880	1286	572	713	213	538	137	2527	74.3
LONE	OPPONENTS	34	-	6825	840	2164	.388	175	561	.312	529	702	.754	324	760	1084	474	734	275	507	108	2384	70.1

PTS 19.3
19.3
17.2
14.0
14.5
11.4
15.5
16.2
14.0
4.8
12.6
8.3
9.6
6.7
74.1
69.9

ARLINGTON

IN GAME



ORGANIZATION

BASKETBAL OPERATIONS

PLAYERS

2018 SEASON

TEAM HISTORY

WNBA

OPPONENTS

ARLINGTON

IN GAME

COMMUNITY RELATIONS

GAME-BY-GAME RESULTS - 2006

DATE	OPPONENT	W/L	RESULTS	номе	ROAD	TOTAL	HIGH SCORING	HIGH REBOUNDS	HIGH ASSISTS	OPP. SCORING	ATT
May 20	@Indiana	L	60- 67	0-0	0-1	0-1	Smith-19	Ford-8	Cash/Smith-3	Catchings-16	9,312
May 24	MINNESOTA	W	78- 69	1-0	0-1	1-1	Ford-17	Ford-14	Nolan-6	Augustus-15	10,814
May 27	@Connecticut	W	77- 73(OT)	1-0	1-1	2-1	Smith-23	Ford-11	Smith-8	Douglas-18	6,738
Jun 1	NEW YORK	W	64-63	2-0	1-1	3-1	Cash-20	Ford-13	Nolan-6	Battle/Baker-18	7,132
Jun 3	@Washington	L	68-92	2-0	1-2	3-2	Cash-15	Smith/Pierson-5	Cash/Smith-3	Milton-Jones-2	1 5,897
Jun 4	@Chicago	W	81-66	2-0	2-2	4-2	Smith-21	Riley-14	Pierson-5	Lassiter-20	3,135
Jun 7	@Los Angeles	L	78-86	2-0	2-3	4-3	Riley-19	Cash/Ford-8	Nolan-6	Mabika-24	7,796
Jun 9	@Phoenix	L	79- 93	2-0	2-4	4-4	Ford-20	Ford-15	Smith-4	Pondexter-27	6,157
Jun 16	INDIANA	W	71-63	3-0	2-4	5-4	Ford-15	Ford-18	Cash-8	Whitmore-19	10,135
Jun 17	HOUSTON	W	71- 55	4-0	2-4	6-4	Nolan-20	Ford-12	Nolan-7	Swoopes-17	7,430
Jun 22	@Charlotte	W	86- 74	4-0	3-4	7-4	Ford-24	Ford-14	Nolan-5	Sutton-Brown-18 Smith-18	6,710
Jun 24	WASHINGTON	W	92-86	5-0	3-4	8-4	Cash-19	Nolan-8	Smith-9	Beard-20	6,932
Jun 25	CHARLOTTE	W	71-61	6-0	3-4	9-4	Nolan-26	Ford-18	Smith-5	Sutton-Brown-15	8,514
Jun 27	@San Antonio	W	63- 59	6-0	4-4	10-4	Ford-22	Ford-19	Cash-5	Young-16	6,287
Jun 29	@Indiana	L	56-66	6-0	4-5	10-5	Riley-14	Ford-9	Nolan/Ford/Smith-3	8 Whitmore-22	5,886
Jun 30	@Connecticut	W	70- 64	6-0	5-5	11-5	Smith-21	Ford/Nolan-8	Ford/Nolan-4	Jones-16	7,003
Jul 6	PHOENIX	L	76-91	6-1	5-5	11-6	Nolan-15	Braxton/Ford-9 Pierson-9	Nolan-4	Pondexter-35	9,832
Jul 7	@Minnesota	W	92-80	6-1	6-5	12-6	Cash-19	Ford-9	Nolan-7	Augustus-26	5,477
Jul 9	@Houston	W	66- 60	6-1	7-5	13-6	Riley-16	Ford-10	Holland-Corn/Cash	-	8,947
Jul 16	SAN ANTONIO	W	77-67	7-1	7-5	14-6	Ford-20	Ford-17	Cash-6	Bibrzycka-14	9,635
Jul 19	CHARLOTTE	L	67- 73	7-2	7-5	14-7	Pierson-19	Ford-6	Nolan/Smith-3	Sam/Smith-15	12,985
Jul 21	LOS ANGELES	W	73- 59	8-2	7-5	15-7	Cash-18	Ford-11	Nolan/Smith-6	Holdsclaw-20	8,174
Jul 22	CHICAGO	W	89- 70	9-2	7-5	16-7	Cash-17	Ford-9	Cash/Nolan-6	Dales/Dupree-12	10,456
Jul 26	SACRAMENTO	W	91-71	10-2	7-5	17-7	Ford-24	Ford-11	Nolan-7	Powell-14	9,829
Jul 28	@Seattle	W	77-67	10-2	8-5	18-7	Nolan-23	Ford-18	Cash/Nolan-3	Johnson-15	9,686
Jul 30	@Sacramento	L	61-94	10-2	8-6	18-8	Ford/Nolan-12	Ford-15	Powell-2	Brunson-18	7,369
Aug 1	INDIANA	W	70- 66	11-2	8-6	19-8	Braxton-16	Ford-10	Nolan/Smith-6	Catchings-22	8,654
Aug 3	@New York	L	67- 75	11-2	8-7	19-9	Cash-17	Ford-8	Smith-5	Farris-17	8,640
Aug 4	@Chicago	W	76- 49	11-2	9-7	20-9	Ford/Pierson-15	Braxton-9	Nolan/Powell-4	Lovelace-10	3,455
Aug 6	NEW YORK	W	65- 53	12-2	9-7	21-9	Ford-24	Ford-11	Smith-5	Baker/Moore-10	10,835
Aug 8	SEATTLE	L	79-81	12-3	9-7	21-10	Smith-25	Ford-17	Cash-6	Bird-24	9,783
Aug 10	CHICAGO	W	82-48	13-3	9-7	22-10	Nolan-22	Braxton-12	Holland-Corn-7	Dupree-12	11,226
Aug 11	@Washington	L	66- 78	13-3	9-8	22-11	Nolan/Smith-12	Ford-8	Braxton-4	Milton-Jones-23	9,128
Aug 13	CONNECTICUT	W	88- 65	14-3	9-8	23-11	Nolan-19	Ford-12	Nolan-6	McWilliams-Frank-13	3 11,558
Playoffs											
Aug 17	@Indiana	W	68-56	14-3	10-8	24-11	Nolan-18	Ford-10	Two Players-4	Catchings-17	
Aug 19	INDIANA	W	98-83	15-3	10-8	25-11	Ford-23	Ford-10	Cash-6	Whitmore-41	
Aug 24	CONNECTICUT	W	70-59	16-3	10-8	26-11	Nolan-21	Ford-23	Nolan-7	Two Players-13	
Aug 26	@Connecticut	L	68-77	16-3	10-9	26-12	Nolan-27	Ford-8		1cWilliams-Franklin-1	
Aug 27	@Connecticut	W	79-55	16-3	11-9	27-12	Cash/Smith-16	Ford-8		1cWilliams-Franklin-1	2
Aug 30	SACRAMENTO	L	71-95	16-4	11-9	27-13	Ford-25	Ford-8	Nolan-5	Lawson-22	
Sep 1	SACRAMENTO	W	73-63	17-4	11-9	28-13	Nolan-21	Cash-8	Cash-5	Griffith-14	
Sep 3	@Sacramento	L	69-89	17-4	11-10	28-14	Nolan-22	Ford-8	Four Players-3	Griffith-15	
Sep 6	@Sacramento	W	72-52	17-4	12-10	29-14	Smith-22	Ford-10	Cash-5	Powell-13	
Sep 9	SACRAMENTO	W	80-75	18-4	12-10	30-14	Nolan-24	Ford-10	Smith-6	Lawson-17	

MEDIA



	RECORD	HOME	ROAD	от
All Games	16-18	10-5	4-11	2-2
vs. Eastern	9-7	6-2	3-5	1-2
vs. Western	5-9	4-3	1-6	1-0

BY MONTH - REG	GULAR SEASON	WIN	I-LOSE STRE	AKS
May	3-0	OVERALL	HOME	ROAD
June	3-2	Win - 4	Win - 5	Win - 1
July	4-7	Loss - 4	Loss - 3	Loss - 4
August	4-4			

PLAYER STATISTICS

				FIE	LD GO	ALS		3-POI	NT FG	FR	EE TH	IROWS		REBOU	JNDS	-						
PLAYER	G	GS	MIN	FG	FGA	РСТ	FG	FGA	РСТ	FT	FTA	РСТ	OFF	DEF	тот	AST	PF	STL	то	BLK	PTS	AVG
Deanna Nolan	33	33	1213	184	462	.398	28	90	.311	128	160	.800	31	125	156	121	64	55	100	14	524	15.9
Katie Smith	13	9	394	40	107	.374	18	55	.327	26	34	.765	11	17	28	26	27	5	17	3	124	9.5
Cheryl Ford	33	33	932	120	279	.430	0	0		73	150	.487	113	209	322	26	143	33	69	46	313	9.5
Plenette Pierson	23	0	444	55	126	.437	1	1	1.000	67	96	.698	27	35	62	21	54	14	42	6	178	7.7
Ruth Riley	33	33	855	100	267	.375	3	12	.250	48	60	.800	43	113	156	39	131	23	68	46	251	7.6
Kara Braxton	33	2	455	97	210	.462	0	1	.000	33	60	.550	42	58	100	14	78	18	52	13	227	6.9
Chandi Jones	21	0	329	46	113	.407	18	37	.486	15	19	.789	8	23	31	23	42	13	23	2	125	6.0
Swin Cash	21	21	458	48	126	.381	2	10	.200	21	32	.656	42	46	88	43	44	12	47	6	119	5.7
Elaine Powell	29	21	671	62	142	.437	0	2	.000	39	65	.600	25	55	80	77	62	29	51	4	163	5.6
Ayana Walker	12	11	241	25	52	.481	0	0		9	12	.750	16	31	47	13	15	6	16	10	59	4.9
Sheila Lambert	12	5	152	14	45	.311	1	7	.143	4	5	.800	2	15	17	21	11	8	24	1	33	2.8
Barbara Farris	34	1	444	25	73	.342	0	0		33	54	.611	31	53	84	19	55	8	43	1	83	2.4
Andrea Stinson	18	1	102	8	23	.348	2	10	.200	4	6	.667	6	6	12	13	6	3	4	0	22	1.2
Niele Ivey	12	0	102	5	23	.217	3	12	.250	1	1	1.000	5	7	12	10	14	6	5	0	14	1.2
Stacey Thomas	17	0	133	2	12	.167	0	1	.000	8	20	.400	10	10	20	8	15	8	3	3	12	0.7
SHOCK	34	-	6925	831	2060	.403	76	238	.319	509	774	.658	412	803	1215	474	761	241	571	155	2247	66.1
OPPONENTS	34	-	6925	784	1945	.403	15	4 456	.338	565	754	.749	273	745	1018	473	744	272	520	136	2287	67.3

			- SIN	GLE-C	GAM	E HIC	GHS			A	VERA	GE PER	GAM	E			AV	ERAGE	PER 40		TES	
5	PLAYER	MIN	REB	AST	ST	то	BL	PTS	MIN	REB	AST	STL	то	BLK	PTS	REB	AST	PF	STL	то	BLK	PTS
	Deanna Nolan	47	10	11	4	6	3	34	36.8	4.7	3.7	1.67	3.0	0.42	15.9	5.1	4.0	2.1	1.81	3.3	0.46	17.3
	Katie Smith	43	4	4	2	3	1	21	30.3	2.2	2.0	0.38	1.3	0.23	9.5	2.8	2.6	2.7	0.51	1.7	0.30	12.6
	Cheryl Ford	40	18	4	4	7	4	18	28.2	9.8	0.8	1.00	2.1	1.39	9.5	13.8	1.1	6.1	1.42	3.0	1.97	13.4
	Plenette Pierson	29	7	2	2	5	1	22	19.3	2.7	0.9	0.61	1.8	0.26	7.7	5.6	1.9	4.9	1.26	3.8	0.54	16.0
	Ruth Riley	39	9	3	2	5	4	20	25.9	4.7	1.2	0.70	2.1	1.39	7.6	7.3	1.8	6.1	1.08	3.2	2.15	11.7
5	Kara Braxton	35	9	2	5	5	2	20	13.8	3.0	0.4	0.55	1.6	0.39	6.9	8.8	1.2	6.9	1.58	4.6	1.14	20.0
	Chandi Jones	28	5	4	2	3	1	14	15.7	1.5	1.1	0.62	1.1	0.10	6.0	3.8	2.8	5.1	1.58	2.8	0.24	15.2
	Swin Cash	33	12	5	2	5	2	12	21.8	4.2	2.0	0.57	2.2	0.29	5.7	7.7	3.8	3.8	1.05	4.1	0.52	10.4
N	Elaine Powell	42	11	7	4	6	1	14	23.1	2.8	2.7	1.00	1.8	0.14	5.6	4.8	4.6	3.7	1.73	3.0	0.24	9.7
ALU	Ayana Walker	28	10	3	1	4	2	14	20.1	3.9	1.1	0.50	1.3	0.83	4.9	7.8	2.2	2.5	1.00	2.7	1.66	9.8
	Sheila Lambert	31	5	6	2	5	1	13	12.7	1.4	1.8	0.67	2.0	0.08	2.8	4.5	5.5	2.9	2.11	6.3	0.26	8.7
	Barbara Farris	40	10	2	2	5	1	10	13.1	2.5	0.6	0.24	1.3	0.03	2.4	7.6	1.7	5.0	0.72	3.9	0.09	7.5
	Andrea Stinson	32	5	3	2	2	0	8	5.7	0.7	0.7	0.17	0.2	0.00	1.2	4.7	5.1	2.4	1.18	1.6	0.00	8.6
5	Niele Ivey	15	4	3	2	2	0	6	8.5	1.0	0.8	0.50	0.4	0.00	1.2	4.7	3.9	5.5	2.35	2.0	0.00	5.5
	Stacey Thomas	23	6	3	2	2	2	3	7.8	1.2	0.5	0.47	0.2	0.18	0.7	6.0	2.4	4.5	2.41	0.9	0.90	3.6
	SHOCK	250	52	23	15	27	10	79	203.7	35.7	13.9	7.09	16.8	4.56	66.1	35.1	13.7	22.0	6.96	16.5	4.48	64.9
	OPPONENTS	250	42	24	14	26	10	91	203.7	29.9	13.9	8.00	15.3	4.00	67.3	29.4	13.7	21.5	7.86	15.0	3.93	66.1

2018 SEAS 0N

ARLINGTON

IN GAME

MEDIA

YEAR-BY-YEAR RESULTS | 2005 | DETROIT SHOCK



ORGANIZATION

BASKETBAL OPERATIONS

GAME-BY-GAME RESULTS - 2005

DATE	OPPONENT	W/L	RESULTS	номе	ROAD	TOTAL	HIGH SCORING	HIGH REBOUND	S HIGH ASSISTS	OPP. SCORING	ATT	ASKETBAL
May 21	CONNECTICUT	W	78- 67	1-0	0-0	1-0	Braxton-18	Nolan-10	Nolan-11	McWilliams-Frank-2	9,245	SKE ERA
May 22	@New York	W	78-71	1-0	1-0	2-0	Nolan-17	Ford-18	Walker-3	Hammon-24	12,543	BA
May 24	SAN ANTONIO	W	74- 65	2-0	1-0	3-0	Ford-15	Ford-12	Nolan-10	Thomas/Palmer-16	5,635	
Jun 3	NEW YORK	W	68- 66(OT)	3-0	1-0	4-0	Nolan-34	Ford-10	Powell-3	Robinson-13	8,314	S
Jun 8	SEATTLE	L	61-76	3-1	1-0	4-1	Nolan-23	Ford-11	Nolan-4	Burse-18	5,841	PLAYERS
Jun 10	CHARLOTTE	W	69-55	4-1	1-0	5-1	Ford/Powell-12	Ford-10	Nolan-7	McKiver/Sam-8	8,405	PL
Jun 12	@New York	L	69-72	4-1	1-1	5-2	Ford-17	Ford-11	Powell/Nolan-2	Johnson-21	8,789	
Jun 15	@Indiana	L	79- 84(OT)	4-1	1-2	5-3	Nolan-32	Thomas-6	Powell-7	Catchings/White-20	7,815	z
Jun 18	@Connecticut	L	63-73	4-1	1-3	5-4	Jones-11	Walker-10	Farris/Powell/Nol	an-2 Sales-17	7,427	2018 SEAS ON
Jun 24	WASHINGTON	L	55-69	4-2	1-3	5-5	Nolan-16	Tied with-6	Powell-4	Johnson-15	8,497	8 SE
Jun 26	LOS ANGELES	W	79- 73	5-2	1-3	6-5	Nolan-22	Ford-15	Powell-7	Whitmore-19	9,135	201
Jul 1	SACRAMENTO	L	63-80	5-3	1-3	6-6	Pierson-22	Ford-12	Powell-6	Powell-17	10,923	
Jul 5	HOUSTON	L	66-75	5-4	1-3	6-7	Braxton-20	Braxton-8	Nolan/Jones-4	Swoopes-22	9,945	S
Jul 7	@Washington	W	76- 62	5-4	2-3	7-7	Ford-15	Ford-18	Cash/Ford-4	Melvin-14	10,910	RECORDS
Jul 13	@Minnesota	L	61-71	5-4	2-4	7-8	Nolan-13	Nolan/Riley-6	Nolan-5	Abrosimova-22	12,891	REC
Jul 15	@Indiana	L	57-62	5-4	2-5	7-9	Nolan-19	Ford-9	Nolan-3	Catchings-20	8,507	
Jul 17	INDIANA	L	58-59	5-5	2-5	7-10	Ford-18	Braxton/Nolan-8	Lambert-5	Catchings-21	9,627	۲
Jul 20	CONNECTICUT	W	66- 57	6-5	2-5	8-10	Jones/Nolan-14	Ford-12	Riley-3	Sales-17	14,932	TEAM HISTORY
Jul 23	@Seattle	L	71-74	6-5	2-6	8-11	Nolan-22	Ford-16	Nolan-5	Jackson-21	8,819	UH W
Jul 24	@Sacramento	L	51-91	6-5	2-7	8-12	Braxton-11	Ford-8	Cash-5	Powell-25	7,297	TEA
Jul 30	@Connecticut	W	75-66	6-5	3-7	9-12	Nolan-19	Ford-13	Powell-5	Dydek-16	8,401	
Jul 31	PHOENIX	W	66-63	7-5	3-7	10-12	Braxton-16	Ford-10	Smith-3	DeForge-20	11,130	
Aug 2	@Houston	L	61-62	7-5	3-8	10-13	Nolan-23	Nolan-10	Nolan-5	Swoopes-17	5,225	WNBA
Aug 6	@Charlotte	L	73- 82(2OT)) 7-5	3-9	10-14	Nolan-20	Ford-14	Powell-4	Sam-26	5,696	\otimes
Aug 7	NEW YORK	W	72- 67	8-5	3-9	11-14	Nolan-20	Cash-12	Nolan/Smith-4	Hammon-18	8,941	
Aug 9	CHARLOTTE	W	71-64	9-5	3-9	12-14	Smith-21	Ford-9	Cash/Powell-2	Smith-25	6,303	
Aug 11	MINNESOTA	W	72- 66(OT)	10-5	3-9	13-14	Smith-13	Ford-13	Cash-3	Abrosimova-18	8,845	OPPONENTS
Aug 13	@San Antonio	W	60- 59	10-5	4-9	14-14	Riley-20	Powell-6	Nolan-6	Ferdinand-Harris-2	6,646	ONE
Aug 16	@Phoenix	L	51-58	10-5	4-10	14-15	Smith-11	Cash/Riley-8	Nolan-4	DeForge/Stepanova-14	1 6,239	OPI
Aug 19	@Los Angeles	L	67-74	10-5	4-11	14-16	Nolan-21	Riley-9	Cash/Smith-4	Leslie-24	8,324	
												NO
Playoffs												ARLINGTON
Aug 31	CONNECTICUT	L	62-73	10-6	4-11	14-17	Ford-14	Ford-10	Nolan-5	Catchings-13		ARLI
Sep 2	@Connecticut	L	67-75	10-6	4-12	14-18	Pierson-20	Farris-10	Lambert-6	Milton-Jones-15		



	RECORD	HOME	ROAD	ОТ
All Games	17-17	8-9	9-8	1-1
vs. Eastern	11-9	5-5	6-4	1-1
vs. Western	6-8	3-4	3-4	0-0

BY MONTH - REG	GULAR SEASON	WIN	I-LOSE STRE	AKS
May	1-2	OVERALL	HOME	ROAD
June	6-5	Win - 5	Win - 2	Win - 5
July	6-6	Loss - 3	Loss - 3	Loss - 5
August	0-1			
September	4-3			

PLAYER STATISTICS

FIELD GOALS 3-POINT FG FREE THROWS REBOUNDS																						
PLAYER	G	GS	MIN	FG	FGA	РСТ	FG	FGA	РСТ	FT	FTA	РСТ	OFF	DEF	тот	AST	PF	STL	то	BLK	PTS	AVG
Swin Cash	32	32	1105	180	384	.469	8	23	.348	158	219	.721	78	130	208	135	84	44	81	29	526	16.4
Deanna Nolan	34	34	1138	166	435	.382	33	114	.289	99	124	.798	29	105	134	112	75	66	90	12	464	13.6
Ruth Riley	34	34	1037	153	343	.446	1	2	.500	71	87	.816	68	131	199	50	121	31	82	53	378	11.1
Cheryl Ford	31	31	912	118	287	.411	0	0		93	158	.589	104	193	297	34	118	41	54	25	329	10.6
Merlakia Jones	33	2	517	76	205	.371	4	15	.267	24	32	.750	23	46	69	21	41	19	26	2	180	5.5
Barbara Farris	26	0	422	41	80	.513	0	0		36	54	.667	28	33	61	7	46	8	26	2	118	4.5
Elaine Powell	30	26	760	52	138	.377	0	0		29	50	.580	31	53	84	134	67	36	61	8	133	4.4
Chandi Jones	31	8	397	37	103	.359	8	32	.250	25	31	.806	8	26	34	45	41	18	40	5	107	3.5
Iciss Tillis	31	1	287	35	74	.473	6	18	.333	7	12	.583	13	26	39	13	23	9	23	8	83	2.7
Isabel Sanchez	10	0	62	6	14	.429	2	5	.400	8	11	.727	3	2	5	3	6	2	11	0	22	2.2
Ayana Walker	18	1	148	8	28	.286	0	0		2	6	.333	10	16	26	6	13	1	5	4	18	1.0
Jae Kingi-Cross	5	0	15	0	0		0	0		3	4	.750	0	1	1	1	1	0	2	0	3	0.6
Stacy Stephens	7	1	36	2	6	.333	0	0		0	2	.000	2	7	9	3	7	0	2	0	4	0.6
Amisha Carter	2	0	13	0	0		0	0		1	2	.500	0	4	4	0	5	2	3	0	1	0.5
Stacey Thomas	1	0	1	0	0		0	0		0	0		0	0	0	0	0	0	0	0	0	0.0
SHOCK	34	-	6850	874	2097	.417	62	209	.297	556	792	.702	397	773	1170	564	648	277	513	148	2366	69.6
OPPONENTS	34	-	6850	860	2098	.410	193	L 533	.358	470	609	.772	325	730	1055	515	728	289	496	131	2381	70.0

SINGLE-GAME HIGHS									A'	/ERAG	E PER	GAME				AVE	RAGE	PER 40	MINU	TES			
	PLAYER	MIN	REB	AST	ST	то	BL	PTS	MIN	REB	AST	STL	то	BLK	PTS	REB	AST	PF	STL	то	BLK	PTS	
	Swin Cash	45	14	9	6	9	4	29	34.5	6.5	4.2	1.38	2.5	0.91	16.4	7.5	4.9	3.0	1.59	2.9	1.05	19.0	
	Deanna Nolan	45	10	9	6	6	2	29	33.5	3.9	3.3	1.94	2.6	0.35	13.6	4.7	3.9	2.6	2.32	3.2	0.42	16.3	
	Ruth Riley	41	13	5	3	5	5	26	30.5	5.9	1.5	0.91	2.4	1.56	11.1	7.7	1.9	4.7	1.20	3.2	2.04	14.6	
	Cheryl Ford	37	22	4	4	7	3	21	29.4	9.6	1.1	1.32	1.7	0.81	10.6	13.0	1.5	5.2	1.80	2.4	1.10	14.4	
	Merlakia Jones	36	8	4	2	3	1	16	15.7	2.1	0.6	0.58	0.8	0.06	5.5	5.3	1.6	3.2	1.47	2.0	0.15	13.9	
	Barbara Farris	23	6	2	1	4	1	15	16.2	2.3	0.3	0.31	1.0	0.08	4.5	5.8	0.7	4.4	0.76	2.5	0.19	11.2	
	Elaine Powell	36	8	10	5	7	2	10	25.3	2.8	4.5	1.20	2.0	0.27	4.4	4.4	7.1	3.5	1.89	3.2	0.42	7.0	
	Chandi Jones	36	3	6	3	3	2	14	12.8	1.1	1.5	0.58	1.3	0.16	3.5	3.4	4.5	4.1	1.81	4.0	0.50	10.8	
	Iciss Tillis	22	7	5	1	3	1	8	9.3	1.3	0.4	0.29	0.7	0.26	2.7	5.4	1.8	3.2	1.25	3.2	1.11	11.6	
5	Isabel Sanchez	14	2	2	1	3	0	7	6.2	0.5	0.3	0.20	1.1	0.00	2.2	3.2	1.9	3.9	1.29	7.1	0.00	14.2	
2	Ayana Walker	30	8	1	1	1	1	4	8.2	1.4	0.3	0.06	0.3	0.22	1.0	7.0	1.6	3.5	0.27	1.4	1.08	4.9	
	Jae Kingi-Cross	6	1	1	0	1	0	2	3.0	0.2	0.2	0.00	0.4	0.00	0.6	2.7	2.7	2.7	0.00	5.3	0.00	8.0	
	Stacey Stephens	11	3	1	0	1	0	2	5.1	1.3	0.4	0.00	0.3	0.00	0.6	10.0	3.3	7.8	0.00	2.2	0.00	4.4	
	Amisha Carter	11	4	0	2	3	0	1	6.5	2.0	0.0	1.00	1.5	0.00	0.5	12.3	0.0	15.4	6.15	9.2	0.00	3.1	
	Stacey Thomas	1	0	0	0	0	0	0	1.0	0.0	0.0	0.00	0.0	0.00	0.0	0.0	0.0	0.0	0.00	0.0	0.00	0.0	
	SHOCK	225	46	28	15	26	9	88	201.5	34.4	16.6	8.15	15.1	4.35	69.6	34.2	16.5	18.9	8.09	15.0	4.32	69.1	
	OPPONENTS	225	43	27	19	25	12	97	201.5	31.0	15.1	8.50	14.6	3.85	70.0	30.8	15.0	21.3	8.44	14.5	3.82	69.5	

BASKETBAL OPERATIONS

ARLINGTON

IN GAME



ORGANIZATION

BASKETBAL OPERATIONS

GAME-BY-GAME RESULTS - 2004

DATE	OPPONENT	W/L	RESULTS	номе	ROAD	TOTAL	HIGH SCORING	HIGH REBOUNDS	HIGH ASSISTS	OPP. SCORING	ATT	
May 22	@San Antonio	W	73-60	0-0	1-0	1-0	Ford-21	Ford-22	Nolan-9	Johnson-16	10,506	BASKETBAL
May 26	@New York	L	52-64	0-0	1-1	1-1	Ford-12	Ford-14	Powell-4	Robinson/Phillips-13	8,710	SKE
May 29	LOS ANGELES	L	60- 63	0-1	1-1	1-2	Cash-17	Ford-12	Nolan-6	Teasley-15	12,841	BA
Jun 2	WASHINGTON	L	63-65	0-2	1-1	1-3	Nolan-14	Ford-11	Powell-6	Beard/Holdsclaw-16	9,687	
Jun 6	@Connecticut	W	74- 73	0-2	2-1	2-3	Cash-20	Ford-12	Nolan-5 I	McWilliams-Frank-1	7,028	10
Jun 9	@Indiana	W	83- 79	0-2	3-1	3-3	Nolan-29	Cash/Ford/Nolan-6	Cash-9	Miller-20	6,665	PLAYERS
Jun 11	@Washington	W	74- 60	0-2	4-1	4-3	Nolan-19	Ford-10	Cash/C.Jones-5 Powell-5	Holdsclaw-20	13,423	PLA
Jun 12	INDIANA	W	72-68	1-2	4-1	5-3	Riley-26	Riley-8	Powell-7	Williams-19	8,772	
Jun 19	@Sacramento	W	84- 74	1-2	5-1	6-3	Cash-29	Riley-6	Powell-8	Smith-21	8,065	2018 SEAS 0N
Jun 22	WASHINGTON	L	72- 78	1-3	5-1	6-4	Cash-23	Riley-9	Cash-5	Holdsclaw-27	7,323	SEA
Jun 23	@Charlotte	W	65-60	1-3	6-1	7-4	Nolan-17	Cash-9	Powell-6	Stinson-16	3,488	2018
Jun 25	@Connecticut	L	67- 71(OT)	1-3	6-2	7-5	Cash-22	Cash/Riley-8	Nolan-6	Sales-22	6,702	
Jun 27	CONNECTICUT	L	72-74	1-4	6-2	7-6	Cash-20	Ford-10	Powell-10	Sales-19	8,381	
Jun 29	INDIANA	L	68- 69	1-5	6-2	7-7	Cash-17	Riley-7	Cash/C.Jones-3 Nolan-3	Catchings-19	6,542	RECORDS
Jul 3	@Minnesota	L	70- 78	1-5	6-3	7-8	M. Jones-16	Ford-10	Nolan-6	Smith-27	4,786	<u>6</u> 2
Jul 6	HOUSTON	W	82-63	2-5	6-3	8-8	Cash-19	Cash-11	Cash-8	Snow-13	7,915	
Jul 10	SEATTLE	W	70- 65	3-5	6-3	9-8	Nolan-21	Cash-9	Cash-6	Bird-21	10,741	ORY
Jul 12	SACRAMENTO	L	51-67	3-6	6-3	9-9	Nolan/Riley-11	Nolan-10	Nolan-4	Bolton-11	8,852	HIST
Jul 15	@Houston	L	61-97	3-6	6-4	9-10	Nolan-16	Ford-8	Cash-4	Thompson-33	9,409	TEAM HISTORY
Jul 16	@Indiana	L	73-85	3-6	6-5	9-11	Nolan-20	Cash-8	C. Jones-6	Jackson/Catchings-19		۳
Jul 18	SAN ANTONIO	W	77- 71	4-6	6-5	10-11	Riley-21	Ford-14	Powell-9	Johnson-25	7,232	
Jul 21	CONNECTICUT	L	68- 78	4-7	6-5	10-12	Nolan-20	Ford-12	Cash-5	McWilliams-Frank-1	13,891	~
Jul 23	CHARLOTTE	W	63- 53	5-7	6-5	11-12	Cash/Riley-16	Cash-14	Cash-6	Staley-12	8,417	WNBA
Jul 24	@New York	L	69-78	5-7	6-6	11-13	Cash-21	Riley-13	Cash-4	Baranova-21	5,945	>
Jul 28	@Washington	W	73-65	5-7	7-6	12-13	Cash-20	Riley-13	Cash/Powell-5	Beard-20	11,463	
Jul 30	NEW YORK	W	88- 79	6-7	7-6	13-13	Ford-19	Ford/Riley-9	Cash/Powell-7	7 Baranova/Hammon-12 Hammon-12	9,453	OPPONENTS
Aug 1	MINNESOTA	L	58-59	6-8	7-6	13-14	Cash-16	Ford-13	Powell-6	Abrosimova-12	10,568	PON
Sep 1	PHOENIX	L	58-63	6-9	7-6	13-15	Nolan-20	Cash-8	Powell-7	DeForge/Pierson-16	8,733	0
Sep 4	@Charlotte	W	66-58	6-9	8-6	14-15	Cash-17	Ford-14	Cash-9	Smith-Taylor/Staley-16	7,836	
Sep 8	@Seattle	L	67-86	6-9	8-7	14-16	Ford-16	Ford-10	Cash/Nolan-3	Bird-23	6,862	NO
Sep 9	@Los Angeles	L	63-81	6-9	8-8	14-17	Cash-19	Ford-11	Cash/Ford-4	Leslie-29	9,368	NGT
Sep 11	@Phoenix	W	80- 72	6-9	9-8	15-17	Nolan-16	Ford-8	M. Jones/C.Jone Powell-2	s-2 P. Taylor-23	8,116	ARLINGTON
Sep 14	NEW YORK	W	82- 71(OT)	7-9	9-8	16-17	Ford-20	Ford-13	Powell-7	Hammon/Robinson-14	7,077	
Sep 19	CHARLOTTE	W	68-54	8-9	9-8	17-17	Ford/Farris-15	Ford-8	Powell-7	Feaster-12	14,435	IN GAME
Playof	fs											_
Sep 24	NEW YORK	L	62-75	8-10	9-8	17-18	Nolan-20	Ford-14	Nolan-4	Baranova-17		
Sep 26	@New York	W	76-66	8-10	10-8	18-18	Ford-21	Ford-9	Powell-9	Frett-20		≥ o
Sep 28	@New York	L	64-66	8-10	10-9	18-19	Nolan-16	Ford-9	Powell-9	Hammon-20		MMUNITY

COMMUNITY RELATIONS

YEAR-BY-YEAR RESULTS | 2003 | DETROIT SHOCK



HOME/ROAD - REGULAR SEASON

	RECORD	HOME	ROAD	ОТ
All Games	25-9	13-4	12-5	4-0
vs. Eastern	18-6	10-2	8-4	2-0
vs. Western	7-3	3-2	4-1	2-0

BY MONTH - I	REGULAR SEASON	WIN	I-LOSE STRE	AKS
May	0-1	OVERALL	HOME	ROAD
June	8-1	Win - 8	Win - 5	Win - 4
July	8-4	Loss - 2	Loss - 1	Loss - 2
August	9-3			

PLAYER STATISTICS

J.				FIE	LD GO	ALS	3-	POINT	FG		FREE THE	rows		REBOUI	NDS	-							
	PLAYER	G	GS	MIN	FG	FGA	РСТ	FG	FGA	РСТ	FT	FTA	РСТ	OFF	DEF	тот	AST	PF	STL	то	BLK	PTS	AVG
ŝ	Swin Cash	33	33	1097	195	430	.453	12	40	.300	146	214	.682	65	128	193	119	76	43	108	23	548	16.6
5	Deanna Nolan	32	32	954	136	312	.436	48	114	.421	76	96	.792	12	95	107	83	65	41	69	14	396	12.4
2	Cheryl Ford	32	32	956	128	270	.474	0	0		88	129	.682	99	235	334	27	109	32	79	31	344	10.8
	Ruth Riley	34	34	995	115	231	.498	0	0		97	127	.764	59	142	201	64	128	25	82	58	327	9.6
	Kedra Holland-Corn	34	2	694	107	232	.461	50	124	.403	48	63	.762	12	45	57	63	26	36	59	3	312	9.2
	Elaine Powell	33	33	938	105	233	.451	7	20	.350	79	106	.745	43	63	106	129	65	45	79	9	296	9.0
	Barbara Farris	34	0	522	43	99	.434	0	0		41	63	.651	29	53	82	23	62	10	41	4	127	3.7
	Sheila Lambert	27	1	187	24	66	.364	7	16	.438	32	41	.780	10	18	28	14	15	5	29	0	87	3.2
	Stacey Thomas	11	0	82	5	16	.313	1	5	.200	4	11	.364	5	11	16	5	10	9	6	1	15	1.4
£.	Astou Ndiaye-Diatta	11	2	70	10	21	.476	0	0		0	2	.000	5	9	14	1	3	3	9	1	20	1.8
	Ayana Walker	34	1	271	24	70	.343	0	0		8	21	.381	34	37	71	10	33	10	19	11	56	1.6
-	Tamara Moore	15	0	66	8	16	.500	0	4	.000	5	6	.833	3	6	9	4	5	4	6	2	21	1.4
	Petra Ujhelyi	14	0	68	2	8	.250	0	0		0	3	.000	3	9	12	3	8	0	10	1	4	0.3
2	SHOCK	34	-	6900	902	2004	.450	125	323	.387	624	882	.707	379	851	1230	545	605	263	608	158	2553	75.1
	OPPONENTS	34	-	6900	911	2286	.399	161	541	.298	412	556	.741	390	674	1064	504	774	309	497	129	2395	70.4

NO	SINGLE-GAME HIGHS PLAYER MIN REB AST ST TO BL PTS									A	VERA	GE PER	GAM	E			AV	ERAGE	EPER 40		TES	
ARLING	PLAYER	MIN	REB	AST	ST	то	BL	PTS	MIN	REB	AST	STL	то	BLK	PTS	REB	AST	PF	STL	то	BLK	PTS
ARL	Swin Cash	39	10	6	5	8	2	26	33.2	5.8	3.6	1.30	3.3	0.70	16.6	7.0	4.3	2.8	1.57	3.9	0.84	20.0
	Deanna Nolan	39	9	6	5	5	3	27	29.8	3.3	2.6	1.28	2.2	0.44	12.4	4.5	3.5	2.7	1.72	2.9	0.59	16.6
	Cheryl Ford	39	21	5	3	8	4	20	29.9	10.4	0.8	1.00	2.5	0.97	10.8	14.0	1.1	4.6	1.34	3.3	1.30	14.4
AME	Rith Riley	42	11	5	2	5	4	19	29.3	5.9	1.9	0.74	2.4	1.71	9.6	8.1	2.6	5.1	1.01	3.3	2.33	13.1
N G/	Kedra Holland-Corn	33	6	6	4	5	2	23	20.4	1.7	1.9	1.06	1.7	0.09	9.2	3.3	3.6	1.5	2.07	3.4	0.17	18.0
	Elaine Powell	40	6	8	5	5	3	16	28.4	3.2	3.9	1.36	2.4	0.27	9.0	4.5	5.5	2.8	1.92	3.4	0.38	12.6
COMMUNITY RELATIONS	BarbaravFarris	31	6	3	2	4	1	14	15.4	2.4	0.7	0.29	1.2	0.12	3.7	6.3	1.8	4.8	0.77	3.1	0.31	9.7
	Sheila Lambert	23	5	3	1	4	0	14	6.9	1.0	0.5	0.19	1.1	0.00	3.2	6.0	3.0	3.2	1.07	6.2	0.00	18.6
	Stacey Thomas	34	6	3	4	3	1	6	7.5	1.5	0.5	0.82	0.5	0.09	1.4	7.8	2.4	4.9	4.39	2.9	0.49	7.3
	Astou Ndiaye-Diatta	29	10	1	2	3	1	10	6.4	1.3	0.1	0.27	0.8	0.09	1.8	8.0	0.6	1.7	1.71	5.1	0.57	11.4
	Ayana Walker	36	11	2	4	2	5	14	8.0	2.1	0.3	0.29	0.6	0.32	1.6	10.5	1.5	4.9	1.48	2.8	1.62	8.3
	Tamara Moore	12	2	1	2	2	1	5	4.4	0.6	0.3	0.27	0.4	0.13	1.4	5.5	2.4	3.0	2.42	3.6	1.21	12.7
MEDIA	Petra Ujhelyi	17	5	2	0	4	1	2	4.9	0.9	0.2	0.00	0.7	0.07	0.3	7.1	1.8	4.7	0.00	5.9	0.59	2.4
	SHOCK	225	48	25	14	26	11	103	202.9	36.2	16.0	7.74	17.9	4.65	75.1	35.7	15.8	17.5	7.62	17.6	4.58	74.0
	OPPONENTS	225	45	29	20	25	8	92	202.9	31.3	14.8	9.09	14.6	3.79	70.4	30.8	14.6	22.4	8.96	14.4	3.74	69.4

YEAR-BY-YEAR RESULTS | 2003 | DETROIT SHOCK



ORGANIZATION

BASKETBAL OPERATIONS

PLAYERS

2018 SEASON

TEAM HISTORY

WNBA

OPPONENTS

ARLINGTON

IN GAME

COMMUNITY RELATIONS

GAME-BY-GAME RESULTS - 2003

DATE	OPPONENT	W/L	RESULTS	HOME	ROAD	TOTAL	HIGH SCORING	HIGH REBOUNDS	HIGH ASSISTS	OPP. SCORING	ATT
May 31	CHARLOTTE	L	67- 70	0-1	0-0	0-1	Cash/Powell-16	Cash-10	Powell-5	McKiver-15	8,435
Jun 5	CONNECTICUT	W	103-89	1-1	0-0	1-1	Cash-23	Ford-12	Powell-6	S. Johnson-24	12,414
Jun 7	@San Antonio	W	74- 55	1-1	1-0	2-1	Holland-Corn-13	Ford-12	Riley-5	Ferdinand-Harris-1	8,584
Jun 14	@Washington	W	93- 56	1-1	2-0	3-1	Cash-19	Ford-9	Cash-6	Jones-14	16,589
Jun 17	LOS ANGELES	W	87- 78(OT)	2-1	2-0	4-1	Cash-20	Ford-15	Powell-6	Dixon-22	5,411
Jun 20	NEW YORK	W	88-83	3-1	2-0	5-1	Nolan/Riley-18	Cash/Ford-8	Cash-6	Robinson-22	8,014
Jun 22	@Connecticut	W	82- 73(OT)	3-1	3-0	6-1	Cash-22	Ford-21	Powell-5	McWilliams-Frank-2	2 5,311
Jun 24	INDIANA	W	68-60	4-1	3-0	7-1	Cash/Nolan-21	Ford-7	Cash-6	Catchings-17	3,532
Jun 27	@New York	W	75-69	4-1	4-0	8-1	Nolan-20	Riley-8	Nolan/Powell/Riley	-4 Baranova-20	11,110
Jun 28	PHOENIX	L	65-68	4-2	4-0	8-2	Nolan-14	Ford-10	Riley-5	Williams-Strong-20	6,928
Jul 1	SAN ANTONIO	W	99-88	5-2	4-0	9-2	Cash-26	Ford-15	Holland-Corn-3	Ferdinand-Harris-2	4,232
Jul 3	CHARLOTTE	L	79-92	5-3	4-0	9-3	Ford-19	Ford-12	Powell/Riley-3	Enis-29	6,511
Jul 6	@Indiana	L	54-85	5-3	4-1	9-4	Lambert-14	Ford-10	Powell-4	Catchings-17	6,765
Jul 8	CONNECTICUT	W	66-50	6-3	4-1	10-4	Cash-13	Cash/Nolan/Walke	r-7 CashNolan-3	Sales-15	7,812
Jul 10	@Charlotte	L	58-65	6-3	4-2	10-5	Ford-20	Ford-14	Powell-7	Sutton-Brown-17	5,620
Jul 16	@Indiana	W	70-68	6-3	5-2	11-5	Nolan-27	Ford-10	Powell-8	Catchings-22	7,232
Jul 18	SEATTLE	W	74-61	7-3	5-2	12-5	Powell-16	Ford-11	Cash-4	Jackson-23	6,923
Jul 19	@Cleveland	W	58- 57	7-3	6-2	13-5	Cash-14	Ford-15	Cash/Nolan/Powell-	-3 Jones/Melvin-12 Taylor-12	7,209
Jul 22	CLEVELAND	W	74-71	8-3	6-2	14-5	Cash/Ford/Riley-14	Ford-14	Cash-6	Thomas-17	11,105
Jul 24	@Charlotte	L	61-67	8-3	6-3	14-6	Riley-16	Riley-7	Nolan-4	Feaster-18	9,589
Jul 27	WASHINGTON	W	81-71	9-3	6-3	15-6	Cash-25	Ford-14	Cash-5	Holdsclaw-27	6,964
Jul 29	@Cleveland	W	77- 65	9-3	7-3	16-6	Cash-24	Farris-6	Nolan/Riley/Powell	-6 Taylor-17	5,009
Aug 1	@New York	W	62-60	9-3	8-3	17-6	Cash-18	Ford-12	Holland-Corn-6	Phillips/Johnson-15	2,287
Aug 2	INDIANA	W	72-58	10-3	8-3	18-6	Cash-15	Ford-8	Nolan/Powell-4	Catchings-20	10,335
Aug 5	@Connecticut	W	78-61	10-3	9-3	19-6	Cash-20	Ford-12	Holland-Corn/Nola	n-4 Douglas-14	6,151
Aug 6	@Washington	L	81-92	10-3	9-4	19-7	Holland-Corn-23	Cash-9	Powell-8	Holdsclaw-26	11,341
Aug 8	HOUSTON	L	56-66	10-4	9-4	19-8	Cash-11	Riley-6	Cash-4	Snow-19	10,531
Aug 10	NEW YORK	W	90- 87(OT)	11-4	9-4	20-8	Nolan-26	Riley-9	Cash/Powell-5	Johnson-23	8,514
Aug 13	@Phoenix	W	78-76	11-4	10-4	21-8	Nolan-20	Ford-15	Tied with-3	DeForge-21	7,132
Aug 15	@Sacramento	L	63-75	11-4	10-5	21-9	Cash-19	Riley-11	Nolan-4	Smith-20	8,766
Aug 17	@Seattle	W	95-86	11-4	11-5	22-9	Nolan-18	Riley-11	Cash-6	Jackson-23	7,590
Aug 21	CLEVELAND	W	71-56	12-4	11-5	23-9	Cash-20	Ford-11	Powell-6	Melvin-14	9,132
Aug 23	@Minnesota	W	86- 77(OT)	12-4	12-5	24-9	Holland-Corn-19	Ford-13	Powell-8	Smith-19	12,747
Aug 25	WASHINGTON	W	68-60	13-4	12-5	25-9	Walker-14	Walker-11	Holland-Corn-5	Miller-15	6,854
PLAYO											
Aug 29	@Cleveland	W	76-74	13-4	13-5	26-9	Cash-26	Riley-9	Cash/Riley-4	Melvin-21	
Aug 31	CLEVELAND	L	59-66	13-5	13-5	26-10	Cash-17	Ford-11	Powell-6	Thomas-18	
Sep 2	CLEVELAND	W	77-63	14-5	13-5	27-10	Nolan-26	Ford-15	Powell-9	Melvin-19	
Sep 5	@Connecticut	W	73-63	14-5	14-5	28-10	Riley-17	Riley-8		Sales-22	
Sep 7	CONNECTICUT	W	79-73	15-5	14-5	29-10	Cash-20	Ford-10	N	AcWilliams-Franklin-1	7
Sep 12	@Los Angeles	L	63-75	15-5	14-6	29-11					
Sep 14	LOS ANGELES	W	62-61	16-5	14-6	30-11					
Sep 16	LOS ANGELES	W	83-78	17-5	14-6	31-11					

YEAR-BY-YEAR RESULTS | 2002 | DETROIT SHOCK



HOME/ROAD - REGULAR SEASON

	RECORD	HOME	ROAD	от
All Games	9-23	6-9	2-12	0-2
vs. Eastern	6-15	4-7	2-8	0-1
vs. Western	3-8	3-2	0-6	0-1

BY MONTH - RE	GULAR SEASON	WIN	I-LOSE STRE	AKS
May	0-1	OVERALL	HOME	ROAD
June	1-12	Win - 2	Win - 4	Win - 2
July	5-6	Loss - 13	Loss - 5	Loss - 12
August	3-4			

PLAYER STATISTICS

				FIEI	D GO	ALS	3-	POINT	FG		FREE THE	Rows	F	REBOUI	NDS	-							
7	PLAYER	G	GS	MIN	FG	FGA	РСТ	FG	FGA	РСТ	FT	FTA	РСТ	OFF	DEF	тот	AST	PF	STL	то	BLK	PTS	AVG
	Swin Cash	32	32	1079	144	353	.408	13	63	.206	173	227	.762	77	145	222	86	85	37	100	31	474	14.8
2	Wendy Palmer	16	16	464	65	153	.425	19	60	.317	35	53	.660	27	69	96	20	44	13	34	2	184	11.5
	Deanna Nolan	32	32	804	103	248	.415	42	114	.368	29	36	.806	17	70	87	62	74	27	61	12	277	8.7
ž	Astou Ndiaye-Diatta	32	32	776	126	270	.467	0	2	.000	23	39	.590	44	118	162	39	65	17	58	12	275	8.6
	Elaine Powell	15	13	397	54	121	.446	6	22	.273	34	40	.850	26	37	63	60	19	23	41	8	148	9.9
JKI	Dominique Canty	28	12	625	52	154	.338	1	5	.200	55	76	.724	24	45	69	83	59	21	56	4	160	5.7
	Ayana Walker	32	0	548	63	167	.377	2	9	.222	34	49	.694	56	62	118	17	56	12	29	34	162	5.1
AMP	Barbara Farris	32	16	564	49	117	.419	0	1	.000	45	61	.738	29	65	94	16	62	12	38	9	143	4.5
"	Edwina Brown	28	7	549	43	131	.328	6	12	.500	23	32	.719	29	53	82	58	73	25	60	7	115	4.1
	Kelly Santos	12	0	169	16	42	.381	0	0		12	20	.600	12	20	32	7	20	3	14	9	44	3.7
<	Lenae Williams	27	0	177	30	101	.297	13	54	.241	0	5	.000	7	12	19	4	15	4	14	0	73	2.7
N N N	Stacy Clinesmith	12	0	105	8	21	.381	6	15	.400	5	6	.833	1	4	5	17	6	1	6	1	27	2.3
	Jill Chapman-Daily	19	0	119	10	27	.370	0	1	.000	2	3	.667	11	15	26	0	20	3	8	2	22	1.2
	Begona Garcia	8	0	64	2	11	.182	2	6	.333	2	4	.500	0	4	4	9	8	3	11	0	8	1.0
0	Oksana Zakaluzhnaya	3	0	10	1	3	.333	0	0		0	0		0	0	0	0	3	0	0	1	2	0.7
N L	SHOCK	32	-	6450	766	1919	.399	110	364	.302	472	651	.725	360	719	1079	478	609	201	541	132	2114	66.1
2	OPPONENTS	32	-	6450	828	1984	.417	146	447	.327	464	605	.767	314	669	983	465	637	277	443	139	2266	70.8

			SING	iLE-G	AME	HIG	HS -			A	/ERAG	E PER	GAME				AVE	RAGE	PER 40	MINU	TES	
5	PLAYER	MIN	REB	AST	ST	то	BL	PTS	MIN	REB	AST	STL	то	BLK	PTS	REB	AST	PF	STL	то	BLK	PTS
	Swin Cash	43	15	5	3	7	4	25	33.7	6.9	2.7	1.16	3.1	0.97	14.8	8.2	3.2	3.2	1.37	3.7	1.15	17.6
	Wendy Palmer	34	15	4	4	4	1	20	29.0	6.0	1.3	0.81	2.1	0.13	11.5	8.3	1.7	3.8	1.12	2.9	0.17	15.9
	Deanna Nolan	36	6	5	4	6	2	18	25.1	2.7	1.9	0.84	1.9	0.38	8.7	4.3	3.1	3.7	1.34	3.0	0.60	13.8
	Astou Ndiaye-Diatta	32	12	4	2	5	2	15	24.3	5.1	1.2	0.53	1.8	0.38	8.6	8.4	2.0	3.4	0.88	3.0	0.62	14.2
	Elaine Powell	36	8	8	4	5	2	18	26.5	4.2	4.0	1.53	2.7	0.53	9.9	6.3	6.0	1.9	2.32	4.1	0.81	14.9
	Dominique Canty	38	7	8	3	6	2	17	22.3	2.5	3.0	0.75	2.0	0.14	5.7	4.4	5.3	3.8	1.34	3.6	0.26	10.2
	Ayana Walker	28	10	2	4	4	4	16	17.1	3.7	0.5	0.38	0.9	1.06	5.1	8.6	1.2	4.1	0.88	2.1	2.48	11.8
	Barbara Farris	33	6	2	2	5	2	14	17.6	2.9	0.5	0.38	1.2	0.28	4.5	6.7	1.1	4.4	0.85	2.7	0.64	10.1
P	Edwina Brown	33	6	6	3	6	2	12	19.6	2.9	2.1	0.89	2.1	0.25	4.1	6.0	4.2	5.3	1.82	4.4	0.51	8.4
	Kelly Santos	25	7	2	1	6	3	9	14.1	2.7	0.6	0.25	1.2	0.75	3.7	7.6	1.7	4.7	0.71	3.3	2.13	10.4
	Lenae Williams	14	3	1	1	3	0	8	6.6	0.7	0.1	0.15	0.5	0.00	2.7	4.3	0.9	3.4	0.90	3.2	0.00	16.5
	Stacy Clinesmith	18	2	4	1	2	1	8	8.8	0.4	1.4	0.08	0.5	0.08	2.3	1.9	6.5	2.3	0.38	2.3	0.38	10.3
	Jill Chapman-Daily	12	4	0	1	2	1	4	6.3	1.4	0.0	0.16	0.4	0.11	1.2	8.7	0.0	6.7	1.01	2.7	0.67	7.4
	Begona Garcia	19	2	3	2	4	0	6	8.0	0.5	1.1	0.38	1.4	0.00	1.0	2.5	5.6	5.0	1.88	6.9	0.00	5.0
	Oksana Zakaluzhnaya	7	0	0	0	0	1	2	3.3	0.0	0.0	0.00	0.0	0.33	0.7	0.0	0.0	12.0	0.00	0.0	4.00	8.0
	SHOCK	225	45	22	16	27	9	91	201.6	33.7	14.9	6.28	16.9	4.13	66.1	33.5	14.8	18.9	6.23	16.8	4.09	65.6
	OPPONENTS	225	43	27	13	23	9	94	201.6	30.7	14.5	8.66	13.8	4.34	70.8	30.5	14.4	19.8	8.59	13.7	4.31	70.3

2018 SEAS 0N

WNBA

IN GAME

YEAR-BY-YEAR RESULTS | 2002 | DETROIT SHOCK



ORGANIZATION

BASKETBAL OPERATIONS

GAME-BY-GAME RESULTS - 2002

DATE	OPPONENT	W/L	RESULTS	номе	ROAD	TOTAL	HIGH SCORING	HIGH REBOUNDS	HIGH ASSISTS	OPP. SCORING	ATT	170
May 30	@Orlando	L	66-80	0-0	0-1	0-1	Cash-16	Ndiaye-Diatta-7	Nolan-5	S. Johnson/Sales-2	2 13,111	12/12/10
Jun 1	@Indiana	L	62- 79	0-0	0-2	0-2	Nolan-15	Brown-6	Cash/Brown-5	Catchings-23	13,014	1
Jun 2	INDIANA	L	65-78	0-1	0-2	0-3	Palmer-16	Palmer-5	Brown-6	Catchings-27	5,681	
Jun 5	@New York	L	59-60	0-1	0-3	0-4	Cash-15	Cash/Palmer-8	Brown-6	Johnson-21	13,181	
Jun 6	@Cleveland	L	55-72	0-1	0-4	0-5	Palmer-15	Brown-5	Canty-6	Melvin-19	5,957	
Jun 9	NEW YORK	L	63-70	0-2	0-4	0-6	Cash-14	Palmer-15	Brown-5	Robinson-19	3,315	1
Jun 11	@Los Angeles	L	80-90	0-2	0-5	0-7	Nolan-18 Milton-Jones-18	Cash-8	Canty-3	Leslie-18	7,487	
Jun 13	@Phoenix	L	67- 70	0-2	0-6	0-8	Palmer-20	Cash-7 Ndiaye-Diatta-7	Canty-5	Gillom-15	7,358	
Jun 15	@Portland	L	60- 67	0-2	0-7	0-9	Palmer-14	Cash-12	Brown-5	Burras-14	6,995	
Jun 18	@Washington	L	67- 75	0-2	0-8	0-10	Nolan/Palmer-16	Palmer-9	Canty-5	Holdsclaw-24	13,130	
Jun 21	ORLANDO	L	59-80	0-3	0-8	0-11	Cash-20	Walker/Palmer-9	Canty-2 Ndiaye-Diatta-2	Sales-24	5,862	
Jun 26	CHARLOTTE	L	73-80	0-4	0-8	0-12	Canty-17	Ndiaye-Diatta-7	Canty-6	Stinson-22	4,012	
Jun 28	MIAMI	L	74- 78(OT)	0-5	0-8	0-13	Cash-17	Palmer-9	Canty-8	Sam-27	3,623	
Jun 30	SACRAMENTO	W	71-60	1-5	0-8	1-13	Cash-19	Cash-11	Canty-6	Smith-13	5,962	
Jul 1	@Minnesota	L	80- 85(OT)	1-5	0-9	1-14	Cash-16	Cash-8	Cash-5	Smith-28	5,482	
Jul 6	@Houston	L	40- 61	1-5	0-10	1-15	Ndiaye-Diatta-12	Cash-6 Ndiaye-Diatta-6	Nolan-3	Thompson-19	2,423	
Jul 8	@Utah	L	76-94	1-5	0-11	1-16	Cash-25	Cash-6	Nolan-5	Goodson-21	6,952	
Jul 10	NEW YORK	W	66- 63	2-5	0-11	2-16	Cash-16	Cash-10	Canty-4	Robinson-17	10,893	
Jul 12	MINNESOTA	W	72- 69	3-5	0-11	3-16	Cash-18	Cash-6	Powell-5	Smith-27	8,437	
Jul 18	@Washington	L	59-63	3-5	0-12	3-17	Cash-16	Cash-15	Brown-5	Bullett-22	19,766	
Jul 20	MIAMI	W	69-48	4-5	0-12	4-17	Cash-11	Ndiaye-Diatta-6	Nolan/Powell-5	Neves-9	5,984	
Jul 23	UTAH	L	75-86	4-6	0-12	4-18	Cash-21	Cash-11	Powell-5	Ferdinand-Harris	-2 3,753	
Jul 25	WASHINGTON	W	64-58	5-6	0-12	5-18	Cash-17	Ndiaye-Diatta-12	Powell-6	Bullett-15	5,122	
Jul 27	@Charlotte	W	74-66	5-6	1-12	6-18	Cash-20	Cash-10	Powell-8	Stinson-17	7,425	
Jul 28	SEATTLE	L	59-72	5-7	1-12	6-19	Cash-15	Ndiaye-Diatta-7 Powell-7	Powell-4	Bird-18	6,308	
Aug 1	CLEVELAND	L	66-68	5-8	1-12	6-20	Cash-19	Cash-10	Powell-5	Melvin-20	5,156	
Aug 3	@Cleveland	W	68- 57	5-8	2-12	7-20	Cash-24	Cash-14	Powell-6	Melvin-15	10,141	
Aug 4	PHOENIX	W	91-75	6-8	2-12	8-20	Cash-14	Cash-9	Canty-7	Gillom-20	6,977	
Aug 6	CHARLOTTE	L	65-76	6-9	2-12	8-21	Powell-15	Santos-7	Cash-5	Sutton-Brown-1	9 5,562	
Aug 9	INDIANA	W	55-54	7-9	2-12	9-21	Brown/Cash-10	Powell-5	Powell-4	Catchings-21	7,524	
Aug 11	@Orlando	L	58-71	7-9	2-13	9-22	Powell-15	Powell-8	Powell-4	Sales-19	7,286	
Aug 13	@Miami	L	56-61	7-9	2-14	9-23	Cash-13	Cash-8	Cash-4	Lennox-20	9,153	



	RECORD	HOME	ROAD	ОТ
All Games	10-22	6-10	4-12	3-2
vs. Eastern	7-14	4-6	3-8	2-0
vs. Western	3-8	2-4	1-4	1-2

BY MONTH - RE	GULAR SEASON	WIN	I-LOSE STRE	AKS
June	4-8	OVERALL	HOME	ROAD
July	3-10	Win - 2	Win - 3	Win - 2
August	3-4	Loss - 4	Loss - 4	Loss - 5

PLAYER STATISTICS

ORGANIZATION

BASKETBAL OPERATIONS

PLAYERS

2018 SEAS 0N

TEAM HISTORY

WNBA

OPPONENTS

	FIELD GOALS 3-POINT FG FREE THROWS REBOUNDS																					
PLAYER	G	GS	MIN	FG	FGA	РСТ	FG	FGA	РСТ	FT	FTA	РСТ	OFF	DEF	тот	AST	PF	STL	то	BLK	PTS	AVG
Astou Ndiaye-Diatta	32	31	913	156	341	.457	5	15	.333	59	76	.776	60	111	171	49	82	22	73	28	376	11.8
Wendy Palmer	22	22	651	91	215	.423	11	33	.333	40	59	.678	38	116	154	23	64	23	48	4	233	10.6
Elena Tornikidou	32	32	777	111	249	.446	22	49	.449	63	71	.887	28	49	77	56	59	19	59	14	307	9.6
Edwina Brown	32	14	800	85	232	.366	20	53	.377	47	60	.783	31	70	101	87	83	33	68	7	237	7.4
Deanna Nolan	27	0	545	64	194	.330	21	73	.288	43	53	.811	16	37	53	30	43	17	35	6	192	7.1
Dominique Canty	32	18	625	70	193	.363	1	5	.200	56	74	.757	45	38	83	70	69	31	55	1	197	6.2
Jae Kingi-Cross	29	17	625	55	142	.387	33	88	.375	26	36	.722	20	43	63	74	42	31	53	8	169	5.8
Claudia Neves	22	15	407	34	94	.362	19	52	.365	8	8	1.000	3	26	29	34	21	21	28	0	95	4.3
Barbara Farris	31	10	559	46	98	.469	0	0		37	58	.638	41	68	109	16	68	7	30	5	129	4.2
Kelly Santos	14	0	153	20	42	.476	0	1	.000	12	18	.667	11	16	27	5	23	3	12	3	52	3.7
Carla Boyd	21	0	230	23	67	.343	11	36	.306	18	20	.900	10	16	26	14	32	11	16	2	75	3.6
Rachael Sporn	23	1	265	19	47	.404	0	0		3	9	.333	21	31	52	11	16	7	13	4	41	1.8
SHOCK	32	-	6550	774	1914	.404	143	405	.353	412	542	.760	324	621	945	469	602	225	498	82	2103	65.7
OPPONENTS	32	-	6550	848	1837	.462	127	340	.374	446	583	.765	279	702	981	438	591	262	483	109	2269	70.9

PPON			SING	LE-G	AME	HIG	HS -			· A'	VERAG	GE PER	GAME				AVI	RAGE	PER 40	MINU	TES	
0	PLAYER	MIN	REB	AST	ST	то	BL	PTS	MIN	REB	AST	STL	то	BLK	PTS	REB	AST	PF	STL	то	BLK	PTS
	Ashtou Ndiaye-Diatta	39	12	5	3	5	4	27	28.5	5.3	1.5	0.69	2.3	0.88	11.8	7.5	2.1	3.6	0.96	3.2	1.23	16.5
LON	Wendy Palmer	41	13	3	3	5	1	17	29.6	7.0	1.0	1.05	2.2	0.18	10.6	9.5	1.4	3.9	1.41	2.9	0.25	14.3
ARLINGTON	Elena Tornikidou	36	8	6	2	6	2	22	24.3	2.4	1.8	0.59	1.8	0.44	9.6	4.0	2.9	3.0	0.98	3.0	0.72	15.8
ARL	Edwina Brown	40	9	7	5	5	1	19	25.0	3.2	2.7	1.03	2.1	0.22	7.4	5.1	4.3	4.2	1.65	3.4	0.35	11.9
	Deanna Nolan	31	6	4	3	4	2	15	20.2	2.0	1.1	0.63	1.3	0.22	7.1	3.9	2.2	3.2	1.25	2.6	0.44	14.1
	Dominique Canty	36	11	7	4	5	1	20	19.5	2.6	2.2	0.97	1.7	0.03	6.2	5.3	4.5	4.4	1.98	3.5	0.06	12.6
GAME	Jae Kingi-Cross	40	8	6	4	6	2	25	21.6	2.2	2.6	1.07	1.8	0.28	5.8	4.0	4.7	2.7	1.98	3.4	0.51	10.8
IN G	Claudia Neves	42	3	5	3	4	0	16	18.5	1.3	1.5	0.95	1.3	0.00	4.3	2.9	3.3	2.1	2.06	2.8	0.00	9.3
	Barbara Farris	39	8	3	2	3	1	12	18.0	3.5	0.5	0.23	1.0	0.16	4.2	7.8	1.1	4.9	0.50	2.1	0.36	9.2
	Kelly Santos	25	5	2	1	4	2	11	10.9	1.9	0.4	0.21	0.9	0.21	3.7	7.1	1.3	6.0	0.78	3.1	0.78	13.6
NS NS	Carla Boyd	23	4	3	2	5	1	14	11.0	1.2	0.7	0.52	0.8	0.10	3.6	4.5	2.4	5.6	1.91	2.8	0.35	13.0
ATIONS	Rachael Sporn	30	9	2	2	2	1	9	11.5	2.3	0.5	0.30	0.6	0.17	1.8	7.8	1.7	2.4	1.06	2.0	0.60	6.2
REL	SHOCK	250	40	21	14	26	7	89	204.7	29.5	14.7	7.03	15.6	2.56	65.7	28.9	14.3	18.4	6.87	15.2	2.50	64.2
	OPPONENTS	250	41	23	14	23	9	98	204.7	30.7	13.7	8.19	15.1	3.41	70.9	30.0	13.4	18.0	8.00	14.7	3.33	69.3



ORGANIZATION

BASKETBAL OPERATIONS

PLAYERS

2018 SEASON

TEAM HISTORY

WNBA

OPPONENTS

ARLINGTON

IN GAME

GAME-BY-GAME RESULTS - 2001

DATE	OPPONENT	W/L	RESULTS	HOME	ROAD	TOTAL	HIGH SCORING	HIGH REBOUNDS	HIGH ASSISTS	OPP. SCORING	ATT
Jun 2	HOUSTON	L	73- 74	0-1	0-0	0-1	Ndiaye-Diatta-24	Ndiaye-Diatta/Palmer-6	6 Tornikidou-5	Thompson-28	9,401
Jun 5	ORLANDO	L	71-92	0-2	0-0	0-2	Nolan-12	Ndiaye-Diatta-9	Brown-5	Sales-19	4,013
Jun 7	@Houston	L	66-87	0-2	0-1	0-3	Tornikidou-15	Palmer-9	Ndiaye-Diatta-4	Arcain-27	9,538
Jun 12	@Miami	W	68- 67(OT)	0-2	1-1	1-3	Canty/Palmer-16	Palmer-9	Brown-4	Brondello-23	7,318
Jun 14	WASHINGTON	W	80- 65	1-2	1-1	2-3	Ndiaye-Diatta-22	Ndiaye-Diatta/Palmer-9	Ndiaye-Diatta-4	Massaline-11 Holdsclaw-11 McCray-11	4,422
Jun 16	@Charlotte	W	72- 69(2OT)	1-2	2-1	3-3	Canty-20	Farris-8	Canty-7	Enis-11	5,540
Jun 17	MINNESOTA	L	63-71	1-3	2-1	3-4	Boyd-14	Ndiaye-Diatta-12	Brown/Canty-3	Smith-40	5,076
Jun 22	@Indiana	L	56-77	1-3	2-2	3-5	Canty-10	Ndiaye-Diatta-6	Kingi-Cross-5	R. Williams-16	7,116
Jun 23	INDIANA	L	70- 74	1-4	2-2	3-6	Neves-16	Sporn/Santos-5	Canty-6	Scott-15	5,459
Jun 26	LOS ANGELES	L	89- 98(OT)	1-5	2-2	3-7	Brown-18 Ndiaye-Diatta-8	Farris-8	Brown-5	Leslie-28	5,380
Jun 27	@Charlotte	L	50- 74	1-5	2-3	3-8	Ndiaye-Diatta-13	Farris-6	Canty-3	Stinson-23	4,036
Jun 29	PHOENIX	W	75-71	2-5	2-3	4-8	Kingi-Cross-25	Canty-11	Kingi-Cross-4	Gillom-25	6,716
Jul 2	@New York	L	60-66	2-5	2-4	4-9	Tornikidou-16	Kingi-Cross-8	Canty-4	Phillips-16	14,052
Jul 6	CHARLOTTE	L	50- 67	2-6	2-4	4-10	Nolan-11	Ndiaye-Diatta-9	Farris-2 Ndiaye-Diatta-2 Kingi-Cross-2	Staley-17	5,780
Jul 8	@Orlando	L	67- 73	2-6	2-5	4-11	Brown-15	Tornikidou-7	Canty-3 M	S. Johnson-19 cWilliams-Frank-	6,870 19
Jul 11	@Washington	W	64- 52	2-6	3-5	5-11	Ndiaye-Diatta-20	Ndiaye-Diatta-10	Neves/ Ndiaye-Diat	ta-5 McCray-12	19,093
Jul 13	MIAMI	L	55-56	2-7	3-5	5-12	Ndiaye-Diatta-19	Palmer-8	Kingi-Cross-6	Brondello-14	6,170
Jul 14	@Miami	L	51-66	2-7	3-6	5-13	Nolan-10	Palmer-8 Ca	anty/ Ndiaye-Diatta Palmer-2	-2 Brondello-14	8,398
Jul 18	NEW YORK	L	67-80	2-8	3-6	5-14	Ndiaye-Diatta-19	Palmer-8	Brown/Neves-2 Tornikidou-2	Phillips-20	13,378
Jul 21	@Sacramento	L	52-66	2-8	3-7	5-15	Ndiaye-Diatta-13 Kingi-Cross-13	Brown-9	Brown-5	Griffith-19	9,365
Jul 22	@Portland	W	80- 77(OT)	2-8	4-7	6-15	Ndiaye-Diatta-18	Palmer-7 (Canty/ Tornikidou-	4 Stiles-21	7,626
Jul 24	@Seattle	L	69- 74(OT)	2-8	4-8	6-16	Ndiaye-Diatta-23	Palmer-11	Tornikidou-6	Jackson-25	4,323
Jul 26	@Phoenix	L	62-63	2-8	4-9	6-17	Ndiaye-Diatta-23	Ndiaye-Diatta-7	Brown-6	Stepanova-20	8,508
Jul 28	CLEVELAND	L	50- 57	2-9	4-9	6-18	Palmer-14	Ndiaye-Diatta-8	Kingi-Cross-4	Jones-12	7,775
Jul 29	ORLANDO	W	64-62	3-9	4-9	7-18	Brown-13	Brown-6	Brown-5 M	Hicks-15 cWilliams-Frank-	4,763 15
Aug 1	@New York	L	63-66	3-9	4-10	7-19	Tornikidou-22	Palmer-11	Brown-5	Johnson/Phillips-17	15,223
Aug 4	PORTLAND	W	70- 65	4-9	4-10	8-19	Brown-15	Palmer-13	Kingi-Cross-4	Stiles-16	5,889
Aug 7	UTAH	L	69-76	4-10	4-10	8-20	Ndiaye-Diatta-27	Farris/Ndiaye-Diatta	-3 Brown-6	Williams-26	6,263
Aug 8	@Cleveland	L	66-73	4-10	4-11	8-21	Ndiaye-Diatta-19	Brown-5	Brown-7	Jones/Taylor-14	10,978
Aug 10	WASHINGTON	W	69-63	5-10	4-11	9-21	Tornikidou-21	Palmer-8	Kingi-Cross-5	Bullett-21	9,064
Aug 12	@Indiana	L	66-83	5-10	4-12	9-22	Palmer-17	Palmer-6	Brown-4	R. Williams-20	15,198
Aug 14	CLEVELAND	W	76- 65	6-10	4-12	10-22	Tornikidou-16	Palmer-5	Brown-7	Taylor-21	9,799

YEAR-BY-YEAR RESULTS | 2000 | DETROIT SHOCK



HOME/ROAD - REGULAR SEASON

	RECORD	HOME	ROAD	от
All Games	14-18	8-8	6-10	0-1
vs. Eastern	10-11	6-5	4-6	0-0
vs. Western	4-7	2-3	2-4	0-1

BY MONTH - RE	GULAR SEASON	WIN	I-LOSE STRE	AKS
June	7-6	OVERALL	HOME	ROAD
July	5-9	Win - 2	Win - 2	Win - 2
August	2-3	Loss - 4	Loss - 3	Loss - 3

PLAYER STATISTICS

				FIE	LD GO	ALS	3-	POINT	FG		FREE TH	rows		REBOU	NDS	-							
PLAYER		G	GS	MIN	FG	FGA	РСТ	FG	FGA	РСТ	FT	FTA	РСТ	OFF	DEF	тот	AST	PF	STL	то	BLK	PTS	AVG
Wendy Palme	r	32	30	914	167	373	.448	12	48	.250	95	135	.704	67	152	219	39	112	20	65	10	441	13.8
Astou Ndiaye-	Diatta	32	32	868	158	333	.474	1	6	.167	29	51	.569	65	122	187	40	87	23	64	22	346	10.8
Elena Tornikid	ou	32	32	869	122	241	.506	1	8	.125	85	93	.914	41	69	110	82	73	29	68	13	330	10.3
Dominique Ca	nty	28	27	784	83	203	.409	0	5	.000	91	131	.695	31	39	70	82	64	49	51	5	257	9.2
Tamicha Jacks	on	17	0	267	41	106	.387	8	32	.250	26	35	.743	8	17	25	36	30	22	21	0	116	6.8
Claudia Neves		30	20	636	63	166	.380	28	92	.304	25	30	.833	8	27	35	59	30	31	55	1	179	6.0
Edwina Brown	I	32	7	619	60	168	.357	1	4	.250	67	80	.838	36	52	88	72	77	24	68	5	188	5.9
Anna DeForge		27	10	433	51	126	.405	18	56	.321	25	32	.781	9	38	47	47	34	27	33	4	145	5.4
Oksana Zakalu	ızhnaya	23	0	258	38	73	.521	3	7	.429	10	11	.909	15	31	46	2	45	5	19	13	89	3.9
Olympia Scott		28	0	369	37	89	.416	0	2	.000	26	40	.650	28	52	80	28	83	12	45	10	100	3.6
Barbara Farris		14	2	130	15	30	.500	0	1	.000	15	27	.556	16	16	32	2	30	6	14	1	45	3.2
Joy Holmes-Ha	arris	29	0	271	33	70	.471	4	11	.364	21	30	.700	17	28	45	14	36	11	16	4	91	3.1
Madinah Slais	e	3	0	7	0	2	.000	0	1	.000	4	4	1.000	0	1	1	0	0	1	0	0	4	1.3
SHOCK		32	-	6425	868	1980	.438	76	273	.278	519	699	.742	341	644	985	503	701	260	530	88	2331	72.8
OPPONENTS		32	-	6425	905	1967	.460	136	372	.366	480	652	.736	331	640	971	513	672	284	543	148	2426	75.8

	SINGLE-GAME HIGHS							AVERAG	GE PER	GAME			AVERAGE PER 40 MINUTES								
PLAYER	MIN	REB	AST	ST	то	BL PTS	MIN	REB AST	STL	то	BLK	PTS	REB	AST	PF	STL	то	BLK	PTS		
Wendy Palmer	43	12	4	3	6	2 32	28.6	6.8 1.2	0.63	2.0	0.31	13.8	9.6	1.7	4.9	0.88	2.8	0.44	19.3		
Astou Ndiaye-Diatta	41	12	4	3	5	3 19	27.1	5.8 1.3	0.72	2.0	0.69	10.8	8.6	1.8	4.0	1.06	2.9	1.01	15.9		
Elena Tornikidou	40	7	6	4	7	3 25	27.2	3.4 2.6	0.91	2.1	0.41	10.3	5.1	3.8	3.4	1.33	3.1	0.60	15.2		
Dominique Canty	36	7	8	5	5	1 22	28.0	2.5 2.9	1.75	1.8	0.18	9.2	3.6	4.2	3.3	2.50	2.6	0.26	13.1		
Tamicha Jackson	28	4	7	4	4	0 14	15.7	1.5 2.1	1.29	1.2	0.00	6.8	3.7	5.4	4.5	3.30	3.1	0.00	17.4		
Claudia Neves	33	5	4	6	6	1 19	21.2	1.2 2.0	1.03	1.8	0.03	6.0	2.2	3.7	1.9	1.95	3.5	0.06	11.3		
Edwina Brown	32	8	8	3	6	2 17	19.3	2.8 2.3	0.75	2.1	0.16	5.9	5.7	4.7	5.0	1.55	4.4	0.32	12.1		
Anna DeForge	40	6	7	4	3	1 13	16.0	1.7 1.7	1.00	1.2	0.15	5.4	4.3	4.3	3.1	2.49	3.0	0.37	13.4		
Oksana Zakaluzhnaya	23	7	1	1	4	3 15	11.2	2.0 0.1	0.22	0.8	0.57	3.9	7.1	0.3	7.0	0.78	2.9	2.02	13.8		
Olympia Scott	23	8	4	2	3	2 16	13.2	2.9 1.0	0.43	1.6	0.36	3.6	8.7	3.0	9.0	1.30	4.9	1.08	10.8		
Barbara Farris	23	10	1	2	2	1 9	9.3	2.3 0.1	0.43	1.0	0.07	3.2	9.8	0.6	9.2	1.85	4.3	0.31	13.8		
Joy Holmes-Harris	25	7	2	2	2	2 11	9.3	1.6 0.5	0.38	0.6	0.14	3.1	6.6	2.1	5.3	1.62	2.4	0.59	13.4		
Madinah Slaise	3	1	0	1	0	0 4	2.3	0.3 0.0	0.33	0.0	0.00	1.3	5.7	0.0	0.0	5.71	0.0	0.00	22.9		
SHOCK	225	42	26	20	26	8 111	200.8	30.8 15.7	8.13	16.6	2.75	72.8	30.7	15.7	21.8	8.09	16.5	2.74	72.6		
OPPONENTS	225	44	31	15	28	10 108	200.8	30.3 16.0	8.88	17.0	4.63	75.8	30.2	16.0	20.9	8.84	16.9	4.61	75.5		

2018 SEAS 0N

WNBA

COMMUNITY RELATIONS

YEAR-BY-YEAR RESULTS | 2000 | DETROIT SHOCK



GAME-BY-GAME RESULTS - 2000

DATE	OPPONENT	W/L	RESULTS	номе	ROAD	TOTAL	HIGH SCORING	HIGH REBOUNDS	HIGH ASSISTS	OPP. SCORING	ATT			
Jun 3	SACRAMENTO	W	77- 74	1-0	0-0	1-0	Tornikidou-18	Ndiaye-Diatta-12	Canty-6	Griffith-24	9,835			
Jun 5	@Minnesota	L	68-88	1-0	0-1	1-1	Palmer-15	Palmer-6	Canty-4	Folkl-19	5,816			
Jun 7	NEW YORK	L	69-73	1-1	0-1	1-2	Canty-22	Ndiaye-Diatta-6	Canty-4	Johnson-22	4,788			
Jun 9	INDIANA	W	80- 76	2-1	0-1	2-2	Ndiaye-Diatta-18	Ndiaye-Diatta-8	Canty/Brown-3 Tornikidou-3	White-20	5,013			
Jun 12	CHARLOTTE	L	67- 78	2-2	0-1	2-3	Tornikidou-16	Ndiaye-Diatta-7	Brown-3	Mapp/Stinson -21	5, 135			
Jun 13	@Miami	L	61- 74	2-2	0-2	2-4	Jackson-14 Tornikidou-14	Zakaluzhnaya-6	Neves-3	Sam-17	7,023			
Jun 16	@Cleveland	W	93-81	2-2	1-2	3-4	Canty-22	Ndiaye-Diatta-8	Canty/Jackson-7	Melvin-28	7,989			
Jun 18	INDIANA	W	111- 74	3-2	1-2	4-4	Palmer-22	Scott-6	Jackson-5	Grubin-19	5,108			
Jun 19	@Washington	L	55-80	3-2	1-3	4-5	Jackson-13	Ndiaye-Diatta/Palme Scott-5	diaye-Diatta/Palmer-5 Jackson-3 Scott-5					
Jun 21	@New York	W	67-63	3-2	2-3	5-5	Neves-16	Palmer-10	Neves/ Tornikidou-3	Whitmore-14	12,123			
Jun 24	WASHINGTON	L	70- 76	3-3	2-3	5-6	Canty-14	Palmer-6	Canty/Neves-3 Tornikidou-3	Bullett-21	8,266			
Jun 25	@Charlotte	W	84-81	3-3	3-3	6-6	Tornikidou-25	Scott-8	lackson/ Tornikidou-	5 Enis-18	3,801			
Jun 28	@Seattle	W	82-78	3-3	4-3	7-6	Palmer-32	Palmer-12	Canty-5	Vodichkova-22	7,929			
Jul 1	@Sacramento	L	96-108	3-3	4-4	7-7	Palmer-20	Palmer-9	Tornikidou-6	Holland-Corn-19 Smith-19	6,965			
Jul 2	@Los Angeles	L	63-85	3-3	4-5	7-8	Palmer-12	Palmer-9	Brown/Jackson-3	Mabika-21	5,486			
Jul 6	@Phoenix	L	69-81	3-3	4-6	7-9	Neves-12	Holmes-Harris-7	Brown/Neves-4	Reed-22	10,497			
Jul 7	@Utah	W	73-69	3-3	5-6	8-9	Ndiaye-Diatta-18	Palmer-12	DeForge-7	Williams-22	7,649			
Jul 9	ORLANDO	L	62-68	3-4	5-6	8-10	Palmer-19	Palmer-9	DeForge-6	A. Johnson-17	6,214			
Jul 12	SEATTLE	W	61-56	4-4	5-6	9-10	Canty-15	Tornikidou-7	Tornikidou-4	Redd-17	9,853			
Jul 14	MIAMI	W	80-50	5-4	5-6	10-10	Palmer-15	Palmer-9	Canty/Palmer-4 Tornikidou-4	Colleton-11	5,398			
Jul 19	@Orlando	L	78-88	5-4	5-7	10-11	Neves-19	Ndiaye-Diatta/Palmer	-6 Brown/Neves-4	Sales-20	9,464			
Jul 21	HOUSTON	L	74- 76(OT)	5-5	5-7	10-12	Palmer-22	Palmer-12	Brown-4	Cooper-27	10,147			
Jul 24	PORTLAND	L	57-61	5-6	5-7	10-13	Tornikidou-12	Palmer-10	Brown/Neves-3	Witherspoon-18	4,648			
Jul 26	MIAMI	W	78- 62	6-6	5-7	11-13	Palmer-17	Farris-10	Canty-4	Flores-10	4,480			
Jul 28	@Cleveland	L	60-80	6-6	5-8	11-14	Palmer-13	Palmer-9	Brown-8	Hall-19	11,041			
Jul 29	CHARLOTTE	W	75-72	7-6	5-8	12-14	Palmer-21	Ndiaye-Diatta-9	Tornikidou-4	Mapp-25	6,735			
Jul 31	CLEVELAND	L	65-76	7-7	5-8	12-15	Palmer-16	Ndiaye-Diatta-11	Canty-6	Darling-17	4,857			
Aug 2	LOS ANGELES	L	81-84	7-8	5-8	12-16	Canty-17	Ndiaye-Diatta-12	Ndiaye-Diatta-4	Leslie-27	7,848			
Aug 4	@Washington	L	72-96	7-8	5-9	12-17	Ndiaye-Diatta-19	Ndiaye-Diatta/Scot	-7 Canty-4	Page-20	16,548			
Aug 6	@Orlando	L	63-92	7-8	5-10	12-18	Canty-10	Canty/ Ndiaye-Diatt	a-6 Neves-3	A. Johnson-25	8,479			
Aug 7	@Indiana	W	74- 63	7-8	6-10	13-18	Ndiaye-Diatta-18 Palmer-18	Ndiaye-Diatta-8	DeForge-4 Palmer-4	Wolters-14 R. Williams-14	12,213			
Aug 9	NEW YORK	W	66- 63	8-8	6-10	14-18	Ndiaye-Diatta-19	Ndiaye-Diatta-8	Canty-8	Phillips-14	9,124			

ORGANIZATION

YEAR-BY-YEAR RESULTS | 1999 | DETROIT SHOCK



HOME/ROAD - REGULAR SEASON

	RECORD	HOME	ROAD	ОТ
All Games	15-17	7-9	8-8	0-2
vs. Eastern	12-8	5-5	7-3	0-1
vs. Western	3-9	2-4	1-5	0-1

BY MONTH - RE	GULAR SEASON	WIN-LOSE STREAKS									
June	5-4	OVERALL	HOME	ROAD							
July	5-8	Win - 5	Win - 2	Win - 3							
August	5-5	Loss - 5	Loss - 3	Loss - 3							

PLAYER STATISTICS

			FIE	LD GO	ALS	3-F	POINT	FG		FREE THI	rows		REBOUI	NDS	-							
PLAYER	G	GS	MIN	FG	FGA	РСТ	FG	FGA	РСТ	FT	FTA	РСТ	OFF	DEF	тот	AST	PF	STL	то	BLK	PTS	AVG
Sandy Brondello	32	32	1002	152	347	.438	37	76	.487	83	98	.847	29	37	66	73	81	25	75	5	424	13.3
Jennifer Azzi	28	19	838	93	181	.514	30	58	.517	86	104	.827	5	56	61	106	103	24	56	4	302	10.8
Wendy Palmer	11	10	295	47	100	.470	4	16	.250	42	55	.764	27	78	105	12	44	6	26	4	140	12.7
Dominique Canty	26	11	646	76	229	.332	3	17	.176	94	136	.691	35	45	80	38	57	26	45	1	249	9.6
Korie Hlede	21	10	408	67	172	.390	8	24	.333	42	49	.857	24	31	55	25	49	22	32	2	184	8.8
Cindy Brown	21	21	490	46	146	.315	7	30	.233	45	65	.692	35	78	113	22	45	25	35	12	144	6.9
Val Whiting-Raymond	31	20	764	76	200	.380	0	0		50	110	.455	66	141	207	49	84	40	46	31	202	6.5
Rachael Sporn	18	10	340	44	94	.468	0	1	.000	18	28	.643	26	33	59	27	45	15	16	4	106	5.9
Carla Boyd	32	26	694	69	174	.397	17	51	.333	17	27	.630	25	47	72	51	84	24	54	8	172	5.4
Astou Ndiaye-Diatta	31	1	438	70	160	.438	0	1	.000	24	39	.615	25	74	99	17	51	11	32	18	164	5.3
Claudia Neves	30	0	306	25	95	.263	14	60	.233	12	19	.632	8	15	23	29	32	16	23	0	76	2.5
Olympia Scott	8	0	52	6	18	.333	0	0		4	6	.667	3	9	12	3	14	0	5	3	16	2.0
Wanda Guyton	11	0	98	4	17	.235	0	0		13	16	.813	8	18	26	2	21	2	10	2	21	1.9
Elena Tornikidou	11	0	86	9	23	.391	0	0		2	6	.333	3	6	9	8	8	1	11	1	20	1.8
Lesley Brown	13	0	43	7	16	.438	1	2	.500	4	6	.667	2	7	9	2	10	0	6	1	19	1.5
SHOCK	32	-	6500	791	1972	.401	121	336	.360	536	764	.702	321	675	996	464	728	238	483	96	2239	70.0
OPPONENTS	32	-	6500	830	1901	.437	114	338	.337	529	736	.719	293	769	1062	514	723	262	532	133	2303	72.0

		SINGLE-GAME HIGHS							AVERAGE PER GAME								AVERAGE PER 40 MINUTES									
	PLAYER	MIN	REB	AST	ST	то	BL	PTS	MIN	REB	AST	STL	то	BLK	PTS	REB	AST	PF	STL	то	BLK	PTS				
AKLINGLUN	Sandy Brondello	46	5	7	3	5	2	33	31.3	2.1	2.3	0.78	2.3	0.16	13.3	2.6	2.9	3.2	1.00	3.0	0.20	16.9				
	Jennifer Azzi	40	7	8	4	6	3	27	29.9	2.2	3.8	0.86	2.0	0.14	10.8	2.9	5.1	4.9	1.15	2.7	0.19	14.4				
	Wendy Palmer	35	14	2	3	4	2	27	26.8	9.5	1.1	0.55	2.4	0.36	12.7	14.2	1.6	6.0	0.81	3.5	0.54	19.0				
	Dominique Canty	40	6	4	3	5	1	18	24.8	3.1	1.5	1.00	1.7	0.04	9.6	5.0	2.4	3.5	1.61	2.8	0.06	15.4				
IN UAME	Korie Hlede	34	6	4	4	4	2	22	19.4	2.6	1.2	1.05	1.5	0.10	8.8	5.4	2.5	4.8	2.16	3.1	0.20	18.0				
	Cindy Brown	41	10	4	4	4	3	18	23.3	5.4	1.0	1.19	1.7	0.57	6.9	9.2	1.8	3.7	2.04	2.9	0.98	11.8				
	Val Whiting-Raymond	39	16	5	5	6	3	12	24.6	6.7	1.6	1.29	1.5	1.00	6.5	10.8	2.6	4.4	2.09	2.4	1.62	10.6				
	Rachael Sporn	33	8	4	3	3	1	14	18.9	3.3	1.5	0.83	0.9	0.22	5.9	6.9	3.2	5.3	1.76	1.9	0.47	12.5				
	Carla Boyd	32	7	4	4	5	2	14	21.7	2.3	1.6	0.75	1.7	0.25	5.4	4.1	2.9	4.8	1.38	3.1	0.46	9.9				
SNC	Astou Ndiaye-Diatta	28	11	2	2	4	3	14	14.1	3.2	0.5	0.35	1.0	0.58	5.3	9.0	1.6	4.7	1.00	2.9	1.64	15.0				
AII	Claudia Neves	19	3	3	3	3	0	11	10.2	0.8	1.0	0.53	0.8	0.00	2.5	3.0	3.8	4.2	2.09	3.0	0.00	9.9				
¥.	Olympia Scott	14	3	2	0	2	1	6	6.5	1.5	0.4	0.00	0.6	0.38	2.0	9.2	2.3	10.8	0.00	3.8	2.31	12.3				
	Wanda Guyton	16	5	2	2	3	1	7	8.9	2.4	0.2	0.18	0.9	0.18	1.9	10.6	0.8	8.6	0.82	4.1	0.82	8.6				
	Elena Tornikidou	13	4	2	1	2	1	8	7.8	0.8	0.7	0.09	1.0	0.09	1.8	4.2	3.7	3.7	0.47	5.1	0.47	9.3				
¥ I	Lesley Brown	13	3	1	1	2	1	9	3.3	0.7	0.2	0.08	0.5	0.08	1.5	8.4	1.9	9.3	0.93	5.6	0.93	17.7				
Σ	SHOCK	250	40	21	13	24	9	94	203.1	31.1	14.5	7.44	15.1	3.00	70.0	30.6	14.3	22.4	7.32	14.9	2.95	68.9				
	OPPONENTS	250	54	28	14	28	10	104	203.1	33.2	16.1	8.19	16.6	4.16	72.0	32.7	15.8	22.2	8.06	16.4	4.09	70.9				

PLAYERS

2018 SEAS 0N

ARLINGTON

IN GAME

MEDIA



GAME-BY-GAME RESULTS - 1999

DATE	OPPONENT	W/L	RESULTS	номе	ROAD	TOTAL	HIGH SCORING	HIGH REBOUNDS	HIGH ASSISTS	OPP. SCORING	ATT
Jun 12	@Minnesota	L	51-68	0-0	0-1	0-1	Brondello-15	Whiting-Raymond-16	Azzi/Brondello-3	Edwards-20	12,122
Jun 14	@Cleveland	W	73-71	0-0	1-1	1-1	Hlede-15 Brondello-15	Whiting-Raymond-7	Whiting-Raymond-4	Jones-24	5,895
Jun 17	ORLANDO	W	79- 74	1-0	1-1	2-1	Brondello-23	Ndiaye-Diatta-8	Brondello-7	S. Johnson-22	10,745
Jun 18	@Washington	W	76-69	1-0	2-1	3-1	Azzi-18	Whiting-Raymond-7	Whiting-Raymond-5	McCray-19	13,423
Jun 20	@New York	L	62-69	1-0	2-2	3-2	Brondello-16	C. Brown-10	Azzi-6	Whitmore-16	11,902
Jun 22	CHARLOTTE	W	75-69	2-0	2-2	4-2	Brondello-19	Ndiaye-Diatta-9	Azzi/Hlede-3	Bullett/Staley-13	3 7,212
Jun 24	HOUSTON	L	65-77	2-1	2-2	4-3	Hlede-17	C. Brown-6 Ndiaye-Diatta-6	Brondello-2	Cooper-24	7,448
Jun 26	PHOENIX	L	60-66	2-2	2-2	4-4	Canty-16	C. Brown-6	Brondello-3	Gillom-17	7,651
Jun 28	NEW YORK	W	91-71	3-2	2-2	5-4	Hlede-17	C. Brown/Canty-6	Brondello-5	Johnson-18	7,194
Jul 2	LOS ANGELES	L	81-91	3-3	2-2	5-5	Brondello-21	C. Brown-10	Brondello/Sporn-3	Leslie-18	7,681
Jul 4	SACRAMENTO	L	78-92	3-4	2-2	5-6	C. Brown-18	Whiting-Raymond-10	C. Brown/Hlede-4	Griffith-21	6,827
Jul 6	@Utah	L	94-104(2OT)	3-4	2-3	5-7	Brondello-33	C. Brown-10	Azzi-5	Williams-31	4,692
Jul 10	WASHINGTON	L	78- 83(2OT)	3-5	2-3	5-8	Brondello-15 Canty-15	Whiting-Raymond-13	Brondello/Azzi-4	Holdsclaw-20	8,358
Jul 12	@Orlando	W	76- 67	3-5	3-3	6-8	Brondello-22	Whiting-Raymond-15	Azzi-7	Congreaves-14 AcWilliams-Frank-2	8,487 14
Jul 16	@Washington	W	78- 68	3-5	4-3	7-8	Brondello-18	Whiting-Raymond/Spo	rn-7 Azzi-6	McCray/Page-18	13,600
Jul 17	CLEVELAND	W	77- 61	4-5	4-3	8-8	C. Brown-14	C. Brown-8	Azzi-8	Burras-13	7,632
Jul 21	UTAH	W	86-77	5-5	4-3	9-8	C. Brown-18	Whiting-Raymond-9	Azzi-6	Dydek-22	11,253
Jul 23	@Cleveland	W	69-60	5-5	5-3	10-8	Azzi-20	C. Brown-8	Azzi-8	Nemcova-16	8,106
Jul 25	CHARLOTTE	L	66- 78	5-6	5-3	10-9	Hlede-22	Boyd-7	Brondello-5	Bullett-20	7,215
Jul 27	@Houston	L	46-85	5-6	5-4	10-10	Azzi-10	C. Brown-9	Azzi-2	Cooper-20	11,105
									Brondello-2		
Jul 28	@Charlotte	L	65-84	5-6	5-5	10-11	Brondello-15	Whiting-Raymond-5	Whiting-Raymond-5	Stinson-27	6,588
Jul 31	CLEVELAND	L	53-55	5-7	5-5	10-12	Whiting-Raymond-9	Ndiaye-Diatta-11	Whiting-Raymond-4	Burras-10 Melvin-10	6,771
Aug 2	WASHINGTON	L	70- 75	5-8	5-5	10-13	Azzi-22	Whiting-Raymond-10	Azzi-4	Holdsclaw-23	7,029
Aug 4	MINNESOTA	W	59-56	6-8	5-5	11-13	Brondello-21	Whiting-Raymond-13	Canty-3	Reed-19	8,253
Aug 6	@Sacramento	L	58-71	6-8	5-6	11-14	Brondello-13	Whiting-Raymond-12	Azzi-3	Holland-Corn-15 Penicheiro-15	6,893
Aug 9	@Los Angeles	W	84- 59	6-8	6-6	12-14	Canty-18	Palmer-12	Brondello/Azzi-3	Milton-Jones-16	6 6,858
Aug 11	@Phoenix	L	57-68	6-8	6-7	12-15	Boyd-14	Palmer-12	Whiting-Raymond-4	Stepanova-16	11,352
Aug 13	NEW YORK	L	56-60	6-9	6-7	12-16	Brondello-15	Palmer-11	Canty-2	Hampton-12 Robinson-12 Wicks-12	12,106
Aug 15	@New York	W	63-57	6-9	7-7	13-16	Palmer-27	Palmer-14	Azzi-5	Weatherspoon-14	15.755
Aug 18	@Orlando	L	81-93	6-9	7-8	13-17	Azzi-19	Palmer-13	Azzi-5	McWilliams-Frank-	,
Aug 20	@Charlotte	w	58-57	6-9	8-8	14-17	Palmer-20	Palmer-9	Azzi/Boyd-4	Bullett-14	13,565
Aug 21	ORLANDO	W	74-68	7-9	8-8	15-17	Azzi-27	Palmer-14	Azzi/Canty/Boyd-2	S. Johnson-22	
Playoffs	5										
Aug 24	CHARLOTTE	L	54-60	8-9	8-8	15-18					

COMMUNITY RELATIONS

2019 SCHEDULE



HOME/ROAD - REGULAR SEASON

	RECORD	HOME	ROAD	ОТ
All Games	15-13	10-4	5-9	0-0
vs. Eastern	7-8	5-2	2-6	0-0
vs. Western	8-5	5-2	3-3	0-0

BY MONTH - RE	GULAR SEASON	WIN-LOSE STREAKS						
June	5-4	OVERALL	HOME	ROAD				
July	7-6	Win - 6	Win - 6	Win - 2				
August	3-3	Loss - 4	Loss - 2	Loss - 3				

PLAYER STATISTICS

			FIE	LD GO	ALS	3-	ΡΟΙΝΤ	FG		FREE TH	ROWS		REBOU	NDS	-							
PLAYER	G	GS	MIN	FG	FGA	РСТ	FG	FGA	РСТ	FT	FTA	РСТ	OFF	DEF	тот	AST	PF	STL	то	BLK	PTS	AVG
Sandy Brondello	30	28	993	157	367	.428	16	44	.364	96	104	.923	18	69	87	98	58	38	64	1	426	14.2
Korie Hlede	27	27	912	135	345	.391	29	74	.392	83	103	.806	39	102	141	73	66	21	88	1	382	14.1
Cindy Brown	30	30	965	126	268	.470	20	61	.328	82	114	.719	70	231	301	53	105	51	67	22	354	11.8
Razija Brcaninovic	30	30	695	106	204	.520	0	0		60	90	.667	54	100	154	29	86	9	64	26	272	9.1
Carla Boyd	30	24	817	89	260	.342	19	63	.302	48	76	.632	51	67	118	68	88	27	52	10	245	8.2
Rachael Sporn	30	1	535	60	147	.408	0	0		16	34	.471	51	57	108	38	58	8	34	12	136	4.5
Lynette Woodard	27	8	383	36	93	.387	0	0		23	40	.575	31	35	66	22	33	22	31	3	95	3.5
Gergana Branzova	26	0	204	29	65	.446	0	4	.000	11	20	.550	13	29	42	7	42	3	21	4	69	2.7
Rhonda Blades	29	2	340	20	78	.256	12	50	.240	14	29	.483	5	27	32	41	47	12	41	1	66	2.3
Tajama Abraham	12	0	44	5	14	.357	0	0		8	15	.533	2	5	7	0	8	2	5	1	18	1.5
Aneta Kausaite	10	0	58	5	20	.250	0	2	.000	4	7	.571	8	3	11	1	4	3	3	0	14	1.4
Mfon Udoka	3	0	25	1	6	.167	0	0		2	4	.500	1	2	3	0	3	0	1	0	4	1.3
Angie Hamblin	6	0	29	2	8	.250	1	2	.500	1	2	.500	2	5	7	2	4	1	7	0	6	1.0
SHOCK	30	-	6000	771	1875	.411	97	300	.323	448	638	.702	345	732	1077	432	602	197	490	81	2087	69.6
OPPONENTS	30	-	6000	768	1869	.411	113	375	.301	429	602	.713	282	667	949	445	635	249	447	114	2078	69.3

		SING	ile-G	AMI	EHIG	iHS -			A'	VERAG	GE PER	GAME				AVI	RAGE	PER 40	MINU	TES	
PLAYER	MIN	REB	AST	ST	то	BL	PTS	MIN	REB	AST	STL	то	BLK	PTS	REB	AST	PF	STL	то	BLK	PTS
Sandy Brondello	40	10	8	3	5	1	24	33.1	2.9	3.3	1.27	2.1	0.03	14.2	3.5	3.9	2.3	1.53	2.6	0.04	17.2
Korie Hlede	40	13	7	3	7	1	23	33.8	5.2	2.7	0.78	3.3	0.04	14.1	6.2	3.2	2.9	0.92	3.9	0.04	16.8
Cindy Brown	40	21	5	4	6	3	22	32.2	10.0	1.8	1.70	2.2	0.73	11.8	12.5	2.2	4.4	2.11	2.8	0.91	14.7
Razija Brcaninovic	39	13	3	2	4	3	25	23.2	5.1	1.0	0.30	2.1	0.87	9.1	8.9	1.7	4.9	0.52	3.7	1.50	15.7
Carla Boyd	37	8	9	3	4	2	19	27.2	3.9	2.3	0.90	1.7	0.33	8.2	5.8	3.3	4.3	1.32	2.5	0.49	12.0
Rachael Sporn	33	9	3	2	4	4	12	17.8	3.6	1.3	0.27	1.1	0.40	4.5	8.1	2.8	4.3	0.60	2.5	0.90	10.2
Lynette Woodard	30	9	4	4	3	1	18	14.2	2.4	0.8	0.81	1.1	0.11	3.5	6.9	2.3	3.4	2.30	3.2	0.31	9.9
Gergana Branzova	17	5	1	1	2	2	11	7.8	1.6	0.3	0.12	0.8	0.15	2.7	8.2	1.4	8.2	0.59	4.1	0.78	13.5
Rhonda Blades	22	3	4	2	6	1	11	11.7	1.1	1.4	0.41	1.4	0.03	2.3	3.8	4.8	5.5	1.41	4.8	0.12	7.8
Tajama Abraham	8	2	0	2	1	1	5	3.7	0.6	0.0	0.17	0.4	0.08	1.5	6.4	0.0	7.3	1.82	4.5	0.91	16.4
Aneta Kausaite	15	4	1	1	2	0	5	5.8	1.1	0.1	0.30	0.3	0.00	1.4	7.6	0.7	2.8	2.07	2.1	0.00	9.7
Mfon Udoka	13	2	0	0	1	0	4	8.3	1.0	0.0	0.00	0.3	0.00	1.3	4.8	0.0	4.8	0.00	1.6	0.00	6.4
Angie Hamblin	12	3	2	1	4	0	3	4.8	1.2	0.3	0.17	1.2	0.00	1.0	9.7	2.8	5.5	1.38	9.7	0.00	8.3
SHOCK	200	47	22	12	25	9	85	200.0	35.9	14.4	6.57	16.3	2.70	69.6	35.9	14.4	20.1	6.57	16.3	2.70	69.6
OPPONENTS	200	48	24	14	23	9	96	200.0	31.6	14.8	8.30	14.9	3.80	69.3	31.6	14.8	21.2	8.30	14.9	3.80	69.3

2018 SEAS 0N

IN GAME

MEDIA

YEAR-BY-YEAR RESULTS | 1998 | DETROIT SHOCK



ORGANIZATION

GAME-BY-GAME RESULTS - 1998

DATE	OPPONENT	W/L	RESULTS	номе	ROAD	TOTAL	HIGH SCORING	HIGH REBOUNDS	HIGH ASSISTS	OPP. SCORING	ΑΤΤ
Jun 13	CHARLOTTE	L	69-78	0-1	0-0	0-1	Brcaninovic-22	Brcaninovic-13	Blades/Boyd-4	Stinson-16	15,574
Jun 15	CLEVELAND	L	85-96	0-2	0-0	0-2	Hlede-17	Brown-10	Brondello-5	Braxton-18	7,102
Jun 18	@Charlotte	L	67-71	0-2	0-1	0-3	Brondello-14	Brown-7	Blades-4	Mapp-18	5,093
Jun 20	@Cleveland	L	66-68	0-2	0-2	0-4	Hlede-19	Sporn-8	Brondello-5	Braxton-17	7,876
Jun 21	@Washington	W	70- 57	0-2	1-2	1-4	Hlede-20	Hlede/Brown-6	Brondello-4	Moore-18	14,314
Jun 23	SACRAMENTO	W	61-57	1-2	1-2	2-4	Hlede-18	Brown-12	Hlede-4	Burgess-13	7,258
Jun 25	WASHINGTON	W	79-71	2-2	1-2	3-4	Brondello-19	Brown-7	Brondello-5	McCray-23	7,386
Jun 27	@Cleveland	W	84-73	2-2	2-2	4-4	Brondello/Hlede-23	Brown-10	Brondello/Hlede-4	Fijalkowski-25	9,521
Jun 29	CHARLOTTE	W	60-49	3-2	2-2	5-4	Brown/Brondello-19	Brown-16	Blades/Hlede-2	Congreaves-10	7,287
Jul 1	NEW YORK	W	82-65	4-2	2-2	6-4	Brown-22	Brown-10 Brcaninovic-10	Brondello-7	Witherspoon-13	9,166
Jul 6	@New York	L	56-59	4-2	2-3	6-5	Brown-12	Brown-12	Brondello-5	Weatherspoon-12	11,276
Jul 8	PHOENIX	L	76- 78	4-3	2-3	6-6	Boyd-18	Brown-9	Brondello-8	Gillom-24	9,276
Jul 9	@Houston	L	66-96	4-3	2-4	6-7	Brown-14	Brown-13	Brondello/Hlede-5	Perrot-22	9,641
Jul 11	@Washington	L	53-78	4-3	2-5	6-8	Brondello-10	Brown-10	Hlede/Woodard-2	McCray-21	17,906
Jul 13	@Utah	W	74- 67	4-3	3-5	7-8	Brondello-23	Hlede-11	Brondello-3	Palmer-19	7,235
Jul 15	@Phoenix	L	60-73	4-3	3-6	7-9	Hlede-16	Brown/Sporn-9	Brondello-4	Gillom-17	13,002
Jul 17	UTAH	W	79-67	5-3	3-6	8-9	Brondello-18	Brown-15	Brondello-7	Williams-16	8,180
Jul 18	CLEVELAND	W	72- 57	6-3	3-6	9-9	Brown/Hlede-16	Hlede-13	Brondello-3	Edwards-13	8,573
Jul 22	WASHINGTON	W	76-61	7-3	3-6	10-9	Boyd-19	Brown-12	Brown/Brondello-3 Hlede-3	Chaconas-10	7,747
Jul 25	LOS ANGELES	W	69-67	8-3	3-6	11-9	Hlede-20	Brown-14	Hlede-7	Dixon-26	14,181
Jul 26	@New York	L	62- 78	8-3	3-7	11-10	Hlede-14	Hlede-8	Hlede-6	Witherspoon-17	15,114
Jul 31	SACRAMENTO	W	78-77	9-3	3-7	12-10	Brondello-20	Brown-10	Boyd-9	Smith-26	10,248
Aug 3	@Charlotte	L	68-71	9-3	3-8	12-11	Brondello-21	Brown-10	Boyd-4	Bullett-19	5,678
Aug 5	LOS ANGELES	W	73-61	10-3	3-8	13-11	Hlede-20	Brown-10	Brown/Brondello-4	Leslie-30	9,872
Aug 7	HOUSTON	L	57-61	10-4	3-8	13-12	Brown-13	Brown-13	Brown-5	Cooper-34	15,338
Aug 10	@Utah	W	77- 73	10-4	4-8	14-12	Hlede-20	Brown-21	Brown-4	Palmer-20	6,770
Aug 11	@Sacramento	W	50- 41	10-4	5-8	15-12	Brondello-15	Brown-12	Boyd-4	Byears-16	5,527
Aug 14	@Phoenix	L	59-84	10-4	5-9	15-13	Brondello-20	Boyd-8	Blades-3	Gillom-23	14,398

IN GAME

2019 SCHEDULE

111 // 2019 DALLAS WINGS MEDIA GUIDE

ALL-TIME DRAFT HISTORY



Rhodnda Blades (NYL- 1st Round/1st Overall) Tajama Abraham (SAC- 2nd Round/3rd Overall) Tara Williams (PHX- 3rd Round/5th Overall) Lynette Woodard (CLE- 4th Round/7th Overall)

1998 WNBA DRAFT

Korie Hlede (Duquesne- 1st Round/4th Overall) Rachael Sporn (Underdal Adelaide- 2nd Round/14th Overall) Gergana Branzova (Florida International- 3rd Round/24th Overall) Sandy Brondello (Western Sydney- 4th Round/34th Overall)

1999 WNBA DRAFT

Jennifer Azzi (Stanford- 1st Round/5th Overall) Val Whiting (Stanford- 2nd Round/17th Overall Dominique Canty (Alabama- 3rd Round/29th Overall)

2000 WNBA DRAFT

Edwina Brown (Texas- 1st Round/3rd Overall) Tamicha Jackson (Louisiana Tech- 1st Round/8th Overall) Chevonne Hammond (Vanderbilt- 3rd Round/44th Overall) Cal Bouchard (Boston College- 4th Round/60th Overall)

2001 WNBA DRAFT

Deanna Nolan (Georgia- 1st Round/6th Overall) Jae Kingi (Australia- 2nd Round/6th Overall) Svetlana Volnaya (Virginia- 3rd Round/38th Overall) Kelly Santos (Brazil- 4th Round/54th Overall)

2002 WNBA DRAFT

Swin Cash (Connecticut- 1st Round/2nd Overall) Lenae Williams (DePaul- 2nd Round/18th Overall) Ayana Walker (Louisiana Tech- 2nd Round/20th Overall) Jill Chapman (Indiana- 2nd Round/21st Overall) Kathy Wambe (Belgium- 2nd Round/22nd Overall) Ericka Haney (Notre Dame- 3rd Round/47th Overall)

2003 WNBA DISPERSAL DRAFT

Ruth Riley (MIA-1st Overall)

2003 WNBA DRAFT

Cheryl Ford (Louisana Tech- 1st Round/3rd Overall) Kara Lawson (Tennessee (1st Round/5th Overall) Syreeta Bromfield (Michigan State- 3rd Round/28th Overall)

2004 WNBA DISPERSAL DRAFT

Jennifer Rizzotti (CLE- 13th Overall)

2004 WNBA DRAFT

Iciss Tillis Duke (Duke- 1st Round/11th Overall) Shereka Wright (Purdue- 1st Round/13th Overall) Erika Valek (Purdue- 2nd Round/23rd Overall) Jennifer Smith (Michigan- 3rd Round/32nd Overall)

2005 WNBA DRAFT

Kara Braxton (Georgia- 1st Round/7th Overall) Dionnah Jackson (Oklahoma- 1st Round/13th Overall) Nikita Bell (North Carolina- 2nd Round/20th Overall) Jenni Lingor (Southwest Missouri State- 3rd Round/33rd Overall)

2006 WNBA DRAFT

Ambrosia Anderson (BYU- 2nd Round/17th Overall) Zane Teilane (Western Illinois- 3rd Round/35th Overall)

2007 WNBA DRAFT

Ivory Latta (North Carolina- 1st Round/11th Overall)

2008 WNBA DRAFT

Alexis Hornbuckle (Tennessee- 1st Round/4th Overall) Tasha Humphrey (Georgia- 1st Round/11th Overall) Olayinka Sanni (West Virginia- 2nd Round/18th Overall) Natasha Lacy (Texas-El Paso- 2nd Round/28th Overall) Valeriya Berezhynska (Rice- 3rd Round/42nd Overall)

2009 WNBA DRAFT

Sahvonte Zellous (Pittsburgh- 1st Round/4th Overall) Britany Miller (Florida State- 2nd Round/18th Overall) Tane Davis-Cain (Florida State- 3rd Round/42nd Overall) Scholanda Dorrell (SAC-7th Overall)

2010 WNBA DRAFT

Amanda Thompson (Oklahoma- 2nd Round/19th Overall) Vivian Frieson (Georgia- 3rd Round/31st OVerall)

2011 WNBA DRAFT

Elizabeth Cambage (Australia- 1st Round/2nd Overall) Kayla Pederson (Stanford- 1st Round/7th Overall) Italle Lucas (North Carolina- 2nd Round/21st Overall) Chasity Reed (Arkansas- Little Rock- 3rd Round/25th Overall)

2012 WNBA DRAFT

Glory Johnson (Tennesse- 1st Round/4th Overall) Riquna Williams (Miami (Fl)- 2nd Round/17th Overall) Vicki Baugh (Tennesse- 3rd Round/25th Overall) Lynetta Kizer (Maryland- 3rd Round/29th Overall)

2013 WNBA DRAFT

Skylar Diggins (Notre Dame- 1st Round/3rd Overall) Angel Goodrich (Kansas- 3rd Round/29th Overall)

2014 WNBA DRAFT

Odyssey Sims (Baylor- 1st Round/2nd Overall) Jordan Hooper (Nebraska- 2nd Round/13th Overall) Theresa Plaisance (LSU- 3rd Round/27th Overall)

2015 WNBA DRAFT

Amanda Zahui B. (Minnesota- 1st Round/2nd Overall) Brianna Kiesel (Pittsburgh- 2nd Round/13th Overall) Mimi Mungedi (Nevada-Reno- 3rd Round/26th Overall)

2016 WNBA DRAFT

Aerial Powers (Michigan State- 1st Round/5th Overall) Ruth Hamblin (Oregon State- 2nd Round/18th Overall) Shakena Richardson (Seton Hall- 3rd Round/30th Overall)

2017 WNBA DRAFT

Evelyn Akhator (Kentucky- 1st round/3rd overall) Allisha Gray (South Carolina- 1st round/4th overall) Kaela Davis (South Carolina- 1st round/10th overall) Breanna Lewis (Kansas State- 2nd round/23rd overall) Saniya Chong (Connecticut- 3rd round/26th overall)

2018 WNBA DRAFT

Azura Stevens (UCONN- 1st round/6th overall) Loryn Goodwin (Oklahoma State- 2nd round/18th overall) Natalie Butler (George Mason- 3rd round/30th overall)

2019 WNBA DRAFT

Arike Ogunbowale (Notre Dame- 1st round/5th overall) Megan Gustafson (Iowa- 2nd round/17th overall) Kennedy Burke (UCLA - 2nd round/22nd overall) Morgan Bertsch (UC Davis - 3rd round/29th overall)









2018 SEAS 0N

N GAME

ALL-TIME FRANCHISE WNBA AWARDS



COACH OF THE YEAR Bill Laimbeer (2003)

SIXTH WOMAN OF THE YEAR Plenette Pierson (2007) Riquna Williams (2013)

ROOKIE OF THE YEAR

Cheryl Ford (2003) Allisha Gray (2017)

MOST IMPROVED PLAYER Skylar Diggins (2014)

WNBA PEAK PERFORMER OF THE YEAR

REBOUNDS Courtney Paris (2015) Courtney Paris (2014)

ALL-WNBA FIRST TEAM

Deanna Nolan (2007) Skylar Diggins (2014) Skylar Diggins-Smith (2017) Liz Cambage (2018)

ALL-WNBA SECOND TEAM

Cindy Brown (1998) Swin Cash (2003, 2004) Cheryl Ford (2003, 2006) Deanna Nolan (2003, 2008, 2009) Skylar Diggins-Smith (2018)

ALL-DEFENSIVE FIRST TEAM

Deanna Nolan (2007)

ALL-DEFENSIVE SECOND TEAM

Cheryl Ford (2006) Glory Johnson (2013) Deanna Nolan(2005, 2006, 2008, 2009) Kaite Smith (2008)

ALL-ROOKIE TEAM

Kara Braxton (2005) Elizabeth Cambage (2011) Skylar Diggins (2013) Glory Johnson (2012) Aerial Powers (2016) Odyssey Sims (2014) Riquna Williams (2012) Shavonte Zellous (2009) Allisha Gray (2017) Kaela Davis (2017) Azurá Stevens (2018)

ROOKIE OF THE MONTH

Odyssey Sims (July & August 2014) Allisha Gray (May & June 2017)

WNBA ALL-STARS

Plenette Pierson (2015) Skylar Diggins-Smith (2014, 2015, 2017, 2018) Kara Braxton (2007) Sandy Brondello (1999) Elizabeth Cambage (2011 & 2018) Swin Cash (2003, 2005) Cheryl Ford (2003, 2005, 2006, 2007) Glory Johnson (2013, 2014) Deanna Nolan (2003, 2005, 2006, 2007) Wendy Palmer (2000) Ruth Riley (2005) Katie Smith (2006, 2009)

WNBA ALL-STAR MVP Cheryl Ford (2007)

WNBA FINALS MVP

Deanna Nolan (2006) Ruth Riley (2003) Katie Smith (2008)

DAWN STALEY COMMUNITY LEADERSHIP

Skylar Diggins-Smith (2018)



WNBA



	W	L	РСТ	GB	HM	RD	L-10	STK
Atlanta	23	11	.676	-	12-4	10-7	8-2	W1
Washington	22	12	.647	1	12-4	10-7	8-2	L1
Connecticut	21	13	.618	2	13-4	8-9	9-1	W4
Chicago	13	21	.382	10	7-10	6-11	5-5	L1
New York	7	27	.206	16	4-13	3-14	0-10	L13
Indiana	6	28	.176	17	2-15	4-13	3-7	W1

WESTERN CONFERENCE

	W	L	РСТ	GB	HM	RD	L-10	STK
Seattle	26	8	.765	-	13-4	13-4	8-2	W3
Phoenix	20	14	.588	6	9-8	11-6	5-5	W4
Los Angeles	19	15	.559	7	11-6	8-9	5-5	L2
Minnesota	18	16	.529	8	9-8	9-8	4-6	W1
Dallas	15	19	.441	11	10-7	5-12	1-9	L1
Las Vegas	14	20	.412	12	8-9	6-11	3-7	L2

FIRST ROUND (SINGLE ELIMINATION)

Los Angeles 75 Minnesota 68 Phoenix 101 Dallas 83

(Los Angeles Wins) (Phoenix Wins)

(Seattle 2-0)

(Tied 1-1)

(Tied 2-2)

(Tied 2-2)

(Seattle Wins 3-2)

(Seattle 2-0)

(Seattle Wins 3-0)

(Washington Wins 3-2)

SECOND ROUND (SINGLE ELIMINATION)

Washington 96	Los Angeles 64	(Washington Wins)
Phoenix 96	Connecticut 86	(Phoenix Wins)

SEMIFINALS

Aug. 26	
at Seattle 91 Phoenix 87	(Seattle 1-0)
Washington 87 at Atlanta 84	(Washington 1-0)

Aug. 28 at Seattle 91 Phoenix 87 at Atlanta 78 Washington 75

Aug. 31		
at Phoenix 86	Seattle 66	(Seattle 2-1)
Atlanta 81	at Washington 76	(Atlanta 2-1)

Sept. 2 at Phoenix 86 Seattle 84 at Washington 97 Atlanta 76

Sept. 4 at Seattle 94 Phoenix 84 Washington 86 at Atlanta 81

FINALS

Sept. 7at Seattle 89Washington 76(Seattle 1-0)

Sept. 9 at Seattle 75 Washington 73

Sept. 12 Seattle 98 at Washington 82

2018 WNBA AWARD WINNERS

Most Valuable Player	Breanna Stewart, Seattle Storm
Defensive Player Of The Year	Alana Beard, Los Angeles Sparks
Most Improved Player	Natasha Howard, Seattle Storm
Rookie Of The Year	A'ja Wilson, Las Vegas Aces
Coach Of The Year	Nicki Collen, Atlanta Dream
Dawn Staley Community Leadership	Skylar Diggins-Smith, Dallas Wings
Sixth Woman Of The Year	Jonquel Jones, Connecticut Sun

ALL-WNBA FIRST TEAM (Selected By Position)

F	Breanna Stewart	Seattle Storm
С	Liz Cambage	Dallas Wings
F	Elena Delle Donne	Washington Mystics
G	Diana Taurasi	Phoenix Mercury
G	Tiffany Hayes	Atlanta Dream

ALL-WNBA SECOND TEAM (Selected By Position)

F	Candace Parker	Los Angeles Sparks
G	Skylar Diggins-Smith	Dallas Wings
F	Maya Moore	Minnesota Lynx
С	Brittney Griner	Phoenix Mercury
G	Courtney Vandersloot	Chicago Sky

WNBA ALL-ROOKIE TEAM

Las Vegas Aces
Washington Mystics
Chicago Sky
Dallas Wings
Indiana Fever

ALL-DEFENSIVE FIRST TEAM

Alana Beard	Los Angeles Sparks
Brittney Griner	Phoenix Mercury
Jasmine Thomas	Connecticut Sun
Natasha Howard	Seattle Storm
Jessica Breland	Atlanta Dream

ALL-DEFENSIVE SECOND TEAM

Sylvia Fowles Tiffany Hayes Rebekkah Brunson Nneka Ogwumike Ariel Atkins Minnesota Lynx Atlanta Dream Minnesota Lynx Los Angeles Sparks Washington Mystics

116 // 2019 DALLAS WINGS MEDIA GUIDE

MVP

1997 Cynthia Cooper 1998 Cynthia Cooper 1999 Yolanda Griffith 2000 Sheryl Swoopes 2001 Lisa Leslie 2002 Sheryl Swoopes 2003 Lauren Jackson 2004 Lisa Leslie 2005 Sheryl Swoopes 2006 Lisa Leslie 2007 Lauren Jackson 2008 Candace Parker 2009 Diana Taurasi 2010 Lauren Jackson 2011 Tamika Catchings 2012 Tina Charles 2013 Candace Parker 2014 Maya Moore 2015 Elena Delle Donne 2016 Nneka Ogwumike 2017 Sylvia Fowles 2018 Breanna Stewart

Houston Comets Houston Comets Sacramento Monarchs Houston Comets Los Angles Sparks **Houston Comets** Seattle Storm Los Angeles Sparks **Houston Comets** Los Angeles Sparks Seattle Storm Los Angeles Sparks **Phoenix Mercury** Seattle Storm Indiana Fever **Connecticut Sun** Los Angeles Sparks Minnesota Lynx Chicago Sky Los Angeles Sparks Minnesota Lynx Seattle Storm

DEFENSIVE PLAYER OF THE YEAR

1997 Teresa Weatherspoon New York Liberty 1998 Teresa Weatherspoon New York Liberty 1999 Yolanda Griffith Sacramento Monarchs 2000 Sheryl Swoopes **Houston Comets** 2001 Debbie Black Miami Sol 2002 Sheryl Swoopes **Houston Comets** 2003 Sheryl Swoopes Houston Comets 2004 Lisa Leslie Los Angeles Sparks 2005 Tamika Catchings Indiana Fever 2006 Tamika Catchings Indiana Fever 2007 Lauren Jackson Seattle Storm 2008 Lisa Leslie Los Angeles Sparks 2009 Tamika Catchings Indiana Fever Indiana Fever 2010 Tamika Catchings 2011 Sylvia Fowles Chicago Sky 2012 Tamika Catchings Indiana Fever 2013 Svlvia Fowles Chicago Sky 2014 Brittney Griner Phoenix Mercury 2015 Brittney Griner **Phoenix Mercury** 2016 Sylvia Fowles Minnesota Lynx 2017 Alana Beard Los Angeles Sparks 2018 Alana Beard Los Angeles Sparks

ROOKIE OF THE YEAR

1998 Tracy Reid **Charlotte Sting** 1999 Chamique Holdsclaw Washington Mystics 2000 Betty Lennox Minnesota Lynx 2001 Jackie Stiles Portland Fire 2002 Tamicka Catchings Indiana Fever 2003 Cheryl Ford **Detroit Shock Phoenix Mercury** 2004 Diana Taurasi 2005 Temeka Johnson Washington Mystics 2006 Seimone Augustus Minnesota Lynx

2007 Armintie Price Chicago Sky 2008 Candace Parker Los Angeles Sparks Atlanta Dream 2009 Angel McCoughtry 2010 Tina Charles **Connecticut Sun** 2011 Maya Moore Minnesota Lynx 2012 Nneka Ogwumike Los Angeles Sparks 2013 Elena Delle Donne Chicago Sky 2014 Chiney Ogwumike **Connecticut Sun** 2015 Jewell Loyd Seattle Storm 2016 Breanna Stewart Seattle Storm 2017 Allisha Gray **Dallas Wings** 2018 A'ja Wilson Las Vegas Aces

MOST IMPROVED PLAYER

2000 Tari Phillips New York Liberty 2001 Janeth Arcain Houston Comets 2002 Coco Miller Washington Mystics 2003 Michelle Snow **Houston Comets** 2004 Wendy Palmer **Connecticut Sun** Kelly Miller Indiana Fever 2005 Nicole Powell Sacramento Monarchs 2006 Erin Buescher Sacramento Monarchs 2007 Janel Mccarville New York Liberty 2008 Ebony Hoffman Indiana Fever 2009 Crystal Langhorne Washington Mystics 2010 Leilani Mitchell New York Liberty 2011 Kia Vaughn New York Liberty 2012 Kristi Toliver Los Angeles Sparks 2013 Shavonte Zellous Indiana Fever **Tulsa Shock** 2014 Skylar Diggns 2015 Kelsey Bone Connecticut Sun 2016 Elizabeth Williams Atlanta Dream 2017 Jonquel Jones **Connecticut Sun** 2018 Natasha Howard Seattle Storm

COACH OF THE YEAR

1997 Van Chancellor **Houston Comets** 1998 Van Chancellor Houston Comets 1999 Van Chancellor Houston Comets 2000 Michael Cooper Los Angeles Sparks 2001 Dan Hughes **Cleveland Rockers** 2002 Marianne Stanley Washington Mystics 2003 Bill Laimbeer Detroit Shock 2004 Suzie Mcconnell Serio Minnesota Lynx 2005 John Whisenant Sacramento Monarchs 2006 Mike Thibault **Connecticut Sun** 2007 Dan Hughes San Antonio Silver Stars 2008 Mike Thibault **Connecticut Sun** 2009 Marynell Meadors Atlanta Dream 2010 Brian Agler Seattle Storm 2011 Cheryl Reeve Minnesota Lynx 2012 Carol Ross Los Angeles Sparks 2013 Mike Thibault Washington Mystics 2014 Sandy Brondello Phoenix Mercury 2015 Bill Laimbeer New York Liberty 2016 Chervl Reeve Minnesota Lynx 2017 Curt Miller **Connecticut Sun** 2018 Nicki Collen Atlanta Dream

KIM PERROT SPORTSMANSHIP AWARD

1997 Haixia Zheng Los Angles Sparks 1998 Suzie Mcconnell Serio Cleveland Rockers Charlotte Sting 1999 Dawn Staley 2000 Suzie Mcconnell Serio Cleveland Rockers 2001 Sue Wicks New York Liberty 2002 Jennifer Gillom Phoenix Mercury 2003 Edna Campbell Sacramento Monarchs 2004 Teresa Edwards Minnesota Lvnx 2005 Taj McWilliams-Franklin Connecticut Sun 2006 Dawn Staley **Houston Comets** 2007 Tully Bevilagua Indiana Fever 2008 Vickie Johnson San Antonio Stars 2009 Kara Lawson Sacramento Monarchs 2010 Tamika Catchings Indiana Fever 2011 Sue Bird Seattle Storm **Ruth Riley** San Antonio Silver Stars 2012 Kara Lawson Connecticut Sun 2013 Swin Cash Chicago Sky **Tamika Catchings** Indiana Fever 2014 Becky Hammon San Antonio Stars 2015 Delisha Milton-Jones Atlanta Dream 2016 Tamika Catchings Indiana Fever 2017 Sue Bird Seattle Storm 2018 Sue Bird Seattle Storm

NEWCOMER OF THE YEAR

1998 Suzie McConnell Serio Cleveland Rockers 1999 Yolanda Griffith Sacramento Monarchs

SIXTH WOMAN OF THE YEAR

2007 Plenette Pierson	Detroit Shock
2008 Candice Wiggins	Minnesota Lynx
2009 Dewanna Bonner	Phoenix Mercury
2010 Dewanna Bonner	Phoenix Mercury
2011 Dewanna Bonner	Phoenix Mercury
2012 Renee Montgome	ry Connecticut Sun
2013 Riquna Williams	Tulsa Shock
2014 Allie Quigley	Chicago Sky
2015 Allie Quigley	Chicago Sky
2016 Jantel Lavender	Los Angeles Sparks
2017 Sugar Rodgers	New York Liberty
2018 Jonquel Jones	Connecticut Sun

DAWN STALEY COMMUNITY LEADERSHIP

2008 Tamika Catchings Indiana Fever 2009 Tamika Raymond Connecticut Sun 2010 Chamique Holdsclaw San Antonio Silver Stars 2011 Charde Houston Minnesota Lynx 2012 Tina Charles **Connecticut Sun** 2013 Kara Lawson Connecticut Sun 2014 Elena Delle Donne Chicago Sky 2015 Elena Delle Donne Chicago Sky 2016 Tamika Catchings Indiana Fever 2017 Ivory Latta Washington Mystics 2018 Skylar Diggins-Smith **Dallas Wings**

WNBA

COMMUNITY RELATIONS

MEDIA

ALL-TIME WNBA FIRST TEAMS ★ ★ ★



Minnesota Lynx

Chicago Sky

Los Angeles Sparks

Phoenix Mercury

Minnesota Lynx

Minnesota Lynx

Los Angeles Sparks

Phoenix Mercury

Phoenix Mercury

Tulsa Shock

Chicago Sky

Minnesota Lynx

New York Liberty

Phoenix Mercury

Los Angeles Sparks

New York Liberty

New York Liberty

Minnesota Lynx

Minnesota Lynx

Dallas Wings

Seattle Storm

Dallas Wings

Washington Mystics

Phoenix Mercury

Atlanta Dream

Los Angeles Sparks

Minnesota Lynx

Seattle Storm

Chicago Sky

Atlanta Dream

1998

ORGANIZATION

BASKETBAL

F	Tina Thompson	Hous
F	Sheryl Swoopes	Hous
С	Jennifer Gillom	Phoe
G	Suzie Mcconnell Serio	Clevel
G	Cynthia Cooper	Hous

1999

F Sheryl Swoopes Natalie Williams F C Yolanda Griffith G Cynthia Cooper

2000

2001

2002

F

С

F

G Ticha Penicheiro

F Sheryl Swoopes

G Cynthia Cooper

G Ticha Penicheiro

Natalie Williams

C Lisa Leslie

F Katie Smith

Lisa Leslie

G Janeth Arcain

G Merlakia Jones

F Sheryl Swoopes

G Mwadi Mabika

F Lauren Jackson

F Tamika Catchings

C Lisa Leslie

G Sue Bird

2003

F Tamicka Catchings

Natalie Williams

2018 SEAS ON

TEAM HISTORY

ARLINGTON

2004

F Lauren Jackson

C Lisa Leslie

G Katie Smith

G Sue Bird

- F Tina Thompson C Lisa Leslie
- G Sue Bird
- G Diana Taurasi

2005

F Lauren Jackson F Sheryl Swoopes

ston Comets ston Comets enix Mercury land Rockers **Houston Comets**

Houston Comets Utah Starzz Sacramento Monarchs Houston Comets

- Sacramento Monarchs
- Houston Comets Utah Starzz Los Angeles Sparks **Houston Comets** Sacramento Monarchs
 - Minnesota Lynx Utah Starzz Los Angeles Sparks Houston Comets **Cleveland Rockers**

Houston Comets Indiana Fever Los Angeles Sparks Seattle Storm Los Angeles Sparks

Seattle Storm

Indiana Fever

Seattle Storm

Seattle Storm

Seattle Storm

Seattle Storm

Houston Comets

118 // 2019 DALLAS WINGS MEDIA GUIDE

Houston Comets

Los Angeles Sparks

Phoenix Mercury

Minnesota Lynx

Los Angeles Sparks

- C Yolanda Griffith G Sue Bird
- G Deanna Nolan

2006

- F Lauren Jackson
- Tamika Catchings C Lisa Leslie
- G Katie Douglas
- G Diana Taurasi

2007

- F Diana Taurasi F Penny Taylor C Lauren Jackson G Becky Hammon G Deanna Nolan
- 2008
- F Candace Parker F Sophia Young C Lisa Leslie G Diana Taurasi G Lindsay Whalen

2009

F Diana Taurasi Phoenix Mercury F Tamika Catchings C Lauren Jackson G Becky Hammon San Antonio Silver Stars G Cappie Pondexter **Phoenix Mercury**

2010

- F Lauren Jackson F Tamika Catchings
- C Sylvia Fowles
- G Cappie Pondexter G Diana Taurasi

2011

- F Tamika Catchings
- F Angel McCoughtry
- C Tina Charles
- G Diana Taurasi
- G Lindsay Whalen

2012

- F Candace Parker
- F Tamika Catchings
- C Tina Charles
- G Cappie Pondexter
- G Seimone Augustus

Sacramento Monarchs Seattle Storm **Detroit Shock**

> Seattle Storm Indiana Fever Los Angeles Sparks **Connecticut Sun Phoenix Mercury**

Phoenix Mercury Phoenix Mercury Seattle Storm San Antonio Silver Stars Detroit Shock

Los Angeles Sparks San Antonio Silver Stars Los Angeles Sparks Phoenix Mercury **Connecticut Sun**

> Indiana Fever Seattle Storm

Seattle Storm Indiana Fever Chicago Sky New York Liberty **Phoenix Mercury**

Indiana Fever Atlanta Dream **Connecticut Sun** Phoenix Mercurv Minnesota Lynx

Los Angeles Sparks Indiana Fever **Connecticut Sun** New York Liberty

Minnesota Lynx

2013

- F Maya Moore
- F Candace Parker C Syliva Fowles
- G Diana Taurasi
- G Lindsay Whalen

2014

- F Maya Moore
- F Candace Parker
- C Brittney Griner
- G Diana Taurasi
- G Skylar Diggins

2015

- F Elena Delle Donne
- F Maya Moore
- C Tina Charles
- G Dewanna Bonner
- G Angel McCoughtry

2016

- F Nneka Ogwumike
- F Elena Delle Donne
- C Tina Charles
- G Maya Moore
- G Sue Bird

2017

- F Tina Charles
- F Candace Parker
- C Sylvia Fowles
- G Maya Moore
- G Skylar Diggins-Smith

2018

- F Breanna Stewart
- C Liz Cambage
- F Elena Delle Donne
- G Diana Taurasi G Tiffany Hayes

ALL-TIME WNBA SECOND TEAMS ★ ★ ★

1998

F	Eva Nemcova	Cleveland Rockers
F	Cindy Brown	Detroit Shock
С	Lisa Leslie	Los Angeles Sparks
G	Teresa Weatherspoon	New York Liberty
G	Andrea Stinson	Charlotte Sting

1999

F	Chamique Holdsclaw	Washington Mystics
F	Tina Thompson	Houston Comets
С	Lisa Leslie	Los Angles Sparks
G	Teresa Weatherspoon	New York Liberty
G	Shannon Johnson	Orlando Miracle

2000

F	Katie Smith	Minnesota Lynx
F	Tina Thompson	Houston Comets
С	Yolanda Griffith	Sacramento Monarchs
G	Teresa Weatherspo	on New York Liberty
G	Shannon Johnson	Orlando Miracle
G	Betty Lennox	Minnesota Lynx

2001

F	Tina Thompson	Houston Comets
F	Chamique Holdscla	w Washington Mystics
С	Yolanda Griffith	Sacramento Monarchs
G	Ticha Penicheiro	Sacramento Monarchs
G	Tamecka Dixon	Los Angeles Sparks

2002

F	Tina Thompson	Houston Comets
F	Chamique Holdsclaw	Washington Mystics
С	Tari Phillips	New York Liberty
G	Shannon Johnson	Orlando Miracle
G	Katie Smith	Minnesota Lynx

2003

F	Sheryl Swoopes	Houston Comets
F	Swin Cash	Detroit Shock
С	Cheryl Ford	Detroit Shock
G	Nikki Teasley	Los Angeles Sparks
G	Deanna Nolan	Detroit Shock

2004

F	Swin Cash	Detroit Shock
F	Tamika Catchings	Indiana Fever
С	Yolanda Griffith	Sacramento Monarchs
G	Nikki Teasley	Los Angeles Sparks
G	Nykesha Sales	Connecticut Sun

2005

F	Tamika Catchings	Indiana Fever
F	Tai McWilliams-Franklin	Connecticut Sun

С	Lisa	Les	lie
0	LIJU	200	

- G Becky Hammon G Diana Taurasi
- 2006
- F Cheryl Ford F Sheryl Swoopes
- **Houston Comets** C Taj McWilliams-Franklin Connecticut Sun
- G Alana Beard Washington Mystics
- G Seimone Augustus Minnesota Lynx

2007

F	Tamika Catchings	Indiana Fever
F	Sophia Young	San Antonio Silver Stars
С	Tina Thompson	Houston Comets
G	Katie Douglas	Connecticut Sun
G	Seimone Augustus	6 Minnesota Lynx

2008

F	Asjha Jones	Connecticut Sun
F	Deanna Nolan	Detroit Shock
С	Lauren Jackson	Seattle Storm
G	Becky Hammon	San Antonio Silver Stars
G	Sue Bird	Seattle Storm

2009

F

F

С

G

G

Candace Parker	Los Angeles Sparks
Sophia Young	San Antonio Silver Stars
Lisa Leslie	Los Angeles Sparks
Katie Douglas	Indiana Fever
Deanna Nolan	Detroit Shock

2010

F	Crystal Langhorne	Washington Mystics
F	Angel Mccoughtry	Atlanta Dream
С	Tina Charles	Connecticut Sun
G	Sue Bird	Seattle Storm
G	Katie Douglas	Indiana Fever

2011

F	Penny Taylor	Phoenix Mercury
F	Seimone Augustus	Minnesota Lynx
С	Sylvia Fowles	Chicago Sky
G	Sue Bird	Seattle Storm
G	Cappie Pondexter	New York Liberty

2012

F	Maya Moore	Minnesota Lynx
F	Sophia Young	San Antonio Silvers Stars
С	Sylvia Fowles	Chicago Sky
G	Kristi Toliver	Los Angeles Sparks
G	Lindsay Whalen	Minnesota Lynx

2013

Los Angeles Sparks

New York Liberty

Phoenix Mercury

Detroit Shock

F	Tamika Catchings
F	Elena Delle Donne

- C Tina Charles
- G Angel Mccoughtry
- G Seimone Augustus

2014

F Angel Mccoughtry F Nneka Ogwumike C Tina Charles G Lindsay Whalen G Danielle Robinson G Seimone Augustus 2015 F Candace Parker Tamika Catchings F C Brittney Griner G Epiphanny Prince G Courtney Vandersloot

2016

- F Angel McCoughtry
- F Breanna Stewart
- C Sylvia Fowles G Diana Taurasi
- G Jewell Loyd

2017

- F Nneka Ogwumike
- F Jonguel Jones
- C Brittany Griner
- G Chelsea Gray
- G Diana Taurasi

2018

- F Candace Parker
- G Skyler Diggins-Smith
- F Maya Moore
- C Brittney Griner G Courtney Vandersloot

Indiana Fever

Connecticut Sun

Atlanta Dream

Minnesota Lynx

Chicago Sky

ORGANIZATION

BASKETBAL

2018 SEAS ON

Los Angeles Sparks

Los Angeles Sparks

Connecticut Sun

Pheonix Mercury

Phoenix Mercury

Los Angeles Sparks

Dallas Wings

Chicago Sky

Minnesota Lynx

Phoenix Mercury

IN GAME

ALL-TIME WNBA ROOKIE TEAMS ★ ★ ★

Detroit Shock



2005

- G Temeka Johnson Washington Mystics G Tan White Indiana Fever Katie Feenstra San Antonio Silver Stars C Sacramento Monarchs
- G Chelsea Newton F Kara Braxton

2006

F Sophia Young San Antonio Silver Stars G/F Monique Currie **Charlotte Sting** F/C Candice Dupree Chicago Sky G Seimone Augustus Minnesota Lynx G Cappie Pondexter Phoenix Mercury

2007

F

G Armintie Price Chicago Sky G Sidney Spencer Los Angeles Sparks G Lindsey Harding Minnesota Lynx Camille Little San Antonio Silver Stars G Marta Fernandez Los Angeles Sparks

2008

- F Candace Parker
- G Candice Wiggins C Sylvia Fowles
- C Nicky Anosike
- G Matee Ajavon
- F Amber Holt

2009

- F Angel McCoughtry G/FDeWanna Bonner G Shavonte Zellous G Renee Montgomery
- G Marissa Coleman

2010

- F/C Tina Charles F Kelsey Griffin G/FMonica Wright **G** Epiphanny Prince G Kalana Greene
- Phoenix Mercury **Detroit Shock** Minnesota Lynx Washington Mystics **Connecticut Sun**

Los Angeles Sparks

Minnesota Lynx

Minnesota Lynx

Houston Comets

Connecticut Sun

Atlanta Dream

Chicago Sky

Connecticut Sun Minnesota Lynx Chicago Sky New York Liberty

2011

- F Maya Moore
- G Danielle Robinson San Antonio Silver Stars
- G Courtney Vandersloot Chicago Sky Danielle Adams San Antonio Silver Stars

Minnesota Lynx

Tulsa Shock

F C Liz Cambage

2012

F Candace Parker Los Angeles Sparks F Sophia Young San Antonio Silver Stars С Tina Charles Connecticut Sun G Armintie Price Atlanta Dream G Danielle Robinson San Antonio Silver Stars

2013

G/F Elena Delle Donne Chicago Sky C Brittney Griner **Phoenix Mercury** G Alex Bentley Atlanta Dream F Kelsey Bone New York Liberty G Skylar Diggins **Tulsa Shock**

2014

G Bria Hartley Washington Mystics G Kayla McBride San Antonio Stars C Chiney Ogwumike **Connecticut Sun** G Odyssey Sims **Tulsa Shock** F Alyssa Thomas **Connecticut Sun**

2015

G Jewell Loyd Seattle Storm G Brittany Boyd New York Liberty G Ana Dabovic Los Angeles Sparks C Kiah Stokes New York Liberty C Natalie Achonwa Indiana Fever Ramu Tokashiki Seattle Storm

San Antonio Stars

Dallas Wings

Seattle Storm

Chicago Sky

Indiana Fever

2016

- G Moriah Jefferson
- **Aerial Powers** F
- F Breanna Stewart C Imani Boyette
- G Tiffany Mitchell

2017

G Allisha Gray **Dallas Wings** G Kelsey Plum San Antonio Stars G Brittney Sykes Atlanta Dream G Kaela Davis **Dallas Wings** G Shatori Walker-Kimbrough Washington Mystics

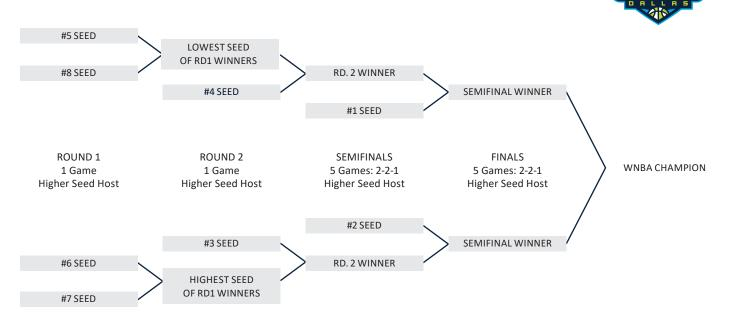
2018

F A'ja Wilson, Las Vegas Aces G Ariel Atkins, Washington Mystics G Diamond DeShields. Chicago Sky Azura Stevens, **Dallas Wings** F G Kelsey Mitchell, Indiana Fever

2018 SEASON

TEAM HISTORY

WNBA PLAYOFF FORMAT ★ ★ 🖈



Following the end of the 2017 regular season, the eight teams with the highest winning percentages regardless of conference will qualify for the playoffs a be seeded based on their record. There will be four playoff rounds with the top two seeds reciving a bye to the semifinals (third round), and the third and fourth seeds recieve a bye in the second round. The first and second rounds are single elimination. In the first round, the No. 5 seed hosts the No. 8 seed and the No. 6 seed hosts the No. 7 seed. In the second round, the No. 3 seed hosts the lowest-seeded first-round winner and the No. 4 seed hosts the other first-round winner. The teams will be re-seeded after each postseason round. The semifinals feature a best-of-five format, with the No. 1 overall seed playing the lowest remaining seed and the No. 2 overall seed meeting the remaining team. The Nos. 1 and 2 seeds will host Games 1, 2 and 5, and the lower-seeded teams will host Games 3 and 4 in their respective series. The WNBA Finals is the best-of-five and will follow the same 2-2-1 format.



2018 SEAS 0N

ORGANIZATION



WNBA CHAMPIONS					
YEAR	WINNING TEAM	СОАСН	LOSING TEAM	COACH	SERIES
1997	Houston Comets	Van Chancellor	New York Liberty	Nancy Darsch	1-0
1998	Houston Comets	Van Chancellor	Phoenix Mercury	Cheryl Miller	2-1
1999	Houston Comets	Van Chancellor	New York Liberty	Richie Adubato	2-1
2000	Houston Comets	Van Chancellor	New York Liberty	Richie Adubato	2-0
2001	Los Angeles Sparks	Michael Cooper	Charlotte Sting	Anne Donovan	2-0
2002	Los Angeles Sparks	Michael Cooper	New York Liberty	Richie Adubato	2-0
2003	Detroit Shock	Bill Laimbeer	Los Angeles Sparks	Michael Cooper	2-1
2004	Seattle Storm	Anne Donovan	Connecticut Sun	Mike Thibault	2-1
2005	Sacramento Monarchs	John Whisenant	Connecticut Sun	Mike Thibault	3-1
2006	Detroit Shock	Bill Laimbeer	Sacramento Monarchs	John Whisenant	3-2
2007	Phoenix Mercury	Paul Westhead	Detroit Shock	Bill Laimbeer	3-2
2008	Detroit Shock	Bill Laimbeer	San Antonio Silver Stars	Dan Hughes	3-0
2009	Phoenix Mercury	Cory Gaines	Indiana Fever	Lin Dunn	3-2
2010	Seattle Storm	Brian Agler	Atlanta Dream	Marynell Meadors	3-0
2011	Minnesota Lynx	Cheryl Reeve	Atlanta Dream	Marynell Meadors	3-0
2012	Indiana Fever	Lin Dunn	Minnesota Lynx	Cheryl Reeve	1-3
2013	Minnesota Lynx	Cheryl Reeve	Atlanta Dream	Fred Williams	3-0
2014	Phoenix Mercury	Sandy Brondello	Chicago Sky	Pokey Chatman	3-0
2015	Minnesota Lynx	Cheryl Reeve	Indiana Fever	Stepahnie White	3-2
2016	Los Angeles Sparks	Brian Agler	Minnesota Lynx	Cheryl Reeve	3-2
2017	Minnesota Lynx	Cheryl Reeve	Los Angeles Sparks	Brian Agler	3-2
2018	Seattle Storm	Dan Hughes	Washington Mystics	Mike Thibault	3-0

WNBA CHAMPIONS

CONFERENCE WINNERS (REGULAR SEASON)

		- (/
YEAR	EAST	W-L	WEST	W-L
1997	Houston	18-10	Phoenix	16-12
1998	Cleveland	20-10	Houston	27-3
1999	New York	18-14	Houston	26-6
2000	New York	20-12	Los Angeles	28-4
2001	Cleveland	22-10	Los Angeles	28-4
2002	New York	18-14	Los Angeles	25-7
2003	Detroit	25-9	Los Angeles	24-10
2004	Connecticut	18-16	Los Angeles	25-9
2005	Connecticut	26-8	Sacramento	25-9
2006	Connecticut	26-8	Los Angeles	25-9
2007	Detroit	24-10	Phoenix	23-11
2008	Detroit	22-12	San Antonio	24-10
2009	Indiana	22-12	Phoenix	23-11
2010	Washington	22-12	Seattle	28-6
2011	Indiana	21-13	Minnesota	27-7
2012	Connecticut	25-9	Minnesota	27-7
2013	Chicago	24-10	Minnesota	26-8
2014	Atlanta	19-15	Phoenix	29-5
2015	New York	23-11	Minnesota	22-12
2016	New York	21-13	Minnesota	28-6
2017	New York	22-12	Minnesota	27-7
2018	Atlanta	23-11	Seattle	26-8

	2
	N
	2
	1
	6
	<u> </u>
	0
	<u> </u>
_	S
\triangleleft	\geq
	-
- 00	<u> </u>
	_
- LU	2
ഗ	111
\leq	
	ο
- 00	0

NO

IN GAME

2019 SCHEDULE

2019 WNBA DRAFT $\star \star \star$



FIRST ROUND



NO.	TEAM	PLAYER	COLLEGE	POS.
1	Las Vegas	Jackie Young	Notre Dame	G
2	New York	Asia Durr	Louisville	G
3	Indiana	Teaira Mccowan	Mississippi State	С
4	Chicago	Katie Lou Samuelson	Connecticut	G/F
5	Dallas	Arike Ogunbowale	Notre Dame	G
6	Minnesota	Napheesa Collier	Connecticut	F
7	Los Angeles	Kalani Brown	Baylor	С
8	Phoenix	Alanna Smith	Stanford	F
9	Connecticut	Kristine Anigwe	California	C/F
10	Washington	Kiara Leslie	N.C. State	G
11	Atlanta	Brianna Turner	Notre Dame	С
	(Traded to Phoeni	x)		
12	Seattle Storm	Ezi Magbegor	Australia	С
SEC	OND ROUND			
NO.	TEAM	PLAYER	COLLEGE	POS.
1	Phoenix	Sophie Cunningham	Missouri	G
	(From Indiana	Via Las Vegas)		
2	New York	Han Xu	China	С
3	Chicago	Chloe Jackson	Baylor	G
4	Minnesota	Jessica Shepard	Notre Dame	F
	(From Las Vega	as)		
5	Dallas	Megan Gustafson	lowa	F
6	Minnesota	Natisha Hiedeman	Marquette	G
	(Traded to Cor	inecticut)		
7	Los Angeles	Marina Mabrey	Notre Dame	G
8	Minnesota	Cierra Dillard	Buffalo	G
	(From Phoenix)		
9	Connecticut	Bridget Carleton	Iowa State	G
10	Dallas	Kennedy Burke	UCLA	G
	(From Washing	gton)		
11	Atlanta	Maite Cazorla	Oregon	G
12	Seattle	Anriel Howard	Mississippi State	F
тніғ	RD ROUND			
NO.	TEAM	PLAYER	COLLEGE	POS.
1	Indiana	Paris Kea	North Carolina	G
2	New York	Megan Huff	Utah	F
3	Chicago	Maria Conde	Spain	F
4	Indiana	Caliya Robinson	Georgia	F
	(From Las Vega		-	
5	Dallas	, Morgan Bertsch	UC Davis	F

Dallas Morgan Bertsch UC Davis Minnesota Kenisha Bell Minnesota Los Angeles Ángela Salvadores Spain Phoenix Arica Carter Louisville Connecticut Regan Magarity Virginia Tech 10 Washington Sam Fuehring Louisville 11 Atlanta Dream Li Yueru China South Dakota State

12 Seattle Storm Macy Miller

5

6

7

8

9

BASKETBAL OPERATIONS

TEAM HISTORY

COMMUNITY RELATIONS

G

G

G

F

F

С

G

ARLINGTON

MEDIA



OPPONENTS

<u>OPPONENTS | ATLANTA DREAM ★★★</u>





Dream Front Office 101 Marietta Street, NW Suite 200 Atlanta, Georgia 30303 Tel:678.510.7704 Fax 678.510.7489

Founded Conference Team Colors Arena Radio Station Television Official Website Facebook Twitter Instagram 2008 Eastern Blue, White, Red McCamish Pavilion (8,600) 1230 WFOM/1340 WALR Fox Sports Southeast www.atlantadream.net facebook.com/AtlantaDream @AtlantaDream @AtlantaDream

Front Office

2018 Finish

Ownership	Mary Brock, Kelly Loeffler
Team President	Chris Sienko
Head Coach	
Assistant Coach	
Assistant Coach	Darius Taylor

PR Manager Kelsey Bibik

Email: Kelsey.bibik@atlantadream.net Phone: 858-361-9855

2019 Schedule vs. Dream May 24 at Atlanta

June 15 vs. Atlanta August 25 vs. Atlanta 23-11/Finished 2nd

Wings vs Dream 2018 (2-1)

Date	Site	Score	Wings High Scorer	Dream High Scorer
May 20	Arlington	101- 78	Diggins-Smith-25	Hayes-14
May 26	at Atlanta	78- 98	Diggins-Smith-24	McCoughtry-19
Aug 11	at Atlanta	82-92	Diggins-Smith-26	Montgomery-24

Series Records - Regular Season

Largest Winning Marigin27- July 21, 2013 (90-63)Largest Losing Marigin21- September 4, 2011 (73-52)Most Points Scored101- May 20, 2018 (101-78 W)Most Points Allowed105- July 27, 2010 (105-89 L)Fewest Points Scored52- September 2, 2011 (73-52 L)Fewest Points Allowed73- September 2, 2011 (73-52 L)

Wings Individual Records

Points35, Riquana Williams, 8/9/15Rebounds17, Tiffany Jackson-Jones, 7/26/11Assists10, Skylar Diggins-Smith, 08/11/18

Dream Individual Records

Points Rebounds Assists 37, Angel Mccoughtry, 7/26/11 18, Ericka DeSouza, 5/23/08 13, Nikki Teasley, 6/26/09

SERIES RECORD	
Overall	Wings 11, Dream 17
At Dallas	Wings 7, Dream 8
At Atlanta	Wings 6. Dream 10
Playoffs	Wings 2, Dream 0

ORGANIZATI

OPPONENTS | CHICAGO SKY ★ ★ ★





Sky Front Office 5500 Howard Street Skokie, Illinois 60077 Tel: 312.828.9550 Fax 847.66.4303

Founded Team Colors Arena **Radio Station** Television Official Website Facebook Twitter Instagram

2006 Sky Blue & Yellow Wintrust Arena (10,387) WVON CN 1000 www.ChicagoSky.net facebook.com/ChicagoSky @WNBAChicagoSky @chicagosky

Front Office

Prinicipal Owner	Michael Alter
Chairman/Minority Owner	Margaret Stender
President & CEO	Adam Fox
General Manager and Head Coach	James Wade
Assistant Coach	Carla Morrow
Assistant Coach	Bridget Pettis

Manager of Communications and Media Kelly Kane Email: kkane@chicagosky.net Phone: 312.994.5984

2019 Schedule vs. Sky July 7 at Chicago July 14 vs. Chicago Aug 29 at Chicago 2018 Finish 13-21/Finished 10th

Date	Site	Score	Wings High Scorer	Sky High Scorer
Jul 3	Arlington	108-85	Cambage-37	DeShields-20
Jul 20	at Chicago	99-114	Cambage-23	Cooper-23
Jul 31	Arlington	92-91	Cambage-33	Quigley-22

Series Records - Regular Season

Wings vs Sky 2018 (2-1)

Largest Wings Winning Margin	34- August 1
Largest Wings Losing Margin	25- June 5, 2
Most Points Scored	108- July 3,
Most Points Allowed	114- July 20
Fewest Points Scored	54- July 13,
Fewest Points Allowed	48- August 1

Wings Individual Records Points

Rebounds

Assists

Sky Individual Records Points Rebounds

10, 2006 (82-48) 2010 (95-70) 2018 (108-85 W) , 2018 (114-99 L) 2011 (72-54 L) 10, 2006 (82-48 W)

37, Liz Cambage, 7/3/18 14, Ruth Riley, 6/4/06 Glory Johnson 7/31/18 10, Allisha Gray 7/31/18

26, Stefanie Dolson, 7/16/17 14, Ruth Riley, 6/4/06 15, Courtney Vandersloot, 7/20/18

SERIES RECORD	
Overall	Wings 22, Sky 14
At Dallas	Wings 14, Sky 5
At Chicago	Wings 8, Sky 10
Playoffs	Wings 0, Sky 0

2018 SEAS 0N

MEDIA





Sun Front Office 1 Mohegan Sun Boulevard Uncasville, Connecticut 860.862.4000/Fax 860.862.4010

Founded

Team Colors Arena Television Official Website Facebook Twitter Instagram 2003 1999-2002, Orlando Miracle Navy Blue, Orange, Red, Gold Mohegan Sun Arena (9,518) MYTV9 connecticutSun.com facebook.com/ConnecticutSun @ConnecticutSun @ ConnecticutSun

Front Office

Ownership	Mohegan Sun
CEO	
Vice President	Amber Cox
Head Coach & GM	Curt Miller
Assistant Coaches	Brandi Poole and Chris Koclanes

Director, Communications & Broadcast Bill Tavares Email: btavares@connecticutsun.com Phone: 860.862.4073

2019 Schedule vs. Sun

2018 Finish

Jun 26 vs. Connecticut
 Aug 18 at Connecticut
 Sep 4 at Connecticut
 21-13/Finished 4th

Wings vs Connecticut 2018 (0-3)

Date	Site	Score	Wings High Scorer	Sun High Scorer
Jul 22	Arlington	75-92	Cambage-25	Stricklen-24
Aug 8	Arlington	92-101	Cambage-29	Thomas-22
Aug 14	at Connecticu	t 96-76	Gray-18	Jones-27

Series Records - Regular Season

Largest Wings Winning Margin Largest Wings Losing Margin Most Points Scored Most Points Allowed Fewest Points Scored Fewest Points Allowed

Wings Individual Records

Points Rebounds Assists

Sun Individual Records Points

Rebounds Assists 23- August 13, 2006 (88-65 W) 29- August 6, 2000 (92-63 L) 103- June 5, 2003 (103-89 W) 101- June 29, 2009 (101-89 L) 58- August 11, 2002 (71-58 L) 50- July 8, 2003 (66-50 W)

36, Deanna Nolan on 7/24/07 21, Cheryl Ford, 6/22/03

10, Twice last by Katie Smith, 6/15/07

26, Stefanie Dolson, 7/16/17 12, 3 times last by Jonquel Jones, 6/25/17 13, Lindsey Whalen, 6/27/04 SERIES RECORD OverallWings 33, Sun 31 At Dallas.....Wings 18, Sun 14 At ConnecticutWings 16, Sun 17 PlayoffsWings 4, Sun 3 3A SKETBAI

OPPONENTS | INDIANA FEVER $\star \star \star$





Fever Front Office 125 S. Pennsylvania Street Indianapolis, Indiana 46204 Tel: 317.917.2500 Fax 319.917.2799

Founded Team Colors Arena Television Official Website Facebook Twitter Instagram

2000 Blue, Red, and Gold Bankers Life Fieldhouse (16,785 | 7862) Fox Sports Indiana www.FeverBasketball.com facebook.com/IndianaFever @IndianaFever @Indiana Fever

Front Office

2018 Finish

Owner	Herbert Simon
President	Kelly Krauskopf
COO	
Head Coach/General Manager	Pokey Chatman
Assistant Coach	Jessica Miller
Assistant Coach	Christie Sides

Director of Media Relations Kevin Messenger Email: kmessenger@pacers.com Phone: 317.370.3437

2019 Schedule vs. Fever Jun 7 at Indiana Jun 13 vs. Indiana

Jul 5 vs. Indiana 6-28/Finished 12th

Wings vs Indiana 2018 (2-1)

Date	Site	Score	Wings High Scorer	Fevers High Scorer
Jun 8	at Indiana	89-83	Diggins-Smith-35	Mitchell-26
Jul 5	Arlington	90-63	Stevens-26	Dupree-21
Aug 2	at Indiana	78-84	Cambage-37	Pondexter-18

Series Records - Regular Season

Largest Wings Winning Margin Largest Wings Losing Margin **Most Points Scored** Most Points Allowed Fewest Points Scored **Fewest Points Allowed**

Wings Individual Records

Points Rebounds Assists

Fever Individual Records

Points Rebounds Assists

37- June 18, 2000 (111-74) 33- September 23, 2012 (91-58) 111- June 18, 2000 (111-74 W) 102- June 25, 2014 (107-102 OT W) 54- June 19, 2009 (66-54 L) 40- August 25, 2005 (55-40 W)

37, Liz Cambage, 8/2/18 18, Cheryl Ford, 6/16/06 9, Swin Cash, 6/9/04

28, Tamika Catchings, 6/28/13
16, Tamikca Catchings, 6/15/05
10, Rita Williams, 8/12/01

SERIES RECORD

Overall	Wings 26, Fever 31
At Dallas	Wings 18, Fever 11
At Indiana	Wings 8, Fever 20
Playoffs	Wings 7, Fever 4

OPPONENTS | LAS VEGAS ACES $\star \star \star$





Founded Team Colors Arena Official Website Facebook Twitter Instagram 1997 Red, Black, Gold and Silver Mandalay Bay Events Center (10,000) www.aces.wnba.com facebook.com/lvaces @lvaces @lvaces

Aces Front Office MGM Resorts

Front Office

Chairman & CEO, MGM Resorts International	Jim Murren
President of Basketball Operations/Head Coach	Bill Laimbeer
Assistant General Manager	Christine Monjer
Assistant Coach	Vickie Johnson
Assistant Coach	Kelly (Schumacker) Raimon

Director, Public Relations John Maxwell Email: jmaxwell@lasvegasaces.com

2019 Schedule vs. Aces	Jun 22 at Las Vegas
	Jul 30 at Las Vegas
	Aug 3 vs. Las Vegas
2017 Finish	14-20/Finished 9th

Wings vs Las Vegas 2018 (3-0)

Date	Site	Score	Wings High Scorer	Aces High Scorer
Jun 15	Arlington	77-67	Cambage-28	McBride-22
Jun 27	at Las Vegas	97-91	Diggins-Smith-29	McBride-38
Aug 17	Arlington	107-102	Cambage-43	Wilson-34

Series Records - Regular Season

Largest Wings Winning Margin Largest Wings Losing Margin Most Points Scored Most Points Allowed Fewest Points Scored Fewest Points Allowed

Wings Individual Records

Points Rebounds Assists

Aces Individual Records

Points Rebounds Assists 33- September 8, 2013 (98-65) 31- June 10, 2011 (93-62) 107- June 27, 2018 (107-102 W) 102- June 27, 2018 (107-102 W) 51- August 24, 2007 (73-51 L) 53- August 6, 2006 (65-53 W)

43, Liz Cambage, 8/17/18 18, Four Times, Last by Liz Cambage, 6/15/18 8, Four, Last by Skylar Diggins-Smith, 8/17/18

> 38, Kayla McBride, 6/27/18 16, Twice, Lasy By Erin Buescher, 7/1/07 10, Debbie Black, 7/6/99 (20T)

SERIES RECORD	
Overall	. Wings 32, Aces 26
At Dallas	. Wings 16, Aces 12
At Las Vegas	. Wings 13, Aces 14
Playoffs	Wings 3, Aces 0

BASKETBAI

OPPONENTS | LOS ANGELES SPARKS $\star \star \star$





Sparks Front Office 5120 Goldleaf Circle, Suite 130 Los Angeles, California 90056 Tel: 323.431.3100 Fax: 213. 403.4213

Founded Team Colors Arena Television Radio Official Website Facebook Twitter Instagram 1997 Purple, Teal, and Gold Staples Center (13,131) Fox Sports West KTLK AM 1150 www.lasparks.com facebook.com/losangelessparks @LA_Spark @LA_Spark

Front Office

Ownership	. Earvin "Magic" Johnson & Mark R. Walter
Executive Vice President/General Manager	. Penny Toler
Assistant General Manager	. Michael Fischer
Head Coach	. Derek Fisher
Assistant Coaches	. Fred Williams and Latricia Trammell

2019 Schedule vs. SparksJul 9 vs. Los AngelesJul 18 at Los AngelesJul 18 at Los AngelesAug 14 vs. Los AngelesAug 14 vs. Los Angeles2018 Finish19-15/Finished 6th

Wings vs Los Angeles 2017 (2-1)					
Date	Site	Score	Wings High Scorer	Sparks High Scorer	
Jun 22	Arlington	101-72	Cambage-20	Ogwumike-17	
	at Los Angeles		Thorton-25	Parker-29	
Jul 30	at Los Angeles	92-77	Diggins-Smith-22	Parker-21	

Series Records - Regular Season

Largest Wings Winning Margin Largest Wings Losing Margin Most Points Scored Most Points Allowed Fewest Points Scored Fewest Points Allowed 29- Twice last on June 22, 2017 (101-72)
27- August 6, 2015 (84-57)
101- June 22, 2018 (101-72 W)
98- Twice last on July 3, 2015 (98-95 L)
57- August 6, 2015
52- June 8, 2009 (81-52 W)

Wings Individual Records

Points Rebounds Assists

Sparks Individual Records

Points Rebounds Assists

43, Kristi Toliver, 7/3/2015 15, Lisa Leslie, 9/9/2004 13, Ticha Penicheiro, 8/6/2010

15, Twice last by Cheryl Ford, 6/17/03

30, Odyssey, 8/5/13

14, Ivory Latta, 8/30/12

SERIES RECORD	
Overall	Wings 23, Sparks 38
At Dallas	Wings 21, Sparks 15
At Los Angeles	Wings 11, Sparks 20
Playoffs	Wings 7, Sparks 4

2018 SEAS 0N

ARLINGTON

OPPONENTS | MINNESOTA LYNX \star



ORGANIZATION

2018 SEAS 0N



Lynx Front Office 600 Hennepin Avenue, Suite 300 Minneapolis, MInnesota 55403 Tel: 612.673.1699

Founded Team Colors Arena Television Radio Official Website Facebook Twitter Instagram 1999 Green, Blue, Silver, and Red Target Center (9,181) Fox Sports North KLCI-FM, BOB 106 www.lynxbasketball.com facebook.com/minnesotalynx @minnesotalynx @minnesotalynx

Front Office

Owner Glen Tay	lor
CEO Ethan Cass	on
Head Coach/General Manager Cheryl Ree	eve
Assistant General ManagerClare Duwel	ius
Assistant CoachShelley Patterson and Walt Hopk	ins

Basketball Communications Manager Aaron Freeman Email: Aaron.Freeman@lynxbasketball.com Phone: 612.673.8413

2019 Schedule vs. Lynx Jun 1 vs. Minnesota Jun 30 vs. Minnesota Aug 22 at Minnesota 2018 Finish 18-16/Finished 7th

Wings vs Lynx 2018 (0-3)

Date	Site	Score	Wings High Scorer	Lynx High Scorer
May 23	at Minnesota	68-76	Cambage-14	Fowles-23
Jun 19	at Minnesota	83-91	Diggins-Smith-17	Moore-21
Jul 1	Arlington	72-76	Diggins-Smith-16	Moore-26

Series Records - Regular Season

Largest Wings Winning Margin Largest Wings Losing Margin Most Points Scored Most Points Allowed Fewest Points Scored Fewest Points Allowed

Wings Individual Records

Points Rebounds Assists

Lynx Individual Records

Points Rebounds Assists 13- June 4, 2010 (92-79) 30- June 30, 2011 (101-71) 98- June 20, 2008 (98-93 W) 107- July 10, 2012 (107-86 L) 51- June 12, 1999 (68-51 L) 56- August 4, 1999 (59-56 W)

33, Skylar Diggins, 6/22/14 17, Chante Black, 5/23/10 11, Skylar Diggins, 6/23/13

40, Twice, Last by Maya Moore, 8/2/2014 20, Sylvia Fowles, 5/23/2018 12, Lindsay Whalen, 6/18/2010

SERIES RECORD OverallWings 13, Lynx 42 At Dallas.....Wings 8, Lynx 20 At MinnesotaWings 5, Lynx 25

OPPONENTS | NEW YORK LIBERTY $\star \star \star$





2 Pennsylvania Avenue New York City, New York 10121 Tel: 212.465.6000 Fax: 212.465.6250

Founded

Television

Facebook

Instagram

Twitter

Arena

Team Colors

Official Website

1997 Seafoam Green, Orange, Black, Blue Westchester County Center (5,000) ? www.nyliberty.com facebook.com/nyliberty @nyliberty @nyliberty

Front Office

Executive Chairman and CEO, The Madison Square Garden Company	James L. Dolan
President, The Madison Square Garden Company	Andrew Lustgarten
Team President	Isiah Thomas
Chief Operating Officer	Daakeia Clarke
Head Coach	Katie Smith
Asisstant Coach	Herb Williams, Barbara Farris
Director of Player & Franchise Development	Teresa Weatherspoon

Manager of Communications Alesia Howard Email: ahoward@nyliberty.com Phone: (914) 908-5835

2019 Schedule vs. Liberty Jun 28 at New York

Aug 1 vs. New YorkAug 16 vs. New York2018 Finish7-27/Finished 11th

Wings vs	Liberty 2018	(2-1)		
Date	Site	Score	Wings High Scorer	Liberty High Scorer
May 29 Jul 8 Jul 17	at New York at New York Arlington	89-94 97-87 104-87	Cambage-28 Diggins-Smith-32 Cambage-53	Charles-34 Charles-26 Nurse-25

Series Records - Regular Season

Largest Wings Winning Margin Largest Wings Losing Margin Most Points Scored Most Points Allowed Fewest Points Scored Fewest Points Allowed

Wings Individual Records

Points Rebounds Assists

Liberty Individual Records

Points
Rebounds
Assists

53, Liz Cambage, 7/17/18 18, Three Times, Last by Cheryl Ford on 7/18/07 8, Twice, Last by Deanna Nolan on 7/6/07

20- June 28, 1999 (91-71)

31- July 17, 2011 (88-57)

104-July 17, 2018 (104-87 W)

102- June 16, 2017 (102-93 L)

51- August 24, 2007 (73-51 L)

53- August 6, 2006 (65-53 W)

36, Tina Charles, 6/2/17 18, Tina Charles on 9/3/17 10, Four times, Last by Brittany Boyd on 9/11/16

SERIES RECORD	
Overall	Wings 34, Liberty 33
At Dallas	Wings 25, Liberty 9
At New York	Wings 9. Liberty 24

TEAM F





Founded Team Colors Arena Television Official Website Facebook Twitter Instagram

Mercury Front Office

201 E. Jefferson Street Phoenix, Arizona 85004 Tel: 602.514.8333 Fax: 602.379.7540

1997

Chartreuse, Black, Purple, Red and Silver Talking Stick Resort Arena (18,422) Fox Sports Arizona phoenixmercury.com facebook.com/phoenixmercury @PhoenixMercury @phoenixmercury

Front Office

Managing Partner	Robert Sarver
Chief Operating Officer	
President and CEO	Jason Rowley
Mercury Marketing Manager	Natalie Kirby
GM and CFO	Jim Pitman
Head Coach	Sandy Brondello
Assistant Coach	

Basketball Communications Manager Bryce Marsee Email: bmarsee@suns.com Phone: 602.379.7930

2019 Schedule vs. Mercury Jun 20 vs. Phoenix Jul 17 at Phoenix Jul 20 vs. Phoenix Aug 10 at Phoenix 2018 Finish 20-14/Finished 5th

Wings vs Mercury 2018 (1-3)

Date	Site	Score	Wings High Scorer	Mercury High Scorer
May 18	at Phoenix	78-86	Cambage-18	Taurasi-26
Jun 12	Arlington	72-75	Diggins-Smith-16	Taurasi-21
Jul 10	Arlington	101-72	Diggins-Smith-20	Griner-21
Aug 21	at Phoenix	83-101	Diggins-Smith-23	Bonner-29

Series Records - Regular Season

Largest Wings Winning Margin Largest Wings Losing Margin Most Points Scored Most Points Allowed Fewest Points Scored Fewest Points Allowed

Wings Individual Records

Points Rebounds Assists

Mercury Individual Records

Points Rebounds Assists 29- Twice last on July 10, 2018 (101-72) 39- July 10, 2011 (102-63) 111- July 8, 2007 (111-82 W) 123- July 22, 2010 (91-123 L) 51- August 16, 2005 (51-58 L) 58- August 16, 2005 (51-58 L)

> 35, Tasha Humphrey, 6/14/08 16, Courtney Paris, 8/4/15 9, Skylar Diggins-Smith, 5/18/18

35, Diana Taurasi, 5/25/10 14, Candice Dupree, 5/25/2010 12, Diana Taurasi, 8/21/18

SER	RIES	RE	со	RD	

Overall	. Wings 20, Mercury 40
At Dallas	. Wings 13, Mercury 16
At Phoenix	Wings 7, Mercury 24
Playoffs	Wings 0, Mercury 1

OPPONENTS | SEATTLE STORM $\star \star \star$





Founded Team Colors Arena Television Official Website Facebook Twitter Instagram

2000 Green, Yellow and Gray KeyArena (9,686) Joe TV www.storm.wnba.com facebook.com/seattlestorm @seattlestorm @seattlestorm

3411 Thorndyke Avenue W. Seattle, Washington 98119 Tel: 206.217.9622 Fax: 206.281.5817

Front Office

Ownership	Force 10 Hoops LLC
President & GM	Alisha Valavanis
Head Coach	Dan Hughes
Assistant Coach	Gary Kloppenburg & Noelle Quinn

Manager, Public Relations Riley Foreman Email: RForeman@StormBasketball.com Phone: (206) 272-2706

ll 12 at Seattle
ug 8 at Seattle
ep 8 vs. Seattle
6-8/Finished 1st

۸ Nings	/s Storm 2018	(1-3)		
Date	Site	Score	Wings High Scorer	Sparks High Scorer
un 2	Arlington	94-90	Johnson-18	Stewart-30
un 24	Arlington	76-97	Cambage-23	Stewart-28
ul 14	at Seattle	84-91	Cambage-23	Stewart-35
Aug 19	at Seattle	68-84	Johnson-16	Stewart-15
	Date un 2 un 24 ul 14	•	un 2 Arlington 94-90 un 24 Arlington 76-97 ul 14 at Seattle 84-91	DateSiteScoreWings High Scorerun 2Arlington94-90Johnson-18un 24Arlington76-97Cambage-23ul 14at Seattle84-91Cambage-23

Series Records - Regular Season

Largest Wings Winning Margin Largest Wings Losing Margin Most Points Scored Most Points Allowed **Fewest Points Scored Fewest Points Allowed**

Wings Individual Records

Points Rebounds Assists

Storm Individual Records

Points Rebounds Assists

46- August 7, 2010 (65-111) 97- June 20, 2007 (97-70 W) 111- August 7, 2010 (65-111 L) 59- July 28, 2002 (59-72 L) 45-June 9, 2015 (68-45 W)

33, Katie Smith, 6/4/08 18, Cheryl Ford, 7/28/06 8, Deanna Nolan, 6/4/08

27- July 17, 2013 (86-59)

36, Lauren Jackson, 8/18/09
13, Twice, last by Ashley Robinson 7/28/06
10, Sue Bird, 6/24/18

SERIES RECORD Overall Wings 22, Storm 39 At Dallas..... Wings 21, Storm 16 At Seattle Wings 10, Storm 20

2018 SEASON

FEAM HISTORY



OPPONENTS | WASHINGTON MYSTICS \star \star



Washington Front Office 601 F Street NW Washington D.C. 20004 Tel: 202.628.3200 Fax: 202.827.7539

Founded Team Colors Arena Official Website Facebook Twitter Instagram 1998 Red, White, Navy, and Silver Capital One Arena (20,173) washingtonmystics.com facebook.com/washingtonmystics @washmystics @washmystics

Front Office

Ownership	Monumental Sports & Entertainment
Chairman	
Coach & General Manager	Mike Thibault
Assistant Coach	
Assistant Coach	
	in the starter is the

Director of Corporate and Mystics Communications Ketsia Colimon Email: kcolimon@monumentalsports.com Phone: 202.527.7535

2019 Schedule vs. Mystics Jun 9 at Washington Aug 31 vs. Washington Sep 6 at Washington 2018 Finish 22-12/Finished 3rd

Wings vs Mystics 2018 (1-2)

Date	Site	Score	Wings High Scorer	Mercury High Scorer
Jul 19	Arlington	90-81	Cambage-35	Sanders-25
Aug 5	Arlington	74-76	Thorton/Cambage-16	Toliver-16
Aug 12	at Washington	80-93	Diggins-Smith-17	Atkins-26

Series Records - Regular Season

Largest Wings Winning Margin Largest Wings Losing Margin Most Points Scored Most Points Allowed Fewest Points Scored Fewest Points Allowed 37- Twice, last on July 18, 2008 (99-62) 25- 3 times, last on August 1, 2010 (62-87) 99- July 18, 2008 (99-62 W) 101- June 6, 2017 (101-89 L) 53- July 11, 1998 (53-78 L) 52- Twice, last on August 21, 2005 (66-52 W)

Wings Individual Records

Points Rebounds Assists 35, Liz Cambage, 7/19/18 19, Courtney Paris, 7/21/15 8, 3 times, Last by Skylar Diggins-Smith, 6/18/17

Mystics Individual Records

Points Rebounds Assists 29, Elena DelleDonne, 8/26/17

16, Chamique Holdsclaw, 7/10/99

9, Twice last by Kristi Toliver, 7/19/18

SERIES RECORD

Overall	.Wings 32, Mystics 29
At Dallas	Wings 16, Mystics 15.
At Washington	Wings 16, Mystics 17.



OUR HOME



COLLEGE PARK CENTER



College Park Center, which opened in February of 2012, represents a dream come true for a generation of alumni, faculty, staff, and community members. And for the next generation of students, it offers a vision of great things to come. Located deep in the heart of downtown Arlington, its location was strategically chosen to help lure both the Arlington community and the nearly 33,000 UT Arlington college students to the revitalized downtown area.

College Park Center is home to the WNBA Dallas Wings and the University's men's and women's basketball and volleyball teams, and to numerous high-profile events and entertainment, conferences, and community activities.

As part of its commitment to academic excellence, the University has devoted significant space to an academic support study center with a study hall, computer lab,

group study room, and areas for academic advising.

College Park Center is located in downtown Arlington in the College Park District, located to the east of the main UT Arlington campus and spanning more than 20 acres. The Center is surrounded by a wide variety of retail stores and restaurants.

Designed by Dallas, Texas architects, HKS, Inc., College Park Center is expected to meet LEED (Leadership in Energy and Environmental Design) Gold standards, incorporating many energy-efficient features including low-emittance glazed windows, a highly reflective roof that reduces the solar load on the building, and a low-use water system. The building incorporates regional materials and includes native landscaping. The exterior mixes brick and stone exteriors with windows that stretch nearly the full height of the 50-foot building. The building is oriented to allow natural light to flow onto the concourses.



137 // 2019 DALLAS WINGS MEDIA GUIDE



ARLINGTON

MEDIA



CITY OF ARLINGTON, TEXAS



Arlington is proud to be the home of the Dallas Wings.


This fast-rising WNBA team is one of the newest additions to The American Dream City, which also include the Texas Rangers, the Dallas Cowboys, Six Flags Over Texas, Hurricane Harbor, and the International Bowling Museum and Hall of Fame. Arlington is also excited to see the opening of the Texas Live! entertainment complex later this year, the Live! by Loews luxury hotel in 2019 and the retractable-roof Globe Life Field in 2020.

In addition to a world-class Entertainment District, the city is home to diverse and rich cultural and educational opportunities. The state-designated Cultural District in Downtown includes the Levitt Pavilion, Theatre Arlington, Arlington Music Hall, the

Arlington Museum or Art and a variety of galleries, recording studios and public art.

Major employers here include the Arlington Independent School District, University of Texas at Arlington, General Motors and Texas Health Resources. The Parks Mall at Arlington, Arlington Highlands and Lincoln Square shopping centers are among the major retail and dining destinations that help keep the city's economy humming.

Arlington is the seventh largest city in Texas and the 50th largest in the nation. This 99-square-mile city borders Kennedale, Grand Prairie, Mansfield and Fort Worth, and surrounds the smaller communities of Dalworthington Gardens and Pantego. Arlington, which is ranked among the



best cities in Texas to raise a family, also boasts nearly 100 public parks that aim to improve our residents' quality of life, a robust public library system that offers services and programs for people of all ages, great schools and affordable housing options.

ARLINGTON

BASKETBAL

2018 SEAS 0N

RECORDS

TEAM HISTORY

WNBA



MEDIA





IN-GAME ENTERTAINMENT

IN GAME ENTERTAINMENT $\star \star \star$

BASKETBAL OPERATIONS

2018 SEASON

TEAM HISTORY

WNBA



FAMILY FUN ENTERTAINMENT

The Dallas Wings provide an unique in-game experience, catering to a diverse fan base. Our family-friendly environment provides 40 minutes of high-intensity basketball action coupled with entertainment for fans of all ages. Whether its a casual night out or to enjoy one of our many special themed nights, a Dallas Wings game will be one you won't forget.

Our enthusiastic in-game talent bring the personality to keep the crowd pumped and engaged from tip-off to the final buzzer. With the addition of a range of music, interactive games and giveaways, there isn't a boring moment with the Wings!



ARLINGTON

MEDIA

IN GAME ENTERTAINMENT \star \star \star





LIGHTNING THE MASCOT

LIGHTNING, the official mascot of the Dallas Wings, made her grand debut on May 20, 2017. As a Pegasus, she represents Dallas-Fort Worth, where the winged horse flies high above the city and communities. She believes in the strength of Dallas-Fort Worth, encouraging fans to cheer on and support their team. Lightning electrifies the arena and community with her bright personality and cheerful enthusiasm, inspiring fans to get on their feet and rally behind the players from tip-off to the final buzzer.



MEDIA

ORGANIZATION

BASKETBAL

2018 SEASON

TEAM HISTORY

WNBA

OPPONENTS

ARLINGTON

IN GAME

COMMUNITY RELATIONS



COMMUNITY RELATIONS



$\underline{\mathsf{COMMUNITY}\ \mathsf{RELATIONS}\ \bigstar} \bigstar \bigstar \bigstar$



DALLAS WINGS COMMUNITY FOUNDATION

Every year, the Dallas Wings partner with a number of local organizations for projects and programs aimed at positively impacting the lives of the children and families that the organization serves and plays for. Using women's basketball as the vehicle, the Dallas Wings look to inspire youth and families while promoting health and wellness and education across all community initiatives.

Established in 2017, The Dallas Wings Community Foundation (DWCF) is the philanthropic and charitable giving arm of the Dallas Wings. Through DWCF, the Dallas Wings is deeply committed to creating programs that improve the quality of life for all people with special emphasis on programs that promote service, legacy, and inspiring women.

By supporting community events and initiatives as well as scheduled player and coach appearances to schools, organizations, hospitals, and neighboring communities, the Dallas Wings look to Rise Together with the community to make a lasting difference in the Dallas-Fort Worth metroplex.



MEDIA

ORGANIZATION

BASKETBAL

2018 SEASON

TEAM HISTORY

WNBA

ARLINGTON

IN GAME

RELATIONS

COMMUNITY RELATIONS $\star \star \star \star$

ORGANIZATION

WNBA DALLAS WINGS YOUTH BASKETBALL th Basketball is to provide youth throughout the Dallas-Fort Worth a

The mission of the Dallas Wings Youth Basketball is to provide youth throughout the Dallas-Fort Worth area an opportunity to develop their hoop and life skills through basketball drills and receive recognition for their athletic achievement. These year-long opportunities take place at the College Park Center, campus of University of Texas-Arlington, home of the Dallas Wings, at local high schools, and recreational centers.

Dallas Wings youth basketball programs are dedicated to encouraging and building self-esteem in every youth, both boys and girls, ages 5-18, that participates in a Dallas Wings activity. Mentors are also recognized for their interactions and positive opportunities they provide for the community. Some of these activities include:

GAMES OF THE WEEK

• Dallas Wings staff and Lightning will "soar" through the Dallas-Fort Worth area, by attending 40+ youth basketball games throughout the 2018-19 season.

TEAMS OF THE WEEK

•The Dallas Wings will select the "Teams of the Week" By spotlighting the winners from each "Games of the Week".

CAMPS & CLINICS

•Throughout the WNBA season the Dallas Wings host a number of camps and clinics throughout the community and continue providing encouragment all year.

DALLAS WINGS JR. NBA COACH OF THE YEAR

•This year, the Wings launched their Dallas Wings Jr. NBA Coach of the Year, highlighting top youth basketball coaches throughout the Dallas-Fort Worth area for their grand achievements on and off the court. Coaches are nominated by their local communities and are then placed in a pool, where the coach with the most votes is entered for the Dallas Wings Jr. NBA Coach of the Year nomination! All finalists are honored at a Dallas Wings home game.








MEDIA





STERLING A. RANDLE DIRECTOR OF COMMUNICATIONS

Randle is in his first season as Director of Communications for the Wings and brings a wealth of athletic communications expereince to the organization. He serves as the primary liasion between the Dallas Wings organization and all local, regional, national and international outlets. He also oversees all editorial, media publications and announcements for the club. A native of Orem, UT, he has also worked for the University of Arkansas at Little Rock, Southern Methodist University, The University of Southern Mississippi, the Charlotte Hornets the Washington Redskins and the Utah Grizzlies. Randle is a graduate of Brigham Young University and the University of Southern Mississippi. He earned a degree in Communications with an emempahis in Journalism from BYU and a MS in Sports Management from Southern Miss. He resides in Arlington, Texas with his wife, Jenna, and his two sons, Izzo and Gus.



ANDREW HATFIELD COMMUNICATIONS ASSISTANT

Hatfield enters his first year with the Dallas Wings after being the Director of Communications for the Texas Revolution professional football team in Frisco, Texas. At the Revolution, Hatfield oversaw public relations, community outreach and social media management. He is a 2018 graduate of the University of Missouri, majoring in Digital Story Telling, and is a Class of 2014 member of the St. Mark's School of Texas. Born and raised in Texas, Hatfield currently lives in Dallas.

To stay up to date for all Wings information **dallaswings.com** is your ultimate web source. Fans can visit dallaswings.com for constant updated coverage on their team, highlight videos, community initiatives, off-the-court news, ticket information, roster, statistics, schedule and broadcast information. Fans may also get Dallas Wings merchandise, player bios, feature stories, historical information and upcoming promotions.

Be social and follow the Wings on our social channels via Facebook, Twitter, Instagram. Fans can stay up to the minute access to the team @dallaswings

For all media inquiries and credential requests

Contact: Sterling A. Randle, srandle@dallaswings.com or Andrew Hatfield, ahatfield@dallaswings.com Office: 817. 900.3440



NGTON



CREDENTIALS

We will honor all reasonable requests for credentials from recognized newspapers, magazines, radio and television outlets.

The only season passes that will be honored at College Park Center are Wings season credentials and WNBA season credentials.

Each of those credentials will admit the bearer to College Park Center, the upstairs press area, the press work room and both locker rooms. However, IN ORDER TO RESERVE SEATING, MEDIA MEMBERS HOLDING SEASON PASSES SHOULD NOTIFY THE Wings PUBLIC RELATIONS DEPARTMENT IF THEY ARE PLANNING TO COVER A GAME.

Single-game credentials must be requested no later than noon, 48 hours before all home games (Friday noon for Sunday games). You may request credentials by emailing Sterling A. Randle at srandle@ dallaswings..com or calling the Dallas Wings Public Relations Department at 817-900-3440. Credentials are good for admittance to College Park Center and home and visiting locker rooms.

Pre-arranged credentials may be picked up 2 hours prior to tip-off the game at the media entrance, Gate 3.

SEATING

Seating at College Park Center press tables is restricted to accredited working media representatives. Non-working media will be seated in reserved seat areas when seats are available.

AUTOGRAPHS/PHOTOS

Seeking autographs, photos or souvenir items from players or coaches is strictly prohibited and subject to forfeiture of credential.

MEDIA ENTRANCE

The media entrance is located at Gate 3 on the north side of College Park Center across from the parking garage. Only media members who hold Dallas Wings or WNBA media credentials will be admitted through this entrance.

MEDIA ROOM

Located on the Event Level of College Park Center on the west side, it is accessible by elevator or stairs near the UTA Athletic Offices. The media room is limited to members of the media with valid Dallas Wings or WNBA media credentials. Credentials must be seen at all times. The professional intent of the room is to provide a meeting and working place for the media and game personnel. Any abuse of the media room and/or media privileges will result in forfeiture of your credential.

SERVICES

Complete statistics, along with pregame notes, lineups, information regarding injuries and other pertinent facts, will be furnished by the Dallas Wings Basketball Communications Department. Play-byplay and halftime boxscores will be delivered directly to the press table. Final boxscores, play-by-play, postgame quotes and notes will be available following the game in the media room. Complimentary wireless internet access is available in the media room and the seating bowl.

WNBA MEDIA ACCESS POLICIES

SHOOTAROUNDS - Shootarounds will be closed to media. All players and coaches will be available for a 15-minute period in a designated area. For home games, with a 7:00 p.m. tip-off, the Wings will conduct shootaround at 10:00 a.m. at College Park Center and will begin the 15-minute media access period inside the Wings locker room area, following shootaround at 11:00 a.m. For road games, media must contact the Wings PR office, to verify shootaround times and media access periods. If the team does not have a shootaround, it is notrequired to have a media "shootaround" interview session.

PRE-GAME - The WNBA will retain the policy of a 30-minute open locker room beginning 90 minutes before the game and ending 60 minutes before the game. All coaches must make themselves available for a minimum of 15 minutes within the 30-minute window.

POST-GAME - No later than 10 minutes following the game, all coaches must make themselves available to the media. Following a five-minute window for coaches, all locker rooms will be open to the media. Cell phone use is prohibited while in team locker rooms.

PRACTICE - The last 30 minutes of each practice will be open to the media, unless otherwise posted by the Dallas Wings PR Office. Media planning to attend practice should confirm that morning that practice times have not changed or that practice has not been canceled. All interviews will be conducted after practice concludes.

PHOTOGRAPHERS

Limited space is available for still photographers and videographers along each baseline, with exact locations to be determined on game day. All cameras are required to have rubber lens shades. Absolutely no tripods allowed. Use of flash is prohibited. Photographers cannot take pictures from, or block the escape lanes next to the baskets. No food or drink is allowed on the floor. Photographers are not allowed on court during the game. Photographers must stay in their designated areas and are asked to be considerate of fans directly in their viewing area.

WNBA MEDIA DIRECTORY $\star \star \star$





ATLANTA DREAM **KELSEY BIBIK** Kelsey.bibik@atlantadream.net 858-361-9855 (Cell)



CHICAGO SKY **KELLY KANE** kkane@chicagosky.net 312.994.5984 (Office)



CONNECTICUT SUN JEN HILDEBRAND jhildebrand@connecticutsun.com 860-862-4087 (Office) // 860-961-2245 (Cell)



DALLAS WINGS STERLING A. RANDLE srandle@dallaswings.com 817-900-3440 (Office)



INDIANA FEVER **KEVIN MESSENGER** kmessenger@pacers.com 317-917-2844 (Office) // 317-370-3437 (Cell)



LAS VEGAS ACES JOHN MAXWELL jmaxwell@lasvegasaces.com 702-883-8478 (Cell)



LOS ANGELES SPARKS **ELI HOROWITZ** ehorowitz@la-sparks.com 323-431-3108 (Office)



MINNESOTA LYNX AARON FREEMAN aaron.freeman@lynxbasketball.com 612-673-8413 (Office) // 612-257-1437 (Cell) SARA PEREZ sara.perez@timberwolves.com 612-673-8413 (Office) // 612-257-3850 (Cell)



NEW YORK LIBERTY ALESIA HOWARD ahoward@nyliberty.com 914-908-5835 (Office)



PHOENIX MERCURY **BRYCE MARSEE** bmarsee@suns.com 602.379.7930 (Office) // 765-618-0897 (Cell)



SEATTLE STORM **RILEY FOREMAN** RForeman@StormBasketball.com 206-272-2706 (Office)



WASHINGTON MYSTICS **KETSIA COLIMON** Kcolimon@monumentalsports.com 202-292-1936 (Office) // 202-369-7620 (Cell)



WNBA COMMUNICATIONS Dina Skokos dskokos@nba.com 212-407-8840(office) // 201-682-9443 (cell)

Ron Howard rhoward@nba.com 212-407-8641 (office) // 201-293-1068 (cell)

Sam Tager stager@nba.com 212-407-8358 (office) // 201-293-1438 (cell)

FOX Sports Southwest is the regional television home of the Dallas Wings for a fourth straight season. Eighteen games are scheduled to be carried on the network in 2019 – 12 on FOX Sports Southwest Plus, six on FOX Sports Southwest - the most in Wings history. All games can be seen throughout the majority of Texas and Oklahoma, as well portions of Arkansas and Louisi-

Every Wings telecast on FOX Sports Southwest and FOX Sports Southwest Plus is available on FOX Sports GO, the live streaming platform that showcases FOX Sports' events and studio programming through pay-TV providers. FOX Sports GO is available on FOXSportsGO.com or on the free FOX Sports GO app, which can be downloaded from iTunes, Google Play, Amazon App Store

and Windows Store. Streaming is also now available on several connected devices, including Apple TV, Android TV, FireTV and

1,000 career points (1,045) and collect over 700 rebounds (701). Pebley played under legendary head coach Ceal Barry at Colorado, who in 2004 became the 24th coach ever in women's NCAA history to reach 500 career wins.

Veteran broadcaster Ron Thulin returns for his fourth year as the TV voice of the Dallas Wings. During his career, Ron has worked for the NBA on TNT, the San Antonio Spurs, the Atlanta Hawks, FOX sports

He has also been part of numerous Olympic games calling Alpine events, men's and women's basket-

ball and gymnastics. A Trophy Club resident, Ron lives with his wife of 34 years Paula and the couple

RAEGAN PEBLEY, DALLAS WINGS COLOR ANALYST

Pebley, enters her fourth season as the Dallas Wing color analyst for broadcast. As the head coach of the Texas Christian University women's basketball program, Pebley brings in a wealth of knowledge from a coaching perspective that adds great value to the Wings broadcast.

Pebley, is a graduate of Colorado University and was one of nine players in CU history to score over







ana.



handling college football, Big 12 women's basketball, and ACC basketball.

BROADCAST $\star \star \star$

stick, Roku, Chromecast, Xbox One and YouTube TV.

RON THULIN, DALLAS WINGS PLAY-BY-PLAY

have two daughters, Katie and Joanna.



WNBA KEY DATES \star 🛧 🖈





2019 WNBA KEY DATES

April 19-28	Local Team Tryouts
May 5	Training Camp Begins
May 10	Preseason Games Begin
May 21	Last Possible Date for Preseason Games
May 23	Final Roster Cut-down Date: 12 players
May 24	Regular Season Begins
July 14	Mid-Season Cut Down Date (48 hours before mid-season day)
July 16	Mid-Season Date
July 27	WNBA All-Star Game
August 6	Trade Deadline, 8:00 pm EST (Day 66 of 94-day season)
August 26	Player Playoff eligibility from Waivers
September 8	Regular Season Ends
September 11	Playoffs Begin
October 10	Last Possible Finals Date

ORGANIZATION

BASKETBAL OPERATIONS

PLAYERS

2018 SEAS 0N

TEAM HISTORY

WNBA

OPPONENTS

ARLINGTON

IN GAME

COMMUNITY RELATIONS

MEDIA





SEATING CAPACITY	
WNBA	7,000
Concert	6,750

Center Court Elite (102/109 Rows C-J)	\$718
Center Court (102/109 Rows K-V)	\$518
Preferred Elite (101/103/108/110 Rows C-J)	\$568
Preferred (101/103/108/110 Rows K-WC)	\$418
Lower Corner Elite (104/107 Rows C-J)	\$400
Lower Corner (104/107 Rows K-WC)	\$218
Endzone Elite (105/106 Rows C-F)	\$400
Endzone (105/106 Rows G-Q)	\$218
Endzone Value (105/106 Rows R-V)	\$125
Lower Sideline (210/211/212 Rows AA-EE)	\$199

COLLEGE PARK CENTER 600 S. Center Street Arlington, TX 76010 817-272-5584 © 2018 The University of Texas at Arlington

IIII

OPPONENTS

2019 SCHEDULE



Tickets for any Dallas Wings home game can be purchased in one of four ways:

ONLINE

Visit dallaswings.com and click on Tickets or visit Flashseats.com to buy tickets from Season Ticket Holders

BY PHONE

Call 817-469-9464 to use a major credit card. Orders are accepted up to tipoff. Tickets will be conveniently delivered via FLASHSEATS.

COLLEGE PARK CENTER BOX OFFICE

Visit the College Park Center Box Office at 600 S. Center St., located on the north end of the building. The box office is open Monday through Friday from 9:00 a.m. until 5:00 a.m. and open 2 hours prior to tipoff on weekend games. The box office accepts cash, certified checks, Visa, MasterCard, Discover and American Express.

SEASON TICKETS

Full Season Plans (18 home games) and Flex Plans (min. 3 games) are available. For information, call 817-469-9464 and ask for a ticket executive or visit dallaswings.com and click on Tickets.

GROUP TICKETS

At least 1,000 tickets per game are held for groups of 10 or more. Every group receives scoreboard recognition. Many exciting fan experiences are available including Halftime Performances and High Five Lines for qualified groups. For information, call 817-469-9464 and ask for a ticket executive or visit dallaswings.com and click on Group Experiences.

NIGHTLY SUITE RENTALS

The suite accommodates 24 guests and includes tickets, parking and catering. For information, call 817-469-9464 and ask for a ticket executive.

ORGANIZATION

2018 SEAS 0N

TEAM F



SCHEDULE



2019 SEASON SCHEDULE $\star \star \star$



s	м	ុJ	U _" N	Ē	F	s
3						MIN 7PM
2	3	ų	5	6	⁷ IND 6PM	8
WAS 2PM	10	11	12	¹³ 1N D 7 P M	14	ATL 7PM
16	17	18	19	20 PHX 7PM	21	²² L V A 9:30 PM
23	24	25	CON 7PM	27	²⁸ NYL 6:30 PM	29
30 MIN 3PM						
JP M					l	

s	м		UL	<u> </u>	F	s
	1	2	3	ų	s IND 7PM	6
⁷ CHI SPM	8	° LAS 12PM	10	п	SEA 9PM	13
CHI 3PM	15	16	PHX 2:30PM	18 LAS 2:30PM	19	20 PHX 7PM
21	22	23	24	25	26	27
28	29	30 LVA 9PM	31			

s	м	ĄU	G _U	S Ț	F	s
				NYL 7PM	2	³ LVA 7PM
4	5	6	7	SEA 9PM	9	PHX 9PM
н	12	13	¹⁴ ГАЗ 7РМ	15	¹⁶ NYL 7РМ	17
18 СОЛ 2РМ	19	20	21	²² Min 7Pm	23	24
art ATL 3PM	26	27	28	29 CHI 7PM	30	³¹ WAS 7PM

10	11	12	13	21	
			20	21	
24	25				
		26	27	28	
lar Seaso	n Away				
		lar Season Away lar Season Home	·	lar Season Away lar Season Home	

2019 DALLAS WINGS PROMOTIONAL SCHEDULE

Preseason Away

Preseason Home

JUNE 6/1/19 6/15/19 6/20/19 6/30/19	Opening Night: LED Bracelets & \$1 Hotdogs African American Heritage Night: Fanny Packs Pride Night: Pride Flags Hoops for Heroes Day: 4th of July Bandanas
JULY 7/5/19 7/9/19 7/14/19 7/20/19	Youth Sports Night: Youth Shooting Sleeves Kids Day Christmas in July: Coffee Mugs Kids Day

AUGUST

8/1/19 Texas Forever Night: Bucket Hats
8/3/19 Faith and Family Night: Post-Game Concert
8/16/19 Cool for School Night: Drawstring Backpacks
8/25/19 Breast Health Awareness: Pink T-Shirts
8/31/19 iNOCHE LATINA!: Fanbangos
SEPTEMBER
9/8/19 Fan Appreciation Day: \$1 Hotdogs

Quantities of items are limited. All promotions are subject to change or cancel without notice

ARLINGTON



DALLASWINGS.COM // 817.469.9464

