



TABLE OF CONTENTS

2017 Schedule	. 3
Media Information	. 4
STAPLES Center Information	.5
2017 Season Seating & Parking Map	
WNBA League Index	
Staff Directory	. 8
FRONT OFFICE STAFF	_
Ownership	10
Johnson, Earvin Magic	
Walter, Mark R	11
Kasten, Stan	11
Nasten, Stant	10
Boehly, Todd	
Patton Jr., Robert L	
President/COO	13
Simmons, Christine N	13
BASKETBALL STAFF	
Executive VP/GM	15
Toler, Penny	
Head Coach	
Agler, Brian	
Assistant Coaches	.17
Edwards, Tonya	17
Kelsey, Bobbie	
THE LOS ANGELES SPARKS	
	_
2017 Television Headshot Roster	
Alphabetical / Numerical Roster.	. 20
Alphabetical / Numerical Roster. Beard, Alana	. 20 .21
Alphabetical / Numerical Roster.	. 20 .21
Alphabetical / Numerical Roster. Beard, Alana	. 20 .21 25
Alphabetical / Numerical Roster. Beard, Alana Carson, Essence Diarra, Maimouna	. 20 .21 .25 28
Alphabetical / Numerical Roster. Beard, Alana	. 20 .21 .25 28
Alphabetical / Numerical Roster. Beard, Alana	. 20 .21 .25 28 30
Alphabetical / Numerical Roster. Beard, Alana	. 20 .21 .25 28 .30 . 33
Alphabetical / Numerical Roster. Beard, Alana	. 20 .21 .25 28 30 . 33 .36 39
Alphabetical / Numerical Roster. Beard, Alana	. 20 .21 .25 28 .30 .33 .36 .39
Alphabetical / Numerical Roster. Beard, Alana	. 20 .21 .25 28 30 . 33 .36 .39 .43
Alphabetical / Numerical Roster. Beard, Alana	. 20 .21 .25 28 .30 .33 .36 .39 .43 .47
Alphabetical / Numerical Roster. Beard, Alana	. 20 .21 .25 28 .30 .33 .36 .39 .43 .47
Alphabetical / Numerical Roster. Beard, Alana	. 20 .21 .25 28 .30 .33 .36 .39 .43 .47 .52
Alphabetical / Numerical Roster. Beard, Alana	. 20 .21 .25 28 .30 .33 .36 .39 .43 .47 .52
Alphabetical / Numerical Roster. Beard, Alana	. 20 .21 .25 28 .30 .33 .36 .39 .43 .47 .52
Alphabetical / Numerical Roster. Beard, Alana	. 20 .21 .25 28 30 . 33 .36 .39 .43 .55 55
Alphabetical / Numerical Roster. Beard, Alana	. 20 .21 .25 28 30 33 36 39 43 55 58
Alphabetical / Numerical Roster. Beard, Alana	. 20 .21 .25 28 30 . 33 .36 .39 .43 52 55 58
Alphabetical / Numerical Roster. Beard, Alana	. 20 .21 .25 28 30 . 33 . 36 . 39 . 43 . 52 55 58
Alphabetical / Numerical Roster. Beard, Alana	. 20 .21 .25 28 30 33 36 39 43 55 55 58
Alphabetical / Numerical Roster. Beard, Alana	. 20 .21 .25 .30 .33 .36 .39 .43 .55 .55 .62 .63 .64 .65
Alphabetical / Numerical Roster. Beard, Alana	. 20 .21 .25 .30 .33 .36 .39 .43 .55 .55 .62 .63 .64 .65
Alphabetical / Numerical Roster. Beard, Alana	. 20 . 21 . 25 28 30 . 33 . 36 39 43 55 55 58 62 63 64 65 66
Alphabetical / Numerical Roster. Beard, Alana	. 20 . 21 . 25 28 30 . 33 . 36 39 43 55 55 58 62 63 64 65 66
Alphabetical / Numerical Roster. Beard, Alana	. 20 . 21 . 25 28 30 . 33 . 36 39 43 55 55 58 62 63 64 65 66
Alphabetical / Numerical Roster. Beard, Alana	. 20 .21 .25 28 30 . 33 . 43 . 47 . 52 55 58 64 65 66 66
Alphabetical / Numerical Roster. Beard, Alana	. 20 .21 .25 28 30 33 47 52 55 58 62 63 64 65 66 66

SPARKS SEASON-BY-SEASON

Year-by-Year Roster, Stats & Resuls.. 70

SPARKS HISTORY	
Sparks Timeline	112
All-Time Roster	123
Collegiate Roster	135
International Roster	
Retired Numbers	138
Coaching History	
Oraft History	143
Year-by-Year Team Leaders	
Year-by-Year League Leaders	
WNBA All-Star Results (Sparks)	
All-Time Attendance	
an Fifthe 7 (corridance	
RECORD BOOK	
WNBA Team Index (Regular Season).	163
Team Records (Regular Season)	
ndividual Records (Regular Season)	
Team Records (Playoffs)	
ndividual Records (Playoffs)	
Sparks Leaderboard	
sparks Leaderboard	179
N AVOLES	
PLAYOFFS	107
WNBA Team Index (Playoffs)	
Opponent Game-by-Game (Playoffs).	
Year-by-Year Stats (Playoffs)	185
WNBA	
Atlanta Dream	
Chicago Sky	198
Connecticut Sun	
Dallas Wings	
ndiana Fever	
Minnesota Lynx	
New York Liberty	208
Phoenix Mercury	210
San Antonio Stars	212
Seattle Storm	214
Washington Mystics	216
Versus Defunct Franchises	218
WNBA HISTORY	
WNBA Timeline	220
WNBA CARES	
WNBA Fit	23
WNBA Green	
A/NBA Proact Health Awareness	

The 2017 Los Angeles Sparks Media Guide is a joint production of the Sparks Communications and Marketing Departments. Research writing and editing done by Christy Calvin, Matthew Warren, and John Maxwell. Design, layout and cover design by Christy Calvin, Matthew Warren, Maria Boyle, and Christy Hicks. Photos by WNBA photos. All WNBA and team insignia depicted in this publication are the property of WNBA Properties, Inc. and the respective teams of the WNBA and may not be reproduced for commercial purposes without the prior written consent of WNBA Properties, Inc. The information contained in this publication was compiled by the Los Angeles Sparks and is provided as a courtesy to our fans and the press and may be used only for personal or editorial purposes. Any commercial use of this information is prohibited without the prior written consent of the Los Angeles Sparks.



LOS ANGELES SPARKS 5120 W GOLDLEAF CIRCLE SUITE 130 Los Angeles, CA 90056 (844) 467-7275 WWW.LASPARKS.COM



WNBA Inspiring Women......233

WNBA Cares Community Assist Award.....234









MEDIA INFORMATION

CREDENTIALS

All requests should be made via e-mail to the Sparks Communications Department at least 24 hours **PRIOR** to the game you wish to cover. **NO CREDENTIAL REQUESTS WILL BE HONORED ON GAME DAY**. Please make certain all requests for credentials are confirmed by Sparks Public Relations prior to arriving at STAPLES Center. Credentials may be picked up at the primary entrance adjacent to 11th street (between Figueroa and Georgia streets) beginning two hours prior to game time. Credentials must be worn and visible at all times and are non-transferrable.

CHICK HEARN PRESS ROOM

The Chick Hearn Press Room is located near the primary media entrance adjacent to 11th street on the Event Level. The stairway from the primary entrance as well as the elevator leads directly to the press room.

PRE AND POST GAME INTERVIEWS

In accordance with WNBA policy, the Sparks and the visitors' locker rooms will be open to members of the media for 30 minutes ending 1 hour before the start of the game (e.g., media access shall be granted from 6:00-6:30 p.m. for a 7:30 p.m. game).

Locker rooms are re-opened to the media after the game following a 10-minute cooling down period and will remain open for 30 minutes. Players and coaches are available for interviews at those times. Only working members of the press with valid credentials will be admitted to the locker rooms. **ABSOLUTELY NO AUTOGRAPHS OR PERSONAL PHOTOS ALLOWED DURING MEDIA ACCESS PERIOD.**

GAME NOTES AND STATISTICS

Game notes, rosters and stats are available in the press room two hours prior to game time. Statistics are distributed to the working media at the conclusion of each quarter as well as first half boxes and final boxes. Post-game notes and quotes are distributed following the game.

PHOTOGRAPHERS

Limited space is available for still photographers along each baseline, with exact locations to be determined on game day. **ABSOLUTELY NO TRIPODS ALLOWED.** Photographers must stay in their designated areas, and are asked to be considerate of print media and fans directly in their viewing area.

MEALS

Beverages and snacks will be available in the Chick Hearn Press Room before and during the game.

TELEPHONE COMPANY CONTACTS

For lines and instruments, please contact Laura Geery, STAPLES Center Telecommunications Manager at (213) 742-7246.

RADIO/TELEVISION

Technical Contact Christy Calvin, CCalvin@la-sparks.com

PRACTICE POLICY

Approximately the final 30 minutes of each practice will be open to the media, with players and coaches available for brief interviews immediately following practice. Please contact Christy Calvin in the Sparks Public Relations Department to confirm practice times, sites and the availability of players and coaches.

LOS ANGELES SPARKS PUBLIC RELATIONS DEPARTMENT

Christy Calvin
Director, Public Relations and Communications
CCalvin@la-sparks.com

Matthew Warren Coordinator, Public Relations and Communications MWarren@la-sparks.com





STAPLES CENTER



QUICK INFORMATION

TEAM COLORS
Sparks Purple, Gold and Teal

HOME COURT STAPLES Center (Opened 1999) Capacity for WNBA games: 13,154 1111 S Figueroa St Los Angeles, CA 90015

PRIMARY PRACTICE FACILITY
Galen Center
University of Southern California
3400 S Figueroa St
Los Angeles, CA 90089

<u>TICKET PRICES</u> \$275, \$165, \$78, \$50, \$35, \$20 TICKET OUTLETS

STAPLES Center Box Office and AXS. Tickets can be purchased by calling 877-44-SPARKS (772757) or by visiting the AXS.com.

SOCIAL

Website: www.LASparks.com

Facebook: facebook.com/LosAngelesSparks

Twitter: @LA_SPARKS

Instagram: @LA_SPARKS

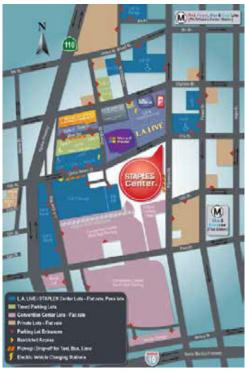
Snapchat: @LA-SPARKS





2017 SEATING & PARKING MAP









WNBA LEAGUE INDEX

NEW YORK OFFICE:

Women's National Basketball Association Olympic Tower, 645 Fifth Avenue New York, NY 10022 Main Number: (212) 688-WNBA (9622) Fax Number: (212) 750-WNBA (9622)

www.wnba.com

NEW JERSEY OFFICE:

100 Plaza Drive Secaucus, NJ 07094 Main Number: (201) 865-1500 Fax Number: (201) 974-5973

NBA STORE:

590 Fifth Avenue New York, NY 10103 Main Number: (212) 515-6221

WNBA PUBLIC RELATIONS CONTACTS

645 Fifth Avenue, New York, NY 10022

(212) 688-WNBA (9622) Fax: (212) 407-8044

WNBA Communications

Dina Skokos

Senior Director, WNBA Communications 14th Fax:

Floor

Email: dskokos@nba.com Office: 212-407-8840 Cell: 201-682-9443 Fax: 212-407-8044

Ron Howard

Director, WNBA Communications 14th Floor

Email: rhoward@nba.com Office: 212-407-8641 Cell: 201-293-1068 Fax: 212-407-8044 Sam Tager

Senior Specialist, WNBA Communi-

Email: stager@nba.com
Office: 212-407-8358
Cell: 201-293-1438
Fax: 212-407-8044

cations 14th Floor

WNBA.com Brian Kotloff

Coordinator, Emerging Media Email: bkotloff@nba.com

Office: 201-974-6228
Cell: 201-966-8313

Community Relations

Todd Jacobson

Senior Vice President, Social Re-

sponsibility 19th Floor Email: tjacobson@nba.com Office: 212-407-8241 Cell: 201-654-2889 **2017 WNBA KEY DATES**

April 13: WNBA Draft 2017 presented by State

Farm

April 23: Training camps open

April 29-May 8: Preseason games

May 12: Final roster cut-down deadline — 12

player, 5:00 PM ET

May 13: WNBA Tip-Off 2017 presented by Veri-

zon

June: WNBA Pride Month

July 22: Verizon WNBA All-Star 2017

July 31: Trade deadline, 8:00 PM ET

August 13-27: WNBA Breast Health Awareness

September 3: End of regular season

September 6: WNBA Playoffs 2017 presented by Verizon

2017 WNBA Officials Chart (Alphabetical)

Name	Uniform #	Nar
Barnett, Isacc	16	Pric
Bird, Tiffany	25	Ric
Blauch, Sue	4	Sag
Brewton, Eric	55	Sm
Cissoko-Stephens, Fatou	15	Sm
Cruse, Tiara	19	Spa
Dawkins, Tony	24	Ste
DeRosa, JB	14	Tob
Flores, Cheryl	41	Voy
Forsberg, Maj	35	Wa
Graham, Janetta	44	Wo
Greene, Tim	46	
Gulbeyan, Roy	42	
Hudson, Don	57	
Humphrey, Daryl	8	
Jarrett, Byron	21	
Lukanich, Katie	36	
Mauer, Tom	45	
Nunez, Tommy	30	
Pantoja, Brenda	43	
Patillo, Toni	76	

Name	Uniform #
Price, Michael	39
Richardson, Randy	11
Sago, Natalie	5
Smith, Billy	7
Smith, Jeffrey	53
Sparrock, Kevin	49
Sterling, Jonathan	26
Tobin, Karleena	6
Voyard-Tadal, Vladamir	48
Walker, Kurt	18
Wooten, Jeff	62







STAFF DIRECTORY

OWNERSHIP

Ownership......Investment group led by Earvin "Magic" Johnson and Mark R. Walter

BUSINESS OPERATIONS

President/COO	Christine N. Simmons
Senior Vice President	Danita Johnson
Director of Public Relations and Communications	Christy Calvin
Corporate Partnership Manager	Cay Young
Director of Game Operations	
Executive, Corporate Partnerships	
Creative Services Specialist	Maria Boyle
Web Operations Specialist	
Game Operations Coordinator	Debra Moton
Coordinator, Public Relations and Communications	Matthew Warren
Coordinator, Community Relations	Andrea Moiseve
Office Manager	Melissa Lopez

BASKETBALL OPERATIONS

Executive Vice President/General Manager	Penny Toler
Head Coach	Brian Agler
Assistant Coach	Tonya Edwards
Assistant Coach	Bobbie Kelsey
Scout/Team Manager	Thomas Archie
Special Assistant to GM	Michael Fischer
Athletic Trainer	Courtney Watson
Strength-and-Conditioning Coach	Kelly Dormandy
Video Coordinator	Simeon Spurling

SALES & SERVICE

Director of Ticket Operations	Favian Velasco
Member Relations Manager	Romela Kurdoglanyan
Group Sales Manager	Emilia Lopez
Group Sales ManagerInside Sales Manager	Kristin Welch
Account Executive	
Account Executive	Jeff Kang
Account Executive	Barbara Davis
Account Executive	Darin Lee
Inside Sales Associate	Ming Dexter Zhu
Inside Sales Associate	Lauren Urcuyo
Inside Sales Associate	George Bateman
Ticket Operations Assistant	Jacquline Cobb

BROADCASTING


Play by Play, Television & WNBA Live Access	Jim	Watson
Color Analyst, Television & WNBA Live Access	1ary	Murphy

GAME ENTERTAINMENT

Manager, Game Entertainment	ıms
In-Game Host Bobby Nee	eley
In-Game DJ	-Ski
PA Announcer	ush



FRONT OFFICE



LOS ANGELES SPARKS





OWNERSHIP

EARVIN "MAGIC" JOHNSON

OWNER, LOS ANGELES SPARKS



Earvin "Magic" Johnson has become the most powerful African-American businessman in the world. Having left the basketball court for the boardroom, today Mr. Johnson is Chairman and CEO of Magic Johnson Enterprises (MJE), which provides high-quality products and services that focus primarily on ethnically diverse and underserved urban communities through strategic alliances, investments, consulting and endorsements. The business mogul has successfully parlayed his skills and tenacity on the court into the

business world, propelling his company to the status of #1 Brand in Urban America.

The conglomerate is comprised of multiple business entities and partnerships that include Yucaipa Johnson, a \$500 million dollar private equity fund, ASPIRE, an African-American television network, SodexoMAGIC, a food service and facilities management company, Magic Johnson Bridgescape Academies, a high school drop-out prevention program, Clear Health Alliance, a health-care provider with a specialty plan for HIV/AIDS patients, Magic

Airport Holdings including Magic Johnson Sports, and Inner City Broadcasting Corporation.

In 2012, as a member of Guggenheim Baseball Management (GBM), he became an owner of the Los Angeles Dodgers, a Major League Baseball Franchise and in 2014 with some of the partners from GBM purchased the Los Angeles Sparks of the WNBA.

Mr. Johnson also serves as Chairman and Founder of the Magic Johnson Foundation, where his unwavering commitment to transform Urban America continues through HIV/AIDS Awareness & Prevention Programs, Community Empowerment Centers, and the Taylor Michaels Scholarship Program. The Foundation currently has 160 students on scholarship through their Taylor Michaels Scholarship Program, 18 empowerment centers that helps to bridge the digital divide, 5 HIV/AIDS Clinics assisting all patients regardless of their ability to pay and has tested over 40,000 individuals. Mr. Johnson is committed to bringing jobs and brand-named businesses to underserved communities. What he BELIEVES is reflected in what he DOES – and what he has and continues to do is to make a difference in the lives of urban America.







OWNERSHIP

MARK R. WALTER

OWNER, LOS ANGELES SPARKS



Mr. Walter is the Chairman and controlling owner of the Los Angeles Dodgers. Mr. Walter is also Chief Executive Officer and a member of the Board and Executive Committee of Guggenheim Capital, LLC. Mr. Walter serves as a trustee/director of several organizations including the Solomon R. Guggenheim Foundation, Security Benefit Corporation and the EquiTrust Life holding company. He is also a controlling shareholder of Delaware Life Holdings. Mr. Walter grew up in Iowa and received a B.S. from Creighton University and a J.D. from Northwestern University.

STAN KASTEN

OWNER, LOS ANGELES SPARKS



Stan Kasten became president and CEO of the Los Angeles Dodgers on April 30, 2012. For more than three decades, Kasten has been a highly-respected sports figure and has developed a reputation for creating winning sports franchises.

In 1999, Kasten became the first sports figure to hold the title of president of three different teams in three different major sports simultaneously. He accomplished this unique feat with Major League Baseball's Atlanta

Braves, the National Basketball Association's Atlanta Hawks and the National Hockey League's Atlanta Thrashers. Kasten's professional career is highlighted by the Braves' 1995 World Championship. During his tenure, the Braves and Hawks made a combined 30 post-season appearances and claimed 15 division titles, including 12 in a row in the Braves' unprecedented run from 1991-2003. He was president of the Washington Nationals from 2006-10, where he worked to re-energize a dormant baseball fan base and simultaneously established a crown jewel franchise in Washington, D.C.

Kasten has been a member of numerous MLB, NBA and NHL ownership committees during his professional career, including NBA committees on marketing, player pensions and expansion and the NBA Board of Governors, MLB's owners negotiating committee and chairman of the Player Personal Development Committee, and the NHL's Board of Governors and its executive committee. He is also a former trustee of the Naismith Basketball Hall of Fame. Throughout his impressive sports career, Kasten has relied on three pillars – scouting and player development, enhancing the fan experience and community outreach – to establish franchises built for long-term success on and off the field. In 1979, at age 27, Kasten became the youngest general manager in NBA history with the Hawks. He held the position until 1990. Kasten became the Hawks' president in 1986.

During his lengthy tenure in the Hawks' front office, Kasten became the first -- and only - NBA executive to win back-to-back Executive of the Year awards in 1986-87. With the help of future NBA Hall of Famer Dominique Wilkins, Kasten was able to build Atlanta into a perennial playoff contender, posting four consecutive 50-win seasons from 1986-89, and set franchise attendance records. In the 1990s, Kasten guided Atlanta to a stretch of seven consecutive playoff appearances, including three 50-win seasons.

Kasten also became president of the Braves in 1986. From 1987-2003, the Braves won more games than any other team in MLB. As president of the Braves, Kasten helped assemble talented teams that consistently competed for a world championship. Led by manager Bobby Cox, the Braves teams of that era were built around a deep pitching staff that featured Greg Maddux, Tom Glavine, Steve Avery and John Smoltz. The cornerstone of the Braves' lineup was All-Star third baseman Chipper Jones, From 1991-2005, the Braves won 14 consecutive division titles, five National League pennants and the 1995 World Series. In 1999, when the NHL awarded Atlanta an expansion team, Kasten added the title of president of the Thrashers, as well as chairman of the newly constructed Philips Arena. He was also involved in the design and construction of Turner Field. Kasten held all three positions until 2003, when he stepped down.

On Jan. 24, 2014, Kasten was elected to the LA84 Foundation's board of directors. LA84 is the legacy of the 1984 Olympic Games in Los Angeles and primary funder of youth athletics in Southern California. Four days later, on Jan. 28, he was named 2013 Sports Executive of the Year by the Los Angeles Sports Council.

A native of Lakewood, N.J., Kasten is a graduate of New York University and Columbia University Law School. Kasten and his wife, Helen, have four children: Alana, Corey, Sherry and Jay.





OWNERSHIP

TODD BOEHLY

OWNER, LOS ANGELES SPARKS



Todd Boehly is a partner of Guggenheim Baseball Management. He became part owner of the Los Angeles Dodgers on April 30, 2012. Boehly is also president of Guggenheim Partners, a privately held, global financial services firm with more than \$180 billion in assets under management, and member of the Firm's Executive and Management Committees.

Mr. Boehly joined Guggenheim in 2001 in order to build and manage the firm's credit investing activities. He also led several transactions for Guggenheim,

its shareholders, and its clients such as the demutualization and recapitalization of Security Benefit, Guggenheim's acquisition and integration of Rydex, the media transaction for the Los Angeles Dodgers, the acquisition of Dick Clark Productions, and the creation of Guggenheim Media.

ROBERT L. PATTON, JR.

OWNER, LOS ANGELES SPARKS



Robert L. Patton, Jr. is a partner of Guggenheim Baseball Management. He became part owner of the Los Angeles Dodgers on April 30, 2012. Patton resides in Fort Worth, Texas, where he was born and raised. Patton principally operates oil and gas properties in Texas and Kansas and has additional investments in many other sectors, including ranching and insurance. Patton serves on the Board of Security Benefit Corporation and the Advisory Council of the University of Texas College of Liberal Arts.

Patton received a B.B.A. from the University of Texas as well as a J.D. from St. Mary's University and LLM from Southern Methodist University.



PRESIDENT/COO

CHRISTINE N. SIMMONS

President & Chief Operations Officer



Christine Simmons is President & Chief Operations Officer of the three-time WNBA Champion Los Angeles Sparks. Celebrating its 21st season in Los Angeles, the Sparks are one of three founding teams from the league's inception in 1997 and are the reigning WNBA champions.

Simmons is in her third season leading all aspects of the team's business operations including ticket and sponsorship sales and service, marketing, game operations, community relations and finance. Under her leadership the team has seen

a 34% increase in ticket sales, doubled ratings on Spectrum Sports-Net and impacted nearly 30,000 lives through community programs in 2016 alone. Prior to joining the Sparks, she was an Executive Vice President with Magic Johnson Enterprises where she would evaluate investment opportunities and was responsible for business development. With over a decade of leadership experience in creating strategic alliances, leading business development and driving corporate initiatives, Christine has worked with many Fortune 500 corporations and multi-million dollar companies.

She is an active member of the Los Angeles community, serving on the Board of Directors for the LA Sports Council, the Positive Coaching Alliance and on the NBA's Global Inclusion Council. Her dedication and passion for giving back has earned her a number of honors including the LA African American Women's Public Policy Institute's 2015 Women in Action honoree. She was also named to the LA Business Journal's 2016 list of 500 most influential in Los Angeles.

A proud UCLA graduate, she serves as President of the Board of the UCLA Alumni Association and was recently named one of the inaugural Remarkable Women of UC in 2017.





SPARKS BASKETBALL



LOS ANGELES SPARKS





EXECUTIVE VP/GM

PENNY TOLER

Executive Vice President & General Manager



Penny Toler has had many shining moments throughout her 21 years with the Sparks franchise as a player, General Manager and even interim head coach in 2014. She has a keen eye for talent and year after year has assembled world class Los Angeles Sparks teams that have earned three WNBA Championships under her leadership in 2001, 2002 and last season 2016. Penny is the winningest and longest tenure GM in the WNBA league. After losing nearly half of the 2016 season championship team (Evgeniia Belyakova, Ana Dabovic, Jelena Dubljevic, Ann Wauters) to oversee commitments. Toler has once again kept the team at the top of the leader board by

restructuring over half the 2016 team by adding key players like Odyssey Sims, Riquna Williams, Tiffany Jackson Jones, Maimouna Diarra. and Sydney Wiese (1st Round Draft pick.) Furthermore, with the unexpected free agency departure of Kristi Toliver, Penny didn't panic. She quickly orchestrated a trade to acquire one of the best point guards in the WNBA in Odyssey Sims, via a trade acquisition with the Dallas Wings giving the Sparks arguably one of the best front/back court combos in all the WNBA and simultaneously in that same trade she acquired a first-round draft pick for the 2017 Draft so that the Sparks could continue to build for the future. Chemistry is crucial in assembling a competitive team. Despite not having any of the players from the 2016 Championship team available during training camp, Penny with her depth of experience at judging talent was still able to acquire the right chemistry of players to keep the Sparks at the top of the leader board. This years marks the 16th playoff appearance in her 18th year as General Manager of the Sparks. Penny has re-signed all the Sparks core players (Candace Parker, Jantel Lavender and Nneka Ogwumike) in the off season to multiyear deals to stay with the Sparks team, ensuring the Sparks will be competitive for many years to come and compete for future WNBA Championships.

In 1997, Toler scored the first basket in the WNBA and in 2014, she became the only female in professional sports to have consecutively been a player, executive and head coach for the same team when she took over the reins as head coach midway through the season.

Toler stepped in as head coach with 12 games remaining in the 2014 regular season, guiding the Sparks to a 6 – 6 (.500) record and leading the Sparks to its record-setting 14th WNBA postseason appearance. Following the end of the 2014 season, she hung up her coaching board to return to her dual role as general manager/executive vice president heading into the 2015 season.

Toler has served as the general manager/executive vice president with the team since 2012, and as general manager/vice president since her retirement as a player in November 1999. Her skills at roster-building and keen sense of basketball operations are complemented by her years as a professional athlete, making her one of the most respected general managers in the game.

In her 16 seasons as general manager, Toler has guided the team to two WNBA titles (2001,2002), three conference championships (2001-2003) and to 14 postseason appearances (1999-06 and 2008-10, 2012-14). Named general manager just prior to the 2000 season, she compiled back-to-back WNBA Championship teams two seasons into her tenure, to give Los Angeles titles in 2001 and 2002. Among all professional men and women

sports leagues, Toler became the fastest person to go from a player to general manager status to winning a championship in two years.

As a player, she scored the first basket in WNBA history on June 21, 1997 vs. the New York Liberty, and finished the inaugural season as the Sparks' second leading scorer with 13.1 points per game. The following season, she shot an impressive 41.7% from three-point range to rank second in the WNBA while finishing fifth in the league in assists at 4.8 per game.

After three seasons, she hung up her basketball shoes following the 1999 season with WNBA career averages of 10.0 points, 2.8 rebounds and 4.0 assists in 88 games played. She retired from playing professional basketball with a combined 13 years overseas/WNBA experience

In addition to the Sparks, she was also a member of the USA Basketball Women's Competition Committee where she assisted in the selection of three gold medal winning teams: the 2002 World University Championship games, the 2004 Olympic team and the 2008 Olympic team. In an effort to advance the women's game, she was also a strong advocate in implementing the 24- second shot clock and turning the two, 20-minutes halves into four, 10-minute quarters.

In 2006, she again made history when the Sparks retired #11 in recognition of her playing and management career, becoming the first female athlete to have her jersey retired at STAPLES Center.

Toler graduated from Long Beach State University in 1989 where she set several school records including career assists (513) and career free-throw percentage (.795). A member of two Final Four teams, (1987 and 1988) under Coach Joan Bonvicini, she earned Kodak All-America honors, Pacific Coast Athletic Association Player of the Year and Co-Big West Player of the Year recognition in 1988 and 1989. She scored 2,193 points in three seasons of play at LBSU (sitting out the 1985-86 season after transferring from San Diego State). Toler's impressive collegiate career was recognized with her induction into the LBSU Hall of Fame in 1995 and a jersey retirement ceremony in 2007 by the Forty-Niner Athletics Department.

Beyond the WNBA, Toler combined her sense of community and business savvy and began her "Points from Penny" program in 1998. The goal of the program is to teach youth in the Los Angeles and Las Vegas areas the fundamentals of basketball, the importance of teamwork and the value of competition. The program was nominated for several awards during its tenure including: the American Express Entrepreneurial Spirit Award. Since that time she has focused on bringing the same type of community-oriented programs to the Sparks front office.

Toler's hobbies include going to the movies, getting interior design tips from HGTV and working with underprivileged youth. She also sits on the Long Beach State Advisory Committee for the sports management program. Raised in Washington D.C. with three brothers and four sisters, Toler currently resides in Los Angeles.





HEAD COACH

BRIAN AGLER

Head Coach



On Jan. 5, 2015, Agler became the 12th head coach in Los Angeles Sparks history, bringing with him over 30 years of head-coaching experience, including 11 in the WNBA. In his first season with LA, Agler led the Sparks to a league-best 15th postseason appearance. Just one year later he led them to a 26-8 regular season mark and the 2016 WNBA championship, the third league title in the franchise's history.

Along the way, three Sparks players earned major WNBA awards in 2016 -- Nneka Ogwumike (league MVP); Candace (Finals MVP); and Jantel Lavender (Sixth Woman of the Year). The 2016 championship, when coupled with the one captured by his Seattle Storm in 2010, made Agler the first

head coach in WNBA history to guide two different franchises to a title.

The all-time winningest coach in women's professional basketball history in the U.S. with 296 regular-season victories, Agler enters the 2017 campaign with 224 wins as a WNBA head coach and 72 from his tenure in the ABL.

Immediately prior to joining the Sparks, Agler spent seven seasons (2008-14) at the helm of the Storm, guiding Seattle to the playoffs in each of his first six campaigns and compiling an overall regular-season record of 136-102 (.571) during his tenure there. In 2010, when Agler was recognized as the WNBA Coach of the Year, his Storm – led by league MVP Lauren Jackson and All-Star Sue Bird – captured the franchise's second WNBA title with an impressive regular 28-6 season record and a 7-0 run through the postseason.

Agler first joined the WNBA as Head Coach and GM of the expansion Minnesota Lynx from 1999-2002, where he compiled a 42-54 (.438)

record. Following that, Agler was an assistant with the Phoenix Mercury in 2004 before spending 2005-07 as an assistant with the San Antonio Stars.

Agler's move to the WNBA's Lynx in 1999 followed three seasons as head coach of the ABL's Columbus Quest from 1996-1999, when his teams compiled a 72-18 regular-season record and a 10-4 mark in the postseason. Agler led the Quest to back-to-back ABL championships in 1997 and 1998 and was the ABL Coach of the Year for the 1996-97 campaign.

Agler spent 15 seasons coaching in the collegiate ranks, including 13 seasons as a head coach. He posted an impressive collegiate record of 248-135 (.648 winning percentage). From 1993-96 he served as the head women's basketball coach at Kansas State. In 1998, Agler took over as the head women's coach at the University of Missouri-Kansas City. In five seasons at UMKC, Agler was 85-54 and took the Kangaroos from a 9-16 record in 1988-89 to four straight winning seasons. Under his direction, UMKC led the NCAA in scoring defense three straight seasons (1990-93). In 1991, UMKC set an NCAA record, allowing just 51.8 points per game.

As the head women's basketball coach at Northeast Oklahoma A&M Junior College from 1984-88, Agler compiled a 124-42 record. In 1985-86, NEO A&M ranked second nationally at 30-2.

Agler attended Wittenberg University (Springfield, Oh.), where he starred on the basketball team, leading the Tigers to their only NCAA Division III basketball championship in basketball as a freshman. He started all 112 games during his career, leaving the school as the all-time assist leader (481). Agler was the MVP of the Ohio Athletic Conference and first-team All-America as a senior. In 1995, he was inducted into the Wittenberg Hall of Honor.

WNBA CAREER HEAD COACHING STATS

Season	Team	Record	Pct.	Playoffs	Pct.
2016	Los Angeles Sparks	26-8	.765	6-3	.667
2015	Los Angeles Sparks	14-20	.412	1-2	.333
2014	Seattle Storm	12-22	.353		
2013	Seattle Storm	17-17	.500	0-2	.000
2012	Seattle Storm	16-18	.471	1-2	.333
2011	Seattle Storm	21-13	.636	1-2	.333
2010	Seattle Storm	28-6	.824	7-0	1.000
2009	Seattle Storm	20-14	.588	1-2	.333
2008	Seattle Storm	22-12	.647	1-2	.333
2002	Minnesota Lynx	6-13	.316		
2001	Minnesota Lynx	12-20	.375		
2000	Minnesota Lynx	15-17	.469		
1999	Minnesota Lynx	15-17	.469		
WNBA TOTALS		224-197	.532	18-15	.545





COACHING STAFF

TONYA EDWARDS

Assistant Coach



In her second season an assistant coach with the Los Angeles Sparks, Tonya Edwards works primarily with the team's perimeter players and is also responsible for scouting opponents and preparing practice and game plans. Edwards brings 19 years of coaching experience to the WNBA.

Edwards is reunited with head coach Brian Agler whom she played for in both the ABL (Columbus Quest) and the WNBA (Minnesota Lynx). Drafted in 1999 by Agler, then head coach of the Lynx, she was named a

WNBA All-Star as a rookie, and went on to play five seasons in the league with Minnesota, Phoenix, and Charlotte before finishing her playing career overseas.

Edwards served as the head coach of Alcorn State University (2008-15), where she led the Lady Braves to the SWAC Championship game in 2012 and was named 2010-11 SWAC Coach of the Year. Prior to Alcorn State, Edwards served as an assistant coach at the University of Detroit-Mer- cy (2006-08), the Chicago Blaze (2005) of the National Women's Basketball League and two seasons at Mott Community College. (1990-92).

Her coaching career began at her alma mater, Northwestern Community High School, where she earned a 78-23 record in four seasons (1991-94), winning a state title in 1993 while subsequently being named the Michigan High School Coach of the Year.

Edwards attended the University of Tennessee (1986-1990), where she won two national championships with the Lady Vols (1987, 1989) and was named most valuable player in the 1987 NCAA Tournament. She finished her career with 1,309 points and was inducted into the UT Hall of Fame in 2006.

BOBBIE KELSEY

Assistant Coach



Bobbie Kelsey, enters her first season as an WNBA assistant coach. Kelsey was named as a Los Angeles Sparks assistant coach on April 3, 2017. Coach Kelsey has been working with developing guards Odyssey Sims and Riquna Williams and is also responsible for scouting opponents and preparing game plans. Kelsey brings 20 years of college coaching experience to the WNBA.

Kelsey's first head coaching job was as the head coach for Wisconsin from 2011-2016. In 2011, Bobbie Kelsey returned to

her alma mater, Stanford University and spent four seasons (2007-2011) as an assistant coach under Hall of Fame head coach Tara VanDerveer. Prior to returning to Stanford, Kelsey spent three seasons at Virginia Tech, helping guide the Hokies to three consecutive

postseason appearances, including NCAA Tournament berths in 2005 and 2006. From 2002-04, Kelsey served as an assistant coach at Western Carolina. In addition, Kelsey spent the 2000-02 seasons as the top assistant and recruiting coordinator at Evansville. Prior to her time with the Aces, she was an assistant coach at the University of Florida for two seasons where she was responsible for film exchange, scouting and coaching the posts. Kelsey served as a practice player for the Atlanta Glory of the American Basketball League for one year and as an assistant at Boise State in 1996-97.

Kelsey was a four-year letter winner at Stanford from 1992-96 and graduated with a bachelor's degree in communications. Asa player, Kelsey helped the Cardinal to three Final Four appearances in five years, including the 1992 NCAA championship. In 2010, she earned her master's degree in Sports Leadership from Duquesne University's School of Leadership and Professional Advancement.



2017 LOS ANGELES SPARKS



LOS ANGELES SPARKS





2017 HEADSHOT CHART



#0 Alana Beard Guard/Forward



#17 Essence Carson Forward/Guard



#26 Maimouna Diarra Center



#12 Chelsea Gray Guard



#7 Sandrine Gruda Forward/Center



#33 Tiffany Jackson-Jones Forward



#42 Jantel Lavender Center



#30 Nneka Ogwumike Forward



#3 Candace Parker Forward/Center



#1 Odyssey Sims Guard



#24 Sydney Wiese Guard



#2 Riquna Williams Guard



Brian Agler Head Coach



Tonya Edwards Assistant Coach



Bobbie Kelsey Assistant Coach



Courtney Watson Athletic Trainer



Kelly Dormandy Strength & Conditioning Coach





2017 ALPHABETICAL ROSTER

NO	PLAYER	POS	HT	WT	DOB	FROM	YRS
0	Alana Beard	G-F	5-11	160	5/14/82	Duke	11
17	Essence Carson	F-G	6-0	163	7/28/86	Rutgers	9
26	Maimouna Diarra	С	6-6	198	1/30/91	Senegal	R
12	Chelsea Gray	G	5-11	170	10/8/92	Duke	2
7	Sandrine Gruda	F-C	6-4	185	6/25/87	France	5
33	Tiffany Jackson-Jones	F	6-3	185	4/26/85	Texas	8
42	Jantel Lavender	С	6-4	185	11/12/88	Ohio State	6
30	Nneka Ogwumike	F	6-2	174	7/2/90	Stanford	5
3	Candace Parker	F-C	6-4	175	4/19/86	Tennessee	9
1	Odyssey Sims	G	5-8	160	7/13/92	Baylor	3
24	Sydney Wiese	G	6-0	150	6/16/95	Oregon State	R
2	Riquna Williams	G	5-7	165	5/28/90	Miami (FLA)	4

BASKETBALL OPERATIONS STAFF

Head Coach Assistant Coach Assistant Coach Athletic Trainer Strength-and-Condition Coach

Brian Agler (Whittenberg) Tonya Edwards (Tennessee) Bobbie Kelsey (Stanford) Courtney Watson (California) Kelly Dormandy (Springfield)

PRONUNCIATION GUIDE

Brian Agler Alana Beard Nneka Ogwumike Sydney Wiese Riquna Williams

AGG-ler ah-LAY-nah NEH-kuh Oh-gwoo-MIH-kay WEECE (rhymes with REESE) rih-QUAHN-uh

2017 NUMERICAL ROSTER

NO	PLAYER	POS	HT	WT	DOB	FROM	YRS
0	Alana Beard	G-F	5-11	160	5/14/82	Duke	11
1	Odyssey Sims	G	5-8	160	7/13/92	Baylor	3
2	Riquna Williams	G	5-7	165	5/28/90	Miami (FLA)	4
3	Candace Parker	F-C	6-4	175	4/19/86	Tennessee	9
7	Sandrine Gruda	F-C	6-4	185	6/25/87	France	5
12	Chelsea Gray	G	5-11	170	10/8/92	Duke	2
17	Essence Carson	F-G	6-0	163	7/28/86	Rutgers	9
24	Sydney Wiese	G	6-0	150	6/16/95	Oregon State	R
26	Maimouna Diarra	С	6-6	198	1/30/91	Senegal	R
30	Nneka Ogwumike	F	6-2	174	7/2/90	Stanford	5
33	Tiffany Jackson-Jones	F	6-3	185	4/26/85	Texas	8
42	Jantel Lavender	С	6-4	185	11/12/88	Ohio State	6





LOS ANGELES SPARKS





Position: Guard/Forward

Height: 6'1" Weight: 160

Date of Birth: 05/14/82

College: Duke Pro Experience: 12

2016 STATS

8.5 PPG 3.2 RPG 1.7 SPG

2016 SEASON HIGHS

Points12, 2 Tin	nes
Field Goals5, 2 Tim	nes
3-Point Field Goals2, 2 Tim	nes
Free Throws 4, 2 Tin	nes
Offensive Rebounds3, 2 Tin	nes
Defensive Rebounds.6, @ SAN	9/1
Total Rebounds	9/1
Assists	/24
Steals	/10
Blocks3, @ ATL 7	/17
Minutes37, vs. MIN 6	/21

CAREER HIGHS

Points	33, @ PHO 6/3/08
Field Goals	13, vs. 7/23/06
3-Point Field Goals	6, @ ATL 6/3/08
Free Throws	11, Twice
Offensive Rebounds	4, @ SAC 7/18/04
Defensive Rebounds	9, Twice
Total Rebounds	10, Twice
Assists	10, @ SAN 6/28/12
Steals	7, 3 Times
Blocks	
Minutes	48, vs. IND 6/18/05

2016 REGULAR SEASON

Played and started in all 34 games... Averaged 7.1 ppg, 3.3 rpg, 2.1 apg and 1.7 spg... 11th consecutive season with at least 1.0 steal per game... Ranked second in the league in steals per game... Moved into the top 25 on the WNBA's career scoring list, into the top 10 in career steals, and the top 30 in career assists.

CAREER

WNBA: All-WNBA selection (second team, 2006)... Fivetime WNBA All-Defensive Team selection (first team - 2007, second team - 2005, 06, 09, 2012, 14)... Fourtime WNBA All-Star selection (2005-07, 09)... Washington Mystics franchise leader in points, field goals made, three-point field goals made, assists and steals... Five-time WNBA Player of the Week (most recent: 7/6-7/12/09)... 2015 (Los Angeles): Appeared in 14 games (11 starts)... Averaged 7.8 ppg, 3.1 rpg, 2.7 apg and 1.2 spg -10th consecutive season with at least 1.0 steal per game ... Scored a season-high 20 points on June 6 versus Seattle... Reached 4000th total career point in season opener on June 6 against Seattle... Played 300th career game on August 16 versus Chicago... Had missed 15 games of the regular season due to injury from June 16 through July 22 and on August 11... 2014 (Los Angeles): Appeared in 33 games (all starts)... Averaged 8.5 ppg, 2.6 rpg, 2.5 apg and 1.1 spg... Scored in double figures in nine games... Scored 15-plus points and 5-plus assists in three games... Recorded season-highs 17 points, 6 assists and 7 rebounds against Indiana (7/28)... Missed one game due to injury... 2013 (Los Angeles): Appeared in 32 games (all starts)... Averaged 6.2 ppg, 2.3 rpg and 1.4 apg... Recorded a season-high eight rebounds vs. Connecticut (8/27)... Hit a game-winning shot with 10.2 seconds remaining against Seattle (7/20)... Scored a season-high 13 points on three occasions... 2012 (Los Angeles): Appeared in all 34 games (33 starts)... Averaged 11.4 ppg, 3.3 apg and 2.2 rpg... Set a career-high 10 assists and a season-high 23 points at San Antonio (6/16)... Led the Sparks with 66 total steals... Tied for

second on the team in assists... Recorded her 400th career steal vs. Seattle (8/18)... Finished the season ranked 6th among league leaders in steals per game (2.0 spg)... One of five Sparks players to average double digits in scoring... 2011 (Washington): Missed season due to foot injury... 2010 (Washington): Missed season due to off-season ankle surgery... 2009 (Washington): Appeared in 31 games (30 starts)... Named as a starter in the WNBA 2009 All-Star game.... Selected to the WNBA All-Defensive Second Team... Ranked third in the league in steals per game (2.3 spg)... Ranked tenth in the league in scoring (15.9 ppg)... Ranked fifth in the league in total steals (72)... Ranked eighth in the league in field goals made (188)... 2008 (Washington): Appeared in 33 games (all starts)... Ranked eighth in the league in steals per game (1.7 spg) and minutes played (1092)... Ranked 12th in the league in scoring (16.1 ppg)... Ranked 15th in the league in assists per game (2.8 apg)... Set a career-high 33 points at Phoenix (6/3)... Scored in double figures 25 times... Led the team in scoring 15 times... Led the team in points (532) for the fourth consecutive season... Recorded a team-high 55 steals... Recorded her 2,500th point against Connecticut (7/27)... 2007 (Washington): Appeared in 33 games (all starts)... Named as a starter in the WNBA 2007 All-Star game... Selected to the WNBA 2007 All-Defensive First Team... Named WNBA Eastern Conference Player of the Week for games played August 12 through August 19... Ranked second in the league in minutes per game (35.4 mpg)... Ranked fourth in the league in scoring (18.8 ppg) and steals per game (1.9 spg)...Finished third in total field goals made (224)... Finished fourth in the league in total points (622)... Shot a career-high 84.7 percent from the free-throw line... Scored a season-high 29 points against Phoenix (6/20)... Led the team in scoring 20 times... Surpassed the 2,000 career point mark against Seattle (8/11)... Grabbed 500th career rebound against Houston (7/18)... Missed one game due to a shoulder injury... 2006 (Washington): Appeared in 32 games (all starts)... Named as a starter in the WNBA 2006 All-Star game... Earned Second Team All-WNBA recognition... Selected to the WNBA 2006 All-Defensive Team... Ranked sixth in the league in scoring (19.2 ppg) and steals (1.8



spg)... Shot a career-high 49.5 percent from the field... Scored a season-high 30 points against Seattle (7/23)... Recorded her first double-double with 24 points and 10 rebounds against Indiana (6/27)... Missed two games due to an ankle injury... 2005 (Washington): Appeared in 30 games (all starts)... Named to the WNBA 2005 All-Star team... Selected to the WNBA 2005 All-Defensive Second Team... Ranked ninth in the league in scoring (14.1 ppg)... Ranked 10th in the league in minutes per game (33.8 mpg)... Recorded a career-high seven steals against San Antonio... Played a career-high 48 minutes in a double overtime game against Indiana (6/18)... Led the team in scoring 13 times... Second on the team in assists per game (3.0 apg) and steals per game (1.5 spg)... 2004 (Washington): Appeared in all 34 games (all starts)... Named to the WNBA 2004 All-Defensive Second Team... Candidate for WNBA 2004 Defensive Player of the Year and Rookie of the Year... First rookie in two seasons to be named WNBA Player of the Week for games played September 7 through September 12... Set a Mystics franchise record for most total steals in a season (69)... Averaged 13.1 ppg (41.8 FG%), 4.2 rpg, 2.7 apg and 2.0 spg... Led the team in scoring 15 times... Led the team in assists per game (2.7 apg) and steals per game (2.0 spg)... Averaged 22.5 ppg in the last six games of the season.

PLAYOFFS

Has appeared in 28 career playoff games (all starts), averaging 10.5 ppg, 3.8 rpg and 2.5 apg... 2016 (Los Angeles): Averaged 8.0 ppg, 3.8 rpg, 3.7 apg and 1.1 spg... Led the team in assists and was third in rebounds... 2015 (Los Angeles): Averaged 7.8 ppg, 3.1 rpg and 2.7 apg in three games (all starts) during Los Angeles' first-round series against Minnesota... Tied a playoff career-high four steals in game two on 9/20... 2014 (Los Angeles): Averaged 6.0 ppg, 4.5 rpg and 1.0 apg in two games (all starts) during Los Angeles' first-series against Phoenix... 2013 (Los Angeles): Averaged 9.0 ppg, 4.3 rpg and 0.3 apg in three games (all starts) during Los Angeles' firstround series against Phoenix... Set playoff career-highs with 39 minutes and four offensive rebounds in game two on 9/21... Tied a playoff career-high nine rebounds in game two on 9/21... 2012 (Los Angeles): Averaged 16.5 ppg, 3.5 apg, 2.3 rpg and 1.8 spg in four games (all starts) during Los Angeles' first-round series against San Antonio and the Western Conference Finals against Minnesota... Tallied 18 points, three assists and two steals in her first postseason game with the Sparks in game one against San Antonio on 9/27... 2009 (Washington): Averaged 9.5 ppg, 2.0 rpg and 2.5 apg in two games (all starts) during Washington's first-round series against Indiana... 2006 (Washington): Averaged 15.0 ppg, 5.0 rpg and 1.0 apg in two games (all starts) during Washington's first-round series against Connecticut... 2004 (Washington): First career playoff appearance (rookie year)... Averaged a playoff career-high 16.7 ppg, 5.0 rpg and 3.0 apg in three games (all starts) during Washington's first-round series against Connecticut... Led the team in points (16.7 ppg), rebounds (5.0 rpg),

assists (3.0), steals (2.0 spg)... Set a playoff career-high 22 points and four blocked shots on 9/29... Recorded a playoff career-high seven made free throws on 9/27.

NATIONAL TEAM EXPERIENCE (USA)

Earned bronze medal at 2006 FIBA World Championships (Brazil).

CAREER TRANSACTIONS

Selected by the Washington Mystics in the first round (second overall) of the 2004 WNBA Draft... Signed by the Los Angeles Sparks as a free agent on February 8, 2012.

COLLEGE (DUKE)

During her four years (2001-04), Duke compiled a 126-14 (.900) record, won four Atlantic Coast Conference (ACC) regular season and four ACC Tournament titles, advanced to four NCAA Tournaments, including the 2002 and 2003 Final Fours... Became the first Duke women's basketball player to have her jersey retired... Named the 2004 Associated Press (A.P.) and U.S. Basketball Writers Association (USBWA) National Player of the Year and was the 2004 Wade Trophy recipient... Earned 2003 NCAA All-Final Four honors and was a three-time (2002, 2003 and 2004) All-American selection by the A.P., USBWA and Kodak/WBCA... A threetime ACC Player of the Year and ACC All-Defensive Team selection (2002, 2003, 2004), was a four-time All-ACC first team honoree... The National Freshman of the Year in 2001 as selected by USBWA, Sports Illustrated, CBS Sportsline and the Women's Basketball Journal... Capped her career as Duke's all-time leading scorer with 2,687 points.

PERSONAL

Full name is Alana Monique Beard... Born May 14, 1982, in Shreveport, LA... Daughter of LeRoy and Marie Beard... Has a Yorkshire terrier, Chloe... Ambassador for WNBA's Dribble to Stop Diabetes campaign... Through the Alana Beard Foundation she sponsors seven girls AAU basketball teams which foster a "no-excuse" environment to provide the young women of tomorrow with the necessary resources critical to achieving success on or off court.



CAREER STATISTICS

WNBA	RE	GUL	AR :	SEA	SOI	Ν																	
				-Fie	eld Go	als-	-3 Fi	eld Go	als-	-Fre	e Thro	ows-	-R	eboun	ds-						-A	verage	es-
Year-Team	GP	GS	MIN	FGM	FGA	PCT	3FGM	3FGA	PCT	FTM	FTA	PCT	OFF	DEF	TOT	AST	STL	BLK	PF	PTS	PPG	RPG	APG
2004-WAS	34	34	1025	159	380	.418	21	56	.375	107	149	.718	28	115	143	91	69	34	98	446	13.1	4.2	2.7
2005-WAS	30	30	1015	155	408	.380	32	101	.317	80	105	.762	25	105	130	90	45	9	87	422	14.1	4.3	3.0
2006-WAS	32	32	1000	232	469	.495	37	102	.363	113	149	.758	23	126	149	98	59	25	92	614	19.2	4.7	3.1
2007-WAS	33	33	1169	224	539	.416	47	146	.322	127	150	.847	25	114	139	99	64	24	105	622	18.8	4.2	3.0
2008-WAS	33	33	1092	187	474	.395	51	144	.354	107	146	.733	4	114	118	117	55	19	111	532	16.1	3.6	3.5
2009-WAS	31	30	985	188	438	.429	32	107	.299	84	114	.737	19	104	123	68	72	18	97	492	15.9	4.0	2.2
2010-WAS												DND											
2011-WAS												DND											
2012-LAS	33	33	1017	137	314	.436	35	87	.402	66	83	.795	10	61	71	109	66	13	91	375	11.4	2.2	3.3
2013-LAS	32	32	703	85	185	.459	1	8	.125	28	34	.824	13	59	72	45	40	10	72	199	6.2	2.3	1.4
2014-LAS	33	33	913	119	257	.463	8	28	.286	35	47	.745	19	67	86	84	37	15	86	281	8.5	2.6	2.5
2015-LAS	14	11	365	49	100	.490	2	11	.182	9	10	.900	3	40	43	38	17	7	31	109	7.8	3.1	2.7
2016-LAS	34	34	997	100	214	.467	13	38	.342	27	39	.692	31	80	111	73	59	20	96	240	7.1	3.3	2.1
Totals	339	335	10281	1635	3778	.433	279	828	.337	783	1026	.763	200	985	1185	912	583	194	966	4332	12.8	3.5	2.7
\	ы	^ \ / _	ГГС																				

WNBA PLAYOFFS

				-Fie	eld Go	als-	-3 Fi	-Free Throws-			-Rebounds-							-Averages-					
Year-Team	GP	GS	MIN	FGM	FGA	PCT	3FGM	3FGA	PCT	FTM	FTA	PCT	OFF	DEF	TOT	AST	STL	BLK	PF	PTS	PPG	RPG	APG
2004-WAS	3	3	102	18	41	.439	1	4	.250	13	13	1.000	2	13	15	9	6	8	8	50	16.7	5.0	3.0
2006-WAS	2	2	64	10	36	.278	1	5	.200	9	10	.900	2	8	10	2	6	2	6	30	15.0	5.0	1.0
2009-WAS	2	2	54	8	26	.308	1	8	.125	2	3	.667	1	3	4	5	2	0	6	19	9.5	2.0	2.5
2012-LAS	4	4	136	28	57	.491	0	7	.000	10	17	.588	1	8	9	14	7	1	11	66	16.5	2.3	3.5
2013-LAS	3	3	93	11	27	.407	0	1	.000	5	5	1.000	5	8	13	1	3	2	6	27	9.0	4.3	0.3
2014-LAS	2	2	48	6	16	.375	0	1	.000	0	0	.000	2	7	9	2	2	0	8	12	6.0	4.5	1.0
2015-LAS	3	3	105	8	24	.333	0	3	.000	3	4	.750	- 5	8	13	5	5	2	10	19	6.3	4.3	1.7
2016-LAS	9	9	280	31	68	.456	3	6	.500	7	9	.778	11	23	34	33	10	4	23	72	8.0	3.8	3.7
Totals	28	28	882	120	295	.407	6	35	.171	49	61	.803	29	78	107	71	41	19	78	295	10.5	3.8	2.5





ESSENCE CARSON #17



LOS ANGELES SPARKS



ESSENCE CARSON #17



Position: Guard/Forward Height: 6'0"

Weight: 163

Date of Birth: 7/28/86

College: Rutgers Pro Experience: 9

2016 STATS

8.1 PPG 2.0 RPG 1.0 SPG

2016 SEASON HIGHS

Points	17, vs DAL 6/28
Field Goals	6, 3 Times
3-Point Field Goa	als 2, 4 Times
Free Throws	6, vs ATL 6/30
Offensive Rebou	nds 2, 4 Times
Defensive Rebou	nds.5, vs WAS, 7/10
Total Rebounds	6, vs SAN 6/2
Assists	5, vs NY 7/3
Steals	4, vs NY 7/3
Blocks	1, 8 Times
Minutes	36 vs DAL, 6/28

CAREER HIGHS

Points	28, @ DET 9/10/09
Field Goals	11, Twice
3-Point Field Goals	4, vs SAC 7/23/09
Free Throws	8, vs SEA 6/30/12
Offensive Rebounds	5, vs CT 8/18/11
Defensive Rebounds.	8, Twice
Total Rebounds	11, @ CHI 7/6/12
Assists	7, @ CHI 6/30/15
Steals	5, vs CT 8/18/11
Blocks	3, 3 Times
Minutes	46. vs IND 6/26/08

2016 REGULAR SEASON

Played and started in all 34 games for the Sparks... Averaged 8.1 ppg, 2.0 rpg, 1.5 apg and 1.0 spg in her first season with Los Angeles... Led the team in free throw percentage (.891), but didn't have enough attempts to qualify for the WNBA leader board.

CAREER

WNBA: Selected to represent the Eastern Conference in the 2011 WNBA All-Star Game... Ranks seventh in Liberty history with 1,501 career points... Made five postseason appearances... Selected in the first round (7th overall) of the 2008 WNBA Draft... 2015 (New York): Won the WNBA Community Assist Award presented by State Farm for the month of June; second time in her career she has earned the Community Assist award... Appeared in 33 games and started 28... Averaged 7.7 points, 2.4 rebounds, 1.2 assist and 19.9 minutes per game... Playoff averages of 4.2 points, 1.0 rebounds and 0.7 assists per game... Season high of 16 points against San Antonio off the bench, 7-12 FG in 18 minutes (7/15)... Scored 14 points against Indiana (6/19) and went 3-for-3 from 3-point range... Career high of 7 assists against Chicago (6/30)... Played a season-high 32 minutes, finishing with 9 points and 4 assist in a win over Los Angeles (6/28)... Season-best 3 steals in a win over Seattle (7/21)... Had 6 games scoring in double figures... 2014 (New York): Played in 26 games with 11 starts in first season back from torn ACL... Averaged 3.3 points and 1.7 rebounds... Scored in double-digits in two games...Had third highest free throw percentage of her career (83.3%).. Had a season-high of 14 points at Minnesota (5/24)... 2013 (New York): Appeared in four games with four starts... Averaged 14.3 points, 5.5 rebounds and 1.8 assists through four games... Missed remainder of season due to torn left anterior cruciate ligament during game at Atlanta (6/7).. Underwent successful surgery on June 26 to repair torn left ACL... 2012 (New York): Appeared in 34 games with 23 starts... Averaged 11.6 points, 3.4 rebounds and 1.7 assists... Scored in double figures in 20 games, including three 20-point games... Had one double-double with 14 points and 11 rebounds at Chicago (7/6)... The 11 rebounds established a career high... Set career high with six assists vs. Washington (9/1)... Made her fourth playoff appearance... 2011 (New York): Appeared in 32

games. Averaged 11.3 points, 2.8 rebounds and 1.7 assists... Scored in double figures in 19 games, including two 20-point contests... Tied her career-highs for rebounds and assists, registering eight rebounds (ATL, 6/14 and CON, 8/18) and five assists (@CHI, 6/17 and ATL, 7/13)... Selected to represent the Eastern Conference in the 2011 WNBA All-Star Game... 2010 (New York): Appeared in 34 games... Averaged 3.7 points and 1.6 rebounds... Reached double figures in season opener with 11 points against Chicago (5/16)... Registered 5-plus points in 13 games... 2009 (New York): Appeared in 34 games with 34 starts... Scored 10-plus points 17 times and 20-plus points twice... Grabbed five or more rebounds three times... Led the team in scoring six times and rebounds three times... 2008 (New York): Appeared in 34 games with 30 starts... Scored 10-plus points in eight games... Led the team in scoring twice and rebounding once.

PLAYOFFS

Has appeared in 31 career playoff games (17 starts), averaging 7.3 ppg, and 2.3 rpg... 2016 (Los Angeles): Averaged 6.7 ppg, and 2.3 rpg over nine games (all starts)... Scored a career-playoff high 16 points in Game 3 of the WNBA Finals vs. Minnesota on 10/14... Scored 11 points in Game 2 of the WNBA Semifinals vs. Chicago on 9/30... 2015 (New York): Averaged 4.2 ppg, and 1.0 rpg coming off the bench in six games...Came off the bench to score 9 points in a win at Washington in the Eastern Conference Semifinals (9/20)... Came off the bench to hit a three and finish with 7 points in game two of the Eastern Conference Finals at Indiana (9/27)... 2012 (New York): Averaged 6.5 ppg, and 4.0 rpg in two games (both starts)... 2011 (New York): Averaged 9.0 ppg, 3.3 rpg and 2.0 spg in three games off the bench... 2010 (New York): Averaged 13.6 ppg and 3.2 rpg in five games off the bench... 2008 (New York): Averaged 5.7 ppg and 1.5 rpg in six games (all starts)... Scored a team and career-high 15 points in decisive Game 2 of Eastern Conference Semifinals against Connecticut.

CAREER TRANSACTIONS

Selected by the New York Liberty in the first round (seventh overall) of the 2008 WNBA Draft on April 9, 2008... Signed by the Los Angeles Sparks on March 31, 2016 as a free agent.



ESSENCE CARSON #17

COLLEGE (Rutgers)

Graduated 17th on Rutgers' all-time scoring chart and 12th on all-time rebounding list... Averaged 9.5 ppg and 5.3 rpg for career... Named BIG EAST Defensive Player of the Year for three straight seasons... Earned All-BIG EAST Second Team in 2008; All-BIG EAST First Team, BIG EAST All-Tournament team honoree, Greensboro Regional All-Tournament Team, Kodak/WBCA Region I All-American, first team Metropolitan Basketball Writers Association selection and preseason Wade Watch list in 2007; Achieved a spot on the All-BIG EAST Second Team and the Metropolitan Basketball Writers Association (MBWA) All-Second Team in 2006; Named to the Metropolitan Basketball Writers Association (MBWA) All-Second Team and a BIG EAST Academic All-Star in 2005.

PERSONAL

Born in Paterson, NJ... Nickname is E... Daughter of Stacey Robinson and the late Joseph Carson... Second of three children... Plays the piano, bass guitar, drums and saxophone, and produces music off the court... Favorite singer is Mariah Carey... Psychology major with a music minor at Rutgers... Graduated from the Rosa Parks School for Fine and Performing Arts in her hometown, but competed athletically at Paterson Eastside High School...Was an all-state volleyball player and ran track for the first time in the spring of 2004, winning the state 400-meter title... Has a pug named Champ.

CAREER STATISTICS

WNBA	WNBA REGULAR SEASON																						
				-Fie	eld Go	als-	-3 Fi	eld Go	-Free Throws-			-Rebounds-				-Averages-						es-	
Year-Team	GP	GS	MIN	FGM	FGA	PCT	3FGM	3FGA	PCT	FTM	FTA	PCT	OFF	DEF	TOT	AST	STL	BLK	PF	PTS	PPG	RPG	APG
2008-NYL	34	30	646	92	245	.376	8	29	.276	31	46	.674	25	51	76	31	32	8	49	223	6.6	2.2	0.9
2009-NYL	34	34	859	131	321	.376	34	102	.276	44	48	.917	24	48	72	46	32	10	76	340	10.0	2.1	1.4
2010-NYL	34	0	325	50	123	.407	4	25	.160	22	32	.688	14	40	54	25	14	8	23	126	3.7	1.6	0.7
2011-NYL	32	5	725	139	318	.437	24	62	.387	59	80	.738	31	59	90	53	38	20	60	361	11.3	2.8	1.7
2012-NYL	34	23	927	158	395	.400	36	105	.343	42	54	.778	29	88	117	58	37	25	52	394	11.6	3.4	1.7
2013-NYL	4	4	118	22	40	.550	1	3	.333	12	14	.857	4	18	22	7	2	2	6	57	14.3	5.5	1.8
2014-NYL	26	11	365	35	99	.354	7	24	.292	10	12	.833	9	34	43	23	9	4	23	87	3.3	1.7	0.9
2015-NYL	33	12	642	78	205	.380	12	49	.245	34	44	.773	18	57	75	43	14	6	38	202	6.1	2.3	1.3
2016-LAS	34	34	791	102	227	.449	23	64	.359	49	55	.891	12	56	68	52	37	88	46	276	8.1	2.0	1.5
Totals	265	153	5418	807	1973	.409	149	463	.322	254	385	.660	166	451	617	338	215	161	373	2066	7.8	2.3	1.2

WNBA PLAYOFFS

				-Fie	eld Go	als-	-3 Fi	eld Go	als-	-Fre	e Thro	ows-	-Rebounds-							-Averages-				
Year-Team	GP	GS	MIN	FGM	FGA	PCT	3FGM	3FGA	PCT	FTM	FTA	PCT	OFF	DEF	TOT	AST	STL	BLK	PF	PTS	PPG	RPG	APG	
2008-NYL	6	6	101	16	33	.485	1	6	.167	1	2	.500	1	8	9	5	1	2	11	34	5.7	1.5	8.0	
2010-NYL	5	0	125	30	56	.536	4	9	.444	4	5	.800	6	10	16	3	4	3	17	68	13.6	3.2	0.6	
2011-NYL	3	0	66	10	28	.357	1	5	.200	6	9	.667	4	6	10	4	6	1	5	27	9.0	3.3	1.3	
2012-NYL	2	2	57	6	24	.250	1	6	.167	0	0	.000	1	7	8	2	1	1	2	13	6.5	4.0	1.0	
2015-NYL	6	0	85	11	26	.423	2	6	.333	1	1	1.00	2	4	6	4	1	0	4	25	4.2	1.0	0.7	
2016-LAS	9	9	227	25	75	.333	8	31	.258	2	4	.500	7	14	21	11	4	1	16	60	6.7	2.3	1.2	
Totals	31	17	660	98	242	.405	17	63	.270	14	21	.667	21	49	70	29	17	8	55	227	7.3	2.3	0.9	





MAIMOUNA DIARRA #26)



LOS ANGELES SPARKS



MAIMOUNA DIARRA #26)



Position: Center Height: 6'6" Weight: 198

Date of Birth: 01/30/91

From: Senegal Pro Experience: R

2016 STATS

2016 SEASON HIGHS

Points	C
Field Goals	C
3-Point Field Goals	C
Free Throws	C
Offensive Rebounds	C
Defensive Rebounds	C
Total Rebounds	C
Assists	C
Steals	C
Blocks	C
Minutes	C

CAREER HIGHS

Points	
Field Goals	0
3-Point Field Goals	0
Free Throws	0
Offensive Rebounds	0
Defensive Rebounds	0
Total Rebounds	0
Assists	0
Steals	0
Blocks	0
Minutes	0

INTERNATIONAL EXPERIENCE (Senegal)

Played for the Senegalese National Team in the 2016 Olympic Games... Averaged 5.4 ppg and 6.5 rpg in the Olympics ... Scored a tournament-high 10 points vs. China in the Group Phase... Averaged 11.0 ppg, and 7.8 rpg in the 2015 FIBA Africa Champions Cup for Women... Averaged 7.5 ppg, and 8.5 rpg in the 2015 Afrobasket Women... Averaged 4.4 ppg, and 2.4 rpg in the 2013 FIBA Africa Championship for Women.

CAREER TRANSACTIONS

Signed by the Los Angeles Sparks as a free agent on May 11, 2017



CHELSEA GRAY #12



CHELSEA GRAY #12



Position: Guard Height: 5'11" Weight: 170

Date of Birth: 10/08/92

College: Duke Pro Experience: 2

2016 STATS

5.9 PPG 1.5 RPG 2.2 APG

2016 SEASON HIGHS

Points23, vs. PHO 9/13
Field Goals 8, vs. PHO 9/13
3-Point Field Goals 2, 4 Times
Free Throws
Offensive Rebounds
Defensive Rebounds. 5, vs NY 6/7
Total Rebounds6, vs NY 6/7
Assists 8 vs IND 7/6
Steals 3 @ DAL 6/11
Blocks 1, 4 Times
Minutes36 @ SEA 9/11

CAREER HIGHS

Points2	3, vs. PHO 9/13/16
Field Goals	8, vs. PHO 9/13/16
3-Point Field Goals	.4, @ SEA 6/16/15
Free Throws	6, vs MIN 9/6/16
Offensive Rebounds	2, Twice
Defensive Rebounds	
Total Rebounds	
Assists	
Steals	,
Blocks	
Minutes	36 @ SEA 9/11/16

2016 REGULAR SEASON

Appeared in 33 games (one start)... Averaged 5.9 ppg, 1.8 rpg and 2.2 apg... Closed out the regular season with six straight double digit games including two games of 20 or more points... ranked fourth on the team in assists.

CAREER

WNBA: 2015 (Connecticut): Appeared in 34 games without a start... Averaged 6.9 points... Second on the team in assists (92)...Fifth on team in made threes (23)... Had nine double-figure scoring games... Averaged 12 points during fourgame stretch from June 16-26th... Hit at least one three-pointer in 15 games... Had a career-high 16 points twice... Had a career-best seven assists against San Antonio (8/4)... Had a career-high nine rebounds at Chicago (8/30)... 2014 (Connecticut): Sat out the season rehabilitating right knee injury suffered in January of her senior year at Duke.

PLAYOFFS

Appeared in all nine games of 2016 playoffs for Los Angeles... averaging 22.1 minutes, 9.0 points, 1.7 rebounds, 2.8 assists, and 1.1 steals.

CAREER TRANSACTIONS

Selected by the Connecticut Sun in the first round with the 11th overall pick in the 2014 WNBA Draft... Traded to the Los Angeles Sparks along with two first round picks in the 2016 WNBA Draft and a first round pick in the 2017 WNBA Draft in exchange for draft rights to Jonquel Jones and the 17th pick in the 2016 WNBA Draft.

OTHER PROFESSIONAL EXPERIENCE

Averaged 20.5 ppg, 6.4 rpg, 5.9 apg and 2.8 spg for Hapoel Rishon Le-Zion of Israel during 2014-15 offseason.

CAREER STATISTICS

WNBA REGULAR SEASON

				-Field Goals-			-3 Field Goals-			-Free Throws-			-Rebounds-									-Averag	jes-
Year-Team	GP	GS	MIN	FGM	FGA	PCT	3FGM	3FGA	PCT	FTM	FTA	PCT	OFF	DEF	TOT	AST	STL	BLK	PF	PTS	PPG	RPG	APG
2015-CON	34	0	543	86	203	.422	23	66	.348	40	49	.816	18	60	78	92	22	5	43	235	6.9	2.3	2.7
2016-LAS	33	1	540	71	157	.452	14	46	.304	39	50	.780	8	50	58	71	16	4	38	195	5.9	1.8	2.2
Totals	67	1	1083	157	360	.436	37	112	.330	79	99	.800	26	110	136	163	38	9	81	430	6.4	2.0	2.4

WNBA PLAYOFFS

				-Fie	eld Go	als-	-3 Field Goals-			-Free Throws-			-Rebounds-									-Averaç	jes-
Year-Team	GP	GS	MIN	FGM	FGA	PCT	3FGM	3FGA	PCT	FTM	FTA	PCT	OFF	DEF	TOT	AST	STL	BLK	PF	PTS	PPG	RPG	APG
2016-LAS	9	0	199	26	64	.406	9	23	.391	20	24	83.3	2	13	15	25	10	0	16	81	9.0	1.7	2.8
Totals	9	0	199	26	64	.406	9	23	.391	20	24	.833	2	13	15	25	10	0	16	81	9.0	1.7	2.8



CHELSEA GRAY #12

COLLEGE (Duke)

Two-time all ACC First Team selection had career disrupted by injuries... Played just 17 games as a senior after suffering a fractured right knee cap against Boston College (1/12)... Dislocated same knee as a junior in February of 2013, forcing her to miss last four games of regular season, the ACC and NCAA Tournaments...First player in program history to record two triple-doubles... Averaged 11.1 ppg and five apg at Duke... Averaging 10.8 ppg and 7.2 apg as a senior before season ended by injury... Had program record 201 assists as a sophomore... ACC Co-Player of the Year as a junior... Ranked 25th in program history with 1,210 career points... Averaged school-record five apg... Career total of 545 assists ranks second all-time in Duke history... Owns four of the top five single-game assist totals in program history, including 15 against Clemson as a junior, which is tied for first all-time.

PERSONAL

Born Chelsea Nichelle Gray... Daughter of James and Vickey Gray... Has one brother, Javon... Cousin, Alexis Gray-Lawson, played for the California women's basketball team and was drafted by the Washington Mystics of the WNBA... California Miss Basketball and Gatorade Player of the Year selection in 2010... Tallied 18 points and eight rebounds in the 2010 WBCA High School All-America game, while being named Red Team MVP... Scored 2,164 career points at St. Mary's... Averaged 16 ppg, 6.1 apg, 5.1 spg and 4.2 rpg... Led St Mary's to Class 6A state championship and was named MVP of the state tournament... St. Mary's finished 34-1 overall, and was No. 2 in the final national ranking... One of five finalists for 2010 Naismith Player of the Year Award.



SANDRINE GRUDA #7



LOS ANGELES SPARKS



SANDRINE GRUDA #7



Position: Forward/Center

Height: 6'4" Weight: 185

Date of Birth: 6/25/87

College: France Pro Experience: 5

2016 STATS

2016 SEASON HIGHS

Points 5, vs. ATL 9/8
Field Goals 2, vs. ATL 9/8
3-Point Field Goals0
Free Throws1, vs. ATL 9/8
Offensive Rebounds. 2, vs. ATL 9/
Defensive Rebounds. 2, vs. IND 9/
Total Rebounds2, Twice
Assists1, Twice
Steals1, @ SEA 9/11
Blocks1, vs. ATL 9/13
Minutes14 vs ATL 9/8

CAREER HIGHS

Points	23 @ NYL 8/21/09
Field Goals	12 @ NYL 8/21/09
3-Point Field Goals	1, Twice
Free Throws	5, Twice
Offensive Rebounds	6, 3 Times
Defensive Rebounds	9 vs PHO 8/29/09
Total Rebounds	12 @ NYL 8/21/09
Assists	
Steals	4 vs HOU 7/1/08
Blocks	4, Twice
Minutes	41 @ WAS 8/14/09

2016 REGULAR SEASON

Appeared in 7 games after signing with the team after the 2016 Summer Olympics averaging 1.0 points, 0.6 rebounds, 0.3 assists, 0.1 steals, and 5.3 minutes

CAREER

WNBA: 2014 (SPARKS): Tallied three points, a season-high 10 rebounds, a season-high-tying two assists and one steal in 23 minutes at Phoenix (8/16)...Scored eight points (all in third quarter) on 4-of-4 shooting and added four rebounds and one assist in nine minutes versus Connecticut (8/3)... Scored season-high 12 points (5-of-6 shooting) and grabbed four rebounds in 15 minutes at Connecticut (7/13)...Scored four points and grabbed a then season-high eight rebounds at New York (7/11)...Scored five points, grabbed five rebounds (all offensive) and added two steals over 26 minutes in loss versus Phoenix on May 18...Scored six points (4-of-4 from free throw line) and pulled down five rebounds over 21 minutes in Sparks debut, a May 16 win at Seattle... 2010 (CONNECTICUT SUN): Played in 28 games, including six starts...Averaged 11.5 points, 4.5 rebounds and 1.2 assists in 22.7 minutes per game...Ranked first on team in field goal percentage (.491), second in blocks per game (0.8) and third in points per game...Pulled down team-high nine rebounds in August 13 win versus Seattle...Led team and matched season-high with 21 points in July 14 win at Indiana...Led team with 17 points and seven rebounds at Chicago on July 1...Matched team-high with 17 points (8-for-9 from the field) and added nine rebounds in win versus Tulsa on June 29... 2009 (CONNECTICUT SUN): Missed first eight games of the season while leading France to the European Women Basketball Tournament championship in Latvia...Started 25 of 26 games...Led the Sun in rebounding (6.3 per game)...Was second on the Sun in scoring average (13.5 ppg)...Reached double figures in 20 games...Scored more than 20

points five times...Had 10 or more rebounds four times... Had two double-doubles...Set career marks for points (24) and rebounds (12) against New York (8/21)...Led the Sun in offensive rebounds (66) and blocks (41)...Was second on the team in made field goals (151)...Shot .467 from the field (151 of 323)... 2008 (CONNECTICUT SUN): Rookie forward/center appeared in 31 games with one start...Had six double-figure games...Scored a career-high 16 points in 18 minutes at Los Angeles (7/24)...Had her first double-double at Chicago (7/18), finishing with 10 points and 11 rebounds...Tied for the team lead in blocked shots (26)... Was fifth on the team in total rebounds (110) and made field goals (79), sixth in scoring average (6.2).

PLAYOFFS

Has appeared in 11 career playoff games averaging 8.0 minutes, 1.8 points, 1.6 rebounds, 0.3 assists, 0.3 steals, and 0.4 blocks. Won her first WNBA Championship with the Sparks in 2016.

CAREER TRANSACTIONS

Acquired by the Los Angeles Sparks from the Connecticut Sun in exchange for the Sparks 2014 first-round draft pick and 2015 second-round draft pick on March 31, 2014. Signed as a free agent with Los Angeles on August 30, 2016.

NATIONAL EXPERIENCE (FRANCE)

Sandrine is a member of the French national team, competing in the 2016 Summer Olympics (4th) and is a Silver medalist in the 2012 Summer Olympics.



SANDRINE GRUDA #7

OTHER PROFESSIONAL EXPERIENCE

Gruda played for UMMC Ekaterinburg in Russia from 2008-2016. She earned two Euroleague titles (2013,2016) and eight Russian League titles (2009-2016) with UMMC Ekaterinburg. In 2009, she was named FIBA's Europe Player of the Year Award.

PERSONAL

Sandrine Gruda (born June 25, 1987) is a forward for the Los Angeles Sparks. She is a native of France.

CAREER STATISTICS

WNBA REGULAR SEASON																							
-Field Goals-								-3 Field Goals-				-Free Throws-			ds-						-A	verage	es-
Year-Team	GP	GS	MIN	FGM	FGA	PCT	3FGM	3FGA	PCT	FTM	FTA	PCT	OFF	DEF	TOT	AST	STL	BLK	PF	PTS	PPG	RPG	APG
2008-CON	31	1	476	81	178	.455	0	0	0.00	31	57	.544	44	66	110	28	19	26	56	193	6.2	3.5	0.9
2009-CON	26	25	810	151	323	.467	0	0	0.00	48	86	.558	66	99	165	35	23	41	86	350	13.5	6.3	1.3
2010-CON	28	6	636	111	226	.491	2	11	.182	98	129	.760	52	73	125	33	19	21	51	322	11.5	4.5	1.2
2014-LAS	34	0	409	51	130	.392	0	0	0.00	26	39	.667	40	62	102	19	13	5	43	128	3.8	3.0	0.6
2016-LAS	7	0	37	3	9	.333	0	0	0.00	1	1	1.00	2	2	4	2	1	1	6	7	1.0	0.6	0.3
Totals	126	32	2368	297	866	.343	2	11	.182	204	312	.656	204	302	506	117	75	94	242	1000	7.9	4.0	0.9

WNBA PLAYOFFS

				-Fie	eld Go	als-	-3 Field Goals-			-Free Throws-			-R	eboun	ds-						-A	verage	es-
Year-Team	GP	GS	MIN	FGM	FGA	PCT	3FGM	3FGA	PCT	FTM	FTA	PCT	OFF	DEF	TOT	AST	STL	BLK	PF	PTS	PPG	RPG	APG
2008-CON	3	0	27	4	7	.571	0	0	0.00	0	0	0.00	0	4	4	1	1	0	2	8	2.7	1.3	0.3
2014-LAS	2	0	44	5	15	.333	0	0	0.00	1	6	.167	3	6	9	2	1	4	2	11	5.5	4.5	1.0
2016-LAS	6	0	17	0	0	0.00	0	0	0.00	1	2	.500	3	2	5	0	1	0	3	1	0.2	8.0	0.0
Totals	11	0	87	9	22	.409	0	0	0.00	2	8	.250	6	12	18	3	3	4	7	20	1.8	1.6	0.3





TIEFANY JACKSON-JONES #33



LOS ANGELES SPARKS



TIFFANY JACKSON-JONES #33



Position: Forward/Center

Height: 6'4" Weight: 185

Date of Birth: 6/25/87

College: France
Pro Experience: 5

2016 STATS

2016 SEASON HIGHS

Points	
3-Point Field Goals	. 0
Free Throws	.0
Offensive Rebounds Defensive Rebounds Total Rebounds Assists Steals	.0
Defensive Rebounds Total Rebounds Assists Steals	.0
Total Rebounds	.0
AssistsSteals	.0
Steals	.0
	.0
	.0
Blocks	.0
Minutes	.0

CAREER HIGHS

Points	27, SAN 8/6/11
Field Goals	10, SAN 8/6/11
3-Point Field Goals	
Free Throws	12, SEA 6/21/11
Offensive Rebounds	8, CHI 7/28/11
Defensive Rebounds	13, ATL 7/26/11
Total Rebounds	17, ATL 7/26/11
Assists	6, WAS 6/18/11
Steals	4, CHI 7/13/11
Blocks	4, LA 6/29/07
Minutes	42, SAN 9/11/11

2016 REGULAR SEASON

Did not play the 2016 season due to recovery from cancer.

CAREER

WNBA: Appeared in 199 career WNBA regular season games (68 starts) with New York and Tulsa... Averaging 6.8 ppg and 4.9 rpg, over eight seasons... 2015 (Tulsa): Appeared in 12 games as a reserve... Diagnosed with cancer late in the season... 2014 (Tulsa): Appeared in seven games as a reserve... Missed 27 games at the beginning of the season due to a right shin injury... Averaged 2.1 ppg, 1.9 rpg and 10.1 mpg... Shot 2-for-2 from the field, scoring four points in one minutes in her 2014 season debut on July 31... Scored a season-high four points twice... Grabbed a season-high four rebounds, picked up a season-high two steals and played a season-high 15 minutes in Minnesota on August 16... 2013 (Tulsa): Appeared in 19 games, starting ten... Missed 15 games at the beginning of the season with a stress fracture... Averaged 4.4 ppg, 4.5 rpg and 20.7 mpg... Shot 39.3 percent from the field.. Scored a season-high 13 points vs. Phoenix on August 20... Grabbed a season-high ten rebounds vs. Seattle on September 12... 2012 (Tulsa): Missed the 2012 season to give birth to her son, Marley Jones... 2011 (Tulsa): Appeared in 34 games, starting 32... Averaged career-highs in points (12.4), rebounds (8.4), assists (2.0) and minutes (33.9). Scored in double-figures in 23 games... Had ten or more rebounds in 14 games ... Recorded eleven double-doubles, which ranked third in the league... Led the team in rebounds 22 times... Scored her 1,000th career point against Indiana on August 5... Scored a career-high 27 points at San Antonio on August 6... Grabbed a career-high 17 rebounds against Atlanta on July 26... Played all 40 minutes three times (July 13 at Chicago, August 26 at Los Angeles and August 28 vs. Connecticut) and a career-high 43 minutes in an overtime game against

San Antonio on September 11... Led the team in points, rebounds and minutes played... Ranked fourth in the league in rebounds per game, second in total minutes played (1,152), second in total offensive rebounds (100) and four in total rebounds (286)... 2010 (Tulsa/New York): Appeared in 25 games, starting 17 for the Shock... Averaged 7.6 ppg in Tulsa, and 4.3 ppg in 9 games with the Liberty... Averaged 5.8 rebounds, 1.4 assists and 1.4 steals per game... Grabbed a season-high 13 rebounds against Los Angeles on August 14... In that same game (August 14), scored 11 points nabbing a double-double... Led the team in rebounding in eight of Tulsa's final nine games... 2009 (New York): Appeared in 34 games, with nine starts... Averaged 5.3 ppg, 3.4 rpg and 0.7 apg... Recorded season-highs in points with 16, field goals made with seven and field goals attempted with 12 at Chicago on August 28... Earned first career start on July 30 vs. Washington... Led the Liberty in rebounds six times and points once... Scored in double figures five times... Collected five or more boards in 12 games... 2008 (New York): Appeared in first 25 games of the season... Missed the final nine regular season matchups due to injury... Averaged 8.3 ppg 5.7 rpg and 1.0 spg... Scored in double figures eight times, led the team in rebounding nine times and points four times... Collected five-plus rebounds 17 times... Was the team's leading rebounder (5.7 rpg) before being sidelined by injury... Did not play in the playoffs (two series) due to injury... 2007 (New York): Appeared in all 34 games... Averaged 5.1 ppg, 3.1 rpg and 0.7 spg... Led team in scoring once and rebounds twice... Second leading field goal shooter (.416 percent) amongst the league's rookie class... Shot 57 percent from the free throw line... In the playoffs, was the leading reserve scorer and rebounder with 7.7 ppg and 4.3 rpg in three games... Came off the bench to notch first career playoff double-double of 14 points and 10 boards in Game 3.



TIFFANY JACKSON-JONES #33

PLAYOFFS

Appeared in five career playoff games, all as a reserve... Averaged 4.8 ppg, amd 3.4 rpg... 2015 (Tulsa): Appeared in two games... Scored one point, and grabbed four rebounds... 2007 (New York): Appeared in three games, all as a reserve... Averaged 7.7 ppg, and 4.3 rpg while connecting on 47.1 percent of her field goal attempts and 77.8 percent of her free throws.

CAREER TRANSACTIONS

Selected in the first round (fifth overall) of the 2007 WNBA Draft by the New York Liberty on April 4, 2007... Acquired by the Tulsa Shock from the New York Liberty in exchange for Plenette Pierson on June 14, 2010... Signed by the Los Angeles Sparks as a free agent on February 10, 2017.

COLLEGE (Texas)

Named an All American and National Player of the Year Candidate in 2007, while averaging 17 ppg and 8.9 rpg at the University of Texas... Honored as Associated Press All-America Honorable Mention, Kodak All-America Honorable Mention, ESPN.com Second Team All-America and First Team All-Big 12 in 2006... In 2004, was a finalist for all three National Player of the Year honors (State Farm Wade Trophy, Naismith Award, Wooden Award) along with the U.S. Basketball Writers Association All-America Team, Associated Press All-America Third Team, and Kodak All-America Honorable Mention... Included as a All-Big 12 First Team and consensus media All-Big 12 First Team pick that season... Named National Freshman of the Year by ESPN.com and US Basketball Women's Association, All-Big 12 Second Team and Big 12 Freshman of the Year in 2003.

CAREER STATISTICS

WNBA REGULAR SEASON

				-Fie	eld Go	als-	-3 Fi	eld Goa	als-	-Fre	e Thre	ows-	-R	eboun	ds-						-	-Averaç	ges-
Year-Team	GP	GS	MIN	FGM	FGA	PCT	3FGM	3FGA	PCT	FTM	FTA	PCT	OFF	DEF	TOT	AST	STL	BLK	PF	PTS	PPG	RPG	APG
2007-NYL	34	0	474	64	154	.416	0	0	0	45	79	.570	31	73	104	19	23	12	66	173	5.1	3.1	0.6
2008-NYL	25	0	496	81	157	.516	0	0	0	46	76	.630	47	96	143	26	24	8	46	208	8.3	5.7	1.0
2009-NYL	34	9	495	67	149	.450	0	0	0	46	64	.719	35	81	116	24	21	13	55	180	5.3	3.4	0.7
2010-TOT	34	17	710	79	200	.395	1	1	1.00	70	89	.787	54	118	172	38	40	9	63	229	6.7	5.1	1.1
2011-TUL	34	32	1152	151	331	.456	0	1	0	121	156	.776	100	186	286	68	40	21	94	423	12.4	8.4	2.0
2013-TUL	19	10	393	33	84	.393	0	0	0	17	26	.654	37	49	86	13	25	4	41	83	4.4	4.5	0.7
2014-TUL	7	0	71	6	15	.400	0	0	0	3	4	.750	3	10	13	1	4	1	9	15	2.1	1.9	0.1
2015-TUL	12	0	175	17	34	.500	0	0	0	15	18	.833	15	36	51	8	6	5	11	49	4.1	4.3	0.7
Totals	199	68	3966	498	1124	.443	1	2	.500	363	512	.709	322	649	971	197	183	73	385	1360	6.8	4.9	0.9

WNBA PLAYOFFS

					als-	-3 Fi	eld Go	als-	-Fre	e Thr	ows-	-R	eboun	ds-							-Averag	ges-	
Year-Team	GP	GS	MIN	FGM	FGA	PCT	3FGM	3FGA	PCT	FTM	FTA	PCT	OFF	DEF	TOT	AST	STL	BLK	PF	PTS	PPG	RPG	APG
2007-NYL	3	0	43	8	17	.471	0	0	0.00	7	9	.778	5	8	13	4	2	1	3	23	7.7	4.3	1.3
2015-TUL	2	0	21	0	4	0.0	0	0	0.00	1	2	.500	2	2	4	0	2	0	1	1	0.5	2.0	0.0
Totals	5	0	64	8	21	.381	0	0	0.00	8	11	.727	7	10	17	4	4	1	4	24	4.8	3.4	8.0

PERSONAL

Born in Longview, Texas and raised in Duncanville, Texas ... Only daughter to Josephine Hadnot and the late Marques "Mudd" Jackson... Father played football at the University of Tulsa and Central Oklahoma University... Married Derrick Jones on December 26, 2011... Gave birth to her first child, Marley Andre Jones on December 12, 2012 ... Attended Duncanville, Texas... Helped Duncanville to a 5A State Championship... WBCA All-American... Participated in the WBCA High School All-America Game...Street & Smith's All-American First Team... Gatorade Player of the Year.



JANTEL LAVENDER #42)



LOS ANGELES SPARKS



2017 MEDIA GUIDE

JANTEL LAVENDER #42



Position: Forward/Center Height: 6'4"

Weight: 185 Date of Birth: 6/25/87

College: France Pro Experience: 5

2016 STATS

9.6 PPG 3.6 RPG 1.3 APG

2016 SEASON HIGHS

Points25, @ CT 7/15
Field Goals11, @ CT 7/15
3-Point Field GoalsC
Free Throws 4, vs SAN 9/16
Offensive Rebounds 4, 2 Times
Defensive Rebounds7, @ CT 7/15
Total Rebounds 10, @ CT 7/15
Assists3, 5 Times
Steals1, 10 Times
Blocks 3, @ DAL 9/2
Minutes39, @ CT 7/15

CAREER HIGHS

Points	25, 2 Times
Field Goals	11, 2 Times
3-Point Field Goals	1, 6 Times
Free Throws	8, vs SAN 8/30/15
Offensive Rebounds	7, vs PHO 8/12/11
Defensive Rebounds	11, 2 Times
Total Rebounds	13, 4 Times
Assists	
Steals	3, @ CHI 6/6/14
Blocks	5, @ SAN 8/23/15
Minutes	43. @ CT 6/26/15

2016 REGULAR SEASON

Appeared in all 34 games as a reserve... Averaged 9.6 ppg, 3.6 rpg and 1.3 apg... Ranked 10th in the league in field goal percentage (.538) - sixth consecutive season shooting 50 percent or better from the field... Has an active streak of 173 consecutive regular season games played dating back to September 3, 2011... Ranked fourth on the team in scoring, second in field goal percentage and third in rebounding... Scored in double figures on 17 occasions, including three games of 20 or more points... Tied her career high with 25 points at Connecticut (7/15)... Added 10 rebounds in the Connecticut game for her lone double-double of the season.

CAREER

WNBA: Appeared in 169 career regular season games (68 starts) with Los Angeles averaging 9.2 ppg, 5.2 rpg and 1.0 apg... Has an active streak of 139 consecutive regular season games played (2nd longest in franchise history) dating back to September 3, 2011... Selected as a 2015 WNBA All-Star injury replacement player, first All-Star nod in career... Made WNBA debut vs. Minnesota on June 3, 2011... 2015 (Los Angeles): Appeared in all 34 games (all starts - a career best), fourth consecutive season to appear in all 34 games and only Sparks to have appeared and started in all 34 games this season... Averaged 14.5 ppg, 8.3 rpg, 1.8 apg and 1.2 bpg (career-best in each category)... Selected as WNBA All-Star injury replacement player, first All-Star nod in career... Led the WNBA for most double-doubles (12) recorded... Ranked second in minutes played (33.8 mpg) among league leaders... Ranked fourth in total rebounds (281) and rebounds per game (8.3 rpg) among league leaders... Ranked fifth in field goal percentage (.525) - fifth consecutive season shooting 50 percent or better from the field... Ranked seventh in blocked shots among league leaders... Second on the team in rebounds per game and blocked shots per game... Scored in double figures 30 times... Scored 20 or more points seven times... Recorded career-highs in

defensive rebounds (11), blocked shots (5) and minutes played (43)... Recorded her 1500th career point against San Antonio (8/30)... Recorded her 100th career blocked shot at Chicago (7/31) ... 2014 (Los Angeles): Appeared in all 34 games (27 starts)... Averaged 11.9 ppg, 6.3 rpg, 1.5 apg... Ranked ninth in the WNBA in field-goal percentage (.527)... Ranked 10th in the WNBA in total offensive rebounds (66)... Recorded four double-doubles... Scored in double figures 21 times... Registered 20 or more points three times... Recorded 11 games with 10 or more points and 7 or more rebounds... Set then career-highs in total points (403), rebounds (213), assists (51), blocks (27) and minutes played (963)... 2013 (Los Angeles): Appeared in all 34 games (three starts)... Averaged 7.2 ppg, 4.5 rpg and 0.5 apg... Ranked third on team in rebounds per game and blocks per game and second in field goal percentage (.507)... Scored in double figures in six consecutive games (8/4-16)... Posted first career double-double of 13 points and 11 rebounds at Washington (8/4)... 2012 (Los Angeles): Appeared in all 34 games (one start)... Averaged 5.6 ppg, 3.9 rpg and 0.5 apg... Scored a season-high 16 points vs. Washington (6/18)... 2011 (Los Angeles): Appeared in 33 games (three starts)... Averaged 6.6 ppg and 3.1 rpg... Scored in double figures 11 times... Registered a pair of double-doubles... Second most double-doubles recorded among all WNBA rookies... Set a career-high 25 points vs. Phoenix (8/12)... Selected by the Los Angeles Sparks in the first round (fifth overall) of the 2011 WNBA Draft.

PLAYOFFS

Appeared in 21 career playoff games (five starts), averaging 6.3 ppg, and 3.1 rpg while connecting on 58.9 percent of her field goal attempts... 2016 (Los Angeles): Appeared in nine games, all as a reserve, as the Sparks won the WNBA Championship for the third time ... Averaged 7.6 ppg, and 2.3 rpg, while connecting on 60.7 percent of her field goal attempts... Reached double figures in scoring on two occasions, including a 20-point (10-11 FGs) effort vs. Chicago (9/30)... 2015 (Los Angeles): Appeared in three games (all starts)... Averaged a playoff career-best 11.3 ppg, 6.7 rpg and 1.0 apg in three games during Los Ange-



JANTEL LAVENDER #42

les' first-round series against Minnesota... Set a playoff career-high 12 points in game one at Minnesota (9/18)... Grabbed a playoff career-high eight rebounds and three assists in game two vs. Minnesota (9/20)... Recorded a playoff career-high two steals in game three at Minnesota (9/22)... Scored in double figures all three games... Made first playoff career three pointer in game two vs. Minnesota (9/20)... Third postseason to shoot 50 percent or better from the field (.577)... 2014 (Los Angeles): Appeared in two games (all starts)... Averaged 6.0 ppg, 4.5 rpg and 1.5 apg in two games during Los Angeles' first-round series against Phoenix... Set a then playoff career-highs with 10 points, seven rebounds at Phoenix (8/22)... 2013 (Los Angeles): Appeared in three games... Averaged 3.7 ppg and 2.3 rpg during Los Angeles' first-round series against Phoenix... 2012 (Los Angeles): Appeared in four games... Averaged 3.5 ppg, 3.5 rpg and 1.0 apg during Los Angeles' first-round series... Averaged 1.0 rpg during Los Angeles' Western Conference Finals series... Through four games, averaged 1.8 ppg, 2.3 rpg and 0.5 apg... Shot a playoff career-high .750 from the field (four games).

OTHER PROFESSIONAL EXPERIENCE

2016-17 Fenerbahce (Turkey): Played in 18 games, and averaged 13.6 points, 7.2 rebounds, and 1.4 assists, while making 57.4 percent of her shots from the field... Ranked 18th in the league in scoring, fourth in field goal percentage, and 10th in rebounding... Teamed with Spark's teammate Candice Parker to lead team to league finals where they lost to Dynamo Kursk, 77-63... 2015-16 Fenerbahce (Turkey): Played in 18 games and averaged 14.7 ppg, 7.7 rpg and 1.8 apg, while making 55.9 percent of her field goal attempts... Ranked 10th in the league in scoring, 1st in field goal percentage, and ninth in rebounding... Led team to third place finish in the playoffs... 2014-15 Wisla Can-Pack Krakow (POLAND): Played in 12 games and averaged team highs of 16.8 ppg and 10.2 rpg... Led team to second consecutive Polish Championship... Earned individual honors of BLK Player of the Year, Center of the Year, and Import Player of the Year... 2013-14 Wisla Can-Pack Krakow (POLAND): Played in 14 games and led the Polish league with 20.3 ppg and ranked second with 10.7 rpg and a field goal percentage .596... Led the team to win the Polish Championship... 2012-13 Beretta-Famila Schio (ITALY): Played in 18 Lega A games and averaged team highs of 18.4 ppg and 8.6 rpg.

CAREER TRANSACTIONS

Selected by the Los Angeles Sparks in the first round (fifth overall) of the 2011 WNBA Draft.

COLLEGE (OHIO STATE)

Attended Ohio State where she was the only player, male or female, to be selected Big Ten Conference Player of the Year four straight seasons (2007-08 through 2010-11)... Scored in double figures in each of her 136 games as a Buckeye, an NCAA record... Schools all-time career scoring leader (2,818 points), while 1,422 rebounds are a Big Ten record... Holds OSU's record for most consecutive starts (136), which she obtained while leading the Buckeyes to three consecutive Big Ten tournament championships... Four-year career averages of 20.7 points, 10.5 rebounds and 1.4 blocks per game... Led Buckeyes to four straight NCAA Tournaments, including the Sweet 16 her final two years... (2010-11): Named WBCA/State Farm and USBWA All-America for the third consecutive year... Named Associated Press First Team All-America for the second straight season... (2009-10): Named Big Ten Tournament Most Outstanding player for the second year in a row... First-ever Buckeye to eclipse 2,000 points as a junior... (2007-08): Became the first Big Ten freshman male or female - to win Player of the Year honors while averaging 17.6 ppg, 9.9 rpg and shot 51 percent from the field.

PERSONAL

Born on Nov. 12, 1988 in her hometown of Cleveland, Ohio... Daughter of Freddie and Robin Lavender, has one brother, Freddie, and a twin sister, Jazmine... Brother played college football and basketball... Attended Cleveland Central Catholic H.S. (Ohio), where she compiled 1,978 points, 1,278 rebounds and 527 assists in four varsity seasons; became the school's all-time leading scorer and rebounder as a junior and led her school to the 2007 Ohio Division III state title... Selected as Gatorade Ohio Player of the Year (2007).... Also played volleyball in high school and was named all-state and all-league.



JANTEL LAVENDER #42

CAREER STATISTICS

WNBA REGULAR SEASON

				-Field Goals-			-3 Fi	eld Go	als-	-Fre	e Thro	OWS-	-R	eboun	ds-						-	-Averag	jes-
Year-Team	GP	GS	MIN	FGM	FGA	PCT	3FGM	3FGA	PCT	FTM	FTA	PCT	OFF	DEF	TOT	AST	STL	BLK	PF	PTS	PPG	RPG	APG
2011-LAS	33	3	487	92	184	.500	0	0	0	33	45	.733	35	68	103	15	6	12	46	217	6.6	3.1	0.5
2012-LAS	34	1	490	81	160	.506	0	0	0	27	32	.844	50	84	134	18	9	18	56	189	5.6	3.9	0.5
2013-LAS	34	3	571	107	211	.507	0	0	0	32	37	.865	49	105	154	18	19	22	52	246	7.2	4.5	0.5
2014-LAS	34	27	963	174	330	.527	1	5	.200	54	68	.794	66	147	213	51	17	27	66	403	11.9	6.3	1.5
2015-LAS	34	34	1148	211	402	.525	3	9	.333	67	76	.882	68	213	281	62	14	41	72	492	14.5	8.3	1.8
2016-LAS	34	0	659	150	279	.538	0	1	0	28	41	.683	37	87	124	44	10	17	40	328	9.6	3.6	1.3
Totals	203	68	4318	815	1566	.520	4	15	.267	241	299	.806	305	704	1009	208	75	137	332	1875	9.2	5.0	1.0

WNBA PLAYOFFS

				-Fie	eld Go	als-	-3 Fi				e Thro	ows-	-R	eboun	ds-							-Averag	ges-
Year-Team	GP	GS	MIN	FGM	FGA	PCT	3FGM	3FGA	PCT	FTM	FTA	PCT	OFF	DEF	TOT	AST	STL	BLK	PF	PTS	PPG	RPG	APG
2012-LAS	4	0	40	3	4	.750	0	0	0.0	1	2	.500	3	6	9	2	0	0	4	7	1.8	2.3	0.5
2013-LAS	3	0	35	5	7	.714	0	0	0.0	1	2	.500	3	4	7	0	0	0	4	11	3.7	2.3	0.0
2014-LAS	2	2	41	6	14	.429	0	0	0.0	0	0	0.0	4	5	9	3	1	0	5	12	6.0	4.5	1.5
2015-LAS	3	3	103	15	26	.577	1	1	100	3	5	.600	7	13	20	3	2	1	4	34	11.3	6.7	1.0
2016-LAS	9	0	140	34	56	.607	0	2	0.0	0	0	0.0	7	14	21	9	0	1	13	68	7.6	2.3	1.0
Totals	21	5	359	63	107	.589	1	3	.333	5	9	.556	24	42	66	17	3	2	30	132	6.3	3.1	0.8







LOS ANGELES SPARKS



2017 MEDIA GUIDE



Position: Forward Height: 6'2" Weight: 174

Date of Birth: 07/02/90 College: Stanford

College: Stanford Pro Experience: 5

2016 STATS

19.5 PPG 9.1 RPG 3.1 APG

2016 SEASON HIGHS

2010 027 100111110110
Points38, vs ATL 6/30
Field Goals13, vs ATL 6/30
3-Point Field Goals2, @ SEA 8/26
Free Throws12, vs ATL 6/30
Offensive Rebounds6, 2 Times
Defensive Rebounds14, vs NY 7/3
Total Rebounds15, 2 Times
Assists
Steals3, 3Times
Blocks5, vs ATL 6/30
Minutes38, 2 Times

CAREER HIGHS

Points	38, vs ATL 6/30/16
Field Goals	13, vs ATL 6/30/16
3 Point Field Goals	2, 2 Times
Free Throws	14, vs. WAS 9/3/15
Offensive Rebounds	12, @ IND 7/12/12
Defensive Rebounds	14, 2 Times
Total Rebounds	20, @ IND 7/12/12
Assists	
Steals	6, vs. CHI 6/1/14
Blocks	5, vs ATL 6/30/16
Minutes	42. 2 Times

2016 REGULAR SEASON

Appeared in 33 games (all starts)... Named WNBA MVP after averaging 19.7 ppg, 9.1 rpg, 3.1 apg, 1.2 spg ad 1.2 bpg while connecting on 66.5 percent of her shots from the field, 61.5 percent from three-point range and 86.9 percent from the free throw line... Ranked third in the league in scoring, third in rebounding, eighth in blocks, and first in field goal percentage... Field goal percentage was the second highest in WNBA history... Set WNBA records for consecutive field goals made (23) and most field goals in a game without a miss (12 vs. Dallas, 6/11)... Set the professional basketball record for highest true shooting percentage (.737)... Named to the All-WNBA First Team, and to the All-Defensive First Team... Finished third in WNBA Defensive Player of the Year voting... Named Western Conference Player of the Week on six occasions, and Western Conference Player of the Month two times... Selected as a WNBA All-Star for the fourth consecutive season... Established career highs in scoring (38) rebounding (13) and blocked shots (5)... Scored in double figures 30 times... Had 18 games of 20 or more points, including seven straight from 6/30-7/17... Scored 30 or more points two times... Recorded 14 double-digit rebounding efforts, and 14 double-doubles.

CAREER

WNBA: Appeared in 156 career regular season games (all starts) with Los Angeles averaging 16.1 ppg, 7.7 rpg and 1.8 apg... Four-time WNBA All-Star selection... Ten-time WNBA Western Conference Player of the Week... Two-time WNBA Western Conference Player of the Month... Four-time WNBA Rookie of the Month... Selected to WNBA All-Defensive First Team (2015, 2016)... Named to All-WNBA Second Team (2014)... Awarded WNBA Rookie of the Year (2012)... Named to WNBA All-Rookie Team (2012)... Recorded the 12th 20 pts-20 rbs performance in WNBA history (2012)... Los Angeles Sparks franchise leader in field goal percentage (min. 400 field goals made)... Made her WNBA debut against Seattle on May 18, 2012... Selected by the

Los Angeles in the first round (first overall) of the 2012 WNBA Draft... 2015 (Los Angeles): Appeared in 23 games (all starts)... Averaged 16.5 ppg, 7.3 rpg, 2.1 apg and 1.1 spg (career-best in points and assists)... Named to WNBA All-Defensive Team... Selected as WNBA All-Star for third consecutive season... Named WNBA Western Conference Player of the week (6/29-7/5)... Led the league in minutes played (34.1 mpg)... Ranked fourth in field goal percentage (.525) among league leaders... Scored in double figures 20 times... Had 20 or more points six times... Averaged a double-double (17.8 ppg, 10.1 rpg) in first 11 games played... Recorded six double-doubles... Set a career-high in freethrows made (14), defensive rebounds (14) and a Sparks individual season-high 19 rebounds... Recorded a field goal percentage of .525, fourth consecutive season shooting 50 percent or better from the field... Second on the team in scoring... Missed 10 games due to injury (6/6-21, 8/18-30)... 2014 (Los Angeles): Appeared in 33 games (all starts)... Averaged 15.8 ppg, 7.1 rpg, 1.5 apg and 1.8 spg... Ranked ninth in scoring (15. ppg) and seventh in steals per game (1.8 spg) among league leaders... Ranked fifth in WNBA in total steals (58), eighth in WNBA in made field goals (204), ninth in WNBA in points (521)... 10th in WNBA in offensive rebounds (66) and 10th in WNBA in field goal percentage (.520)... Selected to All-WNBA Second Team... Named a Western Conference WNBA All-Star Reserve... Honored as WNBA Western Conference Player of the Week (6/24-6/29)... Tied a franchise record of five consecutive games with 20 or more points (6/22-7/3)... Scored in double figures 27 times... Recorded 11 games with 20 or more points... Led the team with eight double-doubles... Scored a career-high 35 points (24 in first half) vs. Tulsa (8/5)... 2013 (Los Angeles): Appeared in all 34 games (all starts)... Averaged 14.6 ppg, 7.6 rpg and 1.5 spg... Selected as a WNBA All-Star Reserve... Finished second in the WNBA with a .566 shooting percentage (192-of-339)... Ranked third in the WNBA in total offensive rebounds (95) and fifth in offensive rebounds per game (2.8 orpg)... Led the Sparks with 10 double-doubles... Scored a season-high 25 points against Minnesota (9/12)... Recorded a then career-high 11 defensive rebounds against San Antonio (7/6)... 2012 (Los Angeles): Appeared in 33 games (all



starts)... Averaged 14.0 ppg, 7.5 rpg, 1.2 apg and 1.3 spg... Named 2012 WNBA Rookie of the Year (award marked the fifth straight season in which the No. 1 overall pick in the WNBA draft won the ROY award)... Earned WNBA Rookie of the Month honors four of the five times (May, July, August and September)... Recorded the 12th 20 pts-20 rbs performance in WNBA history and tied the record for offensive rebounds (12) vs. Indiana (7/12)... Led all rookies in points (14.0 ppg), rebounds (7.5 rpg) blocked shots (0.9 bpg) and double-doubles recorded (9)... Ranked fifth overall in the league for most double-doubles recorded... Finished second among all rookies in field goal percentage (.535) and fourth in steals (1.4 spg)... Scored 20 or more points seven times. Set a then career-high 30 points vs. Chicago (9/13)... Recorded first double-double with 25 points and 12 rebounds against Phoenix (6/8)... Made her WNBA debut against Seattle on May 18, 2012... Selected by the Los Angeles Sparks in the first round (first overall) of the 2012 WNBA Draft.

PLAYOFFS

Appeared in 21 career playoff games (all starts), averaging 14.0 ppf, 7.9 rpg, 1.7 apg and 1.3 spg while making 58.3 percet of her shots from the field... Averaged double figures in scoring in the last four postseason appearances (2013, 14, 15, 16)... Has five double-doubles in playoffs career... 2016 (Los Angeles): Appeared in nine games (all starts)... Averaged 17.9 ppg, 9.3 rpg, 2.6 apg, 2.0 spg and 1.1 bpg while making 62.5 percent of her shots from the field as the Sparks won their third WNBA Championship... Scored in double-figures in all nine games, and recorded three double-doubles, including a 12-point, 12-rebound effort in the Game Five of the WNBA Finals... Had three games of 20 or more points, including a playoff career-high 27 vs. Chicago on 9/28... Recorded a playoff career high six assists in the 9/18 game vs. Chicago... 2015 (Los Angeles): Appeared in three games (all starts)... Averaged 11.7 ppg, 4.3 rpg and 2.0 apg in three games during Los Angeles' first-round series against Minnesota... 2014 (Los Angeles): Appeared in two games (all starts)... Averaged a playoff career-best in scoring with 13.0 ppg and added 6.0 rpg and 1.0 apg in two games during Los Angeles' first-round series against Phoenix... 2013 (Los Angeles): Appeared in three games (all starts)... Averaged 12.0 ppg, 11.7 rpg and 1.0 apg in three games during Los Angeles' first-round series against Phoenix... Ranked second in the postseason among league leaders in rebounds per game (11.7 rpg)... Recorded two double-doubles... Had double figure rebounding performances in all three games played... Tallied a playoff career-high 14 rebounds in game one against Phoenix... 2012 (Los Angeles): Appeared in four games (all starts)... Averaged 9.0 ppg, 5.3 rpg and 0.5 apg (first round and Western Conference Finals)... Averaged 9.5 ppg and 6.0 rpg during Los Angeles' first-round series vs. San Antonio... Scored 12 points and eight rebounds in 33 minutes in her first career playoff game... Averaged 8.5 ppg and 4.5 rpg during Los Angeles' Western Conference Finals series vs. Minnesota.

NATIONAL TEAM EXPERIENCE (USA)

(2014): Member of the 2014 USA Basketball World Championship Team that compiled a perfect 6-0 record en route to claiming gold at the FIBA World Championship in Istanbul and qualifying the U.S. for the 2016 Olympic Games... Appeared in six games and averaged 7.5 ppg, 4.8 rpg and 1.0 apg... Aided the team to a 4-1 record in exhibition play.

OTHER PROFESSIONAL EXPERIENCE

2016-17 Dynamo Kursk (Russia): Appeared in 17 games (all starts), averaging 15.1 ppg, 10.2 rpg, 2.8 apg and 1.4 spg while making 50.0 percent of her field goal attempts, and 88.4 percent of her free throw attempts... Won the EuroLeague Championship, posting a 21-point, 10-rebound double-double in the championship... Went 18-0... Recorded eight double-doubles... Recorded 13 double-digit scoring efforts including five games of 20 or more points... 2015-16 Dynamo Kursk (Russia): Appeared in 16 games averaging 17.7 ppg, 8.9 rpg. 2.0 apg and 1.3 spg, while connecting on 58.4 percent of her field goal attempts and 42.9 percent of her three-pointers... Scored in double figures in 15 games, and scored 20 or more points 7 occasions, including one 30-point effort... Recorded six double-doubles... 2014-15 Dynamo Kursk (RUSSIA): Appeared in 17 games (all starts) averaging team-highs in points (19.5 ppg) and rebounding (10.7 rpg)... Led team to third place finish in EuroLeague Final Four... Named EuroLeague Top Performer on five occasions... Recorded 12 double-doubles, most among league leaders... 2012-13 CCC Polkowice (POLAND): Finished sixth in the EuroLeague, and was named Euro-League Week 13 MVP honors.

PERSONAL

Full name is Nnemkadi Ogwumike... Hometown is Tomball, Texas... Oldest of four sisters: Chiney currently plays for Connecticut Sun and was teammate at Stanford University and Cy-Fair High School (Cypress, Texas), Olivia currently plays for Pepperdine University and played at Cy-Fair, Erica currently plays for Cy-Fair and will play for Pepperdine.... Is a first-generation Nigerian-American... She and her sister Chiney have partnered with the U.S. Fund for UNICEF to support UNICEF's efforts in Nigeria with three goals: to engage American girls basketball players in community service, raise awareness among Americans about what is happening right now in Nigeria and Raise money for UNICEF Nigeria's emergency fund that will help to support programs such as girls education and girls empowerment among other critical initiatives protecting and saving the lives of children.



COLLEGE (STANFORD)

Stanford's second all-time leading scorer (2.491 points)... Fourth player in Stanford's history to tally 2,000 points and 1,000 rebounds... In her four years, the Cardinal posted a 137-12 overall record (.919)... Captured four Pacific-10/12 Conference regular season crowns and four Pac-10/12 Tournament titles... Advanced to four NCAA Final Fours and played in the 2010 championship game... Three-time Wade Trophy and Wooden Award finalist... Ended her career in top five of Stanford's all-time categories: free throws attempted (718 -first), points scored (2,491 - second), field-goal percentage (58.3 - third), free throws made (555 - second), rebounds (1,226 - third), points per game (17.2 - fourth) and rebounds per game (8.5 - fourth)... Set single-season records for points scored (809), points per game (22.5), free throws made (191) and attempted (230)... (2012): Named NCAA Regional Most Outstanding Player... Honored Pac-10/12 Player of the Year... Selected to All-Pac-10/12... Named Pac-10/12 Tournament MVP... Awarded Pac-10/12 All-Tournament Team... Given Pac-10/12 All-Defensive honorable mention... Named Associated Press All-America First Team... Selected as USBWA All-American... (2011): Named NCAA Regional Most Outstanding Player... Honored All-Pac-10/12... Awarded Pac-10/12 Tournament MVP... Named to Pac-10/12 All-Tournament Team... Given Pac-10/12 All-Defensive honorable mention... Honored as USBWA All-American... Named WBCA All-American... Selected as Associated Press All-America Second Team... (2010): Name to NCAA All-Final Four... Honored NCAA Regional Most Outstanding Player... Selected as USBWA All-American... Awarded Pac-10/12 Player of the Year (2010)... Selected to All-Pac-10/12... Named Pac-10/12 Tournament MVP... Honored to Pac-10/12 All-Tournament

Team... (2009): Honored to Pac-10/12 All-Tournament Team... Named to Pac-10/12 All-Freshman Team.

CAREER TRANSACTIONS

Selected by the Los Angeles Sparks in the first round (first overall) of the 2012 WNBA Draft.



CAREER STATISTICS

WNBA REGULAR SEASON

				-Fie	eld Go	als-	-3 Fi	eld Go	als-	-Fre	e Thr	ows-	-R	eboun	ds-						-A	verage	es-
Year-Team	GP	GS	MIN	FGM	FGA	PCT	3FGM	3FGA	PCT	FTM	FTA	PCT	OFF	DEF	TOT	AST	STL	BLK	PF	PTS	PPG	RPG	APG
2012-LAS	33	33	920	178	333	.535	1	7	.143	105	143	.734	98	149	247	40	46	29	87	462	14.0	7.5	1.2
2013-LAS	34	34	878	192	339	.566	2	5	.400	109	132	.826	95	163	258	45	50	33	101	495	14.6	7.6	1.3
2014-LAS	33	33	909	204	392	.520	3	10	.300	110	126	.873	66	168	234	49	58	16	93	521	15.8	7.1	1.5
2015-LAS	23	23	784	147	280	.525	1	12	.083	84	97	.866	48	119	167	50	25	11	57	379	16.5	7.3	2.1
2016-LAS	33	33	1043	244	367	.665	16	26	.615	146	168	.869	77	222	299	101	42	39	113	650	19.7	9.1	3.1
Totals	156	156	4534	965	1711	.564	23	60	.383	554	666	.832	384	821	1205	285	221	128	451	2507	16.1	7.7	1.8

WNBA PLAYOFFS

				-Fie	eld Go	als-	-3 Fi	eld Go	als-	-Fre	e Thro	ows-	-R	eboun	ds-						-A	verage	es-
Year-Team	GP	GS	MIN	FGM	FGA	PCT	3FGM	3FGA	PCT	FTM	FTA	PCT	OFF	DEF	TOT	AST	STL	BLK	PF	PTS	PPG	RPG	APG
2012-LAS	4	4	103	16	29	.552	0	0	.000	4	10	.400	7	14	21	2	4	3	14	36	9.0	5.3	0.5
2013-LAS	3	3	91	13	31	.419	0	0	.000	10	11	.909	12	23	35	3	2	0	10	36	12.0	11.7	1.0
2014-LAS	2	2	60	10	15	.667	0	0	.000	6	6	1.00	2	10	12	2	1	0	6	26	13.0	6.0	1.0
2015-LAS	3	3	32	15	25	.600	0	0	.000	5	6	.833	6	7	13	6	3	1	11	35	11.7	4.3	2.0
2016-LAS	9	9	282	65	104	.625	2	9	.222	29	38	.763	28	56	84	23	18	10	38	161	17.9	9.3	2.6
Totals	21	21	627	119	204	.583	2	9	.222	54	71	.761	55	110	165	36	28	14	79	294	14.0	7.9	1.7





LOS ANGELES SPARKS



2017 MEDIA GUIDE



Position: Forward/Center Height: 6'4"

Weight: 175

Date of Birth: 04/19/86 College: Tennessee Pro Experience: 9

2016 STATS

15.3 PPG 7.4 RPG 4.9 APG

2016 SEASON HIGHS

Points34, vs SEA 5/15
Field Goals12, 2 Times
3-Point Field Goals4, vs WAS 7/10
Free Throws12, @ CHI 5/24
Offensive Rebounds5, vs DAL 6/28
Defensive Rebounds13, @ PHO 8/28
Total Rebounds13, 2 Times
Assists9, 2 Times
Steals3, 3Times
Blocks3, 2 Times
Minutes38, @ NY 5/21

CAREER HIGHS

<u> </u>	
Points	40, vs. HOU 7/9/08
Field Goals	15, vs. HOU 7/9/08
3 Point Field Goals	5, vs. TUL 9/6/15
Free Throws	14, vs. SEA 7/25/13
Offensive Rebounds	8, @ PHO 9/13/09
Defensive Rebounds.	17, @ SAN 6/1/13
Total Rebounds	
Assists	10, vs. CHI 8/16/15
Steals	8, vs. IND 8/18/15
Blocks	9, vs. TUL 6/20/12
Minutes	48. 2 Times

2016 REGULAR SEASON

Appeared in 34 games (all starts) ... Averaged 15.3 ppg 7.4 rpg, 4.9 apg, 1.3 spg and 0.9 bpg, while making 44.2 percent of her field goal attempts and 38.2 percent of her three-pointers... Ranked ninth in the WNBA in points, third in assists, seventh in steals, seventh in total rebounds, 10th in ppg, ninth in rpg, third in apg and 10th in spg... Named WNBA Player of the Week on 5/29 and 6/20... Scored 10 or more points on 25 occasions, 20 or more points 10 times, and 30 or more points on two occasions... Recorded eight games of 10 or more rebounds... Recorded six double-doubles on the year... Scored the 4,000th point of he career in the final game of the season vs. San Antonio (9/16)... Grabbed the 2,000th rebound of her career at Seattle on 9/11... Recorded the 300th steal of her career at Phoenix on 8/28... Blocked the 400th shot of her career vs. New York on 7/3.

CAREER

WNBA: Appeared in 229 career regular season games (226 starts) with Los Angeles averaging 17.5 ppg, 8.8 rpg and 3.8 apg... Two-time WNBA MVP (2008, 2013)... WNBA All-Star Game MVP (2013)... WNBA Rookie of the Year (2008)... Two-time WNBA Peak Performer for rebounding (2008, 09)... Five-time All-WNBA selection (first team - 2008, 2012-14, secondteam - 2009, 2015)... Two-time WNBA All-Defensive Team selection (second team - 2009, 2012)... WNBA All-Rookie Team (2008)... Three-time WNBA All-Star selection (2011, 13, 14)... First player in WNBA history to earn WNBA MVP and Rookie of the Year award in the same season (2008)... 17-time WNBA Western Conference Player of the Week-most career player of the week honors in franchise history... Six-time WNBA Western Conference Player of the Month... Two-time WNBA Rookie of the Month... Recorded eighth best single season player efficiency rating (31.81 PER) in WNBA history (2015)... First player in WNBA history to have recorded at least 10.0 rpg and 6.0 apg in a season (2015)... Only WNBA player to average a double-double of 19.5 ppg and 10.1 rpg (2015)... Led the WNBA for most double-doubles

(12) recorded (2015)... Only WNBA player to record 20 points and 10 assists in a game (2015)..... Recorded the 13th 20 pts-20 rbs performance in WNBA history (2013)... League leader in blocks per game (2009, 2012) ... 2015 (Los Angeles): Appeared in 16 games (all starts)... Averaged 19.4 ppg, 10.1 rpg, 6.3 apg, 1.9 spg and 1.8 bpg (career-best in assists and steals)... Selected to All-WN-BA Second Team... Named WNBA Western Conference Player of the Month (August)... Twice named WNBA Western Conference Player of the week (8/17-23, 8/31-9/6), tied for most career player of the week honors in franchise history... Recorded eighth best single season player efficiency rating (31.81 PER) in WNBA history... First player in WNBA history to have recorded at least 10.0 rpg and 6.0 apg in a season... Only WNBA player this season to average a double-double (19.5 ppg, 10.1 rpg)... Led the WNBA for most double-doubles (12) recorded this season... Only WNBA player this season to record 20 points and 10 assists in a game (8/16)... Led the team to an 11-5 record in games she played... Set a franchise record for most steals (8) in a game (8/18)... Set career-highs in 3-point field goals made (5), assists (10) and steals (8)... Scored in double figures 16 times... Recorded 20 or more points eight times... Tallied 30 or more points twice... Led the team in points, rebounds, assists and blocked shots per game... Had missed the first 16 games of the season due to rest.. 2014 (Los Angeles): Appeared in 30 games (29 starts)... Averaged 19.4 ppg (3rd - WNBA), 7.1 rpg, 4.3 apg (6th - WNBA) and 1.4 bpg (5th - WNBA)... Selected to All-WNBA First Team... Named as a starter in the WNBA All-Star game... Ranked fourth in WNBA in blocked shots (41), fourth in WNBA in points (583), fourth in WNBA in free-throws made (132), fifth in WNBA in field-goals made (216), seventh in WNBA in steals (54), ninth in WNBA in assists (128)... Recorded six double-doubles... Scored in double figures in 28 times... Scored 20 or more points in 11 games... Tallied 30 or more points in two games... Led the team in points. steals, blocked shots, and tied for first in rebounds per game... 2013 (Los Angeles): Appeared in 31 games (all starts)... Averaged 17.9 ppg (6th - WNBA), 8.7 rpg (7th -



WNBA) and 3.8 apg (12th - WNBA)... Named WNBA Most Valuable Player... Awarded WNBA All-Star game MVP... Received the second-most fan votes as a starter in the WNBA All-Star game... Named WNBA Western Conference Player of the Month (July)... Three-time WNBA Western Conference Player of the Week... Recorded the 13th 20 pts-20 rbs performance in WNBA history with 27 points and a career-high 20 rebounds (6/1)... Recorded eight double-doubles... Scored 20 or more points in 13 games... Set a Sparks franchise record 17 defensive rebounds (6/1)... Scored the game-winning basket with 5.7 seconds in a double overtime win over Tulsa (8/25)...Logged a career-high 14 made free throws against Seattle (7/25)... 2012 (Los Angeles): Appeared in 33 games (all starts)... Averaged 17.4 ppg (7th - WNBA), 9.7 rpg (3rd - WNBA), 3.3 apg and 2.3 bpg (1st - WNBA)... Named WNBA Western Conference Player of the Month (May, June, July)... Five-time WNBA Western Conference Player of the Week... Scored her 1500th career point against Minnesota (5/24)... Had a career-high nine blocked shots against Tulsa (6/20)... 2011 (Los Angeles): Appeared in 17 games (16 starts)... Averaged 18.5 ppg, 8.6 rpg and 2.6 apg... Named as a starter in the WNBA All-Star game (missed due to injury)... Awarded WNBA Western Conference Player of the Week (8/15-21)... Recorded six double-doubles... Scored in double figures 16 times... Tallied a season-high 32 points vs. Phoenix (9/3)... Led the team in scoring on 10 occasions and in rebounding 11 times... Had missed 15 games due to a right knee injury... 2010 (Los Angeles): Appeared in 10 games (all starts)... Averaged 20.6 ppg and 10.1 rpg... Led the team in scoring seven times and in rebounding on 10 occasions... Missed the remaining games of the season due to a disolcated shoulder injury... 2009 (Los Angeles): Appeared in 25 games (24 starts)... Averaged 13.1 ppg, 9.8 rpg (1st - WNBA) and 2.1 bpg (1st - WNBA)... Earned WNBA Peak Performer award (Rebounding)... Named to All-WNBA Second Team... Two-time WNBA Western Conference Player of the Week... Had missed the first nine games of the season following the birth of her daughter Lailaa... 2008 (Los Angeles): Appeared in 33 games (all starts)... Led all rookies in scoring (18.5 ppg), rebounding (9.5 rpg), blocked shots (2.3 bpg) and minutes (33.6 mpg)... First player in WNBA history to earn WNBA MVP and Rookie of the Year award in the same season... Named to All-WNBA First Team and All-Rookie Team... Awarded WNBA Rookie of the Month (May, July)... Became the second player in WNBA history to dunk in a game (6/22), then dunked once more (6/24)... Led the league in double-doubles (17) recorded... First WNBA player ever to record -"5x5" - at least five in each of the following categories: points (16), rebounds (16), blocked shots (6), assists (5) and steals (5) vs. Indiana (5/29)... Posted 34 points, 12 rebounds and eight assists in her WNBA debut, best rookie debut in WNBA history... Selected by the Los Angeles Sparks in the first round (first overall) of the 2008 WNBA Draft.

PLAYOFFS

Has appeared in 33 career playoff games (all starts), averaging 20.5 ppg, 9.5 rpg, 3.2 apg, 1.4 spg and 1.8 bpg... 2016 (Los Angeles) Started all nine games as the Sparks won their third WNBA Championship... Averaged 19.3 ppg, 8.7 rpg, 3.2 apg, 1.6 spg and 1.8 bpg... Scored in double figures on seven occasions, and 20 or more points five times ... Scored 30 points in the series opener vs. Chicago on 9/28 ... Grabbed 10 or more rebounds on three occasions, and posted two double-doubles ... Scored 28 points and added 12 rebounds in the title-clinching game vs. Minnesota on 10/20 ... 2015 (Los Angeles): Averaged 23.0 ppg, 10.7 rpg, 4.7 apg (career-best), 2.3 spg (career-best) and 1.3 bpg during Los Angeles' first-round series against Minnesota... Scored in double figures in all three games of the first round... Recorded 25 or more points in two contests.... Tallied two double-doubles (10 total career postseason double-doubles)... Tied playoff career-high three made three-pointers in game two against Minnesota (9/20)... Second postseason appearance to average at least 20.0 ppg and 10.0 rpg... 2014 (Los Angeles): Averaged 21.5 ppg, 1.5 spg, 2.5 bpg to go with 6.0 rpg and 3.5 apg during Los Angeles' first-round series against Phoenix... 2013 (Los Angeles): Averaged 25.7 ppg, 8.7 rpg and 1.3 apg during Los Angeles' first-round series against Phoenix... Recorded a double-double with 31 points and 11 rebounds in game 2 vs. Phoenix... 2012 (Los Angeles): Averaged 28.8 ppg (career-best), 11.0 rpg (career-best) and 4.3 apg through the first-round and Western Conference Finals, second straight postseason appearance averaging a double-double... Averaged 28.5 ppg, 9.0 rpg and 4.0 apg during the first-round series vs. San Antonio... Defeated San Antonio (2-0) to advance to the Western Conference Finals... Averaged a double-double with 29.0 ppg and 13.0 rpg during the Western Conference Finals against Minnesota... Set playoff career-highs in points (33) and field goals made (14) against Minnesota in the Western Conference Finals... 2009 (Los Angeles): Averaged 18.0 ppg, 10.7 rpg, 1.7 apg and 1.8 bpg through the first-round and Western Conference Finals, first career double-double average in postseason play... Averaged 16.7 ppg, 9.0 rpg, 1.3 apg, 1.3 spg and 2.0 bpg during the first-round series against Seattle... Defeated Seattle (2-1) to advance to the Western Conference Finals... Averaged 19.3 ppg, 12.3 rpg, 2.0 apg and 1.7 bpg during the Western Conference Finals against Phoenix... Recorded playoff career-highs in free throws made (8) and rebounds (18) in game two of the Western Conference Finals at Phoenix (9/25)... 2008 (Los Angeles): Averaged 15.0 ppg, 9.8 rpg, 3.8 apg, 1.5 spg and 2.2 bpg through the first-round and Western Conference Finals... Led the team in scoring, rebounding, assists and steal per game during her first career playoff appearance... Averaged 13.7 ppg, 7.0 rpg, 4.0 apg, 1.7 spg and 2.0 bpg during the first-round series vs. Seattle... Set a playoff career-high seven assists in game one of the first-round vs. Seattle (9/19)... Scored a gamehigh 20 points in game three of the first-round at Seattle (9/23)... Defeated Seattle (2-1) to advance to the Western Conference Finals... Averaged 16.3 ppg, 12.7 rpg, 3.7 apg,



1.3 spg and 2.3 bpg during the Western Conference Finals vs. San Antonio, first career playoff average of a double-double in a postseason series... Led the team in rebounds through game one (12) and game two (17) of the Western Conference Finals.

NATIONAL TEAM EXPERIENCE (USA)

Currently ranks eighth all-time among U.S. Olympic career record holders for points (159), fifth for rebounds (98), second for blocked shots (14) and 10th for field goal percentage (.614) through two Olympiads... (2012): Earned gold medal at 2012 Summer Olympic Games (London)... At the 2012 Olympics, ranked fourth among all competitors in the 12-team field for rebounds (7.8 rpg.) and posted team-highs of 21 points and 11 rebounds in the gold medal victory over France... Owns the U.S. Olympic single-game record for blocked shots with four against Angola in 2012, and her 10 blocked shots during the 2012 Olympic Games ranks third among all-time U.S. Olympians for a single competition... (2008): Earned gold medal at 2008 Summer Olympic Games (Beijing)... (2006): Earned bronze medal at 2006 FIBA World Championships (Brazil)... Youngest member and only collegiate player on the 2006 USA World Championship Team; eclipsed three-time Olympian Katrina McClain's alltime USA World Championship record for blocked shots with 14 (was 11)... The youngest member and one of just three returning collegians named to the 2006 USA National Team that won the Australia-hosted 2006 Opals World Challenge... Finished as the USA's leading scorer (18.0 ppg.).

OTHER PROFESSIONAL EXPERIENCE

Competed six years (2009-2015) for UMMC Ekaterinburg (Russia), where she helped lead the team to five EuroLeague third place finishes, one second place finish and the 2013 EuroLeague Women Championship and 2014 SuperCup Women Championship... Named EuroLeague Final Eight MVP (2013)... Averaged at least 10 in each season with UMMC Ekaterinburg... (2016-17): Played in five games for Fenerbahce averaging 13.8 ppg 6.8 rpg and 1.4 apg... Scored in double figures on three occasions and grabbed 10 or more rebounds once... Lost to Dynamo Kursk in the finals... (2015-16) Played with the Guangdong Dolphins in Asia during the WCBA Playoffs... (2014-15): Averaged 15.9 ppg, 11.0 rpg and 1.2 apg in EuroLeague through 16 games, second career double-double average in international play... Led the team to a second place finish... (2013-14): Averaged 14.5 ppg, 8.7 rpg and 2.5 apg in EuroLeague through 15 games... Led the team to a third place finish... Scored a career-high 35 points vs. Good Angels Kosice (11/27/13)... Tallied a career-high 20 rebounds vs. Tango Bourges (11/13/13)... Averaged 8.0 ppg, 7.0 rpg and 4.0 apg in SuperCup... Helped the team win its first SuperCup Women title in team history... (2012-13): Averaged 16.9 ppg, 10.4 rpg and 3.1 apg in EuroLeague through 14 games, first career double-double average in international play... Led the

team to its second EuroLeague Championship in team history... Named EuroLeague Final Eight MVP... Recorded seven double-doubles (4th - EuroLeague)... (2011-12): Averaged 13.4 ppg, 6.8 rpg and 2.0 apg in EuroLeague through 18 games... Led the team to a third place finish... (2010-11): Averaged 14.4 ppg, 7.4 rpg and 1.4 apg in EuroLeague through eight games... Helped the team to a third place finish... (2009-10): Averaged 14.5 ppg, 7.8 rpg and 1.8 apg in EuroLeague through eight games during her first career international regular season... Helped the team to a third place finish.

CAREER TRANSACTIONS

Selected by the Los Angeles Sparks in the first round (first overall) of the 2008 WNBA Draft.

COLLEGE (TENNESSEE)

During her three-year collegiate career, led Tennessee to a 101-10 record (.910), two Southeastern Conference Tournament titles (2006, 2008), one SEC regular season crown (2007), three NCAA Tournaments, a pair of NCAA titles (2007, 2008) and the 2006 Elite Eight... The fastest UT player to reach 1,000 career points... National Player of the Year (2008) including: Naismith Award, John R. Wooden Award, Sports Illustrated and ESPN... Honda Award and USBWA Player of the Year (2007 2008)... Sports Illustrated, Associated Press and John R. Wooden All-America Team (2008)... Became the fourth player in NCAA Tournament history to be named the Final Four Most Outstanding Player twice (2007 and 2008), also was NCAA Regional MOP (2007, 2008)... CoSIDA Academic Athlete of the Year (2008)... The youngest woman ever to earn the Wade Trophy and John R. Wooden Player of the Year awards (2007)... SEC Player of the Year (2007), All-SEC first team (2006, 2007, 2008), SEC Tournament MVP (2006, 2008), SEC Rookie of the Year (2006)... In 2006-07, she became the youngest woman ever to earn the State Farm Wade Trophy... During her freshman season vs. Army, she became the first female to dunk in an NCAA Tournament game and the first woman to dunk twice in any game... In 2004-05, Parker joined teammate Alex Fuller as the first-ever redshirt freshmen in Lady Vol History while recovering from a pair of surgeries as a prepster... Missed the 2004-05 season recovering from a pair of knee surgeries.

Life Insurance Company



PERSONAL

Born on April 19, 1986, in St. Louis, Missouri, hails from Naperville, Illinois... 2005 USA World University Games Team gold medalist; gave birth to Lailaa, on May 13, 2009... Daughter of Sara and Larry Parker, has two older brothers, Anthony and Marcus... Brother Anthony, who played on the 1996 USA 22 And Under World Championship Qualifying Team that won a gold medal in Puerto Rico, is a nine-year NBA and six-year European pro league veteran... Hopes to one day become a television broadcaster/announcer and lists ABC's Robin Roberts and media mogul Oprah Winfrey as celebrities she admires.... Attended Naperville Central High School (III.), where she was the Naismith, Gatorade and USA Today National Prep Player of the Year (2003 and 2004), a three-time Gatorade Illinois State Player of the Year (2002, 2003 and 2004)... Graduated in May 2008 with a major in sport management and a minor in psychology from UT.



CAREER STATISTICS

WNBA REGULAR SEASON

				-Fie	eld Go	als-	-3 Fi	-Free Throws-			-Rebounds-								-Averages-				
Year-Team	GP	GS	MIN	FGM	FGA	PCT	3FGM	3FGA	PCT	FTM	FTA	PCT	OFF	DEF	TOT	AST	STL	BLK	PF	PTS	PPG	RPG	APG
2008-LAS	33	33	1109	231	442	.523	11	26	.423	137	187	.733	84	229	313	113	42	75	91	610	18.5	9.5	3.4
2009-LAS	25	24	815	131	270	.485	5	24	.208	61	80	.763	60	184	244	64	15	53	53	328	13.1	9.8	2.6
2010-LAS	10	10	335	81	162	.500	3	12	.250	41	56	.732	19	82	101	22	10	22	18	206	20.6	10.1	2.2
2011-LAS	17	16	555	116	227	.511	18	43	.419	64	87	.736	21	125	146	47	21	27	34	314	18.5	8.6	2.8
2012-LAS	33	33	1014	228	474	.481	19	59	.322	98	138	.710	83	237	320	110	51	76	58	573	17.4	9.7	3.3
2013-LAS	31	31	889	208	422	.493	9	35	.257	131	172	.762	44	225	269	117	40	57	42	556	17.9	8.7	3.8
2014-LAS	30	29	995	216	461	.469	19	62	.306	132	156	.846	29	185	214	128	54	41	51	583	19.4	7.1	4.3
2015-LAS	16	16	551	116	237	.489	12	43	.279	66	81	.815	18	143	161	100	31	29	39	310	19.4	10.1	6.3
2016-LAS	34	34	1046	190	430	.442	42	110	.382	99	140	.707	33	217	250	166	47	33	74	521	15.3	7.4	4.9
Totals	229	226	7309	1517	3125	.485	138	414	.333	829	1097	.756	391	1627	2018	867	311	413	460	4001	17.5	8.8	3.8

WNBA PLAYOFFS

			-Fie	eld Go	als-	-3 Fi	eld Goa	als-	-Free Throws-			-R	eboun	ds-						-A	verage	es-
GP	GS	MIN	FGM	FGA	PCT	3FGM	3FGA	PCT	FTM	FTA	PCT	OFF	DEF	TOT	AST	STL	BLK	PF	PTS	PPG	RPG	APG
6	6	219	34	74	.459	0	7	.000	22	29	.759	20	39	59	23	9	13	16	90	15.0	9.8	3.8
6	6	211	38	71	.535	1	4	.250	31	44	.705	21	43	64	10	5	11	23	108	18.0	10.7	1.7
4	4	144	43	75	.573	8	16	.500	21	24	.875	12	32	44	17	4	7	6	115	28.8	11.0	4.3
3	3	111	32	59	.542	0	9	.000	13	19	.684	9	17	26	4	3	3	5	77	25.7	8.7	1.3
2	2	73	19	35	.543	1	4	.250	4	9	.444	1	11	12	7	3	5	6	43	21.5	6.0	3.5
3	3	40	23	55	.418	7	18	.389	16	19	.842	6	26	32	14	7	4	6	69	23.0	10.7	4.7
9	9	297	61_	130	.469	10	32	.313	42	_54_	.778	18	60	78	_29_	15	17	19	174	19.3	8.7	3.2
33	33	1171	250	499	.501	27	90	.300	149	198	.758	87	228	315	104	46	60	81	676	20.5	9.5	3.2
	6 6 4 3 2 3 9	6 6 6 4 4 3 3 2 2 3 3 9 9	6 6 219 6 6 211 4 4 144 3 3 111 2 2 73 3 3 40 9 9 297	GP GS MIN FGM 6 6 219 34 6 6 211 38 4 4 144 43 3 3 111 32 2 2 73 19 3 3 40 23 9 9 297 61	GP GS MIN FGM FGA 6 6 219 34 74 6 6 211 38 71 4 4 144 43 75 3 3 111 32 59 2 2 73 19 35 3 3 40 23 55 9 9 297 61 130	6 6 219 34 74 .459 6 6 211 38 71 .535 4 4 144 43 75 .573 3 3 111 32 59 .542 2 2 73 19 35 .543 3 3 40 23 55 .418 9 9 297 61 130 .469	GP GS MIN FGM FGA PCT 3FGM 6 6 219 34 74 .459 0 6 6 211 38 71 .535 1 4 4 144 43 75 .573 8 3 3 111 32 59 .542 0 2 2 73 19 35 .543 1 3 3 40 23 55 .418 7 9 9 297 61 130 .469 10	GP GS MIN FGM FGA PCT 3FGM 3FGA 6 6 219 34 74 .459 0 7 6 6 211 38 71 .535 1 4 4 4 144 43 75 .573 8 16 3 3 111 32 59 .542 0 9 2 2 73 19 35 .543 1 4 3 3 40 23 55 .418 7 18 9 9 297 61 130 .469 10 32	GP GS MIN FGM FGA PCT 3FGM 3FGA PCT 6 6 219 34 74 .459 0 7 .000 6 6 211 38 71 .535 1 4 .250 4 4 144 43 75 .573 8 16 .500 3 3 111 32 59 .542 0 9 .000 2 2 73 19 35 .543 1 4 .250 3 3 40 23 55 .418 7 18 .389 9 9 297 61 130 .469 10 32 .313	GP GS MIN FGM FGA PCT 3FGM 3FGA PCT FTM 6 6 219 34 74 .459 0 7 .000 22 6 6 211 38 71 .535 1 4 .250 31 4 4 144 43 75 .573 8 16 .500 21 3 3 111 32 59 .542 0 9 .000 13 2 2 73 19 35 .543 1 4 .250 4 3 3 40 23 55 .418 7 18 .389 16 9 9 297 61 130 .469 10 32 .313 42	GP GS MIN FGM FGA PCT 3FGM 3FGA PCT FTM FTA 6 6 219 34 74 .459 0 7 .000 22 29 6 6 211 38 71 .535 1 4 .250 31 44 4 4 144 43 75 .573 8 16 .500 21 24 3 3 111 32 59 .542 0 9 .000 13 19 2 2 73 19 35 .543 1 4 .250 4 9 3 3 40 23 55 .418 7 18 .389 16 19 9 9 297 61 130 .469 10 32 .313 42 54	GP GS MIN FGM FGA PCT 3FGM 3FGA PCT FTM FTA PCT 6 6 219 34 74 .459 0 7 .000 22 29 .759 6 6 211 38 71 .535 1 4 .250 31 44 .705 4 4 144 43 75 .573 8 16 .500 21 24 .875 3 3 111 32 59 .542 0 9 .000 13 19 .684 2 2 73 19 35 .543 1 4 .250 4 9 .444 3 3 40 23 55 .418 7 18 .389 16 19 .842 9 9 297 61 130 .469 10 32 .313 <t< td=""><td>GP GS MIN FGM FGA PCT 3FGM 3FGA PCT FTM FTA PCT OFF 6 6 219 34 74 .459 0 7 .000 22 29 .759 20 6 6 211 38 71 .535 1 4 .250 31 44 .705 21 4 4 144 43 75 .573 8 16 .500 21 24 .875 12 3 3 111 32 59 .542 0 9 .000 13 19 .684 9 2 2 73 19 35 .543 1 4 .250 4 9 .444 1 3 3 40 23 55 .418 7 18 .389 16 19 .842 6 9 9 297</td></t<> <td>GP GS MIN FGM FGA PCT 3FGM 3FGA PCT FTM FTA PCT OFF DEF 6 6 219 34 74 .459 0 7 .000 22 29 .759 20 39 6 6 211 38 71 .535 1 4 .250 31 44 .705 21 43 4 4 144 43 75 .573 8 16 .500 21 24 .875 12 32 3 3 111 32 59 .542 0 9 .000 13 19 .684 9 17 2 2 73 19 35 .543 1 4 .250 4 9 .444 1 11 3 3 40 23 55 .418 7 18 .389 16 19<</td> <td>GP GS MIN FGM FGA PCT 3FGM 3FGA PCT FTM FTA PCT OFF DEF TOT 6 6 219 34 74 .459 0 7 .000 22 29 .759 20 39 59 6 6 211 38 71 .535 1 4 .250 31 44 .705 21 43 64 4 4 144 43 75 .573 8 16 .500 21 24 .875 12 32 44 3 3 111 32 59 .542 0 9 .000 13 19 .684 9 17 26 2 2 73 19 35 .543 1 4 .250 4 9 .444 1 11 12 3 3 40 23 55<td>GP GS MIN FGM FGA PCT 3FGM 3FGA PCT FTM FTA PCT OFF DEF TOT AST 6 6 219 34 74 .459 0 7 .000 22 29 .759 20 39 59 23 6 6 211 38 71 .535 1 4 .250 31 44 .705 21 43 64 10 4 4 144 43 75 .573 8 16 .500 21 24 .875 12 32 44 17 3 3 111 32 59 .542 0 9 .000 13 19 .684 9 17 26 4 2 2 73 19 35 .543 1 4 .250 4 9 .444 1 11 12 7<</td><td>GP GS MIN FGM FGA PCT 3FGM 3FGA PCT FTM FTA PCT OFF DEF TOT AST STL 6 6 219 34 74 .459 0 7 .000 22 29 .759 20 39 59 23 9 6 6 211 38 71 .535 1 4 .250 31 44 .705 21 43 64 10 5 4 4 144 43 75 .573 8 16 .500 21 24 .875 12 32 44 17 4 3 3 111 32 59 .542 0 9 .000 13 19 .684 9 17 26 4 3 2 2 73 19 35 .543 1 4 .250 4 9<td>GP GS MIN FGM FGA PCT 3FGM 3FGA PCT FTM FTA PCT OFF DEF TOT AST STL BLK 6 6 219 34 74 .459 0 7 .000 22 29 .759 20 39 59 23 9 13 6 6 211 38 71 .535 1 4 .250 31 44 .705 21 43 64 10 5 11 4 4 144 43 75 .573 8 16 .500 21 24 .875 12 32 44 17 4 7 3 3 111 32 59 .542 0 9 .000 13 19 .684 9 17 26 4 3 3 2 2 73 19 35 .543<td>GP GS MIN FGM FGA PCT 3FGM 3FGA PCT FTM FTA PCT OFF DEF TOT AST STL BLK PF 6 6 219 34 74 .459 0 7 .000 22 29 .759 20 39 59 23 9 13 16 6 6 211 38 71 .535 1 4 .250 31 44 .705 21 43 64 10 5 11 23 4 4 144 43 75 .573 8 16 .500 21 24 .875 12 32 44 17 4 7 6 3 3 111 32 59 .542 0 9 .000 13 19 .684 9 17 26 4 3 3 5 2</td><td>GP GS MIN FGM FGA PCT 3FGM 3FGA PCT FTM FTA PCT OFF DEF TOT AST STL BLK PF PTS 6 6 219 34 74 .459 0 7 .000 22 29 .759 20 39 59 23 9 13 16 90 6 6 211 38 71 .535 1 4 .250 31 44 .705 21 43 64 10 5 11 23 108 4 4 144 43 75 .573 8 16 .500 21 24 .875 12 32 44 17 4 7 6 115 3 3 111 32 59 .542 0 9 .000 13 19 .684 9 17 26 4</td><td>GP GS MIN FGM FGA PCT 3FGM 3FGA PCT FTM FTA PCT OFF DEF TOT AST STL BLK PF PTS PPG 6 6 219 34 74 .459 0 7 .000 22 29 .759 20 39 59 23 9 13 16 90 15.0 6 6 211 38 71 .535 1 4 .250 31 44 .705 21 43 64 10 5 11 23 108 18.0 4 4 144 43 75 .573 8 16 .500 21 24 .875 12 32 44 17 4 7 6 115 28.8 3 3 111 32 59 .542 0 9 .000 13 19 .684</td><td>GP GS MIN FGM FGA PCT 3FGM 3FGA PCT FTM FTA PCT OFF DEF TOT AST STL BLK PF PTS PPG RPG 6 6 219 34 74 .459 0 7 .000 22 29 .759 20 39 59 23 9 13 16 90 15.0 9.8 6 6 211 38 71 .535 1 4 .250 31 44 .705 21 43 64 10 5 11 23 108 18.0 10.7 4 4 144 43 75 .573 8 16 .500 21 24 .875 12 32 44 17 4 7 6 115 28.8 11.0 3 3 111 32 59 .542 0 9 .000 13 19 .684 9 17 26 4 3 3 5 77 25.7 8.7 2 2 73 19 35 .543 1 4 .250 4 9 .444 1 11 12 7 3 5 6 43 21.5 6.0 3 3 40 23 55 .418 7 18 .389 16 19 .842 6 26 32 14 7 4 6 6 69 23.0 10.7 9 9 297 61 130 .469 10 32 .313 42 54 .778 18 60 78 29 15 17 19 174 19.3 8.7</td></td></td></td>	GP GS MIN FGM FGA PCT 3FGM 3FGA PCT FTM FTA PCT OFF 6 6 219 34 74 .459 0 7 .000 22 29 .759 20 6 6 211 38 71 .535 1 4 .250 31 44 .705 21 4 4 144 43 75 .573 8 16 .500 21 24 .875 12 3 3 111 32 59 .542 0 9 .000 13 19 .684 9 2 2 73 19 35 .543 1 4 .250 4 9 .444 1 3 3 40 23 55 .418 7 18 .389 16 19 .842 6 9 9 297	GP GS MIN FGM FGA PCT 3FGM 3FGA PCT FTM FTA PCT OFF DEF 6 6 219 34 74 .459 0 7 .000 22 29 .759 20 39 6 6 211 38 71 .535 1 4 .250 31 44 .705 21 43 4 4 144 43 75 .573 8 16 .500 21 24 .875 12 32 3 3 111 32 59 .542 0 9 .000 13 19 .684 9 17 2 2 73 19 35 .543 1 4 .250 4 9 .444 1 11 3 3 40 23 55 .418 7 18 .389 16 19<	GP GS MIN FGM FGA PCT 3FGM 3FGA PCT FTM FTA PCT OFF DEF TOT 6 6 219 34 74 .459 0 7 .000 22 29 .759 20 39 59 6 6 211 38 71 .535 1 4 .250 31 44 .705 21 43 64 4 4 144 43 75 .573 8 16 .500 21 24 .875 12 32 44 3 3 111 32 59 .542 0 9 .000 13 19 .684 9 17 26 2 2 73 19 35 .543 1 4 .250 4 9 .444 1 11 12 3 3 40 23 55 <td>GP GS MIN FGM FGA PCT 3FGM 3FGA PCT FTM FTA PCT OFF DEF TOT AST 6 6 219 34 74 .459 0 7 .000 22 29 .759 20 39 59 23 6 6 211 38 71 .535 1 4 .250 31 44 .705 21 43 64 10 4 4 144 43 75 .573 8 16 .500 21 24 .875 12 32 44 17 3 3 111 32 59 .542 0 9 .000 13 19 .684 9 17 26 4 2 2 73 19 35 .543 1 4 .250 4 9 .444 1 11 12 7<</td> <td>GP GS MIN FGM FGA PCT 3FGM 3FGA PCT FTM FTA PCT OFF DEF TOT AST STL 6 6 219 34 74 .459 0 7 .000 22 29 .759 20 39 59 23 9 6 6 211 38 71 .535 1 4 .250 31 44 .705 21 43 64 10 5 4 4 144 43 75 .573 8 16 .500 21 24 .875 12 32 44 17 4 3 3 111 32 59 .542 0 9 .000 13 19 .684 9 17 26 4 3 2 2 73 19 35 .543 1 4 .250 4 9<td>GP GS MIN FGM FGA PCT 3FGM 3FGA PCT FTM FTA PCT OFF DEF TOT AST STL BLK 6 6 219 34 74 .459 0 7 .000 22 29 .759 20 39 59 23 9 13 6 6 211 38 71 .535 1 4 .250 31 44 .705 21 43 64 10 5 11 4 4 144 43 75 .573 8 16 .500 21 24 .875 12 32 44 17 4 7 3 3 111 32 59 .542 0 9 .000 13 19 .684 9 17 26 4 3 3 2 2 73 19 35 .543<td>GP GS MIN FGM FGA PCT 3FGM 3FGA PCT FTM FTA PCT OFF DEF TOT AST STL BLK PF 6 6 219 34 74 .459 0 7 .000 22 29 .759 20 39 59 23 9 13 16 6 6 211 38 71 .535 1 4 .250 31 44 .705 21 43 64 10 5 11 23 4 4 144 43 75 .573 8 16 .500 21 24 .875 12 32 44 17 4 7 6 3 3 111 32 59 .542 0 9 .000 13 19 .684 9 17 26 4 3 3 5 2</td><td>GP GS MIN FGM FGA PCT 3FGM 3FGA PCT FTM FTA PCT OFF DEF TOT AST STL BLK PF PTS 6 6 219 34 74 .459 0 7 .000 22 29 .759 20 39 59 23 9 13 16 90 6 6 211 38 71 .535 1 4 .250 31 44 .705 21 43 64 10 5 11 23 108 4 4 144 43 75 .573 8 16 .500 21 24 .875 12 32 44 17 4 7 6 115 3 3 111 32 59 .542 0 9 .000 13 19 .684 9 17 26 4</td><td>GP GS MIN FGM FGA PCT 3FGM 3FGA PCT FTM FTA PCT OFF DEF TOT AST STL BLK PF PTS PPG 6 6 219 34 74 .459 0 7 .000 22 29 .759 20 39 59 23 9 13 16 90 15.0 6 6 211 38 71 .535 1 4 .250 31 44 .705 21 43 64 10 5 11 23 108 18.0 4 4 144 43 75 .573 8 16 .500 21 24 .875 12 32 44 17 4 7 6 115 28.8 3 3 111 32 59 .542 0 9 .000 13 19 .684</td><td>GP GS MIN FGM FGA PCT 3FGM 3FGA PCT FTM FTA PCT OFF DEF TOT AST STL BLK PF PTS PPG RPG 6 6 219 34 74 .459 0 7 .000 22 29 .759 20 39 59 23 9 13 16 90 15.0 9.8 6 6 211 38 71 .535 1 4 .250 31 44 .705 21 43 64 10 5 11 23 108 18.0 10.7 4 4 144 43 75 .573 8 16 .500 21 24 .875 12 32 44 17 4 7 6 115 28.8 11.0 3 3 111 32 59 .542 0 9 .000 13 19 .684 9 17 26 4 3 3 5 77 25.7 8.7 2 2 73 19 35 .543 1 4 .250 4 9 .444 1 11 12 7 3 5 6 43 21.5 6.0 3 3 40 23 55 .418 7 18 .389 16 19 .842 6 26 32 14 7 4 6 6 69 23.0 10.7 9 9 297 61 130 .469 10 32 .313 42 54 .778 18 60 78 29 15 17 19 174 19.3 8.7</td></td></td>	GP GS MIN FGM FGA PCT 3FGM 3FGA PCT FTM FTA PCT OFF DEF TOT AST 6 6 219 34 74 .459 0 7 .000 22 29 .759 20 39 59 23 6 6 211 38 71 .535 1 4 .250 31 44 .705 21 43 64 10 4 4 144 43 75 .573 8 16 .500 21 24 .875 12 32 44 17 3 3 111 32 59 .542 0 9 .000 13 19 .684 9 17 26 4 2 2 73 19 35 .543 1 4 .250 4 9 .444 1 11 12 7<	GP GS MIN FGM FGA PCT 3FGM 3FGA PCT FTM FTA PCT OFF DEF TOT AST STL 6 6 219 34 74 .459 0 7 .000 22 29 .759 20 39 59 23 9 6 6 211 38 71 .535 1 4 .250 31 44 .705 21 43 64 10 5 4 4 144 43 75 .573 8 16 .500 21 24 .875 12 32 44 17 4 3 3 111 32 59 .542 0 9 .000 13 19 .684 9 17 26 4 3 2 2 73 19 35 .543 1 4 .250 4 9 <td>GP GS MIN FGM FGA PCT 3FGM 3FGA PCT FTM FTA PCT OFF DEF TOT AST STL BLK 6 6 219 34 74 .459 0 7 .000 22 29 .759 20 39 59 23 9 13 6 6 211 38 71 .535 1 4 .250 31 44 .705 21 43 64 10 5 11 4 4 144 43 75 .573 8 16 .500 21 24 .875 12 32 44 17 4 7 3 3 111 32 59 .542 0 9 .000 13 19 .684 9 17 26 4 3 3 2 2 73 19 35 .543<td>GP GS MIN FGM FGA PCT 3FGM 3FGA PCT FTM FTA PCT OFF DEF TOT AST STL BLK PF 6 6 219 34 74 .459 0 7 .000 22 29 .759 20 39 59 23 9 13 16 6 6 211 38 71 .535 1 4 .250 31 44 .705 21 43 64 10 5 11 23 4 4 144 43 75 .573 8 16 .500 21 24 .875 12 32 44 17 4 7 6 3 3 111 32 59 .542 0 9 .000 13 19 .684 9 17 26 4 3 3 5 2</td><td>GP GS MIN FGM FGA PCT 3FGM 3FGA PCT FTM FTA PCT OFF DEF TOT AST STL BLK PF PTS 6 6 219 34 74 .459 0 7 .000 22 29 .759 20 39 59 23 9 13 16 90 6 6 211 38 71 .535 1 4 .250 31 44 .705 21 43 64 10 5 11 23 108 4 4 144 43 75 .573 8 16 .500 21 24 .875 12 32 44 17 4 7 6 115 3 3 111 32 59 .542 0 9 .000 13 19 .684 9 17 26 4</td><td>GP GS MIN FGM FGA PCT 3FGM 3FGA PCT FTM FTA PCT OFF DEF TOT AST STL BLK PF PTS PPG 6 6 219 34 74 .459 0 7 .000 22 29 .759 20 39 59 23 9 13 16 90 15.0 6 6 211 38 71 .535 1 4 .250 31 44 .705 21 43 64 10 5 11 23 108 18.0 4 4 144 43 75 .573 8 16 .500 21 24 .875 12 32 44 17 4 7 6 115 28.8 3 3 111 32 59 .542 0 9 .000 13 19 .684</td><td>GP GS MIN FGM FGA PCT 3FGM 3FGA PCT FTM FTA PCT OFF DEF TOT AST STL BLK PF PTS PPG RPG 6 6 219 34 74 .459 0 7 .000 22 29 .759 20 39 59 23 9 13 16 90 15.0 9.8 6 6 211 38 71 .535 1 4 .250 31 44 .705 21 43 64 10 5 11 23 108 18.0 10.7 4 4 144 43 75 .573 8 16 .500 21 24 .875 12 32 44 17 4 7 6 115 28.8 11.0 3 3 111 32 59 .542 0 9 .000 13 19 .684 9 17 26 4 3 3 5 77 25.7 8.7 2 2 73 19 35 .543 1 4 .250 4 9 .444 1 11 12 7 3 5 6 43 21.5 6.0 3 3 40 23 55 .418 7 18 .389 16 19 .842 6 26 32 14 7 4 6 6 69 23.0 10.7 9 9 297 61 130 .469 10 32 .313 42 54 .778 18 60 78 29 15 17 19 174 19.3 8.7</td></td>	GP GS MIN FGM FGA PCT 3FGM 3FGA PCT FTM FTA PCT OFF DEF TOT AST STL BLK 6 6 219 34 74 .459 0 7 .000 22 29 .759 20 39 59 23 9 13 6 6 211 38 71 .535 1 4 .250 31 44 .705 21 43 64 10 5 11 4 4 144 43 75 .573 8 16 .500 21 24 .875 12 32 44 17 4 7 3 3 111 32 59 .542 0 9 .000 13 19 .684 9 17 26 4 3 3 2 2 73 19 35 .543 <td>GP GS MIN FGM FGA PCT 3FGM 3FGA PCT FTM FTA PCT OFF DEF TOT AST STL BLK PF 6 6 219 34 74 .459 0 7 .000 22 29 .759 20 39 59 23 9 13 16 6 6 211 38 71 .535 1 4 .250 31 44 .705 21 43 64 10 5 11 23 4 4 144 43 75 .573 8 16 .500 21 24 .875 12 32 44 17 4 7 6 3 3 111 32 59 .542 0 9 .000 13 19 .684 9 17 26 4 3 3 5 2</td> <td>GP GS MIN FGM FGA PCT 3FGM 3FGA PCT FTM FTA PCT OFF DEF TOT AST STL BLK PF PTS 6 6 219 34 74 .459 0 7 .000 22 29 .759 20 39 59 23 9 13 16 90 6 6 211 38 71 .535 1 4 .250 31 44 .705 21 43 64 10 5 11 23 108 4 4 144 43 75 .573 8 16 .500 21 24 .875 12 32 44 17 4 7 6 115 3 3 111 32 59 .542 0 9 .000 13 19 .684 9 17 26 4</td> <td>GP GS MIN FGM FGA PCT 3FGM 3FGA PCT FTM FTA PCT OFF DEF TOT AST STL BLK PF PTS PPG 6 6 219 34 74 .459 0 7 .000 22 29 .759 20 39 59 23 9 13 16 90 15.0 6 6 211 38 71 .535 1 4 .250 31 44 .705 21 43 64 10 5 11 23 108 18.0 4 4 144 43 75 .573 8 16 .500 21 24 .875 12 32 44 17 4 7 6 115 28.8 3 3 111 32 59 .542 0 9 .000 13 19 .684</td> <td>GP GS MIN FGM FGA PCT 3FGM 3FGA PCT FTM FTA PCT OFF DEF TOT AST STL BLK PF PTS PPG RPG 6 6 219 34 74 .459 0 7 .000 22 29 .759 20 39 59 23 9 13 16 90 15.0 9.8 6 6 211 38 71 .535 1 4 .250 31 44 .705 21 43 64 10 5 11 23 108 18.0 10.7 4 4 144 43 75 .573 8 16 .500 21 24 .875 12 32 44 17 4 7 6 115 28.8 11.0 3 3 111 32 59 .542 0 9 .000 13 19 .684 9 17 26 4 3 3 5 77 25.7 8.7 2 2 73 19 35 .543 1 4 .250 4 9 .444 1 11 12 7 3 5 6 43 21.5 6.0 3 3 40 23 55 .418 7 18 .389 16 19 .842 6 26 32 14 7 4 6 6 69 23.0 10.7 9 9 297 61 130 .469 10 32 .313 42 54 .778 18 60 78 29 15 17 19 174 19.3 8.7</td>	GP GS MIN FGM FGA PCT 3FGM 3FGA PCT FTM FTA PCT OFF DEF TOT AST STL BLK PF 6 6 219 34 74 .459 0 7 .000 22 29 .759 20 39 59 23 9 13 16 6 6 211 38 71 .535 1 4 .250 31 44 .705 21 43 64 10 5 11 23 4 4 144 43 75 .573 8 16 .500 21 24 .875 12 32 44 17 4 7 6 3 3 111 32 59 .542 0 9 .000 13 19 .684 9 17 26 4 3 3 5 2	GP GS MIN FGM FGA PCT 3FGM 3FGA PCT FTM FTA PCT OFF DEF TOT AST STL BLK PF PTS 6 6 219 34 74 .459 0 7 .000 22 29 .759 20 39 59 23 9 13 16 90 6 6 211 38 71 .535 1 4 .250 31 44 .705 21 43 64 10 5 11 23 108 4 4 144 43 75 .573 8 16 .500 21 24 .875 12 32 44 17 4 7 6 115 3 3 111 32 59 .542 0 9 .000 13 19 .684 9 17 26 4	GP GS MIN FGM FGA PCT 3FGM 3FGA PCT FTM FTA PCT OFF DEF TOT AST STL BLK PF PTS PPG 6 6 219 34 74 .459 0 7 .000 22 29 .759 20 39 59 23 9 13 16 90 15.0 6 6 211 38 71 .535 1 4 .250 31 44 .705 21 43 64 10 5 11 23 108 18.0 4 4 144 43 75 .573 8 16 .500 21 24 .875 12 32 44 17 4 7 6 115 28.8 3 3 111 32 59 .542 0 9 .000 13 19 .684	GP GS MIN FGM FGA PCT 3FGM 3FGA PCT FTM FTA PCT OFF DEF TOT AST STL BLK PF PTS PPG RPG 6 6 219 34 74 .459 0 7 .000 22 29 .759 20 39 59 23 9 13 16 90 15.0 9.8 6 6 211 38 71 .535 1 4 .250 31 44 .705 21 43 64 10 5 11 23 108 18.0 10.7 4 4 144 43 75 .573 8 16 .500 21 24 .875 12 32 44 17 4 7 6 115 28.8 11.0 3 3 111 32 59 .542 0 9 .000 13 19 .684 9 17 26 4 3 3 5 77 25.7 8.7 2 2 73 19 35 .543 1 4 .250 4 9 .444 1 11 12 7 3 5 6 43 21.5 6.0 3 3 40 23 55 .418 7 18 .389 16 19 .842 6 26 32 14 7 4 6 6 69 23.0 10.7 9 9 297 61 130 .469 10 32 .313 42 54 .778 18 60 78 29 15 17 19 174 19.3 8.7



ODYSSEY SIMS #1



LOS ANGELES SPARKS



2017 MEDIA GUIDE

ODYSSEY SIMS #1



Position: Guard Height: 5'8" Weight: 160

Date of Birth: 7/13/92 From: Irving, Texas Pro Experience: 3

2016 STATS

14.0 PPG 2.5 RPG 3.9 APG

2016 SEASON HIGHS

Points	26, vs LA 9/2
Field Goals	10, vs LA 9/2
3-Point Field Go	als5, @ NY 6/14
Free Throws	11, vs SAN 5/21
Offensive Rebou	nds3, vs ATL 5/27
Defensive Rebou	ınds.5, @ IND 5/14
Total Rebounds	5, @ IND 5/14
Assists	9, 2 Times
Steals	4, vs SEA 6/16
Blocks	2, 2 Times
Minutes	47, @ PHO 6/18

CAREER HIGHS

Points	39, @ SAN 7/22/14
Field Goals	15, @ SAN 7/22/14
3-Point Field Goals	5, 2 Times
Free Throws	15, @ NYL 8/15/15
Offensive Rebounds.	3, 2 Times
Defensive Rebounds	7, vs MIN 7/19/15
Total Rebounds	7, 4 Times
Assists	10, vs LA 6/28/14
Steals	5, @ LA 6/19/14
Blocks	2, 3 Times
Minutes	47, @ PHO 6/8/16

2016 REGULAR SEASON

Appeared in 34 games for the Dallas Wings, starting 30... Averaged 14.0 ppg, 2.5 rpg, 3.9 apg and 1.0 spg... Scored the 1,000th point of her career vs. San Antonio on 5/21... Ranked ninth in the WNAB in assists... Led the Wings in scoring and assists... Scored in double figures on 23 occasions, including seven games of 20 or more points.

CAREER

NBA: Appeared in 91 games, including 80 starts with Tulsa (2014-15) and Dallas (2016)... Averaged 15.5 ppg, 2.9 rpg, 4.0 apg, and 1.16 spg... Made at least 83.9 percent of her free throw attempts in every season... 2015 (Tulsa): Appeared in 24 games for the Tulsa Shock, starting in 19... Missed 10 games after suffering a knee injury on June 9 at home against Seattle... Averaged 16.0 points per game, 3.8 assists per game, 3.4 rebounds per game, 1.1 steals per game, and 31.4 minutes per game... Shot 36.8 percent from the field and 84.7 percent from the free throw line... Led the team in scoring and finished fifth in the WNBA with 16 points per game... Ranked sixth in the WNBA in assists with 3.8 assists per game... Ranked sixth in the league in minutes played averaging 31.4 per game... Scored in double figures in 19 of 23 games... Hit a career-high 15 free throws in New York on August 15... Scored 20 or more points in six games... Named the WNBA Western Conference Player of the Week for the eleventh week of the season... 2014 (Tulsa): Appeared in all 34 games, starting 31... Averaged 16.7 ppg, 4.2 apg, 2.8 rpg, 1.3 spg and 34.4 mpg... Shot 40.6 percent from the field, 34.6 percent from the three and 83.9 percent from the free throw line... Finished the regular season first amongst rookies in points (sixth in the WNBA) with 16.7 ppg... Ranked first amongst rookies (seventh in the WNBA) in assists per game with 4.2...Ranked first amongst rookies (third in the WNBA) in minutes played averaging 34.4 per game...Ranked eighth amongst rookies in field goal percentage (40.6), fourth in three-point percentage (34.6) and second in steals per game (1.3)...Scored in double figures in 27 of 34

games, four of which were 30-plus point performances... Scored a career-high 39 points in San Antonio on July 22, which is the second most points in a game scored by a rookie... Recorded a career-high 10 assists vs. Los Angeles on June 28 and earned her first career double-double with 10 assists and 17 points... Named to WNBA All-Rookie Team... Named the Rookie of the Month for July after leading all rookies in points (18.3 ppg) and minutes played (35.7 mpg), while placing third in assists (4.0 apg) and free throw percentage (54-of-62, .871) for games played in July... Named the Rookie of the Month for August after leading the league in scoring (23.5 ppg), minutes played (36.6 mpg), placed seventh in three-point field goal percentage (.410) and tied for ninth in assists (4.0 apg), Sims scored 20 or more points in five out of the six games and 25 or more in three of those contests in games played in August... Finished the season with a total of 569 points, which ranks second in Shock history for the most points scored in a season... Ranks third in Shock history for the best scoring average in a single-season with 16.7... Finished the season with a total of 142 assists, which ranks third in Shock history for the most assists in a single-season.

PLAYOFFS
Has appeared in 2 career playoff games, both starts, averaging 20.0 ppg, 4.0 rpg, 5.0 apg and 2.00 spg 2015 (Tulsa): Averaged 20 ppg, 4.0 rpg, 5.0 apg and 2.00 spg in the Tulsa Shock's first ever playoff appearance... Scored a careeer playoff high 22 points vs. Phoenix on 9/19.

CAREER TRANSACTIONS

Selected second in the first round (second overall) by the Tulsa Shock in the 2014 WNBA Draft... Acquired by the Sparks on 2/17/17, along with the 11th overall pick in the 2017 WNBA Draft, in exchange for the fourth overall pick in the 2017 WNBA Draft.



ODYSSEY SIMS #1

NATIONAL TEAM EXPERIENCE (USA)

2013 World University Games Co-MVP... Earned Gold Medals at the 2014 World Championship, the 2013 FIBA World University Games, and the 2011 World University Games... Named a finalist for the 2016 U.S. Olympic Women's Basketball Team on Jan. 25, 2016... Is USA Basketball's first two-time World University Games gold medalist... Member of the 2014 USA Basketball World Championship Team that compiled a perfect 6-0 record en route to claiming gold at the FIBA World Championship in Istanbul and qualifying the U.S. for the 2016 Olympic Games... Aided the U.S. to a 4-1 record in exhibition play... Member of the 2013 USA Women's World University Games Team that earned a 6-0 record and the gold medal in Kazan, Russia... Helped the USA to a gold medal and 6-0 record in the 2011 USA World University Games Team in Shenzhen, China where she averaged 6.2 ppg. and 2 rpg... Participated in the 2011 USA Women's U19 World Championship Team Trials.

COLLEGE (Baylor)

Named ESPNW National Player of the Week (Nov. 25, Jan. 6), WBCA All-American (2012, 2013), USBWA All-American (2012, 2013), AP All-American, first team (2013), All Big 12 First Team (2011, 2012, 2013), All Big 12 Defensive Team (2012, 2013) and Lieberman Award Winner (2014)... During her Senior year (2013-2014), career-high 48 points and career-high ten rebounds at West Virginia to record sixth career double-double but first by points and rebounds... Averaged 28.5 points per game, shot 44.6 percent from the field and shot 39.8 percent from the three... During her Junior year (2012-2013), honored with team Co-MVP honors for the second straight year with Brittney Griner... Played in 32 (missed four due to injury) of 36 games this season, starting in 31... In Big 12 statistics, ranked No. 1 in assist/turnover ratio (2.7), No. 3 in steals (2.8), No. 4 in assists (5.8), No. 5 in free throw percentage (.832), No. 13 in field goal percentage (.477) and No. 14 in scoring (12.9)... No. 2 nationally in assist/turnover ratio, No. 25 in assists and No. 36 in steals... Averaged 12.9 points per game, shot 47.7 percent from the field and shot 33.7 percent from the three... During her Sophomore year (2011-2012), earned team Co-MVP honors with Brittney Griner... Scored in double-digits in 30 of 40

CAREER STATISTICS

WNBA REGULAR SEASON

-Field Goals--Free Throws--3 Field Goals--Rebounds--Averages-Year-Team GP GS MIN FGM FGA PCT 3FGM 3FGA PCT FTM FTA PCT OFF DEF TOT AST STL BLK PTS PPG RPG APG 2014-TUL 34 31 1169 201 495 .406 136 .346 143 .839 28 96 142 44 10 87 569 16.7 2.8 4.2 47 120 68 25 2015-TUL 23 19 723 114 309 .369 18 87 .207 122 144 .847 16 62 78 88 55 368 16.0 3.4 3.8 30 .353 42 150 128 .883 20 66 86 131 37 78 2016-DAL 1074 153 433 280 145 476 14.0 2966 468 1237 .378 Totals 107 373 .287 370 432 .856 64 196 260 361 106 18 220 1413 15.5 2.9

WNBA PLAYOFFS

				-Fie	eld Go	als-	-3 Field Goals-			-Free Throws-			-R	eboun	ds-					-Averages-					
Year-Team	GP	GS	MIN	FGM	FGA	PCT	3FGM	3FGA	PCT	FTM	FTA	PCT	OFF	DEF	TOT	AST	STL	BLK	PF	PTS	PPG	RPG	APG		
2015-TUL	2	2	67	13	39	.333	3	11	.273	11	_14	.786	2	6	8	10	4	0	5	40	20.0	4.0	5.0		
Totals	2	2	67	13	39	.333	3	11	.273	11	14	.786	2	6	8	10	4	0	5	40	20.0	4.0	5.0		

games, including eight 20-point outings... In NCAA Championship title game victory vs. No. 4 Notre Dame, recorded 19 points, seven rebounds, four assists and two steals ... Averaged 14.9 points per game, shot 44.7 percent from the field and shot 39.9 percent from the three... During her Freshman year (2010-2011), came off the bench the first nine games but started last 24...Named National Freshman of the Year (USBWA)... Earned State Farm/WBCA All-America honorable mention status...Named Big 12 Freshman of the Year and All-Big 12 first team...Poured in a career-high 37 points, including the go-ahead basket in the closing second, that lifted Baylor past No. 16 Oklahoma in Norman (Feb. 27)... Led the Big 12 Conference in 3-point FG percentage at 45.3 percent (67-148)...Recorded 24 double-digit scoring efforts, including six 20-point games and one 30-point outing... Averaged 13.1 points per game, shot 47.5 percent from the field and 45.3 from the three.

PERSONAL

Nickname is "O"... Daughter of Pamela Thompson of Irving, Texas...Born July 13, 1992, in Irving, Texas... Has two older brothers, Oscar and Onaye... Started four years of varsity basketball at Irving's MacArthur High School... Averaged 22.5 points, 4.6 assists and 4.4 rebounds as a senior... Led MacArthur to a No. 4 national ranking and a No. 1 state ranking... Rated the No. 1 point guard in the class of 2010 and No. 3 player overall... Earned the WBCA/State Farm National High School Player of the Year award...Named a WBCA, Parade magazine and McDonald's All-American... Naismith High School Player of the Year finalist...Two-time Gatorade Player of the Year nominee...Named to the All-USA Girls Basketball team by USA Today... High school jersey hangs in the Women's Basketball Hall of Fame's Ring of Honor... Led MacArthur HS to a four-year record of 120-25 and was named District 7-5A's Most Valuable Player all four years...Three-time all-state selection by the Texas Association of Basketball Coaches and Texas Girls Coaches Association... On May 21, 2010, Sims' No. 3 jersey was retired, marking the first time that any athletic jersey, boys or girls, had been retired in the 47 year history of the school... Played on the USA Basketball's 2011 World University Games gold medal winning team in Shenzhen, China... Averaged 6.2 points, 2.0 rebounds and 18.2 minutes a game... Earned a World University Games gold medal and was named the tournament's most valuable player at the 2013 World University games in Russia... Averaged 12.7 points and 5.3 assists per game while leading the team in assists (32) and steals (12)...Majored in speech communication at Baylor.

SYDNEY WIESE #24



LOS ANGELES SPARKS



SYDNEY WIESE #24



Position: Guard Height: 6'0" Weight: 150

Date of Birth: 06/16/95 College: Oregon State Pro Experience: R

2016 STATS

2016 SEASON HIGHS

Points	0
Field Goals	0
3-Point Field Goals	0
Free Throws	0
Offensive Rebounds	0
Defensive Rebounds	0
Total Rebounds	0
Assists	0
Steals	0
Blocks	0
Minutos	0

CAREER HIGHS

Points	
Field Goals	0
3-Point Field Goals	O
Free Throws	O
Offensive Rebounds	0
Defensive Rebounds	0
Total Rebounds	0
Assists	0
Steals	O
Blocks	O
Minutes	Ο

COLLEGE (Oregon State)

Senior (2016-17): Senior CLASS Award winner... AP Second-Team All-American... Wooden Award All-American... USWBA All-American... WBCA All-America Honorable Mention... ESPNW Second Team All-American... One of 14 players all-time to make the All-Pac-12 team all four years of her career... Pac-12 Scholar Athlete of the Year... Academic All-America Third Team... Wooden Award Finalist... Naismith Trophy Semifinalist... Pac-12 All-Tournament Team... Started all 36 games on the season, averaging 34.6 mpg, 15.2 ppg and 4.9 rpg while shooting 44.2 percent from the field, 42.6 percent from threepoint range and 85.8 percent from the free-throw line... Named Pac-12 Player of the Week on 12/19... Posted fourth triple-double in Oregon State history, going for a career-high 27 points, 10 rebounds and 10 assists vs. UC Davis (12/14)... Junior (2015-16): All-Pac-12... AP All-America Honorable Mention... Pac-12 All-Academic Second Team... Pac-2 All-Tournament Team... Dallas All-Regional Team... Was named to the Naismith Trophy Early Season Watch List... Averaged 12.8 points and 5.7 rebounds per game... Notched her second career double-double against Arizona, finishing with 15 points, 11 rebounds and seven assists (1/29)... Missed nine games with a hand injury... Became the 19th player in Oregon State history to reach the 1,000 career-point mark against Idaho (12/12), and also notched her first career double-double in the game... Sophomore (2014-15): Earned All-Pac-12 honors (coaches and media)... Named to the Pac-12 All-Academic Second Team... Averaged 12.7 points and 5.6 assists per game, starting all 32 contests... Ended the year with 204 career 3-pointers, an Oregon State record and sits atop the OSU record book with a .421 3-point percentage... Her 179 assists was the third-highest single-season total in school history... Scored a season-high 23 points and matched a career-high with seven 3-pointers against California (2/28)... Became Oregon State's all-time leader in career 3-pointers, as she scored 15 points against No. 12 Arizona State (2/13)... Freshman (2013-14): All-Pac-12 (Coaches and Media)... Pac-12 All-Freshman Team

(Coaches and Media)... Pac-12 All-Tournament Team... Full Court Freshman Second Team All-American... Started all 35 games and averaged 14.3 points, 3.3 rebounds and 4.0 assists per contest... Became the fifth OSU freshman to lead her team in scoring [Jamie Weisner (2012-13), Alyssa Martin (2010-11), Tanja Kostic (1992-93), Betty Collings (1977-78)]... First OSU freshman since Tanja Kostic in 1993 to receive a spot on the All-Pac-12 Team... Set a school record for 3-point makes, draining 112, a number which is the most for a Pac-12 freshman, second overall in single-season conference history, tied for 20th in NCAA single-season history and tied for fourth among NCAA freshmen all-time... Made 3.20 3-pointers per game, which was the seventh best clip in the country... Shot 42.4 percent from 3-point range, 16th in the NCAA, tops among the nation's freshmen and fourth in OSU history... Became the Beavers' 19th 500-point scorer, just the second to do so as a freshman, and first since Casey Bunn in 2006-07... Handed out 141 assists, an Oregon State freshman record... Ranked 16th in the Pac-12 in scoring, 12th in field goal percentage (.447), fifth in assists, first in 3-point field goal percentage (.424), first in 3-point field goals made (112) and ninth in minutes played (34.2)... Led the Beavers to their first NCAA Tournament win since 1995 with a career and game-high 26 points against Middle Tennessee (3/23)... Tied for the second-highest point total in school history in the NCAA Tournament and tied the OSU record for 3-point makes in an NCAA Tournament game (6)... Became just the second Pac-12 player to reach triple digits in 3-pointers when she made her third against Washington State in the semifinals of the Pac-12 Tournament (3/8)... Named to the All-Tournament Team after averaging 19.3 points, 3.7 rebounds and 3.3 assists per game in Seattle... Set the Pac-12 freshman 3-point record against No. 20 Arizona State (3/2)... Became the first OSU freshman to surpass 400 points since 1993 against the Sun Devils... Earned her second Pac-12 Freshman of the Week honor after averaging 14.5 points in OSU's wins over Arizona (2/28) and Arizona State (3/2), going 10-for-21 from the field (.476) and 9-for-17 from long range (.529)... Set a new OSU single-season record for 3-point makes against USC (2/16) with her 76th in the second half... Named Pac-12

SYDNEY WIESE #24

Freshman of the Week after a career game at Oregon (1/11) where she set personal bests in assists (9) and 3-point field goals made (7) and scored 24 points.

CAREER TRANSACTIONS

Selected by the Los Angeles Sparks with the 11th overall pick in the 2017 WNBA Draft.

PERSONAL

Daughter of Patti and Troy Wiese... Mother is a church administrator and father is a sixth-grade teacher and high school girls' basketball coach... Has an older sibling, Christian... Cousin, Brock Entner, played basketball at Baker University in Kansas from 2008-10.





RIQUNA WILLIAMS #2



LOS ANGELES SPARKS



2017 MEDIA GUIDE

RIQUNA WILLIAMS #2



Position: Guard Height: 5'7" Weight: 165

Date of Birth: 05/28/90 College: Miami (FLA) Pro Experience: 4

2016 STATS

2016 SEASON HIGHS

Points	. (
Field Goals	. C
3-Point Field Goals	. (
Free Throws	. C
Offensive Rebounds	. (
Defensive Rebounds	
Total Rebounds	. (
Assists	. (
Steals	
Blocks	. (
Minutes	. C

CAREER HIGHS

Points	51, @ SAN 9/8/13
Field Goals	17, @ SAN 9/8/13
3-Point Field Goals	8, @ SAN 9/8/13
Free Throws	18, @ ATL 7/7/15
Offensive Rebounds	3, 2 Times
Defensive Rebounds	9, vs SEA 9/12/13
Total Rebounds	9, vs SEA 9/12/13
Assists	6, 3 Times
Steals	5, 3 Times
Blocks	
Minutes	39, @ PHO 8/4/15

2016 REGULAR SEASON

Did not play... Suffered a ruptured left Achilles tendon while playing in Dubai during the off-season, and missed the entire season.

CAREER

WNBA: Appeared in 100 games, including 31 starts, all with the Tulsa Shock... Averaged 13.0 ppg, 2.6 rpg, 2.1 apg and 1.36 spg... Made at least 82.4 percent of her free throw attempts in every season... Named Sixth Woman of the Year in 2013, and to the All-Rookie Team in 2012... Set the WNBA record for points in a game with 51 vs. San Antonio on 9/13... Ranks 15th in the WNBA in career free throw percentage (.861)... 2015 (Tulsa): Appeared in 29 games, starting 20... Averaged 15.6 ppg, 3.4 rpg, 2.6 apg and 1.5 spg, while making 34.6 percent of her three-pointers, and 85.0 percent of her free throw attempts... Ranked eighth in the league in scoring, third in made three-pointers, tied for fourth in made free throws. 10th in steals, seventh in steals per game, and 10th in points... 2014 (Tulsa): Appeared in 11 games, starting two... Averaged 6.9 ppg, 1.2 apg, 1.8 rpg, 1.4 spg and 15.8 mpg... Shot 40.6 percent from the field and 93.3 from the free throw line... Scored a season-high 27 points at Phoenix on May 30, she also had four rebounds and three steals... Was sidelined the majority of the season with a knee injury... 2013 (Tulsa): Scored the most points in a single game in WNBA history with 51 in San Antonio on September 8... Appeared in 27 games, starting six... Averaged 15.6 ppg, 2.4 rpg and 1.8 apg... Shot 39.7 percent from the field and 38.1 percent from the three... Shot 90.0 percent free throws, she went 99-110 only missing 11 free throws out of 110... In her career-high 51point performance in San Antonio, set career-highs for field goals made (17), field goals attempted (28), three point field goals made (eight), three point field goals attempted (14) and minutes played (35)...Grabbed a career-high nine defensive and total rebounds vs. Seattle on September 12... Ranked seventh in the league in three point percentage with 38.1 percent... Ranked

fifth in the league in free throw percentage (90.0)... Scored 10 or more points in 18 games and 20 or more points on nine occasions... Named the Western Conference Player of the Week on September 9... Named the WNBA's Sixth Woman of the Year... 2012 (Tulsa): Named to the All-Rookie Team... Scored a career-high 27 points against Los Angeles on June 26... Scored the most points in a quarter of any Shock player with 15 against Phoenix on June 17... Scored the most field goals made with eleven against Los Angeles (June 26) and most field goals attempted with 20 against San Antonio (May 19) of any Shock player...Finished the season ranked 12th in the WNBA in steals per game with 1.6... Ranked third among rookies in both assists (2.1 apg) and steals (1.55 spg), and ranked fourth in scoring (10.5 ppg).

PLAYOFFS

Has appeared in 1 career playoff game coming off the bench 2015 (Tulsa): Scored two points, grabbed two rebounds, handed out one assist and picked up one steal in Game One of the Western Conference Semifinals vs. Phoenix (9/17).

COLLEGE (Miami)

Named first team All-ACC in each of final two seasons and second team All-ACC Tournament as a senior... Finished career averaging 16.4 ppg and 3.4 rebs while shooting 39.6% from the field and 82.2 percent from the free throw line... Was named ACC player of the Week seven times... Scored 27 or more points in eight games during Sophomore year (2009-10)... Led the University of Miami and was second in the ACC with 19.6 ppg during Sophomore year (2009-10)... During Junior year (2010-11) led the ACC and ranked 11th in the nation with 21.7ppg... Is the record holder at Miami for Career Three-Point Field Goals Made 125 (G) and 272 (3FG)... Record holder for Single Season Three-Point FG Made 36(G) and 106(3FG)... Still holds eight Miami school records.



RIQUNA WILLIAMS #2

CAREER TRANSACTIONS

Selected with the fifth pick in the second round (17th overall) by the Tulsa Shock in the 2012 WNBA Draft... Acquired by the Sparks, along with the sixth pick in the 2016 WNBA Draft, from the Dallas Wings in exchange for guard Erin Phillips, the fifth pick in the 2016 WNBA Draft and Los Angeles' 2017 first round selection.

PERSONAL

Born and raised in Pahokee, Fla... Attended Pahokee High School where she was elected team MVP and captain by teammates both junior and senior seasons... Was named first team all-state during senior season... Scored a school record of 55 points against the defending state champions and averaged 32.5 points per game... Has five letters in basketball, flag football and track and field... Named to the Pahokee High School honor roll during senior year... At the University of Miami majored in criminology... Grandmother is Shirley T. Williams and mother is Shirley Ann Williams... Has five siblings. A sister, Rikina Jones and brothers, Ricky Williams, Joshua Jones and Solomon Williams.

CAREER STATISTICS

WNBA REGULAR SEASON

-Field Goals-				-3 Fi	-Free Throws-			-Rebounds-							-Averages-								
Year-Team	GP	GS	MIN	FGM	FGA	PCT	3FGM	3FGA	PCT	FTM	FTA	PCT	OFF	DEF	TOT	AST	STL	BLK	PF	PTS	PPG	RPG	APG
2012-TUL	33	3	671	116	337	.344	38	117	.325	75	91	.824	25	55	80	69	51	9	65	345	10.5	2.4	2.1
2013-TUL	27	6	612	139	350	.397	45	118	.381	99	110	.900	14	50	64	49	27	7	59	422	15.6	2.4	1.8
2014-TUL	11	2	174	28	69	.406	6	27	.222	14	15	.933	5	15	20	13	15	2	16	76	6.9	1.8	1.2
2015-TUL	29	20	813	130	369	.352	56	162	.346	136	160	.850	16	84	100	74	43	15	78	452	15.6	3.4	2.6
Totals	100	31	2270	413	1125	.367	145	424	.342	324	376	.862	60	204	264	205	136	33	218	1295	13.0	2.6	2.1

WNBA PLAYOFFS

				-Fie	eld Go	als-	-3 Fi	eld Go	als-	-Fre	e Thro	ows-	-R	eboun	ds-						-A	verage	es-
Year-Team	GP	GS	MIN	FGM	FGA	PCT	3FGM	3FGA	PCT	FTM	FTA	PCT	OFF	DEF	TOT	AST	STL	BLK	PF	PTS	PPG	RPG	APG
2015-TUL	1	0	16	1	6	.167	0	2	0.0	0	0	0.0	0	2	2	1	1	0	2	2	2.0	2.0	1.0
Totals	1	0	16	1	6	.167	0	2	0.0	0	0	0.0	0	2	2	1	1	0	2	2	2.0	2.0	1.0









2016 ALPHABETICAL ROSTER

#	Name	Pos.	Ht.	Wt.	Birthdate	College/From	Exp.
0	Alana Beard	G/F	6-1	160	5/14/82	Duke	12
10	Evgeniia Belyakova	F	6-0	150	6/27/86	Russia	R
17	Essence Carson	F/G	6-0	163	7/28/86	Rutgers	8
23	Ana Dabovic	G	6-0	157	8/18/89	Serbia	1
28	Jelena Dubljevic	F	6-3	179	5/7/87	Montenegro	R
12	Chelsea Gray	G	5-11	170	10/8/92	Duke	1
7	Sandrine Gruda	F/C	6-4	195	6/25/87	France	4
35	Whitney Knight	G	6-3	156	1/9/3	FGCU	R
42	Jantel Lavender	F/C	6-4	185	11/12/88	Ohio State	5
30	Nneka Ogwumike	F	6-2	174	7/02/90	Stanford	4
3	Candace Parker	F/C	6-4	175	4/19/86	Tennessee	8
20	Kristi Toliver	G	5-7	130	1/27/87	Maryland	6
21	Ann Wauters	С	6-4	193	10/12/80	Belgium	8

BASKETBALL OPERATIONS STAFF

Head Coach
Assistant Coach
Tonya Edwards (Tennessee)
Assistant Coach
Amber Stocks (Cincinnati)
Athletic Trainer
Courtney Watson (California)
Strength-and-Condition Kelly Dormandy (Springfield)
Coach

PRONUNCIATION GUIDE

Alana Beard - Ah-LAY-nah
Evgeniia Belyakova - ZHAYNE-yah Bell-UH-cove-UH
Ana Dabovic - On-A DOB o VHICH
Jelena Dubljevic - Yell-uh-nuh DOOB-luh-vich
Jantel Lavender: JANN-tell
Nneka Ogwumike: NEH-kuh Oh-gwoo-MIH-kay
Ann Wauters: ON Waters

SPARKS 2016 TEAM HIGHS & LOWS

	HIGH	LOW		HIGH	LOW
,	102 at New York 9/7 11 vs. Washington 5/26 4 40 at New York 9/7 75 at Chicago 9/2 61.4% vs. Connecticut 6/2 12 vs. Phoenix 6/3 28 vs. Chicago 7/17 50% (2 times) 25 at Indiana 6/12	62 at Phoenix 9/15 21 at Phoenix 9/15 49 at Los Angeles 5/15 435.0% at Phoenix 9/15 1 at Los Angeles 5/15 10 at Los Angeles 5/15 10% at Los Angeles 5/15 8 (2 times)	FT % OREB DREB Total Rebounds Assists Steals Turnover Blocked Shots Personal Fouls.	100% (3 times) 14 vs. Phoenix 6/3 36 vs. San Antonio 7/20 41 at New York 9/7 28 vs. Chicago 7/17 10 (3 times) 24 at Los Angeles 5/15 9 vs. San Antonio 7/20 23 (4 times)	61.5 % at New York 7/6 1 (2 times) 15 at Dallas 6/16 22 at Indiana 6/1 10 at Phoenix 9/15 3 at Washington 9/9 8 (2 times) 0 (2times) 12 vs. Washington 7/15
FT Att	29 vs. Connecticut 5/28	9 at Connecticut 6/10			

OPPONENTS 2016 TEAM HIGHS & LOWS

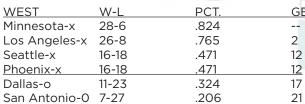
Points, Game 96 (2 times) 51 vs. Washington 7/17 Points, Overtime 13 vs. Washington 5/26 Field Goals Made 41 vs. Minnesota 6/19 20 vs. Washington 7/7 Field Goals Att 85 vs. Connecticut 6/24 60 at San Antonio 7/7 Field Goal % 58.1% vs. Indiana 7/10 29% vs. Washington 7/7 SFG Made 11 (2 times) 1 at Atlanta 7/6 3FG Att 26 vs. Connecticut 6/24 7 at Minnesota 8/28 3FG % 69.2% vs. Chicago 7/17 FT Made 27 at Indiana 6/12 5 vs. Washington 7/18 FT Att 30 at Indiana 6/12 7 vs. Washington 7/18	Total Rebounds 45 at San Antonio 6/14 22 vs. Connecticut 5/28	3





2016 GAME-BY-GAME RESULTS (26-8)

NO.	DATE	OPPONENT	W-L	SCORE	HOME	ROAD	TOTAL	LAS HIGH PTS	OPP. HIGH PTS	ATTEND.
1	5/15	SEATTLE	W	96- 66	1-0	0-0	1-0	Parker-34	Stewart-23	10,591
2	5/20	@Washington	W	97- 67	1-0	1-0	2-0	Toliver-19	Meesseman-13	7,807
3	5/21	@New York	W	79- 72(OT)	1-0	2-0	3-0	Ogwumike-25	Charles-17	9,417
4	5/24	@Chicago	W	93- 80	1-0	3-0	4-0	Parker-26	Faulkner-17	5,554
5	5/26	@Connecticut	W	77- 72	1-0	4-0	5-0	Parker-22	J. Thomas-17	4,766
6	6/2	SAN ANTONIO	W	68- 61	2-0	4-0	6-0	Ogwumike-21	McBride-20	8,341
7	6/4	@San Antonio	W	74- 61	2-0	5-0	7-0	Parker-15	Jefferson-18	5,403
8	6/7	NEW YORK	W	100- 77	3-0	5-0	8-0	Lavender-22	Zellous-12	7,103
9	6/11	@Dallas	W	97- 73	3-0	6-0	9-0	Ogwumike-32	Sims-18	5,061
10	6/14	CHICAGO	W	98- 85	4-0	6-0	10-0	Ogwumike-27	Pondexter-20	7,348
11	6/17	PHOENIX	W	77- 71	5-0	6-0	11-0	Parker-24	Dupree-16	8,964
12	6/21	MINNESOTA	L A	69- 72	5-1	6-0	11-1	Toliver-20	Augustus-13	9,112
13	6/24	@Minnesota	W	94-76	5-1	7-0	12-1	Toliver-25	Moore-28	13,003
14	6/26	CONNECTICUT	W	80- 73	6-1	7-0	13-1	Ogwumike-27	Ogwumike-16	9,441
15	6/28	DALLAS	W	89- 84	7-1	7-0	14-1	Parker-31	Diggins-29	7,823
16	6/30	ATLANTA	W	84- 75	8-1	7-0	15-1	Ogwumike-38	Hayes-32	10,215
17	7/3	NEW YORK	W	77- 67	9-1	7-0	16-1	Ogwumike-22	Charles-27	10,003
18	7/6	INDIANA	W	94-88	10-1	7-0	17-1	Ogwumike-23	Mitchell-20	8,224
19	7/10	WASHINGTON	W	93- 82	11-1	7-0	18-1	Parker-26	Meesseman-24	19,076
20	7/13	@Chicago	W	77- 67	11-1	8-0	19-1	Ogwumike-20	Delle Donne-15	16,444
21	7/15	@Connecticut	W	98-92(OT)	11-1	9-0	20-1	Lavender-25	A. Thomas-17	6,430
22	7/17	@Atlanta	L	74- 91	11-1	9-1	20-2	Ogwumike-26	McCoughtry-17 Clarendon-17	7,551
23	7/19	@Indiana	L	82- 92	11-1	9-2	20-3	Toliver-18	Catchings-23	7,269
24	7/22	@Washington	W	95- 75	11-1	10-2	21-3	Ogwumike-24	Meesseman-16	5,455
25	8/26	@Seattle	L	72- 79	11-1	10-3	21-4	Ogwumike-28	Langhorne-16	9,481
26	8/28	@Phoenix	L	66- 70	11-1	10-4	21-5	Parker-25	Taurasi-26	11,905
27	9/1	@San Antonio	W	70- 61	11-1	11-4	22-5	Toliver-21	Appel-Marinelli-	12 3,992
28	9/2	@Dallas	W	87- 79	11-1	12-4	23-5	Ogwumike-28	Sims-26	5,176
29	9/4	INDIANA	W	88- 81	12-1	12-4	24-5	Ogwumike-21	Wheeler-20	11,332
30	9/6	MINNESOTA	L A	74- 77	12-2	12-4	24-6	Gray-20	Fowles-21	7,224
31	9/8	ATLANTA	L	81- 86	12-3	12-4	24-7	Parker-16 Gray-16	McCoughtry-32	6,152
								Carson-16		
32	9/11	@Seattle	L	60- 78	12-3	12-5	24-8	Parker-20	Stewart-20	9,348
33	9/13	PHOENIX	W	90- 85	13-3	12-5	25-8	Ogwumike-24	Bonner-20	9,371
34	9/16	SAN ANTONIO	W	71- 65	14-3	12-5	26-8	Ogwumike-17	Jefferson-18	13,519
WES ⁻	Γ	W-L	PCT.	GB						
Minne	esota-x	28-6	.824							
	ngeles-x		.765	2						
Soatt	_	16-19	471	12						







2016 LOS ANGELES SPARKS REGULAR SEASON CUME. STATS (26-8)

			-FI	ELD GO	ALS-	-3-	POINT	FG	-FR	EE TH	ROWS-	P	REBOUN	IDS								
PLAYER	G GS	MIN	FG	FGA	PCT	FG	FGA	PCT	FT	FTA	PCT	OFF	DEF	TOT	AST	PF	DQ	STL	TO	BLK	PTS	AVG
Ogwumike	33 33	1043	244	367	.665	16	26	.615	146	168	.869	77	222	299	101	113	0	42	70	39	650	19.7
Parker	34 34	1046	190	430	.442	42	110	.382	99	140	.707	33	217	250	166	74	1	47	98	33	521	15.3
Toliver	33 33	1060	142	333	.426	81	191	.424	72	81	.889	12	73	85	122	58	0	28	45	2	437	13.2
Lavender	34 0	659	150	279	.538	0	1	.000	28	41	.683	37	87	124	44	42	0	10	40	17	328	9.6
Carson	34 34	791	102	227	.449	23	64	.359	49	55	.891	12	56	68	52	46	0	37	42	8	276	8.1
Beard	34 34	997	100	214	.467	13	38	.342	27	39	.692	31	80	111	73	96	0	59	43	20	240	7.1
Gray	33 1	540	71	157	.452	14	46	.304	39	50	.780	8	50	58	71	38	0	16	40	4	195	5.9
Dabovic	22 0	236	20	54	.370	3	19	.158	22	29	.759	6	11	17	29	37	0	13	19	0	65	3.0
Belyakova	20 0	238	16	54	.296	5	28	.179	7	16	.438	2	13	15	15	24	0	13	8	1	44	2.2
Dubljevic	15 0	79	9	22	.409	1	3	.333	3	3	1.000	2	11	13	7	10	0	1	7	1	22	1.5
Wauters	21 1	97	12	22	.545	0	0		6	8	.750	4	19	23	9	12	0	4	7	2	30	1.4
Gruda	7 0	37	3	9	.333	0	0		1	1	1.000	2	2	4	2	6	0	1	1	1	7	1.0
Knight	7 0	27	2	10	.200	2	7	.286	0	0		1	2	3	1	3	0	2	2	2	6	0.9
SPARKS	34 -	6850	1061	2178	.487	200	533	.375	499	631	.791	227	843	1070	692	559	1	273	463	130	2821	83.0
OPPONENTS	34 -	6850	976	2256	.433	174	570	.305	454	583	.779	309	793	1102	569	622	5	249	483	90	2580	75.9

	\$	SINGI	LE-G	AME	HIG	HS				AVERA	GE PER	GAME -			-CAREER	HIGHS	(C=SE	т, т=т	IED TH	IS SEA	SON) -
PLAYER	MIN	REB	AST	ST	TO	ВL	PTS	MIN	REB	AST	STL	TO	BLK	PTS	FG	FGA	FT	FTA	REB	AST	PTS
Ogwumike	38	15	8	3	6	5	38	31.6	9.1	3.1	1.27	2.1	1.18	19.7	13C	21	14	15	20	8T	38C
Parker	38	13	9	3	6	3	34	30.8	7.4	4.9	1.38	2.9	0.97	15.3	15	28	14	17	20	10	40
Toliver	40	8	10	3	4	1	25	32.1	2.6	3.7	0.85	1.4	0.06	13.2	15	24	14	14	9	10C	43
Lavender	39	10	3	1	4	3	25	19.4	3.6	1.3	0.29	1.2	0.50	9.6	11T	22	8	8	13	5	25T
Carson	36	6	5	4	4	1	17	23.3	2.0	1.5	1.09	1.2	0.24	8.1	11	21	8	10	11	7	28
Beard	37	9	7	5	3	3	12	29.3	3.3	2.1	1.74	1.3	0.59	7.1	13	24	11	13	10	10	33
Gray	37	6	8	3	5	1	23	16.4	1.8	2.2	0.48	1.2	0.12	5.9	8C	11	6C	7C	9	8C	23C
Dabovic	21	2	5	3	3	0	10	10.7	0.8	1.3	0.59	0.9	0.00	3.0	8	15	5	6T	5	8	18
Belyakova	25	5	3	4	2	1	12	11.9	0.8	0.8	0.65	0.4	0.05	2.2	5C	12C	2C	4 C	5C	3C	12C
Dubljevic	14	5	2	1	2	1	7	5.3	0.9	0.5	0.07	0.5	0.07	1.5	3C	4C	2C	2C	5C	2C	7C
Wauters	11	3	3	1	2	1	8	4.6	1.1	0.4	0.19	0.3	0.10	1.4	10	19	8	10	15	8	24
Gruda	14	2	1	1	1	1	5	5.3	0.6	0.3	0.14	0.1	0.14	1.0	12	21	9	12	12	4	24
Knight	8	1	1	2	1	2	3	3.8	0.4	0.1	0.29	0.3	0.29	0.9	1C	4	0T	OT	1T	1т	3C
SPARKS	225	46	30	18	23	8	100	201.5	31.5	20.4	8.03	13.6	3.82	83.0	43	97	40	51	55	31	105
OPPONENTS	225	54	24	13	26	6	92	201.5	32.4	16.7	7.32	14.2	2.65	75.9	44	93	42	56	55	30	114

presented by



Life Insurance Company





HOME GAMES (14-3)

			=:														
			Field G	oals	3FG	S	Free-th	rows		Rebo	unds						
PLAYER	GP-GS	MIN	FGM-FGA	FG%	FGM-FGA	FG%	FTM-FTA	FT%	OFF	DEF	TOT/AVG	AST	PF-DQ	STL	TO	BLK	PTS
Ogwumike, N	17-17	532:53:00	127-194	0.655	6-14	0.429	73-87	0.839	34	105	139/8.2	54	59-0	19	35	21	333
Parker, C	17-17	515:17:00	100-219	0.457	18-53	0.34	54-77	0.701	19	94	113/6.6	80	38-1	25	44	17	272,
Toliver, K	17-17	537:22:00	68-169	0.402	38-94	0.404	32-37	0.865	6	33	39/2.3	60	28-0	15	22	2	206
Carson, E	17-17	442:18:00	62-121	0.512	15-34	0.441	28-31	0.903	7	27	34/2.0	33	21-0	23	19	3	167,
Lavender, J	17-0	313:12:00	65-124	0.524	0-0	0	18-24	0.75	22	41	63/3.7	22	24-0	6	21	5	148
Gray, C	16-0	296:16:00	47-96	0.49	11-29	0.379	26-35	0.743	6	25	31/1.9	41	21-0	8	18	4	131,
Beard, A	17-17	512:58:00	52-111	0.468	4-18	0.222	12-22	0.545	17	44	61/3.6	38	48-0	27	20	5	120
Dabovic, A	13-0	114:16:00	9-25	0.36	1-10	0.1	11-13	0.846	2	4	6/0.5	14	19-0	5	6	0	30/
Gruda, S	5-0	24:50:00	3-7	0.429	0-0	0	1-1	1	2	2	4/0.8	1	3-0	0	1	1	7/
Dubljevic, J	6-0	26:55:00	3-5	0.6	0-1	0	0-0	0	1	3	4/0.7	2	5-0	1	2	0	6/
Wauters, A	9-0	27:29:00	3-6	0.5	0-0	0	1-2	0.5	2	4	6/0.7	3	6-0	2	1	0	7/0
Belyakova, E	6-0	46:12:00	0-4	0	0-4	0	2-2	1	1	0	1/0.2	2	6-0	2	2	0	2/0
Knight, W	2-0	10:07	0-3	0	0-2	0	0-0	0	0	1	1/0.5	0	1-0	2	0	0	0/0
SPARKS	17-85	3400:00:00	539-1084	0.497	93-259	0.359	258-331	0.779	119	383	619/36.4	350	279-1	135	212	58	1429
OPPONENTS	17-85	3400:00:00	490-1110	0.441	83-267	0.311	232-287	0.808	159	392	674/39.6	287	322-2	123	247	44	1295

AWAY GAMES (12-5)

Field Goals									Rebo	unds							
PLAYER	GP-GS	MIN	FGM-FGA	FG%	FGM-FGA	FG%	FTM-FTA	FT%	OFF	DEF	TOT/AVG	AST	PF-DQ	STL	TO	BLK	PTS/AVG
Ogwumike, N	16-16	510:27:00	117-173	0.676	10-12	0.833	73-81	0.901	43	117	160/10.0	47	54-0	23	35	18	317/19.8
Parker, C	17-17	530:54:00	90-211	0.427	24-57	0.421	45-63	0.714	14	123	137/8.1	86	36-0	22	54	16	249/14.6
Toliver, K	16-16	522:33:00	74-164	0.451	43-97	0.443	40-44	0.909	6	40	46/2.9	62	30-0	13	23	0	231/14.4
Lavender, J	17-0	345:44:00	85-155	0.548	0-1	0	10-17	0.588	15	46	61/3.6	22	18-0	4	19	12	180/10.6
Beard, A	17-17	483:53:00	48-103	0.466	9-20	0.45	15-17	0.882	14	36	50/2.9	35	48-0	32	23	15	120/7.1
Carson, E	17-17	348:49:00	40-106	0.377	8-30	0.267	21-24	0.875	5	29	34/2.0	19	25-0	14	23	5	109/6.4
Dabovic, A	9-0	121:50:00	11-29	0.379	2-9	0.222	11-16	0.688	4	7	11/1.2	15	18-0	8	13	0	35/3.9
Gray, C	17-1	243:52:00	24-61	0.393	3-17	0.176	13-15	0.867	2	25	27/1.6	30	17-0	8	22	0	64/3.8
Belyakova, E	14-0	191:27:00	16-50	0.32	5-24	0.208	5-14	0.357	1	13	14/1.0	13	18-0	11	6	1	42/3.0
Wauters, A	12-1	69:46:00	9-16	0.563	0-0	0	5-6	0.833	2	15	17/1.4	6	6-0	2	6	2	23/1.9
Dubljevic, J	9-0	51:59:00	6-17	0.353	1-2	0.5	3-3	1	1	8	9/1.0	5	5-0	0	5	1	16/1.8
Knight, W	5-0	16:40	2-7	0.286	2-5	0.4	0-0	0	1	1	2/0.4	1	2-0	0	2	2	6/1.2
Gruda, S	2-0	12:07	0-2	0	0-0	0	0-0	0	0	0	0/0.0	1	3-0	1	0	0	0/0.0
SPARKS	17-85	3450:00:00	522-1094	0.477	107-274	0.391	241-300	0.803	108	460	683/40.2	342	280-0	138	251	72	1392/81.9
OPPONENTS	17-85	3450:00:00	486-1146	0.424	91-303	0.3	222-296	0.75	150	401	682/40.1	282	300-3	126	236	46	1285/75.6





2016 RECORD BREAKDOWN

	OVERALL	HOME	ROAD	ОТ
	26-8	14-3	12-5	2-0
WESTERN	l 11-5	6-2	5-3	0-0
EASTERN	15-3	8-1	7-2	2-0
STREAKS	Won 2	Won 2	Lost 1	Won 2

WESTERN CONFERENCE (11-5)

	HOME	ROAD	TOTAL
WEST	W-L	W-L	W-L
Dallas	1-0	2-0	3-0
Minnesota	0-2	1-0	1-2
Phoenix	2-0	0-1	2-1
San Antonio	2-0	2-0	4-0
Seattle	1-0	0-2	1-2
TOTAL	6-2	5-3	11-5

EASTERN CONFERENCE (15-3)

	HOME	ROAD	TOTAL
EAST	W-L	W-L	W-L
Atlanta	1-1	0-1	1-2
Chicago	1-0	2-0	3-0
Connecticut	1-0	2-0	3-0
Indiana	2-0	0-1	2-1
New York	2-0	1-0	3-0
Washington	1-0	2-0	3-0
TOTAL	8-1	7-2	15-3

SPARKS RECORD BY MONTH

May	JUNE	preductied by	AUGUST	SEPTEMBER
HOME 1-0	7-1	3-0	0-0	3-2
ROAD 4-0	3-0	3-2	0-2	<u>2-1</u>
TOTAL 5-0	10-1	6-2	0-2	5-3

.....7 (6/26/16 - 9/4/16) Home: Road: Longest Losing Streak: 3 (9/6/16 - 9/11/16) Home:

Largest Margin of Victory: 30 (96-66) vs. Seattle, 5/16/16 Largest Margin of Defeat: 18 (60-78) at Seattle, 9/11/16

..... 32 vs. New York, 6/7/16 Largest Lead: Largest Deficit: Largest Comeback: 22 vs. Dallas, 6/28/16 7 vs. Minnesota, 6/21/16

Largest Blown Lead:





2016 LOS ANGELES SPARKS INDIVIDUAL SEASON HIGHS

											_
		FIELD	FREE		REBOUNDS -					BLOCKED	
PLAYER	MINUTES	GOALS	THROWS	OFFENSIVE	DEFENSIVE	TOTAL	ASSISTS	STEALS	TURNOVERS	SHOTS	POINTS
ALANA	37	5 (2)	4 (2)	3 (2)	6	9	7	5	3 (5)	3	12 (2)
BEARD	JUN. 21	JUL. 6	JUN. 26	SEP. 1	SEP. 1	SEP. 1	JUN. 24	MAY. 20	AUG. 28	JUL. 17	JUN. 4
	vs Minn.	vs Ind.	vs Conn.	at S.A.	at S.A.	at S.A.	at Minn.	at Wash.	at Phoe.	at Atl.	at S.A.
EVGENIYA	25C	5C	2C(2)	1C(2)	5C	5C	3C(2)	4C	2C(2)	1C	12C
BELYAKOVA	JUL. 22	JUL. 22	SEP. 4	SEP. 16	MAY. 20	MAY. 20	JUL. 22	MAY. 20	AUG. 26	AUG. 28	JUL. 22
	at Wash.	at Wash.	vs Ind.	vs S.A.	at Wash.	at Wash.	at Wash.	at Wash.	at Sea.	at Phoe.	at Wash.
ESSENCE	36	6 (3)	6	2 (4)	5	6	5	4	4	1 (8)	17
CARSON	JUN. 28	SEP. 8	JUN. 30	SEP. 4	JUL. 10	JUN. 2	JUL. 3	JUL. 3	JUL. 17	SEP. 8	JUN. 28
	vs Dal.	vs Atl.	vs Atl.	vs Ind.	vs Wash.	vs S.A.	vs N.Y.	vs N.Y.	at Atl.	vs Atl.	vs Dal.
ANA	21	3	4	2	2	2 (5)	5 (3)	3	3	0	10
DABOVIC	SEP. 11	MAY. 20	SEP. 2	JUN. 11	MAY. 26	SEP. 4	SEP. 8	MAY. 20	JUN. 11	U	SEP. 2
DADOVIC	at Sea.	at Wash.	at Dal.	at Dal.	at Conn.	vs Ind.	vs Atl.	at Wash.	at Dal.		at Dal.
					7711						
JELENA	14C	3C	2C	1C(2)	5C	5C	2C	1C	2C	1C	7C
DUBLJEVIC	JUN. 24	JUN. 7	MAY. 20	JUN. 11	JUN. 24	JUN. 24	JUN. 24	JUN. 7	JUN. 24	JUN. 24	MAY. 20
	at Minn.	vs N.Y.	at Wash.	at Dal.	at Minn.	at Minn.	at Minn.	vs N.Y.	at Minn.	at Minn.	at Wash.
CHELSEA	37C	8C	6C	1 (8)	5	6	8C	3T	5	1 (4)	23C
GRAY	SEP. 11	SEP. 13	SEP. 6	SEP. 6	JUN. 7	JUN. 7	JUL. 6	JUN. 11	SEP. 16	JUL. 3	SEP. 13
	at Sea.	vs Phoe.	vs Minn.	vs Minn.	vs N.Y.	vs N.Y.	vs Ind.	at Dal.	vs S.A.	vs N.Y.	vs Phoe.
SANDRINE	14	2	1	2	2	2 (2)	1 (2)	1	1	1	5
GRUDA	SEP. 8	SEP. 8	SEP. 8	SEP. 8	SEP. 4	SEP. 8	SEP. 8	SEP. 11	SEP. 8	SEP. 13	SEP. 8
	vs Atl.	vs Atl.	vs Atl.	vs Atl.	vs Ind.	vs Atl.	vs Atl.	at Sea.	vs Atl.	vs Phoe.	vs Atl.
WHITNEY	8C	1C(2)	ОТ	1C	1T(2)	1T(3)	1T	2C	1C(2)	2C	3C(2)
KNIGHT	JUN. 7	JUL. 22	01	JUL. 22	JUN. 11	JUL. 22	JUN. 11	JUN. 7	JUL. 22	JUN. 11	JUL. 22
11112 0111	vs N.Y.	at Wash.		at Wash.	at Dal.	at Wash.	at Dal.	vs N.Y.	at Wash.	at Dal.	at Wash.
JANTEL	39	11T	4	4 (2)	7	10	3 (5)	1 (10)	4	3	25T
LAVENDER	JUL. 15	JUL. 15	SEP. 16	SEP. 16	JUL. 15	JUL. 15	SEP. 16	SEP. 16	SEP. 16	SEP. 2	JUL. 15
	at Conn.	at Conn.	vs S.A.	vs S.A.	at Conn.	at Conn.	vs S.A.	vs S.A.	vs S.A.	at Dal.	at Conn.
NNEKA	38 (2)	13C	12	6 (2)	14T	15 (2)	8T	3 (3)	6 (2)	5C	38C
OGWUMIKE	SEP. 6	JUN. 30	JUN. 30	JUL. 19	JUL. 3	JUL. 3	SEP. 4	SEP. 6	SEP. 16	JUN. 30	JUN. 30
	vs Minn.	vs Atl.	vs Atl.	at Ind.	vs N.Y.	vs N.Y.	vs Ind.	vs Minn.	vs S.A.	vs Atl.	vs Atl.
CANDACE	38	12 (2)	12	5	13	13 (2)	9 (2)	3 (3)	6 (3)	3 (2)	34
PARKER	MAY. 21	JUN. 28	MAY. 24	JUN. 28	AUG. 28	AUG. 28	JUL. 13	AUG. 28	AUG. 28	SEP. 1	MAY. 15
	at N.Y.	vs Dal.	at Chi.	vs Dal.	at Phoe.	at Phoe.	at Chi.	at Phoe.	at Phoe.	at S.A.	vs Sea.
KRISTI	40	9	8	2 (3)	6 (2)	8	10C	3	4 (2)	1 (2)	25
TOLIVER	JUL. 15	JUN. 24	SEP. 2	JUN. 28	AUG. 26	JUN. 26	MAY. 24	JUN. 14	SEP. 1	SEP. 4	JUN. 24
	at Conn.	at Minn.	at Dal.	vs Dal.	at Sea.	vs Conn.	at Chi.	vs Chi.	at S.A.	vs Ind.	at Minn.
7.111	1.1	2 (2)	0 (0)	1 (1)	2 (0)	2 (0)		1 (4)	2	1 (0)	0
ANN	11	3 (3)	2 (2)	1 (4)	3 (2)	3 (2)	3 MAY. 24	1 (4)	2	1 (2)	8 TITT 22
WAUTERS	JUL. 22 at Wash.	JUL. 22 at Wash.	JUL. 22 at Wash.	JUL. 22 at Wash.	SEP. 8 vs Atl.	SEP. 8 vs Atl.	at Chi.	SEP. 16 vs S.A.	AUG. 28 at Phoe.	JUL. 15 at Conn.	JUL. 22 at Wash.
	ac wasii.	ac wasii.	ac maoii.	ac wabii.	A 0 130T *	VO 1101.	ac oni.	VU U.M.	ac 1110c.	ac comm.	ac wasii.
SPARKS	225 (2)	41	26	12 (2)	36	46	30	18	23 (2)	8 (3)	100
High Games	JUL. 15	JUN. 7	MAY. 24	JUL. 19	MAY. 21	MAY. 21	JUN. 7	MAY. 20	SEP. 16	SEP. 2	JUN. 7
	at Conn.	vs N.Y.	at Chi.	at Ind.	at N.Y.	at N.Y.	vs N.Y.	at Wash.	vs S.A.	at Dal.	vs N.Y.

 $[\]mbox{\ensuremath{\mbox{"C"}}}$ indicates a new career-high, $\mbox{\ensuremath{\mbox{"T"}}}$ a tied career-high.

Numbers in parentheses indicate the number of games in which a player or team has reached a given total (if more than one).





2016 INDIVIDUAL SINGLE-GAME HIGHS

POINTS

LAS: 38, Nneka Ogwumike vs ATL, 6/30 OPP: 32 Tiffany Hayes vs ATL, 6/30 Angel McCoughtry vs ATL, 9/8

POINTS - OT

25 Jantel Lavender @ CON, 7/15 LAS: OPP: 17 Tina Charles @ NYL. 5/21 Alyssa Thomas @ CON, 7/15

POINTS - HALF

LAS: 25 Candace Parker vs DAL, 6/28

OPP: 19, 2 times

FIELD GOALS MADE

LAS: 13 Nneka Ogwumike vs ATL, 6/30 OPP: 12 Skylar Diggins-Smith vs DAL, 6/28

FIELD GOALS ATTEMPTED

LAS: 25 Candace Parker @ DAL, 6/28 OPP: 25 Angel McCoughtry vs ATL, 9/8

3PT FIELD GOALS MADE

7 Kristi Toliver @ MIN, 6/24 LAS: OPP: 6 Maya Moore @ MIN, 6/24

3PT FIELD GOALS ATTEMPTED

11 Kristi Toliver @ MIN. 6/24 12 Maya Moore @ MIN, 6/24

FREE THROWS MADE

LAS: 12 Nneka Ogwumike vs ATL, 6/30 Candace Parker @ CHI, 5/24

OPP: 9 Angel McCoughtry vs. ATL, 9/8 FREE THROWS ATTEMPTED

14 Nneka Ogwumike vs ATL, 6/30 Candace Parker @ CHI, 5/24 OPP: 10 Angel McCoughtry vs. ATL, 9/8

TOTAL REBOUNDS

LAS: 15 Nneka Ogwumike @ NYL, 5/21 Nneka Ogwumike vs NYL, 7/3

16 Tina Charles @ NYL, 5/21

Brittney Griner vs PHO, 9/13

OFFENSIVE REBOUNDS

6, Nneka Ogwumike @ NYL, 5/21 Nneka Ogwumike @ IND, 7/19

OPP: 9 Chiney Ogwumike @ CON, 7/15

DEFENSIVE REBOUNDS 14. 2 times

OPP: 14 Tina Charles @ NYL, 5/21

ASSISTS

LAS:

10 Kristi Toliver @ CHI, 5/24 LAS: OPP: 10 Jamierra Faulkner @ CHI, 5/24

BLOCKED SHOTS

LAS: 5 Nneka Ogwumike vs ATL, 6/30

4 Kiah Stokes @ NYL, 5/21

STEALS

5 Alana Beard @ WSH, 5/20 LAS: OPP: 5 Jewell Loyd @ SEA, 8/26

MINUTES

LAS: 40 Kristi Toliver @ CON, 7/15 OPP: 41 Jasmine Thomas @ CON, 7/15

2016 QUARTER-BY-QUARTER SCORING AVERAGES

	1ST	2ND	1ST H	3RD	4TH	2ND H	ОТ	OVERALL
Sparks	20.6	19.5	40.1	21.3	22.0	42.1	13.5	83.0
TOTAL	699	663	1362	724	748	1433	27	2821
Opponents	19.4	18.4	37.8	18.6	19.1	37.7	7.0	75.9
TOTALS	660	624	1284	632	650	1282	14	2580





2016 TEAM LEADERS (INCLUDES TIES)

PLAYER	SCORING	REBOUNDING	ASSISTS	STEALS	BLOCKS	MINUTES
Beard	0	1	3	13	8	3
Belyakova	0	0	0	2	0	0
Carson	1	O	0	7	4	1
Dabovic	0	0	2	1	0	0
Dubljevic	0	0	0	0	1	0
Gray	2	0	3	2	2	1
Gruda	0	0	0	0	1	0
Lavender	2	2	1	1	8	0
Ogwumike	16	23	4	10	13	12
Parker	9	10	18	9	14	8
Toliver	5	2	9	2	2	14
Wauters	0	0	0	1	2	0

2016 DOUBLE FIGURE GAMES

PLAYER	10+ PT	S 15+ P	TS 20+ F	PTS 30+ PTS	5+ REE	3S 10+ REBS	5+ AST	S 10+ ASTS	DBL-DBL
Beard	6	0	0	0	11	0	3	0	0
Belyakova	1	0	0	0	1	0	0	0	0
Carson	11	4	0	0	3	0	1	0	0
Dabovic	1	0	0	0	0	0	3	0	0
Dubljevic	0	0	0	0	_1	0	0	0	0
Gray	7	3	2	0	2	0	6	0	0
Gruda	0	0	0	0	0	0	0	0	0
Lavender	17	6	3	0	9	1	0	0	1
Ogwumike	29	24	16	2	29	16	3	0	16
Parker	24	18	9	2	28	8	20	0	5
Toliver	23	13	5	0	4	0	8	1	1
Wauters	0	0	0	0	0	0	0	0	0

2016 INJURY MISSED GAMES

PLAYER INJURY/ILLNESS GAMES MISSED RECORD

Jelena Dubjlevic Right Foot 4 (7/3-7/6; 7/19-7/22) 3-1

Evgeniia Belyakova Broken Finger 13 (6/2 - 7/6) 12-1

SPARKS TEAM TOTAL: 17

2016 STARTING LINEUPS (2) MOST RECENT LISTED FIRST


GUARD	GUARD	FORWARD	FORWARD	CENTER	RECORD
Toliver	Beard	Ogwumike	Carson	Parker	26-7 (.788)
Gray	Beard	Parker	Carson	Wauters	0-1 (.000)







2016 LOS ANGELES SPARKS REGULAR SEASON CUME. STATS



Seated (L-R): Kristi Toliver, Chelsea Gray, Evgeniia Belyakova, Jelena Dubljevic, Essence Carson, Ana Dabovic, Alana Beard:

Standing (L-R): Jantel Lavender, Ann Wauters. Michael Fischer, Amber Stocks, Penny Toler, Brian Agler, Tonya Edwards, Candace Parker, Sandrine Gruda, Nneka Ogwumike

				-Fie	eld Go	als-	-3 Fi	eld Go	als-	-Fre	e Thr	ows-	-Re	eboun	ds-						-A	verag	es-
PLAYER	GP	GS	MIN	FGM	FGA	PCT	3FGM	3FGA	PCT	FTM	FTA	PCT	OFF	DEF	TOT	AST	STL	BLK	PF	PTS	PPG	RPG	APG
Ogwumike, N	33	33	1043	244	367	.665	16	26	.615	146	168	.869	77	222	299	101	42	39	113	650	19.7	9.1	3.1
Parker, C	34	34	1046	190	430	.442	42	110	.382	99	140	.707	33	217	250	166	47	33	74	521	15.3	7.4	4.9
Toliver, K	33	33	1060	142	333	.426	91	191	.424	72	81	.889	12	73	85	122	28	2	58	437	13.2	2.6	3.7
Lavender, J	34	0	659	150	279	.538	0	1	0.00	28	41	.683	37	87	124	44	10	17	42	328	9.6	3.6	1.3
Carson, E	34	34	791	102	227	.449	23	64	.359	49	55	.891	12	56	68	52	37	8	46	276	8.1	2.0	1.5
Beard, A	34	34	997	100	214	.467	13	38	.342	27	39	.692	31	80	111	73	59	20	96	240	7.1	3.3	2.1
Gray, C	33	1	540	71	157	.452	14	46	.304	39	50	.780	8	50	58	16	16	4	38	195	5.9	1.8	2.2
Dabovic, A	22	0	236	20	54	.370	3	19	.158	22	29	.759	6	11	17	29	13	0	37	65	3.0	8.0	1.3
Belyakova, E	20	0	238	16	54	.296	5	28	.179	7	16	.438	2	13	15	15	13	1	24	44	2.2	8.0	8.0
Dubljevic, J	15	0	79	9	22	.409	1	3	.333	3	3	1.00	2	11	13	7	1	1	10	22	1.5	0.9	0.5
Wauters, A	21	1	97	12	22	.545	Ο	0	0.00	6	8	.750	4	19	23	9	4	2	12	30	1.4	1.1	0.4
Gruda, S	7	0	37	3	9	.333	Ο	0	0.00	1	1	1.00	2	2	4	2	1	1	6	7	1.0	0.6	0.3
Knight, W	7	0	27	2	10	.200	2	7	.286	0	0	0.00	1	2	3	1	2	2	3	6	0.9	0.4	0.1
SPARKS	34	170	6850	1061	2178	.487	200	533	.375	499	631	.791	227	843	1302	692	273	130	559	2821	83.0	38.3	4.1
OPPONENTS	34	170	6850	976	2256	.433	174	570	.305	454	583	.779	309	793	1356	569	249	90	622	2580	75.9	39.9	3.3





2016 LOS ANGELES SPARKS GAME-BY-GAME RESULTS (28-6)

_							
NO.	DATE	OPPONENT	W-L	SCORE	HOME	ROAD	TOTAL
1	5/15	SEATTLE	W	96- 66	1-0	0-0	1-0
2	5/20	@Washington	W	97- 67	1-0	1-0	2-0
3	5/21	@New York	W	79- 72(OT)	1-0	2-0	3-0
4	5/24	@Chicago	W	93-80	1-0	3-0	4-0
5	5/26	@Connecticut	W	77- 72	1-0	4-0	5-0
6	6/2	SAN ANTONIO	W	68- 61	2-0	4-0	6-0
7	6/4	@San Antonio	W	74- 61	2-0	5-0	7-0
8	6/7	NEW YORK	W	100- 77	3-0	5-0	8-0
9	6/11	@Dallas	W	97- 73	3-0	6-0	9-0
10	6/14	CHICAGO	W	98- 85	4-0	6-0	10-0
11	6/17	PHOENIX	W	77- 71	5-0	6-0	11-0
12	6/21	MINNESOTA	L	69- 72	5-1	6-0	11-1
13	6/24	@Minnesota	W	94- 76	5-1	7-0	12-1
14	6/26	CONNECTICUT	W	80- 73	6-1	7-0	13-1
15	6/28	DALLAS	W	89-84	7-1	7-0	14-1
16	6/30	ATLANTA	W	84- 75	8-1	7-0	15-1
17	7/3	NEW YORK	W	77- 67	9-1	7-0	16-1
18	7/6	INDIANA	W	94-88	10-1	7-0	17-1
19	7/10	WASHINGTON	W	93-82	11-1	7-0	18-1
20	7/13	@Chicago	W	77- 67	11-1	8-0	19-1
21	7/15	@Connecticut	W	98- 92(OT)	11-1	9-0	20-1
22	7/17	@Atlanta	L	74- 91	11-1	9-1	20-2
23	7/19	@Indiana	L	82- 92	11-1	9-2	20-3
24	7/22	@Washington	W	95- 75	11-1	10-2	21-3
25	8/26	@Seattle	L	72- 79	11-1	10-3	21-4
26	8/28	@Phoenix	L	66- 70	11-1	10-4	21-5
27	9/1	@San Antonio	W	70- 61	11-1	11-4	22-5
28	9/2	@Dallas	W	87- 79	11-1	12-4	23-5
29	9/4	INDIANA	W	88- 81	12-1	12-4	24-5
30	9/6	MINNESOTA	L	74- 77	12-2	12-4	24-6
31	9/8	ATLANTA	L	81-86	12-3	12-4	24-7
32	9/11	@Seattle	L	60- 78	12-3	12-5	24-8
33	9/13	PHOENIX	W	90-85	13-3	12-5	25-8
34	9/16	SAN ANTONIO	W	71- 65	14-3	12-5	26-8
	•						

presented by

WEST	W-L	PCT.	<u>GB</u>
Minnesota-x	28-6	.824	
Los Angeles-x	26-8	.765	2
Seattle-x	16-18	.471	12
Phoenix-x	16-18	.471	12
Dallas-o	11-23	.324	17
San Antonio-0	7-27	.206	21









Seated (L-R): Temeka Johnson, Kristi Toliver, Ana Dabovic, Alana Beard, Farhiya Abdi, Crystal Bradford, Erin Phillips; Standing (L-R): Steve Smith, Brian Agler, Jantel Lavender, Marianna Tolo, Jennifer Hamson, Candace Parker, Nneka Ogwumike, Amber Stocks, Curt Miller.

				-Fie	eld Go	als-	-3 Fi	eld Go	als-	-Fre	e Thr	ows-	-Re	eboun	ids-						-Av	verage	es-
PLAYER	GP	GS	MIN	FGM	FGA	PCT	3FGM	3FGA	PCT	FTM	FTA	PCT	OFF	DEF	TOT	AST	STL	BLK	PF	PTS	PPG	RPG	APG
Parker	16	16	551	116	237	.489	12	43	.279	66	81	.815	18	143	161	100	31	29	39	310	19.4	10.1	6.3
Ogwumike	23	23	784	147	280	.525	1	12	.083	84	97	.866	48	119	167	49	25	11	57	379	16.5	7.3	2.1
Lavender	34	34	1148	211	402	.525	3	9	.333	67	76	.882	68	213	281	62	14	41	58	492	14.5	8.3	1.8
Toliver	28	28	864	119	265	.449	43	112	.384	65	72	.903	10	54	64	104	23	1	47	346	12.4	2.3	3.7
Dabovic	24	8	526	74	166	.446	20	60	.333	42	52	.808	11	28	39	46	21	1	69	310	8.8	1.6	1.9
Beard	14	11	365	49	100	.490	2	11	.182	9	10	.900	3	40	43	38	17	7	31	109	7.8	3.1	2.7
Phillips	12	12	371	26	91	.286	12	45	.267	17	20	.850	10	26	36	37	11	2	29	81	6.8	3.0	3.1
Lacy	8	4	176	18	44	.409	8	27	.296	0	0	0.00	8	15	23	5	2	1	21	44	5.5	2.9	0.6
Johnson	34	11	718	60	181	.323	17	69	.246	37	44	.841	11	70	81	122	23	0	74	174	5.1	2.4	3.6
Tolo	28	14	531	54	117	.462	0	7	0.00	29	36	.806	21	62	83	29	7	28	84	137	4.9	3.0	1.0
Abdi	17	5	237	28	79	.354	9	33	.273	4	7	.571	5	25	30	9	7	2	31	69	4.1	1.8	0.5
Hoover	12	1	171	15	47	.319	8	28	.286	7	7	1.00	3	12	15	4	2	. 1	18	45	3.8	1.3	0.3
Snow	2	0	26	3	7	.429	0	0	0.00	0	2	0.00	0	3	3	0	0	1	4	6	3.0	1.5	0.0
Lister	7	0	65	8	15	.533	4	5	.800	0	0	0.00	4	5	9	4	2	0	4	20	2.9	1.3	0.6
Bradford	15	1	142	15	55	.278	6	26	.231	5	7	.714	4	16	20	7	6	2	20	41	2.7	1.3	0.5
Hamson	25	2	163	16	29	.552	0	0	0.00	8	29	.276	16	21	37	5	6	13	22	40	1.6	1.5	0.2
Clements	1	0	5	0	2	0.00	0	2	0.00	0	0	0.00	0	1	1	0	0	0	0	0	0.0	1.0	0.0
SPARKS	34	170	6850	959	2121	.452	145	489	.297	440	540	.815	240	853	1332	621	197	140	608	2503	73.6	39.2	18.3
OPPONENTS	34	170	6850	915	2206	.415	160	490	.327	545	703	.775	310	809	1379	550	239	110	577	2535	74.6	40.6	16.2





2015 LOS ANGELES SPARKS GAME-BY-GAME RESULTS (14-20)

NO.	DATE	OPPONENT	W-L	SCORE	HOME	ROAD	TOTAL
1 1	6/6	@Seattle		61-86	0-0	0-1	0-1
2	6/14	Seattle	Ĺ	54-60	0-1	0-1	0-2
3	6/16	Minnesota	Ĺ	52-67	0-2	0-1	0-3
4	6/21	Connecticut	L	68-76	0-3	0-1	0-4
5	6/23	@Washington	L A	80-84	0-3	0-2	0-5
6	6/26	@Connecticut	L AND	76-80	0-3	0-3	0-6
7	6/28	@New York	L Aller	70-79	0-3	0-4	0-7
8	7/2	San Antonio	W	86-81	1-3	0-4	1-7
9	7/3	Tulsa	W	98-95	2-3	0-4	2-7
10	7/5	Phoenix	L	91-94	2-4	0-4	2-8
11	7/8	@San Antonio	L	63-70	2-4	0-5	2-9
12	7/11	@Tulsa	L	67-82	2-4	0-6	2-10
13	7/15	@Seattle	L "	61-68	2-4	O-7	2-11
14	7/16	Atlanta	L	72-76	2-5	0-7	2-12
15	7/21	Phoenix	W	70-65	3-5	0-7	3-12
16	7/22	New York	L de	53-59	3-6	O-7	3-13
17	7/29	@Minnesota	L	76-82	3-6	0-8	3-14
18	7/31	@Chicago	W	88-77	3-6	1-8	4-14
19	8/2	@San Antonio	W	80-78	3-6	2-8	5-14
20	8/4	Minnesota	W	83-61	4-6	2-8	6-14
21	8/6	Tulsa	W	84-57	5-6	2-8	7-14
22	8/9	@Minnesota	L	64-72	5-6	2-9	7-15
23	8/11	Seattle	L	77-85	5-7	2-9	7-16
24	8/16	Chicago	W	76-64	6-7	2-9	8-16
25	8/18	Indiana	L	68-79	6-8	2-9	8-17
26	8/21	@Phoenix	W	78-68	6-8	3-9	9-17
27	8/23	@San Antonio	W	90-59 81-79	6-8 6-8	4-9 5-9	10-17
28	8/26 8/28	@Indiana @Tulsa	W L	81-79 66-76	6-8	5-9 5-10	11-17 11-18
29 30	8/30	San Antonio	W	60-52	7-8	5-10 5-10	12-18
31	8/30 9/3	Washington	W	93-91	7-8 8-8	5-10	13-18
32	9/3 9/6	Tulsa	W	92-73	9-8	5-10	14-18
33	9/9	@Atlanta	L	60-90	9-8	5-10	14-19
34	9/11	@Phoenix		65-70	9-8	5-12	14-19
54	3/11	@F HOEFIIX		03 70	3 0	5 12	14 20
WES7	Γ	W-L	PCT.	GB THE G			
Minne	esota-x	22-12	.647				
Phoer	nix-x	20-14	.588	2.0			
Tulsa-	-X	18-16	.529	4.0			
Los A	<u>ingeles-x</u>	14-20	.412	8.0			
Seattl		10-24	.294	12.0			
San A	ntonio-0	8-26	.235	14.0			







Seated (L-R): Armintie Herrington, Lindsey Harding, Alana Beard, Candace Parker, Candice Wiggins, Farhiya Abdi,
Kristi Toliver;
Standing (L-R): William Scott, Angela Bryant, Michael Fischer, Nikki Greene, Sandrine Gruda, Gary Kloppenburg, Penny
Toler, Steve Smith, Jantel Lavender, Nneka Ogwumike, Courtney Watson, Thomas Archie

				-Fi∈	eld Go	als-	-3 Fi	eld Go	als-	-Fre	e Thr	ows-	-Re	boun	ds-						-Av	/erage	es-
PLAYER	GP	GS	MIN	FGM	FGA	PCT	3FGM	3FGA	PCT	FTM	FTA	PCT	OFF	DEF	TOT	AST	STL	BLK	PF	PTS	PPG	RPG	APG
Parker	30	29	994	216	461	.469	19	62	.306	132	156	.846	29	185	214	128	54	41	51	583	19.4	7.1	4.3
Ogwumike	33	33	909	204	392	.520	3	10	.300	110	126	.873	66	168	234	49	58	16	93	521	15.8	7.1	1.5
Lavender	34	27	961	174	330	.527	1	5	.200	54	68	.794	66	147	213	51	17	27	66	403	11.9	6.3	1.5
Toliver	27	21	772	115	260	.442	46	117	.393	43	51	.843	8	50	58	111	30	1	66	319	11.8	2.1	4.1
Beard	33	33	915	119	257	.463	8	28	.286	35	47	.745	19	67	86	84	37	15	86	281	8.5	2.6	2.5
Harding	31	10	705	70	210	.333	5	22	.227	33	42	.786	14	41	55	98	32	1	50	178	5.7	1.8	3.2
Herrington	34	17	788	59	123	.480	0	1	.000	16	35	.457	41	53	94	67	51	6	65	134	3.9	2.8	1.9
Gruda	34	0	410	51	130	.392	0	0	.000	26	39	.667	40	62	102	19	13	5	43	128	3.8	3.0	0.6
Abdi	17	0	143	19	44	.432	1	7	.143	3	3	1.000	3	6	9	5	1	0	15	42	2.5	0.5	0.3
Prahalis	2	0	21	2	4	.500	0	1	.000	0	0	.000	0	3	3	0	0	0	4	4	2.0	1.5	0.0
Wiggins	17	0	237	9	48	.188	6	24	.250	4	5	.800	8	12	20	16	12	3	31	28	1.6	1.2	0.9
Morris	4	0	30	3	13	.231	0	5	.000	0	0	.000	2	1	3	3	2	0	5	6	1.5	8.0	8.0
Greene	11	0	38	2	10	.200	0	0	.000	1	1	1.000	3	8	11	0	1	1	10	5	0.5	1.0	0.0
SPARKS	34	170	6923	1043	2282	.457	89	282	.316	457	573	.798	299	803	1102	631	308	116	585	2632	77.4	32.4	18.6
OPPONENTS	34	170	6923	1006	2238	.450	158	502	.315	469	580	.809	305	839	1144	615	274	111	569	2639	77.6	33.6	18.1





2014 LOS ANGELES SPARKS GAME-BY-GAME RESULTS (16-18)

NO.	DATE	OPPONENT	W-L	SCORE	HOME	ROAD	TOTAL
1	5/16	@Seattle	W	80-69	0-0	1-0	1-0
2	5/18	PHOENIX	L	69-74	0-1	1-0	1-1
3	5/25	SAN ANTONIO	W	83-62	1-1	1-0	2-1
4	6/1	@Washington	L	84-92 (3OT)	1-1	1-1	2-2
5	6/3	@Atlanta	L P	85-93	1-1	1-2	2-3
6	6/6	@Chicago	W	102-88	1-1	2-2	3-3
7	6/8	MINNESOTA	L	72-85	1-2	2-2	3-4
8	6/13	@Tulsa	L	67-69	1-2	2-3	3-5
9	6/14	@San Antonio	L	74-101	1-2	2-4	3-6
10	6/17	MINNESOTA	L	77-94	1-3	2-4	3-7
11	6/19	TULSA	W	87-77	2-3	2-4	4-7
12	6/22	SAN ANTONIO	L	69-72	2-4	2-4	4-8
13	6/24	SEATTLE	W	65-57	3-4	2-4	5-8
14	6/28	@Tulsa	W	92-89 (OT)	3-4	3-4	6-8
15	, 7/1	CHICAGO	L	83-90	3-5	3-4	6-9
16	7/3	@Seattle	W	70-56	3-5	4-4	7-9
17	7/6	PHOENIX	LATE	89-94	3-6	4-4	7-10
18	7/8	@Minnesota	L	72-83	3-6	4-5	7-11
19	7/11	@New York	W	68-54	3-6	5-5	8-11
20	7/13	@Connecticut	W	90-64	3-6	6-5	9-11
21	7/15	@Indiana	W	86-78	3-6	7-5	10-11
22	7/17	WASHINGTON		75-79	3-7	7-5	10-12
23	7/23	NEW YORK		64-66	3-8	7-5	10-13
24	7/24	PHOENIX	L	73-93	3-9	7-5	10-14
25	7/26	@Seattle	W	77-69	3-9	8-5	11-14
26	7/28	INDIANA	W	77-73	4-9	8-5	12-14
27	7/29	@Phoenix		69-90	4-9	8-6	12-15
28	8/3	CONNECTICUT		70-69	5-9	8-6	13-15
29	8/5	TULSA	L Vin	90-96	5-10	8-6	13-16
30	8/8	ATLANTA	W	80-77 (OT)	6-10	8-6	14-16
31	8/10	@San Antonio		76-82	6-10	8-7	14-17
32	8/12	@Minnesota	W	71-63	6-10	9-7	15-17
33	8/15	SEATTLE	W	77-65	7-10	9-7	16-17
34	8/16	@Phoenix	۔ عمران	69-76	7-10	9-8	16-18
0 1	0, 10	@1 Hoomix		00 70			10 10
WEST	<u> </u>	W-L	PCT.	GB			
Phoer	nix-y	29-5	.853				
Minne	esota-x	25-9	.735	4.0			
San A	ntonio-x	16-18	.471	13.0			
Los A	ngeles-x	16-18	.471	13.0			
Tulsa-	-e	12-22	.353	17.0			
Seattl	le-e	12-22	.353	17.0			





2013 LOS ANGELES SPARKS REGULAR SEASON CUME. STATS



Seated (L-R): Ebony Hoffman, Marissa Coleman, Nneka Ogwumike, Paula Madison, Candace Parker, Jantel Lavender,

Jenna O'Hea; Standing (L-R): Michael Fischer, Michael McIntyre, Bridget Pettis, Sandy Brondello, Carol Ross, Farhiya Abdi, Lindsey Harding, Kristi Toliver, A'dia Mathies, Alana Beard, Penny Toler, Vincent Malcolm, Courtney Watson, Thomas Archie, Bruce Deziel, Angela Bryant

				-Fi∈	eld Go	als-	-3 F	ield Go	oals-	-Fre	e Thr	ows-	-Re	boun	ids-						-A	verage	es-
PLAYER	GP	GS	MIN	FGM	FGA	PCT	3FGM	3FGA	PCT	FTM	FTA	PCT	OFF	DEF	TOT	AST	STL	BLK	PF	PTS	PPG	RPG	APG
Parker	31	31	889	208	422	.493	9	35	.257	131	172	.762	44	225	269	117	40	57	42	556	17.9	8.7	3.8
Ogwumike	34	34	878	192	339	.566	2	5	.400	109	132	.826	95	163	258	45	50	33	101	495	14.6	7.6	1.3
Toliver	34	34	1019	181	396	.457	49	128	.383	69	83	.831	18	69	87	114	43	6	86	480	14.1	2.6	3.4
Harding	33	33	1011	134	304	.441	4	22	.182	88	116	.759	17	72	89	170	34	13	60	360	10.9	2.7	5.2
Lavender	34	3	571	107	211	.507	0	0	.000	32	37	.865	49	105	154	18	19	22	52	246	7.2	4.5	0.5
Beard	32	32	703	85	185	.459	1	8	.125	28	34	.824	13	59	72	45	40	10	72	199	6.2	2.3	1.4
Coleman	34	3	595	58	135	.430	20	50	.400	21	33	.636	32	68	100	34	24	- 5	43	157	4.6	2.9	1.0
Hoffman	33	0	412	46	108	.426	1	14	.071	8	9	.889	14	50	64	33	16	11	73	101	3.1	1.9	1.0
O'Hea	29	0	398	28	64	.438	20	40	.500	10	15	.667	12	38	50	31	10	6	38	86	3.0	1.7	1.1
Mathies	30	0	276	24	68	.353	4	16	.250	16	25	.640	7	13	20	23	9	2	35	68	2.3	0.7	8.0
Abdi	17	0	122	15	39	.385	0	0	.000	8	12	.667	4	8	12	9	2	1	15	38	2.2	0.7	0.5
SPARKS	34	170	6875	1078	2271	.475	110	318	.345	520	668	.778	305	870	1175	639	287	166	617	2786	81.9	34.6	18.8
OPPONENTS	34	170	6875	954	2313	.412	137	471	.291	504	655	.769	357	787	1144	534	278	109	601	2549	75.0	33.6	15.7






2013 LOS ANGELES SPARKS GAME-BY-GAME RESULTS (24-10)

۷O.	DATE	OPPONENT	W-L	SCORE	HOME	ROAD	TOTAL
	5/26	SEATTLE	W	102-69	1-0	0-0	1-0
2	6/1	@San Antonio	Ĺ	78-83	1-0	0-1	1-1
3	6/8	TULSA	W	76-69	2-0	0-1	2-1
4	6/14	@Phoenix	i .	81-97	2-0	0-2	2-2
5	6/15	SAN ANTONIO		84-48	3-0	0-2	3-2
5	6/21	MINNESOTA	W	87-59	4-0	0-2	4-2
7	6/23	WASHINGTON	W	76-69 (OT)	5-0	0-2	5-2
3	6/28	@Minnesota	Ĺ .	64-88	5-0	0-3	5-3
9	6/29	@Chicago	ī	82-94	5-0	0-4	5-4
0	7/2	MINNESOTA	W	96-66	6-0	0-4	6-4
l	7/4	NEW YORK	W	97-89	7-0	0-4	7-4
2	7/ 4 7/6	SAN ANTONIO	W	93-66	8-0	0-4	8-4
3	7/11	@Tulsa	W	94-78	8-0	1-4	9-4
4	7/14	@Phoenix	W	88-76	8-0	2-4	10-4
5	7/14	ATLANTA	W	77-73	9-0	2-4	11-4
5 5	7/17 7/18	PHOENIX	L	84-90	9-0	2-4	11-5
7	7/10	@Seattle	W	65-64	9-1	3-4	12-5
, 8	7/25	SEATTLE		66-73	9-1	3-4	12-6
o 9	8/2			89-96	9-2	3-4 3-5	12-7
	8/2 8/4	@Tulsa	W	75-57	9-2	3-5 4-5	13-7
20		@Washington				4-5 5-5	
21	8/6	@Connecticut	W	74-72	9-2		14-7
22	8/8	@Indiana	W	74-64	9-2	6-5	15-7 16-7
23	8/10	@New York	W	85-67	9-2	7-5	
24	8/13	CHICAGO	W	80-76	10-2	7-5	17-7
25	8/16	INDIANA	W	94-72	11-2	7-5	18-7
26	8/20	@Seattle	L	57-77	11-2	7-6	18-8
.7	8/25	TULSA	W	90-88 (OT)	12-2	7-6	19-8
.8	8/27	CONNECTICUT		91-78	13-2	7-6	20-8
9	8/31	@San Antonio	W	80-67	13-2	8-6	21-8
0	9/2	@Atlanta	L / 40	82-92	13-2	8-7	21-9
1	9/4	@Minnesota	L 707	74-83	13-2	8-8	21-10
2	9/6	@Tulsa	W	74-70	13-2	9-8	22-10
3	9/12	MINNESOTA	W	85-84	14-2	9-8	23-10
34	9/15	PHOENIX	W	89-55	15-2	9-8	24-10
NEST	-	W-L	PCT.	esga led by			
	sota-z	26-8	.765				
	ngeles-x	24-10	.706	2.0			
	_	19-15	.559	7.0			
Phoer		19-15 17-17		9.0			
Seattl			.500	14.0			
	ntonio-e		.353				
ulsa-	е	11-23	.324	15.0			







Seated (L-R): Jenna O'Hea, April Sykes, Kristi Toliver, Paula Madison, Alana Beard, Marissa Coleman, Nneka Ogwumike; Standing (L-R): Jim Lewis, Mike Levy, Sandy Brondello, Carol Ross, Ebony Hoffman, DeLisha Milton-Jones, Nicky Anosike, Candace Parker, Jantel Lavender, Penny Toler, Thomas Archie, Courtney Watson, Angela Bryant

				-Fie	eld Go	als-	-3 Fi	eld Go	als-	-Fre	e Thr	ows-	-Re	boun	ds-						-A\	/erage	es-
PLAYER	GP	GS	MIN	FGM	FGA	PCT	3FGM	3FGA	PCT	FTM	FTA	PCT	OFF	DEF	TOT	AST	STL	BLK	PF	PTS	PPG	RPG	APG
Toliver	34	33	1071	197	401	.491	64	151	.424	137	152	.901	31	78	109	166	45	3	102	595	17.5	3.2	4.9
Parker	33	33	1014	228	474	.481	19	59	.322	98	138	.710	83	237	320	110	51	76	58	573	17.4	9.7	3.3
Ogwumike	33	33	920	178	333	.535	1	7	.143	105	143	.734	98	149	247	40	46	29	87	462	14.0	7.5	1.2
Beard	33	33	1017	137	314	.436	35	87	.402	66	83	.795	10	61	71	109	66	13	91	375	11.4	2.2	3.3
Milton-Jones	34	34	926	123	295	.417	29	89	.326	65	79	.823	48	102	150	60	34	24	95	340	10.0	4.4	1.8
Lavender	34	1	490	81	160	.506	0	0	.000	27	32	.844	50	84	134	18	9	18	56	189	5.6	3.9	0.5
O'Hea	8	0	144	13	25	.520	7	14	.500	5	7	.714	8	12	20	16	3	1	14	38	4.8	2.5	2.0
Sykes	30	0	259	33	87	.379	18	48	.375	8	15	.533	8	26	34	19	9	4	27	92	3.1	1.1	0.6
Coleman	34	2	548	37	116	.319	14	55	.255	18	20	.900	24	63	87	36	21	8	44	106	3.1	2.6	1.1
Miller	10	1	141	11	37	.297	2	6	.333	2	2	1.000	9	18	27	11	2	0	4	26	2.6	2.7	1.1
Hoffman	20	0	208	15	52	.346	5	19	.263	8	10	.800	13	29	42	9	13	1	30	49	2.5	2.1	0.5
Anosike	10	0	57	2	8	.250	0	0	.000	6	6	1.000	0	12	12	5	3	2	9	10	1.0	1.2	0.5
Evans	3	0	15	1	5	.200	0	4	.000	0	0	.000	0	0	0	3	1	0	1	2	0.7	0.0	1.0
Riley	2	0	15	0	5	.000	0	1	.000	0	0	.000	0	1	1	2	0	0	3	0	0.0	0.5	1.0
SPARKS	34	170	6825	1059	2312	.458	194	540	.359	545	687	.793	382	872	1254	604	303	179	621	2857	84.0	36.9	17.8
OPPONENTS	34	170	6825	992	2385	.416	208	645	.322	469	641	.732	382	759	1141	589	302	104	606	2661	78.3	33.6	17.3





Phoenix-e

LOS ANGELES SPARKS 2016 WNBA CHAMPIONS

2012 LOS ANGELES SPARKS GAME-BY-GAME RESULTS (24-10)

-							
NO.	DATE	OPPONENT	W-L	SCORE	HOME	ROAD	TOTAL
	5/18	@Seattle	W	72-66	0-0	1-0	1-0
2	5/22	SEATTLE	W	74-61	1-0	1-0	2-0
3	5/24	@Minnesota	L	84-92	1-0	1-1	2-1
4	5/26	@Phoenix	W	99-88	1-0	2-1	3-1
5	5/29	TULSA	W	76-75	2-0	2-1	4-1
6	6/3	SEATTLE	W	67-65	3-0	2-1	5-1
7	6/8	PHOENIX	W	90-74	4-0	2-1	6-1
3	6/13	@Connecticut	W	87-81	4-0	3-1	7-1
9	6/15	@Atlanta	L	59-92	4-0	3-2	7-2
10	6/16	@San Antonio	L	85-98 (OT)	4-0	3-3	7-3
1	6/18	WASHINGTON	W	101-70	5-0	3-3	8-3
2	6/20	TULSA	W	95-79	6-0	3-3	9-3
3	6/23	@Phoenix	W	93-84	6-0	4-3	10-3
4	6/24	SAN ANTONIO	L	71-91	6-1	4-3	10-4
5	6/26	@Tulsa	L/	75-91	6-1	4-4	10-5
6	6/28	@San Antonio	L	80-94	6-1	4-5	10-6
7	7/5	MINNESOTA	W	96-90	7-1	4-5	11-6
8	7/7	SEATTLE	W	83-59	8-1	4-5	12-6
9	7/8	ATLANTA	W	79-63	9-1	4-5	13-6
20	7/10	@Phoenix	W	90-71	9-1	5-5	14-6
21	7/12	@Indiana	W	77-74	9-1	6-5	15-6
22	8/18	@Seattle	W	82-71	9-1	7-5	16-6
23	8/21	INDIANA	W	79-69	10-1	7-5	17-6
24	8/23	SAN ANTONIO	W	101-77	11-1	7-5	18-6
25	8/25	NEW YORK	W	87-62	12-1	7-5	19-6
26	8/30	@Tulsa	L	85-99	12-1	7-6	19-7
27	9/2	@Chicago	L	74-85	12-1	7-7	19-8
28	9/4	@Minnesota	L	77-88	12-1	7-8	19-9
29	9/7	@Washington	W	96-68	12-1	8-8	20-9
30	9/9	@New York	L /LE	71-73	12-1	8-9	20-10
31	9/13	CHICAGO	W	86-77	13-1	8-9	21-10
32	9/14	CONNECTICUT		93-82	14-1	8-9	22-10
33	9/18	PHOENIX	W	101-76	15-1	8-9	23-10
34	9/20	MINNESOTA	W	92-76	16-1	8-9	24-10
	,						
NES ⁻	Г	W-L	PCT.	reGB led by			
	esota-z	27-7	.794	<u></u>			
	ingeles-x		.706	3.0			
	Antonio-x		.618	6.0			
Seatt		16-18	.471	11.0			
Tulsa·		9-25	.265	18.0			
iuisa.	C	J 2J	.200	10.0			



20.0

.206



2011 LOS ANGELES SPARKS REGULAR SEASON CUME. STATS



Seated (L-R): Natasha Lacy, Jenna O'Hea, LaToya Pringle, Joe Bryant, Jantel Lavender, Ebony Hoffman, Kristi Toliver; Standing (L-R): Angela Bryant, Michael McIntyre, Sandy Brondello, Mike Levy, Noelle Quinn, DeLisha Milton-Jones, Candace Parker, Tina Thompson, Ticha Penicheiro, Courtney Watson, Penny Toler, Thomas Archie, Kevin McConnell

I ma a war elem

				-Fie	eld Go	als-	-3 Fi	eld Go	als-	-Fre	e Thr	ows-	-Re	bour	ids-						-A	verage	es-
PLAYER	GP	GS	MIN	FGM	FGA	PCT	3FGM	3FGA	PCT	FTM	FTA	PCT	OFF	DEF	TOT	AST	STL	BLK	PF	PTS	PPG	RPG	APG
Parker	17	16	555	116	227	.511	18	43	.419	64	87	.736	21	125	146	47	21	27	34	314	18.5	8.6	2.8
Milton-Jones	34	34	891	154	333	.462	25	71	.352	64	77	.831	55	103	158	67	32	12	99	397	11.7	4.6	2.0
Toliver	32	17	754	1236	298	.423	56	131	.427	49	54	.907	18	43	61	93	21	0	58	357	11.2	1.9	2.9
Thompson	34	33	851	120	311	.386	43	127	.339	55	66	.833	50	106	156	38	39	23	74	338	9.9	4.6	1.1
Hoffman	34	16	752	97	222	.437	24	56	.429	38	45	.844	44	98	142	37	36	9	77	256	7.5	4.2	1.1
Lavender	33	3	487	92	184	.500	0	0	.000	33	45	.733	35	68	103	15	6	12	46	217	6.6	3.1	0.5
Penicheiro	34	23	807	72	148	.486	15	36	.417	46	53	.868	7	87	94	162	28	3	48	205	6.0	2.8	4.8
Quinn	33	23	681	64	164	.390	23	58	.397	18	22	.818	11	48	59	65	21	2	26	169	5.1	1.8	2.0
Lacy	29	0	394	57	133	.429	4	12	.333	27	50	.540	19	45	64	48	28	9	40	145	5.0	2.2	1.7
O'Hea	31	5	507	49	113	.434	28	63	.444	22	28	.786	15	32	47	40	12	5	46	148	4.8	1.5	1.3
Pringle	20	0	222	26	55	.473	1	1		24	27	.889	18	29	47	5	5	13	27	77	3.9	2.4	0.3
SPARKS	34	170	6900	973	2188	.445	237	598	.396	440	554	.794	293	784	1077	617	249	115	575	2623	77.1	31.7	18.1
OPPONENTS	34	170	6900	1042	2332	.447	207	615	.337	440	572	.769	376	808	1184	616	262	77	607	2731	80.3	34.8	18.1






2011 LOS ANGELES SPARKS GAME-BY-GAME RESULTS (15-19)

NO.	DATE	OPPONENT	W-L	SCORE	HOME	ROAD	TOTAL
1	6/3	MINNESOTA	W	82-74	1-0	0-0	1-0
2	6/5	@Minnesota	L	69-86	1-0	0-1	1-1
3	6/10	PHOENIX	W	98-84	2-0	0-0	2-1
4	6/19	SEATTLE	W	74-50	3-0	O-1	3-1
5	6/21	NEW YORK	W	96-91	4-0	O-1	4-1
6	6/24	@San Antonio	L	80-90 (OT)	4-0	0-2	4-2
7	6/26	@New York	L	67-77	4-0	0-3	4-3
8	6/28	@Connecticut	L /	76-79	4-0	0-4	4-4
9	7/5	@Phoenix	L i	82-100	4-0	0-5	4-5
10	7/9	@Seattle	L	80-89	4-0	0-6	4-6
11	7/12	@San Antonio	W	84-74	4-0	1-6	5-6
12	7/15	@Tulsa	W	79-74	4-0	2-6	6-6
13	7/17	WASHINGTON		85-89 (OT)	4-1	2-6	6-7
14	7/18	SAN ANTONIO		69-79	4-2	2-6	6-8
15	7/26	@Minnesota	L/	72-85	4-2	2-7	6-9
16	7/28	@Atlanta	L	80-89	4-2	2-8	6-10
17	7/30	@Chicago	W	88-84	4-2	3-8	7-10
18	7/31	@Indiana	LAYBY	63-98	4-2	3-9	7-11
19	8/3	CONNECTICUT		70-79	4-3	3-9	7-12
20	8/7	MINNESOTA	L	78-84	4-4	3-9	7-13
21	8/9	TULSA	W	71-66	5-4	3-9	8-13
22	8/12	PHOENIX	W	93-90 (OT)	6-4	3-9	9-13
23	8/16	ATLANTA	L	79-84	6-5	3-9	9-14
24	8/18	INDIANA	W	75-70	7-5	3-9	10-14
25	8/20	@Minnesota	L	68-87	7-5	3-10	10-15
26	8/21	@Tulsa	W	73-67	7-5	4-10	11-15
27	8/23	@Washington	W	86-82 (OT)	7-5	5-10	12-15
28	8/26	TULSA		75-77	7-6	5-10	12-16
29	8/28	@Seattle	L.	63-65	7-6	5-11	12-17
30	8/30	SEATTLE	W	68-62	8-6	5-11	13-17
31	9/3	@Phoenix	h 100	77-93	8-6	5-12	13-18
32	9/6			65-82	8-7	5-12	13-19
33	9/9	TULSA	W	84-73	9-7	5-12	14-19
34	9/10	CHICAGO	W	74-67	10-7	5-12	15-19
\\/_CT		W. I	DCT	acpated ha			
WEST		W-L	PCT.	- 35 11160 07			
	sota-z	27-7	.794	6.0			
Seattle		21-13 19-15	.618	6.0			
Phoen	ntonio-x		.559 .529	8.0 9.0			
	ntonio-x ngeles-e	15-19	.441	12.0			
Tulsa-	_	3-31	.088	24.0			
iuisa-	_	5 51	.000	24.0			





2010 LOS ANGELES SPARKS REGULAR SEASON CUME. STATS



Seated (L-R): Andrea Riley, Betty Lennox, DeLisha Milton-Jones, Carla Christofferson, Kathy Goodman, Candace Parker, Marie Ferdinand-Harris, Kristi Toliver;
Standing (L-R): Danny Walker, Michael McIntyre, Jennifer Gillom, Noelle Quinn, Chanel Mokango, Lindsay Wisdom-Hylton, Tina Thompson, Ticha Penicheiro, Penny Toler, Steve Smith, Courtney Watson, Thomas Archie

I DE ANDELES

				-Fi	eld Go	als-	-3 F	ield Goa	als-	-Fre	e Thro	ows-	-Re	eboun	ds-						-Δ	verage	es-
PLAYER	GP	GS	MIN	FGM	FGA	PCT	3FGM	3FGA	PCT	FTM	FTA	PCT	OFF	DEF	TOT	AST	STL	BLK	PF	PTS	PPG	RPG	APC
Parker	10	10	335	81	162	.500	3	12	.250	41	56	.732	19	82	101	22	10	22	18	206	20.6	10.1	2.2
Thompson	33	33	1095	198	444	.446	57	162	.352	95	109	.872	63	143	206	60	38	24	98	548	16.6	6.2	1.8
Milton-Jones	34	34	1096	193	411	.470	26	82	.317	110	127	.866	34	127	161	86	37	22	107	522	15.4	4.7	2.5
Quinn	34	34	1104	137	309	.443	35	87	.402	38	49	.776	26	109	135	96	35	11	55	347	10.2	4.0	2.8
Ferdinand-Harris	30	24	728	101	247	.409	14	48	.292	52	62	.839	19	61	80	37	26	5	64	268	8.9	2.7	1.2
Toliver	34	4	703	105	240	.438	37	106	.349	44	54	.815	23	52	75	44	18	2	63	291	8.6	2.2	1.3
Lennox	11	0	128	18	46	.391	13	36	.361	5	6	.833	4	15	19	17	2	0	24	54	4.9	1.7	1.5
Penicheiro	32	30	843	48	117	.410	1	9	.111	59	72	.819	17	110	127	220	43	2	57	156	4.9	4.0	6.9
Wisdom-Hylton	32	1	482	60	120	.500	0	2	.000	24	34	.706	46	63	109	14	18	24	50	144	4.5	3.4	0.4
Riley	29	0	224	27	89	.303	15	51	.294	31	37	.838	5	17	22	29	14	1	23	100	3.4	8.0	1.0
Stansbury	5	0	14	1	3	.333	0	0	.000	1	2	.500	0	0	0	0	1	0	1	3	0.6	0.0	0.0
Mokango	21	0	72	3	17	.176	0	2	.000	3	4	.750	4	9	13	1	2	10	11	9	0.4	0.6	0.0
SPARKS	34	170	6825	972	2205	.441	201	597	.337	503	612	.822	260	788	1048	626	244	123	571	2648	77.9	30.8	18.4
OPPONENTS	34	170	6825	1025	2322	.441	217	621	.349	494	627	.788	357	842	1199	594	275	97	622	2761	81.2	35.3	17.5





2010 LOS ANGELES SPARKS GAME-BY-GAME RESULTS (13-21)

_							
NO.	DATE	OPPONENT	W-L	SCORE	HOME	ROAD	TOTAL
1	5/15	@Phoenix	L	77-78	0-0	0-1	0-1
2	5/16	@Seattle	L	67-81	0-0	0-2	0-2
3	5/22	@San Antonio	L	81-88	0-0	0-3	0-3
4	5/28	WASHINGTON	W	81-75	1-0	0-3	1-3
5	5/30	ATLANTA	L Comment	82-101	1-1	0-3	1-4
6	6/4	@Phoenix	L AND N	89-90	1-1	0-4	1-5
7	6/5	SEATTLE	LASS Y	75-79	1-2	0-4	1-6
8	6/8	PHOENIX	W	92-91	2-2	0-4	2-6
9	6/11	@Seattle	L	60-82	2-2	0-5	2-7
10	6/13	MINNESOTA	W	88-84	3-2	0-5	3-7
11	6/18	CONNECTICUT		75-78	3-3	0-5	3-8
12	6/24	@Washington	L	53-68	3-3	0-6	3-9
13	6/27	@Atlanta	L	81-89	3-3	0-7	3-10
14	6/29	NEW YORK	L	68-80	3-4	0-7	3-11
15	7/1	SAN ANTONIO		73-63	4-4	0-7	4-11
16	7/3	SEATTLE	L _	62-75	4-5	0-7	4-12
17	7/6	PHOENIX	L AND L	89-98	4-6	0-7	4-13
18	7/13	@Tulsa	W	87-71	4-6	1-7	5-13
19	7/16	@Chicago	Ĺ l	68-80	4-6	1-8	5-14
20	7/18	@San Antonio	Ī.	73-83	4-6	1-9	5-15
21	7/20	TULSA	W	86-83 (OT)	5-6	1-9	6-15
22	7/22	@Indiana	L	57-76	5-6	1-10	6-16
23	7/24	@Connecticut	W	89-80	5-6	2-10	7-16
24	7/27	@Minnesota	W	71-58	5-6	3-10	8-16
25	7/30	@New York	L	79-88	5-6	3-11	8-17
26	8/4	CHICAGO	W	82-77	6-6	3-11	9-17
27	8/6	TULSA	W	77-70	7-6	3-11	10-17
28	8/8	SAN ANTONIO		83-92	7-7	3-11	10-18
29	8/10	INDIANA	Ī 1 //	76-82	7-8	3-11	10-19
30	8/12	@Minnesota	W	78-77	7-8	4-11	11-19
31	8/14	@Tulsa	W	92-87	7-8	5-11	12-19
32	8/17	PHOENIX	ii). AV A	84-90	7-9	5-11	12-20
33	8/20	MINNESOTA	W	98-91	8-9	5-11	13-20
34	8/21	@Seattle	i' /	75-76	8-9	5-12	13-21
J 1	5/21	@ Scattle		, 5 , 6		J 12	10 21
			nr.	ecented by			
WEST		W-L	PCT.	GB THE CONTRACT			
Seattle		28-6	.824				
Phoen		15-19	.441	13.0			
	ntonio-x		.412	14.0			
	ngeles-x		.382	15.0			
Minnes		13-21	.382				
Tulsa-d)	6-28	.176	22.0			







Seated (L-R): Lindsay Wisdom-Hylton, Vanessa Hayden, Tina Thompson, Carla Christofferson, Kathy Goodman, Lisa Leslie, Candace Parker, DeLisha Milton-Jones; Standing (L-R): Michael Cooper, Marianne Stanley, Courtney Watson, Shannon Bobbitt, Marie Ferdinand-Harris, Noelle Quinn, Betty Lennox, Kristi Harrower, Penny Toler, Michael McIntyre, Thomas Archie

				-Fi	eld Go	als-	-3 F	ield Goa	als-	-Fre	e Thro	ows-	-Re	eboun	ds-						-A	verage	es-
PLAYER	GP	GS	MIN	FGM	FGA	PCT	3FGM	3FGA	PCT	FTM	FTA	PCT	OFF	DEF	TOT	AST	STL	BLK	PF	PTS	PPG	RPG	APG
Leslie	23	21	638	144	278	.518	1	6	.167	65	90	.722	56	95	151	49	16	33	75	354	15.4	6.6	2.1
Parker	25	24	815	131	270	.485	5	24	.208	61	80	.763	60	184	244	64	15	53	53	328	13.1	9.8	2.6
Thompson	34	34	1182	152	395	.385	52	141	.369	85	98	.867	46	153	199	78	26	24	71	441	13.0	5.9	2.3
Lennox	30	13	640	111	268	.414	25	83	.301	59	66	.894	33	103	136	54	26	4	70	306	10.2	4.5	1.8
Milton-Jones	33	33	1043	129	322	.401	24	82	.293	56	74	.757	51	106	157	71	41	8	84	338	10.2	4.8	2.2
Quinn	34	9	929	115	244	.471	24	77	312	30	37	.811	33	89	122	118	40	11	59	284	8.4	3.6	3.5
Ferdinand-Harris	28	6	339	58	135	.430	4	22	.182	31	37	.838	17	24	41	24	15	2	44	151	5.4	1.5	0.9
Hayden	25	1	269	39	95	.411	0	0	.000	16	25	.640	27	40	67	6	4	22	49	94	3.8	2.7	0.2
Harrower	31	26	520	40	111	.360	8	39	.205	9	11	.818	17	40	57	69	16	0	32	97	3.1	1.8	2.2
Wisdom-Hylton	29	0	197	28	61	.459	1	1	1.000	12	19	.632	14	27	41	8	3	8	12	69	2.4	1.4	0.3
Bobbitt	33	3	353	26	85	.306	8	37	.216	11	13	.846	11	22	33	46	15	1	34	71	2.2	1.0	1.4
SPARKS	34	170	6925	973	2264	.430	152	512	.297	435	550	.791	365	883	1248	587	217	166	583	2533	74.5	36.7	17.3
OPPONENTS	34	170	6925	903	2262	.399	216	636	.335	479	623	.769	320	730	1050	516	300	115	622	2498	73.5	30.9	15.2






2009 LOS ANGELES SPARKS GAME-BY-GAME RESULTS (18-16)

_							
NO.	DATE	OPPONENT	W-L	SCORE	HOME	ROAD	TOTAL
1	6/6	DETROIT	W	78-58	1-0	0-0	1-0
2	6/8	@Detroit	L	52-81	1-0	0-1	1-1
3	6/10	@Minnesota	L	76-87	1-0	0-2	1-2
4	6/12	@Indiana	L	61-73	1-0	0-3	1-3
5	6/19	@Phoenix	L	80-89	1-0	0-4	1-4
6	6/21	SACRAMENTO		67-47	2-0	0-4	2-4
7	6/26	@Seattle	L AND DE	67-69	2-0	0-5	2-5
8	6/28	SEATTLE	W	82-55	3-0	0-5	3-5
9	7/5	PHOENIX	i -	89-104	3-1	0-5	3-6
10	7/9	@New York	W	69-60	3-1	1-5	4-6
11	7/11	@Washington	Ľ	63-75	3-1	1-6	4-7
12	7/14	@Connecticut	Ī.	71-82	3-1	1-7	4-8
13	7/22	@Seattle	Ī .	87-98 (3OT)	3-1	1-8	4-9
14	7/28	@Minnesota	W	76-70	3-1	2-8	5-9
15	7/29	@Chicago	L	63-75	3-1	2-9	5-10
16	8/1	@Sacramento	W	59-56	3-1	3-9	6-10
16 17	8/1 8/4	C			3-2	3-9	
		SAN ANTONIO		59-63			6-11
18	8/6	SEATTLE	W	79-75 (OT)	4-2	3-9	7-11
19	8/10	INDIANA	W	75-63	5-2	3-9	8-11
20	8/11	NEW YORK	L	61-65	5-3	3-9	8-12
21	8/14	SACRAMENTO		79-85	5-4	3-9	8-13
22	8/15	@Sacramento		78-61	5-4	4-9	9-13
23	8/18	WASHINGTON		72-69	6-4	4-9	10-13
24	8/19	MINNESOTA	W	78-63	7-4	4-9	11-13
25	8/21	@San Antonio	W	67-66 (OT)	7-4	5-9	12-13
26	8/23	@Atlanta	W	91-87	7-4	6-9	13-13
27	8/25	CHICAGO	W	75-63	8-4	6-9	14-13
28	8/27	PHOENIX	L	90-98	8-5	6-9	14-14
29	8/30	CONNECTICUT	W	91-81	9-5	6-9	15-14
30	9/1	ATLANTA	L V , m	79-84	9-6	6-9	15-15
31	9/5	@San Antonio	L	72-89	9-6	6-10	15-16
32	9/8	SAN ANTONIO	W	76-68	10-6	6-10	16-16
33	9/11	MINNESOTA	W	90-64	11-6	6-10	17-16
34	9/13	@Phoenix	W	81-78	11-6	7-10	18-16
	-,	Citation					
WEST	-	W-L	PCT.	<u>GB</u>			
Phoer		23-11	.676	senica by			
Seattl		20-14	.588	3.0			
	ngeles-x	18-16	.529	5.0			
	ntonio-x	15-19	.441	8.0			
	sota-o	14-20	.412	9.0			
sacra	mento-o	12-22	.353	11.0			







Seated (L-R): Shannon Bobbitt, Kiesha Brown, Candace Parker, Lisa Leslie, Carla Christofferson, Kathy Goodman, Jessica Moore, Murriel Page, Marie Ferdinand-Harris, Temeka Johnson;
Standing (L-R): Thomas Archie, Laura Beeman, Marianne Stanley, Michael Cooper, Sidney Spencer, DeLisha Milton-Jones, Christi Thomas, Raffaella Masciadri, Penny Toler, Michael McIntyre, Bruce Deziel, Rachel Schlachet

				-Fi∈	eld Go	als-	-3 Fi	eld Go	als-	-Fre	e Thr	ows-	-Re	boun	ds-						-A	verag	es-
PLAYER	GP	GS	MIN	FGM	FGA	PCT	3FGM	3FGA	PCT	FTM	FTA	PCT	OFF	DEF	TOT	AST	STL	BLK	PF	PTS	PPG	RPG	APG
Parker	33	33	1109	231	442	.523	11	26	.423	137	187	.733	84	229	313	113	42	75	91	610	18.5	9.5	3.4
Leslie	33	33	1059	188	406	.463	4	17	.235	117	177	.661	84	209	293	80	49	97	117	497	15.1	8.9	2.4
Milton-Jones	31	31	1016	165	344	.480	29	81	.358	72	93	.774	64	132	196	73	34	18	109	431	13.9	6.3	2.4
Ferdinand-Harris	33	25	680	91	246	.370	12	44	.273	82	92	.891	30	55	85	43	25	4	71	276	8.4	2.6	1.3
Spencer	33	2	451	62	155	.406	31	81	.383	17	18	.944	28	34	62	18	14	4	48	174	5.3	1.9	0.5
Brown	32	17	530	52	146	.356	23	67	.343	31	34	.912	8	51	59	66	19	0	41	158	4.9	4.8	2.1
Masciadri	29	1	412	47	135	.348	16	68	.235	16	20	.800	15	25	40	16	8	1	35	126	4.3	1.4	0.6
Johnson	23	8	393	35	101	347	0	10	.000	26	36	.722	12	31	43	71	24	2	38	96	4.2	1.9	3.1
Bobbitt	26	17	552	35	127	.276	20	71	.282	16	22	.727	16	48	64	90	25	1	40	106	4.1	2.5	3.5
Dydek	2	0	14	2	5	.400	0	0	.000	0	0	.000	2	1	3	0	0	0	0	4	2.0	1.5	0.0
Jacobs	5	0	61	3	11	.273	2	5	.400	2	2	1.000	1	1	2	6	Ο	0	7	10	2.0	0.4	1.2
Page	27	1	243	16	49	.327	2	8	.250	8	12	.667	13	22	35	14	5	1	33	42	1.6	1.3	0.5
Thomas	20	0	159	12	34	.353	1	6	.167	4	8	.500	10	30	40	6	2	8	33	29	1.5	2.0	0.3
Moore	28	2	309	14	43	.328	0	0	.000	11	16	.688	17	28	45	17	4	5	48	39	1.4	1.6	0.6
Gissendanner	2	0	14	0	4	.000	0	1	.000	0	0	.000	2	0	2	0	0	0	2	0	0.0	1.0	0.0
SPARKS	34	170	7000	954	2248	.424	151	485	.311	539	717	.752	386	896	1282	613	251	216	713	2598	76.4	37.7	18.0
OPPONENTS	34	170	7000	888	2310	.384	185	547	.338	562	751	.748	359	768	1127	513	303	141	717	2523	74.2	33.1	15.1





2008 LOS ANGELES SPARKS GAME-BY-GAME RESULTS (20-14)

_							
NO.	DATE	OPPONENT	W-L	SCORE	HOME	ROAD	TOTAL
1	5/17	@Phoenix	W	99-94	0-0	1-0	1-0
2	5/25	@Atlanta	W	74-56	0-0	2-0	2-0
3	5/29	@Indiana	L	78-82 (2OT)	0-0	2-1	2-1
4	5/31	@Washington	W	70-59	0-0	3-1	3-1
5	6/3	@Chicago	W	81-77 (OT)	0-0	4-1	4-1
6	6/6	PHOENIX	L	79-85	0-1	4-1	4-2
7	6/11	DETROIT	W	80-73	1-1	4-1	5-2
8	6/13	CONNECTICUT	W	98-93 (OT)	2-1	4-1	6-2
9	6/14	@Sacramento	W	74-66	2-1	5-1	7-2
10	6/18	CHICAGO	W	80-67	3-1	5-1	8-2
11	6/20	@San Antonio	L	75-77	3-1	5-2	8-3
12	6/22	INDIANA	W	77-63	4-1	5-2	9-3
13	6/24	SEATTLE	W	76-62	5-1	5-2	10-3
14	6/26	WASHINGTON	L	74-77 (OT)	5-2	5-2	10-4
15	7/1	NEW YORK	L	78-89	5-3	5-2	10-5
16	7/3	MINNESOTA	L	70-88	5-4	5-2	10-6
17	7/6	PHOENIX	W	91-80	6-4	5-2	11-6
18	7/9	HOUSTON	W	82-74 (OT)	7-4	5-2	12-6
19	7/10	@Sacramento	L	69-87	7-4	5-3	12-7
20	7/12	@Seattle	L	52-70	7-4	5-4	12-8
21	7/14	SAN ANTONIO	W	75-62	8-4	5-4	13-8
22	7/17	@Phoenix	L'A	92-99	8-4	5-5	13-9
23	7/19	@Houston	L	72-75 (OT)	8-4	5-6	13-10
24	7/22	@Detroit	W	84-81	8-4	6-6	14-10
25	7/24	@Connecticut	L	61-87	8-4	6-7	14-11
26	7/25	@New York	L	68-69	8-4	6-8	14-12
27	7/27	@Minnesota	W	92-84 (OT)	8-4	7-8	15-12
28	8/28	SACRAMENTO	W	78-63	9-4	7-8	16-12
29	8/30	SAN ANTONIO	W	58-53	10-4	7-8	17-12
30	9/1	MINNESOTA	W	82-58	11-4	7-8	18-12
31	9/5	@San Antonio	L /	58-76	11-4	7-9	18-13
32	9/6	@Houston	W	84-66	11-4	8-9	19-13
33	9/11	ATLANTA		72-83	11-5	8-9	19-14
34	9/14	SEATTLE	W	65-48	12-5	8-9	20-14
WEST		W-L	PCT.	GB			
	ntonio-x	24-10	.706	esented by			
Seattle		22-12	.647	2.0			
	e-x ngeles-x		.588	4.0			
	nento-x	18-16	.529	6.0			
Houst		17-17	.500	7.0			
	sota-o	16-18	.471	8.0			
Phoen		16-18	.471 .471	8.0			
FIIOEN	11/2-0	10-10	. ~ / I	0.0			







Seated (L-R): Sherill Baker, Murriel Page, Sidney Spencer, Taj McWilliams-Franklin, Carla Christofferson, Kathy Goodman, Christi Thomas, Jessica Moore, LaToya Thomas, Temeka Johnson; Standing (L-R): Jeremy Golden, Michael Cooper, Margaret Mohr, Michael Abraham, Marta Fernandez, Mwadi Mabika, Kiesha Brown, Tye'sha Fluker, Michael McIntyre, Penny Toler, Marco Nunez, Thomas Archie

				-Fie	eld Go	als-	-3 Fi	eld Go	als-	-Fre	e Thr	ows-	-Re	eboun	ds-						-A	verag	es-
PLAYER	GP	GS	MIN	FGM	FGA	PCT	3FGM	3FGA	PCT	FTM	FTA	PCT	OFF	DEF	TOT	AST	STL	BLK	PF	PTS	PPG	RPG	APG
Holdsclaw	5	5	150	31	63	.492	2	3	.667	15	18	.833	9	19	228	15	6	3	14	79	15.8	5.6	3.0
Franklin	29	27	851	125	255	.490	3	13	.231	68	88	.773	69	101	170	49	34	30	75	321	11.1	5.9	1.7
Spencer	34	22	828	118	300	.393	54	123	.439	37	42	.881	48	90	138	42	27	11	86	327	9.6	4.1	1.2
Fernandez	34	20	891	107	282	.379	12	49	.245	71	89	.798	12	60	72	101	36	14	31	297	8.7	2.1	3.0
Baker	24	11	492	63	192	.328	7	33	.212	70	84	.833	17	52	69	77	36	2	58	203	8.5	2.9	3.2
C. Thomas	34	19	640	114	237	.481	6	17	.353	53	70	.757	66	113	179	18	22	9	119	287	8.4	5.3	0.5
Mabika	33	23	762	94	258	.364	36	116	.310	43	57	.754	16	110	126	72	28	4	90	267	8.1	3.8	2.2
L. Thomas	27	7	487	77	174	.443	16	38	.421	38	46	.826	27	34	61	32	9	7	63	208	7.7	2.3	1.2
Johnson	11	11	206	29	88	.330	1	3	.333	11	16	.688	4	25	29	30	8	1	17	70	6.4	2.6	2.7
Brown	27	0	327	39	99	.394	18	40	.450	35	40	.875	8	31	39	48	12	3	21	131	4.9	1.4	1.8
Page	34	8	627	71	170	.418	2	10	.200	19	24	.792	33	78	111	45	14	9	68	163	4.8	3.3	1.3
Moore	29	17	440	48	121	.397	0	0	.000	27	42	.643	36	52	88	18	6	6	64	123	4.2	3.0	0.6
Fluker	12	0	114	17	44	.386	1	2	.500	4	7	.571	9	10	19	3	3	7	13	39	3.3	1.6	0.3
Willis	8	0	77	7	20	.350	2	9	.222	2	4	.500	2	7	9	4	4	1	10	18	2.3	1.1	0.5
Tillis	3	0	8	0	2	.000	0	0	.000	0	0	.000	0	1	1	0	0	0	3	0	0.0	0.3	0.0
SPARKS	34	170	6900	940	2305	.408	160	456	.351	493	627	.786	356	783	1139	554	245	107	732	2533	74.5	33.5	16.3
OPPONENTS	34	170	6900	954	2212	.431	191	537	.356	609	800	.761	343	836	1179	626	290	137	605	2708	79.6	34.7	18.1





2007 LOS ANGELES SPARKS GAME-BY-GAME RESULTS (10-24)

NO. DATE OPPONENT W-L SCORE HOME ROAD TOTAL								
1	NO.	DATE	OPPONENT	W-L	SCORE	HOME	ROAD	TOTAL
\$ 5/26 @Connecticut W	1	5/22	@Chicago	W	81-64	0-0	1-0	1-0
\$ 5/26 @Connecticut W	2	5/24	@Indiana	L	70-83	0-0	1-1	1-1
5 6/8 MINNESOTA W 74-71 2-0 2-2 3-2 6 6/13 HOUSTON W 74-71 2-0 2-2 4-2 7 6/16 @Minnesota L 58-83 2-0 3-2 5-2 8 6/16 @Minnesota L 58-83 2-0 3-3 5-3 9 6/18 DETROIT L 73-79 2-1 3-3 5-4 10 6/20 @Houston L 64-74 2-1 3-4 6-5 11 6/22 SACRAMENTO W 96-88 (207) 3-1 3-4 6-5 12 6/24 SEATTLE L 71-83 3-2 3-4 7-6 14 6/29 NEW YORK L 68-80 4-3 3-4 7-7 15 7/1 CHICAGO L 71-74 (OT) 4-4 3-5 7-9 17 7/5 INDIAN L 76-65-74 <td>3</td> <td></td> <td>@Connecticut</td> <td>W</td> <td>88-68</td> <td>0-0</td> <td>2-1</td> <td>2-1</td>	3		@Connecticut	W	88-68	0-0	2-1	2-1
5 6/8 MINNESOTA W 74-71 2-0 2-2 3-2 6 6/13 HOUSTON W 74-71 2-0 2-2 4-2 7 6/16 @Minnesota L 58-83 2-0 3-2 5-2 8 6/16 @Minnesota L 58-83 2-0 3-3 5-3 9 6/18 DETROIT L 73-79 2-1 3-3 5-4 10 6/20 @Houston L 64-74 2-1 3-4 6-5 11 6/22 SACRAMENTO W 96-88 (207) 3-1 3-4 6-5 12 6/24 SEATTLE L 71-83 3-2 3-4 7-6 14 6/29 NEW YORK L 68-80 4-3 3-4 7-7 15 7/1 CHICAGO L 71-74 (OT) 4-4 3-5 7-9 17 7/5 INDIAN L 76-65-74 <td>4</td> <td>6/2</td> <td>@Sacramento</td> <td>L</td> <td>85-88</td> <td>0-0</td> <td>2-2</td> <td>2-2</td>	4	6/2	@Sacramento	L	85-88	0-0	2-2	2-2
6 6/13 HOUSTON W 74-71 2-0 2-2 4-2 7 6/15 @Washington W 89-80 2-0 3-2 5-2 8 6/16 @Minnesota L 58-83 2-0 3-3 5-3 9 6/18 DETROIT L 73-79 2-1 3-3 5-4 10 6/20 @Houston L 64-74 2-1 3-4 5-5 11 6/22 SACRAMENTO W 96-88 (2OT) 3-1 3-4 6-5 12 6/24 SEATTLE L 71-83 3-2 3-4 6-6 13 6/27 SACRAMENTO W 74-66 4-2 3-4 7-6 14 6/29 NEW YORK L 68-80 4-3 3-4 7-7 15 7/1 CHICAGO L 71-74 (OT) 4-4 3-4 7-8 16 7/3 @Seattle L 71-90 4-4 3-5 7-9 17 7/5 INDIANA L 56-57 4-5 3-5 7-10 18 7/7 CONNECTICUT L 89-110 4-6 3-5 7-11 19 7/10 SEATTLE L 47-82 4-7 3-5 7-12 20 7/17 SAN ANTONIO L 61-63 4-8 3-5 7-13 21 7/20 @Phoenix W 87-77 4-8 4-5 8-13 22 7/24 @Sacramento L 59-67 4-8 4-6 8-14 23 7/27 @Minnesota L 76-85 4-8 4-7 8-15 24 7/29 @Detroit L 73-75 4-8 4-8 8-16 25 7/31 @New York W 73-63 4-8 5-9 9-17 27 8/4 @San Antonio L 67-86 4-8 5-9 9-17 28 8/7 PHOENIX L 93-96 4-9 5-10 9-19 29 8/9 WASHINGTON L 75-80 4-10 5-11 9-21 31 8/12 MINNESOTA W 89-80 5-10 5-11 10-21 32 8/14 SAN ANTONIO L 77-84 (OT) 5-11 10-22 33 8/17 @Seattle L 77-86 3-9 34 8/19 HOUSTON L 72-82 5-12 5-12 10-23 34 8/19 HOUSTON L 75-88 3.0 Seattle-x 17-17 500 6.0 Houston-o 13-21 382 10.0 Houston-o 13-21 382 10.0 Houston-o 10-24 2.94 13.0				W	90-87	1-0	2-2	3-2
7 6/15 @Washington W 89-80 2-0 3-2 5-2 8 6/16 @Minnesota L 58-83 2-0 3-3 5-3 9 6/8 DETROIT L 73-79 2-1 3-3 5-3 5-4 10 6/20 @Houston L 64-74 2-1 3-4 5-5 11 6/22 SACRAMENTO W 96-88 (2OT) 3-1 3-4 6-5 12 6/24 SEATTLE L 71-83 3-2 3-4 6-6 13 6/27 SACRAMENTO W 74-66 4-2 3-4 7-6 14 6/29 NEW YORK L 68-80 4-3 3-4 7-7 15 7/1 CHICAGO L 71-74 (OT) 4-4 3-4 7-8 16 7/3 @Seattle L 71-90 4-4 3-5 7-9 17 7/5 INDIANA L 56-57 4-5 3-5 7-10 18 7/7 CONNECTICUT L 89-110 4-6 3-5 7-11 19 7/10 SEATTLE L 47-82 4-7 3-5 7-12 20 7/17 SAN ANTONIO L 61-63 4-8 3-5 7-13 21 7/20 @Phoenix W 87-77 4-8 4-5 8-13 22 7/24 @Sacramento L 59-67 4-8 4-6 8-14 7/29 @Detroit L 73-75 4-8 4-8 4-5 8-13 22 7/29 @Detroit L 73-75 4-8 4-8 4-7 8-15 24 7/29 @Detroit L 73-75 4-8 4-8 8-16 25 7/31 @New York W 73-63 4-8 5-9 9-17 27 8/4 @San Antonio L 66-86 4-8 5-9 9-17 27 8/4 @San Antonio L 67-86 4-8 5-9 9-17 27 8/4 MINNESOTA W 83-90 5-10 5-11 10-21 32 8/14 SAN ANTONIO L 75-80 4-10 5-11 10-21 32 8/14 SAN ANTONIO L 75-80 4-10 5-11 10-21 32 8/14 SAN ANTONIO L 75-80 4-10 5-11 10-21 32 8/14 SAN ANTONIO L 77-84 (OT) 5-11 5-11 10-22 33 8/17 @Seattle L 77-97 5-11 5-12 10-23 34 8/19 HOUSTON L 77-82 5-12 5-12 10-24 10-24 10-24 13.0 Houston-o 13-21 3.82 10.0 Minnesota-o 10-24 2.94 13.0				W		2-0		4-2
8 6/16 @Minnesota L 58-83 2-0 3-3 5-3 9 6/18 DETROIT L 73-79 2-1 3-3 5-4 10 6/20 @Houston L 64-74 2-1 3-4 5-5 11 6/22 SACRAMENTO W 96-88 (2OT) 3-1 3-4 6-5 12 6/24 SEATTLE L 71-83 3-2 3-4 6-6 13 6/27 SACRAMENTO W 74-66 4-2 3-4 7-6 14 6/29 NEW YORK L 68-80 4-3 3-4 7-7 15 7/1 CHICAGO L 71-74 (OT) 4-4 3-4 7-8 16 7/3 @Seattle L 71-90 4-4 3-5 7-9 17 7/5 INDIANA L 56-57 4-5 3-5 7-10 18 7/7 CONNECTICUT L 89-110 4-6 3-5 7-11 19 7/10 SEATTLE L 47-82 4-7 3-5 7-12 20 7/17 SAN ANTONIO L 61-63 4-8 3-5 7-13 21 7/20 @Phoenix W 87-77 4-8 4-5 8-13 22 7/24 @Sacramento L 59-67 4-8 4-6 8-14 23 7/27 @Minnesota L 76-85 4-8 4-7 8-15 24 7/29 @Detroit L 73-75 4-8 4-8 4-6 8-14 25 7/31 @New York W 73-63 4-8 5-9 9-17 27 8/4 @San Antonio L 56-66 4-8 5-9 9-17 27 8/4 @San Antonio L 56-66 4-8 5-9 9-17 28 8/7 PHOENIX L 93-96 4-9 5-10 9-18 28 8/7 PHOENIX L 93-96 4-9 5-10 9-19 29 8/9 WASHINGTON L 72-82 5-10 5-11 10-21 31 8/12 MINNESOTA W 89-80 5-10 5-11 10-21 32 8/14 SAN ANTONIO L 72-82 5-12 5-12 10-23 34 8/19 HOUSTON L 72-82 5-12 5-12 10-23 34 8/19 HOUSTON L 72-82 5-12 5-12 10-24 WEST W-L PCT. DIE GB				W				5-2
9 6/18 DETROIT L 73-79 2-1 3-3 5-4 10 6/20 @Houston L 64-74 2-1 3-4 5-5 11 6/22 SACRAMENTO W 96-88 (2OT) 3-1 3-4 6-5 12 6/24 SEATTLE L 71-83 3-2 3-4 6-6 13 6/27 SACRAMENTO W 74-66 4-2 3-4 7-6 14 6/29 NEW YORK L 68-80 4-3 3-4 7-7 15 7/1 CHICAGO L 71-74 (OT) 4-4 3-4 7-8 16 7/3 @Seattle L 71-90 4-4 3-5 7-9 17 7/5 INDIANA L 56-57 4-5 3-5 7-10 18 7/7 CONNECTICUT L 89-110 4-6 3-5 7-11 19 7/10 SEATTLE L 47-82 4-7 3-5 7-12 20 7/17 SAN ANTONIO L 61-63 4-8 3-5 7-12 20 7/17 SAN ANTONIO L 59-67 4-8 4-5 8-13 21 7/20 @Phoenix W 87-77 4-8 4-5 8-13 22 7/24 @Sacramento L 59-67 4-8 4-6 8-14 23 7/27 @Minnesota L 76-85 4-8 4-7 8-15 24 7/29 @Detroit L 73-75 4-8 4-8 8-16 25 7/31 @New York W 73-63 4-8 5-9 9-17 27 8/4 @San Antonio L 56-66 4-8 5-9 9-17 27 8/4 @San Antonio L 56-66 4-8 5-9 9-17 27 8/4 @San Antonio L 56-66 4-8 5-9 9-17 27 8/4 @San Antonio L 56-66 4-8 5-9 9-17 28 8/7 PHOENIX L 93-96 4-9 5-10 9-18 28 8/7 PHOENIX L 93-96 4-9 5-10 9-19 29 8/9 WASHINGTON L 75-80 4-10 5-11 9-21 31 8/12 MINNESOTA W 89-80 5-10 5-11 10-21 32 8/14 SAN ANTONIO L 77-84 (OT) 5-11 5-12 10-23 34 8/19 HOUSTON L 77-82 5-12 5-12 10-24 WEST W-L PCT. GB BEADY WHINNESOTA W 89-80 5-10 5-11 10-21 5-24 13-21 .382 10.0 Minnesota-0 10-24 .294 13.0	8			L .	58-83	2-0	3-3	5-3
10								
11							3-4	5-5
12 6/24 SEATTLE L 71-83 3-2 3-4 6-6 13 6/27 SACRAMENTO W 74-66 4-2 3-4 7-6 14 6/29 NEW YORK L 68-80 4-3 3-4 7-7 15 7/1 CHICAGO L 71-74 (OT) 4-4 3-4 7-8 16 7/3 @Seattle L 71-90 4-4 3-5 7-9 17 7/5 INDIANA L 56-57 4-5 3-5 7-9 17 7/5 INDIANA L 56-57 4-5 3-5 7-10 18 7/7 CONNECTICUT L 89-110 4-6 3-5 7-11 19 7/10 SEATTLE L 47-82 4-7 3-5 7-12 20 7/17 SAN ANTONIO L 61-63 4-8 3-5 7-13 21 7/20 @Phoenix W 87-77 4-8 4-5 8-13 22 7/24 @Sacramento L 59-67 4-8 4-6 8-14 23 7/27 @Minnesota L 76-85 4-8 4-7 8-15 24 7/29 @Detroit L 73-75 4-8 4-8 8-16 25 7/31 @New York W 73-63 4-8 5-8 9-16 26 8/3 @Houston L 56-66 4-8 5-9 9-17 27 8/4 @San Antonio L 67-86 4-8 5-10 9-18 28 8/7 PHOENIX L 93-96 4-9 5-10 9-19 29 8/9 WASHINGTON L 75-80 4-10 5-10 9-20 30 8/11 @Phoenix L 83-100 4-10 5-11 10-21 31 8/12 MINNESOTA W 89-80 5-10 5-11 10-21 32 8/14 SAN ANTONIO L 77-84 (OT) 5-11 5-11 10-22 33 8/17 @Seattle L 77-97 5-11 5-12 10-23 34 8/19 HOUSTON L 72-82 5-12 5-12 10-24 WEST W-L PCT. GB HOUSTON 13-21 382 10.0 Houston-0 13-21 382 10.0 Houston-0 13-21 382 10.0	11			W	96-88 (2OT)		3-4	
13 6/27 SACRAMENTO W 74-66 4-2 3-4 7-6 14 6/29 NEW YORK L 68-80 4-3 3-4 7-7 15 7/1 CHICAGO L 71-74 (OT) 4-4 3-4 7-8 16 7/3 @Seattle L 71-90 4-4 3-5 7-9 17 7/5 INDIANA L 56-57 4-5 3-5 7-10 18 7/7 CONNECTICUT L 89-110 4-6 3-5 7-11 19 7/10 SEATTLE L 47-82 4-7 3-5 7-12 20 7/17 SAN ANTONIO L 61-63 4-8 3-5 7-13 21 7/20 @Phoenix W 87-77 4-8 4-5 8-13 22 7/24 @Sacramento L 59-67 4-8 4-6 8-14 23 7/27 @Minnesota L 76-85 4-8 4-7 8-15 24 7/29 @Detroit L 73-75 4-8 4-8 <								
14 6/29 NEW YORK L 68-80 4-3 3-4 7-7 15 7/1 CHICAGO L 71-74 (OT) 4-4 3-4 7-8 16 7/3 @Seattle L 71-90 4-4 3-5 7-9 17 7/5 INDIANA L 56-57 4-5 3-5 7-10 18 7/7 CONNECTICUT L 89-110 4-6 3-5 7-11 19 7/10 SEATTLE L 47-82 4-7 3-5 7-12 20 7/17 SAN ANTONIO L 61-63 4-8 3-5 7-13 21 7/20 @Phoenix W 87-77 4-8 4-5 8-13 22 7/24 @Sacramento L 59-67 4-8 4-6 8-14 23 7/27 @Minnesota L 76-85 4-8 4-7 8-15 24 7/29 @Detroit L 73-75 4-8 4-8 8-16 25 7/31 @New York W 73-63 4-8 5			SACRAMENTO	W			3-4	
15 7/1 CHICAGO L 71-74 (OT) 4-4 3-4 7-8 16 7/3 @Seattle L 71-90 4-4 3-5 7-9 17 7/5 INDIANA L 56-57 4-5 3-5 7-10 18 7/7 CONNECTICUT L 89-110 4-6 3-5 7-11 19 7/10 SEATTLE L 47-82 4-7 3-5 7-12 20 7/17 SAN ANTONIO L 61-63 4-8 3-5 7-13 21 7/20 @Phoenix W 87-77 4-8 4-5 8-13 22 7/24 @Sacramento L 59-67 4-8 4-6 8-14 23 7/27 @Minnesota L 76-85 4-8 4-7 8-15 24 7/29 @Detroit L 73-75 4-8 4-8 8-16 25 7/31 @New York W 73-63 4-8 5-8 9-16 26 8/3 @Houston L 56-66 4-8 5-9 9-17 27 8/4 @San Antonio L 67-86 4-8 5-10 9-18 28 8/7 PHOENIX L 93-96 4-9 5-10 9-19 29 8/9 WASHINGTON L 75-80 4-10 5-10 9-20 30 8/11 @Phoenix L 83-100 4-10 5-11 9-21 31 8/12 MINNESOTA W 89-80 5-10 5-11 10-21 32 8/14 SAN ANTONIO L 77-84 (OT) 5-11 5-12 10-23 34 8/19 HOUSTON L 72-82 5-12 5-12 10-24								
16 7/3 @Seattle L 71-90 4-4 3-5 7-9 17 7/5 INDIANA L 56-57 4-5 3-5 7-10 18 7/7 CONNECTICUT L 89-110 4-6 3-5 7-11 19 7/10 SEATTLE L 47-82 4-7 3-5 7-12 20 7/17 SAN ANTONIO L 61-63 4-8 3-5 7-13 21 7/20 @Phoenix W 87-77 4-8 4-5 8-13 22 7/24 @Sacramento L 59-67 4-8 4-6 8-14 23 7/27 @Minnesota L 76-85 4-8 4-7 8-15 24 7/29 @Detroit L 73-75 4-8 4-8 8-16 25 7/31 @New York W 73-63 4-8 5-8 9-16 26 8/3 @Houston L 56-66 4-8 5-9 9-17 27 8/4 @San Antonio L 67-86 4-8 5-10 9-18 <								
17 7/5 INDIANA L 56-57 4-5 3-5 7-10 18 7/7 CONNECTICUT L 89-110 4-6 3-5 7-11 19 7/10 SEATTLE L 47-82 4-7 3-5 7-12 20 7/17 SAN ANTONIO L 61-63 4-8 3-5 7-13 21 7/20 @Phoenix W 87-77 4-8 4-5 8-13 22 7/24 @Sacramento L 59-67 4-8 4-6 8-14 23 7/27 @Minnesota L 76-85 4-8 4-7 8-15 24 7/29 @Detroit L 73-75 4-8 4-8 8-16 25 7/31 @New York W 73-63 4-8 5-8 9-16 26 8/3 @Houston L 56-66 4-8 5-9 9-17 27 8/4 @San Antonio L 67-86 4-8 5-10 9-18 28 8/7 PHOENIX L 93-96 4-9 5-10 9-19 29 8/9 WASHINGTON L 75-80 4-10 5-10 9-20 30 8/11 @Phoenix L 83-100 4-10 5-11 9-21 31 8/12 MINNESOTA W 89-80 5-10 5-11 10-21 32 8/14 SAN ANTONIO L 77-84 (OT) 5-11 5-11 10-22 33 8/17 @Seattle L 77-97 5-11 5-12 10-23 34 8/19 HOUSTON L 72-82 5-12 5-12 10-24 WEST W-L PCT. GB 164 WEST W-L PCT. GB 164 WEST W-L PCT. GB 164 Minnesota-0 10-24 2.94 13.0								
18 7/7 CONNECTICUT L 89-110 4-6 3-5 7-11 19 7/10 SEATTLE L 47-82 4-7 3-5 7-12 20 7/17 SAN ANTONIO L 61-63 4-8 3-5 7-13 21 7/20 @Phoenix W 87-77 4-8 4-5 8-13 22 7/24 @Sacramento L 59-67 4-8 4-6 8-14 23 7/27 @Minnesota L 76-85 4-8 4-7 8-15 24 7/29 @Detroit L 73-75 4-8 4-8 8-16 25 7/31 @New York W 73-63 4-8 5-8 9-16 26 8/3 @Houston L 56-66 4-8 5-9 9-17 27 8/4 @San Antonio L 67-86 4-8 5-10 9-18 28 8/7 PHOENIX L 93-96 4-9 5-10 9-19 29 8/9 WASHINGTON L 75-80 4-10 5-11 10-21 31 8/12 MINNESOTA W				L AND				7-10
19								
20 7/17 SAN ANTONIO L 61-63 4-8 3-5 7-13 21 7/20 @Phoenix W 87-77 4-8 4-5 8-13 22 7/24 @Sacramento L 59-67 4-8 4-6 8-14 23 7/27 @Minnesota L 76-85 4-8 4-7 8-15 24 7/29 @Detroit L 73-75 4-8 4-8 8-16 25 7/31 @New York W 73-63 4-8 5-8 9-16 26 8/3 @Houston L 56-66 4-8 5-9 9-17 27 8/4 @San Antonio L 67-86 4-8 5-10 9-18 28 8/7 PHOENIX L 93-96 4-9 5-10 9-19 29 8/9 WASHINGTON L 75-80 4-10 5-10 9-20 30 8/11 @Phoenix L 83-100 4-10 5-11 9-21 31 8/12 MINNESOTA W 89-80 5-10 5-11 10-21 32 8/14 SAN ANTONIO L 77-84 (OT) 5-11 5-11 10-22 33 8/17 @Seattle L 77-97 5-11 5-12 10-23 34 8/19 HOUSTON L 72-82 5-12 5-12 10-24 WEST W-L PCT. TO GB 100 WEST W-L PCT. TO GB 100 Minnesota-0 10-24 .294 13.0			SEATTLE	LOS		4-7		7-12
21			SAN ANTONIO	L				
22 7/24 @Sacramento L 59-67 4-8 4-6 8-14 23 7/27 @Minnesota L 76-85 4-8 4-7 8-15 24 7/29 @Detroit L 73-75 4-8 4-8 8-16 25 7/31 @New York W 73-63 4-8 5-8 9-16 26 8/3 @Houston L 56-66 4-8 5-9 9-17 27 8/4 @San Antonio L 67-86 4-8 5-10 9-18 28 8/7 PHOENIX L 93-96 4-9 5-10 9-19 29 8/9 WASHINGTON L 75-80 4-10 5-10 9-20 30 8/11 @Phoenix L 83-100 4-10 5-11 9-21 31 8/12 MINNESOTA W 89-80 5-10 5-11 10-21 32 8/14 SAN ANTONIO L 77-97 5-11 5-12 10-23 34 8/19 HOUSTO	21		@Phoenix	W		4-8	4-5	8-13
23 7/27 @Minnesota L 76-85 4-8 4-7 8-15 24 7/29 @Detroit L 73-75 4-8 4-8 8-16 25 7/31 @New York W 73-63 4-8 5-8 9-16 26 8/3 @Houston L 56-66 4-8 5-9 9-17 27 8/4 @San Antonio L 67-86 4-8 5-10 9-18 28 8/7 PHOENIX L 93-96 4-9 5-10 9-19 29 8/9 WASHINGTON L 75-80 4-10 5-10 9-20 30 8/11 @Phoenix L 83-100 4-10 5-11 9-21 31 8/12 MINNESOTA W 89-80 5-10 5-11 10-21 32 8/14 SAN ANTONIO L 77-84 (OT) 5-11 5-11 10-22 33 8/17 @Seattle L 77-97 5-11 5-12 10-23 34 8/19 HOUSTON L 72-82 5-12 5-12 10-24 WEST W-L PCT. GB San Antonio-x 20-14 .588 3.0 Sacramento-x 19-15 .559 4.0 Seattle-x 17-17 .500 6.0 Houston-o 13-21 .382 10.0 Minnesota-o 10-24 .294 13.0			@Sacramento	L	59-67	4-8	4-6	8-14
25 7/31 @New York W 73-63 4-8 5-8 9-16 26 8/3 @Houston L 56-66 4-8 5-9 9-17 27 8/4 @San Antonio L 67-86 4-8 5-10 9-18 28 8/7 PHOENIX L 93-96 4-9 5-10 9-19 29 8/9 WASHINGTON L 75-80 4-10 5-10 9-20 30 8/11 @Phoenix L 83-100 4-10 5-11 9-21 31 8/12 MINNESOTA W 89-80 5-10 5-11 10-21 32 8/14 SAN ANTONIO L 77-84 (OT) 5-11 5-11 10-22 33 8/17 @Seattle L 77-97 5-11 5-12 10-23 34 8/19 HOUSTON L 72-82 5-12 5-12 10-24 WEST W-L PCT. GB Phoenix-x 23-11 .676 San Antonio-x 20-14 .588 3.0 Sacramento-x 19-15 .559 4.0 Seattle-x 17-17 .500 6.0 Houston-o 13-21 .382 10.0 Minnesota-o 10-24 .294 13.0	23	7/27	_	L	76-85	4-8	4-7	8-15
26 8/3 @Houston L 56-66 4-8 5-9 9-17 27 8/4 @San Antonio L 67-86 4-8 5-10 9-18 28 8/7 PHOENIX L 93-96 4-9 5-10 9-19 29 8/9 WASHINGTON L 75-80 4-10 5-10 9-20 30 8/11 @Phoenix L 83-100 4-10 5-11 9-21 31 8/12 MINNESOTA W 89-80 5-10 5-11 10-21 32 8/14 SAN ANTONIO L 77-84 (OT) 5-11 5-11 10-22 33 8/17 @Seattle L 77-97 5-11 5-12 10-23 34 8/19 HOUSTON L 72-82 5-12 5-12 10-24 WEST W-L PCT. GB San Antonio-x 20-14 5-588 3.0 Sacramento-x 19-15 5-59 4.0 Seattle-x 17-17 500 6.0 Houston-o 13-21 382 10.0 Minnesota-o 10-24 2.94 13.0	24	7/29	@Detroit	L	73-75	4-8	4-8	8-16
27 8/4 @San Antonio L 67-86 4-8 5-10 9-18 28 8/7 PHOENIX L 93-96 4-9 5-10 9-19 29 8/9 WASHINGTON L 75-80 4-10 5-10 9-20 30 8/11 @Phoenix L 83-100 4-10 5-11 9-21 31 8/12 MINNESOTA W 89-80 5-10 5-11 10-21 32 8/14 SAN ANTONIO L 77-84 (OT) 5-11 5-11 10-21 33 8/17 @Seattle L 77-97 5-11 5-12 10-23 34 8/19 HOUSTON L 72-82 5-12 5-12 10-24 WEST W-L PCT.	25	7/31	@New York	W	73-63	4-8	5-8	9-16
27 8/4 @San Antonio L 67-86 4-8 5-10 9-18 28 8/7 PHOENIX L 93-96 4-9 5-10 9-19 29 8/9 WASHINGTON L 75-80 4-10 5-10 9-20 30 8/11 @Phoenix L 83-100 4-10 5-11 9-21 31 8/12 MINNESOTA W 89-80 5-10 5-11 10-21 32 8/14 SAN ANTONIO L 77-84 (OT) 5-11 5-11 10-21 33 8/17 @Seattle L 77-97 5-11 5-12 10-23 34 8/19 HOUSTON L 72-82 5-12 5-12 10-24 WEST W-L PCT.	26	8/3	@Houston	L	56-66	4-8	5-9	9-17
29 8/9 WASHINGTON L 75-80 4-10 5-10 9-20 30 8/11 @Phoenix L 83-100 4-10 5-11 9-21 31 8/12 MINNESOTA W 89-80 5-10 5-11 10-21 32 8/14 SAN ANTONIO L 77-84 (OT) 5-11 5-11 10-21 33 8/17 @Seattle L 77-97 5-11 5-12 10-23 34 8/19 HOUSTON L 72-82 5-12 5-12 10-24 WEST W-L PCT. GB 6B	27		@San Antonio	L	67-86	4-8	5-10	9-18
29 8/9 WASHINGTON L 75-80 4-10 5-10 9-20 30 8/11 @Phoenix L 83-100 4-10 5-11 9-21 31 8/12 MINNESOTA W 89-80 5-10 5-11 10-21 32 8/14 SAN ANTONIO L 77-84 (OT) 5-11 5-11 10-21 33 8/17 @Seattle L 77-97 5-11 5-12 10-23 34 8/19 HOUSTON L 72-82 5-12 5-12 10-24 WEST W-L PCT. GB 6B	28	8/7	PHOENIX	L	93-96	4-9	5-10	9-19
30 8/11 @Phoenix L 83-100 4-10 5-11 9-21 31 8/12 MINNESOTA W 89-80 5-10 5-11 10-21 32 8/14 SAN ANTONIO L 77-84 (OT) 5-11 5-11 10-22 33 8/17 @Seattle L 77-97 5-11 5-12 10-23 34 8/19 HOUSTON L 72-82 5-12 5-12 10-24 WEST W-L PCT. GB Phoenix-x 23-11 .676 San Antonio-x 20-14 .588 3.0 Sacramento-x 19-15 .559 4.0 Seattle-x 17-17 .500 6.0 Houston-o 13-21 .382 10.0 Minnesota-o 10-24 .294 13.0			WASHINGTON	L	75-80	4-10	5-10	9-20
31 8/12 MINNESOTA W 89-80 5-10 5-11 10-21 32 8/14 SAN ANTONIO L 77-84 (OT) 5-11 5-11 10-22 33 8/17 @Seattle L 77-97 5-11 5-12 10-23 34 8/19 HOUSTON L 72-82 5-12 5-12 10-24 WEST W-L PCT. GB GB Colspan="6">Colspan			@Phoenix	L / LD	83-100	4-10	5-11	9-21
32 8/14 SAN ANTONIO L 77-84 (OT) 5-11 5-11 10-22 33 8/17 @Seattle L 77-97 5-11 5-12 10-23 34 8/19 HOUSTON L 72-82 5-12 5-12 10-24 WEST W-L PCT. GB Colspan="6">GB	31		MINNESOTA	W			5-11	10-21
33 8/17 @Seattle L 77-97 5-11 5-12 10-23 34 8/19 HOUSTON L 72-82 5-12 5-12 10-24 WEST W-L PCT. GB 10-24 WEST W-L PCT. GB 10-24 Phoenix-x 23-11 .676 San Antonio-x 20-14 .588 3.0 Sacramento-x 19-15 .559 4.0 Seattle-x 17-17 .500 6.0 Houston-o 13-21 .382 10.0 Minnesota-o 10-24 .294 13.0			SAN ANTONIO					10-22
WEST W-L PCT. GB Phoenix-x 23-11 .676 San Antonio-x 20-14 .588 3.0 Sacramento-x 19-15 .559 4.0 Seattle-x 17-17 .500 6.0 Houston-o 13-21 .382 10.0 Minnesota-o 10-24 .294 13.0	33		@Seattle			5-11	5-12	10-23
Phoenix-x 23-11 .676 San Antonio-x 20-14 .588 3.0 Sacramento-x 19-15 .559 4.0 Seattle-x 17-17 .500 6.0 Houston-o 13-21 .382 10.0 Minnesota-o 10-24 .294 13.0			HOUSTON	L //				
Phoenix-x 23-11 .676 San Antonio-x 20-14 .588 3.0 Sacramento-x 19-15 .559 4.0 Seattle-x 17-17 .500 6.0 Houston-o 13-21 .382 10.0 Minnesota-o 10-24 .294 13.0								
Phoenix-x 23-11 .676 San Antonio-x 20-14 .588 3.0 Sacramento-x 19-15 .559 4.0 Seattle-x 17-17 .500 6.0 Houston-o 13-21 .382 10.0 Minnesota-o 10-24 .294 13.0	WEST		W-L	PCT.	EGB Ted by			
Sacramento-x 19-15 .559 4.0 Seattle-x 17-17 .500 6.0 Houston-o 13-21 .382 10.0 Minnesota-o 10-24 .294 13.0	Phoer	nix-x	23-11	.676				
Seattle-x 17-17 .500 6.0 Houston-o 13-21 .382 10.0 Minnesota-o 10-24 .294 13.0	San A	ntonio-x	20-14	.588	3.0			
Seattle-x 17-17 .500 6.0 Houston-o 13-21 .382 10.0 Minnesota-o 10-24 .294 13.0	Sacrai	mento-x	19-15					
Houston-o 13-21 .382 10.0 Minnesota-o 10-24 .294 13.0	Seattl	e-x						
Minnesota-o 10-24 .294 13.0 Life Gramance Company								
	Minne	sota-o						
	Los A	ngeles-o	10-24	.294	13.0			







Seated (L-R): Bob Dominguez, Jessica Moore, Christi Thomas, Lisa Leslie, Johnny Buss, Murriel Page, Mwadi Mabika, Chamique Holdsclaw, Thomas Archie; Standing (L-R): Margaret Mohr, Michael Abraham, Joe Bryant, Tamara Moore, Doneeka Lewis, Lisa Willis, Brandi Davis, Temeka Johnson, Marco Nunez, Rondre Jackson, Penny Toler

				-Eic	eld Go	alc-	_7 Ei	eld Go	alc-	-Ero	e Thr	014/5-	-Da	eboun	ds-						_ ^ \	verag	05-
PLAYER	GP	GS	MIN	FGM	FGA	PCT	3FGM	3FGA	PCT	FTM	FTA	PCT	OFF	DEF	TOT	AST	STL	BLK	PF	PTS	PPG	RPG	APG
Leslie	34	34	1043	257	503	.511	8	20	.400	158	243	.650	83	240	323	108	51	57	115	680	20.0	9.5	3.2
Holdsclaw	25	0	739	148	315	.470	3	15	.200	76	86	.884	57	95	152	56	34	9	58	375	15.0	6.1	2.2
Mabika	32	32	679	92	244	.377	32	96	.333	56	63	.889	17	47	64	48	19	6	77	272	8.5	2.0	1.5
Johnson	32	30	808	102	254	.402	3	26	.115	48	60	.800	15	82	97	161	47	1	57	255	8.0	3.0	5.0
T. Moore	34	33	634	68	145	.469	17	49	.347	53	66	.803	16	55	71	65	33	8	59	206	6.1	2.1	1.9
Thomas	27	1	539	65	133	.489	4	20	.200	30	47	.638	43	100	143	26	20	14	80	164	6.1	5.3	1.0
Page	34	4	690	66	140	.471	0	3	.000	35	46	.761	40	81	121	33	17	9	63	167	4.9	3.6	1.0
Willis	24	0	320	35	91	.385	19	52	.365	22	31	.710	13	30	43	10	26	0	25	111	4.6	1.8	0.4
J. Moore	34	33	653	59	136	.434	0	2	.000	29	38	.763	35	63	98	24	22	9	79	147	4.3	2.9	0.7
Lewis	34	3	456	46	144	.319	18	61	.295	21	23	.913	9	33	42	66	14	4	26	131	3.9	1.2	1.9
Davis	14	0	118	14	53	.264	7	33	.212	6	10	.600	1	12	13	8	5	1	11	41	2.9	0.9	0.6
Stansbury	4	0	23	3	8	.375	0	0	.000	0	0	.000	6	1	7	2	1	2	4	6	1.5	1.8	0.5
Ndongue	17	0	111	7	27	.259	0	0	.000	6	13	.462	15	11	26	3	7	8	23	20	1.2	1.5	0.2
Vilipic	2	0	12	0	2	.000	0	0	.000	0	0	.000	0	2	2	0	0	1	2	0	0.0	1.0	0.0
SPARKS	34	170	6825	962	2195	.438	111	3777	.294	540	726	.744	350	852	1202	610	296	129	679	2575	75.7	35.4	17.9
OPPONENTS	34	170	6825	873	2184	.400	196	570	.344	534	721	.741	336	746	1082	565	284	128	636	2476	72.8	31.8	16.6



2006 LOS ANGELES SPARKS GAME-BY-GAME RESULTS (25-9)

NO.	DATE	OPPONENT	W-L	SCORE	HOME	ROAD	TOTAL
	5/21	@Seattle	L	67-90	0-0	O-1	0-1
2	5/23	@Charlotte	W	72-65	0-0	1-1	1-1
3	5/25	@San Antonio	W	80-71	0-0	2-1	2-1
4	5/30	@Chicago	W	64-55	0-0	3-1	3-1
5	5/31	@Minnesota	L AND	71-114	0-0	3-2	3-2
5	6/3	@New York	L/AMEDA N	79-89 (OT)	0-0	3-3	3-3
7	6/7	DETROIT	W	86-78	1-0	3-3	4-3
3	6/9	CHICAGO	W	73-65	2-0	3-3	5-3
9	6/13	PHOENIX	W	98-84	3-0	3-3	6-3
0	6/17	CONNECTICUT	W	82-70	4-0	3-3	7-3
1	6/18	SACRAMENTO	W	80-69	5-0	3-3	8-3
2	6/21	HOUSTON	W	75-55	6-0	3-3	9-3
3	6/23	@Sacramento	W	77-63	6-0	4-3	10-3
4	6/25	SAN ANTONIO	W	105-80	7-0	4-3	11-3
5	6/28	SEATTLE	L	67-75	7-1	4-3	11-4
6	6/30	PHOENIX	W	85-83	8-1	4-3	12-4
7	7/1	WASHINGTON	W	80-75	9-1	4-3	13-4
8	7/3	SAN ANTONIO		63-85	9-2	4-3	13-5
9	7/5	HOUSTON	W	74-62	10-2	4-3	14-5
0	7/7	INDIANA	W	72-60	11-2	4-3	15-5
1	7/8	CHARLOTTE	W	66-64	12-2	4-3	16-5
2	7/14	@Phoenix	W	95-85	12-2	5-3	17-5
23	7/16	@Minnesota	W	90-78	12-2	6-3	18-5
24	7/18	NEW YORK	W	70-62	13-2	6-3	19-5
25	7/21	@Detroit	L	59-73	13-2	6-4	19-6
26	7/22	@Indiana	W	73-68	13-2	7-4	20-6
27	7/25	@Houston	W	56-52	13-2	8-4	21-6
18	7/26	@San Antonio	W	81-67	13-2	9-4	22-6
9	7/30	@Seattle	W	71-70	13-2	10-4	23-6
30	8/1	@Washington	L TO	74-84	13-2	10-5	23-7
31	8/3	@Connecticut		63-72	13-2	10-6	23-8
2	8/5	@Phoenix		80-96	13-2	10-7	23-9
3	8/9	SACRAMENTO		69-58	14-2	10-7	24-9
4	8/13	MINNESOTA	W	78-59	15-2	10-7	25-9
-	-, .•						
VE 0 T	_	\A/ I		resented by			
<u>VEST</u>		W-L	PCT.	<u>GB</u>			
	ngeles-x	25-9	.735				
	mento-x	21-13	.618	4.0			
loust		18-16	.529	7.0			
eattl		18-16	.529	7.0			
hoen		18-16	.529	7.0			
	ntonio-o		.382	12.0			
1inne	sota-o	10-24	.294	15.0			







Lisa Leslie, Raffaella Masciadri, Joe Bryant, Doneeka Lewis, Chamique Holdsclaw, Tamika Whitmore

				-Fie	eld Go	als-	-3 Fi	eld Go	als-	-Fre	e Thr	ows-	-Re	boun	ds-						-A	/erag	es-
PLAYER	GP	GS	MIN	FGM	FGA	PCT	3FGM	3FGA	PCT	FTM	FTA	PCT	OFF	DEF	TOT	AST	STL	BLK	PF	PTS	PPG	RPG	APG
Holdsclaw	33	33	1183	216	450	.480	3	13	.231	126	160	.788	86	137	223	104	38	16	94	561	17.0	6.8	3.2
Leslie	34	34	1096	204	464	.440	7	34	.206	102	174	.586	70	178	248	87	67	71	122	517	15.2	7.3	2.6
Whitmore	34	34	917	115	265	.434	5	19	.263	92	106	.868	54	89	143	42	33	14	110	327	9.6	4.2	1.2
Teasley	19	19	551	45	135	.333	29	94	.309	22	26	.846	6	47	53	70	23	4	38	141	7.4	2.8	3.7
Mabika	17	14	367	39	122	.320	11	49	.224	10	20	.500	8	19	27	29	15	0	43	99	5.8	1.6	1.7
Lewis	32	11	669	65	157	.414	31	69	.449	17	25	.680	8	39	47	77	18	7	35	178	5.6	1.5	2.4
Dixon	30	23	607	63	154	.409	0	5	.000	34	40	.850	24	43	67	77	24	2	73	160	5.3	2.2	2.6
Macchi	13	1	148	21	53	.396	9	28	.321	12	17	.706	6	12	18	7	8	1	23	63	4.8	1.4	0.5
Thomas	32	0	520	48	96	.500	4	12	.333	22	32	.688	28	76	104	17	11	19	102	122	3.8	3.3	0.5
Masciadri	33	1	463	44	104	.423	19	46	.413	15	20	.750	20	27	47	23	15	1	51	122	3.7	1.4	0.7
Curry	13	0	113	7	23	.304	6	16	.375	3	6	.500	4	7	11	12	7	1	16	23	1.8	8.0	0.9
Nieuwveen	7	0	16	2	3	.667	0	0	.000	0	0	.000	2	0	2	0	0	0	5	4	0.6	0.3	0.0
Moore	15	0	109	4	8	.500	0	0	.000	0	0	.000	4	4	8	1	4	0	21	8	0.5	0.5	0.1
Grubin	9	0	41	0	8	.000	0	2	.000	1	4	.250	1	5	6	5	1	0	4	1	0.1	0.4	0.6
SPARKS	34	170	6800	873	2042	.428	124	387	.320	456	630	.724	321	683	1004	551	264	136	737	2326	68.4	29.5	16.2
OPPONENTS	34	170	6800	818	1955	.418	182	519	.351	527	709	.743	332	709	1041	567	247	115	654	2345	69.0	30.6	16.7



2005 LOS ANGELES SPARKS GAME-BY-GAME RESULTS (17-17)

S/21	NO.	DATE	OPPONENT	W-L	SCORE	HOME	ROAD	TOTAL
S/26			_	W				
5/28 @Charlotte L 75-84 0-0 2-2 2-2 5/31 SAN ANTONIO W 81-70 1-0 2-2 3-2 6/4 @Sacramento L 53-81 1-0 2-3 3-3 6/8 PHOENIX L 63-66 1-1 2-3 3-4 6/11 SACRAMENTO W 81-74 2-1 2-3 4-4 6/15 HOUSTON W 83-64 3-1 2-3 5-4 6/18 MINNESOTA W 69-56 4-1 2-3 6-4 6/20 CONNECTICUT L 70-90 4-2 2-3 6-5 6/24 SEATTLE W 76-65 5-2 2-3 7-5 6/26 @Detroit L 73-79 5-2 2-4 7-6 6/28 @Indiana W 61-58 5-2 3-4 8-6 6/28 @Indiana W 61-58 5-2 3-4 8-6 7/2 PHOENIX W 86-63 6-2 3-4 9-6 7/5 NEW YORK L 55-67 6-3 3-4 9-7 7/10 CHARLOTTE W 77-59 7-3 3-4 10-7 7/16 SEATTLE L 70-78 7-4 3-4 10-8 7/19 WASHINGTON L 68-74 7-5 3-4 10-9 0 7/23 @Houston W 69-59 7-5 4-6 11-11 5 7/31 @Seattle L 72-77 7-5 4-5 11-10 5 7/31 @Seattle L 72-77 7-5 4-5 11-10 5 7/31 @Seattle L 72-77 7-5 4-7 11-12 5 8/5 @San Antonio W 66-63 7-5 5-7 12-12 5 8/7 @Minnesota L 72-76 7-5 5-8 12-13 5 8/10 @New York L 69-74 7-5 5-9 12-14 8/10 @New York L 69-74 7-5 5-10 13-15 8/10 @Ne	2		~			0-0		
5/31 SAN ANTONIO W 81-70 1-0 2-2 3-2 6/4 @Sacramento L 53-81 1-0 2-3 3-3 6/8 PHOENIX L 63-66 1-1 2-3 3-4 6/11 SACRAMENTO W 81-74 2-1 2-3 4-4 6/15 HOUSTON W 83-64 3-1 2-3 5-4 6/16 MINNESOTA W 69-56 4-1 2-3 6-4 6/20 CONNECTICUT L 70-90 4-2 2-3 6-5 6/24 SEATTLE W 76-65 5-2 2-3 7-5 6/26 @Detroit L 73-79 5-2 2-4 7-6 6/28 @Indiana W 61-58 5-2 3-4 8-6 7/2 PHOENIX W 88-63 6-2 3-4 9-6 7/5 NEW YORK L 55-67 6-3 3-4 9-6 7/5 NEW YORK L 55-67 6-3 3-4 9-7 7/12 CHARLOTTE W 71-59 7-3 3-4 10-7 7/16 SEATTLE L 70-78 7-4 3-4 10-8 0 7/23 @Houston W 69-59 7-5 4-4 11-9 7/26 @Phoenix L 60-77 7-5 3-3 4 10-9 7/29 @Sacramento L 59-79 7-5 4-6 11-11 5 7/31 @Seattle L 72-77 7-5 4-6 11-10 5 8/7 @Minnesota L 72-76 7-5 5-8 12-12 6 8/7 @Minnesota L 72-76 7-5 5-8 12-13 6 8/9 @Connecticut L 51-64 7-5 5-9 12-14 7 8/10 @New York L 69-74 7-5 5-10 13-16 8 8/13 INDIANA W 69-59 8-5 5-10 13-16 8 8/13 INDIANA W 69-59 8-5 5-10 13-16 8 8/14 SACRAMENTO L 63-72 8-6 5-10 13-16 8 8/15 @San Antonio W 74-63 11-6 5-10 16-16 8 8/26 @San Antonio W 75-50 10-6 5-10 13-16 8 8/26 @San Antonio W 70-67 11-6 5-10 16-16 8 8/21 @Houston L 51-77 11-6 5-11 17-17	3		@Washington	W				
6/4 @Sacramento L 53-81 1-0 2-3 3-3 6/8 PHOENIX L 63-66 1-1 2-3 3-4 6/11 SACRAMENTO W 81-74 2-1 2-3 4-4 6/15 HOUSTON W 83-64 3-1 2-3 5-4 6/18 MINNESOTA W 69-56 4-1 2-3 6-4 6/20 CONNECTICUT L 70-90 4-2 2-3 6-5 6/24 SEATTLE W 76-65 5-2 2-3 7-5 6/26 @Detroit L 73-79 5-2 2-4 7-6 6/28 @Indiana W 61-58 5-2 3-4 8-6 7/2 PHOENIX W 86-63 6-2 3-4 9-6 7/2 PHOENIX W 86-63 6-2 3-4 9-6 7/5 NEW YORK L 55-67 6-3 3-4 9-7 7/12 CHARLOTTE W 71-59 7-3 3-4 10-7 7/12 CHARLOTTE W 71-59 7-3 3-4 10-7 7/12 GESTTLE L 70-78 7-4 3-4 10-9 7/23 @Houston W 69-59 7-5 4-4 11-9 7/26 @Phoenix L 60-77 7-5 4-5 11-10 7/27 @Psacramento L 59-79 7-5 4-6 11-11 7-73 1 @Seattle L 72-77 7-5 4-7 11-12 (8 8/5 @San Antonio W 66-63 7-5 5-7 12-12 (8 8/7 @Minnesota L 72-76 7-5 5-8 12-13 8 8/18 INDIANA W 69-59 8-5 5-10 13-16 8 8/18 INDIANA W 69-59 8-5 5-10 13-16 8 8/18 INDIANA W 69-59 8-5 5-10 13-16 8 8/26 @San Antonio W 70-67 11-6 5-10 16-16 8 8/23 MINNESOTA W 74-63 11-6 5-10 16-16 8/21 MINNESOTA W 74-63 11-6 5-10 16-16 8/21 MINNESOTA W 74-63 11-6 5-10 16-16 8/21 MINNESOTA W 74-63 11-6 5-10 16-16 8/27 @Houston L 58-9 735 5-9 12-14 6/28 8/26 @San Antonio W 70-67 11-6 5-10 17-16 8/27 @Houston L 58-9 735 5-9 12-14 6/28 8/26 @San Antonio W 70-67 11-6 5-10 17-16 8/27 @Houston L 51-77 11-6 5-11 17-17	1		~					
6/8 PHOENIX L 63-66 1-1 2-3 3-4 6/11 SACRAMENTO W 81-74 2-1 2-3 4-4 6/15 HOUSTON W 83-64 3-1 2-3 5-4 6/18 MINNESOTA W 69-56 4-1 2-3 6-4 6/20 CONNECTICUT L 70-90 4-2 2-3 6-5 6/24 SEATTLE W 76-65 5-2 2-3 7-5 6/26 @Detroit L 73-79 5-2 2-4 7-6 6/28 @Indiana W 61-58 5-2 3-4 8-6 7/2 PHOENIX W 86-63 6-2 3-4 8-6 7/2 PHOENIX W 86-63 6-2 3-4 8-6 7/5 NEW YORK L 55-67 6-3 3-4 9-7 7/10 CHARLOTTE W 71-59 7-3 3-4 10-7 7/16 SEATTLE L 70-78 7-4 3-4 10-8 7/19 WASHINGTON L 68-74 7-5 3-4 10-9 7/26 @Phoenix L 60-77 7-5 4-5 11-10 7/26 @Phoenix L 60-77 7-5 4-5 11-10 7/29 @Sacramento L 59-79 7-5 4-6 11-11 8/5 @San Antonio W 66-63 7-5 5-7 12-12 8/5 @San Antonio W 66-63 7-5 5-7 12-12 8/5 @San Antonio W 66-63 7-5 5-8 12-13 8/10 @New York L 51-64 7-5 5-9 12-14 8/10 @New York L 69-74 7-5 5-10 13-15 8/11 MINDIANA W 69-59 8-5 5-10 13-16 8/21 HOUSTON W 74-63 11-6 5-10 15-16 8/21 WHOSTON W 74-63 11-6 5-10 15-16 8/22 @San Antonio W 70-67 11-6 5-11 17-17 **EST W-L PCT. DEGRET CAPPAINT	5		SAN ANTONIO	W				
6/11 SACRAMENTO W 81-74 2-1 2-3 4-4 6/15 HOUSTON W 83-64 3-1 2-3 5-4 6/18 MINNESOTA W 69-56 4-1 2-3 6-4 6/20 CONNECTICUT L 70-90 4-2 2-3 6-5 6/24 SEATTLE W 76-65 5-2 2-3 7-5 6/26 @Detroit L 73-79 5-2 2-4 7-6 6/28 @Indiana W 61-58 5-2 3-4 8-6 7/2 PHOENIX W 86-63 6-2 3-4 9-6 7/5 NEW YORK L 55-67 6-3 3-4 9-7 7/12 CHARLOTTE W 71-59 7-3 3-4 10-7 7/16 SEATTLE L 70-78 7-4 3-4 10-8 7/19 WASHINGTON L 68-74 7-5 3-4 10-9 0 7/23 @Houston W 69-59 7-5 4-4 11-9 0 7/26 @Phoenix L 60-77 7-5 4-5 11-10 2 7/29 @Sacramento L 59-79 7-5 4-6 11-11 5 7/31 @Seattle L 72-77 7-5 4-7 11-12 8 8/5 @San Antonio W 66-63 7-5 5-7 12-12 8 8/5 @San Antonio W 66-63 7-5 5-7 12-12 8 8/6 @San Antonio W 66-63 7-5 5-7 12-12 8 8/7 @Minnesota L 72-76 7-5 5-8 12-13 6 8/9 @Connecticut L 51-64 7-5 5-9 12-14 6 8/10 @New York L 69-74 7-5 5-10 13-15 6 8/10 @New York L 69-74 7-5 5-10 13-15 6 8/10 @New York L 69-74 7-5 5-10 13-16 8 8/13 INDIANA W 69-59 8-5 5-10 13-16 8 8/13 INDIANA W 69-59 8-5 5-10 13-16 8 8/21 HOUSTON W 55-50 10-6 5-10 15-16 8 8/21 HOUSTON W 55-50 10-6 5-10 15-16 8 8/27 @Houston L 51-77 11-6 5-11 17-17 FEST W-L PCT. DEGRIFICATION W 70-67 11-6 6-10 17-16 8 8/27 @Houston L 51-77 11-6 5-11 17-17 FEST W-L PCT. DEGRIFICATION W 70-67 11-6 6-10 17-16 8 8/27 @Houston L 51-77 11-6 5-11 17-17	6		~	L				3-3
6/15 HOUSTON W 83-64 3-1 2-3 5-4 6/18 MINNESOTA W 69-56 4-1 2-3 6-4 6/20 CONNECTICUT L 70-90 4-2 2-3 6-5 6/24 SEATTLE W 76-65 5-2 2-3 7-5 6/26 @Detroit L 73-79 5-2 2-4 7-6 6/28 @Indiana W 61-58 5-2 3-4 8-6 7/2 PHOENIX W 86-63 6-2 3-4 9-6 7/5 NEW YORK L 55-67 6-3 3-4 9-7 7/12 CHARLOTTE W 71-59 7-3 3-4 10-7 7/16 SEATTLE L 70-78 7-4 3-4 10-8 7/19 WASHINGTON L 68-74 7-5 3-4 10-9 0 7/23 @Houston W 69-59 7-5 4-4 11-9 0 7/26 @Phoenix L 59-79 7-5 4-5 11-10 2 7/29 @Sacramento L 59-79 7-5 4-6 11-11 2 7/29 @Sacramento L 59-79 7-5 4-6 11-11 2 7/29 @Sacramento L 72-77 7-5 4-7 11-12 3 8/5 @San Antonio W 66-63 7-5 5-7 12-12 3 8/5 @San Antonio W 69-59 8-5 5-10 13-15 8 8/7 @Minnesota L 72-76 7-5 5-8 12-13 8 8/10 @New York L 69-74 7-5 5-10 12-15 8 8/10 @New York L 69-74 7-5 5-10 13-15 8 8/10 @New York L 69-74 7-5 5-10 13-15 8 8/10 @New York L 69-74 7-5 5-10 13-15 8 8/10 @New York L 69-74 7-5 5-10 13-15 8 8/10 @New York L 69-74 7-5 5-10 13-15 8 8/21 HOUSTON W 55-50 10-6 5-10 13-16 8 8/21 HOUSTON W 74-63 11-6 5-10 16-16 8 8/21 HOUSTON W 74-63 11-6 5-10 17-16 8 8/27 @Houston L 51-77 11-6 5-11 17-17 EEST W-L PCT. DEGB SARAGELS× 17-17 500 8.0 Seattle-x 20-14 588 5.0 Seattle-x 20-14 588	7							
6/18 MINNESOTA W 69-56 4-1 2-3 6-4 6/20 CONNECTICUT L 70-90 4-2 2-3 6-5 6/24 SEATTLE W 76-65 5-2 2-3 7-5 6/26 @Detroit L 73-79 5-2 2-4 7-6 6/28 @Indiana W 61-58 5-2 3-4 8-6 7/2 PHOENIX W 86-63 6-2 3-4 9-6 7/2 PHOENIX W 86-63 6-2 3-4 9-6 7/2 PHOENIX W 71-59 7-3 3-4 10-7 7/12 CHARLOTTE W 71-59 7-3 3-4 10-7 7/12 CHARLOTTE W 71-59 7-3 3-4 10-7 7/16 SEATTLE L 70-78 7-4 3-4 10-9 7/19 WASHINGTON L 68-74 7-5 3-4 10-9 7/23 @Houston W 69-59 7-5 4-4 11-9 7/26 @Phoenix L 60-77 7-5 4-5 11-10 7/27 @Sacramento L 59-79 7-5 4-6 11-11 7-17 1-12 8/5 @San Antonio W 66-63 7-5 5-7 12-12 8/5 @San Antonio W 66-63 7-5 5-7 12-12 8/7 @Minnesota L 72-77 7-5 5-9 12-14 8/5 8/9 @Connecticut L 51-64 7-5 5-9 12-14 8/10 @New York L 69-74 7-5 5-10 12-15 8/13 INDIANA W 69-59 8-5 5-10 13-15 8/19 DETROIT W 74-67 9-6 5-10 13-16 8/21 HOUSTON W 55-50 10-6 5-10 13-16 8/21 HOUSTON W 74-63 11-6 5-10 16-16 8/21 MINNESOTA W 74-63 11-6 5-10 16-16 6-10 17-16 8/21 MINNESOTA W 74-63 11-6 5-10 16-16 6-10 17-16 8/21 MINNESOTA W 74-63 11-6 5-10 16-16 6-10 17-16 6	8	6/11	SACRAMENTO	W				4-4
6/20 CONNECTICUT L 70-90 4-2 2-3 6-5 6/24 SEATTLE W 76-65 5-2 2-3 7-5 6/26 @Detroit L 73-79 5-2 2-4 7-6 6/28 @Indiana W 61-58 5-2 3-4 8-6 7/2 PHOENIX W 86-63 6-2 3-4 9-6 7/5 NEW YORK L 55-67 6-3 3-4 9-7 7/12 CHARLOTTE W 71-59 7-3 3-4 10-7 7/16 SEATTLE L 70-78 7-4 3-4 10-8 7/9 WASHINGTON L 68-74 7-5 3-4 10-9 7/23 @Houston W 69-59 7-5 4-4 11-9 7/26 @Phoenix L 60-77 7-5 4-5 11-10 2 7/29 @Sacramento L 59-79 7-5 4-6 11-11 8/5 @San Antonio W 66-63 7-5 5-7 12-12 8/5 @San Antonio W 66-63 7-5 5-7 12-12 8/5 @San Antonio W 69-59 8-5 5-10 13-16 8/18 8/13 INDIANA W 69-59 8-5 5-10 13-15 8/18 8/13 INDIANA W 69-59 8-5 5-10 13-16 8/21 HOUSTON W 55-50 10-6 5-10 14-16 8/21 HOUSTON W 70-67 11-6 5-10 15-16 6/14 8/27 @Houston L 51-77 11-16 5-11 17-17 17-17 1500 8.0 10-10-10-10-11-16 6-10 17-16 11-17-17 1500 8.0 10-10-10-10-10-10-10-10-10-10-10-10-10-1	9		HOUSTON	W				
6/24 SEATTLE W 76-65 5-2 2-3 7-5 6/26 @Detroit L 73-79 5-2 2-4 7-6 6/28 @Indiana W 61-58 5-2 3-4 8-6 7/2 PHOENIX W 86-63 6-2 3-4 9-6 7/5 NEW YORK L 55-67 6-3 3-4 9-7 7/12 CHARLOTTE W 71-59 7-3 3-4 10-7 7/16 SEATTLE L 70-78 7-4 3-4 10-9 7/19 WASHINGTON L 68-74 7-5 3-4 10-9 7/23 @Houston W 69-59 7-5 4-4 11-9 7/26 @Phoenix L 60-77 7-5 4-5 11-10 7/29 @Sacramento L 59-79 7-5 4-6 11-11 7/31 @Seattle L 72-77 7-5 4-7 11-12 8/5 @San Antonio W 66-63 7-5 5-7 12-12 8/7 @Minnesota L 72-76 7-5 5-8 12-13 8/9 @Connecticut L 51-64 7-5 5-9 12-14 8/10 @New York L 69-74 7-5 5-10 13-15 8/13 INDIANA W 69-59 8-5 5-10 13-15 8/13 INDIANA W 69-59 8-5 5-10 13-16 8/14 BASACRAMENTO L 63-72 8-6 5-10 13-16 8/19 DETROIT W 74-67 9-6 5-10 14-16 8/21 HOUSTON W 55-50 10-6 5-10 15-16 8/22 @Houston L 71-76 6-10 17-16 8/23 @Houston L 51-77 11-6 5-11 17-17	0		MINNESOTA	W				
6/26 @Detroit L 73-79 5-2 2-4 7-6 6/28 @Indiana W 61-58 5-2 3-4 8-6 7/2 PHOENIX W 86-63 6-2 3-4 9-6 7/5 NEW YORK L 55-67 6-3 3-4 9-7 7/12 CHARLOTTE W 71-59 7-3 3-4 10-7 7/16 SEATTLE L 70-78 7-4 3-4 10-8 7/19 WASHINGTON L 68-74 7-5 3-4 10-9 7/23 @Houston W 69-59 7-5 4-4 11-9 7/26 @Phoenix L 60-77 7-5 4-5 11-10 8 7/31 @Seattle L 72-77 7-5 4-7 11-12 8 8/5 @San Antonio W 66-63 7-5 5-7 12-12 8 8/7 @Minnesota L 72-76 7-5 5-8 12-13 8 8/10 @New York L 69-74 7-5 5-10 12-15 8 8/13 INDIANA W 69-59 8-5 5-10 13-16 8 8/16 SACRAMENTO L 63-72 8-6 5-10 13-16 8/21 HOUSTON W 74-63 11-6 5-10 15-16 8 8/23 MINNESOTA W 74-63 11-6 5-10 15-16 8 8/23 MINNESOTA W 74-63 11-6 5-10 17-16 8/21 @Houston L 51-77 11-6 5-11 17-17 17-17 EST W-L PCT. PGB	11	6/20	CONNECTICUT	L	70-90	4-2	2-3	6-5
6/28 @Indiana W 61-58 5-2 3-4 8-6 7/2 PHOENIX W 86-63 6-2 3-4 9-6 7/5 NEW YORK L 55-67 6-3 3-4 9-7 7/12 CHARLOTTE W 71-59 7-3 3-4 10-7 7/16 SEATTLE L 70-78 7-4 3-4 10-8 7/19 WASHINGTON L 68-74 7-5 3-4 10-9 7/23 @Houston W 69-59 7-5 4-4 11-9 7/26 @Phoenix L 60-77 7-5 4-5 11-10 2 7/29 @Sacramento L 59-79 7-5 4-6 11-11 3 7/31 @Seattle L 72-77 7-5 4-7 11-12 8/5 @San Antonio W 66-63 7-5 5-7 12-12 6-8 8/7 @Minnesota L 72-76 7-5 5-8 12-13 6-8 8/9 @Connecticut L 51-64 7-5 5-9 12-14 8/5 8/10 @New York L 69-74 7-5 5-10 12-15 8/8 8/10 @New York L 69-74 7-5 5-10 12-15 8/8 8/13 INDIANA W 69-59 8-5 5-10 13-16 8/19 DETROIT W 74-67 9-6 5-10 13-16 8/21 HOUSTON W 55-50 10-6 5-10 13-16 8/21 HOUSTON W 74-63 11-6 5-10 15-16 8/23 MINNESOTA W 74-63 11-6 5-10 15-16 8/23 @Houston L 51-77 11-6 5-11 17-17 15-16 15	12	6/24	SEATTLE	W	76-65	5-2	2-3	7-5
6/28 @Indiana W 61-58 5-2 3-4 8-6 7/2 PHOENIX W 86-63 6-2 3-4 9-6 7/5 NEW YORK L 55-67 6-3 3-4 9-7 7/12 CHARLOTTE W 71-59 7-3 3-4 10-7 7/16 SEATTLE L 70-78 7-4 3-4 10-8 7/9 WASHINGTON L 68-74 7-5 3-4 10-9 7/23 @Houston W 69-59 7-5 4-4 11-9 7/26 @Phoenix L 60-77 7-5 4-5 11-10 12 7/29 @Sacramento L 59-79 7-5 4-6 11-11 6 7/31 @Seattle L 72-77 7-5 4-6 11-11 6 8-74 7-5 5-7 12-12 8 8/5 @San Antonio W 66-63 7-5 5-7 12-13 8 8/10 @New York L 51-64 7-5 5-9 12-14 8/5 8 8/10 @New York L 69-74 7-5 5-10 12-15 8 8/10 Went York L 69-74 7-5 5-10 12-15 8 8/16 SACRAMENTO L 63-72 8-6 5-10 13-16 8/21 HOUSTON W 55-50 10-6 5-10 14-16 8/21 HOUSTON W 55-50 10-6 5-10 15-16 8/27 @Houston L 51-77 11-6 5-11 17-17 1500 8.0 48/27 @Houston L 51-77 11-6 5-11 17-17 1500 8.0 4120 11-0 11-0 15-16 11-16 5-10 11-16 5-1	13	6/26	@Detroit	L	73-79	5-2	2-4	7-6
7/2 PHOENIX W 86-63 6-2 3-4 9-6 7/5 NEW YORK L 55-67 6-3 3-4 9-7 7/12 CHARLOTTE W 71-59 7-3 3-4 10-7 7/16 SEATTLE L 70-78 7-4 3-4 10-8 7/19 WASHINGTON L 68-74 7-5 3-4 10-9 0 7/23 @Houston W 69-59 7-5 4-4 11-9 0 7/26 @Phoenix L 60-77 7-5 4-5 11-10 2 7/29 @Sacramento L 59-79 7-5 4-6 11-11 3 7/31 @Seattle L 72-77 7-5 4-7 11-12 4 8/5 @San Antonio W 66-63 7-5 5-7 12-12 8 8/7 @Minnesota L 72-76 7-5 5-8 12-13 6 8/9 @Connecticut L 51-64 7-5 5-9 12-14 7 8/10 @New York L 69-74 7-5 5-10 12-15 8 8/13 INDIANA W 69-59 8-5 5-10 13-16 9 8/16 SACRAMENTO L 63-72 8-6 5-10 13-16 0 8/19 DETROIT W 74-67 9-6 5-10 14-16 0 8/21 HOUSTON W 55-50 10-6 5-10 14-16 1 8/27 @Houston L 51-77 11-6 5-11 17-17 EEST W-L PCT. DEGRETATION OF THE PORT OF T	14			W	61-58	5-2	3-4	8-6
7/5 NEW YORK	15						3-4	9-6
7/12 CHARLOTTE W 71-59 7-3 3-4 10-7 7/16 SEATTLE L 70-78 7-4 3-4 10-8 7/19 WASHINGTON L 68-74 7-5 3-4 10-9 0 7/23 @Houston W 69-59 7-5 4-4 11-9 0 7/26 @Phoenix L 60-77 7-5 4-5 11-10 0 7/29 @Sacramento L 59-79 7-5 4-6 11-11 0 7/31 @Seattle L 72-77 7-5 4-7 11-12 1 8/5 @San Antonio W 66-63 7-5 5-7 12-12 1 8/7 @Minnesota L 72-76 7-5 5-8 12-13 1 8/9 @Connecticut L 51-64 7-5 5-9 12-14 1 8/10 @New York L 69-74 7-5 5-10 12-15 1 8/13 INDIANA W 69-59 8-5 5-10 13-16 1 8/14 SACRAMENTO L 63-72 8-6 5-10 13-16 1 8/19 DETROIT W 74-67 9-6 5-10 14-16 1 8/21 HOUSTON W 55-50 10-6 5-10 15-16 1 8/21 HOUSTON W 55-50 10-6 5-10 15-16 1 8/27 @Houston L 51-77 11-6 5-11 17-17 EST W-L PCT. PIGB Output	6			L				
7/16 SEATTLE L 70-78 7-4 3-4 10-8 7/19 WASHINGTON L 68-74 7-5 3-4 10-9 7/23 @Houston W 69-59 7-5 4-4 11-9 7/26 @Phoenix L 60-77 7-5 4-5 11-10 2 7/29 @Sacramento L 59-79 7-5 4-6 11-11 3 7/31 @Seattle L 72-77 7-5 4-7 11-12 4 8/5 @San Antonio W 66-63 7-5 5-7 12-12 5 8/7 @Minnesota L 72-76 7-5 5-8 12-13 6 8/9 @Connecticut L 51-64 7-5 5-9 12-14 7 8/10 @New York L 69-74 7-5 5-10 12-15 8 8/13 INDIANA W 69-59 8-5 5-10 13-15 8 8/16 SACRAMENTO L 63-72 8-6 5-10 13-16 8 8/1 HOUSTON W 55-50 10-6 5-10 14-16 8 8/21 HOUSTON W 55-50 10-6 5-10 15-16 8 8/23 MINNESOTA W 74-67 9-6 5-10 16-16 8 8/26 @San Antonio W 70-67 11-6 5-10 16-16 8 8/27 @Houston L 51-77 11-6 5-11 17-17	17		CHARLOTTE	W				
7/19 WASHINGTON L 68-74 7-5 3-4 10-9 7/23 @Houston W 69-59 7-5 4-4 11-9 7/26 @Phoenix L 60-77 7-5 4-5 11-10 7/29 @Sacramento L 59-79 7-5 4-6 11-11 3 7/31 @Seattle L 72-77 7-5 4-7 11-12 4 8/5 @San Antonio W 66-63 7-5 5-7 12-12 5 8/7 @Minnesota L 72-76 7-5 5-8 12-13 6 8/9 @Connecticut L 51-64 7-5 5-9 12-14 7 8/10 @New York L 69-74 7-5 5-10 12-15 8 8/13 INDIANA W 69-59 8-5 5-10 13-15 8 8/13 SACRAMENTO L 63-72 8-6 5-10 13-16 8 8/19 DETROIT W 74-67 9-6 5-10 14-16 8 8/21 HOUSTON W 55-50 10-6 5-10 15-16 8 8/23 MINNESOTA W 74-63 11-6 5-10 16-16 8 8/26 @San Antonio W 70-67 11-6 6-10 17-16 8 8/27 @Houston L 51-77 11-6 5-11 17-17 EST	18		SEATTLE	LATE			3-4	10-8
19	19							
7/26 @Phoenix L 60-77 7-5 4-5 11-10 7/29 @Sacramento L 59-79 7-5 4-6 11-11 7/31 @Seattle L 72-77 7-5 4-7 11-12 8 8/5 @San Antonio W 66-63 7-5 5-7 12-12 8 8/7 @Minnesota L 72-76 7-5 5-8 12-13 8 8/9 @Connecticut L 51-64 7-5 5-9 12-14 8 8/10 @New York L 69-74 7-5 5-10 12-15 8 8/13 INDIANA W 69-59 8-5 5-10 13-16 8 8/16 SACRAMENTO L 63-72 8-6 5-10 13-16 9 8/19 DETROIT W 74-67 9-6 5-10 14-16 8/21 HOUSTON W 55-50 10-6 5-10 15-16 8 8/23 MINNESOTA W 74-63 11-6 5-10 16-16 8 8/26 @San Antonio W 70-67 11-6 6-10 17-16 8 8/27 @Houston L 51-77 11-6 5-11 17-17	20							
2	21		_					
7/31	22							
8/5 @San Antonio W 66-63 7-5 5-7 12-12 8/7 @Minnesota L 72-76 7-5 5-8 12-13 8/8/9 @Connecticut L 51-64 7-5 5-9 12-14 8/10 @New York L 69-74 7-5 5-10 12-15 8/13 INDIANA W 69-59 8-5 5-10 13-16 8/16 SACRAMENTO L 63-72 8-6 5-10 13-16 8/19 DETROIT W 74-67 9-6 5-10 14-16 8/21 HOUSTON W 55-50 10-6 5-10 15-16 8/23 MINNESOTA W 74-63 11-6 5-10 16-16 8/24 @San Antonio W 70-67 11-6 6-10 17-16 8/27 @Houston L 51-77 11-6 5-11 17-17 EST W-L PCT. MGB Poss Angeles-x 17-17 500 8.0 10-618 .471 9.0 10-10-11-10 11-11-11-11-11-11-11-11-11-11-11-11-11-	23							
8/7 @Minnesota L 72-76 7-5 5-8 12-13 8/9 @Connecticut L 51-64 7-5 5-9 12-14 8/10 @New York L 69-74 7-5 5-10 12-15 8/13 INDIANA W 69-59 8-5 5-10 13-15 8/16 SACRAMENTO L 63-72 8-6 5-10 13-16 8/19 DETROIT W 74-67 9-6 5-10 14-16 8/21 HOUSTON W 55-50 10-6 5-10 15-16 8/23 MINNESOTA W 74-63 11-6 5-10 16-16 8/26 @San Antonio W 70-67 11-6 6-10 17-16 8/27 @Houston L 51-77 11-6 5-11 17-17 EEST W-L PCT. BGB 9/8 Angeles-x 17-17 .500 8.0 9/8 Angeles-x 14-20 .412 11.0	24							
8/9 @Connecticut L 51-64 7-5 5-9 12-14 8/10 @New York L 69-74 7-5 5-10 12-15 8 8/13 INDIANA W 69-59 8-5 5-10 13-15 9 8/16 SACRAMENTO L 63-72 8-6 5-10 13-16 9 8/19 DETROIT W 74-67 9-6 5-10 14-16 8/21 HOUSTON W 55-50 10-6 5-10 15-16 9 8/23 MINNESOTA W 74-63 11-6 5-10 16-16 8 8/26 @San Antonio W 70-67 11-6 6-10 17-16 14 8/27 @Houston L 51-77 11-6 5-11 17-17 EEST W-L PCT. BB Pacramento-x 25-9 .735 Pacattle-x 20-14 .588 5.0 Pouston-x 19-15 .559 6.0 Pouston-x 19-15 .559 6.0 Pouston-conix-o 16-18 .471 9.0 Pooninesota-o 14-20 .412 11.0	25		_					
8/10 @New York L 69-74 7-5 5-10 12-15 8 8/13 INDIANA W 69-59 8-5 5-10 13-15 9 8/16 SACRAMENTO L 63-72 8-6 5-10 13-16 9 8/19 DETROIT W 74-67 9-6 5-10 14-16 8/21 HOUSTON W 55-50 10-6 5-10 15-16 9 8/23 MINNESOTA W 74-63 11-6 5-10 16-16 8 8/26 @San Antonio W 70-67 11-6 6-10 17-16 14 8/27 @Houston L 51-77 11-6 5-11 17-17 EST	26							
8 8/13 INDIANA W 69-59 8-5 5-10 13-15 8 8/16 SACRAMENTO L 63-72 8-6 5-10 13-16 9 8/19 DETROIT W 74-67 9-6 5-10 14-16 8/21 HOUSTON W 55-50 10-6 5-10 15-16 2 8/23 MINNESOTA W 74-63 11-6 5-10 16-16 8 8/26 @San Antonio W 70-67 11-6 6-10 17-16 4 8/27 @Houston L 51-77 11-6 5-11 17-17 VEST W-L PCT. GB Pactamento-x 25-9 .735 Pacttle-x 20-14 .588 5.0 Pouston-x 19-15 .559 6.0 Pouston-x 19-15 .559 6.0 Pouston-x 19-15 .559 6.0 Pouston-x 19-15 .559 6.0 Pouston-x 16-18 .471 9.0 Pooenix-o 16-18 .471 9.0 Pooenix-o 16-18 .471 9.0 Pooenix-o 14-20 .412 11.0	27		_					
8/16 SACRAMENTO L 63-72 8-6 5-10 13-16 8/19 DETROIT W 74-67 9-6 5-10 14-16 8/21 HOUSTON W 55-50 10-6 5-10 15-16 2 8/23 MINNESOTA W 74-63 11-6 5-10 16-16 3 8/26 @San Antonio W 70-67 11-6 6-10 17-16 4 8/27 @Houston L 51-77 11-6 5-11 17-17 PEST W-L PCT. GB Cacramento-x 25-9 .735 Eattle-x 20-14 .588 5.0 Couston-x 19-15 .559 6.0 Couston-x 19-15	28		_					
8/19 DETROIT W 74-67 9-6 5-10 14-16 8/21 HOUSTON W 55-50 10-6 5-10 15-16 2 8/23 MINNESOTA W 74-63 11-6 5-10 16-16 3 8/26 @San Antonio W 70-67 11-6 6-10 17-16 4 8/27 @Houston L 51-77 11-6 5-11 17-17 PEST W-L PCT. GB Cacramento-x 25-9 .735 Cattle-x 20-14 .588 5.0 Couston-x 19-15 .559 6.0 Couston-x 19-15 .559 6.0 Couston-x 19-15 .559 6.0 Couston-x 16-18 .471 9.0 Concenix-o 16-18 .471 9.0 Concenix-o 14-20 .412 11.0	29							
8/21 HOUSTON W 55-50 10-6 5-10 15-16 2 8/23 MINNESOTA W 74-63 11-6 5-10 16-16 3 8/26 @San Antonio W 70-67 11-6 6-10 17-16 4 8/27 @Houston L 51-77 11-6 5-11 17-17 FEST W-L PCT. GB Cacramento-x 25-9 .735 Pattle-x 20-14 .588 5.0 Couston-x 19-15 .559 6.0 Couston-x 19-15 .559 6.0 Couston-x 19-15 .559 6.0 Couston-x 19-15 .559 6.0 Couston-x 16-18 .471 9.0 Counter-cou	30							
2 8/23 MINNESOTA W 74-63 11-6 5-10 16-16 8 8/26 @San Antonio W 70-67 11-6 6-10 17-16 14 8/27 @Houston L 51-77 11-6 5-11 17-17	31							
8 8/26 @San Antonio W 70-67 11-6 6-10 17-16 8/27 @Houston L 51-77 11-6 5-11 17-17 EEST W-L PCT. GB accramento-x 25-9 .735 eattle-x 20-14 .588 5.0 custon-x 19-15 .559 6.0 custon-x 19-15 .559 6.0 custon-x 17-17 .500 8.0 custon-coenix-o 16-18 .471 9.0 cunnesota-o 14-20 .412 11.0	32							
# 8/27 @Houston L 51-77 11-6 5-11 17-17 #EST W-L PCT. PGB accramento-x 25-9 .735 eattle-x 20-14 .588 5.0 ouston-x 19-15 .559 6.0 os Angeles-x 17-17 .500 8.0 noenix-o 16-18 .471 9.0 innesota-o 14-20 .412 11.0	33							
ZEST W-L PCT. GB acramento-x 25-9 .735 ceattle-x 20-14 .588 5.0 custon-x 19-15 .559 6.0 cos Angeles-x 17-17 .500 8.0 noenix-o 16-18 .471 9.0 innesota-o 14-20 .412 11.0	34		_					
acramento-x 25-9 .735 eattle-x 20-14 .588 5.0 custon-x 19-15 .559 6.0 es Angeles-x 17-17 .500 8.0 noenix-o 16-18 .471 9.0 innesota-o 14-20 .412 11.0	, T	0,21	© 110 d3t011		31//		7.311	1/ 1/
eattle-x 20-14 .588 5.0 custon-x 19-15 .559 6.0 es Angeles-x 17-17 .500 8.0 choenix-o 16-18 .471 9.0 cinnesota-o 14-20 .412 11.0	WEST	-						
ouston-x 19-15 .559 6.0 os Angeles-x 17-17 .500 8.0 noenix-o 16-18 .471 9.0 innesota-o 14-20 .412 11.0	Sacrai	mento-x						
os Angeles-x 17-17 .500 8.0 noenix-o 16-18 .471 9.0 innesota-o 14-20 .412 11.0	Seattl	e-x	20-14	.588	5.0			
os Angeles-x 17-17 .500 8.0 noenix-o 16-18 .471 9.0 Life besterance Company innesota-o 14-20 .412 11.0	Houst	on-x	19-15	.559	6.0			
noenix-o 16-18 .471 9.0 Life Insurance Company innesota-o 14-20 .412 11.0	Los A	ngeles-x	17-17					
innesota-o 14-20 .412 11.0	Phoer	nix-o	16-18					
an Antonio-o 7-27 .206 18.0	Minne	sota-o	14-20	.412	11.0			
	San A	ntonio-o	7-27	.206	18.0			







Seated (L-R): Christi Thomas, Lisa Leslie, Johnny Buss, DeLisha Milton-Jones, Tamika Whitmore, Laura Macchi; Standing (L-R): Ryan Weisenberg, Rondre Jackson, Karleen Thompson, Teresa Weatherspoon, Mwadi Mabika, Tamecka Dixon, Nikki Teasley, Raffaella Masciadri, Doneeka Lewis, Sandee Teruya, Bob Dominguez, Thomas Archie, Penny Toler

				-Fi	ield Go	oals-	-3 F	ield Go	als-	-Fre	e Thr	ows-	-Re	eboun	ds-						-A	verag	es-
PLAYER	GP	GS	MIN	FGM	FGA	PCT	3FGM	3FGA	PCT	FTM	FTA	PCT	OFF	DEF	TOT	AST	STL	BLK	PF	PTS	PPG	RPG	APG
Leslie	34	34	1150	223	451	.494	6	22	.273	146	205	.712	60	276	336	88	50	98	130	598	17.6	9.9	2.6
Mabika	31	31	965	159	383	.416	38	94	.404	89	108	.824	39	83	122	75	36	3	88	445	14.4	3.9	2.4
Teasley	34	34	1105	108	278	.388	68	165	.412	52	68	.765	29	87	116	207	43	7	89	336	9.9	3.4	6.1
Milton-Jones	19	19	604	65	161	.404	11	37	.297	45	62	.726	35	55	90	31	23	10	63	186	9.8	4.7	1.6
Dixon	32	21	913	119	269	.442	5	11	.455	68	87	.782	32	78	110	112	36	1	86	311	9.7	3.4	3.5
Whitmore	34	5	595	77	173	.445	7	16	.438	49	72	.681	38	68	106	17	12	5	73	210	6.2	3.1	0.5
Macchi	25	15	410	52	106	.491	7	26	.269	41	55	.746	23	38	61	14	21	6	56	152	6.1	2.4	0.6
Thomas	31	8	547	66	143	.462	5	11	.455	28	41	.683	43	77	120	23	18	14	80	165	5.3	3.9	0.7
Lewis	24	3	245	16	52	.308	4	17	.235	7	10	.700	3	19	22	16	10	2	9	43	1.8	0.9	0.7
Masciadri	17	0	116	10	25	.400	4	11	.364	4	10	.400	1	4	5	8	1	0	23	28	1.6	0.3	0.5
Coker	3	0	14	1	1	1.000	1	1	1.000	0	0	.000	1	0	1.	3	0	1	2	3	1.0	0.3	1.0
Weatherspoon	34	0	292	8	25	.320	1	3	.333	0	0	.000	6	23	29	32	12	1	27	17	0.5	0.9	0.9
Udoka	3	0	19	0	2	.000	0	0	.000	1	4	.250	2	1	3	0	0	0	5	1	0.3	1.0	0.0
SPARKS	34	170	6975	904	2069	.437	157	414	.379	530	722	.734	312	809	1121	626	262	148	731	2495	73.4	33.0	18.4
OPPONENTS	34	170	6975	815	2095	.389	174	511	.341	557	761	.732	339	727	1066	532	288	114	704	2361	69.4	31.4	15.6





2004 LOS ANGELES SPARKS GAME-BY-GAME RESULTS (25-9)

NO.	DATE	OPPONENT	W-L	SCORE	HOME	ROAD	TOTAL
1	5/22	@Seattle	L	67-93	0-0	O-1	O-1
2	5/25	@Washington	W	95-79	0-0	1-1	1-1
3	5/27	@Connecticut	L	73-82	0-0	1-2	1-2
1	5/29	@Detroit	W	63-60	0-0	2-2	2-2
5	6/1	SEATTLE	W	73-70	1-0	2-2	3-2
5	6/3	@Sacramento	L	51-68	1-0	2-3	3-3
7	6/5	@Houston	L	71-75	1-0	2-4	3-4
3	6/9	CHARLOTTE	W	82-68	2-0	2-4	4-4
9	6/11	MINNESOTA	W	69-55	3-0	2-4	5-4
0	6/14	CONNECTICUT	W	76-74 (OT)	4-0	2-4	6-4
1	6/18	@Phoenix	W	76-74	4-0	3-4	7-4
2	6/20	@Charlotte	L	63-68 (OT)	4-0	3-5	7-5
3	6/22	@New York	W	65-49	4-0	4-5	8-5
4	6/25	@Indiana		67-71	4-0	4-6	8-6
5	6/27	@Minnesota	W	83-67	4-0	5-6	9-6
6	6/29	NEW YORK	W	69-65 (OT)	5-0	5-6	10-6
7	7/2	SAN ANTONIO		87-80 (OT)	6-0	5-6	11-6
8	7/7	PHOENIX	W	73-71	7-0	5-6	12-6
9	7/9	@San Antonio	W	66-61	7-0	6-6	13-6
20	7/10	@Houston	W	59-56	7-0	7-6	14-6
21	7/17	SACRAMENTO		70-79	7-1	7-6	14-7
22	7/19	INDIANA	W	82-51	8-1	7-6	15-7
23	7/13	WASHINGTON		96-76	9-1	7-6	16-7
24	7/23	HOUSTON	W	70-67	10-1	7-6 7-6	17-7
25	7/29	@Sacramento	W	85-80 (OT)	10-1	8-6	18-7
26	7/31	@San Antonio	W	79-67	10-1	9-6	19-7
27	9/1	SAN ANTONIO		77-69	11-1	9-6	20-7
28	9/1	SEATTLE	W	82-81	12-1	9-6	20-7
28 29	9/3 9/8		L VV	58-72	12-1	9-7	21-7
		@Phoenix				9-7	
30	9/9	DETROIT	W	81-63	13-1		22-8
31	9/12	SACRAMENTO	W	65-52	14-1	9-7	23-8
32	9/14	PHOENIX	W	73-60	15-1	9-7	24-8
33	9/17	MINNESOTA	L L	66-78	15-2	9-7	24-9
34	9/18	@Seattle	W	83-80 1858 186 187	15-2	10-7	25-9
VEST		W-L	PCT.	GB			
	ngeles-x	25-9	.735	<u></u>			
Seattle	_	20-14	.588	5.0			
	e-x sota-x	18-16	.529	7.0			
			.529 .529	7.0 7.0			
	mento-x	18-16					
Phoen		17-17	.500	8.0			
Houst		13-21	.382	12.0			
an A	ntonio-o	9-25	.265	16.0			







Seated (L-R): Chandra Johnson, Jennifer Gillom, Lisa Leslie, Johnny Buss, DeLisha Milton-Jones, Vanessa Nygaard, Sophia Witherspoon;
Standing (L-R): Michael Cooper, Ryan Weisenberg, Karleen Thompson, Nicky McCrimmon, Tamecka Dixon, Nikki Teasley, Mwadi Mabika, Shaquala Williams, Sandee Teruya, Thomas Archie, Penny Toler, Rondre Jackson

				-Fie	eld Go	als-	-3 Fi	eld Go	als-	-Fre	e Thr	ows-	-Re	boun	ds-						-A	verag	es-
PLAYER	GP	GS	MIN	FGM	FGA	PCT	3FGM	3FGA	PCT	FTM	FTA	PCT	OFF	DEF	TOT	AST	STL	BLK	PF	PTS	PPG	RPG	APG
Leslie	23	23	792	165	373	.442	12	37	.324	82	133	.617	76	155	231	46	31	63	93	424	18.4	10.0	2.0
Mabika	32	30	1042	158	388	.408	28	106	.264	97	112	.866	34	107	141	82	30	18	105	441	13.8	4.4	2.6
Dixon	30	30	1042	159	364	.437	11	52	.212	83	94	.833	41	85	126	89	35	10	83	412	13.7	4.2	3.0
Milton-Jones	31	30	1086	139	328	.424	23	61	.377	115	143	.804	59	161	220	64	49	41	109	416	13.4	7.1	2.1
Teasley	34	34	1189	112	288	.389	70	165	.424	98	112	.875	30	145	175	214	39	15	68	392	11.5	5.1	6.3
Byears	5	0	72	10	25	.400	0	1_	.000	8	11	.727	12	9	21	2	0	2	12	28	5.6	4.2	0.4
Nygaard	11	3	168	16	36	.444	6	17	.353	3	4	.750	11	8	19	5	3	0	22	41	3.7	1.7	0.5
Gillom	33	10	397	40	97	.412	7	26	.269	16	21	.762	18	37	55	21	16	3	65	103	3.1	1.7	0.6
Марр	24	4	255	30	60	.500	0	1	.000	2	4	.500	26	42	68	6	7	6	45	62	2.6	2.8	0.3
Witherspoon	23	2	235	17	53	.321	10	29	.345	12	14	.857	6	13	19	4	7	0	17	56	2.4	8.0	0.2
McCrimmon	33	1	299	28	63	.444	5	12	.417	7	8	.875	7	22	29	32	19	1	20	68	2.1	0.9	1.0
Williams	25	3	229	19	53	.358	1	16	.063	10	14	.714	11	21	32	19	6	0	25	49	2.0	1.9	0.8
Johnson	8	0	45	1	5	.200	1	5	.200	3	4	.750	2	4	6	3	0	1	6	6	8.0	8.0	0.4
Pride	4	0	28	0	5	.000	0	0	.000	1	4	.250	3	3	6	0	0	0	9	1	0.3	1.5	0.0
Mowe	1	0	21	0	2	.000	0	0	.000	0	0	.000	0	1	1	0	0	1	3	0	0.0	1.0	0.0
SPARKS	34	170	6900	894	2140	.418	174	528	.330	537	678	.792	336	813	1149	587	242	161	682	2499	73.5	33.8	17.3
OPPONENTS	34	170	6900	866	2147	.403	196	540	.363	504	702	.718	316	789	1105	572	241	127	654	2432	71.5	32.5	16.8





2003 LOS ANGELES SPARKS GAME-BY-GAME RESULTS (24-10)

NO.	DATE	OPPONENT	W-L	SCORE	HOME	ROAD	TOTA
	5/24	@Connecticut	W	82-73	0-0	1-0	1-0
2	5/27	@Cleveland	W	79-71	0-0	2-0	2-0
3	5/28	@Minnesota	W	83-80	0-0	3-0	3-0
4	5/30	@Seattle	W	77-74 (OT)	0-0	4-0	4-0
5	6/5	SACRAMENTO	W	63-61	1-0	4-0	5-0
5	6/7	@Sacramento	W	79-61	1-0	5-0	6-0
7	6/10	MINNESOTA	W	76-75	2-0	5-0	7-0
8	6/12	INDIANA	W	74-66	3-0	5-0	8-0
9	6/14	@New York	W	67-60	3-0	6-0	9-0
0	6/17	@Detroit	L	78-87 (OT)	3-0	6-1	9-1
11	6/19	SEATTLE	L	67-69	3-1	6-1	9-2
2	6/21	@Phoenix	W	54-48	3-1	7-1	10-2
13	6/24	@Houston	W	71-62	3-1	8-1	11-2
4	6/26	@San Antonio	W	67-58	3-1	9-1	12-2
5	6/28	SACRAMENTO		60-69	3-2	9-1	12-3
6	7/5	SEATTLE	W	84-75	4-2	9-1	13-3
7	7/7	CLEVELAND	W	81-75	5-2	9-1	14-3
8	, 7/9	@Washington	W	97-91	5-2	10-1	15-3
9	7/15	PHOENIX	W	80-77 (OT)	6-2	10-1	16-3
20	7/18	HOUSTON	L	74-79	6-3	10-1	16-4
21	7/20	CONNECTICUT		73-76	6-4	10-1	16-5
22	7/22	WASHINGTON		77-73	7-4	10-1	17-5
23	7/24	PHOENIX	W	82-65	8-4	10-1	18-5
24	7/30	SAN ANTONIO		62-70	8-5	10-1	18-6
25	7/31	@Sacramento	Ĺ	75-83	8-5	10-2	18-7
26	8/2	CHARLOTTE	Ī.	73-84	8-6	10-2	18-8
27	8/6	@Seattle	Ī.	56-92	8-6	10-3	18-9
28	8/8	@Phoenix	W	67-64	8-6	11-3	19-9
29	8/9	@San Antonio	L	52-69	8-6	11-4	19-10
30	8/14	@Minnesota	w	87-83	8-6	12-4	20-10
31	8/16	@Houston	W	64-63	8-6	13-4	21-10
32	8/21	MINNESOTA	W	88-65	9-6	13-4	22-10
33	8/23	SAN ANTONIO	W	83-70	10-6	13-4	23-10
34	8/25	HOUSTON	W	67-64	11-6	13-4	24-10
· -	0/23	110031014		07 04		4.13.5	2-10
WEST		W-L	PCT.	GB			
os An	geles-x	24-10	.706				
Housto	_	20-14	.588	4.0			
Sacram	nento-x	19-15	.559	5.0			
Minnes	ota-x	18-16	.529	6.0			
		18-16	.529	6.0			
Seattle							
	itonio-o	12-22	.353	12.0			







2002 WNBA Champions, Los Angeles Sparks

				-Fi	eld Goa	als-	-3 F	ield Go	als-	-Fre	e Thr	ows-	-Re	eboun	ds-						-A	verage	es-
PLAYER	GP	GS	MIN	FGM	FGA	PCT	3FGM	3FGA	PCT	FTM	FTA	PCT	OFF	DEF	TOT	AST	STL	BLK	PF	PTS	PPG	RPG	APG
Leslie	31	31	1060	189	406	.466	12	37	.324	133	183	.727	78	244	322	83	46	90	123	523	16.9	10.4	2.7
Mabika	32	32	1050	188	444	.423	64	175	.366	99	118	.839	32	135	167	92	38	9	90	539	16.8	5.2	2.9
Milton-Jones	32	25	966	132	271	.487	21	50	.420	77	104	.740	65	146	211	45	50	35	122	362	11.3	6.6	1.4
Dixon	30	30	958	125	320	.391	20	57	.351	49	59	.831	18	74	92	119	28	5	74	319	10.6	3.1	4.0
Byears	26	5	486	76	123	.618	0	0	.000	30	53	.566	65	76	141	13	19	4	89	182	7.0	5.4	0.5
Teasley	32	32	882	67	166	.404	40	100	.400	30	40	.750	17	67	84	140	25	9	63	204	6.4	2.6	4.4
Witherspoon	31	1	358	49	118	.415	28	67	.418	35	46	.761	9	20	29	29	13	2	27	161	5.2	0.9	0.9
Askamp	20	4	215	26	55	.473	0	1	.000	9	14	.643	24	25	49	4	11	4	25	61	3.1	2.5	0.2
Grgin-Fonseca	12	0	79	12	31	.387	5	12	.417	2	3	.667	3	5	8	1	1	0	11	31	2.6	0.7	0.1
Hall	3	0	19	2	4	.500	0	1	.000	3	4	.750	1	1	2	1	1	0	2	7	2.3	0.7	0.3
McCrimmon	32	0	356	20	49	.408	4	15	.267	7	11	.636	9	14	23	53	22	3	22	51	1.6	0.7	1.7
de Souza	11	0	41	5	14	.357	0	0	.000	2	10	.200	8	6	14	2	3	0	14	12	1.1	1.3	0.2
Gaither	1	0	5	0	1	.000	0	0	.000	0	0	.000	0	1	1	1	0	0	2	0	0.0	1.0	1.0
SPARKS	32	170	6475	891	2002	.445	194	515	.377	476	645	.738	329	814	1143	583	257	161	664	2452	76.6	35.7	18.2
OPPONENTS	32	170	6475	796	2040	.390	163	521	.313	480	649	.740	314	645	959	508	275	111	623	2235	69.8	30.0	15.9





2002 LOS ANGELES SPARKS GAME-BY-GAME RESULTS (25-7)

_							
NO.	DATE	OPPONENT	W-L	SCORE	HOME	ROAD	TOTAL
1	5/25	NEW YORK	W	72-64	1-0	0-0	1-0
2	5/27	@Houston	W	68-55	1-0	1-0	2-0
3	5/30	@Miami	W	69-65	1-0	2-0	3-0
4	6/1	@Charlotte	L	87-94 (OT)	1-0	2-1	3-1
5	6/3	PORTLAND	W	89-72	2-0	2-1	4-1
6	6/8	@Minnesota	W	76-72	2-0	3-1	5-1
7	6/11	DETROIT	W	90-80	3-0	3-1	6-1
8	6/15	@Sacramento	W	72-66 (OT)	3-0	4-1	7-1
9	6/18	@Seattle	W	80-68	3-0	5-1	8-1
10	6/21	MINNESOTA	W	73-64	4-0	5-1	9-1
11	6/25	PHOENIX	W	89-66	5-0	5-1	10-1
12	6/27	WASHINGTON	W	73-69	6-0	5-1	11-1
13	6/28	@Phoenix	W	84-72	6-0	6-1	12-1
14	6/30	HOUSTON	L	58-60	6-1	6-1	12-2
15	7/5	SACRAMENTO	W	87-65	7-1	6-1	13-2
16	7/7	UTAH	W	102-75	8-1	6-1	14-2
17	7/11	@Seattle	L ASS	60-79	8-1	6-2	14-3
18	7/12	@Portland	W	82-76 (OT)	8-1	7-2	15-3
19	7/17	@Indiana	W	73-58	8-1	8-2	16-3
20	7/18	@New York	L	59-72	8-1	8-3	16-4
21	7/20	@Cleveland	W	63-50	8-1	9-3	17-4
22	7/22	ORLANDO	W	92-84	9-1	9-3	18-4
23	7/24	PORTLAND	W	73-69	10-1	9-3	19-4
24	7/28	INDIANA	W	80-62	11-1	9-3	20-4
25	7/30	MIAMI	L	73-82	11-2	9-3	20-5
26	8/1	SEATTLE	L	76-81	11-3	9-3	20-6
27	8/3	@Sacramento	W	81-71	11-3	10-3	20-6
28	8/4	UTAH	W	90-86	12-3	10-3	22-6
29	8/8	HOUSTON	L	64-67	12-4	10-3	22-7
30	8/9	@Utah	W	85-77	12-4	11-3	23-7
31	8/11	@Minnesota	W	69-58	12-4	12-3	24-7
32	8/13	@Phoenix	W	63-56	12-4	13-3	25-7

WEST	W-L	PCT.	GB
Los Angeles-x	25-7	.781	h
Houston-x	24-8	.750	1.0
Utah-x	20-12	.625	5.0
Seattle-x	17-15	.531	8.0
Portland-o	16-16	.500	9.0
Sacramento-o	14-18	.438	11.0
Phoenix-o	11-21	.344	14.0
Minnesota-o	10-22	.313	15.0







2001 WNBA Champions, Los Angeles Sparks

				-Fi∈	eld Go	als-	-3 Fi	eld Go	als-	-Fre	e Thr	ows-	-Re	eboun	ıds-						-A	verage	es-
PLAYER	GP	GS	MIN	FGM	FGA	PCT	3FGM	3FGA	PCT	FTM	FTA	PCT	OFF	DEF	TOT	AST	STL	BLK	PF	PTS	PPG	RPG	APG
Leslie	31	31	1033	221	467	.473	22	60	.367	142	193	.736	88	210	298	73	34	71	132	606	19.5	9.6	2.4
Dixon	29	29	925	133	319	.417	6	34	.176	68	86	.791	19	66	85	114	27	2	52	340	11.7	2.9	3.9
Mabika	28	24	828	99	256	.387	47	123	.382	68	79	.861	22	108	130	87	39	11	74	313	11.2	4.6	3.1
Milton-Jones	32	27	938	134	296	.453	12	35	.343	50	63	.794	71	98	169	68	49	29	101	330	10.3	5.3	2.1
Byears	32	13	739	133	221	.602	1	3	.333	30	52	.577	80	103	183	29	42	13	112	297	9.3	5.7	0.9
Figgs	32	19	930	76	179	.425	54	117	.462	51	63	.810	14	86	100	126	43	4	42	257	8.0	3.1	3.9
Марр	30	0	395	51	123	.415	0	3	.000	24	32	.750	34	45	79	14	16	6	60	126	4.2	2.6	0.5
Grgin-Fonseca	24	7	223	28	65	.431	6	19	.316	9	14	.643	13	22	35	12	4	1	21	71	3.0	1.5	0.5
McCrimmon	28	0	350	28	63	.444	5	12	.417	3	7	.429	3	9	12	63	21	0	19	64	2.3	0.4	2.3
Levandusky	13	0	67	7	22	.318	5	17	.294	1	1	1.000	5	4	9	7	5	1	3	20	1.5	0.7	0.5
Willits	13	0	47	6	20	.300	2	13	.154	3	4	.750	1	4	5	3	1	0	0	17	1.3	0.4	0.2
SPARKS	32	170	6475	916	2031	.451	160	436	.367	449	594	.756	350	755	1105	596	281	138	616	2441	76.3	34.5	18.6
OPPONENTS	32	170	6475	779	1985	.392	192	603	.318	416	547	.761	294	627	921	538	234	114	591	2166	67.7	28.8	16.8





2001 LOS ANGELES SPARKS GAME-BY-GAME RESULTS (28-4)

NO.	DATE	OPPONENT	W-L	SCORE	HOME	ROAD	TOTAL
1	5/28	@Houston	W	66-63	0-0	1-0	1-0
2	6/1	@Orlando	W	68-62	0-0	2-0	2-0
3	6/2	@Charlotte	W	76-67	0-0	3-0	3-0
4	6/5	CLEVELAND	W	58-50	1-0	3-0	4-0
5	6/9	@Minnesota	W	62-60	1-0	4-0	5-0
6	6/14	ORLANDO	W	84-68	2-0	4-0	6-0
7	6/16	@Seattle	W	73-60	2-0	5-0	7-0
8	6/17	PORTLAND	W	90-75	3-0	5-0	8-0
9	6/19	CHARLOTTE	W	73-69	4-0	5-0	9-0
10	6/21	@Houston	L	65-69	4-0	5-1	9-1
11	6/22	@Cleveland	L	70-74	4-0	5-2	9-2
12	6/24	@New York	L	69-82	4-0	5-3	9-3
13	6/26	@Detroit	W	98-89 (OT)	4-0	6-3	10-3
14	7/1	MIAMI	W	86-60	5-0	6-3	11-3
15	7/3	UTAH	W	84-71	6-0	6-3	12-3
16	7/5	PHOENIX	W	73-50	7-0	6-3	13-3
17	7/8	MINNESOTA	W	100-95 (OT)	8-0	6-3	14-3
18	7/10	@Utah	W	79-67	8-0	7-3	15-3
19	7/11	@Phoenix	W	75-61	8-0	8-3	16-3
20	7/14	@Washington	W	62-50	8-0	9-3	17-3
21	7/19	@Sacramento	W	83-68	8-0	10-3	18-3
22	7/21	SEATTLE	W	85-79	9-0	10-3	19-3
23	7/25	SACRAMENTO	W	80-78	10-0	10-3	20-3
24	7/28	@Portland	W	88-83	10-0	11-3	21-3
25	7/30	MINNESOTA	W	78-69	11-0	11-3	22-3
26	8/2	SACRAMENTO	W	67-62	12-0	11-3	23-3
27	8/4	SEATTLE	W	79-60	13-0	11-3	24-3
28	8/6	INDIANA	W	81-66	14-0	11-3	25-3
29	8/8	PHOENIX	W	79-67	15-0	11-3	26-3
30	8/11	HOUSTON	W	75-64	16-0	11-3	27-3
31	8/13	@Utah	L	78-80 (OT)	16-0	11-4	27-4
32	8/14	@Portland	W	67-58	16-0	12-4	28-4

WEST	W-L	PCT.	<u>GB</u>	
Los Angeles-x	28-4	.875	bire are title or	
Sacramento-x	20-12	.625	8.0	
Utah-x	19-13	.594	9.0	
Houston-x	19-13	.594	9.0	
Phoenix-o	13-19	.406	15.0	
Minnesota-o	12-20	.375	16.0	
Portland-o	11-21	.344	17.0	
Seattle-o	10-22	.313	18.0	







Tamecka Dixon, Lisa Leslie, DeLisha Milton (Jones

				-Fie	eld Go	als-	-3 Fi	eld Go	als-	-Fre	e Thr	ows-	-Re	boun	ds-						-A	verag	es-
PLAYER	GP	GS	MIN	FGM	FGA	PCT	3FGM	3FGA	PCT	FTM	FTA	PCT	OFF	DEF	TOT	AST	STL	BLK	PF	PTS	PPG	RPG	APG
Leslie	32	32	1028	197	430	.458	7	32	.219	169	205	.824	75	231	306	60	31	74	134	570	17.8	9.6	1.9
Mabika	32	32	940	130	335	.388	61	159	.384	73	89	.820	45	134	179	98	58	18	117	394	12.3	5.6	3.1
Milton-Jones	32	32	983	150	293	.512	2	8	.250	76	102	.745	55	139	194	68	44	29	124	378	11.8	6.1	2.1
Dixon	31	31	882	132	291	.454	12	34	.353	62	77	.805	34	71	105	96	40	10	86	338	10.9	3.4	3.1
Figgs	32	32	803	66	153	.431	29	82	.354	54	65	.831	14	41	55	127	21	3	53	215	6.7	1.7	4.0
Feaster	32	0	469	60	167	.359	22	85	.259	60	72	.833	36	49	85	33	23	2	47	202	6.3	2.7	1.0
Machanguana	31	1	421	48	83	.578	0	1	.000	14	25	.560	20	52	72	18	13	4	66	110	3.5	2.3	0.6
McCrimmon	32	0	488	39	77	.506	16	33	.485	7	14	.500	9	23	32	65	29	8	41	101	3.2	1.0	2.0
Grgin-Fonseca	18	0	183	17	62	.274	1	17	.059	14	23	.609	9	14	23	12	3	1	17	49	2.7	1.3	0.7
Sauer	12	0	66	8	14	.571	0	0	.000	4	5	.800	3	13	16	3	2	1	10	20	1.7	1.3	0.3
Frett	25	0	187	14	51	.275	0	1	.000	12	16	.750	8	16	24	6	7	6	10	40	1.6	1.0	0.2
SPARKS	32	170	6450	861	1956	.440	150	452	.332	545	693	.786	308	783	1091	586	271	156	705	2417	75.5	34.1	18.3
OPPONENTS	32	170	6450	776	1963	.395	122	413	.295	495	692	.715	300	678	978	445	243	105	650	2169	67.8	30.6	13.9
	~_																					•	






2000 LOS ANGELES SPARKS GAME-BY-GAME RESULTS (28-4)

_							
NO.	DATE	OPPONENT	W-L	SCORE	HOME	ROAD	TOTAL
1	5/31	UTAH	W	69-62	1-0	0-0	1-0
2	6/3	@Minnesota	W	82-75	1-0	1-0	2-0
3	6/6	PORTLAND	W	70-57	2-0	1-0	3-0
4	6/10	PHOENIX	W	76-57	3-0	1-0	4-0
5	6/11	@Sacramento	L	68-75	3-0	1-1	4-1
6	6/13	@Seattle	L	59-69 (OT)	3-0	1-2	4-2
7	6/17	@Portland	W	94-81	3-0	2-2	5-2
8	6/18	CHARLOTTE	W	70-62	4-0	2-2	6-2
9	6/20	HOUSTON	W	90-84	5-0	2-2	7-2
10	6/23	@Miami	W	68-54	5-0	3-2	8-2
11	6/25	@New York	W	72-67	5-0	4-2	9-2
12	6/26	@Washington	W	74-72	5-0	5-2	10-2
13	6/28	@Indiana	W	82-73	5-0	6-2	11-2
14	7/1	CLEVELAND	W	75-67	6-0	6-2	12-2
15	7/2	DETROIT	W	85-63	7-0	6-2	13-2
16	7/5	@Sacramento	W	76-61	7-0	7-2	14-2
17	7/6	WASHINGTON	W	79-70	8-0	7-2	15-2
18	7/9	UTAH	W	92-72	9-0	7-2	16-2
19	7/11	PORTLAND		77-80	9-1	7-2	16-3
20	7/14	HOUSTON	W	63-58	10-1	7-2	17-3
21	7/15	MINNESOTA	W	58-57	11-1	7-2	18-3
22	7/20	NEW YORK	W	82-66	12-1	7-2	19-3
23	7/21	@Phoenix	W	74-68	12-1	8-2	20-3
24	7/23	SACRAMENTO	W	73-68	13-1	8-2	21-3
25	7/25	ORLANDO	W	78-63	14-1	8-2	22-3
26	7/27	SEATTLE	W	76-63	15-1	8-2	23-3
27	7/29	@Houston	W	84-74	15-1	9-2	24-3
28	7/31	@Minnesota	W	73-66	15-1	10-2	25-3
29	8/2	@Detroit	W	84-81	15-1	11-2	26-3
30	8/5	@Phoenix	W	77-63	15-1	12-2	27-3
31	8/8	@Seattle	W	60-52 (OT)	15-1	13-2	28-3
32	8/9	@Utah	L AT A	77-89	15-1	13-3	28-4

WEST	W-L	PCT.	GB	
Los Angeles-x	28-4	.875		
Houston-x	27-5	.844	1.0	
Sacramento-x	21-11	.656	7.0	
Phoenix-x	20-12	.625	8.0	
Utah-o	18-14	.563	10.0	
Minnesota-o	15-17	.469	13.0	
Portland-o	10-22	.313	18.0	
Seattle-o	6-26	.188	22.0	







				-Fie	eld Go	als-	-3 Fi	eld Go	als-	-Fre	e Thr	ows-	-Re	boun	ds-						-Av	verag	es-
PLAYER	GP	GS	MIN	FGM	FGA	PCT	3FGM	3FGA	PCT	FTM	FTA	PCT	OFF	DEF	TOT	AST	STL	BLK	PF	PTS	PPG	RPG	APG
Leslie	32	32	930	182	389	.468	22	52	.423	114	156	.731	72	176	248	56	36	49	136	500	15.6	7.8	1.8
Mabika	32	28	938	125	336	.372	41	146	.281	56	78	.718	42	111	153	112	44	15	100	347	10.8	4.8	3.5
Milton-Jones	32	32	835	125	236	.530	0	1	.000	68	86	.791	60	116	176	50	47	17	112	318	9.9	5.5	1.6
Grubin	32	18	708	96	238	.403	40	93	.430	52	68	.765	18	54	72	90	24	2	53	284	8.9	2.3	2.8
Dixon	32	14	563	77	199	.387	15	48	.313	48	65	.738	17	49	66	53	17	4	42	217	6.8	2.1	1.7
Frett	31	18	658	77	162	.475	0	0	.000	34	43	.791	48	46	94	63	9	5	42	188	6.1	3.0	2.0
Feaster	32	4	410	51	103	.495	21	57	.368	39	57	.684	28	30	58	32	15	7	51	162	5.1	1.8	1.0
Toler	30	4	427	51	150	.340	2	13	.154	39	45	.867	12	31	43	66	13	0	36	143	4.8	1.4	2.2
Bjedov	27	0	431	52	100	.520	8	19	.421	9	18	.500	21	49	70	17	9	22	60	121	4.5	2.6	0.6
Figgs	22	10	330	30	82	.366	14	47	.298	21	24	.875	8	27	35	33	15	0	27	95	4.3	1.6	1.5
Machanguana	28	0	245	24	49	.490	0	0	.000	26	36	.722	16	36	52	9	8	3	34	74	2.6	1.9	0.3
SPARKS	32	170	6475	890	2044	.435	163	476	.342	506	676	.749	342	725	1067	581	237	124	693	2449	76.5	33.3	18.2
OPPONENTS	32	170	6475	818	1993	.410	147	445	.330	535	721	.742	335	696	1031	511	250	99	681	2318	72.4	32.2	16.0






1999 LOS ANGELES SPARKS GAME-BY-GAME RESULTS (20-12)

NO.	DATE	OPPONENT	W-L	SCORE	HOME	ROAD	TOTAL
1	6/10	SACRAMENTO	W	100-78	1-0	0-0	1-0
2	6/12	@Cleveland	W	75-59	1-0	1-0	2-0
3	6/15	@Orlando	Ľ	86-88	1-0	1-1	2-1
4	6/18	@New York	Ī.	72-84	1-0	1-2	2-2
5	6/19	@Charlotte	W	73-69	1-0	2-2	3-2
6	6/22	@Houston	L	76-84	1-0	2-3	3-3
7	6/24	MINNESOTA		73-86	1-1	2-3	3-4
8	6/26	@Sacramento	W	76-73	1-1	3-3	4-4
9	6/28	UTAH	W	102-70	2-1	3-3	5-4
10	7/1	@Minnesota	W	81-77 (OT)	2-1	4-3	6-4
11	7/2	@Detroit	W	91-81	2-1	5-3	7-4
12	7/5	CLEVELAND	W	74-72	3-1	5-3	8-4
13	7/7	@Phoenix	W	67-61	3-1	6-3	9-4
14	7/9	SACRAMENTO	L	72-77	3-2	6-3	9-5
15	7/11	PHOENIX	W	67-58	4-2	6-3	10-5
16	7/17	@Phoenix	L dill	76-84	4-2	6-4	10-6
17	7/18	HOUSTON	W	78-65	5-2	6-4	11-6
18	7/21	PHOENIX	W	84-63	6-2	6-4	12-6
19	7/24	NEW YORK	W	75-72 (OT)	7-2	6-4	13-6
20	7/27	ORLANDO	W	81-60	8-2	6-4	14-6
21	7/30	UTAH	W	87-77	9-2	6-4	15-6
22	7/31	WASHINGTON	W	81-64	10-2	6-4	16-6
23	8/5	@Utah	L	75-81	10-2	6-5	16-7
24	8/6	@Minnesota	W	77-59	10-2	7-5	17-7
25	8/9	DETROIT	L	59-84	10-3	7-5	17-8
26	8/10	@Sacramento	L	80-82	10-3	7-6	17-9
27	8/12	@Houston	L	61-83	10-3	7-7	17-10
28	8/14	@Washington	L	53-55	10-3	7-8	17-11
29	8/16	CHARLOTTE	W	76-65	11-3	7-8	18-11
30	8/18	MINNESOTA	W	72-54	12-3	7-8	19-11
31	8/20	HOUSTON	W	68-64	13-3	7-8	20-11
32	8/21	@Utah	EN AF-	81-89	13-3	7-9	20-12

WEST	W-L	PCT.	GB
Houston-x	26-6	.813	
Los Angeles-x	20-12	.625	6.0
Sacramento-x	19-13	.594	7.0
Minnesota-o	15-17	.469	11.0
Phoenix-o	15-17	.469	11.0
Utah-o	15-17	.469	11.0







Mwadi Mabika, Pamela McGee, Lisa Leslie, Jamila Wideman, Erin Alexander

				-Fie	eld Go	als-	-3 Fi	eld Go	als-	-Fre	e Thr	ows-	-Re	eboun	ds-						-A'	verage	es-
PLAYER	GP	GS	MIN		FGA		3FGM			FTM			OFF			AST	STL	BLK	PF	PTS		RPG	
Leslie	28	28	898	202	423	.478	9	23	.391	136	177	.768	77	208	285	70	42	60	121	549	19.6	10.2	2.5
Dixon	22	22	710	124	283	.438	21	59	.356	88	113	.779	13	43	56	54	24	8	67	357	16.2	2.5	2.5
Toler	30	30	945	145	349	.415	25	60	.417	55	74	.743	37	69	106	143	32	3	77	370	12.3	3.5	4.8
Mabika	29	23	710	87	257	.339	33	107	.308	30	43	.698	29	98	127	44	30	9	73	238	8.2	4.4	1.5
Zheng	6	2	98	20	32	.625	0	0	.000	5	7	.714	8	18	26	3	0	1	11	45	7.5	4.3	0.5
McGee	30	22	570	80	183	.437	0	4	.000	43	70	.614	62	83	145	13	23	24	104	203	6.8	4.8	0.4
VanEmbricqs	28	2	470	43	89	.483	0	0	.000	8	16	.500	34	41	75	16	24	9	57	94	3.4	2.7	0.6
Feaster	3	Ο	41	3	14	.214	2	10	.200	2	2	1.000	1	1	2	3	2	0	10	10	3.3	0.7	1.0
Alexander	8	0	73	7	22	.318	6	16	.375	2	2	1.000	8	7	15	6	2	0	11	22	2.8	1.9	8.0
Colleton	30	14	575	30	99	.303	5	19	.263	15	18	.833	25	26	51	47	18	11	44	80	2.7	1.7	1.6
Blue	30	3	331	26	77	.338	6	21	.286	15	24	.625	19	30	49	10	13	3	41	73	2.4	1.6	0.3
Rycraw	20	4	226	15	32	.469	Ο	0	.000	16	22	.727	17	33	50	4	7	18	27	46	2.3	2.5	0.2
Wideman	25	0	329	12	43	.279	3	12	.250	21	29	.724	5	17	22	57	10	1	28	48	1.9	0.9	2.3
Reed	9	0	49	3	11	.273	1	4	.250	7	12	.583	2	9	11	2	2	1	4	14	1.6	1.2	0.2
SPARKS	30	150	6025	797	1914	.416	111	335	.331	443	609	.727	337	683	1020	472	229	148	675	2148	71.6	34.0	15.7
OPPONENTS	30	150	6025	780	1898	.411	119	372	.320	490	693	.707	337	663	1000	522	244	109	603	2169	72.3	33.3	17.4





1998 LOS ANGELES SPARKS GAME-BY-GAME RESULTS (12-18)

6/11 @Utah W 89-83 O-O 1-O 1-O 6/14 @Phoenix L 60-70 O-O 1-1 1-1 1-1 6/16 @Sacramento L 69-73 O-O 1-2 1-2 6/19 NEW YORK W 78-75 1-O 1-2 2-2 6/21 HOUSTON L 63-79 1-1 1-2 2-3 6/24 CHARLOTTE L 73-77 1-2 1-2 1-2 2-4 6/27 @Houston L 64-75 1-2 1-3 2-5 6/30 @Sacramento L 56-58 1-2 1-4 2-6 7/2 UTAH L 57-58 1-3 1-4 2-7 7/7 CHARLOTTE W 86-79 2-3 1-4 3-7 7/8 SACRAMENTO L 71-76 2-4 1-4 3-8 7/12 CLEVELAND W 87-66 3-4 1-4 4-8 7/13 @Phoenix L 62-72 3-4 1-5 4-9 7/15 SACRAMENTO W 81-76 (OT) 4-4 1-5 5-9 7/17 HOUSTON L 68-74 4-5 1-5 5-10 7/21 NEW YORK L 77-92 4-6 1-5 5-11 7/23 PHOENIX W 70-68 5-6 1-5 6-11 7/29 @Washington W 77-68 5-6 1-7 6-13 7/29 @Washington W 77-68 5-6 2-7 7-13 8/8 NEW YORK L 62-80 7-7 3-8 10-15 8/9 @Washington L 61-73 7-6 3-8 10-15 8/9 @Washington L 61-73 7-6 3-8 10-16 8/12 @Charlotte W 65-52 7-7 4-9 11-16 8/14 UTAH W 87-67 8-7 4-9 12-16 8/16 DETROIT L 76-77 8-8	_							
6/14 @Phoenix L 60-70 0-0 1-1 1-1 1-1 6/16 @Sacramento L 69-73 0-0 1-2 1-2 1-2 6/19 NEW YORK W 78-75 1-0 1-2 2-2 6/21 HOUSTON L 63-79 1-1 1-2 2-3 6/24 CHARLOTTE L 73-77 1-2 1-2 1-2 2-4 6/27 @Houston L 64-75 1-2 1-3 2-5 6/30 @Sacramento L 56-58 1-2 1-4 2-6 7/2 UTAH L 57-58 1-3 1-4 2-7 7/7 CHARLOTTE W 86-79 2-3 1-4 3-7 7/8 SACRAMENTO L 71-76 2-4 1-4 3-8 7/12 CLEVELAND W 87-66 3-4 1-4 4-8 7/13 @Phoenix L 62-72 3-4 1-5 4-9 7/15 SACRAMENTO W 81-76 (OT) 4-4 1-5 5-9 7/17 HOUSTON L 68-74 4-5 1-5 5-10 7/21 NEW YORK L 77-92 4-6 1-5 5-11 7/23 PHOENIX W 70-68 5-6 1-5 6-11 7/25 @Detroit L 67-69 5-6 1-6 6-12 7/27 @Cleveland L 67-83 5-6 1-5 6-11 7/29 @Washington W 77-68 5-6 2-7 7-13 8/1 @Utah W 73-65 6-6 2-7 8-13 8/1 @Utah W 73-65 6-6 3-7 9-13 8/1 @Utah W 73-65 6-6 3-7 9-13 8/1 @Utah W 73-65 7-7 3-8 10-15 8/9 @Washington L 62-80 7-7 3-8 10-15 8/9 @Washington L 61-73 7-6 3-8 10-15 8/9 @Washington L 74-76 7-7 3-9 11-16 8/12 @Charlotte W 65-52 7-7 4-9 11-16 8/14 UTAH W 87-67 8-7 4-9 12-16 8/14 UTAH W 87-67 7-7 8-8	NO.	DATE	OPPONENT	W-L	SCORE	HOME	ROAD	TOTAL
6/16 @Sacramento L 69-73 0-0 1-2 1-2 6/19 NEW YORK W 78-75 1-0 1-2 2-2 6/21 HOUSTON L 63-79 1-1 1-2 2-3 6/24 CHARLOTTE L 73-77 1-2 1-2 1-2 2-4 6/27 @Houston L 64-75 1-2 1-3 2-5 6/30 @Sacramento L 56-58 1-2 1-4 2-6 7/2 UTAH L 57-58 1-3 1-4 2-7 7/7 CHARLOTTE W 86-79 2-3 1-4 3-7 7/8 SACRAMENTO L 71-76 2-4 1-4 3-8 7/12 CLEVELAND W 87-66 3-4 1-4 4-8 7/13 @Phoenix L 62-72 3-4 1-5 4-9 7/15 SACRAMENTO W 81-76 (OT) 4-4 1-5 5-9 7/17 HOUSTON L 68-74 1-5 5-9 7/17 HOUSTON L 68-74 1-5 5-9 7/17 NEW YORK L 77-92 4-6 1-5 5-10 7/21 NEW YORK L 77-92 4-6 1-5 5-11 7/23 PHOENIX W 70-68 5-6 1-5 6-11 7/27 @Cleveland L 67-83 5-6 1-7 6-13 7/29 @Washington W 77-68 5-6 1-6 6-12 7/27 @Cleveland L 67-83 5-6 1-7 6-13 8/1 @Utah W 73-65 6-6 3-7 9-13 8/3 WASHINGTON W 86-72 7-6 3-7 10-13 8/5 @Detroit L 61-73 7-6 3-8 10-14 8/8 NEW YORK L 74-76 7-7 3-9 10-16 8/12 @Charlotte W 65-52 7-7 4-9 11-16 8/14 UTAH W 87-67 8-7 4-9 11-16 8/16 DETROIT L 76-77 8-8 4-9 12-17	1	6/11	@Utah	W	89-83	0-0	1-0	1-0
6/19 NEW YORK W 78-75 1-0 1-2 2-2 6/21 HOUSTON L 63-79 1-1 1-2 2-3 6/24 CHARLOTTE L 73-77 1-2 1-2 2-4 6/27 @Houston L 64-75 1-2 1-3 2-5 6/30 @Sacramento L 56-58 1-2 1-4 2-6 7/2 UTAH L 57-58 1-3 1-4 2-7 7/7 CHARLOTTE W 86-79 2-3 1-4 3-7 7/8 SACRAMENTO L 71-76 2-4 1-4 3-8 7/12 CLEVELAND W 87-66 3-4 1-4 4-8 7/13 @Phoenix L 62-72 3-4 1-5 4-9 7/15 SACRAMENTO W 81-76 (OT) 4-4 1-5 5-9 7/17 HOUSTON L 68-74 4-5 1-5 5-10 7/21 NEW YORK L 77-92 4-6 1-5 5-11 7/23 PHOENIX W 70-68 5-6 1-5 6-11 7/25 @Detroit L 67-69 5-6 1-6 6-12 7/27 @Cleveland L 67-83 5-6 1-7 6-13 7/29 @Washington W 71-56 6-6 2-7 8-13 8/1 @Utah W 73-65 6-6 3-7 9-13 8/3 WASHINGTON W 86-72 7-6 3-8 10-14 8/8 NEW YORK L 62-80 7-7 3-8 10-15 8/9 @Washington L 62-80 7-7 3-9 10-16 8/12 @Charlotte W 65-52 7-7 4-9 11-16 8/14 UTAH W 87-677 8-8 4-9 12-17	2	6/14	@Phoenix	L	60-70	0-0	1-1	1-1
6/21 HOUSTON L 63-79 1-1 1-2 2-3 6/24 CHARLOTTE L 73-77 1-2 1-2 2-4 6/27 @Houston L 64-75 1-2 1-3 2-5 6/30 @Sacramento L 56-58 1-2 1-4 2-6 7/2 UTAH L 57-58 1-3 1-4 2-7 7/7 CHARLOTTE W 86-79 2-3 1-4 3-7 7/8 SACRAMENTO L 71-76 2-4 1-4 3-8 7/12 CLEVELAND W 87-66 3-4 1-4 4-8 7/13 @Phoenix L 62-72 3-4 1-5 4-9 7/15 SACRAMENTO W 81-76 (OT) 4-4 1-5 5-9 7/17 HOUSTON L 68-74 4-5 1-5 5-10 7/21 NEW YORK L 77-92 4-6 1-5 5-11 7/23 PHOENIX W 70-68 5-6 1-5 6-11 7/25 @Detroit L 67-69 5-6 1-6 6-12 7/27 @Cleveland L 67-83 5-6 1-7 6-13 7/29 @Washington W 77-68 5-6 1-7 6-13 7/29 @Washington W 77-68 5-6 1-7 6-13 8/1 @Utah W 73-65 6-6 3-7 9-13 8/3 WASHINGTON W 86-72 7-6 3-7 10-13 8/8 NEW YORK L 62-80 7-7 3-9 10-16 8/12 @Charlotte W 65-52 7-7 4-9 11-16 8/14 UTAH W 87-67 8-7 4-9 12-16 8/14 UTAH W 87-67 8-7 4-9 12-16 8/14 UTAH W 87-67 8-7 4-9 12-16 8/16 DETROIT L 76-77 8-8	3	6/16	@Sacramento	L	69-73	0-0	1-2	1-2
6/24 CHARLOTTE L 73-77 1-2 1-2 2-4 6/27 @Houston L 64-75 1-2 1-3 2-5 6/30 @Sacramento L 56-58 1-2 1-4 2-6 7/2 UTAH L 57-58 1-3 1-4 2-7 7/7 CHARLOTTE W 86-79 2-3 1-4 3-7 7/8 SACRAMENTO L 71-76 2-4 1-4 3-8 7/12 CLEVELAND W 87-66 3-4 1-4 4-8 7/13 @Phoenix L 62-72 3-4 1-5 4-9 7/15 SACRAMENTO W 81-76 (OT) 4-4 1-5 5-9 7/17 HOUSTON L 68-74 4-5 1-5 5-10 7/21 NEW YORK L 77-92 4-6 1-5 5-11 7/23 PHOENIX W 70-68 5-6 1-5 6-11 7/25 @Detroit L 67-69 5-6 1-6 6-12 7/27 @Cleveland L 67-83 5-6 1-7 6-13 7/29 @Washington W 77-68 5-6 2-7 7-13 7/30 PHOENIX W 71-56 6-6 2-7 8-13 8/3 WASHINGTON W 86-72 7-6 3-7 10-13 8/5 @Detroit L 61-73 7-6 3-8 10-14 8/8 NEW YORK L 62-80 7-7 3-8 8/9 @Washington L 74-76 7-7 3-9 10-16 8/12 @Charlotte W 65-52 7-7 4-9 11-16 8/14 UTAH W 87-67 8-7 4-9 12-16 8/16 DETROIT L 76-77 8-8	4	6/19	NEW YORK	W	78-75	1-0	1-2	2-2
6/27 @Houston L 64-75 1-2 1-3 2-5 6/30 @Sacramento L 56-58 1-2 1-4 2-6 7/2 UTAH L 57-58 1-3 1-4 2-7 7/7 CHARLOTTE W 86-79 2-3 1-4 3-7 7/8 SACRAMENTO L 71-76 2-4 1-4 3-8 7/12 CLEVELAND W 87-66 3-4 1-4 4-8 7/13 @Phoenix L 62-72 3-4 1-5 4-9 7/15 SACRAMENTO W 81-76 (OT) 4-4 1-5 4-9 7/15 HOUSTON L 68-74 4-5 1-5 5-9 7/17 HOUSTON L 68-74 4-5 1-5 5-10 7/21 NEW YORK L 77-92 4-6 1-5 5-11 7/23 PHOENIX W 70-68 5-6 1-5	5		HOUSTON	L dell	63-79	1-1	1-2	2-3
6/30 @Sacramento L 56-58 1-2 1-4 2-6 7/2 UTAH L 57-58 1-3 1-4 2-7 7/7 CHARLOTTE W 86-79 2-3 1-4 3-7 7/8 SACRAMENTO L 71-76 2-4 1-4 3-8 7/12 CLEVELAND W 87-66 3-4 1-4 4-8 7/13 @Phoenix L 62-72 3-4 1-5 4-9 7/15 SACRAMENTO W 81-76 (OT) 4-4 1-5 5-9 7/17 HOUSTON L 68-74 4-5 1-5 5-10 7/21 NEW YORK L 77-92 4-6 1-5 5-11 7/23 PHOENIX W 70-68 5-6 1-5 6-11 7/25 @Detroit L 67-69 5-6 1-6 6-12 7/27 @Cleveland L 67-83 5-6 1-7 6-13 7/29 @Washington W 77-68 5-6 2-7 7-13 7/30 PHOENIX W 71-56 6-6 2-7 8-13 8/1 @Utah W 73-65 6-6 3-7 9-13 8/3 WASHINGTON W 86-72 7-6 3-7 10-13 8/5 @Detroit L 61-73 7-6 3-8 10-14 8/8 NEW YORK L 62-80 7-7 3-8 10-15 8/9 @Washington L 74-76 7-7 3-9 10-16 8/12 @Charlotte W 65-52 7-7 4-9 11-16 8/14 UTAH W 87-67 8-7 4-9 12-16 8/14 UTAH W 87-67 8-7 4-9 112-16	6		CHARLOTTE	L AND	73-77			2-4
7/2 UTAH L 57-58 1-3 1-4 2-7 7/7 CHARLOTTE W 86-79 2-3 1-4 3-7 7/8 SACRAMENTO L 71-76 2-4 1-4 3-8 7/12 CLEVELAND W 87-66 3-4 1-4 4-8 7/13 @Phoenix L 62-72 3-4 1-5 4-9 7/15 SACRAMENTO W 81-76 (OT) 4-4 1-5 5-9 7/17 HOUSTON L 68-74 4-5 1-5 5-10 7/21 NEW YORK L 77-92 4-6 1-5 5-11 7/23 PHOENIX W 70-68 5-6 1-5 6-11 7/25 @Detroit L 67-69 5-6 1-6 6-12 7/27 @Cleveland L 67-83 5-6 1-7 6-13 7/29 @Washington W 77-68 5-6 2-7 7-13 8/1 @Utah W 73-65 6-6 3-7 9-13<	7		@Houston	LATER Y			1-3	2-5
7/7 CHARLOTTE W 86-79 2-3 1-4 3-7 7/8 SACRAMENTO L 71-76 2-4 1-4 3-8 7/12 CLEVELAND W 87-66 3-4 1-4 4-8 7/13 @Phoenix L 62-72 3-4 1-5 4-9 7/15 SACRAMENTO W 81-76 (OT) 4-4 1-5 5-9 7/17 HOUSTON L 68-74 4-5 1-5 5-9 7/17 HOUSTON L 68-74 4-5 1-5 5-10 7/21 NEW YORK L 77-92 4-6 1-5 5-11 7/23 PHOENIX W 70-68 5-6 1-5 6-11 7/25 @Detroit L 67-69 5-6 1-7 6-13 7/29 @Vashington W 77-68 5-6 2-7 7-13 7/30 PHOENIX W 71-56 6-6 2-7 <td>8</td> <td></td> <td>@Sacramento</td> <td>L</td> <td></td> <td></td> <td>1-4</td> <td>2-6</td>	8		@Sacramento	L			1-4	2-6
7/8 SACRAMENTO L 71-76 2-4 1-4 3-8 7/12 CLEVELAND W 87-66 3-4 1-4 4-8 7/13 @Phoenix L 62-72 3-4 1-5 4-9 7/15 SACRAMENTO W 81-76 (OT) 4-4 1-5 5-9 7/17 HOUSTON L 68-74 4-5 1-5 5-10 7/21 NEW YORK L 77-92 4-6 1-5 5-11 7/23 PHOENIX W 70-68 5-6 1-5 6-11 7/25 @Detroit L 67-69 5-6 1-6 6-12 7/27 @Cleveland L 67-83 5-6 1-7 6-13 7/29 @Washington W 77-68 5-6 2-7 7-13 7/30 PHOENIX W 71-56 6-6 2-7 8-13 8/1 @Utah W 73-65 6-6 3-7 10-13 8/3 WASHINGTON W 86-72 7-6 3-7 10-13 8/8 NEW YORK L 62-80 7-7 3-8 10-14	9		UTAH	L	57-58		1-4	2-7
7/12 CLEVELAND W 87-66 3-4 1-4 4-8 7/13 @Phoenix L 62-72 3-4 1-5 4-9 7/15 SACRAMENTO W 81-76 (OT) 4-4 1-5 5-9 7/17 HOUSTON L 68-74 4-5 1-5 5-10 7/21 NEW YORK L 77-92 4-6 1-5 5-11 7/23 PHOENIX W 70-68 5-6 1-5 6-11 7/25 @Detroit L 67-69 5-6 1-6 6-12 7/27 @Cleveland L 67-83 5-6 1-7 6-13 7/29 @Washington W 77-68 5-6 2-7 7-13 7/30 PHOENIX W 71-56 6-6 2-7 8-13 8/1 @Utah W 73-65 6-6 3-7 9-13 8/3 WASHINGTON 86-72 7-6 3-8 10-14 8/8 NEW YORK L 62-80 7-7 3-8	10		CHARLOTTE	W			1-4	
7/13 @Phoenix L 62-72 3-4 1-5 4-9 7/15 SACRAMENTO W 81-76 (OT) 4-4 1-5 5-9 7/17 HOUSTON L 68-74 4-5 1-5 5-10 7/21 NEW YORK L 77-92 4-6 1-5 5-11 7/23 PHOENIX W 70-68 5-6 1-5 6-11 7/25 @Detroit L 67-69 5-6 1-6 6-12 7/27 @Cleveland L 67-83 5-6 1-7 6-13 7/29 @Washington W 77-68 5-6 2-7 7-13 7/30 PHOENIX W 71-56 6-6 2-7 8-13 8/1 @Utah W 73-65 6-6 3-7 9-13 8/3 WASHINGTON W 86-72 7-6 3-7 10-13 8/5 @Detroit L 61-73 7-6 3-8 10-14 8/8 NEW YORK L 62-80 7-7 3-	11		SACRAMENTO	L	71-76	2-4	1-4	3-8
7/15 SACRAMENTO W 81-76 (OT) 4-4 1-5 5-9 7/17 HOUSTON L 68-74 4-5 1-5 5-10 7/21 NEW YORK L 77-92 4-6 1-5 5-11 7/23 PHOENIX W 70-68 5-6 1-5 6-11 7/25 @Detroit L 67-69 5-6 1-6 6-12 7/27 @Cleveland L 67-83 5-6 1-7 6-13 7/29 @Washington W 77-68 5-6 2-7 7-13 7/30 PHOENIX W 71-56 6-6 2-7 8-13 8/1 @Utah W 73-65 6-6 3-7 9-13 8/3 WASHINGTON W 86-72 7-6 3-7 10-13 8/5 @Detroit L 61-73 7-6 3-8 10-14 8/8 NEW YORK L 62-80 7-7 3-8 10-15 8/9 @Washington L 74-76 7-7 3-9 10-16 8/12 @Charlotte W 65-52 7-7 4-9 11-16 8/14 UTAH W 87-67 8-7 4-9 12-16	12		CLEVELAND	W		3-4		
7/17 HOUSTON L 68-74 4-5 1-5 5-10 7/21 NEW YORK L 77-92 4-6 1-5 5-11 7/23 PHOENIX W 70-68 5-6 1-5 6-11 7/25 @Detroit L 67-69 5-6 1-6 6-12 7/27 @Cleveland L 67-83 5-6 1-7 6-13 7/29 @Washington W 77-68 5-6 2-7 7-13 7/30 PHOENIX W 71-56 6-6 2-7 8-13 8/1 @Utah W 73-65 6-6 3-7 9-13 8/3 WASHINGTON W 86-72 7-6 3-7 10-13 8/5 @Detroit L 61-73 7-6 3-8 10-14 8/8 NEW YORK L 62-80 7-7 3-8 10-15 8/12 @Charlotte W 65-52 7-7 4-9 11-16 8/14 UTAH W 87-67 8-7 4-9 <td>13</td> <td></td> <td>@Phoenix</td> <td>L</td> <td></td> <td></td> <td></td> <td></td>	13		@Phoenix	L				
7/21 NEW YORK L 77-92 4-6 1-5 5-11 7/23 PHOENIX W 70-68 5-6 1-5 6-11 7/25 @Detroit L 67-69 5-6 1-6 6-12 7/27 @Cleveland L 67-83 5-6 1-7 6-13 7/29 @Washington W 77-68 5-6 2-7 7-13 7/30 PHOENIX W 71-56 6-6 2-7 8-13 8/1 @Utah W 73-65 6-6 3-7 9-13 8/3 WASHINGTON W 86-72 7-6 3-7 10-13 8/5 @Detroit L 61-73 7-6 3-8 10-14 8/8 NEW YORK L 62-80 7-7 3-8 10-15 8/9 @Washington L 74-76 7-7 3-9 10-16 8/12 @Charlotte W 65-52 7-7 4-9 11-16 8/14 UTAH W 87-67 8-7 4-9 12-16	14		SACRAMENTO	W		4-4		5-9
7/23 PHOENIX W 70-68 5-6 1-5 6-11 7/25 @Detroit L 67-69 5-6 1-6 6-12 7/27 @Cleveland L 67-83 5-6 1-7 6-13 7/29 @Washington W 77-68 5-6 2-7 7-13 7/30 PHOENIX W 71-56 6-6 2-7 8-13 8/1 @Utah W 73-65 6-6 3-7 9-13 8/3 WASHINGTON W 86-72 7-6 3-7 10-13 8/5 @Detroit L 61-73 7-6 3-8 10-14 8/8 NEW YORK L 62-80 7-7 3-8 10-15 8/9 @Washington L 74-76 7-7 3-9 10-16 8/12 @Charlotte W 65-52 7-7 4-9 11-16 8/14 UTAH W 87-67 8-7 4-9 12-16	15		HOUSTON	Li /				
7/25 @Detroit L 67-69 5-6 1-6 6-12 7/27 @Cleveland L 67-83 5-6 1-7 6-13 7/29 @Washington W 77-68 5-6 2-7 7-13 7/30 PHOENIX W 71-56 6-6 2-7 8-13 8/1 @Utah W 73-65 6-6 3-7 9-13 8/3 WASHINGTON W 86-72 7-6 3-7 10-13 8/5 @Detroit L 61-73 7-6 3-8 10-14 8/8 NEW YORK L 62-80 7-7 3-8 10-15 8/9 @Washington L 74-76 7-7 3-9 10-16 8/12 @Charlotte W 65-52 7-7 4-9 11-16 8/14 UTAH W 87-67 8-7 4-9 12-16 8/16 DETROIT L 76-77 8-8	16		NEW YORK		77-92	4-6		
7/27 @Cleveland L 67-83 5-6 1-7 6-13 7/29 @Washington W 77-68 5-6 2-7 7-13 7/30 PHOENIX W 71-56 6-6 2-7 8-13 8/1 @Utah W 73-65 6-6 3-7 9-13 8/3 WASHINGTON W 86-72 7-6 3-7 10-13 8/5 @Detroit L 61-73 7-6 3-8 10-14 8/8 NEW YORK L 62-80 7-7 3-8 10-15 8/9 @Washington L 74-76 7-7 3-9 10-16 8/12 @Charlotte W 65-52 7-7 4-9 11-16 8/14 UTAH W 87-67 8-7 4-9 12-16 8/16 DETROIT L 76-77 8-8	17		PHOENIX	W	70-68	5-6	1-5	6-11
7/29 @Washington W 77-68 5-6 2-7 7-13 7/30 PHOENIX W 71-56 6-6 2-7 8-13 8/1 @Utah W 73-65 6-6 3-7 9-13 8/3 WASHINGTON W 86-72 7-6 3-7 10-13 8/5 @Detroit L 61-73 7-6 3-8 10-14 8/8 NEW YORK L 62-80 7-7 3-8 10-15 8/9 @Washington L 74-76 7-7 3-9 10-16 8/12 @Charlotte W 65-52 7-7 4-9 11-16 8/14 UTAH W 87-67 8-7 4-9 12-16 8/16 DETROIT L 76-77 8-8	18		@Detroit		67-69			6-12
7/30 PHOENIX W 71-56 6-6 2-7 8-13 8/1 @Utah W 73-65 6-6 3-7 9-13 8/3 WASHINGTON W 86-72 7-6 3-7 10-13 8/5 @Detroit L 61-73 7-6 3-8 10-14 8/8 NEW YORK L 62-80 7-7 3-8 10-15 8/9 @Washington L 74-76 7-7 3-9 10-16 8/12 @Charlotte W 65-52 7-7 4-9 11-16 8/14 UTAH W 87-67 8-7 4-9 12-16 8/16 DETROIT L 76-77 8-8 4-9 12-17	19		_		67-83			
8/1 @Utah W 73-65 6-6 3-7 9-13 8/3 WASHINGTON W 86-72 7-6 3-7 10-13 8/5 @Detroit L 61-73 7-6 3-8 10-14 8/8 NEW YORK L 62-80 7-7 3-8 10-15 8/9 @Washington L 74-76 7-7 3-9 10-16 8/12 @Charlotte W 65-52 7-7 4-9 11-16 8/14 UTAH W 87-67 8-7 4-9 12-16 8/16 DETROIT L 76-77 8-8 4-9 12-17	20			W	77-68	5-6	2-7	7-13
8/3 WASHINGTON W 86-72 7-6 3-7 10-13 8/5 @Detroit L 61-73 7-6 3-8 10-14 8/8 NEW YORK L 62-80 7-7 3-8 10-15 8/9 @Washington L 74-76 7-7 3-9 10-16 8/12 @Charlotte W 65-52 7-7 4-9 11-16 8/14 UTAH W 87-67 8-7 4-9 12-16 8/16 DETROIT L 76-77 8-8 4-9 12-17	21		PHOENIX	W	71-56			8-13
8/5 @Detroit L 61-73 7-6 3-8 10-14 8/8 NEW YORK L 62-80 7-7 3-8 10-15 8/9 @Washington L 74-76 7-7 3-9 10-16 8/12 @Charlotte W 65-52 7-7 4-9 11-16 8/14 UTAH W 87-67 8-7 4-9 12-16 8/16 DETROIT L 76-77 8-8 4-9 12-17	22		@Utah	W				
8/8 NEW YORK L 62-80 7-7 3-8 10-15 8/9 @Washington L 74-76 7-7 3-9 10-16 8/12 @Charlotte W 65-52 7-7 4-9 11-16 8/14 UTAH W 87-67 8-7 4-9 12-16 8/16 DETROIT L 76-77 8-8 4-9 12-17	23		WASHINGTON	W	86-72		3-7	10-13
8/9 @Washington L 74-76 7-7 3-9 10-16 8/12 @Charlotte W 65-52 7-7 4-9 11-16 8/14 UTAH W 87-67 8-7 4-9 12-16 8/16 DETROIT L 76-77 8-8 4-9 12-17	24		@Detroit	L	61-73		3-8	10-14
8/12 @Charlotte W 65-52 7-7 4-9 11-16 8/14 UTAH W 87-67 8-7 4-9 12-16 8/16 DETROIT L 76-77 8-8 4-9 12-17	25		NEW YORK	L		7-7		10-15
8/14 UTAH W 87-67 8-7 4-9 12-16 8/16 DETROIT L 76-77 8-8 4-9 12-17	26	8/9	@Washington	L	74-76	7-7	3-9	10-16
8/16 DETROIT L 76-77 8-8 4-9 12-17	27		@Charlotte	W	65-52		4-9	11-16
	28		UTAH	W	87-67		4-9	12-16
8/19 @Houston L 71-80 8-8 4-10 12-18	29		DETROIT	L 1/				
	30	8/19	@Houston	L / 40	71-80	8-8	4-10	12-18

WEST	W-L	PCT.	GB
Houston-x	27-3	.900	
Phoenix-x	19-11	.633	8.0
Los Angeles-o	12-18	.400	15.0
Sacramento-o	8-22	.267	19.0
Utah-o	8-22	.267	19.0





1997 LOS ANGELES SPARKS REGULAR SEASON CUME. STATS



Penny Toler, Tamecka Dixon, Jamila Wideman, Lisa Leslie, Haixia Zheng

				-Fi€	eld Go	als-	-3 Fi	ield Go	als-	-Fre	e Thr	ows-	-Re	boun	ds-						-A	verag	es-
PLAYER	GP	GS	MIN	FGM	FGA	PCT	3FGM	3FGA	PCT	FTM	FTA	PCT	OFF	DEF	TOT	AST	STL	BLK	PF	PTS	PPG	RPG	APG
Leslie	28	28	902	160	371	.431	12	46	.261	113	189	.598	63	203	266	74	39	59	99	445	15.9	9.5	2.6
Toler	28	28	907	144	338	.426	7	38	.184	73	87	.839	25	69	94	143	36	3	66	368	13.1	3.4	5.1
Dixon	27	21	715	115	252	.456	22	52	.423	68	88	.773	22	59	81	55	49	5	76	320	11.9	3.0	2.0
Zheng	28	21	557	110	178	.618	0	0	.000	39	59	.661	32	91	123	17	11	20	77	259	9.3	4.4	0.6
Burgess	28	6	492	73	135	.541	1	2	.500	36	49	.735	46	71	117	9	20	13	46	183	6.5	4.2	0.3
Mabika	21	1	325	53	136	.390	7	38	.184	13	24	.542	22	32	54	22	23	6	48	126	6.0	2.6	1.0
Colleton	28	14	613	55	126	.437	9	25	.360	17	30	.567	25	35	60	45	35	9	46	136	4.9	2.1	1.6
Burge	22	6	282	32	72	.444	0	4	.000	23	45	.511	23	46	69	15	12	12	52	87	4.0	3.1	0.7
Wideman	28	14	633	25	106	.236	7	36	.194	27	34	.794	16	41	57	103	24	1	44	84	3.0	2.0	3.7
Charles	28	1	282	27	67	.403	0	1	.000	10	15	.667	16	32	48	12	10	10	41	64	2.3	1.7	0.4
Gessig	1	0	4	0	0	.000	0	0	.000	0	0	.000	0	-1	1	0	0	0	2	0	0.0	1.0	0.0
Gant	2	0	13	0	1	.000	0	0	.00	0	0	.000	0	3	3	0	0	0	4	0	0.0	1.5	0.0
SPARKS	28	140	5725	794	1782	.446	65	242	.269	419	620	.676	290	683	973	495	259	138	601	2072	74.0	34.8	17.7
OPPONENTS	28	140	5725	719	1812	.397	95	343	.277	477	649	.735	323	597	920	457	287	82	575	2010	71.8	32.9	16.3





1997 LOS ANGELES SPARKS GAME-BY-GAME RESULTS (14-14)

NO.	DATE	OPPONENT	W-L	SCORE	HOME	ROAD	TOTAL
1	6/21	NEW YORK	L	57-67	0-1	0-0	0-1
2	6/23	@Utah	L	89-102	0-1	0-1	0-2
3	6/25	CHARLOTTE	W	74-54	1-1	0-1	1-2
4	6/27	SACRAMENTO	W	93-73	2-1	0-1	2-2
5	6/30	@Houston	L	66-71 (OT)	2-1	0-2	2-3
6	7/3	@Cleveland	W	74-62	2-1	1-2	3-3
7	7/5	@Charlotte	LAMBO W	66-78	2-1	1-3	3-4
8	7/7	CLEVELAND	L A	70-81	2-2	1-3	3-5
9	7/11	UTAH	W	75-68	3-2	1-3	4-5
10	7/13	PHOENIX	L	56-57	3-3	1-3	4-6
11	7/15	@Sacramento	L	73-78	3-3	1-4	4-7
12	7/16	HOUSTON	W	77-52	4-3	1-4	5-7
13	7/19	@New York	L	57-69	4-3	1-5	5-8
14	7/21	@Charlotte	L	64-75	4-3	1-6	5-9
15	7/23	CLEVELAND	L/ /	85-89	4-4	1-6	5-10
16	7/25	@Phoenix	W	86-83 (OT)	4-4	2-6	6-10
17	7/27	@Sacramento	W	84-62	4-4	3-6	7-10
18	7/30	UTAH	W	91-69	5-4	3-6	8-10
19	8/1	HOUSTON	L	57-81	5-5	3-6	8-11
20	8/3	CHARLOTTE	L	70-77	5-6	3-6	8-12
21	8/5	@New York	W	67-50	5-6	4-6	9-12
22	8/7	@Cleveland	W	87-84 (2OT)	5-6	5-6	10-12
23	8/9	@Houston	L	71-72	5-6	5-7	10-13
24	8/16	@Utah	W	74-64	5-6	6-7	11-13
25	8/18	PHOENIX	W	75-66	6-6	6-7	12-13
26	8/20	NEW YORK	W	78-76	7-6	6-7	13-13
27	8/22	SACRAMENTO	W	88-77	8-6	6-7	14-13
28	8/24	@Phoenix		68-73 (OT)	8-6	6-8	14-14

WEST	W-L	PCT.	GB	
Phoenix-x	16-12	.571		
Los Angeles-o	14-14	.500	2.0	
Sacramento-o	10-18	.357	6.0	
Utah-o	7-21	.250	9.0	

Life Insurance Company







SPARKS TIMELINE





June 21, 1997: The Los Angeles Sparks and the New York
Liberty tip-off the first WNBA game at the Great Western
Forum in Los Angeles in front of a crowd of 14,284. Sparks Guard
Penny Toler scores the league's first basket at 19:01.

June 19, 1998: Sparks center Lisa Leslie sets a WNBA record by pulling down 21 rebounds in the Sparks victory over the New York Liberty.



June 21, 1998: Sparks center Lisa Leslie notches her seventh straight double-double, setting a WNBA record.

1997

1998



August 24, 1997: Los Angeles finishes its first season 14-14 and in second place in the Western Conference. Lisa Leslie finishes the season as the league leader in rebounds per game (9.5), while Haixia Zheng is a WNBA Peak Performer for her league-leading .618 field goal

percentage. Zheng also wins the Kim Perrot Sportsmanship Award.



August 19, 1998: The Sparks finish the season 12-18 in a year of individual improvement, as Lisa Leslie increases her scoring average from 15.9 to 19.6 and her rebounding rate from 9.5 to 10.2. Tamecka Dixon also sees a rise in her scoring from 11.9 to 16.2.





SPARKS TIMELINE





August 30, 1999: The Sparks complete a season of firsts, finishing with its first winning record and a franchise-best 20 wins. Los Angeles also wins its first playoff series, knocking off the Sacramento Monarchs before falling to the eventual WNBA Champion Houston Comets in the Western Conference Finals.



August 20, 2000: The Sparks win a franchise-record 28 games, including two 12-game win streaks. After sweeping Phoenix in the first round of the playoffs, though, they fall once again in the Western Conference Finals to the eventual WNBA Champion Houston Comets.

1999

2000



November 12, 1999: Penny Toler retires and becomes the first WNBA player in league history to go from player to front office executive, becoming General Manager of Player Personnel.

EquiTrust





SPARKS TIMELINE



June 5, 2001: After four seasons and a 45-17 record at the Forum, the Sparks begin play at STAPLES Center, located in the heart of Downtown Los Angeles. Los Angeles beats Cleveland 58-50 amidst a record-breaking 9-0 start to the season.

August 11, 2001: Sparks win a league-record and franchise-best 28 games and become the first WNBA team to go undefeated at home for an entire season, finishing 16-0 at STA-PLES Center. The Sparks also top the league in points, defensive rebounds, total rebounds and assists per game.

August 27, 2001: Lisa Leslie becomes the first WNBA player to capture all three MVP awards (regular season, postseason and All-Star) in the same season,

joining NBA greats Shaquille O'Neal, Michael Jordan and Willis Reed as the only professional basketball players to accomplish this feat. Sparks head coach Michael Cooper was also named WNBA Coach of the Year. Zheng also wins the Kim Perrot Sportsmanship Award. July 11, 2002: Lisa Leslie is awarded the Best WNBA Player ESPY at the ESPY Awards, which honor the year's best athletic performances.

July 22, 2002: Sparks Center Lisa Leslie becomes the first WNBA player to record 3,000 career points during the Sparks 92-84 victory over the Orlando Miracle at STAPLES Center. Leslie also records 24 points and 21 rebounds, tying the league record she set on June 19, 1998.



2001

2002



September 1, 2001: Sparks claim their first WNBA Championship to give the city a sweep of professional basketball titles, sweeping the Eastern Conference
Champion Charlotte Sting in the WNBA Finals.

August 25, 2002: Sparks Guard Nikki Teasley finishes the year averaging 11.5 points, 6.3 assists, and 5.1 rebounds, becoming the first player in WNBA history to average more than 10 points, five assists, and five rebounds in a season.

August 29, 2002: Sparks rookie guard Nikki Teasley nails the game-winning shot in the waning seconds of Game 2 of the WNBA Finals to help the Sparks become the second team in WNBA history to repeat as champions, defeating the New York Liberty. Los Angeles runs through the postseason with a perfect 6-0 record as the first of just three teams to do so in league history (Seattle '10, Minnesota '13) and finish its back-to-back championship run with a 12-1 playoff record.

Sparks center Lisa Leslie earns Finals MVP honors for the second straight year.

After retiring in November 1999 to serve as the Sparks General Manager, Penny Toler becomes the fastest player-turned-manager in any men's or women's league to assemble a championship team (two years).





SPARKS TIMELINE

MOSANGIEUES



July 12, 2003: Sparks guard Nikki Teasley earns All-Star MVP honors with 10 points, six assists, six rebounds and five steals in the West's 84-75 victory in New York.

July 16, 2003: Lisa Leslie once again captures the "Best WNBA Player" ESPY, becoming the second two-time winner in the category.

July 30, 2003: Sparks Center Lisa Leslie becomes the first WNBA player to dunk in a game when she throws down a one-handed breakaway slam with 4:44 remaining in the first half of Los Angeles' 82-73 loss to the Miami Sol at STAPLES Center.

July 29, 2004: Sparks center Lisa Leslie scores her 4,000th career point, becoming the first WNBA player to reach the milestone.

September 10, 2004: Sparks center Lisa Leslie records the WNBA's third triple-double, tying Margo Dydek's record for blocked shots in the process as her 29 points, 15 rebounds and 10 blocked shots leads the Sparks to an 81-63 victory over the Detroit Shock.

September 28, 2004: The Sparks continue their impressive streak of playoff appearances by making it to postseason play for the sixth straight year with a 25-9 regular season record. The run of Western Conference Championships ends, however, with a first-round loss to the Sacramento Monarchs.

2003

2004



September 16, 2003: The Sparks win the Western Conference Championship and reach the WNBA Finals for the third consecutive year despite an injury-riddled season. The deciding Game 3 versus the Detroit Shock at The Palace of Auburn Hills proved to be a historic event as it was played before the largest crowd in WNBA history--22,076. The Shock's victory was sealed by Deanna Nolan's three-point basket with 53 seconds remaining and perfect free-throw shooting down the stretch.



October 9, 2004: Lisa Leslie captures the 2004 WNBA MVP Award, leading the league in rebounds per game and finishing third in scoring. Leslie and teammate Nikki Teasley each receive All-WNBA recognition.





SPARKS TIMELINE





March 25, 2005: Sparks trade forward DeLisha Milton-Jones to the Washington Mystics for Chamique Holdsclaw.

July 9, 2005: Sparks veteran Lisa Leslie continues to impress fans in Los Angeles with her 15.2 points per game and 71 total blocked shots. A 2005 All-Star, Leslie makes history as the first player to dunk in a WNBA All-Star game.

June 14, 2006: Lisa Leslie is named to the WNBA's All-Decade Team, a group of the league's 10 best and most influential players from its first 10 years.

June 26, 2006: Lisa Leslie becomes the first player in WNBA history to score 5,000 points.

July 5, 2006: In a historic presentation, Penny Toler's decade of involvement with the Sparks as an exceptional player and dedicated General Manager are recognized when her No. 11 jersey is retired during a Sparks game, marking the first female jersey to be retired at STAPLES Center.

July 7, 2006: Leslie's illustrious career is honored in an oncourt celebration in which then-team president Johnny Buss dedicates the court to the record-breaking center, renaming it "Lisa Leslie Court".

August 26, 2006: With Coach Bryant at the helm, the 2006 Sparks boast a 25-9 regular season record and come back to beat the Seattle Storm after falling behind 1-0 in the Western Conference Semifinals. The Sparks conclude the 2006 season when they are defeated at the Honda Center by the Sacramento Monarchs, who go on to win the WNBA title.

2005



September 2, 2005: With 13 wins and 16 losses under head coach Henry Bibby, assistant coach Joe "Jellybean" Bryant takes over for the final five games (4-1), allowing the team to finish squarely at .500 (17-17). With a perfectly split record, the Sparks catch a glimpse of the postseason but their tireless efforts are outmatched by the Monarchs for the second straight year.

2006

September 3, 2006: Leslie is named WNBA Most Valuable Player for the third time. Over the course of the season, she earns four Player of the Week awards, weeks: 5/30, 6/19, 6/26 and 7/17.

December 7, 2006: WNBA approves the sale of the Los
Angeles Sparks from the Lakers to Katherine Goodman and
Carla Christofferson. Sparks season ticket holders themselves,
Christofferson and Goodman focus on connecting fans through fun
and engaging experiences at STAPLES Center. The Sparks become
one of six WNBA teams to be owned and operated
independently of NBA teams.

December 10, 2006: Lisa Leslie announces that she will take 2007 off to have her first child, Lauren.





SPARKS TIMELINE



May 22, 2007: Former Sparks coach and two-time WNBA Champion Michael Cooper rejoins the Sparks organization as head coach and leads the team to a season-opening victory over the Chicago Sky, 81-64.

June 12, 2007: Star forward Chamique Holdsclaw announces her abrupt retirement from the WNBA just five games into the season. Holdsclaw finishes her Sparks career with averages of 16.1 points and 6.4 rebounds over 63 games. April 9, 2008: The Los Angeles Sparks select College Player of the Year and two-time defending NCAA Champion Candace Parker from Tennessee as the No. 1 draft pick in the 2008 WNBA Draft.

April 22, 2008: All-Star forward DeLisha Milton-Jones rejoins the Sparks in a trade with the Washington Mystics.

May 17, 2008: Candace Parker has a near triple-double in her WNBA debut at Phoenix with 34 points, 12 rebounds and eight assists.

June 22, 2008: Candace Parker records the league's second dunk in history with a slam over Indiana in the final seconds of the game.

June 24, 2008: Candace Parker records the leagues third dunk and first in back-to-back games with a slam over the Seattle Storm.



August 28, 2008: Lisa Leslie records
17 blocked shots in three games from
8/30-9/1 with eight apiece coming against the
Monarchs and the Lynx.

September 19, 2008: The Sparks make their ninth playoff appearance and defeat the Seattle Storm in the first round before losing to San Antonio in the Western Conference Finals.

Lisa Leslie is named the WNBA's Defensive Player of the Year after recording 97 blocks and 49 steals.

2007

July 15, 2007: Lisa Leslie wins her third "Best WNBA Player" ESPY, becoming the second three-time winner in the category.

August 19, 2007: Sparks finish 2007 at a franchise-worst 10-24 and miss the playoffs for the first time in nine years.

Sidney Spencer leads the Sparks in total points (327) and WNBA rookies in freethrow percentage (.881) and double-doubles (two) and is a Rookie of the Year finalist.

October 23, 2007: Sparks win the top pick in the 2008 WNBA Draft at the annual WNBA Draft Lottery.

2008

August 1, 2008: The Sparks send Lisa
Leslie, DeLisha Milton-Jones and Candace
Parker to Beijing to compete in the 2008
Olympic Games.



August 23, 2008: The United States wins gold as Lisa Leslie captures her fourth gold medal in a row and improves her Olympic record to 32-0. Milton-Jones gets her second gold and Parker gets her first.

September 28, 2008: After defeating the Seattle Storm 2-1 in the first round playoff series, Los Angeles returns to the Western Conference Finals, where they come 1.3 seconds from returning to the WNBA Finals before a San Antonio Silver Stars game-winning basket. San Antonio also captures Game 3, ending the Sparks season.

October 1, 2008: Candace Parker and
Lisa Leslie are named First Team All-WNBA. Parker paces the team in scoring (18.5 per
game) and rebounds (9.5 per game), Leslie
chips in 15.5 points per game. DeLisha Milton-Jones is also solid, averaging 13.9 points
and 6.3 rebounds per game.

October 3, 2008: Candace Parker becomes the first player in WNBA history to be named Rookie of the Year and WNBA MVP in the same year.





SPARKS TIMELINE

February 4, 2009: Lisa Leslie announces the upcoming WNBA season will be her final one.

April 9, 2009: The Sparks finish assembling a batch of new acquisitions that include Tina Thompson, Betty Lennox, Los Angeles native Noelle Quinn and a draft class headlined by first-rounder Lindsay Wisdom-Hylton.

June 5, 2009: The Los Angeles Sparks reach an agreement with the Farmers Insurance Group of Companies to become the second team to secure a marquee partnership and wear branded jerseys. The Farmers Insurance Group of Companies name and logo appear on player jerseys.

June 26, 2009: Forward Candace Parker is nominated in the "Best WNBA Player" category for ESPN's annual ESPY Awards. Parker previously won ESPYs in 2008 for "Best Female Athlete" and "Best Female College Athlete," and in 2009 for "Best WNBA Player"

June 13, 2010: Star forward Candace Parker, off to a torrid start averaging a double-double has her season derailed by a separated shoulder after just 10 games.

July 24, 2010: Marie Ferdinand-Harris hits the 750-rebound and 300-steal milestone in her WNBA career after grabbing three rebounds and one steal in the Sparks win over the Sun.

August 4, 2010: Ticha Penicheiro sets a franchise record of 15 assists in a game against Chicago.

August 8, 2010: With 5:01 left in the third quarter against San Antonio, forward Tina Thompson hits a 16-foot jump shot and becomes the all-time leading scorer in WNBA history, surpassing former teammate Lisa Leslie and her previous record of 6,263 points.

August 8, 2010: DeLisha Milton-Jones hits her 700 career assist milestone after recording three assists in the Sparks loss to San Antonio. Milton-Jones also records her 500th career steal this season.

August 10, 2010: "Lisa Leslie Day" is proclaimed as the Sparks family proudly honors Lisa Leslie, retiring her No. 9 jersey which now hangs in the rafters at STAPLES Center.

2009





September 26, 2009: Lisa Leslie tallies 22 points and nine rebounds in the final game of her WNBA career as the Los Angeles Sparks are defeated by the Phoenix Mercury in the Western Conference Finals. Leslie retires as the all-time WNBA leader in points (6,263) and rebounds (3,307).



August 20, 2010: The Sparks 98-91 victory over the Minnesota Lynx clinches a playoff spot for Los Angeles. The Sparks make the playoffs for the third consecutive year and the 11th time in franchise history.

August 9-22, 2010: Tina Thompson wins back-to-back Player of the Week honors.





SPARKS TIMELINE

February 2, 2011: After seven seasons in Indiana, Harbor City, Calif. native and USC alum Ebony Hoffman returns to Southern California, as the power forward signs as a free agent with the Sparks.

February 17, 2011: Farmers Insurance renews and expands its marketing partnership with the Sparks, becoming the first presenting sponsor in team history.

June 3, 2011: The Sparks open its 15th season as one of the three remaining original franchises with an 82-74 win at STAPLES Center over the eventual WNBA champion Minnesota Lynx, rallying from 11 points down in the third quarter in front of a season-high crowd of 13,589.



August 24, 2011: Candace Parker is named WNBA Western Conference Player of the Week after averaging 18.5 points and 8.5 rebounds in her first two games back from an extended injury absence.

August 26, 2011: In a surprise halftime announcement, Lisa Leslie is introduced to the STAPLES Center crowd by Sparks Chairperson Paula Madison as the newest member of the Sparks ownership group, becoming the first former player to invest in a league team.

September 10, 2011: Los Angeles remain in playoff contention despite a knee injury to Candace Parker that keeps the team's leading scorer sidelined for half of the season. The Sparks postseason pursuit comes up short.

November 10, 2011: The Sparks win the annual WNBA Draft Lottery despite holding the lowest odds.

January 15, 2012: The Sparks hire Carol Ross as the 10th head coach in team history.



July 23, 2012: Former Sparks Lisa Leslie and Teresa Weatherspoon, along with current players Tina Thompson and Ticha Penicheiro, are named as four of the Top 15 WNBA Players of All Time in a halftime ceremony during the All-Star Game in San Antonio.

September 20, 2012: The Sparks finish the regular season with the league's third-best record (24-10) and earn the No. 2 seed in the Western Conference playoffs, securing Los Angeles a return to the WNBA Playoffs after missing the 2011 postseason.

October 7, 2012: After sweeping the San Antonio Silver Stars in the first round of the playoffs, the Sparks are swept by the Minnesota Lynx in the Western Conference Finals.

2011

June 21, 2011: In the WNBA's 15th
Anniversary Game between the Sparks
and New York Liberty, played 15 years to the
day of the league's inaugural game between
the same two teams, Los Angeles outlasts
its longtime rivals 96-91 at STAPLES Center
and improves to 4-1. The halftime ceremony
features a roundtable discussion with Lisa
Leslie and inaugural Liberty player Rebecca

Lobo

August 12, 2011: Jantel Lavender scores 25 points and grabs 10 rebounds off the bench in the Sparks 93-90 victory over Phoenix, the highest totals by a Los Angeles rookie since Candace Parker in 2008.

2012



April 16, 2012: Toler chooses Stanford forward Nneka Ogwumike as the No. 1 selection in the 2012 WNBA Draft.

Ogwumike joins new acquisitions Alana Beard, Nicky Anosike, Marissa Coleman, Ashley Shields and Sharnee' Zoll. October 8, 2012: Head coach Carol Ross, Nneka Ogwumike and Kristi Toliver earn prestigious league awards. Ross is named the WNBA's Coach of the Year for returning the Sparks to the playoffs and orchestrating the second largest turnaround (nine games) in franchise history, Ogwumike earns the coveted honor as the WNBA Rookie of the Year and Toliver is named the league's Most Improved Player. Additionally, Candace Parker is named First Team All-WN-BA, while Toliver makes the Second Team.





SPARKS TIMELINE



July 27, 2013: Receiving the second most fan votes, Candace Parker is named a starter in the 2013 WNBA All-Star game at the Mohegan Sun Arena in Uncasville, Conn. Kristi Toliver and Nneka Ogwumike are selected as reserves by WNBA coaches, making it a first WNBA All-Star game appearance for each player of the Sparks trio. Parker was named All-Star Game MVP after a performance that includes the All-Star Game points record with 23 to go along with 11 rebounds.

February 5, 2014: Unanimous approval is reached as the Los Angeles Sparks are purchased by an investment group led by Earvin "Magic" Johnson and Mark R. Walter.

April 2, 2014: The Sparks wrap up a week of acquisitions that include a trade for forward/center Sandrine Gruda and free agent signings of guard/forward Armintie Herrington and guard Candice Wiggins.

June 1, 2014: Armintie Herrington records a franchise-record and career-high seven steals in the Sparks triple overtime loss to the Washington Mystics at the Verizon Center. Los Angeles totals a franchise record 22 steals in the contest.

June 6, 2014: In a 102-88 win at Chicago, the team sets several franchise records, including: 61 first-half points, 31 assists and 43 field goals made.

June 30, 2014: Nneka Ogwumike earns Western Conference Player of the Week honors for the week of June 24 - 29.

July 8, 2014: Candace Parker earns the third most votes among WNBA players en route to being named a starter for the 2014 Boost WNBA All-Star Game. The selection is the third of her career. Nneka Ogwumike is later named a reserve to garner her second All-Star appearance in her three-year career.

2013

September 19, 2013: Candace Parker is named WNBA MVP, becoming just the fifth player in league history to earn the award multiple times.

September 23, 2013: After finishing the regular season with a record of 24-10--the second best record in the league--the Sparks set the WNBA record for most playoff appearances with its 13th before falling to the Phoenix Mercury in the Western Conference Semifinals.

2014

July 20, 2014: Sparks executive vice president and general manager Penny Toler is named the team's head coach for the remainder of the season, taking the reins as the 11th head coach in Sparks history. Toler took over for Carol Ross, who was relieved of her coaching duties mid-season, and became the only female to serve as GM/EVP/head coach in WNBA history. Toler finishes the season with a 6-6 (.500) record.

Life Insurance Come

August 12, 2014: With a win over the #2 seeded Minnesota Lynx, Los Angeles clinches its 14th playoff berth in franchise history – marking a league record for most postseason appearances.

August 18, 2014: Kristi Toliver earns Western Conference Player of the Week honors for the week of August 11 -17.





SPARKS TIMELINE

January 5, 2015: Brian Agler, women's professional basketball's all-time winningest coach, is named the 12th head coach in franchise history.

January 13, 2015: Christine Simmons is named the team's president and chief operating officer after most recently serving as executive vice president of Magic Johnson Enterprises.

February 24, 2015: In the month of February, Los Angeles acquired rookie centers Marianna Tolo and Jennifer Hamson, two-time WNBA Champion guard Erin Phillips and renowned international guards Ana Dabovic of Serbia and Elina Babkina of Latvia.

March 31, 2015: Former Indiana University coach Curt Miller hired as assistant coach for the Los Angeles Sparks.

Forward/center Jantel Lavender joins veteran guard Alana Beard in re-signing for their fifth and fourth season with the Los Angeles Sparks, respectively. Los Angeles re-acquired 2006-08 Sparks guard Temeka Johnson.

April 16, 2015: Los Angeles Sparks select Central Michigan's guard Crystal Bradford with the No. 7 overall pick in the 2015 WNBA Draft. August 18, 2015: Forward Candace Parker sets franchise-record for most steals (8) in a game.

September 3, 2015: Forward
Candace Parker earned WNBA Player of
the Month as she registered 11 double-doubles in 12 games in August, scored at least
20 points five times, and grabbed 10 or more
rebounds in 10 outings.

Parker was also twice named WNBA Western Conference Player of the week in the month of August and September, tied for most career player of the week honors in franchise history.

September 9, 2015: Los Angeles signed veteran center Michelle Snow.

September 11, 2015: Forward/ center Jantel Lavender ended the regular season with an active streak of 139 consecutive regular season games played, setting the second longest active streak in franchise history (dating back to September 3, 2011).

September 18, 2015: Los Angeles clinched final playoff spot, earning its 15th postseason appearance in franchise history (most in WNBA).

February 11, 2016: Forward Candace Parker re-signed with the Los Angeles Sparks for her ninth season with the team. She has averaged 17.8 points, 9.1 rebounds and 3.6 assists during her eight-year WNBA career.

March 16, 2016: Former Alcorn State
University coach Tonya Edwards is hired
as an assistant coach for the Los Angeles
Sparks. Edwards was drafted by current
Sparks head coach Brian Agler in the first
round of the 1998 WNBA Draft.

March 31, 2016: Los Angeles signs free agent forward Essence Carson.

April 14, 2016: Los Angeles acquires guard Chelsea Gray and three draft picks from the Connecticut Sun in exchange for guard Jonquel Jones and a draft pick.

June 7-14, 2016: Nneka Ogwumike sets a WNBA record shooting perfect 12-12 from the field and made 23-straight field goals, in the span of three games from June 7-14.

2015

June 21-23, 2015: Guard Temeka Johnson became the first player in franchise history to record a double-double in points and assists in consecutive games.

July 4, 2015: Guard Kristi Toliver sets franchise-record for most points (43) scored in a game, passing Sparks legend Lisa Leslie's 41 points.

July 23, 2015: Forward Nneka Ogwumike selected as an All-Star Reserve for the 2015 WNBA All-Star game hosted at Mohegan Sun Arena in Uncasville, Conn.

Forward/center Jantel Lavender added as an All-Star Replacement Player, her first career WNBA All-Star appearance. September 22, 2015: Los Angeles was eliminated of the WNBA Western Conference Semifinals in game three against eventual 2015 WNBA Champions the Minnesota Lynx.

October 8, 2015: Forward Candace
Parker named All-WNBA Second Team,
Nneka Ogwumike made her first appearance
on the WNBA All-Defensive Team and guard
Ana Dabovic named to WNBA All-Rookie
Team.

December 17, 2015: Los Angeles
Sparks assistant coach Curt Miller named
as 2016 Connecticut Sun head coach. Miller
helped Sparks coach Brian Agler to a 14-20
regular season and playoff appearance.

2016

July 26, 2016: Los Angeles clinched 2016 playoff spot setting a league record 16 times in 20 seasons.

Nneka Ogwumike recieved back-to-back Western Conference Player of the Month for June and July. Ogwumike received Player of the Week honors four times in the two months.

August 30, 2016: Los Angeles sign veteran forward/center Sandrine Gruda.





SPARKS TIMELINE



September 27, 2016: Nneka Ogwumike named 2016 WNBA Most Valuable Player. She was the third winner for the Sparks joining Candace Parker and Lisa Leslie.

Ogwumike was named Western Conference Player of the Week six times and Western Conference Player of the Month twice in the season.

September 28, 2016: Jantel Lavender named 2016 WNBA Sixth Woman of the Year.

Alana Beard and Nneka Ogwumike named to 2016 WNBA All-Defensive Team. Ogwumike also named to 2016 All-WNBA Team.

December 8, 2016: Assisant Coach Amber Stocks named Chicago Sky's Head Coach for 2017.

February 7, 2017: Los Angeles signs veteran forward Tiffany Jackson-Jones.

February 8, 2017: Los Angeles resigns veteran guard Alana Beard.

February 9, 2017: Los Angeles extends veteran forward/center Candace Parker

February 14, 2017: Los Angeles extends veteran center Jantel Lavender.

February 17, 2017: Los Angeles extends 2016 WNBA MVP, Nneka Ogwumike

Los Angeles Acquire Odyssey Sims from Dallas Wings in exchange for two picks in the 2017 WNBA Draft.

April 3, 2017: Los Angeles hired Bobbie Kelsey as an Assistant Coach, Kelsey was the former University of Wisconsin-Madison head coach.



October 4, 2016: Los Angeles defeated Chicago 3-1 in the WNBA Semi-Finals. Los Angeles advances to the Finals for the fourth time in franchise history.



October 20, 2016: Los Angeles defeated Minnesota 77-76 in the WNBA Finals. Los Angeles earned the franchise's third championship.

Candace Parker named 2016 WNBA Playoffs Most Valuable Plaver.

April 13, 2017: Los Angeles Sparks selected Oregan's guard Sydney Wiese with the No. 11 overall pick in the 2017 WNBA Draft






ALL-TIME ROSTER

					4						R				`						
			F	arhi	ya A	Abdi								20)13-2	2015	5				
G	GS	MP	FG	FGA	FG%	FG3M	FG3A	FG3%	FTM	FTA	FT%	OFF	DEF	TOT	AST	STL	BLK	ТО	PF	PTS	
51	5	502	62	162	.383	10	40	.250	15	22	.682	12	39	51	23	10	3	23	61	149	
			Eri	in A	lexa	nde	r								199	8					
G	GS	MP	FG	FGA	FG%	FG3M	FG3A	FG3%	FTM	FTA	FT%	OFF	DEF	TOT	AST	STL	BLK	ТО	PF	PTS	
34	0	265	34	83	.410	1	7	.143	11	15	.733	7	14	21	14	3	1	10	30	80	
			Ni	cky	And	osike	Э								201	2					
G	GS	MP	FG	FGA	FG%	FG3M	FG3A	FG3%	FTM	FTA	FT%	OFF	DEF	тот	AST	STL	BLK	ТО	PF	PTS	
10	0	57	2	8	.250	0	0		6	6	1.000	0	12	12	5	3	2	6	9	10	
			Ма	rlies	As	kam	р								200)2					
G	GS	MP	FG	FGA	FG%	FG3M	FG3A	FG3%	FTM	FTA	FT%	OFF	DEF	тот	AST	STL	BLK	ТО	PF	PTS	
20	4	215	26	55	.473	0	1	.000	9	14	.643	24	25	49	4	11	4	11	25	61	
			S	heri	II Ba	aker									200)7					
G	GS	MP	FG	FGA	FG%	FG3M	FG3A	FG3%	FTM	FTA	FT%	OFF	DEF	тот	AST	STL	BLK	ТО	PF	PTS	
24	11	492	63	192	.328	7	33	.212	70	84	.833	17	52	69	77	36	2	65	58	203	
			A	Jana	Be	ard							2	2012	2-pr	1959	<mark>mt</mark>				
G	GS	MP	FG	Jane FG/		ord 3% FG	3M FG	i3A FG	3% F1	-M F	TA FT	% OF			_			K TO	O PI	= рт	ΓS
G 146	GS 143	MP 3995	FG	FG	A FO						TA FT	-	F DE	F TC	OT AS	ST ST	TL BL	.к то 5 24			тs 04
	Г	3995	FG 490	FG/	A FO	G% FG	9 17					-	F DE	F TC	OT AS	ST S1	TL BL				
	Г	3995	FG 490	FG/	A FO	58 5	9 17					-	F DE	F TC	OT AS	ST S1	TL BL				
146	143	3995 E	FG 490 Vge	FG/ 107	o .4	58 5 yako	9 17 ova	72 .34	13 16	55 2	13 .77	75 70	6 30	7 38 38	201	6 ST ST	ГL ВІ	5 24	17 37	76 120	
146 G	143 GS	3995 E MP	FG 490 VGE FG 16	107 niia	Bel FG%	58 5 yako FG3M	9 17 OVA FG3A	72 .34 FG3%	13 16 FTM	55 2	13 .77	75 70 OFF	DEF	707 TOT	201 AST	6 STL 13	9 6	5 24 TO	47 37	76 120 PTS	
146 G	143 GS	3995 E MP	FG 490 VGE FG 16	FGA FGA 54	Bel FG% .296	58 5 yako FG3M	9 17 OVA FG3A 28	FG3% .179	13 16 FTM	55 2	13 .77	75 70 OFF	DEF	707 TOT	201 AST 15	6 STL 13	9 6	5 24 TO	47 37	76 120 PTS	
146 G 20	143 GS O	3995 E MP 238	FG 4900 VGE FG 16	FGA FGA 54 FGA	Bel FG% .296	yako FG3M 5	9 17 OVA FG3A 28	FG3% .179	FTM 7	FTA 16	FT% .438	0FF 2	DEF 13	707 38 TOT 15	201 AST 15	6 STL 13	FL BLK	TO 8	PF 24	PTS 44	
146 G 20	143 GS O	3995 E MP 238	FG 490 FG 16 N FG 52	FGA FGA FGA FGA	Bel FG% .296 Bjec FG%	yako FG3M 5 COV FG3M 8	9 17 OVA FG3A 28	FG3% I.179	FTM 7	FTA 16	FT% .438	0FF 2	DEF DEF	TOT 15	201 AST 15 199 AST	6 STL 13 STL 9	BLK BLK BLK	TO 8	PF 24	PTS 44 PTS	
146 G 20	143 GS O	3995 E MP 238	FG 490 FG 16 N FG 52	FGA FGA FGA FGA FGA FGA FGA	Bel FG% .296 Bjec FG%	yako FG3M 5 COV FG3M 8	9 17 OVA FG3A 28	FG3% I.179	FTM 7	FTA 16	FT% .438	0FF 2	DEF DEF	TOT 15	201 AST 15 199 AST	6 STL 13 STL 9	BLK BLK BLK	TO 8	PF 24	PTS 44 PTS	
146 G 20 G 27	GS O GS	3995 MP 238 MP 431	FG 490 FG 16 N FG 52	niia FGA 54 Ina FGA 100	Bel FG% .296 Bjec FG% .520	yako FG3M 5 Solv FG3M 8 Slue	9 17 OVA FG3A 28 FG3A 19	FG3% I.179 FG3% .421	FTM 7 FTM 9	FTA 16	FT% .438 FT% .500	0FF 21	DEF 13 DEF 49	TOT 15 TOT 70	201 AST 15 199 AST 17	6 STL 13 9 STL 9	BLK 1 BLK 22	TO 8	PF 24 PF 60	PTS 44 PTS 121	
146 G 20 G 27	GS O GS GS	В 3995 МР 238 МР 431	FG 490 16 N FG 52 O FG 26	ina FGA 54 Ina FGA 100 Ctav FGA 77	Bel FG% .296 Bjec FG% .520 Via E FG%	yaku FG3M 5 DOV FG3M 8 Blue FG3M	9 17 OVA FG3A 28 FG3A 19 FG3A 21	FG3% I.179 FG3% I.421 FG3%	FTM 7 FTM 9	FTA 16 FTA 18	FT% .438 FT% .500 FT%	OFF 2 OFF 21	DEF 13 DEF 49	TOT 15 TOT 70 TOT 49	201 AST 15 199 AST 17 199 AST	6 STL 13 9 STL 9 STL 13	BLK BLK 22 BLK	5 22 TO 8 TO 25	PF 24 PF 60 PF	PTS 44 PTS 121	
146 G 20 G 27	GS O GS GS	В 3995 МР 238 МР 431	FG 490 16 N FG 52 O FG 26	ina FGA 54 Ina FGA 100 Ctav FGA 77	Bel FG% .296 Bjec FG% .520 Via E FG%	yakov FG3M 5 DOV FG3M 8 Blue FG3M	9 17 OVA FG3A 28 FG3A 19 FG3A 21	FG3% I.179 FG3% I.421 FG3%	FTM 7 FTM 9	FTA 16 FTA 18	FT% .438 FT% .500 FT%	OFF 2 OFF 21	DEF 13 DEF 49	TOT 15 TOT 70 TOT 49	201 AST 15 199 AST 17 199 AST 10	6 STL 13 9 STL 9 STL 13	BLK BLK 22 BLK	5 22 TO 8 TO 25	PF 24 PF 60 PF	PTS 44 PTS 121	




























90 17 1370 353 .360 53 147 .361 .776 20 159 42 108 70 352


Mwadi Mabika

1997-2007

MP FG3M OFF DEF TOT AST PTS FTM BLK 270 398 .329 634 525 3480


















	2000 D
Candace Parker	2008-Present
G GS MP FG FGA FG% FG3M FG3A FG3% FTM FTA	FT% OFF DEF TOT AST STL BLK TO PF PTS
229 226 7409 1517 3125 .485 138 414 .333 829 1097	7 .756 391 1627 2018 867 311 413 398 460 4001
Ticha Penicheiro	2010-11
G GS MP FG FGA FG% FG3M FG3A FG3% FTM FTA	FT% OFF DEF TOT AST STL BLK TO PF PTS
66 53 1650 120 265 .453 16 45 .356 105 125	840 24 197 221 382 71 5 143 105 361
Erin Phillips	2015
G GS MP FG FGA FG% FG3M FG3A FG3% FTM FTA	FT% OFF DEF TOT AST STL BLK TO PF PTS
12 12 371 26 91 .286 12 45 .267 17 20	.850 10 26 36 37 11 2 18 29 81
Samantha Prahalis	2014
G GS MP FG FGA FG% FG3M FG3A FG3% FTM FTA	FT% OFF DEF TOT AST STL BLK TO PF PTS
2 0 21 2 4 .500 0 1 .000 0 0	
2 0 21 2 4 .300 0 1 .300 0 0	
Lynn Pride	2003
G GS MP FG FGA FG% FG3M FG3A FG3% FTM FTA	FT% OFF DEF TOT AST STL BLK TO PF PTS
4 0 28 0 5 .000 0 0 1 4	.250 3 3 6 0 0 0 3 9 1
LaToya Pringle	2011
G GS MP FG FGA FG% FG3M FG3A FG3% FTM FTA	FT% OFF DEF TOT AST STL BLK TO PF PTS
20 0 222 26 55 .473 1 1 1.000 24 27	.889 18 29 47 5 5 13 12 27 77
Noelle Quinn	2009-2011
G GS MP FG FGA FG% FG3M FG3A FG3% FTM FTA	ET% OFF DEF TOT AST STL BLK TO PF PTS
J LOS ANI	.796 70 246 316 279 96 24 122 140 800
Michelle Reed	1998
G GS MP FG FGA FG% FG3M FG3A FG3% FTM FTA	FT% OFF DEF TOT AST STL BLK TO PF PTS
9 0 49 3 11 .273 1 4 .250 7 12	.583 2 9 11 2 2 1 6 4 14
Andrea Riley	2010, 12
G GS MP FG FGA FG% FG3M FG3A FG3% FTM FTA	FT% OFF DEF TOT AST STL BLK TO PF PTS
31 0 239 27 94 .287 15 52 .288 31 37	.838 5 18 23 31 14 1 25 26 100
Eugenia Rycraw	1998
G GS MP FG FGA FG% FG3M FG3A FG3% FTM FTA	FT% OFF DEF TOT AST STL BLK TO PF PTS
20 4 226 15 32 .469 0 0 16 22	.727 17 33 50 4 7 18 14 27 46
Paige Sauer	2000
G GS MP FG FGA FG% FG3M FG3A FG3% FTM FTA	FT% OFF DEF TOT AST STL BLK TO PF PTS
12 0 66 8 14 .571 0 0 4 5	.800 3 13 16 3 2 1 6 10 20





Ul	J.	A.	545				-				1								7//	1
			00	dyse	ey E		3						2	2017	7-Pi	1959	nt			
G	GS	MP	FG	FGA	FG%	FG3M	FG3A	FG3%	FTM	FTA	FT%	OFF	DEF	тот	AST	STL	BLK	ТО	PF	PTS
-	-	-	-	-	-	-	-	-	-	-		-	-	-	-	-	-	-	-	-
			Mi	che	lle S	nov	/								201	5				
G	GS	MP	FG	FGA	FG%	FG3M	FG3A	FG3%	FTM	FTA	FT%	OFF	DEF	ТОТ	AST	STL	BLK	ТО	PF	PTS
2	0	26	3	7	.429	0	0	.000	0	2	.000	0	3	3	0	0	1	4	4	6
			Sid	ney	Spe	ence	er							20	007	-08				
G	GS	MP	FG	FGA	FG%	FG3M	FG3A	FG3%	FTM	FTA	FT%	OFF	DEF	TOT	AST	STL	BLK	ТО	PF	PTS
67	24	1279	181	455	.398	85	204	.417	54	60	.900	76	124	200	60	41	15	58	134	501
		-	Tiffa	anv.	Stan	shi	ır\/							20	06	2010)			
G	GS	MP	FG	FGA	FG%	FG3M		FG3%	FTM	FTA	FT%	OFF	DEF	TOT	AST	STL	BLK	ТО	PF	PTS
9	0	37	4	11	.364	0	0		1 /	2	.500	6	1	7	2	2	2	4	5	9
			·			7,					1//				001					
				-	l Syk										201					
G	GS	MP	FG T	FGA	FG%	FG3M	FG3A	FG3%	FTM	FTA	FT%	OFF	DEF	TOT	AST	STL	BLK	TO 1	PF 07	PTS
30	0	259	33	87	.379	18	48	.375	8	15	.533	8	26	34	19	9	4	16	27	92
			Ν	ikki	Teas	sley								20	002	-05				
G	GS	MP	FG	FGA	FG%	FG3M	FG3A	FG3%	FTM	FTA	FT%	OFF	DEF	TOT	AST	STL	BLK	ТО	PF	PTS
119	119	3727	332	867	.383	207	524	.395	202	246	.821	82	346	428	631	130	35	326	258	1073
			Ch	risti	Tho	ma	S							20	ეე4	-08				
G	GS	MP	FG	FGA				FG3%	FTM	FTA	FT%	OFF	DEF	тот	AST	STL	BLK	ТО	PF	PTS
144	28	2405	305	643	3 .474	20	66	.303	137	198	.692	190	396	586	90	73	64	148	414	767
				Γαν	The			Ì.	0,			D.	W		200	7	,			
G	GS	MP	La I	FGA	Tho			FG3%	ETM	FTA	FT%	OFF	DEF	тот	200 AST)/ STL	BLK	TO	PF	PTS
27	7	487	77	174	.443	16	38	.421	38	46	.826	27	34	61	32	9	7	29	63	208
27		1 407						.721	50	40	.020	21	34			ىت 201-			05	200
G	GS	MP	FG FG	FGA	nom FG%	PSU FG3M		FG3%	FTM	FTA	FT%	OFF	DEF	TOT	AST	STL	I BLK	ТО	PF	PTS
101	100	3128	470	1150	.409	152	430	_		273		159	402	561	_	_	71	239	243	1327
	1	1			'		1	1	1	1		_	suran	oe Co	mpa	77	1	1		1.42.
				lcis	s Till	is									200)7				
G	GS	MP	FG	FGA	FG%	FG3M	FG3A	FG3%	FTM	FTA	FT%	OFF	DEF	TOT	AST	STL	BLK	ТО	PF	PTS
3	0	8	0	2	.000	0	0		0	0		0	1	1	0	0	0	4	3	0
			Р	enn	у То	ler								19	997-	-99				
G	GS	MP	FG	FGA	FG%	FG3M	FG3A	FG3%	6 FTN	M FT/	A FT%	OFF	= DEF	TO1	Γ AS	T STL	. BLM	ТО	PF	PTS
88	62	2279	340	837	.406	34	111	.306	6 16	7 20	6 .81	1 74	169	24	3 35	2 81	6	248	3 179	881
-	-										_					-	_	_		





۹	3 U	"		100				-46													7//	12
				K	risti	Toli	iver								20	D11-2	2016	5				
	G	GS	MP	FG	FG	A FG	% FG	3M F0	63A F	G3%	FTM	FTA	FT%	OFF	DEF	TOT	AST	STL	BLK	ТО	PF	PTS
	249	170	6628	1057	7 235	52 .44	9 41	6 10	26 .4	105	500	570 .	877	126	450	576	806	218	18	503	513	3030
				M	1fon	Udo	oka									200	14					
	G	GS	MP	FG	FGA	FG%	FG3M	FG3A	FG3%	FTM	FTA	FT%	OFF	DEF	TOT	AST	STL	BLK	(т	0	PF	PTS
	3	0	19	0	2	.000	0	0		1	4	.250	2	1	3	0	0	0		1	5	1
•			۸۱۵۰	/2n/	۷۲۵ ۱	Van	Eml	orio	00							199	00					
	G	GS	MP	FG	FGA	Van		FG3A		FTM	FTA	FT%	OFF	DEF	ТОТ	AST		. BL	.K .	ТО	PF	PTS
	28	2	470	43	89	.483	0	0	T	8	16	.500	34	41	75	16	24	. 9	, ,	19	57	94
•				Dal	ivor	ka \	/ilin	ic			M	15				200	76					
	G	GS	MP	FG	FGA	FG%	FG3M		FG3%	FTM	FTA	FT%	OFF	DEF	ТОТ	AST	STL	BL	< т	0	PF	PTS
	2	0	12	0	2	.000	0	0		0	0]	0	2	2	0	0	1		1	2	0
				Α	nn \	Wau	ters									20	16					
	G	GS	MP	FG	FGA	FG%	FG3M	FG3A	FG3%	FTM	FTA	FT%	OFF	DEF	ТОТ	AST	STL	BLK	TC) F	PF	PTS
	21	1	97	12	22	.545	0	0		6	8	.750	4	19	23	9	4	2	7		12	30
			Te	resa	\//e	eath	ersr	noor	า							200)4					
	G	GS	MP	FG	FGA	FG%	FG3M		FG3%	FTM	FTA	FT%	OFF	DEF	TOT	AST	STL	BLK	TC) F	PF	PTS
	34	0	292	8	25	.320	1	3	.333	0	0		6	23	29	32	12	1	26	5 2	27	17
				Tam	ika	Whi	tmc	ırα							2	<u> </u>	l-05					
	G	GS	MP	FG	FGA	FG%	FG3M	FG3A	FG3%	FTM	FTA	FT%	OFF	DEF	TOT	AST	STL	BLK	TC) F	₽F	PTS
	68	39	1512	192	438	.438	12	35	.343	141	178	.792	92	157	249	59	45	19	9	1 1	83	537
			•	la m	مناء	۱۸/:ط	000		W.	B,	1		10	W	1	007	00	•	•			
	G	GS	MP	Jan	IIId FGA	Wid	FG3M		FG3%	ETM	FTA	FT%	OFF	DEF	TOT	997 AST	-98 STL	BLK	TC) [PF	PTS
	53	14	962	37	149	.248	10	48	.208	48	63	.762	21	58	79	160	34	2	85	_		132
•				_	_		_		P	-	1160	77						<u> </u>		'		
				_		y W									201							
ı	G	GS	MP T	FG	FGA	FG%	FG3M	FG3A	FG3%	FTM	FTA	FT%	OFF	DEF	TOT	AST	STL	BLK	TC		PF T	PTS
	-	-			-	-	-	-	-	-		-	Jie b	SLEE	ion Ci	en La	W.	<u> </u>	-		-	-
				Can	dic	e Wi	ggi	ns								20	14					
	G	GS	MP	FG	FGA	FG%	FG3M	FG3A	FG3%	FTM	FTA	FT%	OFF	DEF	TOT	AST	STL	BLK			PF	PTS
	17	0	237	9	48	.188	6	24	.250	4	5		8	12	20	16	12	3	10) :	31	28
	_			_									c==		201				_			DTC
į	G	GS	MP	FG	FGA	FG%	FG3M	FG3A	FG3%	FTM	FTA	FT%	OFF	DEF	тот	AST	STL	BLK	TC) [PF	PTS
- 10		-																			-	_





		5	Shac	qual	a W	illiaı	ms								200)3				
G	GS	MP	FG	FGA	FG%	FG3M	FG3A	FG3%	FTM	FTA	FT%	OFF	DEF	TOT	AST	STL	BLK	ТО	PF	PTS
25	3	229	19	53	.358	1	16	.063	10	14	.714	11	21	32	19	6	0	7	25	49
				Lisa	Wil	lis								2	006	-07				
G	GS	MP	FG	FGA	FG%	FG3M	FG3A	FG3%	FTM	FTA	FT%	OFF	DEF	TOT	AST	STL	BLK	ТО	PF	PTS
32	0	397	42	111	.378	21	61	.344	24	35	.686	15	37	52	14	30	1	27	35	129
			W	end/	li W	illits									200	D1				
G	GS	MP	FG	FGA	FG%	FG3M	FG3A	FG3%	FTM	FTA	FT%	OFF	DEF	тот	AST	STL	BLK	ТО	PF	PTS
13	0	47	6	20	.300	2	13	.154	3	4	.750	1	4	5	3	1	0	2	0	17
		Lind	dsay	/ Wi	sdo	m-H	lylto	on						20	09-	201	1			
G	GS	Lind	dsay FG	/ Wi	sdo FG%	m-H FG3M	lylto FG3A	on FG3%	FTM	FTA	FT%	OFF	DEF	2C	0 9- ast	·201	1 BLK	то	PF	PTS
G 61	GS 1				sdo FG%	m-F			FTM 36	FTA	FT%	OFF	DEF					TO 37	PF 62	PTS 213
		MP 679	FG 88	FGA 181	FG%	FG3M	FG3A	FG3%						тот 150	AST	STL 21	BLK			1
		MP 679	FG 88	FGA 181	FG%	FG3M	FG3A 3	FG3%						тот 150	AST 22	STL 21	BLK			1
61	1	679 S0	88 Ophi	181 a W	.486 /ithe	1 ersp	FG3A 3	FG3%	36	53	.679	60	90	150 20	22 002	21 -03	32	37	62	213
61	1 GS	679 SC MP	88 Ophi FG 66	FGA 181 FGA 171	.486 /ithe	1 Prsp FG3M 38	3 OON FG3A 96	FG3% .333	36 FTM	53 FTA	.679	60 OFF	90 DEF	150 20 TOT 48	22 OO2	21 -03 STL 20	BLK 32	37	62 PF	213 PTS







COLLEGIATE ROSTER

					_
Tennessee (8)		Maryland (3)		Texas (2)	
Nicky Anosike	2012	Marissa Coleman	2012-13	Vicki Hall	2002
Shannon Bobbitt	2008-09	Katrina Colleton	1997-98	Tiffany Jackson-Jones	2017 -pres.
Daedra Charles	1997	Kristi Toliver	2011-16	_	_
Tye'sha Fluker	2007			Alabama (1)	
Chamique Holdsclaw	2005-07	Old Dominion (3)		Linda Burgess	1997
Candace Parker	2003-pres.	Monique Coker	2004	_	
Michelle Snow	2015-16	Clarisse Machanguana	1999-00	Baylor (1)	
Sidney Spencer	2007-08	Ticha Penicheiro	2010-11	Odyssey Sims	2017-pres.
Southern California (6))	Connecticut (2)		Boston College (1)	
Kim Gessig	1997	Jessica Moore	2005-08	Amber Jacobs	2008
Ebony Hoffman	2011-13	Paige Sauer	2000		
Lisa Leslie	1997-2006, 08-09			BYU (1)	
Nicky McCrimmon	2000-03	DePaul (2)		Jennifer Hamson	2015-16
Pamela McGee	1998	Latasha Byears	2001-03		
Tina Thompson	2009-2011	Mfon Udoka	2004	Cal State Fullerton (1)	
				Eugenia Rycraw	1998
Georgia (5)		Kansas (2)			
Sherill Baker	2007	Tamecka Dixon	1997-2005	Cal State Long Beach (1)	
Kiesha Brown	2007-08	Lynn Pride	2003	Penny Toler	1997-99
La'Keshia Frett	1999-2000				
Coco Miller	2012	Louisiana Tech (2)		Central Michigan (1)	
Christi Thomas	2004-08	Betty Lennox	2009-2010	Crystal Bradford	2015
		Teresa Weatherspoon	2004		
Duke (4)				Dayton (1)	
Alana Beard	2012 -pres.	Miami (2)		Andrea Hoover	2015
Chelsea Gray	2016 pres.	Octavia Blue	1998		
Lindsey Harding	2013-14	Riguna Williams 2017-pr	es.	FGCU (1)	
Iciss Tillis	2007			Whitney Knight	2016
		Mississippi State (2)		ý G	
Florida (4)		Chanel Mokango	2010-11	Harvard (1)	
Vanessa Hayden	2009	LaToya Thomas	2007	Allison Feaster	1998-2000
DeLisha Milton-Jones	1999-2004,				
	08-2012	North Carolina (2)		James Madison (1)	
Murriel Page	2006-08	LaToya Pringle	2011	Dawn Evans	2012
Sophia Witherspoon	2002-03	Nikki Teasley	2002-05		
				Kentucky (1)	
Oregon (4)		North Carolina State (2)		A'dia Mathies	2013
Edniesha Curry	2005	Rhonda Mapp	2001-03	, , , , , , , , , , , , , , , , , , , ,	20.0
Brandi Davis	2006	Tiffany Stansbury	2006, 2010	Lamar (1)	
Jenny Mowe	2003	Tillarly Starisbury	2000, 2010	Travesa Gant	1997
Shaquala Williams	2003	Ohio State (2)		Havesa Sant	1337
Shaqaala Williams	2000	Jantel Lavender	2011-pres.	Memphis (1)	
Stanford (4)		Samantha Prahalis	2014	Tamika Whitmore	2004-05
Vanessa Nygaard	2003	Sarriantila i Tarians	2014	Tarrina vviileriore	200+ 00
Nneka Ogwumike	2012-pres.	Ole Miss (2)		Notre Dame (1)	
Jamila Wideman	1997-98	Jennifer Gillom	2003	Katryna Gaither	2002
Candice Wiggins	2014	Armintie Herrington	2014	Rati yila Galtilei	2002
Carraice Wiggins	2014	Arminue Herrington	2014	Oklahoma State (1)	
UCLA (4)				Andrea Riley	2010, 12
Darxia Morris	2014	Penn State (2)		Andrea Riley	2010, 12
	2009-2011	Kamela Gissendanner	2008	Orogen State (1)	
Noelle Quinn				Oregon State (1)	
Alexandra Van Embrico		Nikki Greene	2014	Sydney Wiese	2017-pres
Lisa Willis	2006-07	Dd (2)		Department (1)	
1 - 1 - 1 - 1 - 1 - 1 - 1 - 1		Purdue (2)	1000 0001	Pepperdine (1)	
Louisiana State (3)		Ukari Figgs	1999-2001	Jennifer Lacy	2015
Marie Ferdinand-Harris		Lindsay Wisdom-Hylton	2009-2011		
Temeka Johnson	2006-08,			St. Edward's (1)	
	2015-16	Rutgers (2)		Taj McWilliams-Franklin	2007
Doneeka Lewis	2004-06	Essence Carson	2016-pres.		
		April Sykes	2012	UCSB (1)	
				Erin Alexander	1998





UTEP (1)	
Natasha Lacy	2011
UW-Green Bay (1)	
Chandra Johnson	2003
Valparaiso (1)	
Marlous Nieuwveen	2005
Virginia (1)	
Heidi Burge	1997
Western Kentucky (1)	
Michelle Reed	1998
Wisconsin (1)	
Tamara Moore	2006
Xavier (1)	
Nicole Levandusky	2001







1997-2007

INTERNATIONAL ROSTER

Note: Clarisse Machanguana (Mozambique), Chanel Mokango (Democratic Republic of Congo), Ticha Penicheiro (Portugal), Marlous Nieuwveen and Alexandra Van Embricqs (Netherlands) each played collegiately in US.

Mwadi Mabika

Australia (4)	
Kristi Harrower	2009
Jenna O'Hea	2011-13
Erin Phillips	2015-16
Marianna Tolo	2015-16
France (2)	

Sandrine Gruda	2014-pres
Emmeline Ndongue	2006

Italy (2)	
Laura Macchi	2004-05
Raffaella Masciadri	2004-05, 08

Serbia (2)	
Ana Dabovic	2015-16
Gordana Grubin	1999, 2005

Yugoslavia (2) Nina Bjedov Dalivorka Vilipic	1999 2006
Belgium (1) Ann Wauters	2016
Brazil (1) Erika de Souza	2002
China (1) Haixia Zheng	1997-98
<u>Croatia (1)</u> Vedrana Grgin-Fonseca	2000-02
Democratic Republic of	Congo (1)

Germany (1) Marlies Askamp	2002
Montenegro (1)	2016
Jelena Dubljevic	2016
Poland (1)	
Margo Dydek	2008
Russia (1)	
Evgeniia Belyakova	2016
Senegal (1)	
Maimouna Diarra	2017-pres.
Spain (1)	
Marta Fernandez	2007
Sweden (1)	
Farhiya Abdi	2013-16





RETIRED NUMBERS







TOLER 11

LESLIE 9

LOS ANGELES SPARKS



2017 MEDIA GUIDE



11

PENNY TOLER

"There's nothing like being a player, but the next best thing is the general manager's seat." - Penny Toler (Daily News)

Player Profile:

- First player to score a basket in WNBA history
- * Averaged 10.0 points, 2.8 rebounds, 4.0 assists and 25.9 minutes per game in 88 career games (62 starts)

Executive Vice President/General Manager Profile:

- * First WNBA player in league history to go from player to front office executive, becoming General Manager of Player Personnel.
- * The fastest player-turned-manager in any men's or women's league to assemble a championship team (two years).
- * Guided the team to the WNBA Playoffs 14 times (2000-06 and 2008-10, 2012-15), as well as three WNBA conference championships in 2001, 2002 and 2003, and two WNBA Championships in 2001 and 2002.





LISA LESLIE

"I came to win, whether it was practice or a game. But at the end of the day, I didn't get here alone."

- Lisa Leslie (Players Tribune)

Player Profile:

- * 2x WNBA Champion (2001, 2002)
- * 2x WNBA Finals MVP (2001, 2002)
- * 3x WNBA MVP (2001, 2004, 2006)
- * 8x WNBA All-Star (1999-2003, 2005, 2006, 2009)
- * 8x First Team All-WNBA (199<mark>7, 2000–2004, 2006, 2008)</mark>
- * 4x Second Team All-WNBA (1998, 1999, 2005, 2009) * 2x WNBA NBA Defensive Player of the Year (2004, 2008)
- * 2x All-Defensive First Team (2006, 2008)
- * 2x All-Defensive Second Team (2005, 2009)
- * 4x Olympic Gold Medalist 1996, 2000, 2004, 2008
- * Member of the WNBA All-Decade Team
- * First player to dunk in WNBA history vs. Miami, 6/30/02
- * First WNBA player to tally 5,000 career points
- * Averaged 17.3 points, 9.1 rebounds, 2.4 assists and 32.0 minutes per game in 363 career games (361 starts)





LOS ANGELES SPARKS COACHING HISTORY



Brian Agler

Years: 2015-present Record: 40-28, 7-5

T T	Per
-	
	Tole
	Years: Recor

nny er

2014 d: 6-6, 0-2



Carol Ross

Years: 2012-14 Record: 58-32, 3-4



Joe Bryant

Years: 2005-06, 2011 Record: 40-24, 2-3



Jennifer Gillom

Years: 2010-11 Record: 17-27, 0-2



Michael Cooper Years: 2000-04, 07-

09

Record: 167-85, 25-13

							_	
		egu		eason		Р	layoffs	5 .
Coach <u>2016</u>	W		L	Pct.	W		L	Pct.
Brian Agler	26	-	8	.765	6	-	3	.667
2015								
Brian Agler	14	ĸ.	20	.412	1	-	2	.333
2014	<u> </u>	- 111		a *				
Carol Ross	10	٠.	12	.455		-		
Penny Toler	6	-	6	.500	0	-	2	.000
2013								
Carol Ross	24	-	10	.706	1	-	2	.333
-S(/ N) =								
2012 Carol Ross	24		10	.706	2	_	2	.500
Carol Ross	24		10	.700	2	-	2	.500
2011			h.					
Jennifer Gillom	4		6	.400		-		
Joe Bryant	11	-	13	.458		-		
2010								
Jennifer Gillom	13	-,	21	.382	0	-	2	.000
2009	10		10	F20	7		7	
Michael Cooper	18	7	16	.529	3	-	3	.500
2008								
Michael Cooper	20	-	14	.588	3	-	3	.500
ANGEL								
2007 Michael Cooper	10		24	.294		_		
Theriaer cooper			7	.23 1				
2006								
Joe Bryant	25	-	9	.735	2	-	3	.400
2005								
Henry Bibby	13	-	15	.464		-		
Joe Bryant	4	-	2	.667	0	-	2	.000
2004								
2004 Michael Cooper	14	Ŧ	6	.700		_		
Karleen Thompson	11	-	3	.786	1	-	2	.333
Ryan Weisenberg	11	-	3	.786	1	-	2	.333
0007								
2003 Michael Cooper	24		10	.706	5		4	.556
michael Cooper	∠ 4	-	10	./00	5	-	4	.550
2002								
Michael Cooper	25	-	7	.781	6	-	0	1.000
2001								
Michael Cooper	28	-	4	.875	6	-	1	.857







Henry Bibby

Years: 2005 Record: 13-15



Karleen Thompson

Years: 2004 Records: 11-3, 1-2

	Re	egu	lar Se	ason		Ы	ayoff	s
Coach	W		L	Pct.	W		L	Pct.
2000								
Michael Cooper	28	-	4	.875	2	-	2	.500
1999								
Orlando Woolridge	20	-	12	.625	2	-	2	.500
1998								
Julie Rousseau	7	-	13	.350		-		
Orlando Woolridge	5	-	5	.500		-		
1997								
	1		7	7.0.4				
Linda Sharp	4	_	7	.364		-		
Julie Rousseau	10	-	7	.588		-		



Ryan Weisenberg

Years: 2004 Record: 11-3, 1-2





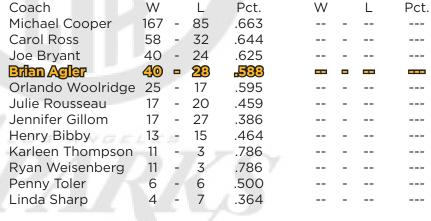
Orlando Woolridge

Years: 1998-99 Record: 25-17, 2-2



Julie Rousseau

Years: 1997-98 Record: 17-20





Linda Sharp

Years: 1997 Record: 4-7

						Ы	ayof	fs
Coach	W		L	Pct.	W		L	Pct.
Michael Cowaoper		-			25	-	13	.658
Brian Agler	-	•	-	, 	7 7		5	-5 33
Carol Ross		-		5 L	3	-	4	.429
Orlando Woolridge	in the		dito	e Company	2	-	2	.500
Joe Bryant		-			2	-	3	.400
Karleen Thompson		-			1	-	2	.333
Ryan Weisenberg		-			1	-	2	.333
Jennifer Gillom		-			0	-	2	.000
Penny Toler		-			0	-	2	.000





LOS ANGELES SPARKS DRAFT HISTORY



In 2012, Nneka Ogwumike (left, with WNBA president Laurel Richie), was selected first overall by the Sparks.



In 2008, Candace Parker (right, with WNBA president Donna Orender) became the Sparks first number one overall draft pick.

Rnd. 2017	#	Player	College/From	2012	-		
1	111	Sydney Wiese	Oregon State	1	1	Nneka Ogwumike	Stanford
3	35	Saicha Grant-Allen	Dayton	2	13	Farhiya Abdi	Sweden
				2	15	Khadijah Rushdan	Rutgers
2016			4 V	2 3	16	Tyra White	Texas A&M
1	6	Jonquel Jones	George Washington	3	28	April Sykes	Rutgers
2	15	Whitney Knight	Florida Gulf Coast				
2	23	Brianna Butler	Syracuse	2011		9 11 4 10. '	
3	29	Talia Walton	Washington	1	5	Jantel Lavender	Ohio State
2015		A		2010			
1	7	Crystal Bradford	Central Michigan	11	8	Andrea Riley	Oklahoma State
2	14	Cierra Burdick	Tennessee	1	12	Bianca Thomas	Mississippi
7	31	Andrea Hoover	Dayton	2	20	Angel Robinson	Georgia
				3	32	Rashidat Junaid	Rutgers
2014				2009		LITHSE	
2	23	Jennifer Hamson	BYU	1	13	Lindsay Wisdom-Hylto	n Purdue
3	35	Antonita Slaughter	Louisville	2	22	Ashley Paris	Oklahoma
				3	35	Britney Jordan	Texas A&M-Commerce
2013						-	
1	10	A'dia Mathies	Kentucky	2008	3		
2	22	Brittany Chambers	Kansas State	1	1	Candace Parker	Tennessee
3	34	Alina lagupova	Ukraine	2	15	Shannon Bobbitt	Tennessee
				3	29	Sharnee' Zoll	Virginia





Rnd. # Play		Player	College/From	2000						
200	7			1	15	Nicole Kubik	Nebraska			
2	25	Sidney Spencer	Tennessee	2	31	Paige Sauer	Connecticut			
3	38	Amanda Brown	Penn State	3	47	Marte Alexander	Arizona			
				4	63	Nicky McCrimmon	Southern California			
200	6									
1	5	Lisa Willis	UCLA	1999	9					
2	22	Willnett Crockett	Connecticut	1	4	DeLisha Milton	Florida			
3	36	Tiffany Porter-Talbert	Western Kentucky	2	16	Clarisse Machanguana	Old Dominion			
				3	28	Ukari Figgs	Purdue			
200	5			4	40	La'Keshia Frett	Georgia			
2	26	DeeDee Wheeler	Arizona							
3	39	Heather Schreiber	Texas	199	3					
				1	5	Allison Feaster	Harvard			
2004	4			2	15	Octavia Blue	Miami			
1	12	Christi Thomas	Georgia	3	25	Rehema Stephens	UCLA			
2	25	Doneeka Hodges	Louisiana State	4	35	Erika Kienast	UCSB			
200	3			199						
2	27	Schuye LaRue	Virginia	1	3	Jamila Wideman	Stanford			
3	42	Mary Jo Noon	Purdue	2	14	Tamecka Dixon	Kansas			
				3	19	Katrina Colleton	Maryland			
200	2			4	30	Travesa Gant	Lamar			
1	16	Rosalind Ross	Oklahoma							
2	30	Gergana Slavtcheva	Florida International	199	7 Elite	Draft				
2	32	Jackie Higgins	North Carolina	1	8	Daedra Charles	Tennessee			
3	48	Rashana Barnes	Penn State	2	16	Haixia Zheng	China			
4	64	Tiffany Thompson	Old Dominion			Aller				
200	1									
1	16	Camille Cooper	Purdue							
2	32	Nicole Levandusky	Xavier							
3	48	Kelley Siemon	Notre Dame							
4	64	Beth Record	Syracuse							







YEAR-BY-YEAR LEADERS (TEAM)

Minutes			Three-Poi	nt Field Goals Made	
2016	Kristi Toliver	1060	2016	Kristi Toliver	81
2015	Jantel Lavender	11148	2015	Kristi Toliver	43
2014	Candace Parker	995	2014	Kristi Toliver	46
2013	Kristi Toliver	1019	2013	Kristi Toliver	49
2012	Kristi Toliver	1071	2012	Kristi Toliver	64
2011	DeLisha Milton-Jones	891	2011	Kristi Toliver	56
2010	Noelle Quinn	1104	2010	Tina Thompson	57
2009	Tina Thompson	1182	2009	Tina Thompson	52
2003	Candace Parker	11109	2008	Sidney Spencer	31
2007	Marta Fernandez	891	2007	Sidney Spencer	54
2006	Lisa Leslie	1048	2006	Mwadi Mabika	32
2005	Chamique Holdsclaw	1183	2005	Doneeka Lewis	31
2004	Lisa Leslie	1150	2004	Nikki Teasley	68
2003	Nikki Teasley	1189	2003	Nikki Teasley	70
2002	Lisa Leslie	1060	2002	Mwadi Mabika	64
2001	Lisa Leslie	1033	2001	Ukari Figgs	54
2000	Lisa Leslie	1028	2000	Mwadi Mabika	61
1999	Mwadi Mabika	938	1999	Mwadi Mabika	41
1998	Penny Toler	945	1998	Mwadi Mabika	33
1997	Penny Toler	907	1997	Tamecka Dixon	22
Field Goa	l Percentage (Min. 100 Made)		Free Thro	w Percentage (Min. 50 Made)	
201 6	Nneka Ogqumike	665	2016	Kristi Toliver	.889
2015	Jantel Lavender/Nneka Ogwu		2015	Kristi Toliver	.903
2014	Jantel Lavender	.527	2014	Nneka Ogwumike	-373
2013	Nneka Ogwumike	.566	2013	Kristi Toliver	.831
2012	Nneka Ogwumike	-535	2012	Kristi Toliver	.901
2011	Candace Parker	.511	2011	Tina Thompson	.833
2010	DeLisha Milton-Jones	.470	2010	Tina Thompson	.872
2009	Lisa Leslie	.518	2009	Betty Lennox	.894
2003	Candace Parker	.523	2008	Marie Ferdinand-Harris	.891
2007	Taj McWilliams-Franklin	.490	2007	Sherill Baker	.833
2006	Lisa Leslie	.511	2006	Mwadi Mabika	.889
2005	Chamique Holdsclaw	.480	2005	Tamika Whitmore	.868
2004	Lisa Leslie	.494	2004	Mwadi Mabika	.824
2003	Lisa Leslie	.442	2003	Tamecka Dixon	.883
2002	DeLisha Milton Jones	.487	2002	Mwadi Mabika	.839
2001	Latasha Byears	.602	2001	Mwadi Mabika	.861
2000	DeLisha Milton-Jones	.512	2000	Allison Feaster	.833
1999	DeLisha Milton-Jones	.530	1999	DeLisha Milton Jones	.791
1998	Lisa Leslie	.478	1998	Tamecka Dixon	.779
1997	Haixia Zheng	.618	1997	Penny Toler	.839





₩	400		11/2		1/1/1
Offensive	Rebounds		2009	Candace Parker	244
2016	Nneka Ogwumike	7/7/	2003	Candace Parker	<u> </u>
2015	Jantel Lavender	68	2007	Christi Thomas	179
2014	2 Tied	66	2006	Lisa Leslie	323
2013	Nneka Ogwumike	95	2005	Lisa Leslie	248
2012	Nneka Ogwumike	98	2004	Lisa Leslie	336
2011	DeLisha Milton-Jones	55	2003	Lisa Leslie	231
2010	Tina Thompson	63	2002	Lisa Leslie	322
2009	Candace Parker	6 0	2001	Lisa Leslie	298
2008	2 Tied	84	2000	Lisa Leslie	306
2007	Taj McWilliams-Franklin	69	1999	Lisa Leslie	248
2006	Lisa Leslie	83	1998	Lisa Leslie	285
2005	Chamique Holdsclaw	86	1997	Lisa Leslie	266
2004	Lisa Leslie	60			
2003	Lisa Leslie	76	Assists		
2002	Lisa Leslie	78	2016	Candace Parker	166
2001	Lisa Leslie	88	2015	Temeka Johnson	122
2000	Lisa Leslie	75	2014	Candace Parker	128
1999	Lisa Leslie	72	2013	Lindsey Harding	170
1998	Lisa Leslie	77	2012	Kristi Toliver	166
1997	Lisa Leslie	63	2011	Ticha Penicheiro	162
			2010	Ticha Penicheiro	220
Defensive	Rebounds		2009	Noelle Quinn	118
2016	Nneka Ogwumike	222	2003	Candace Parker	1113
2015	Jantel Layender	213	2007	Marta Fernandez	101
2014	Candace Parker	135	2006	Temeka Johnson	161
2013	Candace Parker	225	2005	Chamique Holdsclaw	104
2012	Candace Parker	237	2004	Nikki Teasley	207
2011	Candace Parker	125	2003	Nikki Teasley	214
2010	Tina Thompson	143	2002	Nikki Teasley	140
2009	Candace Parker	134	2001	Ukari Figgs	126
2008	Candace Parker	22 9	2000	Ukari Figgs	127
2007	Christi Thomas	113	1999	Mwadi Mabika	112
2006	Lisa Leslie	240	1998	Penny Toler	143
2005	Lisa Leslie	178	1997	Penny Toler	143
2004	Lisa Leslie	276			
2003	DeLisha Milton-Jones	161	Steals	A LUYA L	
2002	Lisa Leslie	244	2016	Alana Bead	59
2001	Lisa Leslie	210	2015	Candace Parker	31
2000	Lisa Leslie	231	2014	Nneka Ogwumike	53
1999	Lisa Leslie	176	2013	Nneka Ogwumike	50
1998	Lisa Leslie	208	2012	Alana Beard	6 6
1997	Lisa Leslie	203	2011	Tina Thompson	39
			2010	Ticha Penicheiro	43
Total Rebo			2009	DeLisha Milton-Jones	41
2016	Nneka Ogwumike	299	2008	Lisa Leslie	49
2015	Jantel Lavender	281	2007	3 Tied	36
2014	Nneka Ogwumike	234	2006	Lisa Leslie	51
2013	Candace Parker	269	2005	Lisa Leslie	67
2012	Candace Parker	320	2004	Lisa Leslie	50
2011	DeLisha Milton-Jones	158	2003	DeLisha Milton-Jones	49
2010	Tina Thompson	206	2002	DeLisha Milton-Jones	50





	40		100		1/8/1
2001	DeLisha Milton-Jones	49	Personal Fo	ouls	
2000	Mwadi Mabika	58	2016	Nneka Ogwumike	113
1999	DeLisha Milton-Jones	47	2015	Temeka Johnson	74
1998	Lisa Leslie	42	2014	Nneka Ogwumike	93
1997	Tamecka Dixon	49	2013	Nneka Ogwumike	101
	iannosna z intern		2012	Kristi Toliver	102
Blocks			2011	DeLisha Milton-Jones	99
2016	Nneka Ogwumike	39	2010	DeLisha Milton-Jones	107
2015	Jantel Lavender	41	2009	DeLisha Milton-Jones	84
2014	Candace Parker	41	2008	Lisa Leslie	117
2013	Candace Parker	57	2007	Christi Thomas	119
2012	Candace Parker	76	2006	Lisa Leslie	115
2011	Candace Parker	27	2005	Lisa Leslie	122
2010	2 Tied	24	2004	Lisa Leslie	130
2009	Candace Parker	53	2003	DeLisha Milton-Jones	109
2008	Lisa Leslie	97	2002	Lisa Leslie	123
2007	Taj McWilliams-Franklin	30	2001	Lisa Leslie	132
2006	Lisa Leslie	57	2000	Lisa Leslie	134
2005	Lisa Leslie	71	1999	Lisa Leslie	136
2004	Lisa Leslie	98	1998	Lisa Leslie	121
2003	Lisa Leslie	63	1997	Lisa Leslie	99
2002	Lisa Leslie	90			
2001	Lisa Leslie	71	Points	1 100.	
2000	Lisa Leslie	74	2016	Nneka Ogwumike	65 0
1999	Lisa Leslie	49	2015	Jantel Lavender	492
1998	Lisa Leslie	60	2014	Candace Parker	583
1997	Lisa Leslie	59	2013	Candace Parker	55 6
			2012	Kristi Toliver	595
Turnovers			2011	DeLisha Milton-Jones	397
2016	Candace Parker	98	2010	Tina Thompson	548
2015	Jantel Lavender	72	2009	Tina Thompson	441
2014	Candace Parker	78	2003	Candace Parker	10
2013	Lindsey Harding	82	2007	Sidney Spencer	327
2012	Kristi Toliver	124	2006	Lisa Leslie	680
2011	DeLisha Milton-Jones	83	2005	Chamique Holdsclaw	561
2010	DeLisha Milton-Jones	96	2004	Lisa Leslie	598
2009	Tina Thompson	94	2003	Mwadi Mabika	441
2008	Lisa Leslie	119	2002	Mwadi Mabika	539
2007	Marta Fernandez	90	2001	Lisa Leslie	606
2006	Lisa Leslie	126	2000	Lisa Leslie	570
2005	Lisa Leslie	100	1999	Lisa Leslie	500
2004	Lisa Leslie	110	1998	Lisa Leslie	549
2003	Nikki Teasley	108	1997	Lisa Leslie	445
2002	Lisa Leslie	108			
2001	Lisa Leslie	98 107			
2000	Lisa Leslie	103			
1999	Lisa Leslie	94			
1998	Lisa Leslie	102			
1997	Lisa Leslie	109			





YEAR-BY-YEAR LEADERS (LEAGUE)

* - Recipient of WNBA Peak Performer Award		Three-Point Field Goals Made	
		2016 1. Emma Messeman, Washington Mystics	89
Field Goal Percentage 2016 11 Nneka Ogwumike, Sparks	.665	2. Sugar Rodgers, New York Liberty	86
2. Eriana Larkins, Indiana Fever	.639	3. Kristi Toliyer, Sparks	31
3. Crystal Langhorne, Seattle Storm	.630	4. Sue Bird, Seattle Storm	72
4. Sylvia Fowles, Minnesota Lynx	.595	5. Maya Moore, Minnesota Lynx	65
5. Chiney Ogwumike, Connecticut Sun	.587		
or orimitely eight arrantely commissions can	.00,	2004 1. Anna DeForge, Phoenix Mercury	70
2015 1. Brittney Griner, Phoenix Mercury	.565	2. Nikki Teasley, Sparks	63
2. Emma Meesseman, Washington Mystics	.556	3. Sue Bird, Seattle Storm	64
3. Crystal Langhorne, Seattle Storm	.545	4. Diana Taurasi, Phoenix Mercury	62
4. Nineka Ogwumike, Sparks	.525	5. Katie Smith, Minnesota Lynx	60
5. Jantel Lavender, Sparks	525	2007 1 Katio Smith Minnagata Lyny	70
		2003 1. Katie Smith, Minnesota Lynx 2. Tamika Catchings, Indiana Fever	78 74
2013 1. Sylvia Fowles, Chicago Sky	.586	3. Allison Feaster, Charlotte Sting	74 72
2. Nneka Ogwumike, Sparks	.566	4. Nikki Teasley, Sparks	7 0
3. Elizabeth Cambage, Tulsa Shock	.561	5. Crystal Robinson, New York Liberty	62
4. Brittney Griner, Phoenix Mercury	.556	5. Crystal Nobilison, New York Liberty	02
5. Erika de Souza, Atlanta Dream	.553	2002 1. Allison Feaster, Charlotte Sting	79
		2. Tamika Catchings, Indiana Fever	76
2012 1. Sylvia Fowles, Chicago Sky	.638	3. Crystal Robinson, New York Liberty	67
2. Crystal Langhorne, Washington Mystics	.562	4. Mwadi Mabika, Sparks	64
3. Danielle Robinson, San Antonio Silver Stars	.541	5. Katie Smith, Minnesota Lynx	62
4. Nneka Ogwumike, Sparks	-535		
5. Sophia Young, San Antonio Silver Stars	.521	2000 1. Katie Smith, Minnesota Lynx	88
2009 1 Loicea Willingham Phoenix Margury	.570	2. Monica Maxwell, Indiana Fever	62
2008 1. Le'coe Willingham, Phoenix Mercury 2. Janel McCarville, New York Liberty	.535	3. Mwadi Mabika, Sparks	61
3. Ann Wauters, San Antonio Silver Stars	.533	4. Sophia Weatherspoon, Portland Fire	60
4. Michelle Snow, Houston Comets	.532	5. Tina Thompson, Houston Comets	55
5. Candace Parker, Sparks	.502 .523	5. Betty Lennox, Minnesota Lynx	55
	4 4	WGELES.	
2004 1. Tamika Williams, Minnesota Lynx	.540	Free Throw Percentage 2012 1. Kara Lawson, Connecticut Sun	.935
2. Yolanda Griffith, Sacramento Monarchs	.519	2. Kristi Toliver, Sparks	.933 .901
3. Lisa Leslie, Sparks	494	3. Epiphanny Prince, Chicago Sky	.899
4. LaToya Thomas, San Antonio Silver Stars	.489	4. Maya Moore, Minnesota Lynx	.879
5. Penny Taylor, Phoenix Mercury	.484	5. Becky Hammon, San Antonio Silver Stars .87	
00 01 d I olleche Derrore Oracled	~~~	and have	Ü
2001 L Latasha Byears, Sparks	602	2008 1. Becky Hammon, San Antonio Silver Stars	.937
2. Ann Wauters, Cleveland Rockers	.569	2. Lauren Jackson, Seattle Storm	.934
3. Yolanda Griffith, Sacramento Monarchs	.522	3. Kara Lawson, Sacramento Monarchs	.914
4. Rushia Brown, Cleveland Rockers	.518	4. Erica White, Houston Comets	.897
5. 2 Tied	.507	5. Marie Ferdinand-Harris, Sparks	-891
1999 1. Murriel Page, Washington Mystics	.574	5. Jia Perkins, Chicago Sky	.891
2. Yolanda Griffith, Sacramento Monarchs	.541		
3. Alisa Burras, Cleveland Rockers	.539	2005 1. Becky Hammon, New York Liberty	.901
4. Latasha Byears, Sacramento Monarchs	.537	2. Janeth Arcain, Houston Comets	.883
5. Delisha Milton, Sparks	.530	3. Betty Lennox, Seattle Storm	.874
		4. Tamika Whitmore, Sparks	.868
1997 1. Halxila Zheng, Sparks	.613	5. Penny Taylor, Phoenix Mercury	.864
2. Isabelle Fijalkowski, Cleveland Rockers	.508	1000 1 5 11	00.
3. Rhonda Mapp, Charlotte Sting	.492	1999 1. Eva Nemcova, Cleveland Rockers	.984
4. Eva Nemcova, Cleveland Rockers	.473	2. Dawn Staley, Charlotte Sting	.934
5. Kym Hampton, New York Liberty	.471	3. Cynthia Cooper, Houston Comets	.891
	-	4. Korie Hlede, Detroit/Utah	.878



TI.			#	
2008	3 1. Diana Taurasi, Phoenix Mercury	24.1	Rebounds Per Game	
	2. Cappie Pondexter, Phoenix Mercury	21.2	2015 1. Courtney Paris, Tulsa Shock	9.3
	3. Seimone Augustus, Minnesota Lynx	19.1	2. Tina Charles, New York Liberty	8.5
	4. Candace Parker, Sparks	18.5	3. Elena Delle Donne, Chicago Sky	8.4
	5. Tina Thompson, Houston Comets	18.1	4. Jantel Lavender, Sparks	8.3
2006	5 1. Diana Taurasi, Phoenix Mercury	25.3	5. Sancho Lyttle, Atlanta Dream	8.3
2006	2. Seimone Augustus, Minnesota Lynx	25.5 21.9	2012 1. Tina Charles, Connecticut Sun	10.5
	3. Lisa Leslie, Sparks	20.0	2. Sylvia Fowles, Chicago Sky	10.4
	4. Lauren Jackson, Seattle Storm	19.5	3. Candace Parker, Sparks	9.7
	4. Cappie Pondexter, Phoenix Mercury	19.5	4. Rebekkah Brunson, Minnesota Lynx	8.9
			5. Krystal Thomas, Phoenix Mercury	8.0
2005	i 1. Sheryl Swoopes, Houston Comets	18.6		
	2. Lauren Jackson, Seattle Storm	17.6	2009 1. Candace Parker, Sparks	9.8
	3. Chamique Holdsdaw, Sparks	17.0	2. Erika de Souza, Atlanta Dream	9.1
	4. Diana Taurasi, Phoenix Mercury	16.0	3. Candice Dupree, Chicago Sky	7.9
	5. Deanna Nolan, Detroit Shock	15.9	3. Crystal Langhorne, Washington Mystics5. Sylvia Fowles, Chicago Sky	7.9 7.8
2004	1. Lauren Jackson, Seattle Storm	20.5	5. Syrvia i Owies, Chicago Sky	7.0
200-	2. Tina Thompson, Houston Comets	20.0	2008 L Candace Parker, Sparks	9.5
	3. Lisa Leslie, Sparks	17.6	2. Lisa Lesile, Sparks	8.9
	4. Diana Taurasi, Phoenix Mercury	17.0	3. Cheryl Ford, Detroit Shock	8.7
	5. Tamika Catchings, Indiana Fever	16.7	4. Candice Dupree, Chicago Sky	7.9
			5. Ebony Hoffman, Indiana Fever	7.8
2003	1. Lauren Jackson, Storm	21.2		
	2.Chamique Holdsclaw, Mystics	20.5	2006 1. Cheryl Ford, Detroit Shock	11.3
	3. Tamika Catchings, Fever	19.7	2. Taj McWilliams-Franklin, Connecticut Sun	9.6
	4. Lisa Leslie, Sparks	18.4	5. Lisa Leslie, Sparks	9.5
	5. Katie Smith, Lynx	18.2	4. Michelle Snow, Houston Comets 5. Lauren Jackson, Seattle Storm	7.9 7.7
2002	2 1. Chamique Holdsclaw, Mystics	19.9	3. Ladien Jackson, Seattle Storm	7.7
2002	2. Tamika Catchings, Indiana Fever	18.6	2005 1. Cheryl Ford, Detroit Shock	9.8
	3. Sheryl Swoopes, Houston Comets	18.5	2. Lauren Jackson, Seattle Storm	9.2
	4. Lauren Jackson, Seattle Storm	17.2	3. Tamika Catchings, Indiana Fever	7.8
	5. Lisa Leslie, Sparks	16.9	4. Lisa Leslie, Sparks	7.3
			4. Taj McWilliams-Franklin, Connecticut Sun	7.3
2001	1. Katie Smith, Minnesota Lynx	23.1	A CONTRACTOR IN THE REAL PROPERTY.	
	2. Lisa Leslie, Sparks	19.5	2004 1. Lisa Leella, Sparks	9.9
	3. Tina Thompson, Houston Comets	19.3	2. Cheryl Ford, Detroit Shock	9.6
	4. Janeth Arcain, Houston Comets	18.5	3. Michelle Snow, Houston Comets	7.7
	5. Chamique Holdsclaw, Mystics	16.8	 Tamika Catchings, Indiana Fever Yolanda Griffith, Sacramento Monarchs 	7.3 7.2
2000) 1. Sheryl Swoopes, Houston Comets	20.7	5. Elena Baranova, New York Liberty	7.2 7.2
2000	2. Katie Smith, Minnesota Lynx	20.7	3. Elena Baranova, New York Elberty	7.2
	3. Brandy Reed, Phoenix Mercury	19.0	2003 1. Chamique Holdsclaw, Washington Mystics	10.9
	4. Natalie Williams, Utah Starzz	18.7	2. Cheryl Ford, Detroit Shock	10.4
	5. Lisa Leslie, Sparks	17.3	3. Lisa Lesile, Sparks	10.0
			4. Lauren Jackson, Seattle Storm	9.3
1998	1. Cynthia Cooper, Houston Comets	22.7	5. Tari Phillips, New York Liberty	8.5
	2. Jennifer Gillom, Phoenix Mercury	20.8		
	3. Nikki McCray, Washington Mystics	17.7	2002 1. Chamique Holdsclaw, Washington Mystics	11.6
	4. Tamecka Dixon, Sparks	16.2	2. Lisa Lesile, Sparks	104
	5. Sheryl Swoopes, Houston Comets	15.6	3. Margo Dydek, Utah Starzz	8.7
1007	1 Cynthia Cooper Houston Bookets	22.2	4. Tamika Catchings, Indiana Fever	8.6
1997	 Cynthia Cooper, Houston Rockets Ruthie Bolton-Holifield, Monarchs 	22.2 19.4	5. Natalie Williams, Utah Starzz	8.2
	3. Lisa Leslia, Sparks	19.4 15.9	2001 1. Yolanda Griffith, Sacramento Monarchs	11.2
	4. Wendy Palmer, Utah Starzz	15.8	2. Natalie Williams, Utah Starzz	9.9
	5. 2 Tied	15.7	3. Lisa Leslis, Sparks	9.9 9.6
		.5.7	4. Chamique Holdsclaw, Washington Mystics	8.8
			5. Tari Phillips. New York Liberty	8.0
	The second secon	-		





UTI				
2000) 1. Natalie Williams, Utah Starzz	11.6	2004 1. Nikki Teaslay, Sparks	61
	2. Yolanda Griffith, Sacramento Monarchs	10.3	2. Sue Bird, Seattle Storm	5.4
	3. Lisa Leslie, Sparks	9.6	3. Dawn Staley, Charlotte Sting	5.0
	4. Tari Phillips, New York Liberty	8.0	4. Ticha Penicheiro, Sacramento Monarchs	4.9
	5. Tina Thompson, Houston Comets	7.7	5. Lindsay Whalen, Connecticut Sun	4.8
1999	1. Yolanda Griffith, Sacramento Monarchs	11.3	2003 1. Ticha Penicheiro, Sacramento Monarchs	6.7
	2. Natalie Williams, Utah Starzz	9.2	2. Sue Bird, Seattle Storm	6.5
	3. Chamique Holdsclaw, Washington Mystics	7.9	3. Nikki Teasley, Sparks	6.3
	4. Lisa Lesila, Sparks 5. Taj McWilliams, Orlando Miracle	7.3 7.5	 Shannon Johnson, Connecticut Sun Dawn Staley, Charlotte Sting 	5.8 5.1
1998	1. Lisa Lesile, Sparks 2. Cindy Brown, Detroit Shock	10.2 10.0	1998 1. Ticha Penicheiro, Sacramento Monarchs 2. Teresa Weatherspoon, New York Liberty	7.5 6.4
	3. Elena Baranova, Utah Starzz	9.3	2. Suzie McConnell Serio, Cleveland Rockers	6.4
	4. Margo Dydek, Utah Starzz	7.6	4. Michele Timms, Phoenix Mercury	5.3
	5. Jennifer Gillom, Phoenix Mercury	7.3	5. Penny Toler, Sparks	4.3
1997	1. Lisa Lesile, Sparks	9.5	1997 1. Teresa Weatherspoon, New York Liberty	6.1
,	2. Wendy Palmer, Utah Starzz	8.0	2. Penny Toler, Sparks	5.1
	3. Janice Braxton, Cleveland Rockers	7.6	2. Michele Timms, Phoenix Mercury	5.1
	4. Elena Baranova, Utah Starzz	7.4	4. Chantel Tremitiere, Sacramento Monarchs	4.8
	5. Rebecca Lobo, New York Liberty	7.3	5. Cynthia Cooper, Houston Comets	4.7
	ts Per Game		Blocks Per Game	
2014	1. Diana Taurasi, Phoenix Mercury	5.6	2014 1. Brittney Griner, Phoenix Mercury	3.79
	2. Lindsay Whalen, Minnesota Lynx	5.5	2. Sylvia Fowles, Chicago Sky	2.05
	Danielle Robinson, San Antonio Stars Skylar Diggins, Tulsa Shock	5.3 5.0	3. Jessica Breland, Chicago Sky 4. Erika de Souza, Atlanta Dream	1.81 1.48
	5. Candase Parker, Sparks	4.3	5. Candace Parker, Sparks	1.37
2017	1. Danielle Robinson, San Antonio Silver Stars	6.7	2013 1. Brittney Griner, Phoenix Mercury	3.00
2013	Danielle Robinson, San Antonio Silver Stars Diana Taurasi, Phoenix Mercury	6.2	2. Sylvia Fowles, Chicago Sky	2.44
	3. Lindsay Whalen, Minnesota Lynx	5.8	2. Elizabeth Cambage, Tulsa Shock	2.40
	4. Courtney Vandersloot, Chicago Sky	5.6	4. Candace Parker, Sparks	184
	5. Lindsey Harding, Sparks	52	5. Elena Delle Donne, Chicago Sky	1.80
2012	1. Lindsay Whalen, Minnesota Lynx	5.4	2012 L Candace Parker, Sparks	2.30
	2. Sue Bird, Seattle Storm	5.3	2. Tina Charles, Connecticut Sun	1.42
	3. Becky Hammon, San Antonio Silver Stars	5.3	2. Taj McWilliams-Franklin, Minnesota Lynx	1.39
	4. Kristi Toliver, Sparks	4.9	4. Sylvia Fowles, Chicago Sky	1.20
	5. Temeka Johnson, Tulsa Shock	4.7	5. Angel McCoughtry, Atlanta Dream	1.13
2011	1. Lindsay Whalen, Minnesota Lynx	5.9	2009 L Candace Parker, Sparks	212
	2. Becky Hammon, San Antonio Silver Stars	5.8	2. Lauren Jackson, Seattle Storm	1.73
	3. Renee Montgomery, Connecticut Sun 3. Sue Bird, Seattle Storm	4.9 4.9	3. Tangela Smith, Phoenix Mercury4. Sandrine Gruda, Connecticut Sun	1.68 1.58
	5. Lindsey Harding, Atlanta Dream	4.8	5. Tammy Sutton-Brown, Indiana Fever	1.48
	5. Ticha Penicheiro, Sparks	48	A CLILL GOL	
2010	1. Tilcha Penicheiro, Sparks®	6.9	2008 1. Lisa Lesila, Sparks 2. Candace Parker, Sparks	294 227
2010	2. Sue Bird, Seattle Storm	5.8	3. Sylvia Fowles, Chicago Sky	2.12
	3. Lindsay Whalen, Minnesota Lynx	5.6	4. Tammy Sutton-Brown, Indiana Fever	1.73
	4. Becky Hammon, San Antonio Silver Stars	5.4	5. LaToya Pringle, Phoenix Mercury	1.52
	5. Penny Taylor, Phoenix Mercury	5.0	2006 1 Manua Burl I G	0.50
2000	1 Nildi Tanday Washington Mustins	E 4	2006 1. Margo Dydek, Connecticut Sun	2.50
2006	31. Nikki Teasley, Washington Mystics 2. Temeka Johnson, Sparks	5.4 5.0	 Tammy Sutton-Brown, Charlotte Sting Lauren Jackson, Seattle Storm 	1.83 1.70
	3. Sue Bird, Seattle Storm	4.8	4. Lisa Leslie, Sparks	1.63
	4. Lindsay Whalen, Connecticut Sun	4.6	5. Ruth Riley, Detroit Shock	1.44
	5. Diana Taurasi, Phoenix Mercury	4.1		



2005 1. Maria Stepanova, Phoenix Mercury	2.53
2. Margo Dydek, Connecticut Sun	2.29
3. Vanessa Hayden, Minnesota Lynx	2.19
4. Lisa Leslie, Sparks	2.09
5. Lauren Jackson, Seattle Storm	1.97
·	
2004 1. Lisa Leslie, Sparks	2.83
Tammy Sutton-Brown, Charlotte Sting	2.09
Lauren Jackson, Seattle Storm	2.00
4. Elena Baranova, New York Liberty	1.71
5. Ruth Riley, Detroit Shock	1.56
3. Ruth Riley, Detroit Shock	1.50
0007114	0.04
2003 1. Margo Dydek, Utah Starzz	2.94
2. Lisa Leslie, Sparks	2.74
3. Lauren Jackson, Seattle Storm	1.94
4. Michelle Snow, Houston Comets	1.82
5. Ruth Riley, Detroit Shock	1.71
2002 1. Margo Dydek, Utah Starzz	3.57
2. Lisa Leslie, Sparks	2.90
3. Lauren Jackson, Seattle Storm	2.89
4. Ruth Riley, Miami Sol	1.58
5. Tangela Smith, Sacramento Monarchs	1.44
2001 1. Margo Dydek, Utah Starzz	3.53
2. Lisa Leslie, Sparks	2.29
	2.21
3. Lauren Jackson, Seattle Storm	
4. Maria Stepanova, Phoenix Mercury	2.00
5. Vicky Bullett, Washington Mystics	1.81
2000 1. Margo Dydek, Utah Starzz	3.00
2. Lisa Leslia, Sparks	2.31
3. Tangela Smith, Sacramento Monarchs	2.00
3. Cintia dos Santos, Orlando Miracle	1.97
5. Yolanda Griffith, Sacramento Monarchs	1.91
1999 1. Margo Dydek, Utah Starzz	2.41
2. Maria Stepanova, Phoenix Mercury	1.94
2. Yolanda Griffith, Sacramento Monarchs	1.86
4. Lisa Leslie, Sparks	1.53
5. Sheryl Swoopes, Houston Comets	1.44
or energy encopes, mouston connects	
1000 1 Marra Duelak Utah Ctarra	7.00
1998 1. Margo Dydek, Utah Starzz	3.80
2. Lisa Leslie, Sparks	11 2.14
3. Tangela Smith, Sacramento Monarchs	1.64
4. Vicky Bullett, Charlotte Sting	1.53
5. Elena Baranova, Utah Starzz	1.50
	LUULLIUSL
1997 1. Elena Baranova, Cleveland Rockers	2.25
2. Lisa Leslie, Sparks	2.11 Life Insurance Company
3. Vicky Bullett, Charlotte Sting	1.96
4. Rebecca Lobo, New York Liberty	1.82
5. Janice Braxton, Cleveland Rockers	1.12
Steals Per Game	
2005 1. Tamika Catchings, Indiana Fever	2.65
2. Sheryl Swoopes, Houston Comets	2.00
	1.97
3. Lisa Leslie, Sparks	
4. Tully Bevilaqua, Indiana Fever	1.94
5. Nykesha Sales, Connecticut Sun	1.79





AWARDS & HONORS

Most Valuable Player		2008Candace Parker, Sparks (Unanimous)	45
Year Player Vote	s/Points		
2016 Nneka Ogwumike, Sparks	362	Defensive Player of the Year	
Tina Charles, Liberty	267	Year Player Votes/	Points
Maya Moore, Lynx	197	2008Lisa Leslie, Sparks	20
Elena Delie Donne, Sky	119	Katie Smith, Detroit Shock	5
Candace Parker, Sparks	30	Alexis Hornbuckle, Detroit Shock	3
		Four tied	2
2013 Candace Parker, Sparks	234		
Maya Moore, Minnesota Lynx	218	2004Lisa Leslie, Sparks	27
Elena Delle Donne, Chicago Sky	189	Yolanda Griffith, Sacramento Monarchs	4
Sylvia Fowles, Chicago Sky	109	Tamika Catchings, Indiana Fever	4
Angel McCoughtry, Atlanta Dream	90	Crystal Robinson, New York Liberty	
		Alana Beard, Washington Mystics	3 3
2008Candace Parker, Sparks	276.79		
Lindsay Whalen, Connecticut Sun	242.08	Most Improved Player	
Sue Bird, Seattle Storm	218.51	Year Player Votes/	Points
Sophia Young, San Antonio Silver Stars	169.62	2012 Kristi Toliver, Sparks	24
Diana Taurasi, Phoenix Mercury	148.98	DeWanna Bonner, Phoenix Mercury	7
		Epiphanny Prince, Chicago Sky	6
2006Lisa Leslie, Sparks	508	Rebekkah Brunson, Minnesota Lynx	2
Diana Taurasi, Phoenix Mercury	211	Kara Lawson, Connecticut Sun	2
Katie Douglas, Connecticut Sun	208		
Lauren Jackson, Seattle Storm	193	Coach of the Year	
Tamika Catchings, Indiana Fever	181	Year Coach Votes/	Points
Tarrinta Gaterini ge, maiana i eve.		2012 Carol Ross, Sparks	15
2004Lisa Leslie, Sparks	425	Mike Thibault, Connecticut Sun	12
Lauren Jackson, Seattle Storm	351	Cheryl Reeve, Minnesota Lynx	9
Tina Thompson, Houston Comets	126	Gary Kloppenburg, Tulsa Shock	3
Diana Taurasi, Phoenix Mercury	126	Dan Hughes, San Antonio Silver Stars	2
Tamika Catchings, Indiana Fever	55	Dan Hagnes, San Antonio Silver Stars	_
ramma catemings, maiana rever	/00	2000Michael Cooper, Sparks	37
2001 Lisa Leslie, Sparks	563	Dan Hughes, Cleveland Rockers	9
Tina Thompson, Houston Comets	355	Barriagnes, cievelana Rockers	5
Yolanda Griffith, Sacramento Monarchs		All-WNBA First Team	
Katie Smith, Minnesota Lynx	178	Year Player	Pos
Tari Phillips, New York Liberty	83	2016 Nneka Ogwumike, Sparks	FUS
lan Philips, New York Liberty	63		_
Vim Dawet Spartsmanship		Tina Charles, Liberty Maya Moore, Lynx	C
Kim Perrot Sportsmanship	111111111111111111111111111111111111111		G
Year Player		Elena Delle Donne, Sky	F
1997 Haixia Zheng, Sparks		Sue Bird, Storm	G
Rookie of the Year		2014 Maya Moore, Minnesota Lynx	F
2012 Nneka Ogwumike, Sparks	38	Candace Parker, Sparks	F
Glory Johnson, Tulsa Shock	2	Brittney Griner, Phoenix Mercury	С
Samantha Prahalis, Phoenix Mercury	2	Diana Taurasi, Phoenix Mercury	G
•		Skylar Diggins, Tulsa Shock	G





		1	
2013 Maya Moore, Minnesota Lynx Candace Parker, Sparks Sylvia Fowles, Chicago Sky Diana Taurasi, Phoenix Mercury Lindsay Whalen, Minnesota Lynx	F C G	2000Sheryl Swoopes, Houston Comets Natalie Williams, Utah Starzz Lisa Leslie, Sparks Cynthia Cooper, Houston Comets Ticha Penicheiro, Sacramento Monarchs	F F C G
2012 Candace Parker, Sparks Tamika Catchings, Indiana Fever Tina Charles, Connecticut Sun Cappie Pondexter, New York Liberty Seimone Augustus, Minnesota Lynx	F F C G	1997 Eva Nemcova, Cleveland Rockers Tina Thompson, Houston Comets Lisa Leslie, Sparks Cynthia Cooper, Houston Comets Ruthie Bolton-Holifield,Sacramento Monai	F F C G rchsG
2008 Candace Parker, Sparks Sophia Young, San Antonio Silver Stars Lisa Lesile, Sparks Lindsay Whalen, Connecticut Sun Diana Taurasi, Phoenix Mercury 2008 Candace Parker, Sparks Sophia Young, San Antonio Silver Stars Lisa Lesile, Sparks Lindsay Whalen, Connecticut Sun Diana Taurasi, Phoenix Mercury 2006 Tamika Catchings, Indiana Fever Lauren Jackson, Seattle Storm Lisa Lesile, Sparks Diana Taurasi, Phoenix Mercury Katie Douglas, Connecticut Sun 2004 Lauren Jackson, Seattle Storm Tina Thompson, Houston Comets Lisa Lesile, Sparks Diana Taurasi, Phoenix Mercury Sue Bird, Seattle Storm 2003 Lauren Jackson, Seattle Storm Tamika Catchings, Indiana Fever Lisa Lesile, Sparks Katie Smith, Minnesota Lynx Sue Bird, Seattle Storm 2002 Sheryl Swoopes, Houston Comets Tamika Catchings, Indiana Fever Lisa Lesile, Sparks Sue Bird, Seattle Storm Mwadi Mabika, Sparks 2001 Katie Smith, Minnesota Lynx	FFCGF FFCGG FFCGG FFCGG FF	Year Player 2015 Candace Parker, Sparks Tamika Catchings, Indiana Fever Brittney Griner, Phoenix Mercury Epiphanny Prince, New York Liberty Courtney Vandersloot, Chicago Sky 2014 Angel McCoughtry, Atlanta Dream Nneka Ogwumike, Sparks Tina Charles, New York Liberty Lindsay Whalen, Minnesota Lynx Danielle Robinson, San Antonio Stars Seimone Augustus, Minnesota Lynx 2012 Maya Moore, Minnesota Lynx Sophia Young, San Antonio Silver Stars Sylvia Fowles, Chicago Sky Kristi Toliver, Sparks Lindsay Whalen, Minnesota Lynx 2009 Candace Parker, Sparks Sophia Young, San Antonio Silver Stars Lisa Lesile, Sparks Katie Douglas, Indiana Fever Deanna Nolan, Detroit Shock 2005 Tamika Catchings, Indiana Fever Taj McWilliams-Franklin, Connecticut Sun Lisa Lesile, Sparks Becky Hammon, New York Liberty Diana Taurasi, Phoenix Mercury 2004 Tamika Catchings, Indiana Fever Swin Cash, Detroit Shock Yolanda Griffith, Sacramento Monarchs Nikki Teasley, Sparks	POS FFCGGG FFCGG FFCGG FFCGG
Natalie Williams, Utah Starzz Lisa Leslie, Sparks Janeth Arcain, Houston Comets Merlakia Jones, Cleveland Rockers	F G G	Nykesha Sales, Connecticut Sun	G



UIII				
2003Sheryl Swoo	pes, Houston Comets	F	All-Defensive First Team	
	Detroit Shock	F	Year Player	Pos
	Detroit Shock	C	2016 Alana Beard, Sparks	G
Nikki Teasle		G	Angel McCoughtry, Dream	F
	an, Detroit Shock	G	Nneka Ogwumike, Sparks	F
Dearma Noic	an, Detroit Shock	O	Sylvia Fowles, Lynx	C
2001 Tina Thomas	son Houston Comets	F	Briann January, Fever	G
	son, Houston Comets		Briaiiii January, Fever	G
	oldsclaw, Washington Mystics		2015 Duither of Coince Blancoin Manager	_
	fith, Sacramento Monarchs	С	2015 Brittney Griner, Phoenix Mercury	C
	neiro, Sacramento Monarchs	G	Tamika Catchings, Indiana Fever	F
Tamecka Di	xon, Sparks	G	Briann January, Indiana Fever	G
			Angel McCoughtry, Atlanta Dream	G
1999 Chamique H	oldsclaw, Washington Mystics		Nneka Ogwumike, Sparks	F
Tina Thomps	son, Houston Comets	F		
Lisa Leslie,	S parks	C	2012 Alana Beard, Sparks	G
Teresa Weat	herspoon, New York Liberty	G	Tamika Catchings, Indiana Fever	F
	nnson, Orlando Miracle	G	Sylvia Fowles, Chicago Sky	С
			Briann January, Indiana Fever	G
1998 Eva Nemcov	a, Cleveland Rockers	F	Sancho Lyttle, Atlanta Dream	F
	n, Detroit Shock	F		
Lisa Leslie,		C	2008Tully Bevilaqua, Indiana Fever	G
	herspoon, New York Liberty	G	Tamika Catchings, Indiana Fever	F
		G	Lisa Leslie, Sparks	C
Andrea Stins	son, Charlotte Sting	G	Ticha Penicheiro, Sacramento Monarchs	
All Basks				
All-Rookie		DOC	Sophia Young, San Antonio Stars	F
Year Player		POS	22227	
2015 Jewell Loyd,		G	2006Tully Bevilaqua, Indiana Fever	G
	New York Liberty	С	Tamika Catchings, Indiana Fever	F
	rd, New York Liberty	G	Katie Douglas, Connecticut Sun	G
	hiki, Seattle Storm	F	Lisa Leslie, Sparks	C
Natalie Acho	onwa, Indiana Fever	С	Sheryl Swoopes, Houston Comets	F
Ana Dabovi	c, Sparks	G		
			All-Defensive Second Team	
2012 Glory Johns	on, Tulsa Shock	# F4	Year Player	Pos
	umike, Sparks	n. Fa	2014 Alana Beard, Sparks	G
	es, Atlanta Dream	G	Tamika Catchings, Indiana Fever	F
	rahalis, Phoenix Mercury	G	Danielle Robinson, San Antonio Stars	G
	ams, Tulsa Shock	G	Sylvia Fowles, Chicago Sky	Č
raquia wiiii	arris, raisa sireek	0	Danielle Robinson, San Antonio Stars	Ğ
2008Candace Pa	rker Sparks	esente	Maya Moore, Minnesota Lynx	F
	ggins, Minnesota Lynx		Playa Ploore, Plillinesota Lylix	'
_		G C	2012 Tina Charles, Connecticut Sun	_
_	es, Chicago Sky			С
_	ke, Minnesota Lynx	С	Armintie Price, Atlanta Dream	G
-	n, Houston Comets	G	Candace Parker, Sparks	F
Amber Holt,	Connecticut Sun	F	Danielle Robinson, San Antonio Stars	G
			Sophia Young, San Antonio Stars	F
2007 Armintie Pri		G		_
Sidney Sper		G/F	2009 Alana Beard, Washington Mystics	G
_	ding, Minnesota Lynx	G	Lisa Leslie, Sparks	C
Camille Little	e, San Antonio Silver Stars	F	Sancho Lyttle, Atlanta Dream	F
Marta Ferna	ndez, Sparks	G	Angel McCoughtry, Atlanta Dream	F
			Deanna Nolan, Detroit Shock	G
			Candace Parker, Sparks	G/F



5 Alana Beard, Washington Mystics G F Lauren Jackson, Seattle Storm C Lisa Leslie, Sparks F Taj McWilliams-Franklin, Connecticut Sun Deanna Nolan, Detroit Shock G

All-Decade Team

Sue Bird Seattle Storm Tamika Catchings Indiana Fever Cynthia Cooper **Houston Comets** Yolanda Griffith Sacramento Monarchs

Sparks Lisa Leslie

Katie Smith Minnesota Lynx, Detroit Shock Dawn Staley Charlotte Sting, Houston Comets

Sheryl Swoopes **Houston Comets** Tina Thompson **Houston Comets**

All-Decade Team (Honorable Mention)

Ruthie Bolton-Holifield Sacramento Monarchs **Chamique Holdsclaw Washington Mystics, Sparks**

Ticha Penicheiro Sacramento Monarchs Diana Taurasi Phoenix Mercury **New York Liberty, Sparks**

Teresa Weatherspoon

Top 15 Players of All Time

Seattle Storm Sue Bird Tamika Catchings Indiana Fever Cynthia Cooper **Houston Comets**

Yolanda Griffith Sacramento Monarchs, Seattle

Storm Indiana Fever

New York Liberty, San Antonio Stars Becky Hammon

Lauren Jackson Seattle Storm

Lisa Leslie Sparks **Ticha Penicheiro** Sacramento Monarchs, Sparks

Cappie Pondexter Phoenix Mercury, New York Liberty Katie Smith Minnesota Lynx, Detroit Shock,

Washington Mystics, Seattle Storm Dawn Staley Charlotte Sting, Houston Comets Sheryl Swoopes Houston Comets, Seattle Storm,

Tulsa Shock

Diana Taurasi Phoenix Mercury

Tina Thompson Houston Comets, Sparks

Teresa Weatherspoon New York Liberty, Sparks

(Western Conference) Player of the Week

Note: Player of the Week was divided into two awards (one per conference) beginning in 2007

Plaver (Week) Candace Parker, Sparks 17

(8/28-8/31/08, 8/17-8/23, 9/7-9/13/09, 5/24-5/30/10, 8/15-8/21/11, 5/18-5/27, 6/11-6/17. 6/18-6/24. 7/8-7/15, 9/17-9/23/12, 5/24-6/2, 7/1-7/7, 7/8-7/14/13, 8/17-8/23,

8/31-9/6/15, 5/23-5/29, 6/13-6/19/16)

15 (6/18-6/21/98, 6/19-6/25, Lisa Leslie, Sparks

7/3-7/9, 7/17-7/23/00, 6/11-6/17, 7/30-8/5/01, 7/22-7/28/01, 5/22-6/1, 6/9-6/15/02, 9/1-9/5/04, 5/20-5/28, 6/12-6/18, 6/19-6/25, 7/10-7/16/06,

6/9-6/15/08)

Nneka Ogwumike, Sparks 10 (6/4-6/10, 9/10-9/16/12,

> 6/24-6/29/14, 6/29-7/5/15, 6/6-6/12, 6/27-7/3, 7/11-7/17, 7/18-7/24, 8/26-9/4,

9/12-9/18/16)

(8/20-8/26/12, 8/12-8/18/13, Kristi Toliver, Sparks 3

8/11-8/17/14)

Tina Thompson, Sparks 2 (8/9-8/15, 8/16-8/22/10)

Tamecka Dixon, Sparks 1 (8/4-8/10/97)

DeLisha Milton, Sparks 1 (8/11-8/17/03)

(Western Conference) Player of the Month

(Month) Candace Parker, Sparks 6 (May-July, Sept. 2012, July 2013, August 2015) Nneka Ogwumike (June, July, 2016)

Tina Thompson, Sparks 1 (August 2010) Kristi Toliver, Sparks (August 2012)

Rookie of the Month

(Month) Nneka Ogwumike, Sparks 4 (May, July-Sept. 2012) 2 (May, July 2008) Candace Parker, Sparks






LOS ANGELES SPARKS 2016 WNBA CHAMPIONS













WNBA ALL-STAR RESULTS (LOS ANGELES SPARKS)

* - Starter, as voted by fans	@ - Sele	cted to replace injure	ed starter ^ - Name	ed to team as injury r	eplacemer	ıt % - Did r	ot play du	e to injury	# - MVP
2015		West 117, E	ast 112	Mohe	gan Sı	ın Areı	na (Un	casville	e, CT)
	MIN	FGM-FGA	FTM-FTA	O-D-REB	AST	PF	ST	ТО	PTS
Nneka Ogwumike	17	5-8	0-0	1-7-8	1	0	0	1	10
Jantel Lavender [^]	13	4-8	1-2	4-8-12	2	0	0	3	9
2014		East 125, W	est 124	US A	irways	Cente	r (Phoe	enix, A	Z)
	MIN	FGM-FGA	FTM-FTA	O-D-REB	AST	PF	ST	ТО	PTS
Candace Parker*	20	3-6	1-2	3-3-6	4	0	1	3	8
Nneka Ogwumike	21	4-9	0-1	4-7-11	6	0	0	1	8
2013		West 102, E	ast 98	Mohe	gan Su	ın Areı	na (Un	casville	e, CT)
	MIN	FGM-FGA	FTM-FTA	O-D-REB	AST	PF	ST	ТО	PTS
Candace Parker*#	27	10-13	3-3	3-8-11	3	1	1	2	23
Nneka Ogwumike	19	3-7	0-0	0-4-4	1	0	1	0	6
Kristi Toliver	22	8-13	2-2	O-1-1	2	1	1	1	21
2011		East 118, West 113		AT&T Center (San Antonio, TX)					
	MIN	FGM-FGA	FTM-FTA	O-D-REB	AST	PF	ST	ТО	PTS
Candace Parker*%		-		-					
2009		West 130, East 118		Mohegan Sun Arena (Uncasville, CT				e, CT)	
	MIN	FGM-FGA	FTM-FTA	O-D-REB	AST	PF	ST	ТО	PTS
Lisa Leslie*%		7	EDS AN	GELES					
Tina Thompson	17	2-7	0-0	2-3-5		3	1	2	4
2007		East 103, W	est 99	Verizon Center (Washington, DC)				C)	
	MIN	FGM-FGA	FTM-FTA	O-D-REB	AST	PF	ST	ТО	PTS
Taj McWilliams-Franklin		5-13	0-2 resented	5-4-9	1	1	0	1	11
2006		East 98, We	est 82	Madison Sq	uare G	arden	(New \	ork, N	Y)
	N.41N.1	•							
Lisa Leslie	міN 15	FGM-FGA 3-10	FTM-FTA 3-6	O-D-REB 2-5-7	AST 1	PF 3	ST O	то 1	PTS 9
Lisa Lesile	15	3-10	3-0	Z-5-7	ance Co	en parry	O	ı	9
2005		West 122, E	ast 99	Mohe	gan Su	ın Areı	na (Un	casville	e, CT)
	MIN	FGM-FGA	FTM-FTA	O-D-REB	AST	PF	ST	ТО	PTS
Chamique Holdsclaw	16	4-12	6-6	4-2-6	1	1	0	1	14
Lisa Leslie	20	2-8	5-7	1-3-4	1	2	0	1	9





2003		West 84,	East 75	Madison	Square (Gardei	ı (New	York,	NY)	
West Head Coach:	Michael	Cooper								
	MIN	FGM-FGA	FTM-FTA	O-D-REB	AST	PF	ST	ТО	PTS	
Lisa Leslie*	16	7-10	2-2	1-2-3	0	2	1	2	17	
Tamecka Dixon@	13	0-2	0-0	1-2-3	1	0	0	2	Ο	
Nikki Teasley^#	24	2-6	4-4	0-6-6	6	0	5	0	10	
2002		West 81, I	East 76	МС	CI Cente	r (Was	hinato	n. DC)		
West Head Coach:	Michael	•				•				
West nead Coach.	Michael	Cooper								
	MIN	FGM-FGA	FTM-FTA	O-D-REB	AST	PF	ST	TO	PTS	
Lisa Leslie*#	28	6-13	6-10	3-11-14	0	2	1	4	18	
Tamecka Dixon	13	2-6	0-0	O-1-1	0	0	0	2	5	
Mwadi Mabika	16	1-5	0-0	1-5-6	1	1	0	1	2	
2001		West 80,	East 72	TD	TD Waterhouse Centre (Orlando, FL)					
	NAIN I			N						
Tamecka Dixon	MIN 20	FGM-FGA	FTM-FTA 0-0	O-D-REB 0-2-2	AST 4	PF O	ST O	то 1	PTS 8	
Lisa Leslie#	23	8-14	3-4	3-6-9	1	4	1	3	20	
2000		West 73,	Fast 61	Δn	nerica W	/ast A	rona (B	hoeniv	, Δ7)	
2000		WC3t 75,	Lust OI	All	icrica vi	CSCA	ciia (i	11001117	, A _ /	
	MIN	FGM-FGA	FTM-FTA	O-D-REB	AST	PF	ST	TO	PTS	
Lisa Leslie*	21	8-15	0-0	4-2-6	0	0	0	0	16	
Mwadi Mabika	16	3-7	2-2	O-1-1	2	1	1	1	10	
DeLisha Milton	21	2-2	0-0	3-1-4	3	0	0	0	4	
1999		West 79,	East 61	Madison	Square (Gardeı	า (New	York,	NY)	
					_					
	MIN	FGM-FGA	FTM-FTA	O-D-REB	AST	PF	ST	ТО	PTS	







WNBA ALL-STAR RESULTS (LOS ANGELES SPARKS)

All-Time Selections

Lisa Leslie	8 (1999-2003, 05, 06, 09
Candace Parker	3 (2011, 13, 14)
Tamecka Dixon	3 (2001-03)
Nneka Ogwumike	3 (2013, 14, 15)
Mwadi Mabika	2 (2000, 02)
Jantel Lavender	1 (2015)
Kristi Toliver	1 (2013)
Tina Thompson	1 (2009)
Taj McWilliams-Franklin	1 (2007)
Chamique Holdsclaw	1 (2005)
Nikki Teasley	1 (2003)
DeLisha Milton	1 (2000)

All-Time Starters

Lisa Leslie	5 (1999, 2000, 02, 03, 09)
Candace Parker	3 (2011, 13, 14)

Game MVP Awards

Lisa Lesile	3 (1999, 2001, 02)
Candace Parker	1 (2013)
Nikki Teasley	1 (2003)

Records (Single-Game)

28	Lisa Leslie (2002)
10	Candace Parker (2013)
15	Lisa Leslie (2000)
6	Twice
10	Lisa Leslie (2002)
5	Taj McWilliams-Franklin (2007)
11	Lisa Leslie (2002)
14	Lisa Leslie (2002)
6	Twice
4	Lisa Leslie (2001)
5	Nikki Teasley (2003)
4	Lisa Leslie (2002)
23	Candace Parker (2013)
	10 15 6 10 5 11 14 6 4 5

Records (All-Time)

MIN	140	Lisa Leslie (1999-2003, 05, 06)
FGM	39	Lisa Leslie (1999-2003, 05, 06)
FGA	81	Lisa Leslie (1999-2003, 06, 06)
FTM	22	Lisa Leslie (1999, 2001-03, 05, 06)
FTA	33	Lisa Leslie (1999, 2001-03, 05, 06)
OREB	17	Lisa Leslie (1999-2003, 05,06)
DREB	31	Lisa Leslie (1999-2003, 05,06)
REB	48	Lisa Leslie (1999-2003, 05,06)
AST	7	Candace Parker (2013, 14)
PF	15	Lisa Leslie (1999, 2001-03, 05, 06)
ST	5	Nikki Teasley (2003)
TO	11	Lisa Leslie (2001-03, 05, 06)
PTS	102	Lisa Leslie (1999-2003, 05, 06)

presented by







STAPLES CENTER (2001-present)

	Company of the last of the las				AND DESCRIPTION OF THE PARTY OF	THE RESIDENCE OF THE PARTY OF T
Year	Average	High	Low	Sellouts	Total for Year	WNBA
						Average
2016	9,638	19,076	3984	0	196,656	7,655
2015	8,835	19,076	4,344	0	150,211	7,318
2014	8,288	10,138	5,317	0	140,901	7,578
2013	9,869	12,651	6,110	0	167,773	7,531
2012	10,089	12,639	8,312	0	171,511	7,452
2011	10,316	14,266	7,522	0	175,366	7,954
2010	9,468	14,413	6,026	0	160,951	7,834
2009	10,387	13,865	8,263	0	176,587	8,039
2008	9,429	13,142	7,245	0	161,369	7,948
2007	8,695	13,092	6,748	0	147,810	7,742
2006	8,312	12,289	6,670	0	141,312	7,476
2005	8,839	17,769	7,246	0	143,211	8,172
2004	10,369	18,997	8,368	0	176,269	8,613
2003	9,290	11,320	6,710	0	157,934	8,800
2002	11,651	18,542	7,487	0	186,410	9,228
2001	9,278	11,819	6,591	0	148,446	9,075



GREAT WESTERN FORUM (1997-2000)

Year	Aver- age	High	Low	Sell- outs	Total for Year	WNBA Average
2000	6,563	11,378	4,416	0	105,005	9,074
1999	7,625	13,116	5,436	0	122,000	10,207
1998	7,653	11,191	4,851	0	114,801	10,869
1997	8,937	14,457	5,987	0	125,114	9,669









WNBA TEAM INDEX (REGULAR SEASON)

* - Defunct franchise

Y	۵	a	rs
	•	ч	

i cui s	
Los Angeles Sparks	20
New York Liberty	20
Phoenix Mercury	20
Utah Starzz/San Antonio Silver Stars/	
San Antonio Stars	20
Detroit Shock/Tulsa Shock/Dallas Wings	20
Washington Mystics	19
Orlando Miracle/Connecticut Sun	18
Minnesota Lynx	18
Indiana Fever	17
Seattle Storm	17
Sacramento Monarchs*	13
Houston Comets*	12
Charlotte Sting*	10
Chicago Sky	11
Atlanta Dream	9
Cleveland Rockers*	7
Miami Sol*	3
Portland Fire*	3

Wins

VV 1115	
Los Angeles Sparks	375
New York Liberty	328
Phoenix Mercury	324
Orlando Miracle/Connecticut Sun	304
Minnesota Lynx	292
Indiana Fever	284
Utah Starzz/San Antonio Silver Stars/	
San Antonio Stars	276
Seattle Storm	272
Detroit Shock/Tulsa Shock/Dallas Wings	269
Washington Mystics	242
Houston Comets*	241
Sacramento Monarchs*	224
Chicago Sky	149
Charlotte Sting*	143
Atlanta Dream	131
Cleveland Rockers*	108
Miami Sol*	48
Portland Fire*	37

Games

Carries	
Los Angeles Sparks	623
New York Liberty	628
Phoenix Mercury	628
Utah Starzz/San Antonio Silver Stars/	
San Antonio Stars	628
Detroit Shock/Tulsa Shock/Dallas Wings	600
Washington Mystics	600
Orlando Miracle/Connecticut Sun	570
Minnesota Lynx	570
Indiana Fever	538
Seattle Storm	538
Sacramento Monarchs*	424
Houston Comets*	390
Chicago Sky	340
Charlotte Sting*	322
Atlanta Dream	272
Cleveland Rockers*	220
Miami Sol*	96
Portland Fire*	96

Losses

LUSSES	
Washington Mystics	358
Utah Starzz/San Antonio Silver Stars/	
San Antonio Stars	352
Detroit Shock/Tulsa Shock/Dallas Wings	331
Phoenix Mercury	304
New York Liberty	300
Minnesota Lynx	278
Orlando Miracle/Connecticut Sun	266
Seattle Storm	266
Los Angeles Sparks	25 6
Indiana Fever	254
Sacramento Monarchs*	200
Chicago Sky	191
Charlotte Sting*	179
Houston Comets*	149
Atlanta Dream	141
Cleveland Rockers*	112
Portland Fire*	59
Miami Sol*	48





Win Percentage

Houston Comets*	.618
Los Angeles Sparks	-5 97
Orlando Miracle/Connecticut Sun	.533
Sacramento Monarchs*	.528
Indiana Fever	.528
New York Liberty	.522
Phoenix Mercury	.516
Minnesota Lynx	.512
Seattle Storm	.506
Miami Sol*	.500
Cleveland Rockers*	.491
Atlanta Dream	.482
Detroit Shock/Tulsa Shock*	.448
Charlotte Sting*	.444
Utah Starzz/San Antonio Silver Stars/	
San Antonio Stars	.439
Chicago Sky	.438
Washington Mystics	.403
Portland Fire*	.385
Dallas Wings	.000



Life Insurance Company





TEAM RECORDS (REG. SEASON)

TEAM OFFENSE

Scoring

Highest average, points per game, season

84.0 2012 (2857/34) 83.0 2016 (2821/34)

Lowest average, points per game, season

68.4 2005 (2326/34) 71.6 1998 (2148/30)

Most points, game

105 vs. San Antonio, June 25, 2006

102 vs. Utah, June 28, 1999 vs. Utah, July 7, 2002 at Chicago, June 6, 2014

Fewest points, game

47 vs. Seattle, July 10, 2007 51 at Sacramento, June 3, 2004 at Connecticut, August 9, 2005 at Houston, August 27, 2005

Largest margin of victory, game

vs. San Antonio, June 15, 2013 (84-48)vs. Phoenix, September 15, 2013 (89-55)

Largest margin of defeat, game

43 at Minnesota, May 31, 2006 (71-114) 36 at Seattle, August 6, 2003 (56-92)

By Half

Most points, first half

61 at Chicago, June 6, 2014 vs. Minnesota, July 2, 2013 vs. New York, July 4, 2013

Fewest points, first half

at San Antonio, August 9, 2003 at Houston, August 27, 2005 at Detroit, June 8, 2009

17 at Washington, August 14, 1999

Largest lead at halftime

vs. Minnesota, August 21, 2003 (50-24)
vs. Sacramento, June 11, 2005 (47-21)
vs. Minnesota, June 21, 2013 (50-24)
vs. Phoenix, July 21, 1999 (50-25)

vs. Seattle, May 15, 2016 (51-26)

Largest deficit at halftime overcome to win game

vs. Dallas, June 28, 2016 (trailed 34-53; won 89-84)
 at San Antonio, June 26, 2003 (trailed 24-41; won (67-58)

Most points, second half

vs. Minnesota, August 20, 2010at Tulsa, August 2, 2013

Fewest points, second half

at Sacramento, June 3, 2004 vs. Houston, August 1, 1997

Overtime

Most points, overtime period

vs. Minnesota, July 8, 2001
 at Detroit, June 26, 2001
 at Sacramento, June 15, 2002
 at Washington, August 23, 2011

Fewest points, overtime period

0 vs. Washington, June 26, 2008 2 at Detroit, June 17, 2003 at San Antonio. June 24, 2011

at San Antonio, June 24, 2011 at San Antonio, June 16, 2012

Largest margin of victory, overtime period

at Detroit, June 26, 2001 (98-89)
at Seattle, August 8, 2000 (60-52)
vs. Sacramento, June 22, 2007 (96-88)
vs. Houston, July 9, 2008 (82-74)
at Minnesota, July 27, 2008 (92-84)

Field Goal Percentage

Highest field-goal percentage, season

.487 2016 (1061/2178) .475 2013 (1078/2271)

Lowest field-goal percentage, season

.408 2007 (940/2305) .416 1998 (797/1914)

Highest free-throw percentage, game 1.000 Many times. Most recent: vs. New York, July 22, 2015 (12/12)

Lowest free-throw percentage, game
.250 vs. Minnesota, June 16, 2015 (1/4)
.375 at Houston, June 21, 2001 (3/8)
vs. Chicago, June 9, 2006 (3/8)





Free Throws Made

Most free throws made per game, season

17.0 2000 (545/32) 16.0 2012 (545/34)

Fewest free throws made per game, season

12.9 2015 (440/34)

2011 (440/34)

12.8 2009 (435/34)

Most free throws made, game

vs. Washington, August 3, 1998vs. Washington, September 3, 2015

Fewest free throws made, game

vs. Minnesota, June 16, 2015 at Phoenix, July 29, 2014

3 at Houston, June 21, 2001

vs. Seattle, August 1, 2002 vs. Chicago, June 9, 2006

Free Throw Attempts

Most free throw attempts per game, season

22.1 1997 (620/28) 21.7 2000 (693/32)

Fewest free throw attempts per game, season

15.9 2015 (540/34) 16.2 2009 (550/34)

Most free throw attempts, game

51 vs. Washington, August 3, 1998 42 vs. Houston, June 20, 2000 vs. Utah, August 4, 2002

Fewest free throw attempts, game vs. Minnesota, June 16, 2015 at Phoenix, July 29, 2014

Rebounds

Most rebounds per game, season

37.7 2008 (1282/34) 36.9 2012 (1254/34)

Fewest rebounds per game, season

29.5 2005 (1004/34) 30.8 2010 (1048/34)

Most rebounds, game

at Phoenix, July 10, 2012at Chicago, May 22, 2007

Fewest rebounds, game

19

17 at Utah, August 21, 1999

vs. Tulsa, August 5, 2014 at Detroit, August 2, 2000 **Offensive Rebounds**

Most offensive rebounds per game, season

11.4 2008 (386/34) 11.2 2012 (382/34)

Fewest offensive rebounds per game, season

6.7 2016 (227/34) 7.1 2015 (240/34)

Most offensive rebounds, game

at Indiana, July 12, 2012
 at Phoenix, June 19, 2009
 at Phoenix, July 10, 2012

Fewest offensive rebounds, game

at Indiana, July 22, 2006
 at Minnesota, July 29, 2015
 vs. Atlanta, July 16, 2015

at Tulsa, August 21, 2011

Defensive Rebounds

Most defensive rebounds per game, season

26.4 2008 (896/34) 26.0 2009 (883/34)

Fewest defensive rebounds per game, season

20.1 2005 (683/34) 22.7 1999 (725/32)

Most defensive rebounds, game

38 at Sacramento, July 27, 1997 37 vs. Portland, July 24, 2002 at Indiana, May 29, 2008 (2 ot) at Minnesota, July 27, 2010 at San Antonio, June 24, 2011 (ot)

Fewest defensive rebounds, game

at Utah, August 21, 1999 at Sacramento, July 29, 2005 at Washington, August 1, 2006 vs. Minnesota, June 17, 2014 at Sacramento, July 15, 1997

> at Detroit, August 2, 2000 at Seattle, July 31, 2005

Assists

Most assists per game, season

20.4 2016 (692/34) 18.8 2013 (639/34)

Fewest assists per game, season

15.7 1998 (472/30) 16.2 2005 (551/34)

Most assists, game

at Chicago, June 6, 2014 vs. Indiana, August 6, 2001 vs. New York, July 4, 2013





Fewest assists, game

6 at New York, August 5, 1997 at San Antonio, August 9, 2003

7 at Detroit, July 25, 1998 at Seattle, August 6, 2003 at Sacramento, June 4, 2005

Personal Fouls

Most personal fouls per game, season

22.5 1998 (675/30) 22.0 2000 (705/32)

Fewest personal fouls per game, season

16.4 2016 (559/34) 16.8 2010 (571/34)

Most personal fouls, game 36 at Utah, June 23, 1997 35 at Portland, June 17, 2000

Fewest personal fouls, game

9 vs. Chicago, June 9, 2006

vs. San Antonio, September 6, 2011

vs. Indiana, August 6, 2001 vs. Minnesota, August 20, 2010

vs. New York, August 25, 2012 vs. Seattle, August 15, 2014

Disqualifications

Most disqualifications per game, season

0.56 2002 (18/32) 0.41 2000 (13/32)

Fewest disqualifications per game, season

0.06 2011 (2/34) 0.09 2013 (3/34) 2014 (3/34)

Most disqualifications, game

3 at Seattle, June 13, 2000 (ot) at New York, June 3, 2006 (ot) at San Antonio, June 16, 2012 (ot)

2 Many times

Steals

Most steals per game, season

9.3 1997 (259/28) 9.1 2014 (308/34)

Fewest steals per game, season

5.8 2015 (197/34) 6.4 2009 (217/34)

Most steals, game

22 at Washington, June 1, 2014 (3 ot)

at Cleveland, July 3, 1997

Fewest steals, game

1 vs Seattle, August 11, 2015 vs Minnesota, June 16, 2015 vs. New York, June 19, 1998

2 Many times

Blocked Shots

Most blocked shots per game, season

6.4 2008 (216/34) 5.3 2012 (179/34)

Fewest blocked shots per game, season

3.2 2007 (107/34) 3.4 2011 (115/34)

Most blocked shots, game

vs. Sacramento, August 28, 2008 at San Antonio, August 23, 2015

Fewest blocked shots, game

O Many times, most recent: vs. Seattle, June 14, 2015

1 Many times

Turnovers

Most turnovers per game, season

18.9 1997 (528/28) 17.9 2008 (608/34)

Fewest turnovers per game, season

13.6 2016 (463/34) 13.7 2001 (438/32)

Most turnovers, game

28 at Sacramento, June 3, 2004 vs. Tulsa, May 29, 2012 27 vs. Portland, July 24, 2002 at Sacramento, July 10, 2008 at Seattle, July 22, 2009 (3 ot)

Fewest turnovers, game

4 at Chicago, July 16, 2010 vs. New York, August 25, 2012

TEAM DEFENSE

Points

Fewest points allowed per game, season

67.7 2001 (2166/32) 67.8 2000 (2169/32)

Most points allowed per game, season

81.2 2010 (2761/34) 80.3 2011 (2731/34)





Fewest points allowed, game

47 vs. Sacramento, June 21, 2009 48 at Phoenix, June 21, 2003 vs. Seattle, September 14, 2008 vs. San Antonio, June 15, 2013

Fewest points allowed, first half

16 at Washington, August 14, 1999 18 vs. Houston, July 16, 1997 vs. Seattle, September 14, 2008

Fewest points allowed, second half 17 at San Antonio, June 26, 2003 19 at Minnesota, August 6, 1999 at Phoenix, June 21, 2003

Fewest points allowed, overtime period 0 at Minnesota, July 27, 2008 2 at Seattle, August 8, 2000 at Sacramento, July 29, 2004

Field Goal Percentage

Lowest opponents' field-goal percentage, season

.384 2008 (888/2310) .389 2004 (815/2095)

Highest opponents' field-goal percentage, season

.450 2014 (1006/2238) .447 2011 (1042/2332)

Lowest opponents' field goal percentage, game

.237 at Seattle, May 21, 2005 (18/76) .258 vs. New York, July 22, 2015 (17/66) vs. Sacramento, June 21, 2009 (17/66)

Turnovers

Most opponents' turnovers per game, season

18.0 1997 (505/28) 16.4 2006 (556/34)

Fewest opponents' turnovers per game, season

13.6 2009 (463/34) 13.7 2011 (464/34)

Most opponents' turnovers, game 30 vs. Utah, June 28, 1999

29 at Washington, June 1, 2014 (3 ot)

TEAM MISCELLANEOUS

Most consecutive games won, one season 18 June 26-August 11, 2001

Most consecutive games lost, one season

June 6-June 28, 2015
 June 29-July 17, 2007
 June 21-July 2, 1998
 August 3-11, 2007
 June 24-July 9, 2011

Highest winning percentage, home games, season

1.000 2001 (16-0) .941 2012 (16-1)

Lowest winning percentage, home games, season

.294 2007 (5-12) .412 2014 (7-10)

Most consecutive home games won 28 July 14, 2000-June 27, 2002 19 July 5, 2012-July 17, 2013

Most consecutive home games lost 8 June 29-August 9, 2007

5 July 1-July 24, 2014

Highest winning percentage, road games, season

.813 2000 (13-3) 2002 (13-3) .765 2003 (13-4)

Lowest winning percentage, road games, season

.267 1998 (4-11)

.294 2007, 2010, 2011, 2015 (5-12)

Most consecutive road games won

12 June 17-August 8, 2000 11 July 20, 2002-June 14, 2003

Most consecutive road games lost

8 June 6-July 29, 2015 7 June 14-July 27, 1998 May 15-June 27, 2010 August 21, 2010-July 9, 2011

Overtime Games

Most overtime games, season

7 2008 5 2004

Most consecutive overtime games, season

2 June 29-July 2, 2004

Most overtime games won, season

4 2004, 2008 2 Many times





Most overtime games won, no losses, season

2 1999, 2013, 2016 1 1998, 2010

Most consecutive overtime games won

3 July 15, 1998-July 24, 1999 August 8, 2000-July 8, 2001 June 15, 2002-May 30, 2003 June 29-July 29, 2004 August 6, 2009-July 20, 2010

Most overtime games lost, season

3 2008

2 1997, 2007, 2011, 2015

Most overtime games lost, no wins, season

2 2015

1 2006, 2012

Most consecutive overtime games lost

3 July 1, 2007-May 29, 2008

2 June 26-July 5, 2015

August 13, 2001-June 1, 2002 June 24-July 17, 2011

Most overtime periods, game

3 at Seattle, July 22, 2009

at Washington, June 1, 2014

2 Many times, most recent: vs. Phoenix, July 5, 2015







INDIVIDUAL RECORDS (REG. SEASON)

Seasons

Most Seasons

12 Lisa Leslie

11 Mwadi Mabika

DeLisha Milton-Jones

9 Candace Parker

Tamecka Dixon

Games

Most games, career

363 Lisa Leslie

344 DeLisha Milton-Jones

319 Mwadi Mabika

Most consecutive games, career

174 Jantel Lavender, September 3, 2011-present

154 DeLisha Milton-Jones, June 10, 1999-August 2,

2003

DeLisha Milton-Jones, June 19, 2009-Sept. 20,

2012

Most games, season

34 By many

Minutes

Most minutes, career

11,634 Lisa Leslie

10,385 DeLisha Milton-Jones

8,604 Mwadi Mabika

Highest average, minutes per game, career (Minimum 100 games)

32.0 Lisa Leslie (11634/363)

31.8 Candace Parker (7310/229)

31.3 Nikki Teasley (3727/119)

Most minutes, season

1,189 Nikki Teasley, 2003

1,183 Chamique Holdsclaw, 2005

1,182 Tina Thompson, 2009

Highest average, minutes per game, season

35.8 Chamique Holdsclaw, 2005 (1183/33) 35.03 DeLisha Milton-Jones, 2003 (1086/31)

34.97 Nikki Teasley, 2003 (1189/34)

Most minutes, game

Tina Thompson, at Seattle, July 22, 2009 (3 ot) Lindsey Harding, at Washington, June 1, 2014

(3 ot)

Nikki Teasley, vs. Phoenix, July 15, 2003 (2 ot)

48 Lisa Leslie, at Sacramento, July 29, 2004 (2 ot) Candace Parker, at Seattle, July 22, 2009 (3 ot) Candace Parker, at Washington, June 1, 2014 (3

ot)

Scoring

Most points, lifetime

6,263 Lisa Leslie

4,018 DeLisha Milton-Jones

4,001 Candace Parker

Highest average, points per game, career

(Minimum 100 games)

17.5 Candace Parker (4001/229)17.3 Lisa Leslie (6263/363)

14.8 Nneka Ogwumike (1478/100)

Most points, season

680 Lisa Leslie, 2006

650 Nneka Ogwumike, 2016

610 Lisa Leslie, 2008

Highest average, points per game, season

20.0 Lisa Leslie, 2006 (680/34)

19.7 Nneka Ogwumike, 2016 (650/33)

19.6 Lisa Leslie, 1998 (549/28)

Most points, game

41 Lisa Leslie, vs. San Antonio, June 25, 2006

40 Candace Parker, vs. Houston, July 9, 2008 (ot)

38 Nneka Ogwumike, vs. Atlanta, June 30, 2016)

DeLisha Milton-Jones, at Phoenix, July 17, 2008

Most games, 30 or more points, career

14 Lisa Leslie

Candace Parker

4 Nneka Ogwumike

Life Insurance Company

Most games, 20 or more points, career

126 Lisa Leslie

75 Candace Parker

49 Nneka Ogwumike





5

LOS ANGELES SPARKS 2016 WNBA CHAMPIONS

Most consecutive games, 20 or more points

Nneka Ogwumike, June 30-July 17, 2016

6 Lisa Leslie, July 28-August 8, 2001

Lisa Leslie, September 1-14, 2004

Candace Parker, May 28-June 8, 2010 Kristi Toliver, August 18-30, 2012

Nneka Ogwumike, June 22-July 3, 2014

Most consecutive games, 10 or more points

54 Lisa Leslie, June 17, 2000-August 8, 2001

40 Lisa Leslie, August 16, 1997-June 24, 1999 32

Candace Parker, May 17-September 11, 2008 Candace Parker, August 25, 2013-July 29, 2014

Field Goal Percentage

Highest field goal percentage, career

(Minimum 400 field goals)

Nneka Ogwumike (965/1711) .564

Jantel Lavender (815/1566) .520

.485 Candace Parker (1517/3125)

Highest field goal percentage, season (qualifiers)

.665 Nneka Ogwumike, 2016 (244/367)

.618 Haixia Zheng, 1997 (110/178)

.602 Latasha Byears, 2001 (133/221)

Highest field goal percentage, game

(Minimum 8 field goals made)

Lisa Leslie, at Seattle, July 31, 2005 (8/8)

Nneka Ogwumike, at Dallas, June 11, 2016 (12/12)

.929 Nneka Ogwumike, vs. Atlanta, June 30, 2016

(13/14)

.909 Haixia Zheng, vs. Sacramento, August 22, 1997

(10/11)

Ebony Hoffman, at Minnesota, July 26, 2011 (10/11)

Nneka Ogwumike, at Chicago, July 13, 2016 (10/11)

Most field goals, none missed, game

12 Nneka Ogwumike at Dallas, June 11, 2016

8 Lisa Leslie, at Seattle, July 31, 2005

7 Nneka Ogwumike, at Connecticut, June 13, 2012

Most field goal attempts, none made, game

Kristi Toliver, vs. San Antonio, July 18, 2011 12 8

Sherill Baker, vs. Minnesota, August 12, 2007

7 By many

Field Goals

Most field goals, career

Lisa Leslie 2,332

1,517 Candace Parker

1,509 DeLisha Milton-Jones

Most field goals, season

257 Lisa Leslie, 2006

244 Nneka Ogwumike, 2016

244 Nneka Ogwumike, 2016 Most field goals, game

Lisa Leslie, vs. San Antonio, June 25, 2006

15 Candace Parker, vs. Houston, July 9, 2008 (ot)

Lisa Leslie, vs. Seattle, August 1, 2002

Lisa Leslie, at Seattle, July 30, 2006

Tina Thompson, vs. Phoenix, August 17, 2010 Candace Parker, vs. Tulsa, June 20, 2012

Candace Parker, at Tulsa, July 11, 2013

Field Goal Attempts

Most field goal attempts, career

4.961 Lisa Leslie

3,290 DeLisha Milton-Jones

3,159 Mwadi Mabika

Most field goal attempts, season

Lisa Leslie, 2006

Candace Parker, 2012

467 Lisa Leslie, 2001

Most field goal attempts, game

Mwadi Mabika, vs. Phoenix, July 15, 2003 (2 ot) Mwadi Mabika, at Sacramento, July 29, 2004 (2

Candace Parker, at Washington, June 1, 2014 (3

Candace Parker, vs. Dallas, June 28, 2016

Candace Parker, at Phoenix, September 3, 2011

24 Lisa Leslie, vs. San Antonio, August 23, 2003

Lisa Leslie, at Seattle, July 30, 2006

Lisa Leslie, vs. Minnesota, August 13, 2006

Tina Thompson, at Minnesota, July 28, 2009

Three-Point Field Goal Percentage

Highest three-point field goal percentage, career (Minimum 100 three-point field goals)

.402 Kristi Toliver (376/936)

.395 Nikki Teasley (207/524)

.353 Tina Thompson (152/430)

Highest three-point field goal percentage, season (qualifiers)

.462 Ukari Figgs, 2001 (54/117)

.449 Doneeka Hodges, 2005 (31/69)

.444 Jenna O'Hea, 2011 (28/63)

Most three-point field goals, none missed, game

6 Kristi Toliver, vs. Minnesota, July 5, 2012

Nikki Teasley, at Houston, June 24, 2003

Nina Bjedov, at Utah, August 5, 1999

Lisa Leslie, at Seattle, June 16, 2001

Most three-point field goal attempts, none made, game

Kristi Toliver, vs. Connecticut, August 3, 2011

Lisa Leslie, at Utah, August 13, 2001 (ot)

Sidney Spencer, at Sacramento, July 24, 2007 Tina Thompson, at Washington, July 11, 2009

Tina Thompson, vs. San Antonio, August 4, 2009 Kristi Toliver, vs. Tulsa, August 25, 2013 (2 ot)

5 By many





Three Point Field Goals

Most three-point field goals, career

398 Mwadi Mabika376 Kristi Toliver207 Nikki Teasley

Most three-point field goals, season

81 Kristi Toliver, 2016 70 Nikki Teasley, 2003 68 Nikki Teasley, 2004

Most three-point field goals, game

7 Kristi Toliver, at Minnesota, June 24, 2016 Mwadi Mabika, vs. Sacramento, June 18, 2006

6 Nikki Teasley, vs. Detroit, September 9, 2004 Sidney Spencer, at Phoenix, July 20, 2007 Kristi Toliver, at Phoenix, September 3, 2011 Kristi Toliver, vs. Minnesota, July 5, 2012 Kristi Toliver, vs. San Antonio, August 23, 2012

5 By many

Most consecutive games, three-point field goals made

Kristi Toliver, May 15-September 16, 2016Nikki Teasley, June 5, 2004-May 31, 2005

16 Mwadi Mabika, June 11-July 14, 2000 Mwadi Mabika, June 8-July 20, 2002

15 Mwadi Mabika, July 20, 2000-June 5, 2001

Ukari Figgs, July 8-August 13, 2001

Three-Point Field Goal Attempts

Most three-point field goal attempts, career

1,209 Mwadi Mabika 936 Kristi Toliver

597 DeLisha Milton-Jones

Most three-point field goal attempts, season

191 Kristi Toliver, 2016 175 Mwadi Mabika, 2002 165 Nikki Teasley, 2003 Nikki Teasley, 2004

Most three-point field goal attempts, game

Mwadi Mabika, at Minnesota, July 1, 1999 (2 ot)
Sophia Witherspoon, vs. Orlando, July 22, 2002
Mwadi Mabika, vs. Miami, July 30, 2002
Mwadi Mabika, vs. Houston, August 8, 2002
Kristi Toliver, vs. Atlanta, August 8, 2014
Kristi Toliver at Minnesota, June 24, 2016

10 By many

Free Throw Percentage

Highest free-throw percentage, career

(Minimum 200 FT) .876 Kristi Tolive

.876 Kristi Toliver (479/547) .861 Tina Thompson (235/273)

.831 Nneka Ogwumike (554/666)

Highest free-throw percentage, season (qualifiers)

.903 Kristi Toliver, 2016 (65/72) .901 Kristi Toliver, 2012 (137/152) .894 Betty Lennox, 2009 (59/66)

Most free throws made, none missed, game

14 Lisa Leslie, vs. Minnesota, July 15, 2000 Kristi Toliver, vs. Tulsa, June 20, 2012

11 Mwadi Mabika, at Portland, June 17, 2000 Nneka Ogwumike, vs. Tulsa, August 5, 2014

10 By Many

Most free throw attempts, none made, game

4 Sophia Witherspoon, at Miami, May 30, 2002 A'dia Mathies, vs. Phoenix, September 15, 2013 Vedra Grgin Fonseca, at New York, June 24,

2001

Tamika Whitmore, at Houston, July 10, 2004 Armintie Herrington, vs. Phoenix, May 18, 2014

2 By many

Free Throws Made

Most free throws made, career

1,477 Lisa Leslie829 Candace Parker798 DeLisha Milton-Jones

Most free throws made, season

169 Lisa Leslie, 2000158 Lisa Leslie, 2006146 Lisa Leslie, 2004

Nneka Ogwumike, 2016

Most free throws made, game

Lisa Leslie, vs. Utah, August 4, 2002 Lisa Leslie, vs. Minnesota, July 15, 2000 Lisa Leslie, vs. Washington, July 21, 2004 Kristi Toliver, vs. Tulsa, June 20, 2012 Candace Parker, vs. Seattle, July 25, 2013

13 Several Occasions

Free Throw Attempts

Most free throw attempts, career

2,125 Lisa Leslie 1,097 Candace Parker 1,010 DeLisha Milton-Jones

Most free throw attempts, season

243 Lisa Leslie, 2006
 205 Lisa Leslie, 2000
 Lisa Leslie, 2004
 193 Lisa Leslie, 2001

Most free throw attempts, game

Lisa Leslie, vs. Utah, August 4, 2002
Lisa Leslie, vs. Washington, July 21, 2004
Candace Parker, vs. Minnesota, July 5, 2012
Candace Parker, vs. Seattle, July 25, 2013





Rebounds

Most rebounds, career 3,307 Lisa Leslie

2,018 Candace Parker

1,882 DeLisha Milton-Jones

Highest average, rebounds per game, career (Minimum 100 games)

9.1 Lisa Leslie (3307/363) 8.8 Candace Parker (2018/229)

7.7 Nneka Ogwumike (1205/156)

Most rebounds, season

336 Lisa Leslie, 2004

323 Lisa Leslie, 2006

322 Lisa Leslie, 2002

Highest average, rebounds per game, season (qualifiers)

10.4 Lisa Leslie, 2002 (322/31) 10.2 Lisa Leslie, 1998 (285/28)

10.0 Lisa Leslie, 2003 (231/23)

Most rebounds, game

21 Lisa Leslie, vs. New York, June 19, 1998

Lisa Leslie, vs. Orlando, July 22, 2002

20 Lisa Leslie, at Charlotte, June 20, 2004 (2 ot) Nneka Ogwumike, at Indiana, July 12, 2012 Candace Parker, at San Antonio, June 1, 2013

18 Lisa Leslie, at Cleveland, June 12, 1999

Lisa Leslie, vs. Portland, June 3, 2002

Most games, 10+ rebounds, career

162 Lisa Leslie101 Candace Parker

49 Nneka Ogwumike

Most consecutive games, 10+ rebounds

12 Candace Parker, August 30-June 4, 2010 7 Lisa Leslie, August 22, 1997--June 21, 1998 Lisa Leslie, August 13, 2002-June 7, 2003

6 Candace Parker, July 22-August 6, 2009

Offensive Rebounds

Most offensive rebounds, career

882 Lisa Leslie

597 DeLisha Milton-Jones

391 Candace Parker

Highest average, offensive rebounds per game, career (Minimum 100 games)

2.5 Nneka Ogwumike (384/156)

2.4 Lisa Leslie (882/363)

1.7 Candace Parker (391/229)

Most offensive rebounds, season

98 Nneka Ogwumike, 2012

95 Nneka Ogwumike, 2013

88 Lisa Leslie, 2001

Most offensive rebounds, game

12 Nneka Ogwumike, at Indiana, July 12, 2012 10 Latasha Byears, vs. Sacramento, July 25, 2001

8 Several Occasions

Defensive Rebounds

Most defensive rebounds, career

2,425 Lisa Leslie

1,627 Candace Parker

1,285 DeLisha Milton-Jones

Highest average, defensive rebounds per game, career (Minimum 100 games)

7.1 Candace Parker (1627/229)

6.7 Lisa Leslie (2425/363)

5.2 Nneka Ogwumike (821/156)

Most defensive rebounds, season

299 Nneka Ogwumike, 2016

276 Lisa Leslie, 2004244 Lisa Leslie, 2002

Z44 Lisa Lesile, 2002

Most defensive rebounds, game

7 Candace Parker, at San Antonio, June 1, 2013

16 Lisa Leslie, vs. New York, June 19, 1998

Lisa Leslie, vs. Orlando, July 22, 2002

15 Lisa Leslie, vs. Portland, June 3, 2002 Lisa Leslie, vs. Minnesota, June 11, 2004

Lisa Leslie, at Charlotte, June 20, 2004 (2 ot)

Assists

Most assists, career

874 Lisa Leslie

867 Candace Parker

769 Tamecka Dixon

Highest average, assists per game, career

(Minimum 100 games)

5.3 Nikki Teasley (631/119)

3.8 Candace Parker (867/229)

3.4 Kristi Toliver (755/222)

Most assists, season

220 Ticha Penicheiro, 2010

214 Nikki Teasley, 2003

207 Nikki Teasley, 2004

Highest average, assists per game, season (qualifiers)

5.9 Ticha Penicheiro, 2010 (220/32)

6.3 Nikki Teasley, 2003 (214/34)

6.1 Nikki Teasley, 2004 (207/34)

Most assists, game

15 Ticha Penicheiro, vs. Chicago, August 4, 2010

14 Penny Toler, vs. Utah, August 14, 1998

Lindsey Harding, at Washington, August 4, 2013

Nikki Teasley, at New York, June 14, 2003
Ticha Penicheiro, vs. Tulsa, July 20, 2010 (ot)
Ticha Penicheiro, vs. Tulsa, August 6, 2010





Most games, 10+ assists, career

10 Ticha Penicheiro8 Nikki Teasley

8 Nikki Teasley2 Shannon Bobbitt

Lindsey Harding Penny Toler

Personal Fouls

Most personal fouls, career

1,397 Lisa Leslie

1,125 DeLisha Milton-Jones

905 Mwadi Mabika

Most personal fouls, season

136 Lisa Leslie, 1999134 Lisa Leslie, 2000

132 Lisa Leslie, 2000

Most personal fouls, game

6 by many

Disqualifications

Most disqualifications, career

42 Lisa Leslie

14 DeLisha Milton-Jones

8 Latasha Byears Mwadi Mabika

Highest percentage, games disqualified, career (Minimum 100 games)

11.6 Lisa Leslie (42/363)

4.5 Kristi Toliver (6/134)

4.1 DeLisha Milton-Jones (14/344)

Lowest percentage, games disqualified, career (Minimum 100 games)

0.00 Jantel Lavender (0/203)

Nicky McCrimmon (0/125)

Noelle Quinn (0/101)

0.8 Nikki Teasley (1/119)

1.9 Jessica Moore (2/106)

Most consecutive games without disqualification, career

203 Jantel Lavender, June 3, 2011-August 16, 2014

125 Nicky McCrimmon, May 31, 2000-August 25, 2003

117 Mwadi Mabika, July 31, 2003-August 4, 2007

Most disqualifications, season

7 Lisa Leslie, 2000

Lisa Leslie, 2002

5 Lisa Leslie, 2004

4 By many

Fewest minutes, disqualified, game

11 Lisa Leslie, vs. New York, July 1, 2008

13 Jessica Moore, vs. Detroit, June 7, 2006

14 Latasha Byears, vs. Phoenix, June 25, 2002

Lynn Pride, at Phoenix, August 8, 2003

Steals

Most steals, career

492 Lisa Leslie

440 DeLisha Milton-Jones

360 Mwadi Mabika

Highest average, steals per game, career

(Minimum 100 games)

1.50 Alana Beard (219/146)

1.42 Nneka Ogwumike (154/100) (221/156)

1.358 Candace Parker (311/229)

Most steals, season

Lisa Leslie, 2005

66 Alana Beard, 201259 Alana Beard, 2016

Highest average, steals per game, season (qualifiers)

2.00 Alana Beard, 2012 (66/33)

1.97 Lisa Leslie, 2005 (67/34)

1.81 Tamecka Dixon, 1997 (49/27)

Most steals, game

7 Armintie Herrington, at Washington, June 1, 2014 (3 ot)

6 Lisa Leslie, vs. Cleveland, July 12, 1998

Lisa Leslie, at Utah, August 1, 1998

Penny Toler, vs. Washington, August 3, 1998

Mwadi Mabika, at Detroit, July 2, 1999

Lisa Leslie, vs. Utah, July 30, 1999

Latasha Byears, at Portland, July 28, 2001

Lisa Leslie, at Indiana, June 25, 2004

Alana Beard, vs. Phoenix, September 18, 2012

Candace Parker, at Washington, June 1, 2014 (3 ot)

Nneka Ogwumike, vs. Chicago, July 1, 2014

Blocked Shots

Most blocked shots, career

822 Lisa Leslie

413 Candace Parker

245 DeLisha Milton-Jones

Highest average, blocked shots per game, career

(Minimum: 100 games)

2.26 Lisa Leslie (822/363)

1.80 Candace Parker (413/229)

0.82 Nneka Ogwumike (128/156)

Most blocked shots, season

98 Lisa Leslie, 2004

97 Lisa Leslie, 2008

90 Lisa Leslie, 2002

Highest average, blocked shots per game, season (qualifiers)

2.94 Lisa Leslie. 2008 (97/34)

2.90 Lisa Leslie, 2002 (90/31)

2.88 Lisa Leslie, 2004 (98/34)





Most blocked shots, game

10 Lisa Leslie, vs. Detroit, September 9, 2004 9 Candace Parker, vs. Tulsa, June 20, 2012

9 Candace Parker, vs. Tulsa, June 20, 20128 Lisa Leslie, vs. Sacramento, August 28, 2008

Lisa Leslie, vs. Minnesota, September 1, 2008

Turnovers

Most turnovers, career

1,193 Lisa Leslie

832 DeLisha Milton-Jones

547 Tamecka Dixon

Most turnovers, season

126 Lisa Leslie, 2006
 124 Kristi Toliver, 2012
 119 Lisa Leslie, 2008

Most turnovers, game

14 Kristi Toliver, vs. Tulsa, May 29, 2012

9 Nikki Teasley, vs. Phoenix, July 15, 2003 (2 ot)

Nikki Teasley, vs. Connecticut, June 14, 2004 (ot)

Lisa Leslie, at Houston, July 25, 2006 Lisa Leslie, at Chicago, June 3, 2008 (ot)

DeLisha Milton-Jones, at Minnesota, June 10, 2009

Betty Lennox, at Seattle, July 22, 2009 (3 ot)

8 By many







TEAM RECORDS (PLAYOFFS)

Scoring

Most points, playoff game

103 vs. Utah, August 24, 2002

101 at San Antonio, September 29, 2012

101 vs. Phoenix, August 13, 2000

Field Goals

Most field goals, playoff game

39 vs. Minnesota, October 14, 2016

38 vs. Utah, August 24, 2002

37 vs. Chicago, September 28, 2016

37 at San Antonio, September 29,2012

37 vs. Phoenix, September 23, 2009

37 vs. Sacramento, August 27, 2001

Field Goal Attempts

Most field-goal attempts, playoff game

78 vs. Phoenix, September 23, 200975 at Phoenix, September 21, 2013

vs. Minnesota, October 7, 2012

Three-Point Field Goals

Most three-point field goals, playoff game

11 vs. Utah, August 24, 2002

vs. Chicago, September 30, 2016

9 vs. Chicago, October 4, 2016

9 vs. Phoenix, August 13, 2000

Three-Point Field Goal Attempts

Most three-point field goal attempts, playoff game

at Chicago, October 2, 2016

25 vs. Houston, August 20, 2000

vs. Chicago, September 30, 2016

vs. Detroit, September 12, 2003

23 vs. Utah, August 24, 2002

vs. Sacramento, August 26, 2001

Free Throws Made

Most free throws made, playoff game

at Chicago, October 4, 2016

vs. San Antonio, September 27, 2012

vs. Seattle, September 16, 2009

vs. Phoenix, August 13, 2000

Free Throw Attempts

Most free throw attempts, playoff game

33 at Utah, August 22, 2002

33 vs. Phoenix, August 13, 2000

32 vs. San Antonio, September 27, 2012

Rebounds

Most rebounds, playoff game

vs. Sacramento, August 27, 2001

at Phoenix, September 25, 2009

42 at Chicago, October 2, 2016

Offensive Rebounds

Most offensive rebounds, playoff game

18 vs. Minnesota, October 7, 2012

17 at Seattle, September 18, 2009

17 at Seattle, August 18, 2006

Defensive Rebounds

Most defensive rebounds, playoff game

33 vs. Sacramento, August 27, 2001

31 vs. Houston, August 20, 2001

at Phoenix, September 26, 2009

30 at Seattle, August 15, 2002

Life Insurance Company



30



Most assists, playoff game

vs. Utah, August 24, 2002

27 vs. San Antonio, September 25, 2008

26 vs. Chicago, September 30, 2016

26 vs. Sacramento, September 7, 2003

Steals

Most steals, playoff game

vs. Minnesota, August 30, 2003 15 vs. Sacramento, August 24, 1999 vs. Sacramento, September 7, 2003

Blocks

Most blocks, playoff game

vs. Sacramento, August 27, 2001 11 vs. Sacramento, August 24, 1999 10 at Seattle, September 21, 2008 10 at Utah, August 22, 2002

10 vs. Charlotte, September 1, 2001

Turnovers

Most turnovers, playoff game

at Houston, August 17, 2000 25

21 vs. Sacramento, September 28, 2004

20 at Seattle, September 21, 2008 20 vs. Seattle, September 19, 2008 20

vs. Sacramento, August 26, 2001







INDIVIDUAL RECORDS (PLAYOFFS)

18

Scoring

Most points, playoff game

- Lisa Leslie, vs. Sacramento, August 27, 2001 33 Candace Parker, vs. Minnesota, October 7, 2012
- 32 Candace Parker, at San Antonio, September 29, 2012

Field Goals

Most field goals, playoff game

- Lisa Leslie, vs. Sacramento, August 27, 2001
- 14 Candace Parker, vs. Minnesota, October 7, 2012
- 13 Candace Parker, at Phoenix, September 21, 2013

Field Goal Attempts

Most field-goal attempts, playoff game

- Candace Parker, at Phoenix, September 21, 2013
- 23 Kristi Toliver, vs. Phoenix, September 23, 2013
- 22 Candace Parker, vs. Minnesota, October 20, 2016
- 22 Candace Parker, vs. Minnesota, October 7, 2012
- 22 Lisa Leslie, vs. Sacramento, August 27, 2001

Three-Point Field Goals

Most three-point field goals, playoff game

- Mwadi Mabika, at Houston, August 17, 2000
- 6 Mwadi Mabika, at Sacramento, August 24, 2006
- Kristi Toliver, vs. Minnesota, October 16, 2016 4
- 4 Chelsea Gray, vs. Minnesota, October 16, 2016
- Essence Carson, vs. Minnesota, October 14, 2016
- Kristi Toliver, at Chicago, October 4, 2016
- Kristi Toliver, vs. Chicago, September 30, 2016
- 4 Tina Thompson, vs. Phoenix, September 23, 2009
- Nikki Teasley, vs. Sacramento, September 28, 2004
- Mwadi Mabika, vs. Sacramento, September 26, 2004
- Mwadi Mabika, vs Sacramento, September 7, 2003
- Mwadi Mabika, vs. Phoenix, August 13, 2000

Three-Point Field Goal Attempts

Most three-point field goal attempts, playoff game

- Kristi Toliver, at Chicago, October 2, 2016
- Mwadi Mabika, at Houston, August 17, 2000 11
- 10 Mwadi Mabika, at Seattle, August 18, 2006
- 10 Nikki Teasley, vs. Detroit, September 12, 2003

Free Throws Made

Most free throws made, playoff game

- Candace Parker, at Chicago, October 4, 2016
- 10 Kristi Toliver, vs. Seattle, September 27, 2012
- Lisa Leslie, vs. Houston, August 20, 2001

Free Throw Attempts

Most free throw attempts, playoff game

- 15 Candace Parker, at Chicago, October 4, 2016
- 12 Lisa Leslie, vs. Houston, August 20, 2001
- 11 Candace Parker, vs. Chicago, September 30, 2016

Rebounds

Most rebounds, playoff game

- Candace Parker, at Phoenix, September 25, 2009
 - Lisa Leslie, vs. Houston, August 20, 2001
- Candace Parker, at San Antonio, September 27, 2008

Offensive Rebounds

Most offensive rebounds, playoff game

- Lisa Leslie, at Seattle, September 18, 2009
- Candace Parker, at San Antonio, September 27, 2008
- Lisa Leslie, vs. Sacramento, August 27, 2001

Defensive Rebounds

Most defensive rebounds, playoff game

- Candace Parker, at Phoenix, September 25, 2009
- 12 Lisa Leslie, vs. Houston, September 27, 2008
- 11 Candace Parker, at Chicago, October 2, 2016
- 11 Candace Parker, vs. Chicago, September 30, 2016
- Lisa Leslie, vs. Sacramento, September 28, 2004 11
- Lisa Leslie, at Detroit, September 14, 2003

Assists

Most assists, playoff game

- Nikki Teasley, vs. Detroit, September 12, 2003
- 11 Nikki Teasley, vs. New York, August 31, 2002
- 11 Nikki Teasley, at New York, August 29, 2002

Steals

Most steals, playoff game

- Tamecka Dlxon, vs. Minnesota, August 30,2003
- Mwadi Mabika, vs. Sacramento, August 24, 1999 6
- Kristi Toliver, at Chicago, October 4, 2016

Blocks

Most blocks, playoff game

- Lisa Leslie, at Utah, August 22, 2002
- Lisa Leslie, vs. Charlotte, September 1, 2001
 - Lisa Leslie, vs. Sacramento, August 27, 2001

Turnovers

Most turnovers, playoff game

- Lisa Leslie, vs. Seattle, September 19, 2008
- 7 Nneka Ogwumike, at Chicago, October 4, 2016
- 7 Kristi Toliver, at San Antonio, September 29, 2012
- Mwadi Mabika, at Minnesota, August 28, 2003





SPARKS LEADERBOARD

Gam	es Played		Field	d Goals Attempted		
1.	Lisa Leslie	363	1.	Lisa Leslie	4961	
2.	DeLisha Milton-Jones	344	2.	DeLisha Milton-Jones	3290	
3.	Mwadi Mabika	319	3.	Mwadi Mabika	3159	
4.	Tamecka Dixon	263	4.	Candace Parker	3125	
5 .	Candace Parker	229	5.	Tamecka Dixon	2451	
ŝ.	Kristi Toliver	222	6.	Kristi Toliver	2193	
7 .	Jantel Lavender	205	7.	Nneka Ogwumike	15/11	
3.	Nneka Ogwumike	156	8.	Jantel Lavender	1566	
).	Alana Beard	146	9.	Tina Thompson	1150	
Ο.	Christi Thomas	144	10.	Alana Beard	1070	
Games Started			Field Goal Percentage (Min. 400 Made			
	Lisa Leslie	361	1.	Nneka Ogwumike	.5 64	
<u>2</u> .	DeLisha Milton-Jones	331	2	Jantel Lavender	.520	
3.	Mwadi Mabika	270	3 .	Candace Parker	485	
4.	Tamecka Dixon	221	4.	Lisa Leslie	.470	
<u>5</u> .	Candace Parker	226	5.	DeLisha Milton-Jones	.459	
5.	Kristi Toliver	170	6 .	Alana Beard	453	
7.	Nneka Ogwumike	156	7.	Kristi Toliver	.449	
3	Alana Beard	143	8.	Tamecka Dixon	.427	
9.	Nikki Teasley	119	9.	Tina Thompson	.409	
Ю.	Tina Thompson	100	10.	Mwadi Mabika	.387	
Minu	Minutes Played			Three-Point Field Goals Made		
l.	Lisa Leslie	11634	1.	Mwadi Mabika	398	
2.	DeLisha Milton-Jones	10384			376	
3.	Mwadi Mabika	8606	3.	Nikki Teasley	207	
1.	Tamecka Dixon	7315	4.	DeLisha Milton-Jones	202	
3.	Candace Parker	7510	5.	Tina Thompson	152	
5.	Kristi Toliver	6242	6 .	Candace Parker	133	
7.	Nneka Ogwumike	4536	7.	Lisa Leslie	122	
3.	Jantel Lavender	4313	8.	Tamecka Dixon	112	
)	Alana Beard	3995	9.	Ukari Figgs	97	
Ο.	Nikki Teasley	3727	10.	Sidney Spencer	85	
Field Goals Made				ee-Point Field Goals Att		
	Lisa Leslie	2332	1.	Mwadi Mabika	1209	
2	Candace Parker	1517	2.	Kristi Toliver	936	
3.	DeLisha Milton-Jones	1509	3.	DeLisha Milton-Jones	597	
4.	Mwadi Mabika	1224	4.	Nikki Teasley	524	
5.	Tamecka Dixon	1047	5.	Tina Thompson	430	
<u>5</u> .	Kristi Toliver	985	8 .	Candace Parker	414	
7-	Nneka Ogwumike	965	6.	Lisa Leslie	386	
<u>.</u>	Jantel Lavender	815	7.	Tamecka Dixon	352	
9.	Alana Beard	490	9.	Ukari Figgs	246	
10.	Tina Thompson	470	10.	Noelle Quinn	222	





עווט	A STATE OF THE PARTY OF THE PAR				11/1/2
	e-Point Field Goal Perc	entage	Offe	ensive Rebounds	
	100 made)		1.	Lisa Leslie	882
1.	Kristi Toliver	.402	2.	DeLisha Milton-Jones	597
1. 2.	Nikki Teasley	.395	3.	Candace Parker	391
2. 3.	<u> </u>	.353	4	Nneka Ogwumike	334
	Tina Thompson	.338	5.	Mwadi Mabika	306
4.	DeLisha Milton-Jones		6 .	Jantel Lavender	305
5.	Candace Parker	.333	7.	Tamecka Dixon	220
6.	Mwadi Mabika	.329	8.	Christi Thomas	190
7.	Tamecka Dixon	.318	9.	Tina Thompson	159
8.	Lisa Leslie	.316	10.	Latasha Byears	157
Free	Throws Made				
1.	Lisa Leslie	1477	Def	ensive Rebounds	
2.	Candace Parker	329	1.	Lisa Leslie	2425
3.	DeLisha Milton-Jones	798	2. 3.	Candace Parker	1627
3. 4.	Mwadi Mabika	634	3.	DeLisha Milton-Jones	1285
4 . 5.	Tamecka Dixon	568	4.	Mwadi Mabika	984
6 .	Nneka Ogwumike	554	5.	Nneka Ogwumike	821
7.	Kristi Toliver	479	6	Jantel Lavender	704
/. <mark>8₃</mark>	Jantel Lavender	241	7.	Tamecka Dixon	568
9.	Tina Thompson	235	8.	Kristi Toliver	419
9. 10.	Chamique Holdsclaw	217	9.	Tina Thompson	402
10.	Chamique Holdsclaw	217	10.	Christi Thomas	396
Free	Throws Attempted				
1.	Lisa Leslie	2125		al Rebounds	
<u>2</u>	Candace Parker	1097	1.	Lisa Leslie	3307
3.	DeLisha Milton-Jones	1010	2. 3.	Candace Parker	2018
4.	Mwadi Mabika	791		DeLisha Milton-Jones	1882
5.	Tamecka Dixon	709	4.	Mwadi Mabika	1290
6.	Nneka Ogwumike	666	5.	Nneka Ogwumike	1205
7.	Kristi Toliver	547	6 .	Jantel Lavender	1009
8.	Jantel Lavender	299	7.	Tamecka Dixon	788
9.	Tina Thompson	273	8.	Christi Thomas	586
10.	Chamique Holdsclaw	264	9.	Tina Thompson	561
10.	chamique Holaselaw		10.	Kristi Tolliver	539
Free	Throw Percentage (Mi	n. 200	Acci		
made			Ass		074
1.	Kristi Toliver	.876	1. 2.	Lisa Leslie	874
2.	Tina Thompson	.861	24	Candace Parker	867
Z. 3	Nneka Ogwumike	.8 352	3.	Tamecka Dixon	769
4.	Chamique Holdsclaw	.822	4.	Mwadi Mabika	761 75.5
5.	Nikki Teasley	.821	5. 6.	Kristi Toliver	755
5. 6 .	Jantel Levender	.821 .806		DeLisha Milton-Jones	683
% 7.	Mwadi Mabika	.802	7.	Nikki Teasley	631
7. 8.	Tamecka Dixon	.802 .801	8.	Ticha Penicheiro	382
8. 9.	DeLisha Milton-Jones	.790	9.	Penny Toler	352
9. 10.	Candace Parker	.790 .756	10.	Alana Beard	307
	Callicios Lativel	1 / 3 0			





Steals

1.	Lisa Leslie	492
2.	DeLisha Milton-Jones	440
3.	Mwadi Mabika	360
4	Candace Parker	311
5.	Tamecka Dixon	280
6 .	Nneka Ogwumike	221
7 .	Alana Beard	219
8.	Kristi Toliver	208
9.	Nikki Teasley	130
10.	Tina Thompson	103

Turnovers

1.	Lisa Leslie	1193
2.	DeLisha Milton-Jones	832
3 .	Candace Parker	593
4.	Tamecka Dixon	547
5.	Mwadi Mabika	525
6.	Kristi Toliver	459
7.	Nikki Teasley	326
8.	Nneka Ogwumike	289
9.	Jantel Lavender	231
10.	Penny Toler	248

Personal Fouls

ai i Gais	
Lisa Leslie	1397
DeLisha Milton-Jones	1125
Mwadi Mabika	905
Tamecka Dixon	639
Kristi Toliver	480
Candace Parker	460
Nneka Ogwumike	451
Christi Thomas	414
Alana Beard	37 6
Jantel Lavender	320
	DeLisha Milton-Jones Mwadi Mabika Tamecka Dixon Kristi Toliver Candase Parker Nneka Ogwumike Christi Thomas Alana Beard

Points

1.	Lisa Leslie	6263
2.	DeLisha Milton-Jones	4018
3 .	Candace Parker	4001
4.	Mwadi Mabika	3480
5.	Kristi Toliver	2825
6.	Tamecka Dixon	2774
7 .	Nneka Ogwumike	25 07
8.	Jantel Lavender	1875
9.	Tina Thompson	1327
10.	Alana Beard	1204



PLAYOFFS



LOS ANGELES SPARKS



2017 MEDIA GUIDE



WNBA TEAM INDEX (PLAYOFFS)

*	-	Defunct	franchise	
_	_			_

WNBA Championships	
Houston Comets*	4
Tulsa Shock/Detroit Shock/Dallas Wings	3
Los Angeles Sparks	3
Minnesota Lynx	3
Phoenix Mercury	2
Seattle Storm	2
Indiana Fever	1
Sacramento Monarchs	1

Playoff Appearances

,	_
Los Angeles Sparks	13
New York Liberty	14
Indiana Fever	13
Seattle Storm	12
Phoenix Mercury	11
Orlando Miracle/Connecticut Sun	9
Detroit Shock/Tulsa Shock/Dallas Wings	9
Washington Mystics	9
Utah Starzz/San Antonio Silver Stars/San Antonio Stars	9
Houston Comets*	9
Sacramento Monarchs*	9
Minnesota Lynx	8
Atlanta Dream	7
Charlotte Sting*	6
Cleveland Rockers*	4
Chicago Sky	4
Miami Sol*	1
Portland Fire*	0

Games

Los Angeles Sparks	75
Indiana Fever	68
New York Liberty	62
Phoenix Mercury	61
Minnesota Lynx	52
Detroit Shock/Tulsa Shock/Dallas Wings	52
Sacramento Monarchs*	43
Orlando Miracle/Connecticut Sun	41
Seattle Storm	41
Houston Comets*	34
Utah Starzz/San Antonio Silver Stars/San Antonio Stars	33
Atlanta Dream	33
Washington Mystics	25
Charlotte Sting*	19
Chicago Sky	19
Cleveland Rockers*	15
Miami Sol*	3
Portland Fire*	0

Wins

Los Angeles Sparks	40
Minnesota Lynx	35
Indiana Fever	35
Phoenix Mercury	35
Detroit Shock/Tulsa Shock/Dallas Wings	30
New York Liberty	27
Sacramento Monarchs*	24
Orlando Miracle/Connecticut Sun	21
Houston Comets*	20
Seattle Storm	19
Atlanta Dream	15
Utah Starzz/San Antonio Silver Stars/San Antonio Stars	10
Chicago Sky	7
Washington Mystics	7
Charlotte Sting*	6
Cleveland Rockers*	6
Miami Sol*	1
Portland Fire*	0

Losses

New York Liberty	_ 35
Los Angeles Sparks	3
Indiana Fever	33
Phoenix Mercury	26
Utah Starzz/San Antonio Silver Stars/San Antonio Stars	23
Detroit Shock/Tulsa Shock/Dallas Wings	22
Seattle Storm	22
Orlando Miracle/Connecticut Sun	20
Sacramento Monarchs*	19
Washington Mystics	18
Atlanta Dream	18
Minnesota Lynx	17
Houston Comets*	14
Charlotte Sting*	13
Chicago Sky	12
Cleveland Rockers*	9
Miami Sol*	2
Portland Fire*	\cap

Life Incomes Comments







Charlotte Sting (2-0)

8/30/01	@Cha	W	75-66	1-0
9/1/01	Cha	W	82-54	2-0



Detroit Shock/Tusla Shock/ Dallas Wings (1-2)

9/12/03	Det	W	75-63	1-0
9/14/03	@Det	L	61-62	1-1
9/16/03	@Det	L	78-83	1-2

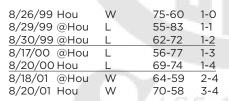


Chicago Sky (3-1)

9/28/16	Chi	W	95-75	1-0
9/30/16		W	99-84	2-0
10/2/16	@Chi	L	66-70	2-1
10/4/16	@Chi	W	95-75	3-1



Houston Comets (3-4)





Minnesota Lynx (6-7)

8/28/03	@Min	L	72-74	0-1
8/30/03	Min	W	80-69	1-1
9/1/03	Min	W	74-64	2-1
10/4/12	@Min	L	77-94	2-2
10/7/12	Min	L	79-80	2-3
9/18/15	Min	L	65-67	2-4
9/20/15	Min	W	81-71	3-4
9/22/15	Min	L	80-91	3-5
10/9/16	@Min	W	78-76	4-5
10/11/16	@Min	L	60-79	4-6
10/14/16	Min	W	92-75	5-6
10/16/16	Min	L	79-85	5-7
10/20/16	@Min	W	77-76	6-7



New York Liberty (2-0)

8/29/02 @NY	W	71-63	1-0
8/31/02 NY	W	69-66	2-0



Phoenix Mercury (4-6)

W	86-71	1-0
W	101-76	2-0
L	94-103	2-1
W	87-76	3-1
L	74-85	3-2
L	75-86	3-3
W	82-73	4-3
L	77-78	4-4
L	72-75	4-5
L	68-93	4-6
	W L W L L	W 101-76 L 94-103 W 87-76 L 74-85 L 75-86 W 82-73 L 77-78 L 72-75



Sacramento Monarchs (6-8)

8/24/99	Sac	W	71-58	1-0
8/24/01	@Sac	W	74-73	2-0
8/26/01	Sac	L	60-80	2-1
8/27/01	@Sac	W	93-62	3-1
9/5/03	@Sac	L	69-77	3-2
9/7/03	Sac	W	79-54	4-2
9/8/03	Sac	W	66-63	5-2
9/24/04	@Sac	L	52-72	5-3
9/26/04	Sac	W	71-57	6-3
9/28/04	Sac	L	58-73	6-4
8/31/05	Sac	L	72-75	6-5
9/2/05	@Sac	L	63-81	6-6
8/24/06	@Sac	L	61-64	6-7
8/26/06	Sac	L	58-72	6-8



NUELES

Utah Starzz/ San Antonio Silver Stars/ San Antonio Stars (5-2)

8/22/02 @Uta	W	75-67	1-0
8/24/02 Uta	W	103-77	2-0
9/25/08 SA	W	85-70	3-0
9/27/08 @SA	L	66-67	3-1
9/28/08 @SA	L	72-76	3-2
9/27/12 SA	W	93-86	4-2
9/29/12 @SA	W	101-94	5-2



Seattle Storm (8-5)

8/15/02	@Sea	W	78-61	1-0
8/17/02		W	69-59	2-0
8/18/06	@Sea	L	72-84	2-1
8/20/06	Sea	W	78-70	3-1
8/22/06	Sea	W	68-63	4-1
9/19/08	Sea	W	77-69	5-1
9/21/08	@Sea	L	50-64	5-2
9/23/08	@Sea	W	71-64	6-2
9/16/09	Sea	W	70-63	7-2
9/18/09	@Sea	L	74-75	7-3
9/20/09	@Sea	W	75-64	8-3
8/25/10	@Sea	L	66-79	8-4
8/28/10	Sea	L	66-81	8-5





YEAR-BY-YEAR (PLAYOFFS)

2016 WNBA Semi-Finals vs. Chicago Sky; (Won 3-1)

Date	Opp.	W/L	High Scoring	High Rebounds	High Assists	Opp. Scoring	Atten.
9/28/16	Chi	W, 95-75	Parker - 30	Ogwumike - 10	Ogwumike - 6	Faulkner - 13	3,894
9/30/16	Chi	W, 99-84	Parker, Lavender - 20	Parker - 12	Parker - 8	Dos Santos - 15	7,855
10/2/16	@Chi	L, 66-70	Ogwumike - 22	Parker - 15	Parker - 6	Vandersloot - 17	5,018
10/4/19	@Chi	W, 95-75	Parker - 29	Ogwumike - 9	Gray - 7	Pondexter - 19	3,841

WNBA Finals vs. Minnesota Lynx; (Won 3-2) WNBA CHAMPSIONS

Date	Opp.	W/L	High Scoring	High Rebounds	High Assists	Opp. Scoring	Atten.
10/9/16	@Min	W, 78-76	Ogwumike, Toilver - 19	Ogwumike, Parker - 9	Gray - 4	Moore, Augustus - 18	12,113 (sellout)
10/11/16	@Min	L, 60-79	Ogwumike - 14	Ogwumike - 12	Ogwumike, Beard - 5	Moore - 21	12,832 (sellout)
10/14/16	Min	W, 92-75	Parker - 24	Ogwumike, Parker - 9	Beard - 7	Brunson, Fowles - 14	8,093
10/16/16	Min	L, 79-85	Gray - 20	Ogwumike - 8	Beard - 4	Moore - 31	12,885
10/20/16	@Min	W, 77-76	Parker - 28	Ogwumike, Parker	Beard - 6	Moore - 23	19,423(sellout)

Two Rounds, Nine Games Played; 6-3

Player	G	GS	MPG	FG%	3p%	FT%	OFF	DEF	тот	APG	SPG	BPG	то	PF	PPG
Candace Parker	9	9	33.0	.469	.313	.778	2.0	6.7	8.7	3.2	1.7	1.9	2.7	2.1	19.3
Nneka Ogwumike	9	9	31.3	.625	.222	.763	3.1	6.2	9.3	2.6	2.0	1.1	2.9	4.2	17.9
Kristi Toliver	9	9	32.2	.405	.414	.852	0.2	1.8	2.0	3.0	1.4	0.1	1.4	2.3	12.8
Chelsea Gray	9	0	22.1	.406	.391	.833	0.2	1.4	1.7	2.8	1.1	0.0	2.4	1.8	9.0
Alana Beard	9	9	31.1	.456	.500	.778	1.2	2.6	3.8	3.7	1.1	0.4	1.2	2.6	8.0
Jantel Lavender	9	0	15.6	.607	0.00	0.00	0.8	1.6	2.3	1.0	0.0	0.1	0.2	1.4	7.6
Essence Carson	9	9	25.2	.333	.258	.500	0.8	1.6	2.3	1.2	0.4	0.1	1.2	1.8	6.7
Ann Wauters	2	0	2.5	.500	0.00	0.00	0.5	0.5	1.0	0.0	0.0	0.5	0.5	1.0	1.0
Jelena Dubljevic	2	0	3.0	.500	0.00	0.00	0.0	0.0	0.0	0.0	0.0	0.0	0.0	0.0	1.0
Ana Dabovic	6	0	8.0	.071	.143	1.00	0.3	0.0	0.3	2.0	0.2	0.0	0.7	1.2	0.8
Sandrine Gruda	6	0	2.8	0.00	0.00	.500	0.5	0.3	8.0	0.0	0.2	0.0	0.2	0.5	0.2
Evgenila Belyakova	3	0	2.7	0.00	0.00	0.00	0.0	0.3	0.3	0.0	0.0	0.3	0.7	0.3	0.0
Team Averages	9	45	200	.465	.337	.788	9.0	22.2	31.2	18.8	8.0	4.0	13.7	17.7	82.3
Opponents	9	45	200	.445	.233	.825	10.6	23.4	34.0	19.0	8.2	3.4	13.8	17.4	77.2

Life Insurance Company





2015 Conference Semi-Finals vs. Minnesota Lynx; (Lost 1-2)

Date	Opp.	W/L	High Scoring	High Rebounds	High Assists	Opp. Scoring	Atten.
9/18/15	@ Min	L, 65-67	Parker - 16	Parker - 9	Parker - 4	Moore - 33	8,333
9/20/15	Min	W, 81-71	Parker - 25	Parker - 10	Dabovic - 7	Moore - 27	3,112
9/22/15	@ Min	L, 80-91	Parker - 28	Parker - 13	2 Tied - 4	Moore - 20	9,014

One Round, Two Games Played; 1-2

Player	G	GS	MPG	FG%	3p%	FT%	OFF	DEF	тот	APG	SPG	BPG	то	PF	PPG
Candace Parker	3	3	38.3	.418	.389	.842	2.0	8.7	10.7	4.7	2.33	1.33	3.67	2.00	23.0
Nneka Ogwumike	3	3	30.4	.600	.000	.833	2.0	2.3	4.3	2.0	1.00	0.33	2.33	3.67	11.7
Ana Dabovic	3	0	19.4	.500	.714	.714	0.3	1.3	1.7	3.7	0.33	0.00	0.33	4.33	11.7
Jantel Lavender	3	3	34.3	.577	1.000	.600	2.3	4.3	6.7	1.0	0.67	0.33	1.67	1.67	11.3
Kristi Toliver	3	3	29.3	.367	.385	.750	0.3	1.3	2.7	3.0	1.00	0.00	2.00	2.00	10.0
Alana Beard	3	3	35.0	.333	.000	.750	1.7	2.7	4.3	1.7	1.67	0.67	3.33	3.33	6.3
Temeka Johnson	3	0	12.1	.250	.000	.000	0.0	2.0	2.0	1.7	0.67	0.00	1.33	1.33	1.3
Farhiya Abdi	DI	NP													
Crystal Bradford	DI	NP													
Jennifer Hamson	DI	NP													
Michelle Snow	DI	NP													
Erin Philips	DI	NP													
Team Averages	3	15	200	.447	.400	.741	8.7	22.7	39.0	17.7	7.67	2.67	14.00	18.67	75.3
Opponents	3	15	200	.434	.314	.818	10.0	23.7	40.0	16.7	9.00	4.33	12.67	18.33	75.3

2014 Conference Semi-Finals vs. Phoenix Mercury; (Lost 0-2)

Date	Opp.	W/L	High Scoring	High Rebounds	High Assists	Opp. Scoring	Atten.
8/22/14	@ Pho	L, 72-75	Parker - 22	2 Tied - 7	2 Tied - 4	Taurasi - 34	11,591
8/24/14	Pho	L, 68-93	Parker - 21	Ogwumike - 6	Toliver - 9	Griner - 21	7,449

One Round, Two Games Played; 0-2

Player	G	GS	MPG	FG%	3p%	FT%	OFF	DEF	TOT	APG	SPG	BPG	то	PF	PPG
Candace Parker	2	2	36.3	.543	.250	.444	0.5	5.5	6.0	3.5	1.50	2.50	4.50	3.00	21.5
Nneka Ogwumike	2	2	29.9	.667	.000	1.000	1.0	5.0	6.0	1.0	0.50	0.00	3.00	3.00	13.0
Kristi Toliver	2	2	32.3	.409	.111	.667	0.0	1.5	1.5	6.5	0.50	0.00	2.00	4.00	10.5
Alana Beard	2	2	23.9	.375	.000	.000	1.0	3.5	4.5	1.0	1.00	0.00	0.00	4.00	6.0
Jantel Lavender	2	2	20.4	.429	.000	.000	2.0	2.5	4.5	1.5	0.50	0.00	0.50	2.50	6.0
Sandrine Gruda	2	0	22.1	.333	.000	.167	1.5	3.0	4.5	1.0	0.50	2.00	1.00	1.00	5.5
Lindsey Harding	2	0	9.8	.500	.000	.667	0.0	0.5	0.5	2.0	1.00	0.00	0.00	0.00	4.0
Armintie Herrington	2	0	14.6	.667	.000	1.000	0.5	0.5	1.0	1.0	1.00	0.50	2.00	1.50	2.5
Farhiya Abdi	1	0	4.1	1.000	.000	.000	0.0	0.0	0.0	0.0	0.00	1.00	0.00	0.00	2.0
Nikki Greene	1	0	3.0	.000	.000	.000	0.0	1.0	1.0	0.0	0.00	0.00	0.00	1.00	0.0
Candice Wiggins	2	0	7.3	.000	.000	.000	0.0	0.5	0.5	0.0	0.50	0.00	0.00	1.00	0.0
Team Averages	2	10	200	.469	.111	.533	6.5	23.0	29.5	17.5	7.00	5.50	14.50	20.50	70.0
Opponents	2	10	200	.477	.364	.865	4.5	25.5	30.0	16.5	8.00	3.50	13.00	17.00	84.0





2013 Conference Semi-Finals vs. Phoenix Mercury; (Lost 1-2)

Date	Opp.	W/L	High Scoring	High Rebounds	High Assists	Opp. Scoring	Atten.
9/19/13	Pho	L, 75-86	Parker - 28	Ogwumike - 14	Harding - 5	Taurasi - 30	8,500
9/21/13	@ Pho	W, 82-73	Parker - 31	2 Tied - 11	Harding - 4	Taurasi - 20	11,110
9/23/13	Pho	L, 77-78	Toliver - 22	Ogwumike - 10	2 Tied - 3	Dupree - 22	9,321

One Round, Three Games Played; 1-2

Player	G	GS	MPG	FG%	3p%	FT%	OFF	DEF	TOT	APG	SPG	BPG	то	PF	PPG
Candace Parker	3	3	37.2	.542	.000	.684	3.0	5.7	8.7	1.3	1.00	1.00	2.00	1.70	25.7
Nneka Ogwumike	3	3	30.2	.419	.000	.909	4.0	7.7	11.7	1.0	0.67	0.00	2.00	3.30	12.0
Lindsey Harding	3	3	32.9	.333	.000	.765	1.0	2.0	3.0	3.3	0.33	0.00	2.33	2.00	11.7
Kristi Toliver	3	3	30.4	.289	.063	1.000	1.7	2.3	4.0	3.0	2.00	0.33	1.67	2.70	10.7
Alana Beard	3	3	30.9	.407	.000	1.000	1.7	2.7	4.3	0.3	1.00	0.67	1.67	2.00	9.0
Jantel Lavender	3	0	11.6	.714	.000	.500	1.0	1.3	2.3	0.0	0.00	0.00	0.00	1.30	3.7
Marissa Coleman	3	0	16.8	.273	.000	.667	0.3	1.0	1.3	1.0	1.33	0.33	1.67	0.30	3.3
Jenna O'Hea	2	0	11.9	.333	.250	.500	0.0	1.0	1.0	1.0	0.50	0.00	1.00	1.00	3.0
A'dia Mathies	1	0	3.2	.000	.000	.000	0.0	0.0	0.0	0.0	0.00	0.00	0.00	1.00	0.0
Ebony Hoffman	1	0	3.0	.000	.000	.000	0.0	0.0	0.0	0.0	0.00	0.00	1.00	1.00	0.0
Team Averages	3	15	200	.411	.054	.776	12.7	23.3	36.0	10.7	6.7	2.3	12.3	14.7	78.0
Opponents	3	15	200	.468	.195	.796	8.7	22.7	31.3	18.0	6.0	3.0	13.0	19.7	79.0

2012 Conference Semi-Finals vs. San Antonio Silver Stars; (Won 2-0)

Date	Opp.	W/L	High Scoring	High Rebounds	High Assists	Opp. Scoring	Atten.
9/27/12	SA	W, 93-86	Toliver - 29	Parker - 9	Beard - 3	Hammon - 19	5,013
9/29/12	@ SA	W, 101-94	Parker - 32	Parker - 9	Parker - 6	Young - 28	5,293

Conference Finals vs. Minnesota Lynx; (Lost 0-2)

Date	Opp.	W/L	High Scoring	High Rebounds	High Assists	Opp. Scoring	Atten.
10/4/12	@ Min	L, 77-94	Parker - 25	Parker - 11	Parker - 4	Moore - 20	8,513
10/7/12	Min	L, 79-80	Parker - 33	Parker - 15	Beard - 7	Augustus - 21	10,791

Two Rounds, Four Games Played; 2-2

Player	G	GS	MPG	FG%	3p%	FT%	OFF	DEF	TOT	APG	SPG	BPG	ТО	PF	PPG
Candace Parker	4	4	36.0	.573	.500	.875	3.0	8.0	11.0	4.3	1.00	1.75	2.00	1.50	28.8
Kristi Toliver	4	4	34.3	.527	.417	.850	0.5	2.5	3.0	1.8	0.75	0.25	3.75	2.00	20.0
Alana Beard	4	4	34.0	.491	.000	.588	0.3	2.0	2.3	3.5	1.75	0.25	2.50	2.80	16.5
Nneka Ogwumike	4	4	25.8	.552	.000	.400	1.8	3.5	5.3	0.5	1.00	0.75	1.25	3.50	9.0
DeLisha Milton-Jones	4	4	25.3	.375	.500	.778	2.5	1.0	3.5	1.8	1.00	0.50	2.25	2.30	5.5
Jenna O'Hea	4	0	17.8	.250	.200	1.000	0.3	1.5	1.8	1.3	0.25	0.00	1.25	1.80	2.3
Nicky Anosike	3	0	6.3	.375	.000	.500	0.7	1.0	1.7	0.7	0.33	0.00	1.00	0.70	2.3
Marissa Coleman	4	0	7.8	.333	.333	1.000	0.3	0.5	8.0	0.3	0.25	0.00	0.00	0.50	2.0
Jantel Lavender	4	0	10.0	.750	.000	.500	8.0	1.5	2.3	0.5	0.00	0.00	0.75	1.00	1.8
April Sykes	1	0	7.0	.000	.000	.000	1.0	1.0	2.0	0.0	0.00	0.00	0.00	0.00	0.0
Ebony Hoffman	2	0	5.0	.000	.000	.000	0.0	0.5	0.5	0.0	0.00	0.00	0.50	0.00	0.0
Team Averages	4	20	200.0	.508	.358	.744	10.0	21.8	31.8	14.3	6.2	3.5	14.8	15.8	87.5
Opponents	4	20	200.0	.467	.361	.863	12.3	17.8	30.0	19.0	8.5	2.0	11.5	18.3	88.5





2010 Conference Semi-Finals vs. Seattle Storm; (Lost 0-2)

Date	Opp.	W/L	High Scoring	High Rebounds	High Assists	Opp. Scoring	Atten.
8/25/10	@ Sea	L, 66-79	Ferdinand-Harris - 18	Milton-Jones - 8	Toliver - 5	Cash - 20	10,589
8/28/10	Sea	L, 66-81	Thompson - 18	Milton-Jones - 9	Thompson - 5	Jackson - 24	8,326

One Round, Two Games Played; 0-2

Player	G	GS	MPG	FG%	3p%	FT%	OFF	DEF	тот	APG	SPG	BPG	то	PF	PPG
Tina Thompson	2	2	39.0	.333	.286	1.000	1.0	5.0	6.0	3.0	1.50	2.00	1.50	1.50	17.0
Marie Ferdinand-Harris	2	2	32.5	.391	.429	1.000	1.0	1.0	2.0	0.5	1.50	0.00	1.00	3.00	12.5
DeLisha Milton-Jones	2	2	35.5	.360	1.000	.500	4.5	4.0	8.5	1.0	0.50	0.50	2.50	4.00	10.5
Noelle Quinn	2	2	34.0	.368	.500	1.000	0.5	3.5	4.0	0.5	1.00	0.00	1.50	3.50	9.5
Kristi Toliver	2	0	22.5	.545	.600	1.000	0.0	0.0	0.0	4.0	0.50	0.00	3.00	0.50	8.0
Ticha Penicheiro	2	2	29.5	.455	.000	1.000	1.0	1.5	2.5	2.5	2.50	0.00	3.00	0.50	6.0
Lindsay Wisdom-Hylton	2	0	6.0	.667	.000	.500	0.5	2.0	2.5	0.0	0.00	0.00	0.00	0.50	2.5
Andrea Riley	1	0	2.0	.000	.000	.000	0.0	1.0	1.0	0.0	0.00	0.00	0.00	0.00	0.0
Team Averages	2	10	200.0	.390	.444	.889	8.5	17.5	26.0	11.5	7.5	2.5	13.5	13.5	66.0
Opponents	2	10	200.0	.517	.500	.808	7.0	25.5	32.5	21.0	6.0	3.5	15.5	15.0	80.0

2009 Conference Semi-Finals vs. Seattle Storm; (Won 2-1)

Date	Opp.	W/L	High Scoring	High Rebounds	High Assists	Opp. Scoring	Atten.
9/16/09	Sea	W, 70-63	Thompson - 16	2 Tied - 10	Harrower - 5	Cash - 24	7,919
9/18/09	@ Sea	L, 74-75	Lennox - 17	Leslie - 14	Quinn - 5	Cash - 18	8,854
9/20/09	@Sea	W, 75-64	Parker - 22	Milton - Jones - 9	Quinn - 7	Cash - 21	8,159

Conference Finals Vs. Phoenix Mercury; (Lost 1-2)

Date	Opp.	W/L	High Scoring	High Rebounds	High Assists	Opp. Scoring	Atten.
9/23/09	Pho	L, 94-103	Parker - 28	Parker - 10	Thompson - 5	Taurasi - 28	6,389
9/25/09	@ Pho	W, 87-76	Parker - 24	Parker - 18	Quinn - 4	Taurasi - 25	7,628
9/26/09	@ Pho	L, 74-85	Leslie - 22	Thompson - 11	2 Tied - 3	Taurasi - 21	7,226

Two Rounds, Six Games Played; 3-3

Player	G	GS	MPG	FG%	3p%	FT%	OFF	DEF	TOT	APG	SPG	BPG	TO	PF	PPG
Candace Parker	6	6	35.2	.535	.250	.705	3.5	7.2	10.7	1.7	0.83	1.83	1.67	3.80	18.0
Lisa Leslie	6	6	34.7	.452	.000	.615	3.2	6.0	9.2	2.0	1.33	1.50	2.17	4.30	16.7
Tina Thompson	6	6	36.3	.378	.462	.958	2.7	4.3	7.0	2.8	0.83	0.67	2.50	2.70	15.2
Betty Lennox	6	0	21.3	.414	.440	1.000	0.3	2.7	3.0	1.5	0.83	0.00	1.83	1.80	12.3
DeLisha Milton-Jones	6	6	31.7	.351	.308	.625	2.7	3.2	5.8	2.5	1.67	0.17	2.17	2.30	9.0
Noelle Quinn	6	4	26.3	.263	.100	1.000	8.0	2.3	3.2	3.8	1.17	0.50	3.17	1.70	4.8
Kristi Harrower	5	2	11.8	.500	.333	.000	0.0	0.2	0.2	2.2	0.40	0.00	0.80	0.20	2.6
Marie Ferdinand-Harris	2	0	7.0	.250	.500	1.000	0.5	0.5	1.0	0.0	0.50	0.00	0.00	1.00	2.5
Vanessa Hayden	1	0	2.0	.000	.000	.000	0.0	0.0	0.0	0.0	0.00	0.00	0.00	0.00	0.0
Shannon Bobbitt	3	0	3.7	.000	.000	.000	0.0	0.3	0.3	0.0	0.00	0.00	0.33	1.00	0.0
Lindsay Wisdom-Hylton	2	0	1.5	.000	.000	.000	0.0	0.5	0.5	0.5	0.00	0.00	0.00	0.00	0.0
Team Averages	6	30	200.0	.410	.365	.764	13.3	26.3	39.7	16.3	7.2	4.7	14.7	17.7	79.0
Opponents	6	30	200.0	.413	.374	.831	6.3	20.3	26.7	15.7	7.8	3.5	13.3	23.8	77.7





2008 Conference Semi-Finals vs. Seattle Storm; (Won 2-1)

Date	Opp.	W/L	High Scoring	High Rebounds	High Assists	Opp. Scoring	Atten.
9/19/08	Sea	W, 77-69	3 Tied- 11	Leslie - 11	Parker - 7	Bird - 23	9,601
9/21/08	@ Sea	L, 50-64	2 Tied - 11	Leslie - 11	2 Tied - 3	Bird - 20	8,230
9/23/08	@ Sea	W, 71-64	Parker - 20	Milton-Jones - 8	Parker - 4	Wright - 20	7,805

Conference Finals vs. San Antonio Silver Stars; (Lost 1-2)

Date	Opp.	W/L	High Scoring	High Rebounds	High Assists	Opp. Scoring	Atten.
9/25/08	SA	W, 85-70	Leslie -22	Parker - 12	Johnson - 8	Wauters - 18	7,102
9/27/08	@ SA	L, 66-67	Parker - 19	Parker - 17	Bobbitt - 4	Young - 21	7,715
9/28/08	@ SA	L, 72-76	2 Tied - 16	Milton-Jones - 10	Parker - 5	Hammon - 35	7,111

Two Rounds, Six Games Played; 3-3

Player	G	GS	MPG	FG%	3 p%	FT%	OFF	DEF	TOT	APG	SPG	BPG	TO	PF	PPG
Candace Parker	6	6	36.5	.459	.000	.759	3.3	6.5	9.8	3.8	1.50	2.17	2.83	2.70	15.0
Lisa Leslie	6	6	32.0	.516	.500	.625	2.0	6.8	8.8	2.2	1.17	2.83	4.33	4.80	13.8
DeLisha Milton-Jones	6	6	34.3	.407	.357	.733	2.3	3.7	6.0	1.8	1.33	0.67	2.17	3.80	10.7
Temeka Johnson	6	0	19.2	.455	.286	.857	0.5	1.8	2.3	3.5	1.00	0.17	2.17	1.70	8.0
Marie Ferdinand-Harris	6	0	18.5	.385	.364	.917	0.8	1.7	2.5	1.8	0.33	0.00	1.33	1.30	7.5
Raffaella Masciadri	5	3	16.4	.444	.467	.600	0.2	0.2	0.4	0.4	0.40	0.60	0.20	1.60	6.8
Shannon Bobbitt	6	6	21.2	.250	.316	.250	0.5	1.0	1.5	3.0	0.83	0.00	1.33	3.20	4.5
Kiesha Brown	4	3	8.0	.429	.333	1.000	0.3	0.0	0.3	0.5	0.00	0.00	0.25	0.30	3.5
Sidney Spencer	5	0	9.6	.250	.000	1.000	8.0	1.0	1.8	0.2	0.00	0.20	0.60	1.00	1.4
Jessica Moore	6	0	8.7	.333	.000	1.000	0.0	8.0	0.8	0.5	0.00	0.00	0.50	1.30	1.3
Murriel Page	5	0	3.0	.000	.000	.500	0.0	0.0	0.0	0.2	0.00	0.20	0.00	0.40	0.2
Margo Dydek	1	0	1.0	.000	.000	.000	0.0	1.0	1.0	0.0	0.00	0.00	0.00	0.00	0.0
Team Averages	6	30	200.0	.417	.325	.725	10.5	23.5	34.0	17.7	6.5	6.7	16.7	21.5	70.2
Opponents	6	30	200.0	.402	.353	.820	6.7	20.2	26.8	12.5	8.3	3.0	14.8	17.7	68.3

2006 Conference Semi-Finals vs. Seattle Storm; (Won 2-1)

Date	Opp.	W/L	High Scoring	High Rebounds	High Assists	Opp. Scoring	Atten.
8/18/06	@ Sea	L, 72-84	Leslie - 15	Holdsclaw - 9	2 Tied - 4	Jackson - 22	9.481
8/20/06	Sea	W, 78-70	Leslie - 17	Mabika - 7	T. Moore - 6	Lennox - 19	6,304
8/22/06	Sea	W, 68-63	2 Tied - 14	Leslie - 8	Johnson - 6	Jackson - 19	8,259

Conference Finals vs. Sacramento Monarchs; (Lost 0-2)

Date	Opp.	W/L	High Scoring	High Rebounds	High Assists	Opp. Scoring	Atten.
8/24/06	@ Sac	L, 61-64	Mabika - 23	Leslie - 11	Johnson - 5	Griffith - 18	9,285
8/26/06	Sac	L, 58-72	T. Moore - 16	Leslie - 4	Johnson - 4	Griffith - 15	6,852

Two Rounds, Five Games Played; 2-3

Player	G	GS	MPG	FG%	3p%	FT%	OFF	DEF	тот	APG	SPG	BPG	то	PF	PPG
Mwadi Mabika	5	4	28.0	.388	.433	.706	1.4	2.6	4.0	2.0	1.40	0.00	1.60	4.20	15.4
Lisa Leslie	5	5	32.6	.308	.333	.759	2.4	4.8	7.2	1.8	0.80	1.60	3.40	4.00	12.6
Temeka Johnson	5	5	28.0	.417	.200	.833	0.6	1.2	1.8	4.8	1.60	0.00	2.00	2.40	9.2
Tamara Moore	4	4	21.8	.526	.667	.636	0.8	2.3	3.0	2.8	0.75	0.25	2.00	1.80	7.8
Christi Thomas	5	0	21.4	.545	.667	.800	0.2	3.0	3.2	0.8	0.60	1.20	0.20	2.60	6.0
Murriel Page	5	1	23.6	.310	.500	.818	2.0	2.6	4.6	0.6	0.60	0.40	0.40	2.20	5.6
Jessica Moore	5	5	17.8	.500	.000	1.000	1.0	2.2	3.2	1.0	0.40	0.00	0.60	2.80	4.8
Chamique Holdsclaw	3	1	15.0	.333	.500	.000	1.3	2.3	3.7	1.3	0.33	0.67	1.00	1.00	4.3
Lisa Willis	5	0	13.0	.273	.250	.500	1.2	1.4	2.6	1.4	0.20	0.00	0.60	0.80	3.2
Doneeka Lewis	5	0	8.0	.308	.200	.000	0.6	0.4	1.0	1.2	0.20	0.00	0.60	0.60	1.8
Tiffany Stansbury	2	0	3.5	.000	.000	.000	0.0	0.5	0.5	0.5	0.00	0.50	0.00	0.50	0.0
Team Averages	5	25	200.0	.382	.397	.747	10.8	21.6	32.4	16.8	6.6	4.0	12.2	21.8	67.4
Opponents	5	25	200.0	.386	.302	.756	10.0	22.6	32.6	16.4	6.0	4.0	13.4	15.4	70.6





2005 Conference Semi-Finals vs. Sacramento Monarchs; (Lost 0-2)

Date	Opp.	W/L	High Scoring	High Rebounds	High Assists	Opp. Scoring	Atten.
8/31/05	Sac	L, 72-75	Holdsclaw - 24	Leslie - 5	Teasley - 9	2 Tied - 18	6.760
9/2/05	@ Sac	L, 63-81	Whitmore - 15	Leslie - 8	Teasley - 5	2 Tied - 13	10,193

One Round, Two Games Played; 0-2

Player	G	GS	MPG	FG%	3p%	FT%	OFF	DEF	тот	APG	SPG	BPG	то	PF	PPG
Chamique Holdsclaw	2	2	39.0	.519	1.000	.400	1.5	3.5	5.0	1.0	2.00	0.00	3.00	3.00	15.5
Raffaella Masciadri	2	1	23.5	.471	.400	1.000	1.0	0.5	1.5	2.0	0.50	0.00	0.50	3.00	12.0
Nikki Teasley	2	1	30.5	.333	.182	.667	1.0	1.5	2.5	7.0	1.50	0.00	1.50	2.00	11.0
Lisa Leslie	2	2	33.5	.357	.000	.615	2.0	4.5	6.5	3.5	2.50	1.50	1.00	4.00	9.0
Tamika Whitmore	2	2	24.0	.429	1.000	.625	1.0	0.5	1.5	0.5	0.50	0.00	3.50	3.50	9.0
Christi Thomas	2	0	19.0	.750	1.000	1.000	0.5	0.5	1.0	1.0	0.00	1.00	1.00	3.50	4.0
Laura Macchi	2	0	4.5	.500	1.000	1.000	0.0	0.0	0.0	0.0	0.00	0.00	0.00	0.50	3.5
Mwadi Mabika	1	1	11.0	.250	.000	.000	0.0	0.0	0.0	0.0	0.00	0.00	2.00	0.00	2.0
Doneeka Lewis	2	0	6.5	.500	.500	.000	0.0	0.5	0.5	1.0	0.50	0.00	1.00	0.00	1.5
Tamecka Dixon	2	1	6.0	.500	.000	.000	0.0	0.5	0.5	1.0	0.50	0.00	0.50	2.00	1.0
Edniesha Curry	2	0	8.0	.000	.000	.000	0.0	0.5	0.5	0.5	0.50	0.00	2.50	1.50	0.0
Team Averages	2	10	200.0	.436	.367	.667	7.0	12.5	19.5	17.5	8.5	2.5	15.5	23.0	67.5
Opponents	2	10	200.0	.519	.409	.673	7.5	24.0	31.5	19.0	6.0	2.5	15.5	20.5	78.0

2004 Conference Semi-Finals vs. Sacramento Monarchs; (Lost 1-2)

Date	Орр.	W/L	High Scoring	High Rebounds	High Assists	Opp. Scoring	Atten.
9/24/04	@ Sac	L, 52-72	Mabika - 15	Thomas - 9	Teasley - 6	Smith - 21	8,426
9/26/04	Sac	W, 71-57	Mabika - 22	Dixon - 9	Dixon - 5	Smith - 15	7,471
9/28/04	Sac	L, 58-73	Mabika - 19	Leslie - 12	Teasley - 6	3 Tied - 17	7,008

One Round, Three Games Played; 1-2

Player	G	GS	MPG	FG%	3p%	FT%	OFF	DEF	TOT	APG	SPG	BPG	то	PF	PPG
Mwadi Mabika	3	3	35.7	.370	.350	.938	1.0	1.7	2.7	3.3	2.33	0.00	2.00	3.30	18.7
Lisa Leslie	3	3	36.7	.452	.000	.750	1.3	7.3	8.7	0.7	0.33	2.67	2.67	3.30	11.3
Tamecka Dixon	3	3	33.3	.400	.000	.875	1.3	4.3	5.7	3.0	0.67	0.00	3.33	4.00	10.3
Christi Thomas	3	3	33.3	.545	.000	.000	3.7	4.0	7.7	0.7	0.33	0.33	0.67	4.70	8.0
Nikki Teasley	3	3	29.3	.263	.333	1.000	0.3	0.7	1.0	5.3	0.67	0.33	4.67	3.30	6.3
Tamika Whitmore	3	0	13.0	.400	.000	1.000	0.0	2.0	2.0	0.3	0.00	0.00	1.00	1.30	3.3
Laura Macchi	1	0	15.0	.167	.000	.000	1.0	3.0	4.0	1.0	1.00	0.00	3.00	4.00	2.0
Doneeka Lewis	3	0	9.7	.400	1.000	.000	0.0	1.3	1.3	1.3	0.33	0.00	1.00	0.00	1.7
Raffaella Masciadri	1	0	2.0	.000	.000	.000	0.0	0.0	0.0	0.0	0.00	0.00	0.00	1.00	0.0
Teresa Weatherspoon	2	0	5.0	.000	.000	.000	0.5	0.5	1.0	0.5	0.50	0.00	1.50	0.50	0.0
Team Averages	3	15	200.0	.394	.325	.895	8.3	22.7	31.0	15.3	5.3	3.3	17.3	22.0	60.3
Opponents	3	15	200.0	.398	.268	.729	11.7	22.0	33.7	16.0	10.0	4.7	12.7	15.0	67.3





2003 Conference Semi-Finals vs. Seattle Storm; (Won 2-1)

Date	Opp.	W/L	High Scoring	High Rebounds	High Assists	Opp. Scoring	Atten.
8/28/03	@ Min	L, 72-74	Leslie - 24	2 Tied - 7	Dixon - 5	Smith - 23	3,622
8/30/03	Min	W, 80-69	Leslie - 20	Milton-Jones - 10	Teasley - 8	Smith - 18	8,128
9/1/03	Min	W, 74-64	Leslie - 22	2 Tied - 7	Teasley - 8	Raymond - 17	6,920

Conference Finals vs. Sacramento Monarchs; (Won 2-1)

Date	Opp.	W/L	High Scoring	High Rebounds	High Assists	Opp. Scoring	Atten.
9/5/03	@ Sac	L, 69-77	Leslie - 25	2 Tied - 7	Teasley - 8	Griffith - 17	13,986
9/7/03	Sac	W, 79-54	Mabika - 24	Teasley - 8	Teasley - 10	Smith - 15	7,982
9/8/03	Sac	W, 66-63	Leslie - 26	Leslie - 7	Teasley - 10	Walker - 16	6,955

Finals Vs. Detroit Shock; (Lost 1-2)

Date	Opp.	W/L	High Scoring	High Rebounds	High Assists	Opp. Scoring	Atten.
9/12/03	Det	W, 75-63	Leslie - 23	Leslie - 12	Teasley - 11	Cash - 16	10,264
9/14/03	@ Det	L, 61-62	2 Tied - 18	Leslie - 15	Teasley - 6	Holland-Corn	17,846
						- 16	
9/16/03	@ Det	L, 78-83	Mabika - 29	Leslie - 11	Teasley - 7	Riley - 27	22,076

Three Rounds, Nine Games Played; 5-4

Player	G	GS	MPG	FG%	3p%	FT%	OFF	DEF	тот	APG	SPG	BPG	то	PF	PPG
Lisa Leslie	9	9	36.3	.540	.333	.704	2.4	6.4	8.9	2.6	1.33	3.11	2.67	4.30	20.8
DeLisha Milton-Jones	9	9	37.6	.443	.556	.771	2.2	4.1	6.3	2.8	1.89	1.44	2.22	4.40	14.6
Mwadi Mabika	9	9	38.2	.438	.353	.846	1.1	4.4	5.6	2.3	1.56	0.22	2.22	3.20	14.3
Tamecka Dixon	9	9	35.1	.426	.333	.963	0.9	2.3	3.2	3.2	1.56	0.22	1.22	3.00	12.2
Nikki Teasley	9	9	34.7	.328	.222	.800	1.2	3.2	4.4	7.9	1.33	0.00	3.00	2.60	7.8
Vanessa Nygaard	5	0	4.8	.600	1.000	.000	0.6	0.4	1.0	0.0	0.20	0.20	0.20	0.20	1.6
Nicky McCrimmon	7	0	7.7	.222	.167	.000	0.0	0.6	0.6	1.0	0.29	0.00	0.57	0.70	1.3
Sophia Witherspoon	5	0	2.8	.200	.000	.750	0.0	0.4	0.4	0.0	0.20	0.00	0.40	0.20	1.0
Lynn Pride	6	0	6.0	.333	.000	1.000	1.0	0.5	1.5	0.2	0.33	0.17	0.50	1.70	8.0
Jennifer Gillom	6	0	3.7	.000	.000	.000	0.0	0.2	0.2	0.0	0.17	0.17	0.00	0.80	0.0
Shaquala Williams	4	0	3.3	.000	.000	.000	0.0	0.0	0.0	0.0	0.00	0.00	0.00	0.50	0.0
Team Averages	9	45	200.0	.436	.325	.792	8.9	21.9	30.8	19.7	8.4	5.3	12.9	20.2	72.7
Opponents	9	45	200.0	.392	.333	.801	9.2	21.2	30.4	16.8	7.0	3.9	13.9	16.7	67.7

presented by







2002 Conference Semi-Finals vs. Seattle Storm; (Won 2-0)

Date	Opp.	W/L	High Scoring	High Rebounds	High Assists	Opp. Scoring	Atten.
8/15/02	@ Sea	W, 78-61	Leslie - 24	Lesle - 9	Teasley - 8	Jackson - 19	9,686
8/17/02	Sea	W. 69-59	Leslie - 23	Milton-Jones - 10	2 Tied - 4	2 Tied - 17	8.187

Conference Finals vs. Utah Starzz; (Won 2-0)

Date	Opp.	W/L	High Scoring	High Rebounds	High Assists	Opp. Scoring	Atten.
8/22/02	@ Uta	W, 75-67	Milton-Jones - 17	Leslie - 8	Milton-Jones - 5	Williams - 14	14,823
8/24/02	Uta	W, 103-77	Leslie - 25	Mabika - 9	Teasley - 9	2 Tied - 16	10,139

Finals Vs. New York Liberty; (Won 2-0, WNBA Champions)

Date	Орр.	W/L	High Scoring	High Rebounds	High Assists	Opp. Scoring	Atten.
8/29/02	@ NY	W, 71-63	Mabika - 20	Byears - 11	Teasley - 11	Hammon - 18	17,666
8/31/02	NY	W, 69-66	Leslie - 17	Byears - 11	Teasley - 11	2 Tied - 17	13,493

Three Rounds, Six Games Played; 6-0, WNBA Champions

Player	G	GS	MPG	FG%	3 p%	FT%	OFF	DEF	TOT	APG	SPG	BPG	то	PF	PPG
Lisa Leslie	6	6	38.7	.535	.625	.731	1.7	6.2	7.8	1.8	1.83	2.83	1.33	3.70	19.3
Mwadi Mabika	6	6	35.3	.378	.320	.692	1.8	5.0	6.8	4.2	1.33	0.17	1.67	3.20	14.7
DeLisha Milton-Jones	6	3	34.0	.450	.563	.938	1.5	5.3	6.8	1.3	1.67	1.50	1.83	3.70	13.0
Tamecka Dixon	5	4	29.4	.568	.500	.900	0.4	3.6	4.0	3.4	2.40	0.00	2.60	3.00	12.2
Nikki Teasley	6	6	30.7	.333	.227	.842	0.5	1.7	2.2	7.8	1.50	0.17	3.67	3.70	8.2
Latasha Byears	6	2	21.3	.633	.000	.364	2.5	2.3	4.8	0.8	1.50	0.17	1.67	3.20	7.0
Erika de Souza	1	0	3.0	.000	.000	.750	1.0	0.0	1.0	0.0	0.00	0.00	0.00	0.00	3.0
Sophia Witherspoon	6	0	6.5	.357	.364	1.000	0.2	0.7	0.8	0.3	0.17	0.00	0.17	0.50	3.0
Nicky McCrimmon	5	0	4.4	.429	.500	1.000	0.0	0.2	0.2	0.4	0.40	0.00	0.20	0.40	1.6
Marlies Askamp	4	3	6.0	.000	.000	1.000	0.3	0.5	8.0	0.0	0.00	0.00	0.00	1.00	0.5
Vedrana Grgin-Fonseca	1	0	5.0	.000	.000	.000	0.0	0.0	0.0	2.0	0.00	0.00	0.00	0.00	0.0
Team Averages	6	30	200.0	.457	.386	.765	8.8	24.7	33.5	19.8	10.3	4.8	13.0	21.3	77.5
Opponents	6	30	200.0	.386	.299	.776	8.5	19.7	28.2	14.2	6.0	4.2	16.2	19.2	65.5







2001 Conference Semi-Finals vs. Houston Comets; (Won 2-0)

Date	Opp.	W/L	High Scoring	High Rebounds	High Assists	Opp. Scoring	Atten.
8/18/01	@ Hou	W, 64-59	Leslie - 19	Leslie - 11	Figgs - 4	Lassiter - 17	9,756
8/20/01	Hou	W, 70-58	Leslie - 28	Leslie - 18	Figgs - 9	Arcain - 18	8,730

Conference Finals vs. Sacramento Monarchs; (Won 2-1)

Date	Opp.	W/L	High Scoring	High Rebounds	High Assists	Opp. Scoring	Atten.
8/24/01	@ Sac	W, 74-73	2 Tied - 15	Leslie - 10	2 Tied - 6	Griffith - 18	8.502
8/26/01	Sac	L, 60-80	Leslie - 13	Mabika - 11	Figgs - 6	Griffith - 24	11,972
8/27/01	Sac	W, 93-62	Leslie - 35	Leslie - 16	Figgs - 10	Holland-Corn	7,174
						- 12	

Finals vs. Charlotte Sting; (Won 2-0, WNBA Champions)

Date	Орр.	W/L	High Scoring	High Rebounds	High Assists	Opp. Scoring	Atten.
8/30/01	@ Cha	W, 75-66	Leslie - 24	2 Tied - 8	Milton-Jones - 5	Stinson - 18	16,132
9/1/01	Cha	W, 82-54	Leslie - 24	Leslie - 13	Dixon - 7	Sutton-Brown	13,141
						- 12	

Three Rounds, Seven Games Played; 6-1, WNBA Champions

Player	G	GS	MPG	FG%	3 p%	FT%	OFF	DEF	TOT	APG	SPG	BPG	то	PF	PPG
Lisa Leslie	7	7	37.1	.492	.429	.740	4.0	8.3	12.3	3.0	1.71	4.43	3.71	3.10	22.3
Tamecka Dixon	7	7	36.1	.482	.462	.818	0.7	1.7	2.4	4.1	1.29	0.29	2.86	2.00	13.6
DeLisha Milton-Jones	7	7	32.3	.547	.375	.684	1.7	4.6	6.3	2.9	1.00	1.43	1.57	3.10	12.3
Mwadi Mabika	7	7	33.0	.318	.250	.786	0.9	5.7	6.6	2.4	1.00	0.86	1.43	3.00	9.0
Ukari Figgs	7	7	34.1	.340	.278	.750	0.4	1.7	2.1	5.9	0.57	0.57	0.86	2.00	8.3
Latasha Byears	7	0	14.6	.500	.000	.643	2.1	1.9	4.0	0.3	0.43	0.57	0.71	2.30	6.4
Rhonda Mapp	5	0	5.4	.333	.000	.000	0.2	1.2	1.4	0.6	0.00	0.00	0.40	1.00	1.2
Vedrana Grgin-Fonseca	4	0	1.8	.333	.000	1.000	0.0	0.3	0.3	0.0	0.00	0.00	0.00	0.00	1.0
Nicky McCrimmon	7	0	5.9	.500	1.000	.500	0.0	0.6	0.6	0.9	0.71	0.00	0.57	0.70	0.7
Wendi Willits	4	0	2.3	.000	.000	.000	0.3	0.0	0.3	0.3	0.00	0.00	0.25	0.00	0.0
Nicole Levandusky	3	0	1.7	.000	.000	.000	0.0	0.0	0.0	0.0	0.00	0.00	0.00	0.00	0.0
Team Averages	7	35	200.0	.444	.300	.731	10.1	25.4	35.6	20.0	6.7	8.1	12.3	17.0	74.0
Opponents	7	35	200.0	.386	.331	.756	8.3	20.3	28.6	15.3	5.9	4.9	12.4	18.0	64.6

presented by



Life Insurance Company





2000 Conference Semi-Finals vs. Phoenix Mercury; (Won 2-0)

Date	Opp.	W/L	High Scoring	High Rebounds	High Assists	Opp. Scoring	Atten.
8/11/00	@ Pho	W, 86-71	Leslie - 20	Leslie - 11	Dixon - 5	Reed - 17	6,167
8/13/00	Pho	W, 101-76	Leslie - 29	2 Tied - 8	Dixon - 7	Gillom - 16	9,811

Conference Finals vs. Houston Comets; (Lost 0-2)

Date	Opp.	W/L	High Scoring	High Rebounds	High Assists	Opp. Scoring	Atten.
8/17/00	@ Hou	L, 56-77	Mabika - 21	Leslie - 8	2 Tied - 4	Swoopes - 22	14,597
8/20/00	Hou	L, 69-74	Mabika - 19	Leslie - 14	2 Tied - 5	Cooper - 29	13,884

Two Rounds, Four Games Played; 2-2

Player	G	GS	MPG	FG%	3p%	FT%	OFF	DEF	тот	APG	SPG	BPG	то	PF	PPG
Lisa Leslie	4	4	34.8	.491	.000	.826	2.5	7.8	10.3	2.0	0.25	1.25	3.25	3.50	18.8
Mwadi Mabika	4	4	34.0	.543	.531	.750	1.5	3.8	5.3	1.0	1.50	1.00	1.25	3.50	17.5
DeLisha Milton-Jones	4	4	34.0	.541	.000	.833	2.8	2.8	5.5	3.0	1.50	0.50	2.50	3.50	12.5
Tamecka Dixon	4	4	31.8	.370	.500	.889	1.0	1.8	2.8	4.0	0.75	0.00	2.00	3.00	11.8
Ukari Figgs	4	4	26.5	.304	.364	1.000	1.5	2.5	4.0	4.8	0.50	0.00	2.75	2.50	6.0
Allison Feaster	4	0	11.0	.313	.231	1.000	0.8	1.5	2.3	8.0	0.50	0.25	1.25	2.80	3.8
Clarisse Machanguana	4	0	11.8	.500	.000	.667	1.5	1.3	2.8	0.0	0.25	0.25	0.25	1.50	3.0
Nicky McCrimmon	4	0	12.3	.250	.250	.750	0.8	1.0	1.8	2.5	0.25	0.00	1.25	0.50	2.5
La'Keshia Frett	3	0	2.3	.667	.000	.750	0.0	0.0	0.0	0.0	0.00	0.00	0.00	0.00	2.3
Vedrana Grgin-Fonseca	3	0	2.3	.500	.000	.000	0.0	1.0	1.0	0.3	0.33	0.00	0.67	0.00	0.7
Paige Sauer	1	0	2.0	.000	.000	.000	0.0	1.0	1.0	0.0	0.00	0.00	0.00	1.00	0.0
Team Averages	4	20	200.0	.448	.405	.806	12.3	23.3	35.5	18.3	5.8	3.2	15.8	21.0	78.0
Opponents	4	20	200.0	.440	.324	.785	8.3	18.3	26.5	14.8	9.0	3.5	11.5	16.5	74.0

1999 Conference Semi-Finals vs. Sacramento Monarchs; (Won 1-0)

Date	Opp.	W/L	High Scoring	High Rebounds	High Assists	Opp. Scoring	Atten.
8/24/99	Sac	W, 71-58	Leslie - 22	Leslie - 12	Grubin - 9	Bolton - 15	8,569

Conference Finals vs. Houston Comets; (Lost 1-2)

Date	Opp.	W/L	High Scoring	High Rebounds	High Assists	Opp. Scoring	Atten.
8/26/99	Hou	W, 75-60	Leslie - 23	2 Tied- 7	Grubin - 7	Swoopes - 17	10,099
8/29/99	@ Hou	L, 55-83	Leslie - 11	Leslie - 8	Leslie - 4	Cooper - 22	14, 883
8/30/99	@ Hou	L, 62-72	Leslie - 20	2 Tied - 7	Mabika - 5	2 Tied - 23	12,673

Two Rounds, Four Games Played; 2-2

Player	G	GS	MPG	FG%	3p%	FT%	OFF	DEF	TOT	APG	SPG	BPG	TO	PF	PPG
Lisa Leslie	4	4	36.3	.483	.308	.778	1.5	7.0	8.5	2.8	1.00	1.50	3.50	3.00	19.0
DeLisha Milton-Jones	4	4	31.8	.450	.000	.429	1.5	3.8	5.3	2.5	1.75	1.50	1.25	3.00	9.8
Mwadi Mabika	4	4	31.8	.378	.176	.000	1.8	2.8	4.5	2.8	3.25	0.25	2.50	5.50	9.3
Gordana Grubin	4	4	29.8	.351	.250	.500	8.0	2.3	3.0	5.8	1.25	0.00	2.00	2.30	7.8
La′Keshia Frett	4	4	30.3	.367	.000	.857	3.0	2.3	5.3	3.3	0.50	0.50	0.75	1.50	7.0
Clarisse Machanguana	1	0	7.0	.667	.000	.000	1.0	1.0	2.0	0.0	0.00	0.00	0.00	1.00	4.0
Tamecka Dixon	4	0	10.5	.350	.000	1.000	1.0	1.0	2.0	1.3	0.75	0.00	1.25	1.00	3.8
Allison Feaster	4	0	8.0	.267	.200	1.000	0.3	0.3	0.5	0.3	0.25	0.00	0.25	0.80	3.5
Penny Toler	4	0	10.5	.333	.000	.500	0.3	1.3	1.5	0.5	0.50	0.00	0.75	1.00	2.5
Nina Bjedov	4	0	8.5	.800	.500	.000	0.5	1.3	1.8	0.0	0.25	0.50	0.50	1.00	2.3
Ukari Figgs	1	0	4.0	.000	.000	.000	1.0	0.0	1.0	0.0	0.00	0.00	0.00	0.00	0.0
Team Averages	4	20	200.0	.407	.232	.711	11.0	22.0	33.0	19.0	9.5	4.2	12.8	19.3	65.8
Opponents	4	20	200.0	.415	.306	.771	8.8	22.8	31.5	13.3	8.0	5.5	14.8	15.0	68.3



OPPONENTS













































ATLANTA DREAM



Director of Digital Media & Marketing......Dan Goldberger Email: Dan.Goldberger@AtlantaDream.net

Phone: (404) 920-2544

TV Play-by-Play	Bob Rathburn
TV Analyst	LaChina Robinson
	Lacima (tobilico)
Owner	Mary Brock
Owner	Kelly Loeffler
President	Teresa Wenzel
Vice President of Basketball Operations & Special Projects	Natalie White
Vice President of Business & Event Operations	Cheryl LaFoy
Director of Game Operations	Von Harris
Director of Corporate Partnerships	Bailey Randolph
Director of Ticket Sales & Community Engagement	Rene Chatfield
Director of Finance	Tammi Stollberg

Head Coach	Michael Cooper
Associate Head Coach	Karleen Thompson
Assistant Coach	Miles Cooper
Director of Sports Medicine	
Strength Coach	Ashlev Alexander
Basketball Operations Coordinator	



101 Marietta St., Suite 200 Atlanta, GA 30303 (877) 977-7729; Fax: (678) 510-7489 www.atlantadream.net

Dream Franchise Timeline

Atlanta Dream 2008-present

All-Time Record vs. Dream

Overall	6-13
Home	4-6
Road	2-7

2016 vs. Dream

6/30 Atl W 84-75 7/17 @Atl L 74-91 9/8 Atl L 81-86

2017 vs. Dream

5/27 @Atl 6/30 @Atl 9/1 Atl









Regular Season Game-By-Game (6-13)

5/25/08	@Atl	W	74-56	1-0
9/11/08	Atl	L	72-83	1-1
8/23/09	@Atl	W	91-87	2-1
9/1/09	Atl	L	79-84	2-2
5/30/10	Atl	L	82-101	2-3
6/27/10	@Atl	L	81-89	2-4
7/28/11	@Atl	L	80-89	2-5
8/16/11	Atl	L	79-84	2-6
6/15/12	@Atl	L	59-92	2-7
7/8/12	Atl	W	79-63	3-7
7/17/13	Atl	W	77-73	4-7
9/2/13	@Atl	L	82-92	4-8
6/3/14	@Atl	L	85-93	4-9
8/8/14	Atl	W	80-77 (OT)	5-9
7/16/15	Atl	L	76-72	5-10
9/9/15	@Atl	L	90-60	5-11
6/30/16	Atl	W	84-75	6-11
7/17/16	@Atl	L	74-91	6-12
9/8/16	Atl	L	81-86	6-13

Regular Season Misc. Statistics

Current Streak

Lost 2

Current Home Streak

Lost i

Current Road Streak

Lost 7

Most Points Scored Fewest Points Allowed

91 (8/23/09) 56 (5/25/08)

Fewest Points Scored Largest Winning Margin

59 (6/15/12) 18 (5/25/08)

Most Points Allowed Largest Losing Margin

101 (5/30/10) 33 (6/15/12)

2016 Sparks Head-to-Head Stats vs. Dream (Lost, 1-2)

	Los Angeles Spark	s R	ecord (V	V-L) : 1-2	Home	2(1-1)	Away(0-	1)										
						3-POINT	7				REBO	UNDS						
NO	PLAYER	GP-GS	MIN	FGM-FGA	FG%	FGM-FG.	A FG%	FTM-FTA	FT%	OFF	DEF	TOT/AVG	AST	PF-DQ	STL	то	BLK	PTS/AVG
30	Ogwumike, N	3-3	99:10	26-39	0.667	0-2	0.000	27-33	0.818	8	23	31/10.3	7	14-0	6	8	5	79/26.3
3	Parker, C	3-3	90:01	20-39	0.513	4-8	0.500	10-15	0.667	2	20	22/7.3	12	13-1	4	4	3	54/18.0
17	Carson, E	3-3	87:32	12-24	0.500	3-6	0.500	13-15	0.867	1	5	6/2.0	3	3-0	3	9	1	40/13.3
12	Gray, C	3-0	60:21	9-17	0.529	2-6	0.333	1-3	0.333	0	3	3/1.0	2	7-0	3	2	0	21/7.0
20	Toliver, K	3-3	75:55	7-26	0.269	4-13	0.308	2-2	1.000	1	5	6/2.0	12	8-0	1	2	0	20/6.7
7	Gruda, S	1-0	14:28	2-5	0.400	0-0	0.000	1-1	1.000	2	0	2/2.0	1	2-0	0	1	0	5/5.0
0	Beard, A	3-3	89:34	5-18	0.278	0-2	0.000	0-0	0.000	4	7	11/3.7	5	8-0	2	5	4	10/3.3
42	Lavender, J	3-0	40:40	4-15	0.267	0-0	0.000	0-0	0.000	1	6	7/2.3	3	5-0	0	1	2	8/2.7
23	Dabovic, A	2-0	12:00	1-4	0.250	0-2	0.000	0-0	0.000	0	0	0/0.0	5	1-0	1	1	0	2/1.0
10	Belyakova, E	2-0	15:44	0-4	0.000	0-2	0.000	0-0	0.000	0	0	0/0.0	1	0-0	0	0	0	0/0.0
21	Wauters, A	3-0	10:10	0-1	0.000	0-0	0.000	0-0	0.000	1	3	4/1.3	1	2-0	1	1	0	0/0.0
28	Dubljevic, J	1-0	03:30	0-0	0.000	0-0	0.000	0-0	0.000	0	2	2/2.0	0	0-0	0	0	0	0/0.0
35	Knight, W	1-0	00:56	0-2	0.000	0-2	0.000	0-0	0.000	0	0	0/0.0	0	0-0	0	0	0	0/0.0
Tear																		
Los	Angeles Sparks	3-15	600:00	86-194	0.443	13-43	0.302	54-69	0.783	20	74	114/38.0	52	63-1	21	36	15	239/79.7
Tear																		
OPI	PONENTS	3-15	600:00	86-207	0.415	13-36	0.361	67-81	0.827	34	86	144/48.0	41	57-1	20	37	6	252/84.0





CHICAGO SKY



Media & Communications Manager Email: dsweis@chicagosky.net	Diana Sweis
Z.mam domologiomodgoskymot	
TV Play-by-Play	Lisa Byington
TV Analyst	Stephen Bardo
Principal Owner	Michael Alter
Owner	
Chairman/Minority Owner	
President & Chief Executive Officer	
Chief Financial Officer	
Vice President of Ticket Sales, Service & Marketing	
Director of Ticket Operations	
Vice President of Marketing Partnerships	
Vice President of Marketing & Operations	Michelle Henstock
General Manager and Head Coach	
Assistant Coach	
Assistant Coach	
Strength & Conditioning Coach	Ann Crosby
Athletic Trainer	
Advance Scout	Kelly Schumacher-Raimon



5500 W. Howard St. Skokie, IL 60077 (312) 828-9550; Fax: (312) 828-9979 www.chicagosky.net

Sky Franchise Timeline

Chicago Sky 2006-present

All-Time Record vs. Sky

Overall 17-6 Home 9-2 Road 8-4

2016 vs. Sky

5/24 @Chi W, 93-80 6/14 Chi W, 98-85 7/13 @Chi W, 77-67

2017 vs. Sky

6/6 Chi 7/20 Chi 6/18 @Chi









Regular Season Game-By-Game (17-6)

5/30/06	@Chi	W	64-55	1-0
6/9/06	Chi	W	73-65	2-0
5/22/07	@Chi	W	81-64	3-0
6/1/07	Chi	L	71-74 (O	T)3-1
6/3/08	@Chi	W	81-77 (O	T)4-1
6/18/08	Chi	W	80-67	5-1
7/29/09	@Chi	L	63-75	5-2
8/25/09	Chi	W	75-63	6-2
7/16/10	@Chi	L	68-80	6-3
8/4/10	Chi	W	82-77	7-3
7/30/11	@Chi	W	88-84	8-3
9/10/11	Chi	W	74-67	9-3
9/2/12	@Chi	L	74-85	9-4
9/13/12	Chi	W	86-77	10-4
6/29/13	@Chi	L	82-94	10-5
8/13/13	Chi	W	80-76	11-5
6/6/14	@Chi	W	102-88	12-5
7/1/14	Chi	L	83-90	12-6
7/31/15	@Chi	W	88-77	13-6
<u>8/16/15</u>	Chi	W	76-64	14-6
5/24/16	@Chi	W	93-80	15-6
6/14/16	Chi	W	98-85	16-6
7/13/16	@Chi	W	77-67	17-6

Regular Season Misc. Statistics

Current Streak

Won 5

Current Home Streak

Won 2

Current Road Streak

Won 4

Most Points Scored Fewest Points Allowed

102 (6/6/14) 55 (5/30/06)

Fewest Points Scored Largest Winning Margin

63 (7/29/09) 17 (5/22/07)

Most Points Allowed Largest Losing Margin

94 (6/29/13) 12 (3 Times)

2016 Sparks Head-to-Head Stats vs. Sky (Won, 3-0)

	Los Angeles Spark	s R	ecord (V	V-L) : 3-0	Home	e(1-0) A	lway(2-	0)											
						3-POINT					REBO	UNDS							
NO	PLAYER	GP-GS	MIN	FGM-FGA	FG%	FGM-FGA	FG%	FTM-FTA	FT%	OFF	DEF	TOT/AVG	AST	PF-DQ	STL	то	BLK	PTS/AVG	
30	Ogwumike, N	3-3	102:02	29-36	0.806	0-1	0.000	8-8	1.000	7	25	32/10.7	10	9-0	3	6	5	66/22.0	
3	Parker, C	3-3	95:17	17-40	0.425	4-10	0.400	16-18	0.889	1	22	23/7.7	17	6-0	2	7	4	54/18.0	
20	Toliver, K	3-3	100:15	13-27	0.481	4-13	0.308	10-11	0.909	0	6	6/2.0	14	3-0	3	1	0	40/13.3	
42	Lavender, J	3-0	48:59	16-26	0.615	0-0	0.000	4-4	1.000	1	6	7/2.3	3	1-0	0	3	2	36/12.0	
0	Beard, A	3-3	91:45	9-17	0.529	3-5	0.600	3-4	0.750	2	8	10/3.3	8	10-0	6	1	2	24/8.0	ì
17	Carson, E	3-3	61:43	9-19	0.474	2-6	0.333	4-7	0.571	2	2	4/1.3	7	2-0	2	1	0	24/8.0	
12	Gray, C	3-0	50:08	6-14	0.429	1-4	0.250	3-3	1.000	1	7	8/2.7	14	2-0	0	6	0	16/5.3	
10	Belyakova, E	2-0	18:35	1-4	0.250	1-2	0.500	1-3	0.333	0	0	0/0.0	1	1-0	1	0	0	4/2.0	
23	Dabovic, A	2-0	13:38	1-4	0.250	0-3	0.000	0-0	0.000	1	0	1/0.5	0	2-0	0	1	0	2/1.0	
21	Wauters, A	3-0	16:36	1-5	0.200	0-0	0.000	0-0	0.000	0	2	2/0.7	5	2-0	1	0	0	2/0.7	
28	Dubljevic, J	1-0	01:03	0-0	0.000	0-0	0.000	0-0	0.000	0	0	0/0.0	0	0-0	0	0	0	0/0.0	
35	Knight, W	0-0	00:00	0-0	0.000	0-0	0.000	0-0	0.000	0	0	0/0.0	0	0-0	0	0	0	0/0.0	
Tea																			
Los	Angeles Sparks	3-15	600:00	102-192	0.531	15-44	0.341	49-58	0.845	15	78	112/37.3	79	38-0	18	33	13	268/89.3	
Tea	m																		
OPI	PONENTS	3-15	600:00	97-213	0.455	10-36	0.278	28-33	0.848	28	63	108/36.0	53	45-0	14	33	10	232/77.3	Ì





CONNECTICUT SUN

Tim Yuhas



Media & Community Relations Managerbtavares@connecticutsun.com	Bill Tavares
Media, Community & Events Supervisorihildebrand@connecticutsun.com	Jen Hidebrand
Jillidebrand@connecticutsun.com	
Chief Executive Officer	Mitchell Etess
Vice President	Amber Cox
General Manager and Head Coach	
Assistant Coach	Steve Smith
Assistant Coach	
Video & Travel Coordinator	Chris Koclanes
Head Athletic Trainer	Jeremy Norman



1 Mohegan Sun Boulevard Uncasville, CT 06382 (860) 862-4000; Fax: (860) 862-4006 www.connecticutsun.com

Sun Franchise Timeline

Strength and Conditioning Coach.

Orlando Miracle 1999-2002 Connecticut Sun 2003-present

All-Time Record vs. Sun

Overall 18-14 Home 10-7 Road 8-7

2016 vs. Sun

5/26 @Con W 77-72 6/26 Con W 80-73 7/15 @Con W 98-92 (OT)

2017 vs. Sun

6/27 @Con 7/13 Con 9/3 Con

presented by







Regular Season Game-By-Game (21-14)

6/15/99	@Orl	L	86-88	0-1
7/27/99	Orl	W	81-60	1-1
7/25/00	Orl	W	78-63	2-1
6/1/01	@Orl	W	68-62	3-1
6/14/01	Orl	W	84-68	4-1
7/22/02	Orl	W	92-84	5-1
5/24/03	@Con	W	82-73	6-1
6/20/03	Con	<u>L</u>	73-76	6-2
5/27/04	@Con	L	73-82	6-3
6/14/04	Con	W	76-74 (O	
6/20/05	Con	W L	70-90	7-4
8/9/05	@Con	L W	51-64	7-5
6/17/06	Con	W	82-70	8-5
8/3/06	@Con	L W	63-72	8-6
5/26/07	@Con	W	88-68	9-6
7/7/07	Con	L W	89-110	9-7
6/13/08	Con		98-93 (C	T)10-7
7/24/08	@Con	<u>L</u>	61-87	10-8
7/14/09	@Con	L	71-82	10-9
8/30/09	Con	W L	91-81	11-9
6/18/10	Con	L	75-78	11-10
7/24/10	@Con	W L	89-80	12-10
6/28/11	@Con	L	76-79	12-11
8/3/11	Con	L	70-79	12-12
6/13/12	@Con	W	87-81	13-12
9/14/12	Con	W	93-82	14-12
8/6/13	@Con	W	74-72	15-12
8/27/13	Con	W	91-78	16-12
7/13/14	@Con	W	90-64	17-12
8/3/14	Con	W	70-69	18-12
6/21/15	Con	L	76-68	18-13
9/26/15	@Con	L	80-76 (C	T)18-14
5/26/16	@Con	W	77-72	19-14
6/26/16	Con	W	80-73	20-14
7/15/16	@Con	W	98-92(0	T)21-14

Regular Season Misc. Statistics

Current Streak

Win 3

Current Home Streak

Win 1

Current Road Streak

Win 2

Most Points Scored Fewest Points Allowed

98 (6/13/08) 60 (7/27/99)

Fewest Points Scored Largest Winning Margin

51 (8/9/05) 26 (7/13/14)

Most Points Allowed Largest Losing Margin

110 (7/7/07) 26 (7/24/08)

2016 Sparks Head-to-Head Stats vs. Sun (Won, 3-0)

	Los Angeles Spa	rks R	ecord (\	W-L): 3-0	Home	e(1-0) <i>F</i>	lway(2-	0)											
						3-POINT					REBO	UNDS							
NO	PLAYER	GP-GS	MIN	FGM-FGA	FG%	FGM-FGA	FG%	FTM-FTA	FT%	OFF	DEF	TOT/AVG	AST	PF-DQ	STL	то	BLK	PTS/AVG	Г
30	Ogwumike, N	3-3	93:55	22-31	0.710	2-2	1.000	14-14	1.000	8	20	28/9.3	9	15-0	5	6	3	60/20.0	
20	Toliver, K	3-3	108:55	12-33	0.364	7-20	0.350	12-14	0.857	2	12	14/4.7	13	7-0	3	4	0	43/14.3	
42	Lavender, J	3-0	80:11	19-38	0.500	0-0	0.000	5-9	0.556	9	9	18/6.0	4	1-0	0	5	2	43/14.3	
3	Parker, C	3-3	95:32	15-34	0.441	1-9	0.111	7-11	0.636	1	13	14/4.7	14	8-0	3	9	1	38/12.7	
0	Beard, A	3-3	97:51	9-21	0.429	2-5	0.400	7-8	0.875	3	9	12/4.0	7	11-0	5	5	0	27/9.0	
17	Carson, E	3-3	63:55	10-23	0.435	2-7	0.286	2-2	1.000	2	8	10/3.3	6	3-0	3	5	1	24/8.0	
12	Gray, C	3-0	35:39	5-12	0.417	1-3	0.333	0-0	0.000	0	3	3/1.0	4	1-0	0	3	0	11/3.7	
10	Belyakova, E	2-0	19:21	3-4	0.750	1-2	0.500	0-2	0.000	1	0	1/0.5	1	0-0	0	1	0	7/3.5	
21	Wauters, A	3-0	15:47	1-2	0.500	0-0	0.000	0-0	0.000	0	5	5/1.7	0	0-0	0	0	2	2/0.7	
28	Dubljevic, J	2-0	07:05	0-1	0.000	0-0	0.000	0-0	0.000	0	0	0/0.0	1	1-0	0	2	0	0/0.0	
23	Dabovic, A	1-0	06:49	0-2	0.000	0-1	0.000	0-0	0.000	0	2	2/2.0	0	1-0	0	2	0	0/0.0	
35	Knight, W	0-0	00:00	0-0	0.000	0-0	0.000	0-0	0.000	0	0	0/0.0	0	0-0	0	0	0	0/0.0	
Tear																			ı
Los	Angeles Sparks	3-15	625:00	96-201	0.478	16-49	0.327	47-60	0.783	26	81	133/44.3	59	48-0	19	50	9	255/85.0	
Tear	n																		ı
OPP	ONENTS	3-15	625:00	95-221	0.430	14-59	0.237	33-51	0.647	33	68	129/43.0	57	63-1	25	42	8	237/79.0	





DALLAS WINGS

Veleisa Burrell

Kimberly Beymore

Basketball Communications Director......Bianca Gamez Email: bgamez@dallaswings.com

Corporate Communications Director.....

Email: vburrell@dallaswings.com Phone: (817) 900-3174

Phone: (817) 900-3440

Owner & Chairman Bill Cameron
Vice Chairman & Managing Partner Chris Christian
President & CEO Greg Bibb
Chief Marketing Officer Nicole A. Smith
Director of Special Projects Donovan Reta

Vice President, Basketball Operations Ashley Miller
Head Coach Fred Williams
Assistant Coach Bridget Pettis
Assistant Coach Taj McWilliams-Franklin
Athletic Trainer Allison Russell
Manger of Basketball Logistics Travis Charles



500 E Border, Suite #250 Arlington, TX 76010 (817) 469-9464 www.dallaswings.com

Wings Franchise Timeline

Detroit Shock 1998-2009
Tulsa Shock 2010-2015
Dallas Wings 2015-present

All-Time Record vs. Wings

 Overall
 31-18

 Home
 20-5

 Road
 14-13

2016 vs. Wings

6/11 @Dal W, 97-73 6/28 Dal W, 89-84 9/2 @Dal W, 87-79

2017 vs. Wings

6/9 @Dal 6/13 Dal 7/30 Dal 8/6 @Dal





Regular Season Game-By-Game (34-18)

Regui	ai Jea	<u> </u>	Gaille-Dy	<u>-Gai</u>
7/25/98	@Det	L	67-69	0-1
8/5/98	@Det	L	61-73	0-2
8/16/98	Det	L	76-77	0-3
7/2/99	@Det	W	91-81	1-3
8/9/99	Det	L	59-84	1-4
7/2/00	Det	W	85-63	2-4
8/2/00	@Det	W	84-81	3-4
6/26/01	@Det	W	98-89 (OT)	4-4
6/11/02	Det	W	90-80	5-4
6/17/03	@Det	L	78-87 (OT)	5-5
5/29/04	@Det	W	63-60	6-5
9/9/04	Det	W	81-63	7-5
6/26/05	@Det	L	73-79	7-6
8/19/05	Det	W	74-67	8-6
6/7/06	Det	W	86-78	9-6
7/21/06	@Det	L	59-73	9-7
6/18/07	Det	L	73-79	9-8
7/29/07	@Det	L	73-75	9-9
6/11/08	Det	W	80-73	10-9
7/22/08	@Det	W	84-81	11-9
6/6/09	Det	W	78-58	12-9
6/8/09	@Det	L	52-81	12-10
7/13/10	@Tul	W	87-71	13-10
7/20/10	Tul	W	86-83 (OT)	14-10
8/6/10	Tul	W	77-70	15-10
8/14/10	@Tul	W	92-87	16-10
7/15/11	@Tul	W	79-74	17-10
8/9/11	Tul	W	71-66	18-10
8/21/11	@Tul	W	73-67	19-10
8/26/11	Tul	L	75-77	19-11
9/9/11	Tul	W	84-73	20-11
5/29/12	Tul	W	76-75	21-11
6/20/12	Tul	W	95-79	22-11
6/26/12	@Tul	L	75-91	22-12
8/30/12	@Tul	L	85-99	22-13
6/8/13	Tul	W	76-69 (OT)	23-13
7/11/13	@Tul	W	94-78	24-13
8/2/13	@Tul	L	89-96	24-14
8/25/13	Tul	W	90-88 (2OT)	
9/6/13	@Tul	W	74-70	26-14
6/13/14	@Tul	L	67-69	26-15
6/19/14	Tul	W	87-77	27-15
6/28/14	@Tul	W	92-89 (OT)	28-15
8/5/14	Tul	L	90-96	28-16

7/3/15 7/11/15 8/6/15 8/28/15 9/6/15 6/11/16 6/28/16	Tul @Tul Tul @Tul Tul @Dal Dal	W L W L W	98-95 82-67 84-57 76-66 92-73 97-73 89-84	29-16 29-17 30-17 30-18 31-18 32-18 33-18
9/2/16	@Dal	W	87-79	34-18

Regular Season Misc. Statistics

Current Streak

Won 4

Current Home Streak

Won 4

Current Road Streak

Won 2

Most Points Scored Fewest Points Allowed

98 - Twice 57 (8/6/15)

Fewest Points Scored Largest Winning Margin

52 (6/8/09) 27 (8/6/15)

Most Points Allowed Largest Losing Margin

99 (8/30/12) 29 (6/8/09)

2016 Sparks Head-to-Head Stats vs. Wings (Won, 3-0)

	Los Angeles Spark	s R	ecord (V	V-L) : 3-0	Home	e(1-0) A	way(2-	0)										
						3-POINT					REBO	UNDS						
NO	PLAYER	GP-GS	MIN	FGM-FGA	FG%	FGM-FGA	FG%	FTM-FTA	FT%	OFF	DEF	TOT/AVG	AST	PF-DQ	STL	то	BLK	PTS/AVG
30	Ogwumike, N	3-3	77:25	27-34	0.794	2-3	0.667	11-11	1.000	8	18	26/8.7	7	13-0	2	8	3	67/22.3
20	Toliver, K	3-3	102:31	18-35	0.514	11-23	0.478	8-9	0.889	3	8	11/3.7	12	4-0	1	4	0	55/18.3
3	Parker, C	3-3	95:05	15-43	0.349	0-5	0.000	11-12	0.917	6	26	32/10.7	18	7-0	4	8	2	41/13.7
42	Lavender, J	3-0	68:27	16-23	0.696	0-1	0.000	0-0	0.000	2	12	14/4.7	7	4-0	2	3	3	32/10.7
17	Carson, E	3-3	67:29	8-19	0.421	1-3	0.333	7-7	1.000	0	6	6/2.0	3	4-0	4	5	1	24/8.0
23	Dabovic, A	3-0	37:37	6-10	0.600	2-4	0.500	6-9	0.667	3	1	4/1.3	6	7-0	3	4	0	20/6.7
0	Beard, A	3-3	82:36	7-16	0.438	1-2	0.500	3-5	0.600	0	3	3/1.0	4	8-0	7	3	3	18/6.0
21	Wauters, A	1-0	05:18	1-2	0.500	0-0	0.000	2-2	1.000	0	2	2/2.0	0	0-0	1	1	0	4/4.0
12	Gray, C	3-0	46:17	4-13	0.308	0-5	0.000	2-2	1.000	1	4	5/1.7	4	1-0	4	3	1	10/3.3
28	Dubljevic, J	3-0	10:00	1-3	0.333	0-0	0.000	0-0	0.000	1	0	1/0.3	1	2-0	0	0	0	2/0.7
35	Knight, W	1-0	04:12	0-1	0.000	0-1	0.000	0-0	0.000	0	1	1/1.0	1	1-0	0	1	2	0/0.0
10	Belyakova, E	1-0	01:38	0-0	0.000	0-0	0.000	0-0	0.000	0	0	0/0.0	0	1-0	0	0	0	0/0.0
7	Gruda, S	1-0	01:25	0-1	0.000	0-0	0.000	0-0	0.000	0	0	0/0.0	1	0-0	0	0	0	0/0.0
Tea	n											13				2		
Los	Angeles Sparks	3-15	600:00	103-200	0.515	17-47	0.362	50-57	0.877	24	81	118/39.3	64	52-0	28	42	15	273/91.0
Tea	n											22				2		
OPI	ONENTS	3-15	600:00	86-200	0.430	21-60	0.350	43-56	0.768	25	66	113/37.7	43	58-0	22	46	4	236/78.7





INDIANA FEVER



Manager of Media RelationsKevin Messenger Email: kmessenger@pacers.com

Phone: (317) 917-2844

Head CoachPokey ChatmanAssistant CoachSteven KeyAssistant CoachJessie MillerAthletic TrainerTodd ChamplinStrength & Conditioning CoachChase Campbell



125 S. Pennsylvania Street Indianapolis, IN 46204 (317) 917-2500; Fax: (317) 917-2799 www.feverbasketball.com

Fever Franchise Timeline

Indiana Fever 2000-present

All-Time Record vs. Fever

 Overall
 22-10

 Home
 14-3

 Road
 8-7

2016 vs. Fever

7/6 Ind W, 94-88 7/19 @Ind L, 82-92 9/4 Ind W, 88-81

nresented by

2017 vs. Fever

5/24 @Ind 6/24 @Ind 7/17 Ind



Life Insurance Company





Regular Season Game-By-Game (22-10)

6/28/00	@Ind	W	82-73	1-0
8/6/00	Ind	W	81-66	2-0
7/17/01	@Ind	W	73-58	3-0
7/28/02	Ind	W	80-62	4-0
6/12/03	Ind	W	74-66	5-0
6/25/04	@Ind	L	67-71	5-1
7/19/04	Ind	W	82-51	6-1
6/28/05	@Ind	W	61-58	7-1
8/13/05	Ind	W	69-59	8-1
7/7/06	Ind	W	72-60	9-1
7/22/06	@Ind	W	73-68	10-1
5/24/07	@Ind	L	70-83	10-2
7/5/07	Ind	L	56-57	10-3
5/29/08	@Ind	L	78-82 (20	T)10-4
6/22/08	Ind	W	77-63	11-4
6/12/09	@Ind	L	61-73	11-5
8/10/09	Ind	W	75-63	12-5
7/22/10	@Ind	L	57-76	12-6
8/10/10	Ind	L	76-82	12-7
7/31/11	@Ind	L	63-98	12-8
8/18/11	Ind	W	75-70	13-8
7/12/12	@Ind	W	77-74	14-8
8/21/12	Ind	W	79-69	15-8
8/8/13	@Ind	W	74-64	16-8
8/16/13	Ind	W	94-72	17-8
7/15/14	@Ind	W	86-78	18-8
7/28/14	Ind	W	77-73	19-8
8/18/15	Ind	L	79-68	19-9
8/26/15	@Ind	W	81-79	20-9
7/6/16	Ind	W	94-88	21-9
7/19/16	@Ind	L	82-92	21-10
9/4/16	Ind	W	88-81	22-10

Regular Season Misc. Statistics

Current Streak

Won 1

Current Home Streak

Won 2

Current Road Streak

Lost 1

Most Points Scored Fewest Points Allowed

94 - Twice 51 (7/19/04)

Fewest Points Scored Largest Winning Margin

56 (7/5/07) 31 (7/19/04)

Most Points Allowed Largest Losing Margin

98 (7/31/11)

35 (7/31/11)

2016 Sparks Head-to-Head Stats vs. Fever (Won, 2-1)

	Los Angeles Spark	s R	ecord (V	V-L) : 2-1	Home	e(2-0) <i>F</i>	lway(0-	1)										
						3-POINT					REBO	UNDS						
NO I	PLAYER	GP-GS	MIN	FGM-FGA	FG%	FGM-FGA	FG%	FTM-FTA	FT%	OFF	DEF	TOT/AVG	AST	PF-DQ	STL	то	BLK	PTS/AVG
30	Ogwumike, N	3-3	102:29	23-35	0.657	3-4	0.750	11-12	0.917	7	16	23/7.7	18	12-0	4	7	5	60/20.0
3 1	Parker, C	3-3	94:08	18-37	0.486	5-10	0.500	13-18	0.722	3	7	10/3.3	12	6-0	3	9	4	54/18.0
20 '	Toliver, K	3-3	104:12	16-27	0.593	10-19	0.526	9-11	0.818	0	5	5/1.7	9	4-0	3	10	1	51/17.0
42	Lavender, J	3-0	54:12	15-25	0.600	0-0	0.000	3-3	1.000	3	10	13/4.3	4	5-0	0	6	0	33/11.0
17	Carson, E	3-3	74:37	9-21	0.429	2-8	0.250	4-4	1.000	3	1	4/1.3	4	3-0	4	1	0	24/8.0
23 1	Dabovic, A	1-0	15:33	2-3	0.667	1-2	0.500	3-4	0.750	1	1	2/2.0	1	3-0	0	1	0	8/8.0
0 1	Beard, A	3-3	87:08	11-21	0.524	1-2	0.500	0-1	0.000	5	11	16/5.3	7	8-0	1	4	1	23/7.7
10	Belyakova, E	2-0	27:36	2-4	0.500	0-1	0.000	2-2	1.000	0	2	2/1.0	3	4-0	2	1	0	6/3.0
12	Gray, C	2-0	33:43	2-7	0.286	0-1	0.000	1-1	1.000	1	1	2/1.0	11	2-0	3	2	0	5/2.5
7	Gruda, S	1-0	05:22	0-0	0.000	0-0	0.000	0-0	0.000	0	2	2/2.0	0	1-0	0	0	0	0/0.0
21	Wauters, A	1-0	01:00	0-1	0.000	0-0	0.000	0-0	0.000	1	0	1/1.0	0	2-0	0	0	0	0/0.0
35	Knight, W	0-0	00:00	0-0	0.000	0-0	0.000	0-0	0.000	0	0	0/0.0	0	0-0	0	0	0	0/0.0
28 1	Dubljevic, J	0-0	00:00	0-0	0.000	0-0	0.000	0-0	0.000	0	0	0/0.0	0	0-0	0	0	0	0/0.0
Team																		
Los A	ngeles Sparks	3-15	600:00	98-181	0.541	22-47	0.468	46-56	0.821	24	56	105/35.0	69	50-0	20	46	11	264/88.0
Team												21				4		
OPPO	NENTS	3-15	600:00	98-189	0.519	22-54	0.407	43-50	0.860	19	46	86/28.7	63	63-1	29	33	6	261/87.0





MINNESOTA LYNX # #

Public Relations Associate Email: aaron.freeman@timberwolves.com	Aaron Freeman
Lynx Radio Broadcaster and Executive Producer Studio Host and Game-Day Producer	
TV Play-by-Play	Marney Gellner Lea B. Olsen
Owner	Glen Taylor
Chief Executive Officer	
President	Chris Wright
Executive Vice President and CFO	Roger Griffith
Head Coach	
Assistant Coach	Shelley Patterson
Assistant Coach	James Wade
Athletic Trainer	Chuck Barta
Basketball Operations Coordinator	Clare Duwelius



600 Hennepin Ave, Suite 300 Minneapolis, MN 55403 (612) 673-8400 www.lynxbasketball.com

Lynx Franchise Timeline

Minnesota Lynx 1999-present

All-Time Record vs. Lynx

Overall 42-25 Home 25-9 Road 17-16

2016 vs. Lynx

6/21 Min L, 69-72 6/24 @Min W, 94-76 9/6 Min L, 74-77

2017 vs. Lynx

7/6 @Min 8/11 @Min 8/27 Min

presented by







Regular Season Game-By-Game (42-25)

- / /				
6/24/99	Min	L	73-86	0-1
7/1/99	@Min	W	81-77 (OT)	1-1
8/6/99	@Min	W	77-59	2-1
8/18/99	Min	W	72-54	3-1
6/3/00	@Min	W	82-75	4-1
7/15/00	Min	W	58-57	5-1
7/31/00	@Min	W	73-66	6-1
6/9/01	@Min	W	62-60	7-1
7/8/01	Min	W	100-95 (OT	
7/30/01	Min	W	78-69	9-1
6/8/02	@Min	W	76-72	10-1
6/21/02	Min	W	73-64	11-1
8/11/02	@Min	W	69-58	12-1
5/28/03	@Min	W	83-80	13-1
6/10/03	Min	W	76-75	14-1
8/14/03	@Min	W	87-83	15-1
8/21/03	Min	W	88-65	16-1
6/11/04	Min	W	69-55	17-1
6/27/04	@Min	W	83-67	18-1
9/17/04	Min	L	66-78	18-2
5/25/05	@Min	L	65-68	18-3
6/18/05	Min	W	69-56	19-3
8/7/05	@Min	L	72-76	19-4
8/23/05	Min	W	74-63	20-4
5/31/06	@Min	L	71-114	20-5
7/16/06	@Min	W	90-78	21-5
8/13/06	Min	W	78-59	22-5
6/8/07	Min	W	90-87	23-5
6/16/07	@Min	L	58-83	23-6
7/27/07	@Min	L	76-85	23-7
8/12/07	Min	W	89-80	24-7
7/3/08	Min	L	70-88	24-8
7/27/08	@Min	W	92-84 (OT)	25-8
9/1/08	Min	W	82-58	26-8
6/10/09	@Min	L	76-87	26-9
7/28/09	@Min	W	76-70	27-9
8/19/09	Min	W	78-63	28-9

9/11/09	Min	W	90-64	29-9
6/13/10	Min	W	88-84	30-9
7/17/10	@Min	W	71-58	31-9
8/12/10	@Min	W	78-77	32-9
8/20/10	Min	W	98-91	33-9
6/3/11	Min	W	82-74	34-9
6/5/11	@Min	L	69-86	34-1
7/26/11	@Min	L	72-85	34-1
8/7/11	Min	L	78-84	34-1
8/20/11	@Min	L	68-87	34-1
5/24/12	@Min	L	84-92	34-1
7/5/12	Min	W	96-90	35-1
9/4/12	@Min	L	77-88	35-1
9/20/12	Min	W	92-76	36-1
6/21/13	Min	W	87-59	37-1
6/28/13	@Min	L	64-88	37-1
7/2/13	Min	W	96-66	38-1
9/4/13	@Min	L	74-83	38-1
9/12/13	Min	W	85-84	39-1
6/8/14	Min	L	72-85	39-1
6/17/14	Min	L	77-94	39-1
7/8/14	@Min	L	72-83	39-2
8/12/14	@Min	W	71-63	40-2
6/16/15	Min	L	67-52	40-2
7/29/15	@ Min	L	82-76	40-2
8/4/15	Min	W	83-61	41-2
8/9/15	@ Min	L	72-64	41-2
6/21/16	Min	L	69-72	41-2
6/24/16	@Min	W	94-76	42-2
9/6/16	Min	L	74-77	42-2

Regular Season Misc. Statistics

Current Streak

Lost 1

Current Home Streak

Lost 2

Current Road Streak

Won 1

Most Points Scored Fewest Points Allowed

-19 -20 -20 100 (7/8/01) -21 -22 -22 -24 -24 -25 -20 -20 -21 -21 -21 -21 -22 -24 -24 -25 54 (8/18/99)

Fewest Points Scored Largest Winning Margin

30 (7/2/13)

Most Points Allowed Largest Losing Margin

114 (5/31/06) 43 (5/31/06)

2016 Sparks Regular Season Head-to-Head Stats vs. Lynx (Lost, 1-2)

	Los Angeles Sparl	ks R	ecord (V	V-L) : 1-2	Home	e(0-2) A	Away(1-	0)											
						3-POINT					REBO	UNDS							
NO	PLAYER	GP-GS	MIN	FGM-FGA	FG%	FGM-FGA	FG%	FTM-FTA	FT96	OFF	DEF	TOT/AVG	AST	PF-DQ	STL	то	BLK	PTS/AVG	
20	Toliver, K	3-3	97:28	18-38	0.474	12-24	0.500	8-10	0.800	0	7	7/2.3	5	8-0	3	3	0	56/18.7	
30	Ogwumike, N	3-3	104:27	18-31	0.581	1-2	0.500	11-12	0.917	5	18	23/7.7	7	9-0	4	8	1	48/16.0	
3	Parker, C	3-3	105:15	10-33	0.303	3-9	0.333	10-19	0.526	7	18	25/8.3	18	6-0	5	10	3	33/11.0	
12	Gray, C	3-0	42:33	8-17	0.471	3-6	0.500	8-9	0.889	1	5	6/2.0	3	2-0	3	5	1	27/9.0	
17	Carson, E	3-3	67:17	9-16	0.563	2-5	0.400	4-4	1.000	0	4	4/1.3	3	6-0	5	4	0	24/8.0	
42	Lavender, J	3-0	51:22	9-24	0.375	0-0	0.000	3-5	0.600	2	7	9/3.0	3	4-0	2	2	1	21/7.0	
0	Beard, A	3-3	102:14	8-22	0.364	0-3	0.000	3-5	0.600	1	5	6/2.0	12	11-0	6	3	1	19/6.3	
28	Dubljevic, J	1-0	14:04	2-4	0.500	0-0	0.000	1-1	1.000	0	5	5/5.0	2	2-0	0	2	1	5/5.0	
7	Gruda, S	1-0	00:20	1-1	1.000	0-0	0.000	0-0	0.000	0	0	0/0.0	0	0-0	0	0	0	2/2.0	
23	Dabovic, A	2-0	09:20	0-2	0.000	0-0	0.000	2-2	1.000	0	1	1/0.5	0	2-0	1	1	0	2/1.0	
10	Belyakova, E	1-0	04:39	0-0	0.000	0-0	0.000	0-0	0.000	0	0	0/0.0	0	1-0	0	1	0	0/0.0	
21	Wauters, A	1-0	01:02	0-0	0.000	0-0	0.000	0-0	0.000	0	0	0/0.0	0	1-0	0	0	0	0/0.0	
35	Knight, W	0-0	00:00	0-0	0.000	0-0	0.000	0-0	0.000	0	0	0/0.0	0	0-0	0	0	0	0/0.0	
Team																			
Los	Angeles Sparks	3-15	600:00	83-188	0.441	21-49	0.429	50-67	0.746	16	70	113/37.7	53	52-0	29	40	8	237/79.0	
Tear	n											26				4			
OPF	ONENTS	3-15	600:00	87-192	0.453	13-45	0.289	38-55	0.691	26	79	131/43.7	52	61-0	23	48	12	225/75.0	





NEW YORK LIBERTY



Director, Communications	Vincent Novicki
Phone: (212)-465-6000	

Executive Chairman, MSG	James L. Dolan
Team President	Isaiah Thomas
Senior Vice President, Business Operations	Kristin Bernert
Executive Vice President, Marketing Partnerships	Lawrence Burian
Executive Vice President, Tickets, Clubs & Corporate H	HospitalityJohn Abbamondi

Head Coach	Bill Laimbeer
Assistant Coach	Katie Smith
Assistant Coach	Herb Williams
Athletic Trainer	Bandele Talib
Manager, Basketball Operations	Dan Padover



Madison Square Garden 2 Pennsylvania Plaza New York, NY 10121 (212) 465-6000 www.nyliberty.com

2017 vs. Liberty

Liberty Franchise Timeline

New York Liberty 1997-present

All-Time Record vs. Liberty

Overall	21-21
Home	12-9
Road	9-12

2016 vs. Liberty

 5/21 @NY
 W, 79-72 (OT)
 5/30 @NY

 6/7 NY
 W, 100-77 8/4 NY

 7/3 NY
 W, 77-67 8/13 @NY







Regular Season Game-By-Game (21-21)

itcgu	IUI	<u> </u>	Gaille	Dy C
6/21/97	NY	L	57-67	0-1
7/19/97	@NY	′ L	57-69	0-2
8/5/97	@NY	′ W	67-50	1-2
8/20/97	NY	W	78-76	2-2
6/19/98	NY	W	78-75	3-2
7/21/98	NY	L	77-92	3-3
8/8/98	NY	L	62-80	3-4
6/18/99	@NY		72-84	3-5
7/24/99	NY	W	75-72 (C	OT)4-5
6/25/00	@NY		72-67	5-5
7/20/00	NY	W	82-66	6-5
6/24/01	@NY		69-82	6-6
5/25/02	NY	W	72-64	7-6
7/18/02	@NY		59-72	7-7
6/14/03	@NY		67-60	8-7
6/22/04	@NY		65-49	9-7
6/29/04	NY	W	69-65 (OT)10-7
7/5/05	NY	L	55-67	10-8
8/10/05	@NY		69-74	10-9
6/3/06	@NY	′ L		OT)10-10
7/18/06	NY	W	70-62	11-10
6/29/07	NY	L	68-80	11-11
7/31/07	@NY		73-63	12-11
7/1/08	NY	L	78-89	12-12
7/25/08	@NY		68-69	12-13
7/9/09	@NY	′ W	69-60	13-13
8/11/09	NY	<u> </u>	61-65	13-14
6/29/10	NY		68-80	13-15
7/30/10	@NY	′ L	79-88	13-16
6/21/11	NY	W L	96-91	14-16
6/26/11	@NY	<u>'</u> L W	67-77	14-17
8/25/12	NY	W	87-62	15-17
	_			

9/9/12	@NY	L	71-73	15-18
7/4/13	NY	W	97-89	16-18
8/10/13	@NY	W	85-67	17-18
7/11/14	@NY	W	68-54	18-18
7/23/14	NY	L	64-66	18-19
6/28/15	@NY	L	79-70	18-20
7/22/15	NY	L	59-53	18-21
5/21/16	@NY	W	79-72(O	r)19-21
6/7/16	NY	W	100-77	20-2
7/3/16	NY	W	77-67	21-21

Regular Season Misc. Statistics Current Streak

Won 3

Current Home Streak

Won 2

Current Road Streak

Won 1

Most Points Scored Fewest Points Allowed

100 (6/7/16) 49 (6/22/04)

Fewest Points Scored Largest Winning Margin

53 (7/22/15) 25 (8/25/12)

Most Points Allowed Largest Losing Margin

92 (7/21/98) 18 (8/8/98)

2016 Sparks Head-to-Head Stats vs. Liberty (Won, 3-0)

	Los Angeles Spar	ks R	ecord (V	V-L) : 0-2	Home	e(0-1)	Away(0-	1)										
						3-POINT					REBO	UNDS						
NO	PLAYER	GP-GS	MIN	FGM-FGA	FG%	FGM-FGA	FG%	FTM-FTA	FT%	OFF	DEF	TOT/AVG	AST	PF-DQ	STL	то	BLK	PTS/AVG
20	Toliver, K	2-2	68:45	14-33	0.424	4-10	0.400	14-14	1.000	0	7	7/3.5	5	9-0	1	5	1	46/23.0
42	Lavender, J	2-2	66:09	13-26	0.500	0-0	0.000	0-0	0.000	3	10	13/6.5	3	2-0	1	3	3	26/13.0
30	Ogwumike, N	2-2	75:14	4-21	0.190	0-1	0.000	11-12	0.917	3	21	24/12.0	6	4-0	2	2	0	19/9.5
12	Lister, J	1-0	12:52	3-5	0.600	3-4	0.750	0-0	0.000	1	1	2/2.0	1	1-0	1	0	0	9/9.0
14	Tolo, M	2-1	43:45	4-11	0.364	0-1	0.000	2-2	1.000	1	2	3/1.5	1	9-1	0	3	2	10/5.0
31	Phillips, E	1-1	27:06	1-4	0.250	0-1	0.000	1-1	1.000	0	2	2/2.0	4	3-0	2	1	1	3/3.0
2	Johnson, T	2-1	52:21	2-10	0.200	1-1	1.000	0-0	0.000	0	7	7/3.5	8	7-0	1	4	0	5/2.5
23	Dabovic, A	1-0	13:40	0-1	0.000	0-0	0.000	2-2	1.000	0	2	2/2.0	1	3-0	2	3	0	2/2.0
15	Bradford, C	1-0	08:26	1-6	0.167	0-3	0.000	0-0	0.000	0	0	0/0.0	0	3-0	0	0	0	2/2.0
5	Hamson, J	2-0	09:26	0-0	0.000	0-0	0.000	1-2	0.500	2	1	3/1.5	0	2-0	1	0	2	1/0.5
21	Lacy, J	1-1	22:18	0-6	0.000	0-5	0.000	0-0	0.000	0	3	3/3.0	0	2-0	0	1	0	0/0.0
13	Abdi, F	0-0	00:00	0-0	0.000	0-0	0.000	0-0	0.000	0	0	0/0.0	0	0-0	0	0	0	0/0.0
24	Hoover, A	0-0	00:00	0-0	0.000	0-0	0.000	0-0	0.000	0	0	0/0.0	0	0-0	0	0	0	0/0.0
0	Beard, A	0-0	00:00	0-0	0.000	0-0	0.000	0-0	0.000	0	0	0/0.0	0	0-0	0	0	0	0/0.0
Tear	n											12				2		
Los	Angeles Sparks	2-10	400:00	42-123	0.341	8-26	0.308	31-33	0.939	10	56	78/39.0	29	45-1	11	24	9	123/61.5
Tear																		
OPP	ONENTS	2-10	400:00	46-126	0.365	5-22	0.227	41-57	0.719	24	62	101/50.5	31	34-0	11	22	8	138/69.0

Life Insurance Company





PHOENIX MERCURY

Basketball Communications Manager.....Bryce Marsee Email: bmarsee@phoenixmercury.com

Phone: (602) 379-7930

TV Play-by-Play	Kevin Ray
TV Analyst	Ann Meyers
Managing Partner	Robert Sarver
Vice Chairman	
Vice Chairman	
Vice Chairman	Sam Garvin
President of Business Operations	Jason Rowley
Vice President	Ann Meyers Drysdale
General Counsel	Melissa Goldenberg

General Manager & President, Basketball Operations	Jim Pitman
Head Coach	Sandy Brondello
Assistant Coach	Julie Hairgrove
Assistant Coach	Todd Troxel
Athletic Trainer	Alicia Yamamoto
Strenght & Conditioning Coach	Jonathan Mak
Video Coordinator	Chris Darnell



Talking Stick Resort Arena 201 E. Jefferson St. Phoenix, AZ 85004 (602) 514-8333; Fax: (602) 379-7540 www.phoenixmercury.com

Mercury Franchise Timeline

Phoenix Mercury 1997-present

All-Time Record Vs. Mercury

Overall 45-32 Home 26-13 Road 19-19

2016 vs. Mercury

6/17 Pho W, 77-71 8/28 @Pho L, 66-70 9/13 Pho W, 90-85

2017 vs. Mercury

6/10 Pho 6/18 Pho 8/24 @Pho



Life Insurance Company





Regular Season Game-By-Game (45-32)

7/13/97	Pho	L	56-57	0-1	8/5/06	@Pho	L	80-96	27-9
7/25/97	@Pho	W	86-83 (O		7/20/07	@Pho	W	87-77	28-9
8/18/97	Pho	W	75-66	2-1	8/7/07	Pho	L	93-96	28-10
8/24/97	@Pho	L	68-73 (O		8/11/07	@Pho	Ĺ	83-100	28-11
6/14/98	@Pho	L	60-70	2-3	5/17/08	@Pho	W	99-94	29-11
7/13/98	@Pho	Ĺ	62-72	2-4	6/6/08	Pho	L	79-85	29-12
7/23/98	Pho	W	70-68	3-4	7/6/08	Pho	W	91-80	30-12
7/30/98	Pho	W	71-56	4-4	7/17/08	@Pho	Ĺ	92-99	30-13
7/7/99	@Pho	W	67-61	5-4	6/19/09	@Pho		80-89	30-14
7/11/99	Pho	W	67-58	6-4	7/5/09	Pho	Ī.	89-104	30-15
7/17/99	@Pho	L	76-84	6-5	8/27/09	Pho	Ī	90-98	30-16
7/21/99	Pho	W	84-63	7-5	9/13/09	@Pho	W	81-78	31-16
6/10/00	Pho	W	76-57	8-5	5/15/10	@Pho	L	77-78	31-17
7/21/00	@Pho	W	74-68	9-5	6/4/10	@Pho	L	89-90	31-18
8/5/00	@Pho	W	77-63	10-5	6/8/10	Pho	W	92-91	32-18
7/5/01	Pho	W	73-50	11-5	7/6/10	Pho	L	89-98	32-19
7/11/01	@Pho	W	75-61	12-5	8/17/10	Pho	L	84-90	32-20
8/8/01	Pho	W	79-67	13-5	6/10/11	Pho	W	98-84	33-20
6/25/02	Pho	W	89-66	14-5	7/5/11	@Pho	L	82-101	33-21
6/28/02	@Pho	W	84-72	15-5	8/12/11	Pho	W	93-90 (0	OT)34-21
8/13/02	@Pho	W	63-56	16-5	9/3/11	@Pho	L	77-93	34-22
6/21/03	@Pho	W	54-48	17-5	5/26/12	@Pho	W	99-88	35-22
7/15/03	Pho	W	80-77 (O	T)18-5	6/8/12	Pho	W	90-74	36-22
7/24/03	Pho	W	82-65	19-5	6/23/12	@Pho	W	93-84	37-22
8/8/03	@Pho	W	67-64	20-5	7/10/12	@Pho	W	90-71	38-22
6/18/04	@Pho	W	76-74	21-5	9/18/12	Pho	W	101-76	39-22
7/7/04	Pho	W	73-71	22-5	6/14/13	@Pho	L	81-97	39-23
9/8/04	@Pho	L	58-72	22-6	7/14/13	@Pho	W	88-76	40-23
9/14/04	Pho	W	73-60	23-6	7/18/13	Pho	L	84-90	40-24
6/8/05	Pho	L	63-66	23-7	9/15/13	Pho	W	89-55	41-24
7/2/05	Pho	W	86-63	24-7	5/18/14	Pho	L	69-74	41-25
7/26/05	@Pho	L	60-77	24-8	7/6/14	Pho	L	89-94	41-26
6/13/06	Pho	W	98-84	25-8	7/24/14	Pho	L	73-93	41-27
6/30/06	Pho	W	85-83	26-8	7/29/14	@Pho	L	69-90	41-28
7/14/06	@Pho	W	95-85	27-8	8/16/14	@Pho	L	69-76	41-29

7/5/15	Pho	L	94-91 (O	Γ)41-30
7/21/15	Pho	W	70-65	42-30
8/21/15	@ Pho	W	78-68	43-30
9/11/15	@ Pho	L	70-65	43-31
6/17/16	Pho	W	77-71	44-31
8/28/16	@Pho	L	66-70	44-32
9/13/16	Pho	W	90-85	45-32

Regular Season Misc. Statistics Current Streak

Won 1

Current Home Streak

Won 3

Current Road Streak

Lost 1

Most Points Scored Fewest Points Allowed

101 (9/18/12) 48 (6/21/03)

Fewest Points Scored Largest Winning Margin

54 (6/21/03) 34 (9/15/13)

Most Points Allowed Largest Losing Margin

104 (7/5/09) 21 (7/29/14)

2016 Sparks Regular Season Head-to-Head Stats vs. Mercury (Won, 2-1)

	Los Angeles Spark	s R	ecord (\	N-L) : 2-1	Home	(2-0)	Away(0-1)											
						3-POINT					REBO	UNDS							
NO	PLAYER	GP-GS	MIN	FGM-FGA	FG%	FGM-FGA	FG%	FTM-FTA	FT%	OFF	DEF	TOT/AVG	AST	PF-DQ	STL	то	BLK	PTS/AVG	
3	Parker, C	3-3	103:51	22-47	0.468	3-12	0.250	10-10	1.000	2	29	31/10.3	16	6-0	4	10	2	57/19.0	
30	Ogwumike, N	3-3	99:37	19-36	0.528	1-1	1.000	10-14	0.714	5	19	24/8.0	11	10-0	4	5	3	49/16.3	
12	Gray, C	3-0	50:46	12-19	0.632	3-6	0.500	5-6	0.833	1	5	6/2.0	6	5-0	1	1	0	32/10.7	
42	Lavender, J	3-0	49:13	12-17	0.706	0-0	0.000	3-4	0.750	2	6	8/2.7	3	5-0	1	1	2	27/9.0	
0	Beard, A	3-3	90:34	11-21	0.524	0-3	0.000	1-1	1.000	4	8	12/4.0	7	9-0	4	4	2	23/7.7	
20	Toliver, K	3-3	94:14	8-30	0.267	5-19	0.263	1-1	1.000	0	4	4/1.3	11	4-0	3	5	0	22/7.3	
17	Carson, E	3-3	62:32	9-21	0.429	1-4	0.250	3-3	1.000	1	4	5/1.7	3	4-0	2	3	0	22/7.3	
10	Belyakova, E	1-0	13:37	0-2	0.000	0-1	0.000	1-4	0.250	0	3	3/3.0	1	2-0	1	0	1	1/1.0	
23	Dabovic, A	3-0	24:44	0-2	0.000	0-2	0.000	0-0	0.000	0	1	1/0.3	0	3-0	0	2	0	0/0.0	
21	Wauters, A	2-0	06:43	0-0	0.000	0-0	0.000	0-0	0.000	0	1	1/0.5	0	3-0	0	2	0	0/0.0	
7	Gruda, S	1-0	04:10	0-1	0.000	0-0	0.000	0-0	0.000	0	0	0/0.0	0	0-0	0	0	1	0/0.0	
35	Knight, W	0-0	00:00	0-0	0.000	0-0	0.000	0-0	0.000	0	0	0/0.0	0	0-0	0	0	0	0/0.0	
28	Dubljevic, J	0-0	00:00	0-0	0.000	0-0	0.000	0-0	0.000	0	0	0/0.0	0	0-0	0	0	0	0/0.0	
Tear																			
Los	Angeles Sparks	3-15	600:00	93-196	0.474	13-48	0.271	34-43	0.791	15	80	117/39.0	58	51-0	20	39	11	233/77.7	Ì
Tear																			
OPP	ONENTS	3-15	600:00	80-196	0.408	20-66	0.303	46-62	0.742	30	78	127/42.3	48	55-1	13	43	8	226/75.3	





SAN ANTONIO STARS



Stars Communication Manager......Rebecca Sweat Email: rsweat@attcenter.com Phone: (210) 444-5738 Radio/Television Play-by-Play..... Radio/Television Play-by-Play..... ... Matt Bonner President and CEO President of Sports Franchises..... Executive Vice President of Corporate Partnership & BroadcastingLawrence Payne Senior Vice President, Sales & MarketingFrank Miceli Senior Vice President of Finance & Corporate Administration...... Lori Warren

General Manager..... Head Coach..... Vickie Johnson Assistant Coach...... Latricia Trammell Assistant Coach......Joi Williams .. Camile Crawford Strength and Conditioning Coach.....Chrissy Stragisher



1 AT&T Center Parkway San Antonio, TX 78219 (210) 444-5090; Fax: (210) 444-5699 www.sasilverstars.com

Stars Franchise Timeline

Utah Starzz 1997-2002 San Antonio Silver Stars 2003-2013 2014-present San Antonio Stars

All-Time Record vs. Stars

Overall 46-30 Home 27-11 Road 19-19

2016 vs. Stars

6/2 SA 68-61 6/4 @SA 74-61 9/1 @SA 70-61 9/16 71-65

2017 vs. Stars

6/15 SA 7/28 @SA 8/22 SA







Regular Season Game-By-Game (46-30)

6/23/97	@Uta	L	89-102	0-1
7/11/97	Uta	W	75-68	1-1
7/30/97	Uta	W	91-69	2-1
8/16/97	@Uta	W	74-64	3-1
6/11/98	@Uta	W	89-83	4-1
7/2/98	Uta	L	57-58	4-2
8/1/98	@Uta	W	73-65	5-2
8/14/98	Uta	W	87-67	6-2
6/28/99	Uta	W	102-70	7-2
7/30/99	Uta	W	87-77	8-2
8/5/99	@Uta	L	75-81	8-3
8/21/99	@Uta	L	81-89	8-4
5/31/00	Uta	W	69-62	9-4
7/9/00	Uta	W	92-72	10-4
8/9/00	@Uta	L	77-89	10-5
7/3/01	Uta	W	84-71	11-5
7/10/01	@Uta	W	79-67	12-5
8/13/01	@Uta	L	78-80 (C	
7/7/02	Uta	W	102-75	13-6
8/4/02	Uta	W	90-86	14-6
8/9/02	@Uta	W	85-77	15-6
6/26/03	@SA	W	67-58	16-6
7/30/03	SA	L	62-70	16-7
8/9/03	@SA	L	52-69	16-8
8/23/03	SA	W	83-70	17-8
7/2/04	SA	W	87-80 (O	T)18-8
7/9/04	@SA	W	66-61	19-8
7/31/04	@SA	W	79-67	20-8
9/1/04	SA	W	77-69	21-8
5/31/05	SA	W	81-70	22-8
8/5/05	@SA	W	66-63	23-8
8/26/05	@SA	W	70-67	24-8
5/25/06	@SA	W	80-71	25-8
6/25/06	SA	W	105-80	26-8
7/3/06	SA	L	63-85	26-9
7/26/06	@SA	W	81-67	27-9
7/17/07	SA	L	61-63	27-10
8/4/07	@SA	L	67-86	27-11
8/14/07	SA	L	77-84 (O	T)27-12

6/20/08	@SA	L	75-77	27-13
7/14/08	SA	W	75-62	28-13
8/30/08	SA	W	58-53	29-13
9/5/08	@SA	L	58-76	29-14
8/4/09	SA	L	59-63	29-15
8/21/09	@SA	W	67-66 (O	Γ)30-15
9/5/09	@SA	L	72-89	30-16
9/8/09	SA	W	76-68	31-16
5/22/10	@SA	L	81-88	31-17
7/1/10	SA	W	73-63	32-17
7/18/10	@SA	L	73-83	32-18
8/8/10	SA	L	83-92	32-19
6/24/11	@SA	L	80-90 (O	T)32-2
7/12/11	@SA	W	84-74	33-20
7/18/11	SA	L	69-79	33-21
9/6/11	SA	L	65-82	33-22
6/16/12	@SA	L	85-98 (O	T)33-23
6/24/12	SA	L	71-91	33-24
6/28/12	@SA	L	80-94	33-25
8/23/12	SA	W	101-77	34-25
6/1/13	@SA	L	78-83	34-26
6/15/13	SA	W	84-48	35-26
7/6/13	SA	W	93-66	36-26
8/31/13	@SA	W	80-67	37-26
5/25/14	SA	W	83-62	38-26
6/14/14	@SA	L	74-101	38-27
6/22/14	SA	L	69-72	38-28
8/10/14	@SA	L	76-82	38-29
7/2/15	SA	W	86-81	39-29
7/8/15	@SA	L	70-63	39-30
8/2/15	@SA	W	80-78	40-30
8/23/15	@SA	W	90-59	41-30
8/30/15	SA	W	60-52	42-30
6/2/16	SA	W	68-61	43-30
6/4/16	@SA	W	74-61	44-30
9/1/16	@SA	W	70-61	45-30
9/16/16	SA	W	71-65	46-30

Regular Season Misc. Statistics Current Streak

Current Home Streak

Won 8

Won 7

Current Road Streak

Won 4

Most Points Scored Fewest Points Allowed

105 (6/25/06) 48 (6/15/13)

Fewest Points Scored Largest Winning Margin

52 (8/9/03) 36 (6/15/13)

Most Points Allowed Largest Losing Margin

102 (6/23/97) 27 (6/14/14)

2016 Sparks Regular Season Head-to-Head Stats vs. Stars, (Won, 4-0)

	Los Angeles Sp	parks	Record (V	V-L): 4-1	Home	(2-0)	Away(2-	1)										
						3-POINT				_	REBO	UNDS						
NO	PLAYER	CP-CS	MIN	FGM-FGA	FG%	FGM-FG.	A FG%	FTM-FTA	FT%	OFF	DEF	TOT/AVG	AST	PF-DQ	STL	то	BLK	PTS/AVG
42	Lavender, J	5-5	167:33	43-73	0.589	0-0	0.000	20-20	1.000	11	30	41/8.2	8	8-0	1	9	10	106/21.2
30	Ogwumike, N	3-3	97:06	22-39	0.564	0-1	0.000	9-10	0.900	8	14	22/7.3	8	8-0	3	7	4	53/17.7
3	Parker, C	3-3	97:32	19-42	0.452	4-7	0.571	5-6	0.833	2	32	34/11.3	18	4-0	2	6	7	47/15.7
0	Beard, A	2-1	54:25	10-16	0.625	1-4	0.250	0.0	0.000	0	8	8/4.0	8	2-0	2	2	2	21/10.5
20	Toliver, K	5-5	149:35	16-36	0.444	5-17	0.294	9-9	1.000	3	14	17/3.4	21	6-0	7	14	0	46/9.2
23	Dabovic, A	4-2	90:11	13-28	0.464	3-9	0.333	7-11	0.636	- 1	3	4/1.0	11	13-0	1	3	0	36/9.0
31	Phillips, E	2-2	d8:33	4-15	0.267	2-8	0.250	3-3	1.000	- 1	3	4/2.0	4	4-0	2	3	0	13/6.5
14	Tolo, M	4-2	80:17	8-22	0.364	0-0	0.000	5- T	0.714	2	8	10/2.5	•	12-0	3	2	4	21/5.3
2	Johnson, T	5-2	123:31	6-29	0.207	3-16	0.188	3-4	0.750	0	16	16/3.2	14	14-0	5	6	0	18/3.6
24	Hoover, A	2-0	12:51	2-4	0.500	1-1	1.000	0-0	0.000	- 1	- 1	2/1.0	0	1-0	0	2	0	5/2.5
13	Abdi, F	2-0	17:48	2-7	0.235	0-2	0.000	0-1	0.000	0	4	4/2.0	1	0-0	1	1	2	4/2.0
15	Bradford, C	3-0	22:50	2-7	0.285	1-3	0.333	0.0	0.000	0	1	1/0.3	2	3-0	1	0	2	5/1.7
5	Hamson, J	3-0	11:41	2-4	0.500	0-0	0.000	0-2	0.000	4	1	5/1.7	0	1-0	0	0	4	4/1.3
12	Lister, J	1-0	06:07	0-1	0.000	0-0	0.000	0-0	0.000	0	0	0/0.0	0	1-0	0	0	0	0.00.0
21	Lacy, J	0-0	00:00	0-0	0.000	0-0	0.000	0-0	0.000	0	0	0/0.0	0	0-0	D	0	0	0.00.0
Teen	n											32				2		
Los.	Angeles Sparks	5-25	1000:00	149-323	0.461	20-68	0.294	61-73	0.836	33	135	200/40.0	101	77-0	28	57	35	379/75.8
Tean																		
OPP	ONENTS	5-25	1000:00	131-331	0.395	13-46	0.283	65-27	0.747	41	128	208/41.6	83	T\$-0	27	52	14	340.63.0





SEATTLE STORM

Manager, Public RelationsKimb Email: kveale@stormbasketball.com	perly Veale
Play-By-Play Announcer Color Analyst Elise W Audio Engineer G	Voodwood
Women's Basketball Club of Seattle	a Valavanis non Burley cia McLean Silverman
Head Coach	oppenburg Ryan Webb n Borchard



3421 Thorndyke Ave. West Seattle, WA 98119 (206) 556-7700; Fax: (206) 281-5817 www.storm.wnba.com

Storm Franchise Timeline

Manager, Basketball Operations.

Manager, Video & Equipment....

Seattle Storm 2000-present

All-Time Record vs. Storm

Overall 33-32 Home 21-11 Road 12-21

2016 vs. Storm

5/15 Sea W, 96-66 8/26 @Sea L, 72-79 9/11 @Sea L, 60-78

. Tailsa Rhea

. Erin McKinnev

2017 vs. Storm

5/13 Sea 7/8 @Sea 7/25 Sea

presented by







Regular Season Game-By-Game (33-32)

- / /				
6/13/00	@Sea	L	59-69 (O	
7/27/00	Sea	W	76-63	1-1
8/8/00	@Sea	W	60-52 (O	
6/16/01	@Sea	W	73-60	3-1
7/21/01	Sea	W	85-79	4-1
8/4/01	Sea	W	79-60	5-1
6/18/02	@Sea	W	80-68	6-1
7/11/02	@Sea	L	60-79	6-2
8/1/02	Sea	L	76-81	6-3
5/30/03	@Sea	W	77-74 (O	Γ)7-3
6/19/03	Sea	L	67-69	7-4
7/5/03	Sea	W	84-75	8-4
8/6/03	@Sea	L	56-92	8-5
5/22/04	@Sea	L	67-93	8-6
6/1/04	Sea	W	73-70	9-6
9/3/04	Sea	W	82-81	10-6
9/18/04	@Sea	W	83-80	11-6
5/21/05	@Sea	W	68-50	12-6
6/24/05	Sea	W	76-65	13-6
7/16/05	Sea	L	70-78	13-7
7/31/05	@Sea	L	72-77	13-8
5/21/06	@Sea	L	67-90	13-9
6/28/06	Sea	L	67-75	13-10
7/30/06	@Sea	W	71-70	14-10
6/24/07	Sea	L	71-83	14-11
7/3/07	@Sea	L	71-90	14-12
7/10/07	Sea	L	47-82	14-13
8/17/07	@Sea	L	77-97	14-14
6/24/08	Sea	W	76-62	15-14
7/12/08	@Sea	L	52-70	15-15
9/14/08	Sea	W	65-48	16-15
6/26/09	@Sea	L	67-69	16-16
6/28/09	Sea	W	82-55	17-16
7/22/09	@Sea	L	87-98 (30	OT)17-17
8/6/09	Sea	W	79-75 (O	T)18-17
5/16/10	@Sea	L	67-81	18-18
6/5/10	Sea	L	75-79	18-19
6/11/10	@Sea	L	60-82	18-20
7/3/10	Sea	L	62-75	18-21

8/21/10	@Sea	L	75-76	18-22
6/19/11	Sea	W	74-50	19-22
7/9/11	@Sea	L	80-99	19-23
8/28/11	@Sea	L	63-65	19-24
8/30/11	Sea	W	68-62	20-2
5/18/12	@Sea	W	72-66	21-24
5/22/12	Sea	W	74-61	22-24
6/3/12	Sea	W	67-65	23-24
7/7/12	Sea	W	83-59	24-24
8/18/12	@Sea	W	82-71	25-24
5/26/13	Sea	W	102-69	26-24
6/20/13	@Sea	W	65-64	27-24
7/25/13	Sea	L	66-73	27-25
8/20/13	@Sea	L	57-77	27-26
5/16/14	@Sea	W	80-69	28-26
6/24/14	Sea	W	65-57	29-2
7/3/14	@Sea	W	70-56	30-2
7/26/14	@Sea	W	77-69	31-26
8/15/14	Sea	W	77-65	32-26
6/6/15	@Sea	L	86-61	32-27
6/14/15	Sea	L	60-54	32-28
7/15/15	@Sea	E-L	68-61	32-29
8/11/15	Sea	L	85-77	32-30
5/15/16	Sea	W	96-66	33-30
8/26/16	@Sea	L L	72-79	33-31
9/11/16	@Sea		60-78	33-32

Regular Season Misc. Statistics Current Streak

Lost 2

Current Home Streak

Won 1

Current Road Streak

Lost 4

Most Points Scored Fewest Points Allowed

102 (5/26/13) 48 (9/14/08)

Fewest Points Scored Largest Winning Margin

47 (7/10/07) 33 (5/26/13)

Most Points Allowed Largest Losing Margin

99 (7/9/11) 36 (8/6/03)

2016 Sparks Regular Season Head-to-Head Stats vs. Storm, (Lost, 1-2)

	Los Angeles Spark	s R	ecord (V	V-L) : 1-2	Home	e(1-0) A	way(0-	2)										
						3-POINTREBOUNDS												
NO	PLAYER	GP-GS	MIN	FGM-FGA	FG%	FGM-FGA	FG%	FTM-FTA	FT%	OFF	DEF	TOT/AVG	AST	PF-DQ	STL	то	BLK	PTS/AVG
30	Ogwumike, N	2-2	53:19	15-21	0.714	3-3	1.000	8-8	1.000	3	11	14/7.0	6	8-0	1	6	3	41/20.5
3	Parker, C	3-3	86:17	23-47	0.489	4-14	0.286	11-18	0.611	1	24	25/8.3	12	8-0	5	8	1	61/20.3
17	Carson, E	3-3	70:47	10-24	0.417	4-8	0.500	4-4	1.000	0	4	4/1.3	4	7-0	2	1	1	28/9.3
42	Lavender, J	3-0	70:42	13-29	0.448	0-0	0.000	0-2	0.000	2	11	13/4.3	2	4-0	2	7	2	26/8.7
20	Toliver, K	2-2	64:31	7-18	0.389	2-7	0.286	1-1	1.000	1	7	8/4.0	9	3-0	3	1	0	17/8.5
0	Beard, A	3-3	81:34	8-14	0.571	0-2	0.000	1-2	0.500	4	7	11/3.7	7	9-0	7	5	1	17/5.7
12	Gray, C	3-1	54:56	5-12	0.417	1-5	0.200	4-4	1.000	0	3	3/1.0	2	5-0	0	5	0	15/5.0
23	Dabovic, A	2-0	37:48	2-8	0.250	0-0	0.000	4-4	1.000	0	1	1/0.5	3	4-0	4	3	0	8/4.0
21	Wauters, A	2-1	11:15	3-5	0.600	0-0	0.000	1-2	0.500	1	2	3/1.5	1	1-0	0	1	0	7/3.5
10	Belyakova, E	3-0	43:03	3-11	0.273	0-5	0.000	2-2	1.000	0	1	1/0.3	2	5-0	2	2	0	8/2.7
28	Dubljevic, J	2-0	12:57	0-2	0.000	0-0	0.000	0-0	0.000	0	1	1/0.5	1	1-0	0	1	0	0/0.0
7	Gruda, S	1-0	10:42	0-1	0.000	0-0	0.000	0-0	0.000	0	0	0/0.0	0	3-0	1	0	0	0/0.0
35	Knight, W	1-0	02:09	0-1	0.000	0-1	0.000	0-0	0.000	0	0	0/0.0	0	0-0	0	0	0	0/0.0
Tear																		
Los	Angeles Sparks	3-15	600:00	89-193	0.461	14-45	0.311	36-47	0.766	12	72	94/31.3	49	58-0	27	41	8	228/76.0
Γear	n											27				4		
OPP	ONENTS	3-15	600:00	80-176	0.455	17-55	0.309	46-55	0.836	19	80	126/42.0	50	51-0	22	56	3	223/74.3





WASHINGTON MYSTICS



Email: kcolimon@monumentalsports.com

Phone: 202.527.7535

General Manager & Head Coach Mike Thibault
Assistant Coach Marianne Stanley
Assistant Coach Eric Thibault
Athletic Trainer Navin Hettiarachch
Basketball Operations Manager Maria Giovannetti



601 F Street NW Washington, DC 20004 (202) 527-7540; Fax: (202) 527-7539 www.wnba.com/mystics

Mystics Franchise Timeline

Washington Mystics 1998-present

All-Time Record vs. Mystics

 Overall
 26-12

 Home
 13-5

 Road
 13-7

2016 vs. Mystics

5/20 @Was W, 97-67 7/10 Was W, 93-82 7/22 @Was W, 95-75

2017 vs. Mystics

5/19 Was 7/2 Was 8/16 @Was

presented by







Regular Season Game-By-Game (26-12)

11090		000011	<u> </u>	
7/29/98	@Was	W	77-68	1-0
8/3/98	Was	W	86-72	2-0
8/9/98	@Was	L	74-76	2-1
7/31/99	Was	W	81-64	3-1
8/14/99	@Was	L	53-55	3-2
6/26/00	@Was	W	74-72	4-2
7/6/00	Was	W	79-70	5-2
7/14/01	@Was	W	62-50	6-2
6/27/02	Was	W	73-69	7-2
7/9/03	@Was	W	97-91	8-2
7/22/03	Was	W	77-73	9-2
5/25/04	@Was	W	95-79	10-2
7/21/04	Was	W	96-76	11-2
5/26/05	@Was	W	84-75	12-2
7/19/05	Was	L	68-74	12-3
7/1/06	Was	W	80-75	13-3
8/1/06	@Was	L	74-84	13-4
6/15/07	@Was	W	89-80	14-4
8/9/07	Was	L	75-80	14-5
5/31/08	@Was	W	70-59	15-5
6/26/08	Was	L	74-77 (OT	
7/11/09	@Was	L	63-75	15-7
8/18/09	Was	W	72-69	16-7
5/28/10	Was	W	81-75	17-7
6/24/10	@Was	L	53-68	17-8
7/17/11	Was	L	85-89 (OT	
8/23/11	@Was	W	86-82 (OT) 18-9
6/18/12	Was	W	101-70	19-9
9/7/12	@Was	W	96-68	20-9
6/23/13	Was	W	76-69	21-9
8/4/13	@Was	W	75-57	22-9
6/1/14	@Was	L	84-92 (3C	
7/17/14	Was	L	75-79	22-11

6/23/15 9/3/15	@Was	L	84-80	22-12
5/20/16	<u>Was</u> @Was	W	93-91 97-67	23-12 24-12
7/10/16	Was	W	93-82	25-12
7/22/16	@Was	W	95-75	26-12

Regular Season Misc. Statistics

Current Streak

Won 4

Current Home Streak

Won 2

Current Road Streak

Won 2

Most Points Scored Fewest Points Allowed

101 (6/18/12) 50 (7/14/01)

Fewest Points Scored Largest Winning Margin

53 (Twice) 31 (6/18/12)

Most Points Allowed Largest Losing Margin

92 (6/1/14) 15 (6/24/10)

2016 Sparks Head-to-Head Stats vs. Mystics (Won, 3-0)

	Los Angeles Spark	3 100	ooid (i	N-L): 3-0	Home	-(1-0) /	away(2-	٠,										
						3-POINT					REBO	UNDS						
NO	PLAYER	GP-GS	MIN	FGM-FGA	FG%	FGM-FGA	FG%	FTM-FTA	FT%	OFF	DEF	TOT/AVG	AST	PF-DQ	STL	то	BLK	PTS/AVC
30	Ogwumike, N	3-3	83:26	20-28	0.714	1-1	1.000	15-18	0.833	6	17	23/7.7	8	6-0	1	5	3	56/18.7
3	Parker, C	3-3	78:38	20-37	0.541	7-12	0.583	5-8	0.625	5	20	25/8.3	21	4-0	4	10	2	52/17.3
42	Lavender, J	3-0	56:00	20-27	0.741	0-0	0.000	3-4	0.750	3	8	11/3.7	4	2-0	1	1	2	43/14.3
20	Toliver, K	3-3	88:38	12-23	0.522	9-16	0.563	1-1	1.000	2	2	4/1.3	12	5-0	3	3	1	34/11.3
23	Dabovic, A	1-0	19:18	3-5	0.600	0-2	0.000	3-4	0.750	0	0	0/0.0	5	1-0	3	1	0	9/9.0
0	Beard, A	3-3	74:17	8-16	0.500	0-1	0.000	7-8	0.875	2	4	6/2.0	7	7-0	9	3	1	23/7.7
21	Wauters, A	2-0	20:11	6-6	1.000	0-0	0.000	3-4	0.750	1	2	3/1.5	1	1-0	0	2	0	15/7.5
28	Dubljevic, J	1-0	10:18	2-4	0.500	1-2	0.500	2-2	1.000	0	1	1/1.0	1	0-0	0	1	0	7/7.0
17	Carson, E	3-3	68:47	5-15	0.333	2-5	0.400	4-4	1.000	0	9	9/3.0	5	5-0	4	5	2	16/5.3
10	Belyakova, E	3-0	48:32	5-16	0.313	2-9	0.222	0-2	0.000	0	5	5/1.7	6	6-0	5	1	0	12/4.0
12	Gray, C	3-0	42:33	4-12	0.333	0-2	0.000	4-6	0.667	1	3	4/1.3	6	5-0	1	1	0	12/4.0
35	Knight, W	2-0	09:22	2-3	0.667	2-2	1.000	0-0	0.000	1	0	1/0.5	0	1-0	0	1	0	6/3.0
Team																		
Los A	ingeles Sparks	3-15	600:00	107-192	0.557	24-52	0.462	47-61	0.770	21	71	115/38.3	76	43-0	31	34	11	285/95.0
Team												22				1		
OPPO	ONENTS	3-15	600:00	87-191	0.455	18-53	0.340	32-43	0.744	18	59	99/33.0	56	50-1	25	45	4	224/74.7

Life Insurance Company





VS. DEFUNCT FRANCHISES

Sacramento Monarchs (29-18)

6/27/97	Sac	W	93-73	1-0
7/15/97	@Sac	L	73-78	1-1
7/27/97	@Sac	W	84-62	2-1
8/22/97	Sac	W	88-77	3-1
6/16/98	@Sac	L	69-73	3-2
6/30/98	@Sac	L	56-58	3-3
7/8/98	Sac	L	71-76	3-4
7/15/98	Sac	W	81-76 (OT)	4-4
6/10/99	Sac	W	100-78	5-4
6/26/99	@Sac	W	76-73	6-4
7/9/99	Sac	L	72-77	6-5
8/10/99	@Sac	L	80-82	6-6
6/11/00	@Sac	L	68-75	6-7
7/5/00	@Sac	W	76-61	7-7
7/23/00	Sac	W	73-68	8-7
7/19/01	@Sac	W	83-68	9-7
7/25/01	Sac	W	80-78	10-7
8/2/01	Sac	W	67-62	11-7
6/15/02	@Sac	W	72-66 (OT)	12-7
7/5/02	Sac	W	87-65	13-7
8/3/02	@Sac	W	81-71	14-7
6/5/03	Sac	W	63-61	15-7
6/7/03	@Sac	W	79-61	16-7
6/28/03	Sac	L	60-69	16-8
7/31/03	@Sac	L	75-83	16-9
6/3/04	@Sac	L	51-68	16-10
7/17/04	Sac	L	70-79	16-11
7/29/04	@Sac	W	85-80 (OT)	
9/12/04	Sac	W	65-52	18-11
6/4/05	@Sac	L	53-81	18-12
6/11/05	Sac	W	81-74	19-12
7/29/05	@Sac	L	59-79	19-13

8/16/05	Sac	L	63-72	19-14
6/18/06	Sac	W	80-69	20-14
6/23/06	@Sac	W	77-63	21-14
8/9/06	Sac	W	69-58	22-14
6/2/07	@Sac	L	85-88	22-15
6/22/07	Sac	W	96-88 (2OT)23-15
6/27/07	Sac	W	74-66	24-15
7/24/07	@Sac	L	59-67	24-16
6/14/08	@Sac	W	74-66	25-16
7/10/08	@Sac	L	69-87	25-17
8/28/08	Sac	W	78-63	26-17
6/21/09	Sac	W	67-47	27-17
8/1/09	@Sac	W	59-56	28-17
8/14/09	Sac	L	79-85	28-18
8/15/09	@Sac	W	78-61	29-18

Charlotte Sting (12-8)

6/25/97	Cha	W	74-54	1-0
7/5/97	@Cha	L	66-78	1-1
7/21/97	@Cha	L	64-75	1-2
8/3/97	Cha	L	70-77	1-3
6/24/98	Cha	L	73-77	1-4
7/7/98	Cha	W	86-79	2-4
8/12/98	@Cha	W	65-52	3-4
6/19/99	@Cha	W	73-69	4-4
8/16/99	Cha	W	76-65	5-4
6/18/00	Cha	W	70-62	6-4
6/2/01	@Cha	W	76-67	7-4
6/19/01	Cha	W	73-69	8-4
6/1/02	@Cha	L	87-94 (OT)	8-5
8/2/03	Cha	L	73-84	8-6
6/9/04	Cha	W	82-68	9-6
6/20/04	@Cha	L	63-68 (OT)	9-7
5/28/05	@Cha	L	75-84	9-8
7/12/05	Cha	W	71-59	10-8
5/23/06	@Cha	W	72-65	11-8
7/8/06	Cha	W	66-64	12-8

Houston Comets (23-19)

6/30/97	@Hou	L	66-71 (OT)	O-1
7/16/97	Hou	W	77-52	1-1
8/1/97	Hou	L	57-81	1-2
8/9/97	@Hou	L	71-72	1-3
6/21/98	Hou	L	63-79	1-4
6/27/98	@Hou	L	64-75	1-5
7/17/98	Hou	L	68-74	1-6
8/19/98	@Hou	L	71-80	1-7
6/22/99	@Hou	L	76-84	1-8
7/18/99	Hou	W	78-65	2-8
8/12/99	@Hou	L	61-83	2-9
8/20/99	Hou	W	68-64	3-9
6/20/00	Hou	W	90-84	4-9
7/14/00	Hou	W	63-58	5-9
7/29/00	@Hou	W	84-74	6-9
5/28/01	@Hou	W	66-63	7-9
6/21/01	@Hou	L	65-69	7-10
8/11/01	Hou	W	75-64	8-10
5/27/02	@Hou	W	68-55	9-10
6/30/02	Hou	L	58-60	9-11
8/8/02	Hou	L	64-67	9-12
6/24/03	@Hou	W	71-62	10-12
7/18/03	Hou	L	74-79	10-13
8/16/03	@Hou	W	64-63	11-13
8/25/03	Hou	W	67-64	12-13
6/5/04	@Hou	L	71-75	12-14
7/10/04	@Hou	W	59-56	13-14
7/23/04	Hou	W	70-67	14-14

6/15/05	Hou	W	83-64	15-14
7/23/05	@Hou	W	69-59	16-14
8/21/05	Hou	W	55-50	17-14
8/27/05	@Hou	L	51-77	17-15
6/21/06	Hou	W	75-55	18-15
7/5/06	Hou	W	74-62	19-15
7/25/06	@Hou	W	56-52	20-15
6/13/07	Hou	W	74-71	21-15
6/20/07	@Hou	L	64-74	21-16
8/3/07	@Hou	L /	56-66	21-17
8/19/07	Hou		72-82	21-18
7/9/08	Hou	W	82-74 (OT)	22-18
7/19/08	@Hou	L	72-75 (OT)	22-19
9/6/08	@Hou	W	84-66	23-19

Cleveland Rockers (10-4)

7/3/97	@Cle	W	74-62	1-0
7/7/97	Cle	L	70-81	1-1
7/23/97	Cle	L	85-89	1-2
8/7/97	@Cle	W	87-84 (20	OT)2-2
7/12/98	Cle	W	87-66	3-2
7/27/98	@Cle	L	67-83	3-3
6/12/99	@Cle	W	75-59	4-3
7/5/99	Cle	W	74-72	5-3
7/1/00	Cle	W	75-67	6-3
6/5/01	Cle	W	58-50	7-3
6/22/01	@Cle	L	70-74	7-4
7/20/02	@Cle	W	63-50	8-4
7/7/03	Cle	W	81-75	9-4
5/27/03	@Cle	W	79-71	10-4

Portland Fire (8-1)

6/6/00	Por	W	70-57	1-0
6/17/00	@Por	W	94-81	2-0
7/11/00	Por	L	77-80	2-1
6/17/01	Por	W	90-75	3-1
7/28/01	@Por	W	88-83	4-1
8/14/01	@Por	W	67-58	5-1
6/3/02	Por	W	89-72	6-1
7/12/02	@Por	W	82-76 (OT)	7-1
7/24/02	Por	W	73-69	8-1

Miami Sol (3-1)

6/23/00	@Mia	W	68-54	1-0
7/1/01	Mia	W	86-60	2-0
5/30/02	@Mia	W	69-65	3-0
7/30/02	Mia	L	73-82	3-1







WNBA TIMELINE

April 24, 1996: Women's basketball announces "We Got Next" as the NBA Board of Governors approves the concept of a WNBA.

August 7, 1996: Val Ackerman is named first president of the WNBA.

October 23, 1996: Houston Comets forward Sheryl Swoopes becomes the first player signed by the WNBA.

October 30, 1996: WNBA announces eight teams to compete in the inaugural season – Charlotte, Cleveland, Houston, Los Angeles, New York, Phoenix, Sacramento and Utah.

January 22, 1997: The league's first 16 players are allocated to teams, an elite group comprised of Olympians and collegiate stars.

April 19, 1997: WNBA and Spalding introduce the league's official orange-and-oatmeal game ball during WNBA Pre-Draft Camp at Disney's Wide World of Sports complex in Orlando.

April 28, 1997: Tina Thompson is the first No. 1 draft pick, selected by the Houston Comets in the inaugural WNBA Draft.

June 21, 1997: The New York Liberty and the Los Angeles Sparks tip-off the first WNBA game at the Great Western Forum in Los Angeles. Sparks guard Penny Toler scores the league's first basket at 19:01. New York wins 67-57.

June 23, 1997: Utah Starzz becomes first team to pass the 100-point mark in a 102-89 victory over the Los Angeles Sparks.

July 2, 1997: New York Liberty center Rebecca Lobo wins her 100th consecutive personal victory when the Liberty defeat the Houston Comets 70-67. Winning streak comprises Lobo's 35-0 senior season at the University of Connecticut, 60-0 as member of U.S. Olympic Team and 5-0 as a member of the Liberty. The streak ends at 102.

August 30, 1997: The Houston Comets become the first WNBA Champions, employing the unstoppable Cynthia Cooper and a suffocating defense for a 65-51 victory over the New York Liberty at The Summit.

October 1, 1997: The WNBA announces that franchises in Detroit and Washington will join the fold as expansion teams for the 1998 season.

April 22, 1998: The league announces the addition of expansion teams in Orlando and Minnesota for the 1999 season, bringing the total number of teams to 12.

June 19, 1998: Los Angeles Sparks center Lisa Leslie sets a WNBA record by pulling down 21 rebounds in the Sparks' victory over the New York Liberty.

June 21, 1998: Lisa Leslie notches her seventh-straight double-double, setting a WNBA record.

July 18, 1998: Houston's Cynthia Cooper becomes the first player to reach 1,000 points during Comets' 75-44 rout of the Sacramento Monarchs.

July 29, 1998: Sacramento Monarchs guard Ticha Penicheiro dishes out 16 assists in a 75-67 loss vs. the Cleveland Rockers to set a WNBA record.

August 29, 1998: In Game 2 of the WNBA Finals, the Houston Comets, trailing the Phoenix Mercury 1-0 in the best-of-three series, erases a 12-point deficit in the final 7:24 to force overtime. Houston wins the series and claims its second of four titles.

April 29, 1999: The WNBA and WNBPA reaches final accord as the league's first Collective Bargaining Agreement is signed.

June 7, 1999: WNBA announces the addition of four expansion teams for the 2000 season – Indiana, Miami, Portland and Seattle. The WNBA family now includes 16 teams.

June 29, 1999: The Sacramento Monarchs and the Minnesota Lynx combine for a WNBA-record 21 three-pointers (10 by Sacramento, 11 by Minnesota) in the Monarchs' 86-72 victory over the Lynx.

July 14, 1999: Whitney Houston sings the National Anthem in front of an electrified crowd on hand at Madison Square Garden to witness the Inaugural WNBA All-Star Game. The West defeats the East 79-61 and Lisa Leslie is named MVP.

July 27, 1999: Sheryl Swoopes records the WNBA's first triple-double with 15 points, 14 rebounds and 10 assists in an 85-46 win over Detroit at the Compaq Center.

September 4, 1999: New York Liberty guard Teresa Weatherspoon nails a shot from beyond the midcourt line with 2.4 seconds remaining to give the Liberty a 68-67 victory over the Houston Comets in Game 2 of the WNBA Finals. The shot sends the series to a decisive Game 3, which the Comets win to claim their third straight WNBA title.

June 7, 2000: Cleveland Rockers forward Eva Nemcova ends her record-streak of 66 consecutive free throws with a miss against Orlando. Nemcova did not miss from the foul line from June 14, 1999 to June 5, 2000.

July 17, 2000: The West defeats the East 73-61 at the 2000 WNBA All-Star Game, hosted by the Phoenix Mercury at America West Arena. Houston's Tina Thompson captures MVP honors.

August 25, 2000: Cleveland Rockers guard Suzie McConnell Serio is named the recipient of the first Kim Perrot Sportsmanship Award presented by American General, named in honor of Houston's Kim Perrot, who died of cancer in 1999.

August 26, 2000: Cynthia Cooper turns in a clutch performance to earn her fourth WNBA Finals MVP as the Houston Comets claim fourth straight title by defeating the New York Liberty. In Game 1 at Madison Square Garden, Cooper converts a crucial three-point play with 25.4 seconds remaining to push the Comets' lead to five. In Game 2, she scored six of her 25 points in overtime and nine of Houston's final 18 points. It marks Cooper's last appearance in the WNBA Finals. She retires as the WNBA's all-time scoring leader.





June 2, 2001: Houston's Van Chancellor becomes first WNBA coach to record 100 victories as the Comets defeat the Detroit Shock 74-73.

June 7, 2001: Utah Starzz center Margo Dydek records the WNBA's second triple-double, setting a league record for blocked shots in the process as her 12 points, 11 rebounds and 10 blocks leads Utah to an 82-79 win over Orlando.

July 3, 2001: Washington and Seattle battle through quadruple overtime – the longest game in WNBA history – before the Mystics edge the Storm 72-69.

July 7, 2001: Minnesota Lynx guard Katie Smith sets the WNBA single-game scoring record with a 46-point performance, including six three-pointers, in a 100-95 overtime loss to Los Angeles.

July 14, 2001: The West wins the 2001 WNBA All-Star Game in Orlando, defeating the East 80-72. Lisa Leslie earns her second All-Star MVP award.

July 30, 2001: Lisa Leslie scores her 2,538th point to become the WNBA's career scoring leader, surpassing Cynthia Cooper.

August 10, 2001: Katie Smith scores 22 points in Minnesota's 65-51 win over Seattle to break the WNBA single-season scoring record of 686 points set by Cynthia Cooper in 1999.

August 11, 2001: Los Angeles becomes the first team to go undefeated at home for an entire season, finishing 16-0 at the STAPLES Center.

August 27, 2001: The Charlotte Sting, after dropping the opener of the Eastern Conference Finals at home, go into Madison Square Garden and take both games against the Liberty to derail New York's hopes of making a third consecutive trip to the WNBA Finals. Charlotte advances to the Finals after a 1-10 season start.

September 1, 2001: The Los Angeles Sparks claim their first WNBA Championship to give the city of Los Angeles a sweep of professional basketball titles in 2001. Lisa Leslie becomes the first WNBA player to capture all three MVP awards in the same season, joining NBA greats Shaquille O'Neal, Michael Jordan and Willis Reed as the only pro hoopsters to accomplish this feat. Sparks coach Michael Cooper becomes the first person to claim NBA and WNBA titles, having won five championships as a player with the Lakers.

September 1, 2001: The WNBA welcomes its 10 millionth fan prior to Game 2 of the WNBA Finals at the STAPLES Center.

November 13, 2001: The Seattle Storm win the first pick in the 2002 WNBA Draft in the inaugural WNBA Draft Lottery.

June 4, 2002: Katie Smith becomes the WNBA's all-time career leader for three-pointers (233), surpassing Cynthia Cooper (232).

June 5, 2002: Teresa Weatherspoon becomes the first WNBA player to record 1,000 assists during the Liberty's 60-59 victory over the Detroit Shock at Madison Square Garden.

June 8, 2002: The Orlando Miracle and the Cleveland Rockers square off for the longest game in WNBA history. The Miracle claims a 103-99 victory in the 2:57 contest that spans three overtime periods.

June 22, 2002: Utah Starzz forward Natalie Williams records the first 20/20 performance in WNBA history when she scores 22 points and grabs 20 rebounds in Utah's 77-61 win over the Sacramento Monarchs at ARCO Arena.

July 15, 2002: The West earns its fourth straight victory in the 2002 WNBA All-Star Game in Washington, D.C., edging the East 81-76. Lisa Leslie takes All-Star MVP honors for the second straight year and third time in her career.

July 22, 2002: Lisa Leslie becomes the first WNBA player to record 3,000 points during the Sparks' 92-84 victory over Orlando at the STAPLES Center. Leslie records 24 points and 21 rebounds (tying the league record she set on 6/19/98) in the victory.

July 30, 2002: Lisa Leslie becomes the first WNBA player to dunk in a game when she throws down a one-handed breakaway layup with 4:44 remaining in the first half in Los Angeles' 82-73 loss to Miami at the STAPLES Center.

August 9, 2002: Margo Dydek becomes the first WNBA player to record 500 career blocks.

August 15, 2002: Washington Mystics forward Chamique Holdsclaw becomes the first player to lead the league in both scoring (19.9 ppg) and rebounding (11.6 rpg) in a single season.

August 29, 2002: Los Angeles Sparks

rookie guard Nikki Teasley nails the game-winning shot in the waning seconds of Game 2 of the WNBA Finals to give the Sparks their second consecutive WNBA Championship, defeating the New York Liberty. Lisa Leslie earns WNBA Finals MVP honors for the second straight year.

October 8, 2002: The NBA Board of Governors votes to restructure the WNBA to allow individual team ownership, to allow teams to be owned by non-NBA owners and to be located in non-NBA markets.

October 21, 2002: The WNBA announces that the Miracle will be relocated from Orlando to a city to be designated by the WNBA.

November 27, 2002: The Miami Heat organization elects not to assume ownership of the Sol.

December 5, 2002: The WNBA announces that the Utah Starzz will relocate to San Antonio for the 2003 season.

December 30, 2002: The Portland Trailblazers organization elects not to assume ownership of the Fire.

January 10, 2003: San Antonio announces "Silver Stars" as its official team name.

January 28, 2003: The Connecticut Sun join the WNBA for 2003, as the Mohegan Tribe of Indians become the first non-NBA owner in league history. The Orlando Miracle become the Connecticut Sun.

April 24, 2003: The WNBA holds the second annual Draft Lottery and a Dispersal Draft to disseminate players from the Miami Sol and Portland Fire. The Cleveland Rockers win the lottery, while the Detroit Shock make Ruth Riley, formerly of the Sol, the first selection in the Dispersal Draft.

April 25, 2003: At 3 a.m., the WNBA and the WNBAPA sign the league's second Collective Bargaining Agreement. The agreement is for four years, with a league option for a fifth, and gives WNBA players the first free agency rights in the history of women's professional team sports.





April 25, 2003: The league holds the 2003 WNBA Draft, and Cleveland takes Mississippi State's LaToya Thomas as the first overall pick.

May 23, 2003: Chamique Holdsclaw breaks the WNBA record for rebounds in a game grabbing 24 in the Washington Mystics season-opening win over the Charlotte Sting. She also added 22 points and become the first WNBA player to record two 20-point, 20-rebound performances in a career.

June 7, 2003: Seattle Storm center Lauren Jackson becomes the youngest player in WNBA history to reach the 1,000 point milestone at age 22.

June 10, 2003: Minnesota's Katie Smith becomes the first WNBA player to record 300 three-point field goals in her career.

July 12, 2003: The West captures its fifth straight WNBA All-Star victory at New York's Madison Square Garden by defeating the East All-Stars 84-75, while Los Angeles's Nikki Teasley earns MVP honors.

August 25, 2003: Nikki Teasley finishes the year averaging 11.5 points, 6.3 assists, and 5.1 rebounds becoming the first player in WNBA history to average more than ten points, five assists, and five rebounds in a season.

September 14, 2003: Seattle's Lauren Jackson becomes the first international player to win the WNBA's Most Valuable Player award.

September 16, 2003: The Detroit Shock win their first WNBA title against the Los Angeles Sparks in front of a sell-out crowd and record attendance of 22,076. Detroit's Ruth Riley records a career high 27 points in Game 3 and earns the series MVP.

September 23, 2003: Rebecca Lobo, one of three original WNBA players, (together with Sheryl Swoopes and Lisa Leslie) signed by the league, retires after a seven-year career.

December 3, 2003: The Phoenix Mercury win the first pick in the WNBA Draft in the 2004 WNBA Draft Lottery.

December 17, 2003: The Board of Governors announces three rules changes. The three-point line moves from 19 feet 9 inches to 20 feet 6½ inches, and the lane is widened from 12 feet to the NBA width of 16 feet. The 30-second shot clock resets to 20 seconds (as opposed to 30 seconds under the previous rule) when a defensive foul or other defensive violation occurs with less than 20 seconds remaining on the shot clock.

January 6, 2004: The WNBA holds a Dispersal Draft to disseminate the players from the Cleveland Rockers. The Phoenix Mercury select forward Penny Taylor with the first overall selection.

April 17, 2004: The league holds the 2004 WNBA Draft, and Phoenix takes the University of Connecticut's Diana Taurasi as the No. 1 overall pick.

June 17, 2004: Ticha Penicheiro passes Teresa Weatherspoon to take over the No. 1 spot in career assists.

July 29, 2004: Lisa Leslie scores her 4,000th career point and becomes the first WNBA player to reach the milestone.

August 2-31, 2004: The WNBA stops play to give players the opportunity to compete in the 2004 Olympic Games in Athens, Greece.

August 5, 2004: USA Basketball defeats the WNBA All-Stars 74-58 as the two teams face-off in the historic game at Radio City Music Hall in New York City. The game was a send off for the US Women's National Team as they prepared to compete in the 2004 Olympic Games in Athens.

September 10, 2004: Lisa Leslie re-

cords the WNBA's third triple-double, tying Margo Dydek's record for blocked shots in the process as her 29 points, 15 rebounds and 10 blocked shots leads Los Angeles to an 81-63 victory over the Detroit Shock.

October 12, 2004: The Seattle Storm win their first WNBA title against the Connecticut Sun before a sell-out crowd of 17,072. For the first time in WNBA history, all three games of the WNBA Finals were sell-outs.

Seattle guard Betty Lennox averaged 22.3points for the three games on her way to earning the series MVP.

December 1, 2004: The Charlotte Sting beat the odds to win the first pick in the 2005 WNBA Draft in the fourth annual WNBA Draft Lottery. Charlotte had only a 9.7 percent chance of capturing the first pick.

February 8, 2005: NBA Commissioner David Stern announces that the WNBA will be expanding to Chicago for the 2006 season. The Chicago Sky becomes the second WNBA team to be owned and run by an entity outside of the NBA. In 2003, the Connecticut Sun became the first independently owned and operated WNBA team.

February 15, 2005: Donna Orender is appointed by David Stern as the second president of the WNBA.

April 16, 2005: The league holds the 2005 WNBA Draft, and Charlotte takes the University of Minnesota center Janel McCarville as the No. 1 overall pick.

May 24, 2005: Sheila Johnson, co-founder of Black Entertainment Television, becomes the WNBA's first African-American female owner when she joined Ted Leonsis' Lincoln Holdings LLC, which in turn purchased the Washington Mystics from Washington Wizards' owner Abe

July 13, 2005: Katie Smith becomes the first woman in U.S. basketball history to score 5,000 points in her professional career (WNBA and ABL).





August 18, 2005: Anne Donovan becomes the first female WNBA coach – and fourth overall in the league – to win 100 games.

September 18, 2005: Sheryl Swoopes becomes the first three-time WNBA Most Valuable Player in league history.

September 20, 2005: The Sacramento Monarchs clinch the 2005 WNBA Championship, bringing the city of Sacramento their first basketball title.

October 24, 2005: The Minnesota Lynx beat the odds to win the first pick in the 2006 WNBA Draft in the fifth annual WNBA Draft Lottery. Minnesota had only a 16.7 percent chance of capturing the first pick.

February 1, 2006: The WNBA announces the 2006 WNBA Draft and Pre-Draft Camp will be held in Boston, site of the NCAA Women's Final Four. The WNBA events will conclude a week-long celebration of women's basketball emanating from Boston.

April 5, 2006: The league holds the 2006 WNBA Draft, and Minnesota takes the Louisiana State University's Seimone Augustus as the No. 1 overall pick.

June 13, 2006: The WNBA All-Decade Team is selected by fans, a panel of national and WNBA-market media and the league's current players and coaches. The team is comprised of the 10 best and most influential players from its first 10 years of play. Players named were: Sue Bird, Tamika Catchings, Cynthia Cooper, Yolanda Griffith, Lauren Jackson, Lisa Leslie, Katie Smith, Dawn Staley, Sheryl Swoopes and Tina Thompson. Van Chancellor, who led the Houston Comets to consecutive WNBA championships in the league's first four seasons, was named the WNBA's Coach of Decade.

June 23, 2006: In a game against the San Antonio, Los Angeles Sparks center Lisa Leslie scores the 5,000th point in her WNBA career and becomes the first player in WNBA history to reach that milestone.

July 12, 2006: The 2006 WNBA All-Star Game takes place at New York City's Madison Square Garden. Four rookies – Seimone Augustus, Cappie Pondexter, Sophia Young and Candice Dupree – are named All-Stars. The East squad, led by All-Star MVP Katie Douglas of the Connecticut Sun, earns its first-ever victory with a 98-82 decision. Off the court, the

inaugural All-Star Salute: Celebrating Inspiration Luncheon is a key highlight of the festivities as former Secretary of State Madeleine Albright is the keynote speaker.

August 10, 2006: Diana Taurasi scores a WNBA single-game record 47 points in a triple-overtime game against Houston. Taurasi would also finish the 2006 season with new WNBA records for most points in a single-season (860) and highest scoring average in a single season (25.3).

August 30, 2006: As part of the League's 10th Anniversary season, the WNBA Greatest Moment presented by AOL.com is unveiled during Game 1 of the 2006 WNBA Finals. Fans, who were able to log on towww.aol.com/wnba, voted Teresa Weatherspoon's half-court, buzzer-beater – a shot that propelled the New York Liberty to victory in Game 2 of the 1999 WNBA Finals and on to a deciding Game 3 against the Houston Comets – as their favorite moment in the WNBA's 10-year history.

September 3, 2006: Lisa Leslie of the Los Angeles Sparks is named MVP for the third time in her career after having also earned the honor in 2001 and 2004. Leslie joined the Houston Comets' Sheryl Swoopes as the only players in WNBA history to capture MVP honors three times.

September 9, 2006: The 2006 WNBA Finals see the Detroit Shock earn their second league championship when they topped the Sacramento Monarchs in the first WNBA Finals match up ever to reach a fifth and deciding game. The historic game featured a sellout crowd of 19,671 at Joe Louis Arena in Detroit, the second highest Finals crowd in WNBA history. Detroit's Deanna Nolan is named Finals MVP.

October 26, 2006: The Phoenix Mercury wins the sixth annual Draft Lottery and earns the top pick in the 2007 WNBA Draft. It marks the first time that the team whose odds of winning the top pick were mathematically the smallest actually came away with the #1 pick.

November 7, 2006: The WNBA announces the creation of the Dawn Staley Community Leadership Award. The award will be presented to the player who best exemplifies the characteristics of a leader in the community and will reflect Staley's contagious leadership, spirit, charitable efforts and love for the game.

December 7, 2006: The WNBA Board of

Governors approves the sale of the Los Angeles Sparks to an investment group led by Katherine E. Goodman and Carla J. Christofferson.

December 13, 2006: The Charlotte Bobcats Organization announces that it will no longer operate the Charlotte Sting.

January 8, 2007: The WNBA holds a Dispersal Draft to disseminate the players from the Charlotte Sting. The Chicago Sky select guard Monique Currie with the first overall selection.

January 30, 2007: Rule changes are announced for the 2007 season and include the following: the backcourt rule requires offensive teams to bring the ball across the mid-court line within eight seconds rather than 10 seconds; the timeout rule requires that officials grant requests for a timeout (full or 20-second) by a player in the game or the head coach; and the teams will now be able to designate 11 active players and up to two inactive players on playoff rosters, with the ability to activate any inactive players on a game-by-game basis.

January 31, 2007: The WNBA Board of Governors approves the sale of the Houston Comets to Hilton Koch/Hilton Acquisitions, LLC.

February 16, 2007: Electronic Arts announces that six WNBA players are featured in a new videogame NBA STREET Homecourt. Sue Bird, Tamika Catchings, Lauren Jackson, Lisa Leslie, Sheryl Swoopes and Diana Taurasi are the first female professional athletes to ever be featured and go head-to-head with their male counterparts in a videogame.

March 31, 2007: Former University of Texas Head Coach Jody Conradt becomes the inaugural recipient of the WNBA Inspiring Coach Award.





April 4, 2007: The 2007 WNBA Draft presented by adidas takes place in Cleveland, marking the second straight year that the draft was held immediately following the NCAA Women's Division I Championship Game and conducted in the same city as the Final Four. The Phoenix Mercury make Lindsey Harding the top overall pick before trading her to the Minnesota Lynx in exchange for Tangela Smith. The fast-paced draft earned a place in league history when Jessica Davenport, the second overall pick, was subsequently traded from San Antonio to New York in exchange for all-star guard Becky Hammon and a future selection. It marked the first time in WNBA history that the top two picks were traded on Draft Day.

July 15, 2007: The 2007 WNBA All-Star Game, the league's eighth such contest, is played in front of a sellout audience on July 15 at the Verizon Center in Washington, D.C. A crowd of 19,487 fans witnessed the East defeat the West, 103-99, as Cheryl Ford of the Detroit Shock clinched the MVP honors. A key highlight of the All-Star festivities in 2007 was the second annual All-Star Salute: Inspiring Women Luncheon, featuring keynote speaker and Secretary of State Dr. Condoleezza Rice

July 15, 2007: Signaling a major milestone in its second decade, the WNBA reaches an eight-year agreement with ESPN to have ABC, ESPN and ESPN2 televise games through the 2016 season. The agreement was announced in conjunction with the 2007 WNBA All-Star Game by Donna Orender, WNBA President, and John Skipper, ESPN Executive Vice President, Content. The agreement extends the WNBA's relationship with ESPN, which began with the league's inaugural season in 1997, to 20 seasons.

July 24, 2007: Seattle's Lauren Jackson scores 47 points in a 97-96 overtime loss to the Washington Mystics, tying Diana Taurasi for the WNBA record for most points in a single game.

July 27, 2007: Lauren Jackson scores her 4,000th career point during a 89-75 win over the Indiana Fever, becoming the youngest and fastest player in league history to reach the milestone. Jackson reaches the milestone in 209 games.

September 5, 2007: Lauren Jackson is named MVP of the league for the second time in her career after having also earned the honor in 2003. Jackson led the WNBA in scoring, rebounding and double-doubles and was also named the WNBA's Player of the Week on five occasions. Jackson joined Lisa Leslie, Sheryl Swoopes and Cynthia Cooper as the only players in WNBA history to capture multiple MVP honors.

September 16, 2007: The 2007 WNBA Finals see the Phoenix Mercury win their first-ever championship behind the play of Diana Taurasi, Penny Taylor and Cappie Pondexter, who was named Finals MVP. The Mercury capped the most exciting WNBA season ever by defeating the defending champion Detroit Shock in five games. It marked the first time that a the WNBA Championship has been won on the road, and Mercury head coach Paul Westhead became the first head coach to win both a WNBA title and an NBA title (1980, Los Angeles Lakers). Total attendance for the 2007 WNBA Finals between the Phoenix Mercury and the Detroit Shock was 74,178, establishing a new all-time WNBA Finals record. In addition, Game 5's crowd of 22,076 at The Palace of Auburn Hills tied the all-time, single-game attendance record for the WNBA Finals (also set on Sept. 16 2003 of the 2003 WNBA Finals, Los Angeles at Detroit).

October 17, 2007: WNBA President Donna Orender announces that the City of Atlanta was awarded a WNBA expansion team for the 2008 season. The new team will be owned and operated by Atlanta businessman J. Ronald Terwilliger.

October 23, 2007: The Los Angeles Sparks win the seventh annual Draft Lottery and earned the top pick in the 2008 WNBA Draft. The Sparks won the lottery for the first time in franchise history, after tying the Minnesota Lynx for fewest wins in 2007.

January 23, 2008: The Atlanta expansion franchise unveils their team name, logo and colors. The Atlanta Dream's color scheme will consist of sky blue and red.

January 28, 2008: The WNBA and the WNBAPA sign the league's third collective bargaining agreement covering six seasons, commencing with the 2008 season and continuing through 2013.

January 29, 2008: Rule changes are announced for the 2008 season and include the following: the inbounding rule will permit a player to pass the ball anywhere (frontcourt or backcourt) on the court during the final minute of the fourth period and the final minute of any overtime period; players not occupying lane spaces shall now remain behind the

three-point line (above the free-throw line extended) during free-throws; and instant-replay rules will now require automatic video reviews by the officiating crew in the case of flagrant fouls that result in ejections and other player altercations.

February 6, 2008: The WNBA holds an Expansion Draft to build the inaugural roster of the Atlanta Dream. The Dream selected one player from each team, including Betty Lennox, Katie Feenstra, Erika DeSouza and Kristin Haynie. The Dream also orchestrated trades for Iziane Castro Marques and Ivory Latta.

February 28, 2008: Force 10 Hoops, L.L.C., the entity owned by Seattle businesswomen and civic leaders Anne Levinson, Ginny Gilder, Lisa Brummel and Dawn Trudeau, purchases the Seattle Storm. Seven WNBA teams now fall under the independent ownership model: the Atlanta Dream, Chicago Sky, Connecticut Sun, Houston Comets, Los Angeles Sparks, Seattle Storm and Washington Mystics.

April 4, 2008: North Carolina State Head Coach Kay Yow is honored with the WN-BA's Inspiring Coach Award during the Women's Final Four activities in Tampa, Florida.

April 9, 2008: The 2008 WNBA Draft presented by adidas takes place in Tampa, marking the third year that the draft was held immediately following the NCAA Women's Division I Championship Game and conducted in the same city as the Final Four. Candace Parker, Sylvia Fowles and Candice Wiggins were selected as the top three overall picks.

May 17, 2008: Candace Parker of the Los Angeles Sparks nearly posts a triple-double in her pro debut on vs. Phoenix. She had 34 points, 12 rebounds and 8 assists. Her 34 points broke the record for a rookie in a debut game.

May 29, 2008: On May 29 in a double-overtime loss at Indiana, Candace Parker becomes the first player in WNBA history to record a 5x5, which is total of five or more in five different categories. Parker had 16 points, 16 rebounds, six blocks, five assists and five steals





June 6, 2008: Tina Thompson of the Houston Comets becomes just the second player in WNBA history to reach the 5,000 point milestone, joining Lisa Leslie.

June 22 & 24, 2008: Candace Parker dunks in back-to-back games, joining Lisa Leslie as the only players to have dunked in a WNBA game.

June 28, 2008: Lisa Leslie of the Los Angeles Sparks becomes the first WNBA player to record 3,000 career rebounds.

July 30, 2008: Robin Roberts, co-anchor of ABC News' Good Morning America, is honored as the recipient of the 2008 WNBA Inspiration Award. Roberts is the keynote speaker at the WNBA Inspiring Women Luncheon in San Francisco, an event that also honored the U.S. Olympic Women's Basketball Team and served as a final send-off to the Beijing for the Olympic Games.

July 28-Aug. 27, 2008: The WNBA stops play to give players the opportunity to compete in the 2008 Olympic Games in Beijing, China. The U.S. Olympic Women's Basketball Team defeated Australia in the gold medal game, while Russia defeated China for the bronze. The United States has now won four consecutive Olympic gold medals.

August 31, 2008: Katie Smith of the Detroit Shock reaches the 5,000 career point milestone, joining Lisa Leslie and Tina Thompson.

September 5, 2008: Ticha Penicheiro of the Sacramento Monarchs becomes the first player in WNBA history to record 2,000 career assists.

October 3, 2008: Los Angeles Sparks forward Candace Parker is named the Hanns-G 'Go Beyond' Rookie of the Year as well as the WNBA Most Valuable Player presented by T-Mobile. It marks the first time a rookie won both awards in the same year. The top overall pick in the 2008 WNBA Draft, Parker capped a season in which she also earned All-WNBA First Team honors, two Hanns-G 'Go Beyond' Rookie of the Month Awards (May and July), one Player of the Week Award (Aug. 31) and the Peak Performer Rebounding Award.

October 5, 2008: The 2008 WNBA Finals see the Detroit Shock sweep the San Antonio Silver Stars in three games. The Shock earned their third championship in six years. Detroit's Katie Smith was named Finals MVP.

December 2, 2008: The League announces that the Houston Comets, an original member of the WNBA, would suspend operations.

December 9, 2008: The WNBA holds a Dispersal Draft of the Houston Comets players. Teams drafted in reverse order of their regular-season finish in 2008. The Atlanta Dream selected Sancho Lyttle with the first pick, the Washington Mystics chose Matee Ajavon with the second selection and the Chicago Sky took Mistie Williams with the third pick. December 9, 2008: The Atlanta Dream win the eighth annual WNBA Draft Lottery and earned the top pick in the 2009 WNBA Draft. The winning team had 420 chances out of 1,000 to receive the first overall selection. The lottery went exactly according to odds for the first time in WNBA history.

February 5, 2009: The WNBA Board of Governors votes to allow the expanded use of instant replay by game officials. The two modifications will allow referees to use instant replay 1.) to determine at any point during a game whether a field goal was correctly scored as a two- or three-point field goal, and, for the purposes of awarding the correct number of free throws, whether a shooter was fouled while taking a two- or three-point attempt and 2.) when the game clock malfunctions during a play concluding with no time remaining on the clock (0:00) at the end of any quarter or overtime period.

April 7, 2009: University of Tennessee head coach Pat Summit is named the recipient of the WNBA's Inspiring Coach Award.

April 9, 2009: The 2009 WNBA Draft presented by adidas takes place at the NBA Entertainment studios in Secaucus, NJ. Angel McCoughtry, Marissa Coleman and Kristi Toliver were selected as the top three overall picks.

May 13, 2009: WNBA LiveAccess, a new feature on WNBA.com that provides fans with free access to more than 200 live game Webcasts, is launched and allows fans around the world to access live game Webcasts on individual team websites.

June 1, 2009: The Phoenix Mercury announces a groundbreaking marquee partnership with LifeLock to launch the first-ever branded jersey in WNBA or NBA history. The LifeLock name will appear on the front of Phoenix Mercury player jerseys and on warm-up suits

through the 2011 season.

June 5, 2009: The Los Angeles Sparks reach an agreement with the Farmer's Insurance Group of Companies to become the second team to secure a marquee partnership and wear branded jerseys. The Farmer's Insurance Group of Companies name and logo will appear on player jerseys.

June 14, 2009: Tamika Raymond is named the recipient of the 2009 Dawn Staley Community Leadership Award. July 17, 2009: Sue Bird of the Seattle Storm reaches the 3,000-point plateau, becoming just the third player in league history to score 3,000 points and hand out 1,000 career assists. (Shannon Johnson and Vickie Johnson)

July 29, 2009: Cokie Roberts, political commentator for ABC News, senior news analyst for NPR News, and bestselling author, is honored as the recipient of the 2009 WNBA Inspiration Award. Roberts served as the keynote speaker at the WNBA Inspiring Women Luncheon in Chicago.

August 10, 2009: Lisa Leslie of the Los Angeles Sparks becomes the first player in WNBA history to record 6,000 career points.

August 15, 2009: Lauren Jackson of the Seattle Storm scores her 5,000th point against the Atlanta Dream, becoming the youngest and fastest player in league history to reach the milestone. Jackson joins Lisa Leslie, Tina Thompson and Katie Smith as the WNBA's 5,000 point scorers.

September 5, 2009: Diana Taurasi of the Phoenix Mercury scores her 4,000th point, eclipsing Lauren Jackson as the youngest and fastest player in league history to reach the milestone. Taurasi accomplishes the feat in 197 games.

September 26, 2009: Lisa Leslie tallies 22 points and 9 rebounds in the final game of her WNBA career as the Los Angeles Sparks are defeated by the Phoenix Mercury in the Western Conference Finals. Leslie had previously announced that 2009 would be her final season, and retires as the all-time WNBA record a 5x5, which is total of five or more in five different categories. Parker had 16 points, 16 rebounds, six blocks, five assists and five steals.





June 6, 2008: Tina Thompson of the Houston Comets becomes just the second player in WNBA history to reach the 5,000 point milestone, joining Lisa Leslie.

June 22 & 24, 2008: Candace Parker dunks in back-to-back games, joining Lisa Leslie as the only players to have dunked in a WNBA game.

June 28, 2008: Lisa Leslie of the Los Angeles Sparks becomes the first WNBA player to record 3,000 career rebounds.

July 30, 2008: Robin Roberts, co-anchor of ABC News' Good Morning America, is honored as the recipient of the 2008 WNBA Inspiration Award. Roberts is the keynote speaker at the WNBA Inspiring Women Luncheon in San Francisco, an event that also honored the U.S. Olympic Women's Basketball Team and served as a final send-off to the Beijing for the Olympic Games.

July 28-Aug. 27, 2008: The WNBA stops play to give players the opportunity to compete in the 2008 Olympic Games in Beijing, China. The U.S. Olympic Women's Basketball Team defeated Australia in the gold medal game, while Russia defeated China for the bronze. The United States has now won four consecutive Olympic gold medals.

August 31, 2008: Katie Smith of the Detroit Shock reaches the 5,000 career point milestone, joining Lisa Leslie and Tina Thompson.

September 5, 2008: Ticha Penicheiro of the Sacramento Monarchs becomes the first player in WNBA history to record 2,000 career assists.

October 3, 2008: Los Angeles Sparks forward Candace Parker is named the Hanns-G 'Go Beyond' Rookie of the Year as well as the WNBA Most Valuable Player presented by T-Mobile. It marks the first time a rookie won both awards in the same year. The top overall pick in the 2008 WNBA Draft, Parker capped a season in which she also earned All-WN-BA First Team honors, two Hanns-G 'Go Beyond' Rookie of the Month Awards (May and July), one Player of the Week Award (Aug. 31) and the Peak Performer Rebounding Award.

October 5, 2008: The 2008 WNBA Finals see the Detroit Shock sweep the San Antonio Silver Stars in three games. The Shock earned their third championship in six years. Detroit's Katie Smith was named Finals MVP.

December 2, 2008: The League announces that the Houston Comets, an original member of the WNBA, would suspend operations.

December 9, 2008: The WNBA holds a Dispersal Draft of the Houston Comets players. Teams drafted in reverse order of their regular-season finish in 2008. The Atlanta Dream selected Sancho Lyttle with the first pick, the Washington Mystics chose Matee Ajavon with the second selection and the Chicago Sky took Mistie Williams with the third pick. December 9, 2008: The Atlanta Dream win the eighth annual WNBA Draft Lottery and earned the top pick in the 2009 WNBA Draft. The winning team had 420 chances out of 1,000 to receive the first overall selection. The lottery went exactly according to odds for the first time in WNBA history.

February 5, 2009: The WNBA Board of Governors votes to allow the expanded use of instant replay by game officials. The two modifications will allow referees to use instant replay 1.) to determine at any point during a game whether a field goal was correctly scored as a two- or three-point field goal, and, for the purposes of awarding the correct number of free throws, whether a shooter was fouled while taking a two- or three-point attempt and 2.) when the game clock malfunctions during a play concluding with no time remaining on the clock (0:00) at the end of any quarter or overtime period.

April 7, 2009: University of Tennessee head coach Pat Summit is named the recipient of the WNBA's Inspiring Coach Award.

April 9, 2009: The 2009 WNBA Draft presented by adidas takes place at the NBA Entertainment studios in Secaucus, NJ. Angel McCoughtry, Marissa Coleman and Kristi Toliver were selected as the top three overall picks.

May 13, 2009: WNBA LiveAccess, a new feature on WNBA.com that provides fans with free access to more than 200 live game Webcasts, is launched and allows fans around the world to access live game Webcasts on individual team websites.

June 1, 2009: The Phoenix Mercury announces a groundbreaking marquee partnership with LifeLock to launch the first-ever branded jersey in WNBA or NBA history. The LifeLock name will appear on the front of Phoenix Mercury player jerseys and on warm-up suits

through the 2011 season.

June 5, 2009: The Los Angeles Sparks reach an agreement with the Farmer's Insurance Group of Companies to become the second team to secure a marquee partnership and wear branded jerseys. The Farmer's Insurance Group of Companies name and logo will appear on player jerseys.

June 14, 2009: Tamika Raymond is named the recipient of the 2009 Dawn Staley Community Leadership Award. July 17, 2009: Sue Bird of the Seattle Storm reaches the 3,000-point plateau, becoming just the third player in league history to score 3,000 points and hand out 1,000 career assists. (Shannon Johnson and Vickie Johnson)

July 29, 2009: Cokie Roberts, political commentator for ABC News, senior news analyst for NPR News, and bestselling author, is honored as the recipient of the 2009 WNBA Inspiration Award. Roberts served as the keynote speaker at the WNBA Inspiring Women Luncheon in Chicago.

August 10, 2009: Lisa Leslie of the Los Angeles Sparks becomes the first player in WNBA history to record 6,000 career points.

August 15, 2009: Lauren Jackson of the Seattle Storm scores her 5,000th point against the Atlanta Dream, becoming the youngest and fastest player in league history to reach the milestone. Jackson joins Lisa Leslie, Tina Thompson and Katie Smith as the WNBA's 5,000 point scorers.

September 5, 2009: Diana Taurasi of the Phoenix Mercury scores her 4,000th point, eclipsing Lauren Jackson as the youngest and fastest player in league history to reach the milestone. Taurasi accomplishes the feat in 197 games.

September 26, 2009: Lisa Leslie tallies 22 points and 9 rebounds in the final game of her WNBA career as the Los Angeles Sparks are defeated by the Phoenix Mercury in the Western Conference Finals. Leslie had previously announced that 2009 would be her final season, and retires as the all-time WNBA





April 7, 2011: The Washington Mystics sign a marquee partnership with Inova Health System, becoming the fifth WNBA team to have such a partnership. Players will wear Inova Hospital System's name and logo on the front of their home and away jerseys during the 2011 WNBA season.

April 7, 2011: The WNBA and partner adidas unveiled new uniforms for all 12 teams featuring Revolution 30 technology and women's basketball specific TECHFIT base layers.

April 11, 2011: The WNBA becomes the first professional sports league to conduct its annual Draft at ESPN head-quarters in Bristol, Conn. The Minnesota Lynx made Maya Moore the top overall selection of the 2011 WNBA Draft presented by adidas. Australian native Elizabeth Cambage, selected second by the Tulsa Shock, and Courtney Vandersloot, tapped third by the Chicago Sky, rounded out the top three picks.

April 21, 2011: Laurel J. Richie, a veteran of more than three decades in consumer marketing, corporate branding, public relations and corporate management, is appointed President of the WNBA, NBA Commissioner David Stern announced. Laurel leaves her post as Senior Vice President and Chief Marketing Officer for Girl Scouts of the USA to join the WNBA.

June 21, 2011: The Los Angeles Sparks host the New York Liberty at STAPLES Center in the WNBA's 15th Anniversary Game, played 15 years to the day of the league's inaugural matchup between the same two teams in LA. The Sparks won 96-91

July 23, 2011: In honor of the WNBA's 15th season, the league unveiled its "Top 15 Players of All Time" during a halftime ceremony live on ABC at the 2011 WNBA All-Star Game presented by adidas. With consideration given to on-court performance and ability, leadership, sportsmanship, and community service, as well as to contributions to team success and women's basketball, voting was conducted by fans, select national and WNBA-market media, and by current players and coaches. The players named were: Sue Bird, Tamika Catchings, Cynthia Cooper, Yolanda Griffith, Becky Hammon, Lauren Jackson, Lisa Leslie, Ticha Penicheiro, Cappie Pondexter, Katie Smith, Dawn Staley, Sheryl Swoopes, Diana Taurasi, Tina Thompson, and Teresa Weatherspoon.

August 9, 2011: In a road game at the Phoenix Mercury, Minnesota Lynx allstars Lindsay Whalen and Seimone Augustus become the 35th and 36th players to to surpass the 3,000-point mark for their respective careers, but the first pair of teammates to eclipse the mark in the same game. In the process, Augustus also tied the Mercury's Diana Taurasi as the fastest player in WNBA history to reach 3,000 (151 games). August 22, 2011: The WNBA and Boost Mobile, an industry leader in no-contract wireless service, announced a landmark multivear marketing partnership that made Boost Mobile the first league-wide marquee partner of the WNBA. As part of the deal, the Boost Mobile brand logo was subsequently featured on the front of the game jerseys of 10 of the WNBA's 12 teams. It marked the first time the WNBA had a league partner with jersey branding for multiple teams throughout the season other than adidas, the league's official outfitter.

October 2, 2011: Despite falling to the host Minnesota Lynx in Game 1 of the WNBA Finals, Atlanta Dream forward Angel McCoughtry set Finals records for points in a quarter (19 in the third), points in a half (27 in the second), and consecutive points (14 from late in the first half into the third quarter).

October 5, 2011: The Atlanta Dream's Angel McCoughtry surpasses the WNBA Finals record (set by her in 2010) for most points in a single game with 38 in a loss to the host Minnesota Lynx.

October 7, 2011: In a celebration of its 15th season, the WNBA and partner Boost Mobile unveiled the Top 15 Moments in league history as voted by fans. The top moment was Teresa Weatherspoon's half-court shot at the buzzer to win Game 2 of the 1999 WNBA Finals for the New York Liberty and send that series to a decisive third game. Ranking second was the WNBA's first ever game (NY Liberty at LA Sparks, June 21, 1997); third was Sparks' center Lisa Leslie throwing down the first dunk in WNBA history in the first half of a game vs. the Miami Sol.

October 7, 2011: The Minnesota Lynx captured their first WNBA title with a 73-67 win over the Atlanta Dream. Lynx guard/forward Seimone Augustus was named Finals MVP after leading the Lynx to a sweep in the best-of-five series. Augustus posted 22 points and seven assists in Game 1 and had a franchise-playoff record 36 points in Game 2, including 15 in the fourth quarter.

April 16, 2012: The 2012 WNBA Draft presented by Boost Mobile took place at ESPN headquarters in Bristol, CT, marking the second straight year that the draft was held on the campus of the league's broadcast partner. Stanford's Nnemkadi Ogwumike (Sparks), Tennessee's Shekinna Stricklen (Storm), Notre Dame's Devereaux Peters (Lynx), Tennessee's Glory Johnson (Shock), and Miami's Shenise Johnson (Silver Stars) were the top five picks.

June 3, 2012: Angel McCoughtry of the Atlanta Dream sets the WNBA's single-game mark for most successful free throws without a miss, going 17-for-17 vs. Chicago.

June 15, 2012: With a win over Phoenix on June 15, the defending champion Minnesota Lynx set a WNBA record for the best start to a season, going 10-0 out of the gate before being upended by Seattle.

June 16, 2012: Already the WNBA's career steals leader, Tamika Catchings also took over the top spot in league history for career free throws made when she hit 6-of-8 from the charity stripe against Chicago.

June 17, 2012: Connecticut's Tina Charles, with 23 points and 22 rebounds at Atlanta, became the first player in WNBA history to log three 20-20 games in a career.

July 14-Aug. 15, 2012: The WNBA temporarily stops play to give players the opportunity to compete in the 2012 Olympic Games in London. The U.S. Olympic Women's Basketball Team – comprised of 12 WNBA players – defeated France in the gold medal game. The win gave the United States women their fifth consecutive Olympic gold medal and, dating back to the bronze medal game in 1992, stretched the team's winning streak to 41 games.

Sept. 18, 2012: Already the WNBA's all-time leading scorer, Tina Thompson (Seattle) became the first player in the history of the league to surpass 7,000 career points with her jump shot at the 9:03 mark of the second quarter of the Storm's victory over visiting Chicago at KeyArena. The milestone capped a season in which Thompson also became the first WNBA player to top 15,000 minutes played and 2,450 field goals made.





Aug. 28, 2012: A put-back basket against San Antonio by Minnesota Lynx center McWilliams-Franklin, moved the 14-year veteran and six-time All-Star into first place on the WNBA's career list for offensive rebounds, surpassing the 1,049 of Yolanda Griffith.

Sept. 22, 2012: Temeka Johnson of the Tulsa Shock finished the regular season with the league's best single-season mark in history for three-point FG percentage (.531, 34 of 64). On the same day, Ticha Penicheiro of the Chicago Sky plays the final game of her career and, with two assists, increases her WNBA career record to 2,599.

Sept. 26, 2012: The WNBA Draft Lottery (to determine the order of selection of the 2013 WNBA Draft) was held for the first time at ESPN's studios in Bristol, Conn., live during the 6 p.m. ET edition of SportsCenter. The Phoenix Mercury ultimately won the top pick, followed in succession by the Chicago Sky, Tulsa Shock, and Washington Mystics.

Oct. 21, 2012: Indiana defeated the defending champion Minnesota Lynx 3-games-to-1, giving the Fever its first WNBA championship in franchise history. Following Game 4, an 87-78 home win at Indianapolis' Bankers Life Fieldhouse, Indiana forward Tamika Catchings was named MVP of the WNBA Finals presented by Boost Mobile. Catchings, a three-time Olympic gold medalist and the league's 2011 MVP, averaged 22.3 points, six rebounds, and two steals during the Finals.

Dec. 13, 2012: Following the league's Board of Governor's Meeting, the WNBA announces it will implement new rules regarding flopping and defensive three-seconds, while also extending the three-point line from 20 feet, 6 1/4 inches to 22 feet, 1 3/4 inches, consistent with the distance inherent in all FIBA competitions. The rules will go into effect beginning with the 2013 season.

March 28, 2013: The WNBA and ESPN announce an extension of their partnership for another six years, paving the way for WNBA games to be televised on ABC, ESPN, and ESPN2 through 2022. The announcement, made by John Skipper, President of ESPN, Inc. and Co-Chairman of the Disney Media Networks, and Laurel J. Richie, WNBA President, extends the WNBA's television relationship with ESPN to 26 years. With the deal, up to 30 live games will be televised on ABC, ESPN or ESPN2 each season, including exclusive tele-

casts of the WNBA Finals presented by Boost Mobile.

March 28, 2013: On the same day as the WNBA and ESPN announce an extension of their partnership, the league also introduced a new brand identity. The refreshed identity reflects how far the level of play has come in 16 years as stronger, more agile players have made the game more competitive. The cornerstone of the new WNBA visual identity is a more modern "Logowoman" -- the player silhouette within the logo -- that better embodies the athleticism and diversity of current WNBA players while leveraging the distinctive orange-and-oatmeal color scheme of the league's iconic game ball.

April 15, 2013: For the first time in the WNBA's 17 seasons, the league's Draft is televised live in primetime. The 2013 WNBA Draft presented by State Farm takes place for the third straight year at ESPN headquarters in Bristol, Conn., this time airing live at 8 p.m. ET on ESPN2. One of the most anticipated draft classes in league history is led by the "3 to See" -- Brittney Griner of Baylor, Elena Delle Donne of Delaware, and Skylar Diggins of Notre Dame. The Phoenix Mercury selected Griner with the No. 1 overall pick; the Chicago Sky then took Delle Donne with the No. 2 selection, and the Tulsa Shock claimed Diggins

May 27, 2013: While the WNBA's 17th season officially tipped off on May 24, it was a May 27 Memorial Day TV double-header on ESPN2 that introduced the "3 to See" - Phoenix center Brittney Griner, Chicago guard/forward Elena Delle Donne, and Tulsa guard Skylar Diggins - to WNBA fans. Griner, Delle Donne, and Diggins, the first, second, and third overall draft picks in the 2013 Draft, were the featured players as Tulsa first hosted the Washington Mystics and Phoenix then hosted Chicago.

May 27, 2013: Brittney Griner, the No. 1 overall pick in the 2013 Draft, registered two dunks in her very first game, becoming the first WNBA player ever to dunk multiple times in the same game.

June 8, 2013: The WNBA becomes the first U.S. professional basketball league to implement "Ref Cam" as part of a game telecast. A wireless, HD, mini point-of-view camera positioned at eye-level on game official Lamont Simpson. "Ref Cam" allowed viewers to virtually be on the court when Indiana hosted Phoenix during a live ABC broadcast.

uly 6, 2013: Mike Thibault moved ahead of Van Chancellor to become the head coach with the most regular-season victories in WNBA history. Thibault reached the milestone with the Washington Mystics' 62-59 win over the Seattle Storm. The win was Thibault's 212th regular-season victory as a WNBA head coach.

July 27, 2013: The Los Angeles Sparks' Candace Parker was crowned MVP of the 2013 Boost Mobile WNBA All-Star Game after setting an All-Star Game record with 23 points, topping the mark of 22 set by Swin Cash in 2009. Parker shot 10-for-13 from the field and chipped in 11 rebounds. Leading into the All-Star Game, the Chicago Sky's Elena Delle Donne became the first rookie ever to lead all vote-getters for the event.

August 18, 2013: Chicago's Sylvia Fowles became the first player in league history to post two 20-20 games in the same season. Fowles, who scored 20 points and added 21 rebounds vs. Connecticut on this date, had previously posted 24 points and 22 rebounds vs. Connecticut on May 31.

September 8, 2013: Second-year guard Riquna Williams sets a WNBA single-game scoring record with 51 points in the Tulsa Shock's win at San Antonio. The 51-point effort surpassed the previous mark of 47 set by Phoenix's Diana Taurasi in 2006 and Seattle's Lauren Jackson in 2007.

September 15, 2013: Guard Katie Smith, a veteran of 15 WNBA seasons and a seven-time WNBA All-Star, finishes her illustrious career ranked No. 1 in league history in three-point shots made (906); second in total points (6,452, trailing only Tina Thompson) and minutes played (15,725); fourth in free throws made (1,440); and fifth in field goals made (2,053).

September 22, 2013: Forward Tina Thompson, the only player to play in each of the WNBA's first 17 seasons, plays her final game as Seattle is eliminated from the playoffs by Minnesota in the Western Conference Semifinals. The nine-time WNBA All-Star selection ended her career ranked as the league's all-time leader in points (7,488), field goals made (2,630), and minutes played (16,088); second in free throws made (1,480) and total rebounds (3,070); and fourth in three-point field goals made (748).





October 10, 2013: After advancing to the WNBA Finals for the third consecutive season, the Western Conference champion Minnesota Lynx toppled the Atlanta Dream 3-games-to-0, giving Minnesota its second WNBA title in franchise history and its second crown in a three-year span. Following an 86-77 Game 3 victory at Gwinnett Arena in suburban Atlanta, Lynx forward Maya Moore, the runner-up for the regular-season MVP award, was named the MVP of the Finals. The Georgia native averaged 20 points, six rebounds, and over two assists during the Finals series.

December 10, 2013: The 13th annual WNBA Draft Lottery (to determine the order of selection of the 2014 WNBA Draft presented by State Farm) was conducted in a televised event live on ESPN during SportsCenter for the second straight year. The Connecticut Sun, which had 442 chances out of 1,000 to receive the first overall selection, the most of any of the four teams in the lottery mix, ultimately won the top pick, followed in succession by the Tulsa Shock, San Antonio Silver Stars, and New York Liberty.

January 14, 2014: The WNBA's San Antonio franchise officially changes its nickname from Silver Stars to Stars.

February 5, 2014: The WNBA and NBA Board of Governors unanimously approved the purchase of the Los Angeles Sparks by an investment group led by Earvin "Magic" Johnson and controlling owner of the Los Angeles Dodgers, Mark R. Walter. The investment group includes Dodger co-owners Todd L. Boehly, Robert L. Patton, and Stan Kasten.

March 7. 2014: The Women's National Basketball Association (WNBA) and the Women's National Basketball Players Association (WNBPA) entered into a new eight-year collective bargaining agreement, commencing with the 2014 season and continuing through 2021. The new collective bargaining agreement includes an additional 12th roster spot, salary cap increases and reduced revenue sharing thresholds, making it more likely that the players will share in league revenue growth. In addition, a new "Time Off Bonus" " (up to \$50,000 per team) can be earned by a player who limits the amount of time she will play professional basketball (and/or play for a national team) during the off-sea-

April 14, 2014: The 2014 WNBA Draft presented by State Farm is televised live

in primetime by ESPN2 from the floor of the Mohegan Sun Arena in Uncasville, Conn. Chiney Ogwumike of Stanford University is selected No. 1 overall by the Connecticut Sun and, in the process, makes history. Ogwumike and her older sister, Nneka - the No. 1 overall pick in the 2012 Draft by the Los Angeles Sparks - join NFL stars Peyton and Eli Manning as the only siblings selected with the top pick in a North American professional sports league draft. The Tulsa Shock made Baylor University's Odyssey Sims the No. 2 overall pick and the San Antonio Stars claim Notre Dame's Kayla McBride third.

July 19, 2014: Boost Mobile WNBA All-Star 2014 takes place at US Airways Center, marking the second time the All-Star event takes place in Phoenix. The first WNBA All-Star game to go into overtime is won by the East, 125-124, after the Indiana Fever's Tamika Catchings grabs a defensive rebound and dribbles the length of the floor to score the game-winning layup with 6.9 seconds to play in OT. Atlanta Dream guard Shoni Schimmel, who had been voted into the game as a starter by fans, lives up to her nickname, "Showtime Shoni," and becomes the first rookie ever to earn the All-Star game MVP award, Schimmel set All-Star records for points (29), made field goals (11), and made threepoint field goals (7). Like Schimmel, Minnesota's Maya Moore (24 points) and Tulsa's Skylar Diggins (27 points) also surpassed the previous record for points in an All-Star game (23 by Los Angeles' Candace Parker in 2013).

Aug. 5, 2014: The NBA's San Antonio Spurs announce they are hiring WNBA all-star guard Becky Hammon as an assistant coach under head coach Gregg Popovich. Hammon, then of the WN-BA's San Antonio Stars and in the midst of her 16th season as a WNBA player, becomes the first full-time, paid female assistant coach in NBA history.

Sept. 12, 2014: In the WNBA Finals, the Phoenix Mercury sweeps the Chicago Sky, 3-0, to win its third championship in franchise history. After taking the first two games of the best-of-five series at home by 21 and 29 points, respectively, the Mercury is led by guard Diana Taurasi, who scores 14 of her 24 points in the fourth quarter, and by forward Candice Dupree (24 points), as Phoenix edges host Chicago, 87-82, in Game 3. Tarausi, who is subsequently named Finals MVP for the second time in her career, breaks an 82-82 tie with an old-fashioned three-point play.

April 16, 2015: For the second straight year, the WNBA Draft presented by State Farm® is held at Mohegan Sun Arena in Uncasville, Conn. With the No. 1 overall pick, the Seattle Storm makes Notre Dame guard and consensus All-American Jewell Loyd the first Fighting Irish player ever chosen with the top selection. The Tulsa Shock choose Sweden native Amanda Zahui B. of the University of Minnesota with the second overall selection, and the Storm uses its second pick in the top three on the University of Connecticut's Kaleena Mosqueda-Lewis. Loyd and Zahui B., each of whom leave college with eligibility remaining, enter the draft by virtue of turning 22 years of age during the 2015 calendar year.

June 24, 2015: Chicago's Elena Delle Donne scores a career-high 45 points in a win over Atlanta. Coupled with her 40-point effort at Tulsa on June 6, she becomes only the fourth player in league history with two 40-point games in the same season. Delle Donne would go on to be named the 2015 WNBA MVP presented by Samsung.

July 3, 2015: Becky Hammon, a former WNBA All-Star and current NBA assistant coach with the San Antonio Spurs, becomes the first female head coach in the NBA's Las Vegas Summer League when the Spurs announce she will guide their team. Seventeen days later, on July 20, Hammon leads the Spurs to the Summer League title, becoming the first female coach to win a Summer League title.

July 20, 2015: Tulsa Shock majority owner Bill Cameron announces plans to relocate the WNBA team to the Dallas-Fort Worth area, the fourth-largest metropolitan area in the U.S. Cameron asks the WNBA to submit the request to the Board of Governors for approval.

July 21, 2015: Atlanta Dream forward/guard Angel McCoughtry becomes the second-fastest player in WNBA history to reach the 4,000-point milestone, accomplishing the feat in her 206th game (only Diana Taurasi reached the plateau in fewer games – 197).

July 23, 2015: The WNBA Board of Governors unanimously approves the relocation of the Tulsa Shock to the Dallas-Fort Worth metropolitan area. The team then finished the season in Tulsa, reaching the playoffs for the first time since relocating from Detroit prior to the 2010 season.





July 25, 2015: In a game featuring 10 firsttime All-Stars, the Western Conference defeats the Eastern Conference, 117-112, in the Boost Mobile WNBA All-Star Game at Mohegan Sun Arena in Uncasville, Conn. Minnesota Lynx forward Maya Moore is named MVP, becoming just the second player (after Lisa Leslie) to win all three of All-Star Game MVP, WNBA MVP presented by Samsung (2014) and WNBA Finals MVP presented by Boost Mobile (2013). Moore scores an All-Star Game-record 30 points, surpassing the mark of 29 set by Atlanta's Shoni Schimmel in 2014). Indiana Fever forward Tamika Catchings - who enters the game as the career All-Star leader in minutes, made field goals, total rebounds and defensive rebounds - tallies eight points and moves ahead of Leslie as the all-time scoring leader in All-Star history. Catchings also moves into the top spot in WNBA AllStar Game history for the most selections (10) and most games played (9). Seattle guard Sue Bird, selected for the ninth time, plays in her eighth All-Star Game and moves into sole possession of second place in that category.

July 28, 2015: Indiana's Tamika Catchings passes Diana Taurasi (6,722) for second place on the WNBA's all-time regular-season points list.

July 31, 2015: Nancy Lieberman, a former WNBA player and head coach, becomes the second female hired as a full-time, paid NBA assistant coach when she joins the staff of the Sacramento Kings.

Aug. 2, 2015: Seattle Storm guard Sue Bird becomes the first player in WNBA history to amass 5,000 points and 2,000 assists. She is the 13th player to reach 5,000 points.

Sept. 24, 2015: The Seattle Storm wins the 15th annual WNBA Draft Lottery presented by State Farm® and earns the top pick in the 2016 WNBA Draft presented by State Farm®. The Lottery is conducted in a televised event at ESPN's headquarters in Bristol during halftime of Game 1 of the Western Conference Finals between the Phoenix Mercury and Minnesota Lynx on ESPN2. Seattle, which entered the Lottery with the most chances to land the top pick (442 out of 1,000), wins the drawing for the second time in a row. Five months earlier, Seattle had used the top pick in the 2015 Draft to select Notre Dame guard Jewell Loyd, who would become the 2015 WNBA Rookie of the Year presented by Samsung.

Oct. 10, 2015: In Game 3 of the WNBA Finals presented by Boost Mobile, Lynx

forward Maya Moore hits one of the biggest shots in WNBA history, a game-winning three-pointer at the buzzer that gives Minnesota an 80-77 win for a 2-1 series edge. Moore's buzzer-beater is the latest in a WNBA Finals game since the New York Liberty's Teresa Weatherspoon hit a half-court buzzer-beater on Sept. 4, 1999 to win Game 2 of the WNBA Finals in Houston and send that series to a third and final game against the Comets.

Oct. 14, 2015: Led by center Sylvia Fowles, a midseason acquisition who would be named MVP of the 2015 WNBA Finals presented by Boost Mobile, the Minnesota Lynx topples the Indiana Fever in Game 5 of the best-of-five series. Minnesota wins its third title in five seasons (2011, 2013) behind head coach Cheryl Reeve and the team's core group of veteran All-Stars in Maya Moore, Seimone Augustus, Lindsay Whalen and Rebekkah Brunson. The Lynx clinches a title on its home court for the first time.

Nov. 2, 2015: In an event held at the University of Texas at Arlington, majority owner Bill Cameron announces that the Tulsa Shock, newly relocated to the Dallas Metroplex, will begin play in 2016 as the Dallas Wings.

Nov. 4, 2015 The WNBA announces that Laurel J. Richie, the third President in league history, will be leaving to pursue other interests, including serving as a board member of several for-profit and not-for-profit institutions. Richie ends a tenure that began on April 21, 2011.

Feb. 10, 2016: Lisa Borders is appointed by NBA Commissioner Adam Silver as the WN-BA's fourth President. Borders brings more than 25 years of experience in operations, marketing, government relations and public service. At the time of the announcement, Borders was serving as Chair of The Coca-Cola Foundation and Vice President, Global Community Affairs at The Coca-Cola Company.

March 15, 2016: The WNBA and Verizon announced a new leaguewide marquee partnership, making the wireless provider the league's most prominent marketing partner. As the marquee partner of the WNBA, Verizon branding will be prominently displayed on the front of 10 WNBA team jerseys: the Atlanta Dream, Chicago Sky, Dallas Wings, Indiana Fever, Los Angeles Sparks, Minnesota Lynx, New York Liberty, Phoenix Mercury, Seattle Storm and Washington Mystics.

April 14, 2016: The WNBA Draft presented by State Farm® is held at Mohegan Sun Arena in Uncasville, Conn. The Seattle Storm holds the first overall pick in the draft for the second consecutive year and selects University of Connecticut All-American Breanna Stewart, the first player in NCAA Division I history to be named Most Outstanding Player of the Final Four four times. For the first time in the history of the WNBA Draft, three players from the same school are selected with the top three picks – UConn's Stewart, Moriah Jefferson (No. 2 by the San Antonio Stars), and Morgan Tuck (No. 3 by the Connecticut Sun).

May 9, 2016: The WNBA announces the launch of WNBA LEAGUE PASS, the new full-season, live-game out-of-market subscription package that will provide fans with access to SINGLE GAME and TEAM PASS options for the first time. The new live game service, formerly called WNBA LiveAccess, will be available through WNBA. com and the WNBA App on iOS and Android devices. For the first time, WNBA LEAGUE PASS will be available on Apple TV (4th generation) and Chromecast through the WNBA App, providing users additional ways to watch WNBA games.































