2015 INDIANA FEVER

LAYOFF MEDIA GUIDE

WNBA RECORD 11 CONSECUTIVE WNBA PLAYOFF APPEARANCES













CATCHINGS















#WeAreFever OLD NATIONAL BANK







INDIANA FEVER | 2015 WNBA PLAYOFFS

- Adapting to the modified systems of a first-year coach and adjusting to injuries and absences of nine different players,
 Indiana began the 2015 campaign slowly before ripping through 14 wins in its next 17 games
 to plant itself firmly into another playoff race.
- Following in the footsteps of her former college coach and coaching mentor Lin Dunn, rookie head coach Stephanie White set a franchise record with 20 wins by a first-year coach. She is one of three rookie coaches in WNBA history to win as many games.
- The Fever won 9 of 10 following the All-Star Break to put themselves in position to capture their 11th straight playoff berth.
- The Fever are third in WNBA history in playoff appearances (12) and fourth in playoff wins (29). Indiana has reached at least
 the conference finals in four straight seasons and seven times overall, both the second-best figures in league annals. Indiana has
 won at least one playoff game in a record eight consecutive seasons.
 - Tamika Catchings has appeared in every playoff game in Fever history (56). Catchings is the league's all-time leader in playoff points, rebounds, free throws and steals.



WNBA EASTERN CONFERENCE PLAYOFF PARTICIPANTS

No. 1 Seed - New York Liberty | No. 2 Seed - Chicago Sky | No. 3 Seed Indiana Fever | No. 4 Seed Washington Mystics

TEAM PR CONTACT INFORMATION				
NEW YORK LIBERTY	Office	Cell	Email	
Vincent Novicki	(212) 465-5962	(908) 902-1621	vincent.novicki@msg.com	
CHICAGO SKY	Office	Cell	Email	
Lauren Niemiera	(312) 994-5984	(708) 846-9778	Iniemniera@chicagosky.net	
INDIANA FEVER	Office	Cell	Email	
Kevin Messenger	(317) 917-2844	(317) 370-3437	kmessenger@pacers.com	
Wes Kaminski	(317) 917-2853	(812) 631-2091	wkaminski@pacers.com	
WASHINGTON MYSTICS	Office	Cell	Email	
Ketsia Colimon	(202) 527-7535	(571) 235-6305	kcolimon@monumentalsports.com	

2015 WNBA PLAYOFFS SCHEDULF

EAST SE	MIFINALS - INDIANA (NO. 3 SI	EED, 20-14) VS. CH	ICAGO (NO. 2 SEED, 21-13)	
GAME	DATE	TIME (ET)	SITE	TV
1	Thursday, September 17	8:00 p.m.	UIC Arena (Chicago, III.)	ESPN2
2	Saturday, September 19	7:00 p.m.	Bankers Life Fieldhouse (Indianapolis, Ind.)	NBATV
3 *	Monday, September 21	8:00 p.m.	Allstate Arena (Chicago, III.)	NBATV
EAST SE	MIFINALS – NEW YORK (NO. 1	SEED, 23-11) VS. \	WASHINGTON (NO. 4 SEED, 18-16)	
GAME	DATE	TIME (ET)	SITE	TV
1	Friday, September 18	7:00 p.m.	Madison Square Garden (New York, N.Y.)	NBATV
2	Sunday, September 20	1:00 p.m.	Verizon Center (Washington, D.C.)	ESPN
3 *	Tuesday, September 22	TBD	Madison Square Garden (New York, N.Y.)	ESPN2
WEST SE	EMIFINALS – PHOENIX (NO. 2 S	SEED, 20-14) VS. TU	JLSA (NO. 3 SEED, 18-16)	
GAME	DATE	TIME (ET)	SITÈ	TV
1	Thursday, September 17	10:00 p.m.	US Airways Center (Phoenix, Ariz.)	ESPN2
2	Saturday, September 19	9:00 p.m.	BOK Center (Tulsa, Okla.)	NBATV
3 *	Monday, September 21	10:00 p.m.	US Airways Center (Phoenix, Ariz.)	NBATV
WEST SE	EMIFINALS – MINNESOTA (NO.	1 SEED, 22-12) VS.	. LOS ANGELES (NO. 4 SEED, 14-20)	
GAME	DATE	TIME (ÉT)	SITE	TV
1	Friday, September 18	9:00 p.m.	Target Center (Minneapolis, Minn.)	NBATV
2	Sunday, September 20	3:00 p.m.	The Walter Pyramid (Long Beach, Calif.)	ESPN
3 *	Tuesday, September 22	TBD	Target Center (Minneapolis, Minn.)	ESPN2
EAST FIN	IALS			
GAME	DATE	TIME (ET)	SITE	TV
1	Thursday, September 24	TBD	Higher Seed	TBD
2	Sunday, September 27	TBD	Lower Seed	TBD
3 *	Tuesday, September 29	TBD	Higher Seed	TBD
WEST FII	NALS			
GAME	DATE	TIME (ET)	SITE	TV
1	Thursday, September 24	TBD	Higher Seed	TBD
2	Sunday, September 27	TBD	Lower Seed	TBD
3 *	Tuesday, September 29	TBD	Higher Seed	TBD
WNBA FI	NALS			
GAME	DATE	TIME (ET)	SITE	TV
1	Sunday, October 4	TBD	Higher Seed	ABC
2	Tuesday, October 6	TBD	Higher Seed	ESPN2
3	Friday, October 9	TBD	Lower Seed	ESPN2
4 *	Sunday, October 11	TBD	Lower Seed	ESPN2
5 *	Wednesday, October 14	TBD	Higher Seed	ESPN2

^{*} if necessary

ALL DATES AND TIMES SUBJECT TO CHANGE



TABLE OF CONTENTS

Media Information	1
2015 WNBA Playoffs Schedule	2
2015 Indiana Fever Playoffs Roster	4
Fever Quick Facts	5
Franchise Consistency & Excellence	6
Herbert Simon, PS&E Ownership	8
Iim Morris and Rick Fuson, PS&E Executive Staff	9
Kelly Krauskopf, Fever President and General Manager	10
Fever Head Coach Stephanie White	11
Assistant Coaches Gail Goestenkors and Gary Kloppenburg	12
Fever Player Bios and Career Playoffs Statistics	14-55
Natalie Achonwa – 14-15 Tamika Catchings – 16-19 Layshia Clarendon – 20-23 Marissa Coleman – 24-27 Natasha Howard – 28-31 Briann January – 32-35	•
Natalie Achonwa – 14-15 Tamika Catchings – 16-19 Layshia Clarendon – 20-23 Marissa Coleman – 24-27 Natasha Howard – 28-31 Briann January – 32-35 Shenise Johnson – 36-39 Lynetta Kizer – 40-43 Erlana Larkins – 44-47 Maggie Lucas Jeanette Pohlen – 52-55 Shavonte Zellous – 56-59	ı. I
Marissa Coleman – 24-27 Natasha Howard – 28-31 Briann January – 32-35 Shenise Johnson – 36-39 Lynetta Kizer – 40-43 Erlana Larkins – 44-47 Maggie Lucas	; 5 – 48-51
Marissa Coleman – 24-27 Natasha Howard – 28-31 Briann January – 32-35 Shenise Johnson – 36-39 Lynetta Kizer – 40-43 Erlana Larkins – 44-47 Maggie Lucas Jeanette Pohlen – 52-55 Shavonte Zellous – 56-59	60-67
Marissa Coleman – 24-27 Natasha Howard – 28-31 Briann January – 32-35 Shenise Johnson – 36-39 Lynetta Kizer – 40-43 Erlana Larkins – 44-47 Maggie Lucas Jeanette Pohlen – 52-55 Shavonte Zellous – 56-59 Fever Notebook	60-67
Marissa Coleman – 24-27 Natasha Howard – 28-31 Briann January – 32-35 Shenise Johnson – 36-39 Lynetta Kizer – 40-43 Erlana Larkins – 44-47 Maggie Lucas Jeanette Pohlen – 52-55 Shavonte Zellous – 56-59 Fever Notebook	60-67 68-72 73-95
Marissa Coleman – 24-27 Natasha Howard – 28-31 Briann January – 32-35 Shenise Johnson – 36-39 Lynetta Kizer – 40-43 Erlana Larkins – 44-47 Maggie Lucas Jeanette Pohlen – 52-55 Shavonte Zellous – 56-59 Fever Notebook 2015 WNBA Regular Season Statistics 2015 Fever Statistics & Game Recaps	60-67 68-72 73-95 96-97
Marissa Coleman – 24-27 Natasha Howard – 28-31 Briann January – 32-35 Shenise Johnson – 36-39 Lynetta Kizer – 40-43 Erlana Larkins – 44-47 Maggie Lucas Jeanette Pohlen – 52-55 Shavonte Zellous – 56-59 Fever Notebook 2015 WNBA Regular Season Statistics 2015 Fever Statistics & Game Recaps Fever vs. Chicago Sky, Eastern Conference Semifinals	60-67 68-72 73-95 96-97
Marissa Coleman – 24-27 Natasha Howard – 28-31 Briann January – 32-35 Shenise Johnson – 36-39 Lynetta Kizer – 40-43 Erlana Larkins – 44-47 Maggie Lucas Jeanette Pohlen – 52-55 Shavonte Zellous – 56-59 Fever Notebook 2015 WNBA Regular Season Statistics 2015 Fever Statistics & Game Recaps Fever vs. Chicago Sky, Eastern Conference Semifinals Fever vs. New York Liberty, Possible Eastern Conference Finals Opponent	/ 5 – 48-51 /
Marissa Coleman – 24-27 Natasha Howard – 28-31 Briann January – 32-35 Shenise Johnson – 36-39 Lynetta Kizer – 40-43 Erlana Larkins – 44-47 Maggie Lucas Jeanette Pohlen – 52-55 Shavonte Zellous – 56-59 Fever Notebook 2015 WNBA Regular Season Statistics 2015 Fever Statistics & Game Recaps Fever vs. Chicago Sky, Eastern Conference Semifinals Fever vs. New York Liberty, Possible Eastern Conference Finals Opponent Fever vs. Washington Mystics, Possible Eastern Conference Finals Opponent	/ 5 – 48-51 /

INDIANA FEVER PLAYOFFS ROSTER

ALPH	ABETICAL ROSTER							
NO	PLAYER	POS	HT	WT	BIRTHDATE	SCHOOL 'YR	WNBA YRS	PRONUNCIATION
11	Natalie Achonwa	С	6-4	183	11/22/1992	Notre Dame '14	R	Natalie ACHONWA – uh-CHON-wuh
24	Tamika Catchings	F	6-1	167	07/21/1979	Tennessee '01	14	TAMIKA Catchings – tuh-MEE-kuh
5	Layshia Clarendon	G	5-9	140	05/02/1991	California '13	2	LAYSHIA Clarendon – LAY-shuh (rhymes with Asia)
25	Marissa Coleman	G-F	6-1	160	01/04/1987	Maryland '09	6	
33	Natasha Howard	F	6-3	169	09/02/1991	Florida State '14	1	
20	Briann January	G	5-8	144	01/11/1987	Arizona State '09	6	BRIANN January – bree-ON
42	Shenise Johnson	G	5-11	172	12/08/1990	Miami '12	3	SHENISE Johnson – shuh-NIECE
12	Lynetta Kizer	F	6-4	230	04/04/1990	Maryland '12	3	
2	Erlana Larkins	F	6-1	205	04/02/1986	North Carolina '08	5	ERLANA Larkins – er-LANE-uh
8	Maggie Lucas	G	5-10	152	11/29/1991	Penn State '14	1	
32	Jeanette Pohlen	G	6-0	171	05/02/1989	Stanford '11	3	Jeanette POHLEN – PO-lin
1	Shavonte Zellous	G	5-10	155	08/28/1986	Pittsburgh '09	6	SHAVONTE ZELLOUS – shuh-VON-tay ZELL-us
	IERICAL ROSTER							
NO	PLAYER	POS	нт	WT	BIRTHDATE	SCHOOL 'YR	WNBA YRS	PRONUNCIATION
NO 1	PLAYER Shavonte Zellous	G	5-10	155	08/28/1986	Pittsburgh '09	6	SHAVONTE ZELLOUS – shuh-VON-tay ZELL-us
NO 1 2	PLAYER Shavonte Zellous Erlana Larkins	G F	5-10 6-1	155 205	08/28/1986 04/02/1986	Pittsburgh '09 North Carolina '08	6 5	SHAVONTE ZELLOUS – shuh-VON-tay ZELL-us ERLANA Larkins – er-LANE-uh
NO 1 2 5	PLAYER Shavonte Zellous Erlana Larkins Layshia Clarendon	G F G	5-10 6-1 5-9	155 205 140	08/28/1986 04/02/1986 05/02/1991	Pittsburgh '09 North Carolina '08 California '13	6	SHAVONTE ZELLOUS – shuh-VON-tay ZELL-us
NO 1 2 5 8	PLAYER Shavonte Zellous Erlana Larkins Layshia Clarendon Maggie Lucas	G F G	5-10 6-1 5-9 5-10	155 205 140 152	08/28/1986 04/02/1986 05/02/1991 11/29/1991	Pittsburgh '09 North Carolina '08 California '13 Penn State '14	6 5 2 1	SHAVONTE ZELLOUS – shuh-VON-tay ZELL-us ERLANA Larkins – er-LANE-uh LAYSHIA Clarendon – LAY-shuh (rhymes with Asia)
NO 1 2 5	PLAYER Shavonte Zellous Erlana Larkins Layshia Clarendon	G F G	5-10 6-1 5-9	155 205 140	08/28/1986 04/02/1986 05/02/1991 11/29/1991 11/22/1992	Pittsburgh '09 North Carolina '08 California '13 Penn State '14 Notre Dame '14	6 5 2 1 R	SHAVONTE ZELLOUS – shuh-VON-tay ZELL-us ERLANA Larkins – er-LANE-uh
NO 1 2 5 8 11 12	PLAYER Shavonte Zellous Erlana Larkins Layshia Clarendon Maggie Lucas	G F G C	5-10 6-1 5-9 5-10 6-4 6-4	155 205 140 152	08/28/1986 04/02/1986 05/02/1991 11/29/1991 11/22/1992 04/04/1990	Pittsburgh '09 North Carolina '08 California '13 Penn State '14 Notre Dame '14 Maryland '12	6 5 2 1 R 3	SHAVONTE ZELLOUS – shuh-VON-tay ZELL-us ERLANA Larkins – er-LANE-uh LAYSHIA Clarendon – LAY-shuh (rhymes with Asia) Natalie ACHONWA – uh-CHON-wuh
NO 1 2 5 8 11	PLAYER Shavonte Zellous Erlana Larkins Layshia Clarendon Maggie Lucas Natalie Achonwa	G F G G	5-10 6-1 5-9 5-10 6-4	155 205 140 152 183	08/28/1986 04/02/1986 05/02/1991 11/29/1991 11/22/1992	Pittsburgh '09 North Carolina '08 California '13 Penn State '14 Notre Dame '14	6 5 2 1 R	SHAVONTE ZELLOUS – shuh-VON-tay ZELL-us ERLANA Larkins – er-LANE-uh LAYSHIA Clarendon – LAY-shuh (rhymes with Asia)
NO 1 2 5 8 11 12	PLAYER Shavonte Zellous Erlana Larkins Layshia Clarendon Maggie Lucas Natalie Achonwa Lynetta Kizer	G F G C	5-10 6-1 5-9 5-10 6-4 6-4	155 205 140 152 183 230	08/28/1986 04/02/1986 05/02/1991 11/29/1991 11/22/1992 04/04/1990	Pittsburgh '09 North Carolina '08 California '13 Penn State '14 Notre Dame '14 Maryland '12	6 5 2 1 R 3	SHAVONTE ZELLOUS – shuh-VON-tay ZELL-us ERLANA Larkins – er-LANE-uh LAYSHIA Clarendon – LAY-shuh (rhymes with Asia) Natalie ACHONWA – uh-CHON-wuh
NO 1 2 5 8 11 12 20	PLAYER Shavonte Zellous Erlana Larkins Layshia Clarendon Maggie Lucas Natalie Achonwa Lynetta Kizer Briann January	G F G C F	5-10 6-1 5-9 5-10 6-4 6-4 5-8	155 205 140 152 183 230 144	08/28/1986 04/02/1986 05/02/1991 11/29/1991 11/22/1992 04/04/1990 01/11/1987	Pittsburgh '09 North Carolina '08 California '13 Penn State '14 Notre Dame '14 Maryland '12 Arizona State '09	6 5 2 1 R 3 6	SHAVONTE ZELLOUS — shuh-VON-tay ZELL-us ERLANA Larkins — er-LANE-uh LAYSHIA Clarendon — LAY-shuh (rhymes with Asia) Natalie ACHONWA — uh-CHON-wuh BRIANN January — bree-ON
NO 1 2 5 8 11 12 20 24	PLAYER Shavonte Zellous Erlana Larkins Layshia Clarendon Maggie Lucas Natalie Achonwa Lynetta Kizer Briann January Tamika Catchings	G F G C F G	5-10 6-1 5-9 5-10 6-4 6-4 5-8 6-1	155 205 140 152 183 230 144 167	08/28/1986 04/02/1986 05/02/1991 11/29/1991 11/22/1992 04/04/1990 01/11/1987 07/21/1979	Pittsburgh '09 North Carolina '08 California '13 Penn State '14 Notre Dame '14 Maryland '12 Arizona State '09 Tennessee '01	6 5 2 1 R 3 6	SHAVONTE ZELLOUS — shuh-VON-tay ZELL-us ERLANA Larkins — er-LANE-uh LAYSHIA Clarendon — LAY-shuh (rhymes with Asia) Natalie ACHONWA — uh-CHON-wuh BRIANN January — bree-ON
NO 1 2 5 8 11 12 20 24 25	PLAYER Shavonte Zellous Erlana Larkins Layshia Clarendon Maggie Lucas Natalie Achonwa Lynetta Kizer Briann January Tamika Catchings Marissa Coleman	G F G C F G F	5-10 6-1 5-9 5-10 6-4 6-4 5-8 6-1 6-1	155 205 140 152 183 230 144 167 160	08/28/1986 04/02/1986 05/02/1991 11/29/1991 11/22/1992 04/04/1990 01/11/1987 07/21/1979 01/04/1987	Pittsburgh '09 North Carolina '08 California '13 Penn State '14 Notre Dame '14 Maryland '12 Arizona State '09 Tennessee '01 Maryland '09	6 5 2 1 R 3 6 14 6	SHAVONTE ZELLOUS — shuh-VON-tay ZELL-us ERLANA Larkins — er-LANE-uh LAYSHIA Clarendon — LAY-shuh (rhymes with Asia) Natalie ACHONWA — uh-CHON-wuh BRIANN January — bree-ON TAMIKA Catchings — tuh-MEE-kuh
NO 1 2 5 8 11 12 20 24 25 32	PLAYER Shavonte Zellous Erlana Larkins Layshia Clarendon Maggie Lucas Natalie Achonwa Lynetta Kizer Briann January Tamika Catchings Marissa Coleman Jeanette Pohlen	G F G C F G-F G-F	5-10 6-1 5-9 5-10 6-4 6-4 5-8 6-1 6-1 6-0	155 205 140 152 183 230 144 167 160 171	08/28/1986 04/02/1986 05/02/1991 11/29/1991 11/22/1992 04/04/1990 01/11/1987 07/21/1979 01/04/1987 05/02/1989	Pittsburgh '09 North Carolina '08 California '13 Penn State '14 Notre Dame '14 Maryland '12 Arizona State '09 Tennessee '01 Maryland '09 Stanford '11	6 5 2 1 R 3 6 14 6	SHAVONTE ZELLOUS — shuh-VON-tay ZELL-us ERLANA Larkins — er-LANE-uh LAYSHIA Clarendon — LAY-shuh (rhymes with Asia) Natalie ACHONWA — uh-CHON-wuh BRIANN January — bree-ON TAMIKA Catchings — tuh-MEE-kuh

Gail GOESTENKORS - GUESS-ten-kors

HEAD COACH: Stephanie White, Purdue '99

ASSISTANT COACH: Gail Goestenkors, Saginaw Valley State '85

ASSISTANT COACH: Gary Kloppenburg, UC San Diego '81 **ATHLETIC TRAINER:** Todd Champlin, Daemen College '82

STRENGTH & CONDITIONING COACH: Josh Jones, Indiana State '09
PLAYER DEVELOPMENT COACH: Carlos Knox, IUPUI '98

VIDEO COORDINATOR: Lindsay Davis, Iowa '07

BASKETBALL & OPERATIONS COORDINATOR: Drew Stanich, Indiana '14

FEVER QUICK FACTS

ADDRESS

125 S. Pennsylvania Street Indianapolis, Ind. 46204 Tel: (317) 917-2500

Fax: (317) 917-2799





FAN INFORMATION

Ticket Information	(317) 917-2500
Single-Game Ticket Information	(877) WNBA TIX
Website	FeverBasketball.com and FeverBasketball.com/Playoffs
Facebook	Facebook.com/IndianaFever
Twitter	@IndianaFever
Instagram	@IndianaFever

QUICK FACTS

Conference	Eastern
Arena	Bankers Life Fieldhouse (9,210 WNBA 18,165 NBA)
Colors	Blue (PMS 282), Red (PMS 186), Gold (PMS 123)
	FOX Sports Indiana and WISH-TV/MyIndy-TV 23 (WNDY)
	Chris Denari, Debbie Antonelli, Pat Boylan, Tully Bevilagua

TEAM HISTORY

Franchise Evolution	Indiana Fever, 2000 to present
Franchise Record	284-254 (.528)
Franchise Playoffs Record (through 2014)	29-27 (.518)
WNBA Titles	1 (2012)
2014 Record	16-18, T-2nd in East
2014 Playoffs	Eastern Conference Finals
	defeated Washington, 2-0; lost to Chicago, 2-1

2015 RECAP

Record	
vs. Eastern Conference	13-9
Home	11-6
Road	9-8
Finish	3rd in East

FRANCHISE CONSISTENCY & EXCELLENCE

THE FRANCHISE: CONSISTENCY & EXCELLENCE

- The Fever have become one of the most consistently successful franchises in the WNBA. Through 16 seasons, Indiana has reached the playoffs TWELVE times including a league-record ELEVEN straight seasons since 2005. The Fever have reached the conference finals SEVEN times, including the WNBA Finals in 2009 and 2012.
- The Fever became the league's eighth different champion in 2012. Indiana joins the Los Angeles Sparks and New York Liberty, a pair of WNBA original franchises, as the only teams to reach the conference finals seven times.
- The Fever championship was the city's first pro basketball title since the Pacers won the ABA title in 1973.
- The Fever secured 21-13 records in 2005, 2006, 2007, 2010 and 2011; and set the club standard with 22-12 records in each of its two seasons reaching the WNBA Finals, 2009 and 2012.
- From 2005-12, Indiana became the only WNBA franchise in history to boast seven 20-win seasons in an eight-year stretch. In 2015, another 20-win season helped Indiana join the Los Angeles Sparks (10) as the only franchises in league history with EIGHT 20-win seasons.
- Indiana also is the only team in WNBA history to amass seven seasons of at least 21 victories.
- From 2002-12, Indiana won 10 or more games at home to establish the longest such streak in WNBA history (11 seasons).
- Indiana enters the 2015 playoffs behind a rookie head coach who is likely the state's biggest women's basketball icon Stephanie White.

The state's all-time scoring leader upon graduation (still No. 2 with 2,869 points), White was voted Indiana's Miss Basketball and named the national prep player of the year in 1995. She led nearby Purdue to an NCAA title and was earned national college player of the year honors four years later.

In the same year, 1999, she entered the WNBA with the Charlotte Sting and reached the Eastern Conference Finals before being traded to the Fever in what was Indiana's very first trade acquisition after establishing the franchise that summer.

One of the Fever's original players, White played four seasons with Indiana before announcing her retirement as a player.

• As a coach, Stephanie White ascended the ranks as a colllege assistant, then a pro assistant before being named the Fever's associate head coach in 2014. A part of the Fever succession plan following Lin Dunn's reign as coach, White concluded her first WNBA regular season as head coach by joining Michael Cooper and Carol Ross as the league's only rookie head coaches ever to amass 20 wins.

- White's coaching mentor and a staple within the Fever franchise for a decade, Lin Dunn concluded her seventh season as head coach of the Fever in 2014. She retired with the WNBA's longest active run of consecutive seasons as head coach with the same team.
- Dunn's seventh straight season with Indiana made her the longest tenured female coach in the WNBA. At the time of her retirement, her 23 playoff victories ranked third in league history and were more than any other female coach in league history.
- Dunn owned distinction as the only head coach in WNBA history ever to lead teams into the WNBA postseason in seven consecutive seasons (2008-14). Spending four prior seasons as a Fever assistant coach, Dunn played a role in each of the first 10 of Indiana's current 11-year playoff run.
- Dunn ended the 2014 WNBA campaign with a 168-166 (.503) regular-season record, seventh in WNBA history in total wins.
- Fever President & GM Kelly Krauskopf is the only top executive of a WNBA team that has served in that capacity for 16 consecutive seasons. Moreover, she is the ONLY person ever to serve in the top role with the Fever, named its top executive when the club was established in 1999.
- Prior to her post with Indiana, Krauskopf was the league's director of basketball operations, responsible in part for writing the WNBA's first set of rules. She joins WNBA Chief of Basketball Operations and Player Relations Renee Brown (18 years) as the league's longest tenured top executives.
- Despite Indianapolis' "mid-market" status, the Fever have ranked sixth or higher in WNBA attendance in seven straight seasons (since 2009).
- The Fever have ranked No. 1 in WNBA team sponsorship the past two seasons and this year's revenues will show slight growth again. It was another record year for 2015 season sponsorship sales.
- Sales have more than doubled in 4 years (exceeded \$1M in 2010) and nearly tripled in 8 seasons (\$729k in 20007).
- Indiana's jersey partner, Finish Line, and season presenting partner
 Community Health Network, have renewed commitments for 2016 and beyond!
- A new multi-year deal with Finish Line commences in 2016 and by the end of its second term, the Fever-Finish Line relationship will be the longest-tenured jersey partnership in WNBA history.





PACERS SPORTS & ENTERTAINMENT - OWNERSHIP

HERBERT SIMON OWNER/CHAIRMAN & CHIEF EXECUTIVE OFFICER



Herbert Simon is Chairman Emeritus of Simon Property Group, Inc., which owns or has an interest in more than 326 retail properties worldwide. Born in Brooklyn, N.Y., along with brothers Melvin and Fred, and raised in the Bronx, Mr. Simon earned his bachelor's degree at City College of New York.

Mr. Simon, together with brother Melvin, led the company to a leadership position within the industry which it continues to maintain today. Some of the "breakthrough" retail projects that have drawn worldwide industry and media attention under Simon leadership include The Forum Shops at Caesars in Las Vegas, Nev., The Fashion Centre at Pentagon in the Washington, D.C. metro area and Circle Centre in Indianapolis, Ind., one of the key components in the revitalization of the city's downtown. Mr. Simon helped lead the effort to build another key component for downtown, Bankers Life Fieldhouse, which is the Pacers' and Fever's home. It is widely regarded as one of the best indoor arenas in the world.


Mr. Simon, with his late brother Melvin, purchased the Pacers in 1983 to ensure the team would stay in Indianapolis and currently is Owner/CEO of Pacers Sports & Entertainment.

A firm supporter of professional, environmental and community groups, Mr. Simon has served on the Boards of numerous organizations and served a term as Chairman of the NBA Board of Governors.

Mr. Simon is married and has eight children.

PACERS SPORTS & ENTERTAINMENT - EXECUTIVE STAFF

JIM MORRIS VICE CHAIRMAN



Jim Morris is in his eighth year with Pacers Sports & Entertainment, serving seven as the franchise's president. Morris was named vice chairman in Spring 2015.

Morris joined PS&E in 2007 as a Special Advisor to then CEO/President Donnie Walsh and was named President, April 16, 2008. A graduate of Indiana University with a master's degree from Butler University, Morris has spent much of his life in Indianapolis in a variety of key positions. He started with American Fletcher National Bank in 1965 and from 1967-73 served former Mayor Richard G. Lugar as chief of staff. In 1973, he went to the Lilly

Endowment, serving as its president from 1984-88 and from 1989-2002; he was the chairman and chief executive officer for IWC Resources Corporation and Indianapolis Water Company.

Before joining PS&E, Morris was the executive director for five years for the United Nations World Food Programme (WFP) where he led the world's largest humanitarian agency. That took him to many struggling parts of the world as he worked on behalf of the hungry and poor, particularly children. He also served as the Secretary General's Special Envoy for the humanitarian crisis in southern Africa during those same years.

Morris has received many honors, including 17 honorary degrees. His public service includes serving as a trustee and board chairman for both Indiana State University and Indiana University. He serves on the National Advisory Board for the Boy Scouts of America, was Treasurer of the US Olympic Committee and currently as Treasurer of the US Gymnastics Federation, Chairman of the Board for Riley Children's Foundation, and has been a member of the Board of Governors of the American Red Cross. He serves on the Boards of One America, Old National Bank, Hulman & Company and the Indianapolis Motor Speedway, Elanco and the Indianapolis Power and Light Advisory Board.

Morris is happily married to Jackie and they have three children, eight grandchildren, and two wonderful King Charles Cavalier puppies, Buster and Lucy.

RICK FUSON PRESIDENT/CHIEF OPERATING OFFICER



Since joining the Pacers' organization in 1984, Rick Fuson has been influential in shaping events within Market Square Arena, Bankers Life Fieldhouse and many other events elsewhere in Indianapolis.

A graduate of Indiana University and a life-long resident of Indianapolis, he joined the staff of Market Square Arena in 1984 as director of special events and was promoted the following year to vice president. Fuson helped oversee the Pacers' move to Bankers Life Fieldhouse in September 2000. He was promoted to Executive Senior Vice President of Pacers Sports & Entertainment in November 2001.

Rick was named Chief Operating Officer in April 2008. In his current role, Fuson is responsible for operation of all aspects of the business and facilities elements of Pacers Sports & Entertainment.

Through the years, Fuson has been active in pursuing major events for Bankers Life Fieldhouse and the City of Indianapolis. He served as Co-Chair of the 2012 Super Bowl Village Committee. In the past, he was a member of the Executive Committee for the 1991 World Gymnastics Championships and served as chairman for the opening ceremonies. He was co-chairman of special events for the 1991, 1997 and 2000 NCAA Final Four, served on the Local Organizing Committee for the 2006 and 2010 NCAA Final Four. He produced the opening ceremonies of the 2001 World Police & Fire Games and the closing ceremonies of the Pan American Games in 1987. Fuson also served on the Local Organizing Committee for the 2002, 2004, 2006, 2008-2012 and 2014 Big Ten Basketball Championships, 2002 FIBA World Basketball Championships, and 2004 FINA World Swimming Championships.

Throughout his career, he has received such honors as Recipient of the Indianapolis Ambassadors 1988 Community Service Award, Indianapolis Business Journal's "Who's Who in Hospitality", "Who's Who in Sports" and "Forty Under Forty." He has also been active with the Indianapolis Fellowship of Christian Athletes, the 1985 NBA All-Star weekend, the grand opening of the Indianapolis Zoo in 1988, the White River Park State Games and Indianapolis Downtown Space 2010.

Fuson is a professional member of the International Association of Assembly Managers. He currently serves on the Board of Directors for Indianapolis Downtown, Inc., Greater Indianapolis Chamber of Commerce and Indiana Convention & Visitors Association. He is an Advisor to the Indiana Sports Corporation Board of Directors and currently serves as Chair of the Pacers Foundation.

Rick has three children and two grandchildren: Amy, Emily, Matthew, Jackson and Sullivan

PACERS SPORTS & ENTERTAINMENT - EXECUTIVE STAFF

KELLY KRAUSKOPF PRESIDENT AND GENERAL MANAGER, INDIANA FEVER





Kelly Krauskopf is in her 16th season as the Indiana Fever's top executive, engineering the franchise from its birth in 1999 and directing the club's business and basketball interests all the way to its first WNBA championship in 2012. The club's chief operating officer through 15 seasons and the past 11 as general manager, she was promoted to President and General Manager in October 2012.

Since the team was established, Krauskopf has been the guiding force of the Fever from building the team roster to building a fan base for Indiana's WNBA franchise. In her role

with the Fever, Krauskopf oversees all aspects of the team's operation.

Since moving to Indianapolis and beginning the task of building a WNBA franchise, Krauskopf has engineered numerous player moves enabling the Fever to sustain arguably the highest level of consistency the 19-year WNBA has ever seen.

Krauskopf has guided the franchise to 11 playoff berths in its first 15 seasons – including a run of ten consecutive from 2005 to 2014. Indiana has become one of the WNBA's most successful franchises, joining the Los Angeles Sparks as the only clubs in league history to post seven 20-win seasons. In fact, the Fever is the league's only franchise ever to post seven 20-win seasons in an eight-year span (2005-12).

Under Krauskopf's guidance, the Fever secured identical 21-13 records in 2005, 2006, 2007, 2010 and 2011; and set its club standard with 22-12 records in each of its two seasons reaching the WNBA Finals - 2009 and 2012.

Though Indiana reached the WNBA Finals in 2009 and though the franchise had achieved such consistent, annual success, the Fever had never won the title -- until the 2012 season culminated in a magical playoff run resulting in the city's first professional basketball crown since the 1973 ABA Indiana Pacers.

The Krauskopf-built Fever is the most stable the franchise has ever been, led by perennial All-Star and three-time Olympic gold medalist Tamika Catchings and a mix of young fresh faces such as Briann January and Shavonte Zellous.

The hiring of Lin Dunn as head coach in 2008 only added to the club's stability. Inducted into the Women's Basketball Hall of Fame in 2014, Dunn joined the franchise as a scout in 2003, an assistant coach in 2004, and led the franchise to unprecedented playoff success in seven seasons as head coach.

Following Dunn's retirement, Krauskopf tabbed Stephanie White as the club's fifth head coach. White, an Indiana prep and collegiate icon before her own career in the WNBA and later broadcasting and coaching, was Krauskopf's very first trade acquisiton in 1999, joining the Fever for the club's inaugural season.

Annually one of the league's most active GMs, Krauskopf's key trades and free agent signings have re-tooled the Fever roster over the years. Besides a February 2008 deal to land hometown star Katie Douglas, other moves have resulted in the acquisitions of past stars Erin Phillips, Tangela Smith, Natalie Williams, Yolanda Griffith, and Kelly Miller. A midseason move during the 2002 campaign brought veteran guard Coquese Washington to the Fever to ignite a late run to the franchise's first appearance in the WNBA Playoffs.

The cornerstone of the franchise was solidified by the draft selection of Catchings in the 2001 WNBA Draft. The third overall selection in the 2001 Draft and a three-time U.S. Olympian, Catchings was named Rookie of the Year in 2002 and Defensive Player of the Year in 2005, 2006, 2009, 2010 and 2012. The nine-time WNBA All-Star and 10-time All-WNBA selection finally earned a long-deserved MVP honor in 2011, finishing in the top five in MVP balloting 10 times. She won her first WNBA crown while earning Finals MVP honors in 2012.

Krauskopf recently served on USA Basketball's Women's Senior National Team Committee, helping select WNBA players to develop U.S. National Team rosters. Krauskopf joined the committee in 2000, helping select the gold-medal winning roster for the 2004 Summer Olympics in Athens, and again for Beijing in 2008 and London in 2012.

Krauskopf has been in the forefront of the development of the WNBA. In September 1996, she was named the WNBA's first Director of Basketball Operations. In that role, she was involved in all phases of the league's start-up operation and initiatives. She also developed the league's first set of playing rules, officiating policies, scheduling and other league standards, while working daily with WNBA team general managers and operations personnel.

Before joining the WNBA, Krauskopf was the Managing Director of League Development for Media Sports Partnership, Limited in Dallas, Tex. From 1990 to 1994, she was Assistant Commissioner for the Southwest Conference. In addition to overseeing league marketing, she was the chief administrator for all eight women's sports programs in the conference. She served from 1986 to 1990 as Texas A&M's Assistant Athletic Director for Women's Sports/Marketing.

Krauskopf has served on committees for the Women's Sports Foundation, the Women's Basketball Coaches Association, Citizenship for Sports Alliance, and Texas A&M's Lettermen's Association Board of Directors. She currently serves on the Indiana Sports Corporation Presidents Council.

Recently, she was part of the Local Organizing Committee that hosted the 2011 NCAA Women's Final Four at Bankers Life Fieldhouse where she proudly watched her alma mater win its first national championship in women's basketball. She will be a part of the LOC that brings the Women's Final Four back to The Fieldhouse in 2016.

A 1983 graduate of Texas A&M University with a bachelor of arts degree in journalism, she was a three-year letterwinner in basketball for the Lady Aggies after transferring from Stephen F. Austin University where she played her freshman year under legendary coach Sue Gunter.

COACHING STAFF

STEPHANIE WHITE HEAD COACH



@SWhitej2 TWITTER

An iconic figure in the state's history of women's basketball known for her skill, grit, poise and knowledge of the game, Stephanie White was introduced as the fifth head coach of the Indiana Fever on Sept. 23, 2014.

Taking the coaching reigns from her longtime mentor Lin Dunn, she succeeds Dunn, Brian Winters, Nell Fortner and Anne Donovan as the club's head coach.

In her first regular season as head coach, she did not disappoint, guiding Indiana to a 20-14 record and breaking the club mark for wins by a first-year head coach.

Despite employing a modified offensive system and enduring a rash of consistent injuries and absences with 10 different starting lineups, White became just the third rookie head coach in WNBA history to notch 20 wins.

A local star who joined the Fever as a player during a 1999 trade prior to the team's first season, White completed four seasons with the Fever (2000-01, 2003-04) before embarking on her coaching and broadcasting career. She returned as an Indiana assistant coach in 2011 and was elevated to the role of associate head coach prior to the 2014 season.

One of the club's original players and a member of the Fever's All-Decade Team announced in 2009, the Fever's 2012 WNBA title had special meaning for White who enjoyed prep, college and pro success in the state of Indiana.

She has coached in the college and pro ranks since 2003. She retired from playing in the WNBA following the 2004 season and her hiring in 2011 marked the first time the Fever had hired an assistant coach with pro playing experience. She was reunited with Dunn, the former Purdue coach who recruited White to its West Lafayette campus.

Prior to re-joining the Fever, White spent four seasons as an assistant coach with the Chicago Sky after previous stints as a college assistant at Ball State (2003-04), Kansas State (2004-05) and Toledo (2005-07).

White also has parlayed her playing and coaching into a prominent broadcasting career with the Big Ten Network, ESPN and FOX Sports Indiana. She appears regularly on BTN's women's basketball studio show and provides game analysis for women's college games on BTN and ESPN. During the 2013-14 NBA season, she began work as a pre- and postgame anchor with FOX Sports Indiana, covering the Indiana Pacers.

After leading Purdue to a national championship in 1999 and being drafted by the Charlotte Sting (2nd round, No. 21 overall), White was eventually acquired by the Fever in December 1999 to lead her hometown team into its first season of existence. White played four seasons with the Fever where she was a teammate of current Fever star Tamika Catchings.

A 5-10 shooting guard, she played five pro seasons between 1999-04, capping her career with the Fever for whom she was one of the club's top playmakers, 3-point artists and free throw shooters. She still ranks prominently among franchise leaders in games played, minutes, 3-pointers, assists, steals, 3-point percentage and free throw percentage. Her 93 percent free throw shooting in 2003 remains a Fever record.

White's legacy as a prep and college star made her one of the state's most popular figures even before she donned a Fever uniform. Beginning at tiny Seeger Memorial High School, in West Central Indiana near the Illinois border, White set early standards for basketball excellence while becoming an Indiana icon. She averaged 36.9 points and 13.1 rebounds per game while being named Indiana Miss Basketball and the 1995 national high school player of the year by Gatorade and USA Today.

Record crowds began following the small-school sensation as she led the Patriots to a 92-7 record over four seasons and finished her prep career with an Indiana record 2,869 points, still the second-best figure in state history.

In Indiana's years of single-class basketball, White and Seeger won sectional and regional titles in all four seasons that she played.

At Purdue, she averaged double-figure scoring in four straight seasons. As a senior she averaged 20.2 points and 4.5 assists per game while earning the 1999 Wade Trophy as the national college player of the year. The Big Ten Player of the Year, she led Purdue to an unbeaten league mark (16-0) and its first NCAA title. She finished her career second in school history in points and assists.

She was inducted into the Purdue Athletics Hall of Fame on April 21, 2006.

Internationally, White competed with USA Basketball as a member of the 1997 Jones Cup Team that won a silver medal in Taipei, Taiwan. The USA lost the gold medal game against South Korea, 76-71, with White finishing the tournament as the second-leading scorer for the U.S., averaging 10.3 points per game.

Born in Danville, Ill., and raised in West Lebanon, Ind., White gave birth to her first child, Landon Fletcher White, on Sept. 27, 2011 — the morning of Game 3 of the 2011 Eastern Conference Finals. White and partner Michelle welcomed twin boys, Aiden and Avery, on Aug. 3, 2013.

HIGH SCHOOL PLAYING HISTORY	NOTES, FINISH
1991-92 Seeger	Sectional & Regional Champions
1992-93 Seeger	Sectional & Regional Champions
1993-94 Seeger	Sectional & Regional Champions
1994-95 Seeger	Sectional & Regional Champions
	Indiana Miss Basketball, National Player of Year

COLLEGE	PLAYING HISTORY	NOTES, FINISH
1995-96	Purdue (20-11)	NCAA First Round
1996-97	Purdue (17-11)	Big Ten Co-Champion, NCAA Second Round
1997-98	Purdue (23-10)	NCAA Elite Eight
1998-99	Purdue (34-1)	Big Ten & NCAA Champion, National Player of Year

WNBA	PLAYING HISTORY	FINISH
1999	Charlotte Sting (15-17)	Eastern Conference Finals
2000	Indiana Fever (9-13)	7th in East
2001	Indiana Fever (10-22)	6th in East
2002	Indiana Fever (injured, did not play)	4th in East, East Semifinals
2003	Indiana Fever (16-18)	T-5th in East
2004	Indiana Fever (15-19)	6th in East

COLLEGIATE COACHING HISTORY

YEAR	TEAM	POSITION	FINISH
2003-04	Ball State (13-16)	Assistant Coach	
2004-05	Kansas State (24-8)	Assistant Coach	NCAA Second Round
2005-06	Toledo (11-18)	Assistant Coach	
2006-07	Toledo (11-19)	Assistant Coach	

WNBA COACHING HISTORY

YEAR	TEAM	POSITION	FINISH
2007	Chicago Sky (14-20)	Assistant Coach	6th in East
2008	Chicago Sky (12-22)	Assistant Coach	5th in East
2009	Chicago Sky (16-18)	Assistant Coach	5th in East
2010	Chicago Sky (14-20)	Assistant Coach	6th in East
2011	Indiana Fever (21-13)	Assistant Coach	1st in East, East Finals
2012	Indiana Fever (22-12)	Assistant Coach 2n	d in East, WNBA Champions
2013	Indiana Fever (16-18)	Assistant Coach	4th in East, East Finals
2014	Indiana Fever (16-18)	Associate Head Coach	2nd in East, East Finals
2015	Indiana Fever (20-14)	Head Coach	3rd in East, WNBA Playoffs

PERSONAI

Education: B.A. in communications, Purdue, 1999

High School: Seeger Memorial High School (West Lebanon, Ind.)

Hometown: West Lebanon, Ind. **Born:** June 20, 1977 in Danville, Ill.

COACHING STAFF

GAIL GOESTENKORS ASSISTANT COACH





Gail Goestenkors begins her first foray into the WNBA Playoffs as she concludes her first season as assistant coach with the Indiana Fever.

One of the most accomplished women's basketball coaches in the nation, Gail Goestenkors was inducted into the Women's Basketball Hall of Fame on June 13, 2015, where she joined former Fever boss Lin Dunn who, ironically, hired Goestenkors to her first full-time coaching position at Purdue in 1986.

Also ironic is that Goestenkors first crossed paths with current Fever coach Stephanie White when White

was a young recruit at Purdue. Goestenkors later coached White on the 1997 Jones Cup Team, and in 1999, White dashed Goestenkors' hopes of a national championship at Duke when Purdue downed the Blue Devils in the national championship game.

Further irony is that she is paired with Indiana assistant Gary Kloppenburg, with whom she shared assistant coach duties in 2014 with the Los Angeles Sparks.

But it was at Duke that Goestenkors put the stamp on her hall of fame

The head coach at Duke from 1992-07, she led the Blue Devils to an NCAA-record seven consecutive 30-win seasons while making 13 straight NCAA Tournament appearances. She was named the ACC Coach of the Year a record seven times and, during her final ten seasons at Duke, she led the Blue Devils to NCAA Sweet Sixteen appearances every year, seven Elite Eight appearances, four Final Four appearances, and two appearances in the NCAA Championship game.

In 2001-02, she led the Blue Devils to the first undefeated regular season in ACC women's basketball history, then repeated the feat twice more, in 2003 and 2007, while earning national coach of the honors each time. During her tenure at Duke, her teams won five ACC tournament championships and eight ACC regular season titles. Goestenkors holds the ACC record for fewest games required to achieve 300 wins (387 games).

A six-year assistant coach at Purdue under Dunn (1986-92), Goestenkors left Duke to take the reins as the Texas head coach from 2007-12. She briefly stepped away from coaching before venturing to the WNBA for the first time in 2014, as an assistant to Carol Ross in L.A.

In 15 seasons at Duke, Goestenkors was 396-99 (.797). She was 102-64 (.614) in five seasons at Texas, falling just two wins shy of 500 head coaching victories at the college level -498-163 (.753).

She also has played a significant role with USA Basketball, guiding the United States to medal finishes in each of six international competitions from 1997 to 2008. Since leading a silver-medal finish as head coach of the 1997 Jones Cup team, she was an assistant coach during a pair of gold medal finishes at the 2004 and 2008 Olympics, in Athens and Beijing. She was head coach of the USA at the U-19 World Championships in Tunisia in 2005, and an assistant coach during FIBA World Championships in 2002 and 2006.

Born Feb. 26, 1963 in Waterford, Michigan, Goestenkors attended Saginaw Valley State University, where she played point guard. After graduating in 1985, Goestenkors became a graduate assistant coach at Iowa State. After one season, she left to become an assistant coach under Dunn, where she remained until becoming head coach at Duke in 1992.

GARY KLOPPENBURG ASSISTANT COACH





Gary Kloppenburg continues his second stint with the Fever, returning to Indiana where he helped design a trademark defensive unit that has had the Fever among the WNBA's top three scoring defenses every season since 2005.

He has been a part of the WNBA Playoffs in each of five seasons as an Indiana assistant coach.

Kloppenburg coached under Lin Dunn in Seattle (2000-02), spent 2003 with Phoenix, and resumed ties with Dunn in Indiana (2008-11) before embarking on his first head coaching role with Tulsa in 2012 and 2013.

Last season, as an assistant with the Los Angeles Sparks, was Kloppenburg's 11th in the WNBA.

Coaching beside Gail Goestenkors at L.A., and now again in Indiana, Kloppenburg helps form a dynamic bench duo of former head coaches to aid first-year head coach Stephanie White. White and Kloppenburg, in fact, shared the Fever bench in 2011, as assistants to Dunn.

Kloppenburg used his years of WNBA experience to net the Sparks' head position, and helped a three-win Tulsa franchise improve to nine wins in 2012 and 11 in 2013.

Prior to joining Dunn's staff with the Fever in 2008, he was on the staff of the NBA's Charlotte Bobcats, where he served under Bernie Bickerstaff for three seasons. Kloppenburg was hired by Bickerstaff when the Bobcats were founded in 2004 – continuing a family bond established when Bickerstaff was in college, and strengthened when Gary's father Bob coached in the NBA with Bickerstaff in Seattle and Denver.

Kloppenburg has coached at virtually every level of college and professional basketball, ranging from his beginnings at a California community college and intertwined with jobs in the NBA, WNBA, Continental Basketball Association and internationally.

Prior to joining the Bobcats' staff as an assistant coach and advance scout, he was an assistant with the WNBA's Mercury for one season after three years with Dunn in Seattle. He worked for the NBA's Toronto Raptors from 1997-99 after two seasons as an assistant coach and assistant director of player personnel in the CBA – first with the Rockford Lightning and then for the Quad City Thunder. Kloppenburg was the interim head coach for four games in 1999-00 with Rockford where he coached former NBA star Earl Boykins.

In the summer of 1999, he was head coach for Panteras de Miranda of the Venezuelan Professional League, and he has conducted basketball clinics in Greece, Belgium, Iceland and Japan.

After graduating from UC San Diego in 1981, his coaching career began at Lassen Community College (Calif.) where he had successful stints as head coach with both the men's and women's teams. He guided the women's team for five seasons before taking over the men's program for six.

Also fluent in Spanish, Kloppenburg was born Jan. 6, 1953, and has three children – Sonja, Ian and Carlotta. Carlotta, a coaching intern with the Fever, played at Point Loma Nazarene College and also is a graduate assistant coach at Winthrop University.



1 N D I A N A F E V E R 11 NATALIE ACHONWA Forward 6-3 183 11/22/92 Notre Dame '14 Rookie



	PLAYOFF CAREER HIGHS	REGULAR SEASON CAREER HIGHS	2015 SEASON HIGHS
PTS		14, vs. MIN, 6/6	14, vs. MIN, 6/6
FGM		7, vs. MIN, 6/6	7, vs. MIN, 6/6
FGA		11(3x), vs. CHI, 6/14	11(3x), vs. CHI, 6/14
3FGM			
3FGA			
FTM		5(3x), vs. CON, 9/1	5(3x), vs. CON, 9/1
FTA		7, vs. WAS, 6/20	7, vs. WAS, 6/20
OR		4, vs. PHO, 6/12	4, vs. PHO, 6/12
DR		6, at ATL, 9/11	6, at ATL, 9/11
TR		9, at ATL, 9/11	9, at ATL, 9/11
AST		2(4x), at ATL, 9/11	2(4x), at ATL, 9/11
STLS		2(3x), at ATL, 9/11	2(3x), at ATL, 9/11
BLKS		2(2x), vs. SAN, 7/10	2(2x), vs. SAN, 7/10
MINS		32 vs MIN 6/6	32 vs MIN 6/6

						Game-By	/-Game S	Statistic	:s								
Date	OPP	W-L	MIN	FG	3FG	FT	OR	DR	TR	Α	PF	STL	то	BS	PTS		
6/5	at CHI	L	15:17	4-5	0-0	2-3	1	5	6	2	2	0	1	0	10		
6/6	MIN	L	31:52	7-11	0-0	0-0	2	3	5	1	1	0	2	1	14		
6/9	at NY	L	22:04	5-11	0-0	3-4	3	1	4	0	3	1	4	0	13		
6/12	PHO	W	17:57	3-8	0-0	0-0	4	3	7	0	2	2	3	1	6		
6/14	CHI	L	24:56	5-11	0-0	2-4	3	2	5	1	1	0	0	0	12		
6/16	at ATL	W	18:08	5-6	0-0	2-2	1	2	3	0	5	0	4	0	12		
6/19	at NY	W	23:10	1-5	0-0	3-4	0	3	3	0	4	0	1	2	5		
6/20	WAS	L	20:12	4-7	0-0	5-7	2	1	3	0	2	0	3	0	13		
6/26	CHI	L	17:50	2-5	0-0	3-4	1	3	4	0	1	0	2	1	7		
6/30	at CON	W	23:44	4-7	0-0	2-2	3	3	6	1	2	0	2	1	10		
7/2	WAS	W	15:55	2-6	0-0	2-2	1	4	5	0	2	0	1	0	6		
7/8	SEA	W	15:39	4-5	0-0	1-2	1	2	3	0	2	0	1	0	9		
7/10	SAN	W	17:05	3-7	0-0	0-0	1	0	1	2	4	1	1	2	6		
7/15	TUL	W		NWT – Team Canada, Pan Am Games NWT – Team Canada, Pan Am Games													
7/17	at WAS	L		NWT – Team Canada, Pan Am Games 4-8 0-0 0-0 0 1 1 1 2 0 1 0 8 3-3 0-0 0-0 0 0 1 1 0 0 6													
7/21	at SAN	L		NWT - Team Canada, Pan Am Games 4-8													
7/28	at CON		16:37		0-0	0-0	0	1	1	1	2		1	0	8		
7/29	NY		9:02		0-0	0-0	0	1	1	0	2	2	1	0	6		
8/2	CON	W	9:07												6		
8/4	at CHI	L	17:09	3-5	0-0		·	·	·	•	_		1	0	6		
8/7	ATL			NWT – Team Canada, Pan Am Games NWT – Team Canada, Pan Am Games													
8/11	at WAS																
8/16	at PHO						Team C	anada, F	IBA Ame	ricas Cha	mpionsl	nips					
8/18	at LA						1		2						4		
8/21	at SEA		14:05	1-3	0-0		1	0	1	0	1	1	1	0	3		
8/23	NY		16:30	3-4	0-0		2	1	3	2	1	0	0	0	11		
8/26	LA														7		
8/28	ATL	L						_		-				-	1		
8/30	at TUL	L			0-0		0	1	1	0	2	1		1	2		
9/1	CON		13:17	_	0-0		3	3	6	1	1	0	1	0	11		
9/4	at MIN	L													6		
9/8	at WAS	L					1	1	2	1	0	1	1	1	6		
9/11	at ATL			4-8	0-0		3	6	9	2	3	2	0	0	10		
9/13	NY	W	22:08	5-5	0-0		0		-	0	3	2	1	2	13		
G	GS												3-PT F	G%	FT % .746		
28	17	W															

MISCELLANEOUS SEASON TOTALS

10+ points – 11 (Last: 13, vs. NY, 9/13) Led team in rebounding – 2 (9, at ATL, 9/11) NWT-Canadian National Team – 6 (7/15-21; 8/7-16)



Led all WNBA rookies in field goal percentage by shooting 55.0 percent from the field. Finished fourth among all first-year players in scoring and tied for fourth in rebounding while averaging 8.0 points and 3.5 rebounds per game.

Named WNBA Rookie of the Month in June after averaging 10.2 points and 4.6 rebounds per game on 52.2 percent shooting from the field. She is the first Fever player in franchise history to earn Rookie of the Month honors.

Missed six games as she helped the Canadian Women's National Team win gold medals in the 2015 Pan American Games (July 15-21) and the FIBA Americas Championships (Aug. 7-16).

Selected by Indiana with the ninth overall pick in the 2014 WNBA Draft.

Sat out the entire 2014 WNBA season while rehabbing a torn left ALC suffered during an NCAA regional final game.

Helped Notre Dame achieve a 138-15 record with four trips to the Final Four during her career (2010-14).

Posted career averages of 10.7 points and 6.7 rebounds per game while shooting 56.2 percent from the field in 145 career games (71 starts) for the Irish.

Named to the Associated Press All-America Second Team and All-ACC First Team as a senior after averaging 14.8 points, 7.7 rebounds and 2.8 assists per game. She ranked third in the nation in field goal percentage (.610).

Finished her collegiate career ranked 12th on Notre Dame's career scoring list (1,546), third in games played (145), fourth in rebounds (970), fifth in double-doubles (28) and sixth in career field goal percentage (.562).



24 TAMIKA CATCHINGS Forward 6-1 167 7/21/79 Tennessee '01 14 Yrs. WNBA



	PLAYOFF CAREER HIGHS	REGULAR SEASON CAREER HIGHS	2015 SEASON HIGHS
PTS	30, vs. CON, 8/27/07	32(4x), vs. NY, 8/13/11	27, vs. PHO, 6/12
FGM	11(2x), vs. PHO, 10/7/09	13, vs. ORL, 8/7/02	9(3x), at WAS, 8/11
FGA	22, at CHI, 9/1/14	24, at HOU, 7/31/04	18, at WAS, 8/11
3FGM	4, vs. NY, 8/16/02	6(3x), vs. CON, 6/8/12	4, at CON, 6/30
3FGA	10, at MIN, 10/14/12	12, at WAS, 8/6/02	5, at ATL, 6/16
FTM	16, vs. CON, 8/27/07	17, vs. NY, 8/13/11	11, vs. ATL, 8/28
FTA	17, vs. CON, 8/27/07	19, vs. NY, 8/13/11	11, vs. ATL, 8/28
OR	6(5x), at CHI, 9/1/14	10, vs. CHA, 8/20/05	5(3x), at CHI, 8/4
DR	18, at CON, 8/23/07	13(2x), at WAS, 6/28/05	11, at TUL, 8/30
TR	20, at CON, 8/23/07	16(3x), vs. CHA, 8/20/05	13(2x), at TUL, 8/30
AST	11, at PHO, 10/1/09	11, vs. CHI, 7/8/07	5, vs. WAS, 7/2
STLS	7, vs. WAS, 8/21/14	9, vs. MIN, 7/26/02	5(2x), vs. LA, 8/26
BLKS	4(3x), vs. WAS, 9/19/09	5, vs. CHA, 6/18/06	3(3x), vs. NY, 9/13
MINS	47. at CON, 8/23/07	45(2x), at WAS, 6/18/05	38. at WAS, 9/8

					_ (Game-By	-Game S	tatistic	:s						
Date	OPP	W-L	MIN	FG	3FG	FT	OR	DR	TR	Α	PF	STL	TO	BS	PTS
6/5	at CHI	L					Di	d Not Dr	ess – Rig	ht Knee					
6/6	MIN	L					Di	d Not Dr	ess – Rig	ht Knee					
6/9	at NY	L	21:59	4-9	1-2	4-4	0	7	7	2	3	1	1	1	13
6/12	PHO	W	29:55	9-17	1-1	8-10	5	8	13	2	3	1	2	0	27
6/14	CHI	L					N'	WT – Lea	igue Susi	pension					
6/16	at ATL	W	31:34	2-13	1-5	6-8	2	8	10	4	4	1	3	3	11
6/19	at NY	W	25:46	0-10	0-1	0-0	0	8	8	2	2	0	0	0	0
6/20	WAS	L	19:35	1-8	1-3	2-2	0	5	5	3	3	1	3	0	5
6/26	CHI	L	30:38	4-10	1-1	4-4	0	7	7	2	1	3	1	0	13
6/30	at CON	W	25:20	9-10	4-4	4-4	1	9	10	2	3	1	5	0	26
7/2	WAS	W	27:35	6-11	0-1	3-3	2	5	7	5	3	2	2	1	15
7/8	SEA	W	24:26	5-11	1-4	1-1	1	0	1	2	5	1	2	0	12
7/10	SAN	W	25:06	3-11	0-1	5-6	0	3	3	0	4	2	2	1	11
7/15	TUL	W	22:50	4-9	0-3	3-4	5	6	11	2	1	0	1	2	11
7/17	at WAS	L	21:32	0-7	0-2	2-3	1	4	5	1	4	0	1	0	2
7/21	at SAN	L	25:02	6-12	0-1	8-10	0	3	3	1	2	3	1	0	20
7/28	at CON	W	31:29	5-11	1-3	4-6	3	5	8	2	2	5	3	2	15
7/29	NY	W	24:24	3-8	0-4	5-7	2	3	5	2	4	3	2	2	11
8/2	CON	W	25:00	3-8	0-0	4-4	1	6	7	3	4	1	1	0	10
8/4	at CHI	L	16:17	2-11	0-0	2-2	5	3	8	2	1	2	0	0	6
8/7	ATL	W	23:45	5-11	1-1	7-9	1	5	6	2	1	3	1	1	18
8/11	at WAS	W	28:18	9-18	0-1	2-3	1	5	6	4	2	1	2	0	20
8/16	at PHO	W	31:02	2-11	0-1	0-0	4	5	9	2	1	2	0	1	4
8/18	at LA	W	31:24	6-14	1-4	7-7	3	4	7	2	4	3	2	0	20
8/21	at SEA	W	27:07	6-10	0-0	2-2	0	3	3	3	2	3	0	0	14
8/23	NY	W	32:08	3-13	1-4	7-9	1	6	7	1	2	1	1	0	14
8/26	LA	L	27:02	4-11	0-1	2-2	4	6	10	4	2	5	2	0	10
8/28	ATL	L	28:30	6-10	1-3	11-11	0	7	7	3	3	3	1	0	24
8/30	at TUL	L	29:43	7-10	2-2	6-7	2	11	13	1	1	1	3	3	22
9/1	CON	W	21:18	4-7	1-2	4-4	1	5	6	3	0	1	2	1	13
9/4	at MIN	L	25:11	4-14	0-2	2-2	2	7	9	2	2	2	2	1	10
9/8	at WAS	L	37:49	2-13	0-2	6-6	2	5	7	3	5	2	2	2	10
9/11	at ATL	W						ONP – Co	ach's De	cision					
9/13	NY	W	22:37	1-9	0-2	4-4	2	3	5	0	2	1	2	3	6
						2015 SEA	SON AV	ERAGE	S						
G	GS	PPG	RPG	AP		PG	TOPG		PG	MPG		FG%	3-PT FO		FT %
30	30	13.1	7.1	2.2	2 1	L.83	1.7	0	.8	26.6		.382	.295		.868

POSTSEASON CAREER

The WNBA's all-time leader in postseason points, rebounds and steals, Catchings owns career playoff averages of 16.9 points, 9.1 rebounds, 3.5 assists and 2.3 steals per game...she owns a double-double in nearly 40 percent of all playoff games, posting 24 double-doubles in 56 career playoff games (including 14 in 38 games the past six seasons)...she has appeared in every playoff game in Fever history and ranks among WNBA all-time playoff leaders in games played (3rd, 56), games started (2nd, 55), minutes played (2nd, 1921), field goals made (4th, 290), field goal attempts (2nd, 741), 3-point field goals made (8th, 66), 3-point field goal attempts (5th, 212), free throws made (1st, 303), free throw attempts (1st, 355), offensive rebounds (5th, 126), defensive rebounds (1st, 386), total rebounds (1st, 512), assists (3rd, 194), steals (1st, 127), blocks (7th, 51) and points (1st, 949).

2015 MISCELLANEOUS SEASON TOTALS

Double-doubles – 6 (Last: 22 points, 13 rebounds, at TUL, 8/30); 96 career double-doubles – 3rd all-time in WNBA history 20+ points – 7 (22, at TUL, 8/30) 10+ points – 24 (10, at WAS, 9/8) Lead team in scoring – 9 (13, vs. CON, 9/1) Led team in rebounding – 16 (7, at WAS, 9/8) Led team in assists – 7 (3, at WAS, 9/8)



10-time All-WNBA selection 10-time WNBA All-Star Five-time WNBA Defensive Player of the Year (2005, 2006, 2009, 2010, 2012) Three-time Olympic Gold Medalist (2004, 2008, 2012) 2012 WNBA Finals MVP 2011 WNBA MVP 2002 WNBA Rookie of the Year

Became the first player in WNBA history to record 1,000 career steals against Los Angeles, 8/26.

Passed Taj McWilliams-Franklin (3,012) into third place on the WNBA's career rebounding list in Indiana's win over Tulsa, 7/15...Moved into second place (Tina Thompson, 3,070) in the win at Phoenix, 8/16.

Became the first player to appear in 10 WNBA All Star Games and the all-time leading scorer in WNBA All Star Game history with eight points, 10 rebounds and six assists for the East on July 25.

Passed Diana Taurasi (6,722) into second place on the WNBA's career scoring list with 15 points, including the game-winner in overtime against Connecticut, 7/28.

Finished 16th in the WNBA in 2015 in scoring (13.3), 7th in rebounding (7.1), 26th in assists (2.2) and 4th in steals (1.83).

Named Eastern Conference Player of the Week on June 6 – the 22nd weekly award of her career, most in WNBA history

Played in her 400th career game and pulled down the 3,000th rebound of her career in the road win at Connecticut, 6/30

Was awarded the inaugural Sports Humanitarian of the Year Award presented by ESPN and PlayStation on July 14.

Catchings is the only player in WNBA history to rank among the Top 10 leaders in career points, rebounds, assists, steals and games played.



						4	AL.	THE	_				_	_			STAT	_								
V	D.	D-4-	Cit	Oppos	1077	_	00	KAIRI		D GO			INT GC			THR			BOUN		ACT	DE	CTI	TO	DI G	DIO
Year	Rd	Date DIANA		Opponent	W-L	G	GS	MIN	FGM	FGA	PCT	FGM	FGA	PCT	FTM	FTA	PCT	OFF	DEF	101	AST	PF	STL	TO	BLK	PTS
2002	ESF	8/16	-	New York	W	1	1	33	11	19	.579	4	8	.500	3	4	.750	3	8	11	4	1	3	4	1	29
2002	ESF	8/18	@	New York	L	1	1	37	7	14	.500	1	5	.200	5	5	1.000	6	8	14	2	3	0	4	0	20
2002	ESF	8/20	@	New York	L	1	1	33	4	12	.333	3	8	.375	1	2	.500	3	4	7	1	3	1	3	0	12
2005	ESF	8/30	@	New York	W	1	1	39	6	11	.545	1	3	.333	6	8	.750	2	10	12	0	3	1	4	0	19
2005	ESF	9/1	_	New York	W	1	1	37	5	19	.263	2	5	.400	7	8	.875	6	6	12	2	2	1	1	0	19
2005	EF	9/8		Connecticut	L	1	1	26	2	11	.182	1	2	.500	5	8	.625	4	4	8	2	2	2	3	0	10
2005	EF	9/10	@	Connecticut	L	1	1	44	8	18	.444	1	2	.500	4	4	1.000	1	4	5	5	6	4	3	1	21
2006	ESF	8/17		Detroit	L	1	1	32	6	16	.375	2	4	.500	3	4	.750	0	6	6	5	4	1	3	0	17
2006	ESF	8/19	@	Detroit	L	1	1	30	4	15	.267	2	4	.500	1	2	.500	2	4	6	2	4	1	3	1	11
2007	ESF	8/23	@	Connecticut	L	1	1	47	5	17	.294	0	3	.000	4	4	1.000	2	18	20	7	2	3	3	1	14
2007	ESF	8/25		Connecticut	W	1	1	27	6	14	.429	0	2	.000	3	3	1.000	2	11	13	2	3	2	2	0	15
2007	ESF EF	8/27 8/31		Connecticut Detroit	W	1	1	43 36	6 5	13 15	.462	2	2	1.000 .250	16	17 13	.941 .769	4	9	13	6	2	3	2	1	30 22
2007	EF	9/2	@	Detroit	L	1	1	27	2	8	.250	0	2	.000	3	4	.750	i i	3	4	1	2	4	2	0	7
2007	EF	9/3	@	Detroit	L	1	1	16	3	6	.500	1	2	.500	0	0	.000	2	3	5	2	2	1	0	0	7
2008	ESF	9/19		Detroit	L	1	1	36	4	10	.400	0	4	.000	11	12	.917	1	4	5	7	4	2	3	2	19
2008	ESF	9/21	@	Detroit	W	1	1	41	5	11	.455	3	5	.600	14	15	.933	2	8	10	3	5	ō	3	0	27
2008	ESF	9/23	@	Detroit	L	1	1	35	6	13	.462	0	2	.000	3	3	1.000	0	8	8	8	3	1	5	0	15
2009	ESF	9/17	@	Washington	W	1	1	35	9	15	.600	2	3	.667	6	7	.857	5	7	12	3	2	1	3	1	26
2009	ESF	9/19		Washington	W	1	1	40	6	11	.545	1	4	.250	11	12	.917	5	11	16	5	4	4	3	4	24
2009	EF	9/23	@	Detroit	L	1	1	33	4	11	.364	1	5	.200	0	0	.000	6	5	11	3	3	3	4	1	9
2009	EF	9/25		Detroit	W	1	1	36	6	13	.462	1	6	.167	9	11	.818	1	8	9	5	4	6	4	0	22
2009	EF Finals	9/26		Detroit	W	1	1	35	1 2	6 7	.167	0	2	.000	8	8	1.000	1	8 5	8 6	5 5	3 6	3	6	0	10
	Finals	10/1	@	Phoenix Phoenix	W	1	1	31 36	8	17	.471	0	3	.000	3	3	1.000	1	8	9	11	3	2	4	0	19
	Finals	10/4	<u></u>	Phoenix	W	1	9	38	3	12	.250	1	3	.333	7	10	.700	0	12	12	7	1	4	4	3	14
2009	Finals	10/7		Phoenix	L	1	1	35	11	17	.647	0	2	.000	2	2	1.000	4	8	12	4	4	3	3	1	24
2009	Finals	10/9	@	Phoenix	L	1	1	37	6	13	.462	2	4	.500	2	4	.500	1	8	9	6	4	5	1	2	16
2010	ESF	8/26	@	New York	L	1	1	36	5	15	.333	1	5	.200	7	8	.875	0	7	7	6	3	4	2	2	18
2010	ESF	8/29		New York	W	1	1	35	6	13	.462	2	4	.500	3	4	.750	4	9	13	1	3	2	1	0	17
2010	ESF	9/1	@	New York	L	1	1	36	8	18	.444	2	5	.400	3	4	.750	1	5	6	2	1	3	0	0	21
2011	ESF	9/15		New York	W	1	1	37	6	12	.500	1	2	.500	2	3	.667	t	5	6	1	2	3	2	1	15
2011	ESF	9/17	@	New York	L	1	1	29	1	8	.125	0	3	.000	0	2	.000	3	6	9	2	2	0	6	0	2
2011 2011	ESF EF	9/19		New York	W	1	1	35 31	6	13	.462	0	2	.333	8	10	1.000	3	10	8 13	4	3	3	3	0	17
2011	EF	9/25	@	Atlanta Atlanta	1	1	1	33	2	10	.200	2	3	.667	2	2	1.000	6	3	9	1	3	2	3	0	12
2011	EF	9/27		Atlanta	Ĺ	1		24	2	6	.333	0	2	.000	2	2	1.000	2	3	5	3	4	3	1	1	6
2012	ESF	9/28		Atlanta	1	1	4	34	2	11	.182	0	2	.000	6	7	.857	2	9	11	3	1	2	2	0	10
2012	ESF	9/30	@	Atlanta	W	1	1	35	6	17	.353	3	7	.429	10	12	.833	5	8	13	3	3	3	4	0	25
2012	ESF	10/2		Atlanta	W	1	1	30	5	12	.417	1	6	.167	5	5	1.000	5	6	11	2	2	3	5	4	16
2012	EF	10/5	@	Connecticut	L	1	1	36	2	14	.143	- 1	4	.250	2	4	.500	2	7	9	5	3	2	1	1	7
2012	EF	10/8	12	Connecticut	W	1	1	39	7	16	.438	2	4	.500	5	6	.833	1	3	4	0	4	3	2	2	21
2012	EF Finals	10/11	@	Connecticut	W	1	1	38 37	7	16 20	.438	2	5	.400	6	6	1.000	1	12 5	13 6	4	3	2	0	2	22 20
	Finals		@	Minnesota Minnesota	W	1	1	38	9	14	.643	3	10 5	.600	6	7	.857	0	8	8	2	3	2	7	0	27
	Finals	2 44 44		Minnesota	W	1	1	23	5	13	.385	1	4	.250	6	6	1.000	1	5	6	3	3	2	2	2	17
	Finals	V. 100 C.		Minnesota	W	1		39	7	16	.438	2	5	400	9	9	1.000	0	4	4	8	5	1	2	3	25
2013	ESF	9/20	@	Chicago	W	1	4	30	4	14	.286	0	4	.000	3	3	1.000	0	6	6	4	2	1	1	0	11
2013	ESF	9/22		Chicago	W	1	1	26	6	12	.500	0	2	.000	6	9	.667	2	10	12	2	2	2	1	1	18
2013	EF	9/26	@	Atlanta	L	1	1	35	6	12	.500	2	3	.667	7	10	.700	0	7	7	2	1	2	4	0	21
2013	EF	9/29	H	Atlanta	L	1	1	33	6	13	.462	3	6	.500	9	10	.900	2	4	6	2	5	1	3	2	24
2014	ESF	8/21		Washington	W	1	t	29	4	15	.267	0	1	.000	14	14	1.000	3	7	10	2	4	7	2	0	22
2014	ESF	8/23	@	Washington	W		1	37	8	16	.500	1	2	.500	9	10	.900	2	9	11	4	0	2	2	1	26
2014	EF	8/30		Chicago	W	1	1	31	2	12	.167	0	2	.000	6	8	.750	1	3	4	4	2	1	1	1	10
2014	EF EF	9/1	@	Chicago	W	1	1	45 28	7	22 9	.318	0	3	.000	5	6	1.000	6	8 5	14 7	3	2	3	3	0	16
			72	Chicago	L	18	1	20	2	9	.444	U	,	.000	0	0	.000	2	.5	1	3	2	U	2	J	9
2015	ESF	9/17	@	Chicago																						
CUID	EOF	5/19		Chicago																						

TOTALS	56 55	1914	290	741	.391	66	212	.311	303	355	.854	126	386	512	194	162	127	147	51	949
averages		34.2	5.2	13.2		1.2	3.8	1.00	5.4	6.3	1	2.3	6.9	9.1	3.5	2.9	2.27	2.6	0.91	16.9
career high		47	11	22	.647	4	10	1.000	16	17	1.000	6	18	20	11	6	7	7	4	30
career low		16	1	6	.125	0	1	.000	0	0	.000	0	3	4	0	0	0	0	0	2

BY ROUND			1	FIE	LD GO	ALS	3-PO	INT GO	DALS	FRE	ETHR	SWC	RE	BOUN	DS	0.00		-		-474	
	G	GS	MIN	FGM	FGA	PCT	FGM	FGA	PCT	FTM	FTA	PCT	OFF	DEF	TOT	AST	PF	STL	TO	BLK	PT
Conference Semifinals	28	28	974	157	386	.407	35	108	.324	166	191	.869	75	213	288	93	73	56	74	20	51
averages			34.8	5.6	13.8		1.3	3.9		5.9	6.8		2.7	7.6	10.3	3.3	2.6	2.0	2.6	0.7	18.
Conference Finals	19	18	626	76	226	.336	19	64	.297	93	114	.816	42	110	152	54	58	47	48	14	26
averages			32.9	4.0	11.9		1.0	3.4		4.9	6.0		2.2	5.8	8.0	2.8	3.1	2.5	2.5	0.7	13.
WNBA Finals	9	9	314	57	129	.442	12	40	.300	44	50	.880	9	63	72	47	31	24	25	17	17
averages		_	34.9	6.3	14.3	_	1.3	4.4		4.9	5.6		1,0	7.0	8.0	5.2	3.4	2.7	2.8	1.9	18
WINS/LOSSES		_		FIEI	LD GO	ALS	3-PO	INT GO	DALS	FREI	E THR	ows	RE	BOUN	DS	_	-	_	=	_	
	G	GS	MIN	FGM	FGA	PCT	FGM	FGA	PCT	FTM	FTA	PCT	OFF	DEF	TOT	AST	PF	STL	TO	BLK	PT
Wins	30	30	1053	171	423	.404	37	120	.308	207	236	.877	72	230	302	103	82	73	74	34	58
averages			35.1	5.7	14.1		1.2	4.0		6.9	7.9		2.4	7.7	10.1	3.4	2.7	2.4	2.5	1.1	19
Losses	26	25	861	119	318	.374	29	92	.315	96	119	.807	54	156	210	91	80	54	73	17	36
averages			33.1	4.6	12.2	12.8	1.1	3.5		3.7	4.6	10.00	2.1	6.0	8.1	3.5	3.1	2.1	2.8	0.7	14
SEASON TOTALS		7		FIE	LD GO	ALS	3-PO	INT GO	DALS	FRE	E THR	ows	RE	BOUN	DS		_				
	G	GS	MIN	FGM	FGA	PCT	FGM	FGA	PCT	FTM	FTA	PCT	OFF	DEF	TOT	AST	PF	STL	TO	BLK	PT
2002 IND	3	3	103	22	45	.489	8	21	.381	9	11	.818	12	20	32	7	7	4	11	1	61
2005 IND	4	4	146	21	59	.356	5	12	417	22	28	.786	13	24	37	9	13	8	11	1	69
2006 IND	2	2	62	10	31	.323	4	8	.500	4	6	.667	2	10	12	7	8	2	6	1	2
2007 IND	6	6	196	27	73	.370	5	19	.263	36	41	.878	12	54	66	19	15	13	10	3	9
2008 IND	3	3	112	15	34	.441	3	11	.273	28	30	.933	3	20	23	18	12	3	11	2	6
2009 IND	10	10	356	56	122	.459	9	36	.250	51	60	.850	24	80	104	54	34	33	34	14	17
2010 IND	3	3	107	19	46	.413	5	14	.357	13	16	.813	5	21	26	9	7	9	3	2	56
2011 IND	6	5	189	19	57	.333	4	15	.267	18	23	.783	19	31	50	14	17	13	15	3	60
2012 IND	10	10	349	56	149	.376	17	52	.327	61	68	.897	18	67	85	31	29	23	27	18	19
2013 IND	4	4	124	22	51	.431	5	15	.333	25	32	.781	4	27	31	10	10	6	9	3	7
2014 IND	5	5	170	23	74	.311	1	9	.111	36	40	.900	14	32	46	16	10	13	10	3	83
2015 IND	0	0	0	0	0	.000	0	0	.000	0	0	.000	0	0	0	0	0	0	0	0	C
INDIANA CAREER TOTALS	56	55	1914	290	741	.391	66	212	.311	303	355	.854	126	386	512	194	162	127	147	51	94

5 LAYSHIA CLARENDON Guard 5-9 140 5/2/91 California '13 2 Yrs. WNBA



	PLAYOFF CAREER HIGHS	REGULAR SEASON CAREER HIGHS	2015
			SEASON HIGHS
PTS	9, VS. CHI, 9/22/13	17, vs. ATL, 8/28/15	17, vs. ATL, 8/28
FGM	4, vs. CHI, 9/22/13	8, vs. ATL, 8/28/15	8, vs. ATL, 8/28
FGA	8, vs. ATL, 9/29/13	16, vs. ATL, 8/28/15	16, vs. ATL, 8/28
3FGM	1(3x), vs. ATL, 9/29/13	2(2x), at NY, 6/9/15	2, at NY, 6/9
3FGA	2, vs. ATL, 9/29/13	3(4x), vs. SEA, 7/8/15	3(3x), vs. SEA, 7/8
FTM	1, at ATL, 9/26/13	5(2x), vs. TUL, 7/15/15	5, vs. TUL, 7/15
FTA	2(2x), , vs. ATL, 9/29/13	7, vs. TUL, 7/15/15	7, vs. TUL, 7/15
OR	0	4(2x), at WAS, 7/17/15	4, at WAS, 7/17
DR	2(2x), at CHI, 9/1/14	5, vs. CON, 9/7/13	4(3x), vs. TUL, 7/15
TR	2(2x), vs. CHI, 8/30/14	7, at WAS, 7/17/15	7, at WAS, 7/17
AST	4, at ATL, 9/26/13	7, at ATL, 6/16/15	7, at ATL, 6/16
STLS	1(3x), at CHI, 9/1/14	3(2x), vs. CON, 9/1/15	3, vs. CON, 9/1
BLKS	0	1, at SEA, 8/17/13	0
MINS	9. vs. CHI. 9/22/13	39. at CON, 9/15/13	33. at WAS. 9/8

					(ame-By	-Game S	tatistic	s									
Date	OPP	W-L	MIN	FG	3FG	FT	OR	DR	TR	Α	PF	STL	то	BS	PTS			
6/5	at CHI	L	18:38	3-7	0-1	3-4	1	3	4	1	2	0	2	0	9			
6/6	MIN	L	26:17	2-6	1-2	0-0	0	3	3	3	4	0	2	0	5			
6/9	at NY	L	28:24	5-9	2-3	2-2	1	4	5	2	3	2	1	0	14			
6/12	PHO	W	17:34	1-4	0-0	0-0	1	4	5	0	4	0	1	0	2			
6/14	CHI	L	24:16	3-5	1-3	1-2	1	1	2	1	2	1	1	0	8			
6/16	at ATL	W	19:28	3-5	0-1	0-1	1	1	2	7	1	0	4	0	6			
6/19	at NY	W	21:36	2-7	1-2	2-2	0	0	0	3	0	0	1	0	7			
6/20	WAS	L	14:30	1-3	0-0	0-0	2	2	4	2	2	1	1	0	2			
6/26	CHI	L						NW	T - Illnes	s								
6/30	at CON	W	20:25	2-9	1-2	1-2	0	1	1	2	2	0	3	0	6			
7/2	WAS	W	30:08	4-7	0-0	0-0	0	2	2	0	1	2	0	0	8			
7/8	SEA	W	23:51	2-5	1-3	0-0	3	2	5	5	1	0	0	0	5			
7/10	SAN	W	21:22	2-6	0-2	0-0	0	1	1	0	4	0	1	0	4			
7/15	TUL	W	29:26	4-7	0-1	5-7	0	4	4	4	1	1	1	0	13			
7/17	at WAS	L	24:14	2-5	1-2	0-0	4	3	7	4	3	1	1	0	5			
7/21	at SAN	L	20:45	0-2	0-0	2-2	1	1	2	2	2	1	1	0	2			
7/28	at CON	W	5:54	1-2	0-0	0-0	1	0	1	0	1	0	1	0	2			
7/29	NY	W					DN	D – Cons	ussion Sy	/mptoms								
8/2	CON	W		DND – Concussion Symptoms DND – Concussion Symptoms DND – Concussion Symptoms														
8/4	at CHI	L																
8/7	ATL	W																
8/11	at WAS	W	14:14	DND - Concussion Symptoms														
8/16	at PHO	W	15:22															
8/18	at LA	W	7:24	1-2	1-1	0-0	1	1	2	1	0	0	3	0	3			
8/21	at SEA	W	15:47	1-4	0-0	2-2	3	1	4	2	1	1	1	0	4			
8/23	NY	W	20:52	1-3	0-0	0-0	1	2	3	2	2	0	1	0	2			
8/26	LA	L	13:43	2-4	0-0	0-0	0	1	1	0	1	0	0	0	4			
8/28	ATL	L	23:20	8-16	1-2	0-0	1	1	2	1	4	1	4	0	17			
8/30	at TUL	L	24:21	3-9	0-0	0-0	1	2	3	3	5	1	3	0	6			
9/1	CON	W	26:18	3-7	0-1	2-2	1	0	1	1	0	3	3	0	8			
9/4	at MIN	L	25:23	4-9	1-2	0-0	1	2	3	3	0	0	2	0	9			
9/8	at WAS	L	32:59	7-9	0-0	1-2	1	2	3	2	5	1	1	0	15			
9/11	at ATL	W	19:31	3-3	1-1	1-2	0	1	1	3	1	0	1	0	8			
9/13	NY	W	15:54	2-5	1-1	2-2	0	3	3	1	0	1	3	0	7			
					7	2015 SEA	SON AV	ERAGE	S									
G	GS	PPG	RPG	AP	G S	PG	TOPG	ВІ	PG	MPG		FG%	3-PT F	G%	FT %			
29	ATL W Sissa Mark Mar														765			

POSTSEASON CAREER

Has made nine career playoff appearances off the bench, averaging 3.3 points and 1.1 assists per game ... **2014**: Clarendon averaged 1.2 points and 1.2 rebounds while appearing in all five Fever playoff games ... **2013**: Clarendon came off the bench to average six points and two assists per game.

MISCELLANEOUS SEASON TOTALS

10+ points – 4 (15, at WAS, 9/8) Led team in scoring – 2 (15, at WAS, 9/8) Led team in assists – 6 (3, at MIN, 9/4) NWT – Illness – 1 (6/26) DND-Concussion Symptoms – 4 (7/29-8/7)



Averaged career highs during the regular season with 6.7 points, 2.7 rebounds and 2.0 assists per game. Also posted career-high shooting percentages of .445 from the field, .406 from three-point range and .765 from the foul line.

Set a new career high with 17 points and 8-for-16 shooting against Atlanta, 8/28.

Finished tied for 30th in the WNBA with an average of 2.0 assists per game.

Pulled down a career-high seven rebounds, including four on the offensive glass at Washington, 7/17.

Dished out a career-high seven assists at Atlanta, 6/16

Tied her career best with five free throws on a career-high seven attempts.

Played in 29 games and made three starts during the 2014 season, averaging 4.2 points and 1.2 assists per game.

Shot 40.2 percent from the field and 31.6 percent from three-point range.

Scored in double figures twice last season with a career-high 12-point outing against Connecticut, 7/10/14.

Originally selected by the Fever with the ninth overall selection in the 2013 WNBA Draft.

Averaged 4.2 points and 1.6 assists per game over her first two seasons with Indiana.



									FIE	LD GO.	ALS	3-PO	INT GO	DALS	FREE	THRO	ows	RE	BOUN	DS						
/ear	Rd	Date	Site	Opponent	W-L	G	GS	MIN	FGM	FGA	PCT	FGM	FGA	PCT	FTM	FTA	PCT	OFF	DEF	TOT	AST	PF	STL	TO	BLK	PT
	IN	IDIANA	FEV	ER																						
2013	ESF	9/20	@	Chicago	W	1		16	2	3	.667	1	1	1.000	0	0	.000	0	0	0	3	1	0	1	0	5
013	ESF	9/22		Chicago	W	1		17	4	7	.571	1	1	1.000	0	0	.000	0	1	1	1	2	1	2	0	9
013	EF	9/26	@	Atlanta	L	1		12	1	3	.333	0	1	.000	1	2	.500	0	0	0	4	2	0	2	0	3
013	EF	9/29		Atlanta	L	1		16	3	8	.375	1	2	.500	0	2	.000	0	1	1	0	1	1	1	0	7
014	ESF	8/21		Washington	W	1		4	0	0	.000	0	0	.000	0	0	.000	0	4	+	1	1	0	4	0	0
014	ESF	8/23	@	Washington	W	1		9	1	7	.143	0	1	.000	0	0	.000	0	1	1	0	2	0	2	0	2
014	EF	8/30		Chicago	W	1		6	1	1	1.000	0	0	.000	0	0	.000	0	2	2	0	0	0	0	0	2
014	EF	9/1	@	Chicago	L	1		12	1	3	.333	0	0	.000	0	0	.000	0	2	2	2	1	1	0	0	2
014	EF	9/3		Chicago	L	1		6	0	2	.000	0	0	.000	0	0	.000	0	0	0	0	0	0	1	0	0
015	ESF	9/17	@	Chicago																						
015	ESF	9/19	1 3	Chicago																						
015	ESF	9/21	@	Chicago																						

TOTALS	9	0	98	13	34	.382	3	6	.500	1	4	.250	0	8	8	11	10	3	10	0	30
averages			10.9	1.4	3.8		0.3	0.7		0.1	0.4		0.0	0.9	0.9	1.2	1.1	0.3	1.1	0.0	3.3
career high			17	4	8	1.000	1	2	1.000	1	2	.500	0	2	2	4	2	1	2	0	9
career low			4	0	0	.000	0	0	.000	0	0	.000	0	0	0	0	0	0	0	0	0

		_						TIM													
BY ROUND				FIE	D GO	ALS	3-PO	INT GO	DALS	FRE	ETHR	SWC	RE	BOUN	IDS						
	G	GS	MIN	FGM	FGA	PCT	FGM	FGA	PCT	FTM	FTA	PCT	OFF	DEF	TOT	AST	PF	STL	TO	BLK	PT
Conference Semifinals	4	0	46	7	17	.412	2	3	.667	0	0	.000	0	3	3	5	6	1	6	0	1
averages			11.5	1.8	4.3		0.5	0.8		0.0	0.0		0.0	0.8	0.8	1.3	1.5	0.3	1.5	0.0	4.
Conference Finals	5	0	52	6	17	.353	1	3	.333	1	4	.250	0	5	5	6	4	2	4	0	1
averages			10.4	1.2	3.4		0.2	0.6		0.2	8.0		0.0	1.0	1.0	1.2	8.0	0.4	8.0	0.0	2.
WNBA Finals	0	0	0	0	0	.000	0	0	.000	0	0	.000	0	0	0	0	0	0	0	0	- 0
averages	_		0.0	0.0	0.0	-	0.0	0.0		0.0	0.0		0.0	0.0	0.0	0.0	0.0	0.0	0.0	0.0	0
WINS/LOSSES				FIE	D GO	ALS	3-PO	INT GO	DALS	FREI	E THRO	ows	RE	BOUN	IDS						
	G	GS	MIN	FGM	FGA	PCT	FGM	FGA	PCT	FTM	FTA	PCT	OFF	DEF	TOT	AST	PF	STL	TO	BLK	P
Wins	5	0	52	8	18	.444	2	3	.667	0	0	.000	0	5	5	5	6	1	6	0	1
averages		٧	10.4	1.6	3.6		0.4	0.6		0.0	0.0		0.0	1.0	1.0	1.0	1.2	0.2	1.2	0.0	3
Losses	4	0	46	5	16	.313	1	3	.333	1	4	.250	0	3	3	6	4	2	4	0	1
averages	_		11.5	1.3	4.0		0.3	8.0		0.3	1.0		0.0	8.0	8.0	1.5	1.0	0.5	1.0	0.0	3
SEASON TOTALS				FIEI	D GO	ALS	3-PO	INT GO	DALS	FREI	ETHR	ows	RE	BOUN	IDS						
	G	GS	MIN	FGM	FGA	PCT	FGM	FGA	PCT	FTM	FTA	PCT	OFF	DEF	TOT	AST	PF	STL	TO	BLK	P
2013 IND	4	0	61	10	21	.476	3	5	.600	1	4	.250	0	2	2	8	6	2	6	0	2
2014 IND	5	0	37	3	13	.231	0	1	.000	0	0	.000	0	6	6	3	4	1	4	0	1
2015 IND	0	0	0	0	0	.000	0	0	.000	0	0	.000	0	0	0	0	0	0	0	0	Ų
INDIANA CAREER TOTALS	9	0	98	13	34	.382	3	6	.500	1	4	.250	0	8	8	11	10	3	10	0	3
Indiana Career Averages		-	10.9	1.4	3.8		0.3	0.7		0.1	0.4		0.0	0.9	0.9	1.2	1.1	0.3	1.1	0.0	3

25 MARISSA COLEMAN Forward 6-1 160 1/4/87 Maryland '09 6 Yrs. WNBA



	PLAYOFF CAREER HIGHS	REGULAR SEASON CAREER HIGHS	2015 SEASON HIGHS
PTS	18, vs. ATL, 9/25/10	25, vs. SAN, 7/10/15	25, vs. SAN, 7/10
FGM	5(2x), vs. ATL, 8/25/10	9, vs. SAN, 7/10/15	9, vs. SAN, 7/10
FGA	15, vs. IND, 9/17/09	16(2x), vs. SAN, 7/10/15	16(2x), vs. SAN, 7/10
3FGM	3, vs. IND, 9/17/09	5, vs. ATL, 7/20/11	4, vs. CHI, 6/26
3FGA	6(3x), at WAS, 8/23/14	9, vs. TUL, 8/1/10	7, at CHI, 6/5
FTM	6, vs. ATL, 8/25/10	8, at WAS, 6/6/14	7, vs. ATL, 8/7
FTA	7, vs. ATL, 8/25/10	12, vs. CHI, 6/14/15	12, vs. CHI, 6/14
OR	3, at CHI, 9/1/14	5, vs. TUL, 6/8/13	3(2x), at WAS, 9/8
DR	6, vs. IND, 9/17/09	8(4x), vs. NY, 8/12/11	6(2x), at PHO, 8/16
TR	8, vs. IND, 9/17/09	12, vs. TUL, 6/26/11	8, vs. CHI, 6/26
AST	3, vs. PHO, 9/23/13	7, at NY, 6/19/15	7, at NY, 6/19
STLS	2(3x), vs. PHO, 9/23/13	5, at SEA, 7/31/14	4, at SEA, 8/21
BLKS	4, vs. IND, 9/17/09	2(12x), vs. CON, 7/10/14	1(10x), at TUL, 8/30
MINS	32. at ATL. 8/27/10	44. at LA. 7/17/11	33. at NY. 6/19

						Game-By-		Statistic	S						
Date	OPP	W-L	MIN	FG	3FG	FT	OR	DR	TR	Α	PF	STL	то	BS	PTS
6/5	at CHI	L	29:26	7-13	3-7	1-1	0	1	1	1	2	1	5	0	18
6/6	MIN	L	29:55	5-10	1-4	5-9	1	2	3	3	2	2	1	1	16
6/9	at NY	L	21:32	1-2	1-2	3-4	1	0	1	2	2	0	2	0	6
6/12	PHO	W	25:18	4-8	1-1	2-3	1	5	6	0	3	1	1	0	11
6/14	CHI	L	26:11	5-16	0-5	6-12	1	5	6	2	1	1	1	1	16
6/16	at ATL	W	30:43	6-15	3-4	3-4	3	3	6	0	1	2	1	1	18
6/19	at NY	W	32:53	6-14	2-4	2-2	1	5	6	7	1	3	1	0	16
6/20	WAS	L	29:00	2-9	0-3	4-4	2	1	3	3	4	2	2	0	8
6/26	CHI	L	30:39	6-12	4-5	0-1	2	6	8	2	4	1	4	0	16
6/30	at CON	W	24:29	2-5	0-2	0-0	1	3	4	2	2	0	3	0	4
7/2	WAS	W	21:48	2-4	0-0	0-0	0	0	0	0	5	2	0	0	4
7/8	SEA	W	27:00	7-15	1-4	0-0	2	4	6	3	4	1	0	1	15
7/10	SAN	W	28:55	9-16	2-5	5-8	1	5	6	0	0	1	1	0	25
7/15	TUL	W	20:32	4-8	2-4	1-2	0	2	2	1	2	3	3	0	11
7/17	at WAS	L	23:57	3-7	1-3	4-4	0	2	2	2	3	1	5	0	11
7/21	at SAN	L	23:19	3-9	1-3	0-0	0	0	0	0	2	1	0	0	7
7/28	at CON	W	20:51	2-7	0-3	0-0	1	2	3	2	0	0	1	1	4
7/29	NY	W	25:23	2-7	2-4	0-0	1	3	4	0	0	1	1	1	6
8/2	CON	W	23:49	4-12	1-3	2-2	2	0	2	1	2	0	4	1	11
8/4	at CHI	L	19:39	3-7	3-6	4-4	2	1	3	1	1	1	3	0	13
8/7	ATL	W	26:05	5-11	2-5	7-7	1	2	3	4	4	0	2	0	19
8/11	at WAS	W	28:47	4-13	1-5	2-2	1	1	2	1	1	1	2	0	11
8/16	at PHO	W	24:01	4-6	1-2	0-0	0	6	6	2	1	1	2	1	9
8/18	at LA	W	26:40	5-14	3-5	1-1	2	2	4	2	4	2	2	0	14
8/21	at SEA	W	24:10	1-6	1-5	0-0	1	3	4	4	1	4	0	0	3
8/23	NY	W	14:38	2-4	1-2	0-0	0	3	3	2	2	0	1	0	5
8/26	LA	L	27:03	3-10	1-5	2-4	1	4	5	0	2	1	3	1	9
8/28	ATL	L	19:02	2-7	0-2	0-0	0	2	2	0	2	1	0	0	4
8/30	at TUL	L	22:51	2-12	0-1	0-0	0	2	2	0	2	1	0	1	4
9/1	CON	W	16:47	3-6	1-2	1-1	1	3	4	1	1	1	2	0	8
9/4	at MIN	L	25:07	6-11	2-5	2-2	0	2	2	1	0	1	1	0	16
9/8	at WAS	L	26:48	2-10	1-2	0-0	3	3	6	0	0	1	2	0	5
9/11	at ATL	W	30:42	4-15	0-6	2-2	1	4	5	3	3	3	4	0	10
9/13	NY	W	13:54	1-10	0-6	0-0	0	0	0	2	1	1	3	0	2
						2015 SEA									
G	GS	PPG	RPG	AP		PG	TOPG	_	PG	MPG		FG%	3-PT F		FT %
34	34	10.4	3.5	1.0	5 1	.24	1.9	0	.3	24.8		.384	.336		.747

POSTSEASON CAREER

In five playoff seasons, Coleman has appeared in 16 games with five starts...she averages 6.7 points, 2.6 rebounds and 1.5 steals ... 2014: In the lengthiest playoff run of her career, Coleman averaged career playoff highs of 8.2 points, 3.2 rebounds and 2.4 steals per game ... 2013: Coleman appeared in three playoff games, totaling 10 points and four rebounds for the Sparks ... 2012: In four games with L.A., she scored eight points with three rebounds ... 2010: Coleman's best playoff campaign including a 13.5-point average in two games of the East Semisfinals against Atlanta ... 2009: She averaged 10.5 points in two games of the East Semis against Indiana...one of her best playoff games was on her college home court at Comcast Center, where she tallied 16 points, eight rebounds, two steals and four blocks against the Fever.

MISCELLANEOUS SEASON TOTALS

20+ points – 1 (25, vs. SAN, 7/10) Led team in scoring – 9 (16, at MIN, 9/4) Led team in rebounding – 3 (6, vs. SAN, 7/10) Led team in assists – 5 (4, at SEA, 8/21) 10+ points - 17 (Last: 16, at MIN, 9/4)



Scored in double figures in 17 regular season games while averaging a career-high 10.4 points per game – 30th in the WNBA.

Collected a career-high 42 steals and finished 11th in the league with an average of 1.24 steals per game.

Elected to her first WNBA All Star Game and shot 2-for-5 from long distance for six points for the East squad on July 25.

Scored a career-high 25 points on 9-for-16 shooting in the win over San Antonio, 7/10.

Scored 16 points and dished out a career-high seven assists at New York, 6/19.

Set new career-highs by attempting 16 field goals and 12 free throws while finishing with a team-high 16 points against Chicago, 6/14.

Averaged 8.9 points to go with 3.3 rebounds and 1.1 assists per game while appearing in all 34 games (32 starts) for the Fever during the 2014 regular season.

Finished 12th in the WNBA last season while shooting 38.1 percent from three-point range.

Started all five playoff games last season, averaging 8.2 points and 3.2 rebounds per game.

Signed with Indiana as a free agent on March 29, 2014.

Originally selected by the Washington Mystics with the second overall pick in the 2009 WNBA Draft.

Has appeared in all but six games and averaged 6.3 points, 3.3 rebounds and 1.1 assists per game over her six-year WNRA career.

She was named a first-team All-American in 2008-09, while also graduating from Maryland as the first player in ACC history to record over 2,000 points, 1,000 rebounds, 400 assists, 200 steals and 100 blocked shots.



									FIE	D GO	ALS	3-POI	NT GO	DALS	FREE	ETHR	ows	RE	BOUN	DS						
/ ear	Rd	A		Opponent YSTICS	W-L	G	GS	MIN	FGM	FGA	PCT	FGM	FGA	PCT	FTM	FTA	PCT	OFF	DEF	TOT	AST	PF	STL	TO	BLK	PTS
2009	ESF	9/17	IN IVI	Indiana	L	1		29	5	15	.333	3	6	.500	3	3	1.000	2	6	8	4	2	2	3	4	16
2009	ESF	9/19	@	Indiana	L	1		24	1	4	.250	1	2	.500	2	2	1.000	1	1	2	2	2	2	4	0	5
2003	ESF	3/13	w	iliulana	L	4		24	Ψ.	4	.200	4	2	.500	2	2	1.000		,	~	- 2	4	2	4	o,	3
2010	ESF	8/25		Atlanta	L	1		18	5	7	.714	2	4	.500	6	7	.857	1	3	4	1	3	1	1	0	18
2010	ESF	8/27	@	Atlanta	£	1		32	3	13	.231	1	6	.167	2	3	.667	1	3	4	1	3	1	0	0	9
	LOSA	NGEL	ES S	PARKS																						
2012	WSF	9/27		San Antonio	W	1		8	0	1	.000	0	1	.000	0	0	.000	0	1	1	1	1	0	0	0	0
2012	WSF	9/29	@	San Antonio	W	1		8	1	2	.500	4	2	.500	2	2	1.000	4	0	1	0	0	0	0	0	5
012	WF	10/4	@	Minnesota	L	1		5	1	2	.500	1	2	.500	0	0	.000	0	0	0	0	1	0	0	0	3
012	WF	10/7		Minnesota	L	1		10	0	1	.000	0	1	.000	0	0	.000	0	1	1	0	0	1	0	0	0
013	WSF	9/19		Phoenix	L	1		14	1	4	.250	0	1	.000	2	2	1.000	1	2	3	0	0	1	1	0	4
013	WSF	9/21	@	Phoenix	W	1		16	0	2	.000	0	2	.000	1	2	.500	0	1	1	0	1	1	1	1	1
013	WSF	9/23		Phoenix	L	1		21	2	5	.400	0	1	.000	1	2	.500	0	0	0	3	0	2	3	0	5
	IN	DIANA	FEV	ER																						
014	ESF	8/21		Washington	W	1	1	22	3	6	.500	2	5	400	0	0	.000	0	2	2	0	1	1	1	0	8
014	ESF	8/23	@	Washington	W	1	1	29	4	10	.400	2	6	.333	0	0	.000	1	3	4	0	3	1	1	0	10
014	EF	8/30		Chicago	W	1	1	14	2	5	.400	1	1	1.000	0	0	.000	1	2	3	0	2	1	0	0	5
014	EF	9/1	@	Chicago	L	1	1	21	4	7	.571	2	4	.500	1	3	.333	3	0	3	0	2	1	1	0	11
014	EF	9/3		Chicago	L	1	1	29	3	11	.273	0	5	.000	1	1	1.000	0	4	4	0	4	1	2	0	7
015	ESF	9/17	@	Chicago																						
015	ESF	9/19		Chicago																						
015	ESF	9/21	@	Chicago																						

	2	M	ariss	a Co	lem	an -	ALL.	TIM	E PL	AYO	FS.	STAT	SI	CS							
BY ROUND				FIEL	D GOA	ALS	3-PO	INT GO	DALS	FREE	THR	ows	RE	BOUN	DS					1	
	G	GS	MIN	FGM	FGA	PCT	FGM	FGA	PCT	FTM	FTA	PCT	OFF	DEF	TOT	AST	PF	STL	TO	BLK	PTS
Conference Semifinals	11	2	221	25	69	.362	12	36	.333	19	23	.826	8	22	30	9	15	12	15	5	81
averages			20.1	2.3	6.3		1.1	3.3		1.7	2.1		0.7	2.0	2.7	8.0	1.4	1.1	1.4	0.5	7.4
Conference Finals	5	3	79	10	26	.385	4	13	.308	2	4	.500	4	7	11	0	9	4	3	0	26
averages			15.8	2.0	5.2		0.8	2.6		0.4	8.0		0.8	1.4	2.2	0.0	1.8	8.0	0.6	0.0	5.2
WNBA Finals	0	0	0	0	0	.000	0	0	.000	0	0	.000	0	0	0	0	0	0	0	0	0
averages	-		0.0	0.0	0.0		0.0	0.0		0.0	0.0		0.0	0.0	0.0	0.0	0.0	0.0	0.0	0.0	0.0
WINS/LOSSES		_		FIEL	D GOA	ALS	3-PO	INT GO	DALS	FREE	THR	ows	RE	BOUN	DS		7	_		_	_
	G	GS	MIN	FGM	FGA	PCT	FGM	FGA	PCT	FTM	FTA	PCT	OFF	DEF	TOT	AST	PF	STL	TO	BLK	PT
Wins	6	3	97	10	26	.385	6	17	.353	3	4	.750	3	9	12	1	8	4	3	1	29
averages			16.2	1.7	4.3		1.0	2.8		0.5	0.7		0.5	1.5	2.0	0.2	1.3	0.7	0.5	0.2	4.8
Losses	10	2	203	25	69	.362	10	32	.313	18	23	.783	9	20	29	8	16	12	15	4	78
averages			20.3	2.5	6.9	2.7	1.0	3.2		1.8	2.3	-0.00	0.9	2.0	2.9	0.8	1.6	1.2	1.5	0.4	7.8
SEASON TOTALS	-		_	FIEL	D GOA	ALS	3-PO	INT G	DALS	FREE	ETHR	ows	RE	BOUN	DS		_		-	_	
	G	GS	MIN	FGM	FGA	PCT	FGM	FGA	PCT	FTM	FTA	PCT	OFF	DEF	TOT	AST	PF	STL	TO	BLK	PT
2009 WAS	2	0	53	6	19	.316	4	8	.500	5	5	1.000	3	7	10	3	3	4	7	4	21
2010 WAS	2	0	50	8	20	.400	3	10	.300	8	10	.800	2	6	8	2	6	2	1	0	27
2012 LAS	4	0	31	2	6	.333	2	6	.333	2	2	1.000	1	2	3	1	2	1	0	0	8
2013 LAS	3	0	51	3	11	.273	0	4	.000	4	6	.667	1	3	4	3	1	4	5	1	10
2014 IND	5	5	115	16	39	.410	7	21	.333	2	4	.500	5	11	16	0	12	5	5	0	41
2015 IND	0	0	0	0	0	.000	0	0	.000	0	0	.000	0	0	0	0	0	0	0	0	0
WASHINGTON CAREER TOTALS	4	.0.	103	14	39.	.359	7	18	.389	13	15	.867	5	13	18	5	9	6	8	4	48
Washington Career Averages			25.8	3.5	9.8		1.8	4.5		3.3	3.8		1.3	3.3	4.5	1.3	2.3	1.50	2.0	1.00	12.
LOS ANGELES CAREER TOTALS	7	0	82	5	17	.294	2	10	.200	6	8	.750	2	5	7	4	3	5	5	1	18
Los Angeles Career Averages			11.7	0.7	2.4		0.3	1.4		0.9	1.1		0.3	0.7	1.0	0.6	0.4	0.71	0.7	0.14	2.0
INDIANA CAREER TOTALS	5	5	115	16	39	.410	7	21	.333	2	4	.500	5	11	16	0	12	5	5	0	41
Indiana Career Averages			23.0	3.2	7.8		1.4	4.2		0.4	8.0		1.0	2.2	3.2	0.0	2.4	1.0	1.0	0.0	8.:
CAREER TOTALS	16	5	300	35	95	.368	16	49	-327	21	27	.778	12	29	41	9	24	16	18	5	10
Averages	-	-	18.8	2.2	5.9		1.0	3.1	-	1.3	1.7		0.8	1.8	2.6	0.6	1.5	1.00	1.1	0.31	6.

33 NATASHA HOWARD Forward 6-3 169 9/2/91 Florida State '14 1 Yr. WNBA



	PLAYOFF CAREER HIGHS	REGULAR SEASON CAREER HIGHS	2015 SEASON HIGHS
PTS	2(2x), at CHI, 9/1/14	21, vs. ATL, 5/17/14	13, at CHI, 8/4
FGM	1, vs. WAS, 8/21/14	10, vs. ATL, 5/17/14	5, vs. CON, 9/1
FGA	3, vs. WAS, 8/21/14	16, at CHI, 5/16/14	10, vs. CON, 9/1
3FGM		0	0
3FGA		1(2x), vs. MIN, 6/6/15	1(2x), vs. WAS, 7/2
FTM	2, at CHI, 9/1/14	7, at CHI, 6/20/14	5, at CHI, 8/4
FTA	2, at CHI, 9/1/14	8, at CHI, 6/20/14	7, at CHI, 8/4
OR	1(2x), at CHI, 9/1/14	5, at CHI, 5/16/14	4, at MIN, 9/4
DR	1(2x), at WAS, 8/23/14	8, vs. TUL, 7/15/15	8, vs. TUL, 7/15
TR	2, at WAS, 8/23/14	11, vs. TUL, 7/15/15	11, vs. TUL, 7/15
AST	0	3, vs. ATL, 5/17/14	2(2x), at CON, 7/28
STLS	0	3(4x), at WAS, 8/11/15	3, at WAS, 8/11
BLKS	0	6, at CHI, 5/16/14	2(2x), at WAS, 8/11
MINS	6. vs. WAS. 8/21/14	41. vs. ATL. 5/17/14	27. vs. MIN. 6/6

						Same-By	-Game S	Statistic	cs						
Date	OPP	W-L	MIN	FG	3FG	FT	OR	DR	TR	Α	PF	STL	TO	BS	PTS
6/5	at CHI	L	15:40	1-6	0-0	2-5	3	5	8	1	4	1	2	1	4
6/6	MIN	L	27:18	1-6	0-1	0-2	1	4	5	1	5	1	1	0	2
6/9	at NY	L	15:00	2-5	0-0	0-0	0	1	1	0	4	0	0	1	4
6/12	PHO	W	13:03	1-4	0-0	0-0	1	1	2	0	1	0	2	1	2
6/14	CHI	L						DND – Le	eft Hand	Injury					
6/16	at ATL	W						DND – Le	eft Hand	Injury					
6/19	at NY	W						NWT – L	eft Hand	Injury					
6/20	WAS	L	7:51	1-4	0-0	0-0	0	2	2	0	1	0	0	0	2
6/26	CHI	L	8:22	1-3	0-0	0-0	1	0	1	0	5	0	0	0	2
6/30	at CON	W	12:07	4-4	0-0	1-1	1	1	2	0	0	0	2	0	9
7/2	WAS	W	15:33	1-4	0-1	3-4	0	3	3	0	0	0	2	1	5
7/8	SEA	W	9:21	2-4	0-0	2-3	1	2	3	0	4	0	2	1	6
7/10	SAN	W	4:29	2-3	0-0	1-1	0	1	1	0	3	0	0	0	5
7/15	TUL	W	17:10	3-7	0-0	1-3	3	8	11	1	1	0	5	1	7
7/17	at WAS	L	10:51	2-4	0-0	0-0	0	1	1	1	2	0	1	0	4
7/21	at SAN	L	19:06	2-9	0-0	2-2	0	3	3	2	3	0	2	2	6
7/28	at CON	W	9:20	2-4	0-0	0-0	1	2	3	2	4	0	0	0	4
7/29	NY	W	5:05	1-2	0-0	0-0	0	2	2	0	2	0	2	0	2
8/2	CON	W	7:18	0-3	0-0	2-2	2	0	2	0	1	1	1	0	2
8/4	at CHI	L	14:14	4-7	0-0	5-7	1	2	3	1	2	0	0	1	13
8/7	ATL	W	15:07	3-6	0-0	2-2	0	5	5	0	3	2	0	0	8
8/11	at WAS	W	12:47	1-5	0-0	2-2	0	3	3	1	1	3	1	2	4
8/16	at PHO	W	15:12	2-4	0-0	3-3	1	1	2	1	5	0	0	0	7
8/18	at LA	W	5:34	1-3	0-0	0-0	2	0	2	0	0	0	0	0	2
8/21	at SEA	W	4:23	1-2	0-0	0-0	1	0	1	0	1	0	0	0	2
8/23	NY	W	2:16	0-0	0-0	0-0	0	0	0	0	0	0	2	0	0
8/26	LA	L						DNP – Co	oach's De	cision					
8/28	ATL	L	6:23	0-2	0-0	2-2	0	0	0	1	1	0	0	0	2
8/30	at TUL	L	4:26	0-1	0-0	0-0	1	0	1	0	0	0	0	0	0
9/1	CON	W	20:08	5-10	0-0	0-0	2	1	3	1	2	1	1	0	10
9/4	at MIN	L	14:34	2-6	0-0	1-2	4	1	5	0	2	0	0	1	5
9/8	at WAS	L	8:40	1-1	0-0	2-2	0	0	0	0	2	2	0	0	4
9/11	at ATL	W	12:10	1-3	0-0	0-0	2	0	2	0	0	2	2	1	2
9/13	NY	W	9:54	0-2	0-0	0-0	1	1	2	0	2	0	0	0	0
						2015 SEA									
G	GS	PPG	RPG	AP		PG	TOPG		PG	MPG		FG%	3-PT F		FT %
30	2	4.2	2.6	0.	5 (0.4	0.9	0	.4	11.4		.379	.000		.721

POSTSEASON CAREER

2014: Appeared in four of Indiana's five playoff outings as a rookie, tallying one field goal, two free throws and four rebounds.

MISCELLANEOUS SEASON TOTALS

10+ points – 2 (10, vs. CON, 9/1) Led team in rebounding – 4 (Last: 3, at SAN, 7/21) Led team in assists – 1 (2, at CON, 7/28) DND-Left Hand Injury – 3 (6/14-19) DNP-Coach's Decision – 1 (8/26)



Appeared in 30 regular season games while averaging 4.2 points and 2.6 rebounds per game.

Scored a season-high 13 points on 4-for-7 shooting and 5-of-7 from the line at Chicago, 8/4.

Pulled down a career-high 11 rebounds in the win over Tulsa, 7/15, her second career game with 10 or more rebounds.

Played in all 34 games and made 15 starts for the Fever during her rookie season in 2014 as she averaged 7.0 points and 3.1 rebounds per game.

Scored in double figures 11 times with two games of 20 or more points.

Posted her only double-double of the season with 16 points and 10 rebounds in her WNBA debut at Chicago, 5/16.

Tied the WNBA rookie record for most blocked shots in a WNBA debut as she finished with six blocks in last season's opener at Chicago, 5/16/14.

Finished tied for 18th in the WNBA last season with 23 blocked shots.

Selected by the Fever with the fifth overall selection in the 2014 WNBA Draft.

Finished as Florida State's career leader in rebounds (1,047) and double-doubles (41), second in career points (1,811) and third in blocks (186).



								F	IELD GC	ALS	3-PO	INT GO	DALS	FRE	ETHR	ows	RE	BOUN	DS						
Year	Rd	Date	Site	Opponent	W-L	G	SS M	IN FG	M FGA	PCT	FGM	FGA	PCT	FTM	FTA	PCT	OFF	DEF	TOT	AST	PF	STL	TO	BLK	PT
	IN	IDIANA	FEV	/ER																					
2014	ESF	8/21		Washington	W	1		5 1	3	.333	0	0	.000	0	0	.000	0	1	1	0	1	0	0	0	2
2014	ESF	8/23	@	Washington	W	1		2 (1	.000	0	0	.000	0	0	.000	1	1	2	0	0	0	2	0	0
2014	EF	8/30		Chicago	W	1		5 0	1	.000	0	0	.000	0	0	.000	0	0	0	0	0	0	0	0	0
2014	EF	9/1	@	Chicago	- L	1		2 0	-1	.000	0	0	.000	2	2	1.000	1	0	1	0	0	0	0	0	2
2014	EF	9/3		Chicago	L	1	DN	P - Coad	h's Deci	sion															
2015	ESF	9/17	@	Chicago																					
2015	ESF	9/19		Chicago																					
2015	ESF	9/21	@	Chicago																					

TOTALS	5	0	15	1	6	.167	0	0	.000	2	2	1.000	2	2	4	0	1	0	2	0	4
averages			3.0	0.2	1.2		0.0	0.0		0.4	0.4		0.4	0.4	0.8	0.0	0.2	0.0	0.4	0.0	0.8
career high			6	1	3	.333	0	0	.000	2	2	1.000	1	1	2	0	1	0	2	0	2
career low			2	0	1	.000	0	0	.000	0	0	.000	0	0	0	0	0	0	0	0	0

								TIME			4		_								
BY ROUND				FIEL	D GO	ALS	3-PO	INT GO	DALS	FREE	THR	ows	RE	BOUN	DS						
	G	GS	MIN	FGM	FGA	PCT	FGM	FGA	PCT	FTM	FTA	PCT	OFF	DEF	TOT	AST	PF	STL	TO	BLK	PTS
Conference Semifinals	2	0	8	1	4	.250	0	0	.000	0	0	.000	1	2	3	0	1	0	2	0	2
averages			4.0	0.5	2.0		0.0	0.0		0.0	0.0		0.5	1.0	1.5	0.0	0.5	0.0	1.0	0.0	1.0
Conference Finals	3	0	7	.0	2	.000	0	0	.000	2	2	1.000	1	0	11	0	0	0	0	0	2
averages			2.3	0.0	0.7		0.0	0.0		0.7	0.7		0.3	0.0	0.3	0.0	0.0	0.0	0.0	0.0	0.7
WNBA Finals	0	0	0	0	0	.000	0	0	.000	0	0	.000	0	0	0	0	0	0	0	0	0
averages	_	-	0.0	0.0	0.0	-	0.0	0.0		0.0	0.0		0.0	0.0	0.0	0.0	0.0	0.0	0.0	0.0	0.0
WINS/LOSSES				FIEL	D GO	ALS	3-PO	INT GO	DALS	FREE	THR	ows	RE	BOUN	DS		_				
	G	GS	MIN	FGM	FGA	PCT	FGM	FGA	PCT	FTM	FTA	PCT	OFF	DEF	TOT	AST	PF	STL	TO	BLK	PTS
Wins	3	0	13	1	5	.200	0	0	.000	0	0	.000	1	2	3	0	1	0	2	0	2
averages			4.3	0.3	1.7		0.0	0.0		0.0	0.0		0.3	0.7	1.0	0.0	0.3	0.0	0.7	0.0	0.7
Losses	2	0	2	0	1	.000	0	0	.000	2	2	1.000	1	0	1	0	0	0	0	0	2
averages			1.0	0.0	0.5		0.0	0.0		1.0	1.0	7.07.	0.5	0.0	0.5	0.0	0.0	0.0	0.0	0.0	1.0
SEASON TOTALS				FIEL	D GO	ALS	3-PO	INT GO	DALS	FREE	THR	ows	RE	BOUN	IDS		7	-		-	
	G	GS	MIN	FGM	FGA	PCT	FGM	FGA	PCT	FTM	FTA	PCT	OFF	DEF	TOT	AST	PF	STL	TO	BLK	PTS
2014 IND	5	0	15	1	6	.167	0	0	.000	2	2	1.000	2	2	4	0	1	0	2	0	4
2015 IND	0	0	0	0	0	.000	0	0	.000	0	0	.000	0	0	0	0	0	0	0	0	0
INDIANA CAREER TOTALS	5	0	15	1	6	.167	0	0	.000	2	2	1.000	2	2	4	0	1	0	2	0	4
Indiana Career Averages			3.0	0.2	1.2		0.0	0.0		0.4	0.4		0.4	0.4	0.8	0.0	0.2	0.0	0.4	0.0	0.8

20 BRIANN JANUARY Guard 5-8 144 1/11/87 Arizona State '09 6 Yrs. WNBA



	PLAYOFF CAREER HIGHS	REGULAR SEASON CAREER HIGHS	2015 SEASON HIGHS
PTS	24, at ATL, 9/30/12	23, at CHI, 9/6/13	16, at LA, 8/18
FGM	10, at ATL, 9/30/12	8(4x), at CHI, 9/6/13	5(4x), vs. NY, 9/13
FGA	17, at ATL, 9/30/12	18, vs. WAS, 9/10/13	12, at SEA, 8/21
3FGM	3(4x), vs. CHI, 8/30/14	5, at CHI, 9/6/13	3(2x), vs. NY, 9/13
3FGA	6, vs. CHI, 8/30/14	8(4x), at LA, 7/28/14	6, vs. WAS, 6/20
FTM	8, at WAS, 9/17/09	14, at WAS, 7/24/10	5(3x), vs. NY, 7/29
FTA	8(2x), at WAS, 9/17/09	15, at WAS, 7/24/10	8, at ATL, 6/16
OR	2(2x), vs. ATL, 9/29/13	3(2x), vs. WAS, 7/30/10	2(4x), vs. NY, 8/23
DR	4(3x), at CHI, 9/1/14	6, vs. CON, 7/6/13	5, at NY, 6/19
TR	5(3x), vs. CHI, 8/30/14	7, vs. CON, 7/6/13	5(2x), at NY, 6/19
AST	7(3x), at WAS, 8/23/14	10(2x), vs. TUL, 6/14/11	8, vs. NY, 7/29
STLS	3, at ATL, 9/30/12	4(3x), at ATL, 6/16/15	4, at ATL, 6/16
BLKS	2(2x), vs. CHI, 9/3/14	3, vs. TUL, 6/25/14	2, vs. TUL, 7/15
MINS	40. at MIN. 10/17/12	44. at NY. 6/5/13	35(2x), vs. CON, 8/2

					0	ame-By	-Game S	Statistic	S						
Date	OPP	W-L	MIN	FG	3FG	FT	OR	DR	TR	Α	PF	STL	TO	BS	PTS
6/5	at CHI	L	26:00	3-6	3-4	0-0	1	1	2	3	2	1	2	1	9
6/6	MIN	L	29:21	4-11	0-2	3-4	2	3	5	3	4	3	1	1	11
6/9	at NY	L	19:50	0-6	0-1	0-0	1	2	3	5	3	1	1	0	0
6/12	PHO	W	27:07	3-8	0-0	2-2	0	1	1	1	1	1	2	0	8
6/14	CHI	L	25:53	2-10	1-4	2-2	1	1	2	2	2	0	1	0	7
6/16	at ATL	W	28:52	1-3	0-0	5-8	1	1	2	6	3	4	3	0	7
6/19	at NY	W	29:52	4-6	1-1	0-0	0	5	5	1	5	1	4	0	9
6/20	WAS	L	31:39	4-10	2-6	4-4	0	2	2	7	3	2	2	0	14
6/26	CHI	L	29:33	2-6	0-3	5-5	0	2	2	4	3	1	4	0	9
6/30	at CON	W	28:59	1-4	0-0	4-4	0	0	0	7	3	2	2	0	6
7/2	WAS	W	33:03	3-5	0-0	1-1	1	0	1	2	2	0	1	0	7
7/8	SEA	W	28:28	3-5	0-1	0-0	0	0	0	2	3	1	3	0	6
7/10	SAN	W	26:32	1-3	0-0	0-0	0	2	2	4	1	1	3	0	2
7/15	TUL	W	24:56	4-6	1-1	0-0	0	1	1	1	4	1	2	2	9
7/17	at WAS	L	24:20	2-4	2-3	0-0	0	2	2	1	1	1	3	0	6
7/21	at SAN	L	29:55	2-6	1-1	2-2	0	1	1	3	3	0	0	0	7
7/28	at CON	W	35:18	3-9	0-3	0-0	0	0	0	2	1	0	2	0	6
7/29	NY	W	29:31	3-7	1-2	5-5	0	2	2	8	0	1	1	0	12
8/2	CON	W	35:22	5-10	2-4	0-0	0	1	1	5	3	0	4	0	12
8/4	at CHI	L	20:19	2-4	0-1	3-4	0	1	1	1	1	1	4	0	7
8/7	ATL	W	21:47	3-5	1-2	3-4	1	0	1	3	4	3	1	0	10
8/11	at WAS	W	25:46	2-4	0-0	0-0	2	1	3	6	3	0	3	0	4
8/16	at PHO	W	25:49	5-9	1-2	1-1	0	2	2	4	2	1	1	1	12
8/18	at LA	W	29:50	5-10	2-3	4-6	2	2	4	3	1	1	3	0	16
8/21	at SEA	W	31:38	3-12	1-5	2-2	0	2	2	3	1	2	3	1	9
8/23	NY	W	26:02	3-6	2-2	1-2	2	1	3	5	2	0	2	0	9
8/26	LA	L	29:32	3-6	1-2	2-2	0	0	0	2	4	1	5	0	9
8/28	ATL	L	8:41	0-1	0-1	0-0	0	1	1	2	1	0	0	0	0
8/30	at TUL	L							- Back/Kı						
9/1	CON	W							- Back/Kr						
9/4	at MIN	L							- Back/Kr						
9/8	at WAS	L							- Back/Kr						
9/11	at ATL	W						DND-	Back/Kn						
9/13	NY	W	20:08	5-8	3-4	0-0	0	1	1	2	0	0	0	0	13
					2	2015 SEA	SON AV	ERAGE	S						

POSTSEASON CAREER

2014: January averaged 12.8 points over five games in the East Semis and East Finals...she had 19 points with three 3-pointers in a Game 1 win over Chicago in the East Finals ... 2013: January started in all four playoff games, finishing with a team-high 3.5 assists and adding 7.5 points per game...she had playoff highs of 16 points and six assists in the win at Chicago, 9/20, finishing 3-of-4 from long-range...she tied her playoff career high with five rebounds in the loss against Atlanta, 9/29 ... 2012: January started all 10 Fever playoff games...she averaged 11.5 points, 2.3 rebounds, 1.6 steals and a team-high 3.8 assists...she reach double-figure scoring in seven of the 10 games, including a 15-point, two-rebound and three-assist performance in Game 4 of the Finals against Minnesota, 10/21... her finest game may have been a 24-point, 7-assist effort at Atlanta in Game 2 of the East Semis, 9/30 ... 2011: She missed the playoffs due to a season-ending injury. 2010: In three games against New York, she averaged 6.7 points and 2.0 assists per game ... 2009: As a rookie, January appeared in all ten Fever playoff games averaging 10.6 points, 3.0 assists and 2.4 rebounds per game...she scored in double figures in five of 10 playoff games, including 16 or more points on three occasions.

TOPG

MISCELLANEOUS SEASON TOTALS

10+ points – 8 (13, vs. NY, 9/13) Led team in scoring – 1 (14, vs. WAS, 6/20) Led team in assists – 13 (5, vs. NY, 8/23) Did Not Dress-Back/Knee – 5 (8/30-9/11)

RPG

Led team in rebounding – 1 (5, vs. MIN, 6/6)



Led all WNBA players in three-point field goal percentage in 2015 while shooting a career-best 43.1 percent from long distance.

Finished 10th in the WNBA with an average of 3.4 assists per game and led the Fever in a team-high 13 games this season.

Ranked 23rd in the league with an average of 1.03 steals per game and tallied at least 30 steals for the sixth time in her seven-year career.

Moved past Tammy Sutton-Brown (1,670) into third place on Indiana's career scoring list in the victory at Phoenix, 8/16...Passed Katie Douglas (430) into sole possession of third place for most free throws made against Los Angeles, 8/26.

Tied a career-high with four steals at Atlanta, 6/16.

Earned her first-career All-Star appearance and the third WNBA All-Defensive Team honor of her career as she averaged 10.3 points and 3.7 assists per game in 31 starts for the Fever last season.

Set a new career-high and finished fourth in the WNBA while shooting 88.0 percent from the free throw line last season.

Finished 11th in the league in three-point percentage (.383) and 19th in steals (1.23 spg).

Averaged 12.8 points, 2.8 rebounds and 4.2 assists per game during the 2014 postseason.

Originally selected by Indiana with the sixth overall pick in the 2009 WNBA Draft, she has averaged 8.9 points, 1.9 rebounds and 3.5 assists per game over her first six WNBA seasons.



						-	~	111311		11:1:1	1		- 1	PLA		CC		411								
		7						-V	FIE	LD GO	ALS	3-PO	INT GO	DALS	FREE	THR	ows	RE	BOUN	IDS		70.0				
ear	Rd	Date	Site	Opponent	W-L	G	GS	MIN	FGM	FGA	PCT	FGM	FGA	PCT	FTM	FTA	PCT	OFF	DEF	TOT	AST	PF	STL	TO	BLK	P
	IN	DIANA	FEV	ER																						
009	ESF	9/17	@	Washington	W	1		20	4	8	.500	0	0	.000	8	8	1.000	0	3	3	3	4	2	3	0	1
009	ESF	9/19		Washington	W	1		25	0	9	.000	0	4	.000	3	4	.750	2	0	2	3	1	0	2	0	0
09	EF	9/23	@	Detroit	L	1		20	3	7	.429	0	0	.000	1	2	.500	1	4	5	1	2	1	3	0	
009	EF	9/25		Detroit	W	1		22	4	9	.444	2	4	.500	2	2	1.000	1	2	3	3	2	0	1	0	1
09	EF	9/26		Detroit	W	1		22	1	4	.250	1	2	.500	5	5	1.000	0	2	2	4	1	0	0	0	
09	Finals	9/29	@	Phoenix	L	1		27	4	10	.400	1	4	.250	2	2	1.000	0	1	1	7	4	0	2	0	
09	Finals	10/1	@	Phoenix	W	1		20	5	7	.714	3	4	.750	3	4	.750	0	2	2	1	4	0	0	0	
09	Finals	10/4		Phoenix	W	1		26	5	8	.625	3	4	.750	4	4	1.000	1	1	2	2	0	0	1	0	
09	Finals	10/7		Phoenix	L	1		23	1	9	.111	0	4	.000	6	8	.750	1	1	2	2	2	0	1	0	
09	Finals	10/9	@	Phoenix	L	1		23	3	7	.429	2	3	.667	0	1	.000	1	1	2	4	3	1	0	0	
10	ESF	8/26	@	New York	L	1		24	3	9	.333	1	2	.500	2	2	1.000	0	0	0	3	2	0	3	0	
0	ESF	8/29	13	New York	W	1		17	1	2	.500	0	1	.000	3	4	.750	1	2	3	3	4	0	3	0	
0	ESF	9/1	@	New York	L	1		18	1	5	.200	0	2	.000	4	4	1.000	0	1	1	0	0	1	2	0	
1	ESF	9/15		New York	W			DND -	Torn Ri	ght AC	L															
1	ESF	9/17	@	New York	L			DND -	Torn Ri	ght AC	L															
1	ESF	9/19		New York	W			DND -	Torn Ri	ight AC	L															
1	EF	9/22		Atlanta	W			DND -	Torn Ri	ght AC	L															
1	EF	9/25	@	Atlanta	L			DND -	Torn Ri	ight AC	L															
1	EF	9/27		Atlanta	L			DND -	Torn Ri	ight AC	L															
2	ESF	9/28		Atlanta	E	1	1	24	5	11	.455	0	4	.000	0	0	.000	0	2	2	3	6	2	4	0	
2	ESF	9/30	@	Atlanta	W	1	1	39	10	17	.588	1	1	1.000	3	3	1.000	0	3	3	7	2	3	4	0	
2	ESF	10/2		Atlanta	W	1	1	35	6	11	.545	0	2	.000	4	4	1.000	0	2	2	5	4	2	3	1	
2	EF	10/5	@	Connecticut	L	1	1	36	2	7	.286	1	1	1.000	2	2	1.000	1	0	1	2	2	2	0	0	
2	EF	10/8		Connecticut	W	1	1	27	3	7	.429	0	1	.000	0	0	.000	1	2	3	2	4	1	1	0	
2	EF	10/11	@	Connecticut	W	1	1	34	5	11	.455	0	1	.000	2	3	.667	1	1	2	4	2	0	5	0	
2	Finals	10/14	@	Minnesota	W	1	1	37	5	14	.357	1	4	.250	0	0	.000	1	1	2	6	5	1	3	0	
2	Finals	10/17	@	Minnesota	L	1	1	40	5	10	.500	1	4	.250	1	2	.500	1	3	4	3	2	2	5	2	
2	Finals	10/19		Minnesota	W	1	1	34	1	8	.125	0	2	.000	0	0	.000	1	1	2	3	2	2	3	0	
2	Finals	10/21		Minnesota	W	1	1	33	4	12	.333	1	2	.500	6	6	1.000	0	2	2	3	3	1	2	0	
3	ESF	9/20	@	Chicago	W	1	1	33	6	11	.545	3	4	.750	1	1	1.000	0	2	2	6	4	0	2	0	
3	ESF	9/22		Chicago	W	1	1	25	1	3	.333	1	2	.500	3	4	.750	0	2	2	4	1	1	2	0	
3	EF	9/26	@	Atlanta	L	1	1	34	2	6	.333	0	1	.000	0	0	.000	0	2	2	2	3	1	3	0	
3	EF	9/29		Atlanta	L	1	1	27	1	7	.143	0	2	.000	2	2	1.000	2	3	5	2	4	0	1	0	
4	ESF	8/21		Washington	W	1	1	33	6	12	.500	4	4	1.000	2	5	.400	0	0	0	2	2	1	1	1	
4	ESF	8/23	@	Washington	W	1	1	38	2	7	.286	2	3	.667	7	7	1.000	0	2	2	7	2	1	2	1	
4	EF	8/30		Chicago	W	1	1	34	5	15	.333	3	6	.500	6	7	.857	1	4	5	3	3	1	2	0	
4	EF	9/1	@	Chicago	L	1	1	38	3	16	.188	0	5	.000	2	2	1.000	0	4	4	6	4	1	1	0	
4	EF	9/3		Chicago	L	1	1	34	3	9	.333	0	2	.000	3	3	1.000	1	2	3	3	1	2	4	2	
5	ESF	9/17	@	Chicago																						
5	ESF	9/19		Chicago																						
5	ESF	9/21	@	Chicago																						

TOTALS	32	19 92	2 110	288	.382	28	82	.341	87	101	.861	18	58	76	109	85	29	69	7	335
averages		28	8 3.4	9.0		0.9	2.6		2.7	3.2		0.6	1.8	2.4	3.4	2.7	0.91	2.2	0.22	10.5
career high		4	10	17	.714	3	6	1.000	8	8	1.000	2	4	5	7	6	3	5	2	24
career low		1	0	2	.000	0	0	.000	0	0	.000	0	0	0	0	0	0	0	0	2

							(III	_	The A	W. 107		00000	_	V 7 -							_
BY ROUND				FIE	D GO.	ALS	3-PO	INT GO	DALS	FREE	THR	ows	- 0.0	BOUN	DS						
	G	GS	MIN	FGM	FGA	PCT	FGM	FGA	PCT	FTM	FTA	PCT	OFF	DEF	TOT	AST	PF	STL	TO	BLK	PT
Conference Semifinals	12	7	331	45	105	.429	9	26	.346	40	46	.870	3	19	22	46	32	13	31	3	13
averages			27.6	3.8	8.8		0.8	2.2		3.3	3.8		0.3	1.6	1.8	3.8	2.7	1.1	2.6	0.3	11.
Conference Finals	11	8	328	32	98	.327	7	25	.280	25	28	.893	9	26	35	32	28	9	21	2	96
averages			29.8	2.9	8.9		0.6	2.3		2.3	2.5		0.8	2.4	3.2	2.9	2.5	8.0	1.9	0.2	8.
WNBA Finals	9	4	263	33	85	.388	12	31	.387	22	27	.815	6	13	19	31	25	7	17	2	10
averages	_	_	29.2	3.7	9.4		1.3	3.4	_	2.4	3.0	-	0.7	1.4	2.1	3.4	2.8	8.0	1.9	0.2	11
WINS/LOSSES		_		FIE	D GO	ALS	3-PO	INT GO	DALS	FREE	ETHRO	ows	RE	BOUN	DS						
	G	GS	MIN	FGM	FGA	PCT	FGM	FGA	PCT	FTM	FTA	PCT	OFF	DEF	TOT	AST	PF	STL	TO	BLK	PT
Wins	19	12	554	74	175	.423	22	48	.458	62	71	.873	10	34	44	71	50	16	40	3	23
averages			29.2	3.9	9.2		1.2	2.5		3.3	3.7		0.5	1.8	2.3	3.7	2.6	0.8	2.1	0.2	12
Losses	13	7	368	36	113	.319	6	34	.176	25	30	.833	8	24	32	38	35	13	29	4	10
averages	-		28.3	2.8	8.7		0.5	2.6	-	1.9	2.3		0.6	1.8	2.5	2.9	2.7	1.0	2.2	0.3	7.
SEASON TOTALS									ALS	FREE	E THRO	ows	RE	BOUN	DS		_	-			
	G	GS	MIN	FGM	FGA	PCT	FGM	FGA	PCT	FTM	FTA	PCT	OFF	DEF	TOT	AST	PF	STL	TO	BLK	PT
2009 IND	10	0	228	30	78	.385	12	29	414	34	40	.850	7	17	24	30	23	4	13	0	10
2010 IND	3	0	59	5	16	.313	1	5	.200	9	10	.900	1	3	4	6	6	1	8	0	20
2011 IND			DNP-	Torn Ri	ght AC	L															
2012 IND	10	10	339	46	108	.426	5	22	.227	18	20	.900	6	17	23	38	32	16	30	3	11
2013 IND	4	4	119	10	27	.370	4	9	.444	6	7	.857	2	9	11	14	12	2	8	0	3
2014 IND	5	5	177	19	59	.322	6	17	.353	20	24	.833	2	12	14	21	12	6	10	4	6
2015 IND	0	0	0	0	0	.000	0	0	.000	0	0	.000	0	0	0	0	0	0	0	0	C
INDIANA CAREER TOTALS	32	19	922	110	288	.382	28	82	.341	87	101	.861	18	58	76	109	85	29	69	7	33
Indiana Career Averages		-	28.8	3.4	9.0	-	0.9	2.6		2.7	3.2		0.6	1.8	2.4	3.4	2.7	0.91	2.2	0.22	10

42 SHENISE JOHNSON Guard 5-11 172 12/8/90 Miami (FL) '12 3 Yrs. WNBA

		PLAYOFF CAREER HIGHS	REGULAR SEASON CAREER HIGHS	2015 SEASON HIGHS
30.7	PTS	4(2x), at MIN, 8/21/14	20, vs. ATL, 9/15/13	19(2x), vs. ATL, 8/28
	FGM	2, at LA, 9/27/12	10, vs. ATL, 9/15/13	8, vs. NY, 7/29
	FGA	5(2x), at MIN, 8/21/14	18, vs. LA, 8/31/13	15, at CON, 7/28
200	3FGM	0	4, vs. MIN, 9/23/12	3(2x), vs. ATL, 8/28
	3FGA	3, at LA, 9/27/12	6, at SEA, 8/11/13	5(2x), at PHO, 8/16
455	FTM	2, at MIN, 8/21/14	8, at CON, 6/30/15	8, at CON, 6/30
	FTA	2, at MIN, 8/21/14	10, at CON, 6/30/15	10, at CON, 6/30
	OR	2, at LA, 9/27/12	5, vs. IND, 5/24/13	3(5x), at LA, 8/18
	DR	2(2x), vs. LA, 9/29/12	9, at WAS, 8/11/15	9, at WAS, 8/11
A 0	TR	4, at LA, 9/27/12	11, vs. WAS, 7/2/15	11, vs. WAS, 7/2
	AST	2, vs. LA, 9/29/12	8, at CHI, 8/17/14	6, at TUL, 8/30
cinish tine	STLS	1, vs. LA, 9/29/12	4(5x), vs. WAS, 7/2/15	4(2x), vs. WAS, 7/2
40	BLKS	Ö	1(20x), at ATL, 9/11/15	1(6x), at ATL, 9/11
	MINS	13, vs. LA, 9/29/12	36, at PHO, 9/13/13	34, at CON, 7/28

						Game-B	v-Game S	Statistic	S						
Date	OPP	W-L	MIN	FG	3FG	FT	OR	DR	TR	Α	PF	STL	то	BS	PTS
6/5	at CHI	L	24:05	4-12	1-4	0-0	3	0	3	1	3	1	2	0	9
6/6	MIN	L	24:54	6-12	2-4	1-2	1	4	5	0	5	0	2	0	15
6/9	at NY	L	23:53	3-7	3-4	4-4	1	2	3	2	0	0	2	0	13
6/12	PHO	W	15:54	1-5	0-1	0-0	0	0	0	2	0	0	2	0	2
6/14	CHI	L	17:25	2-6	0-1	3-4	3	4	7	4	2	1	1	0	7
6/16	at ATL	W	23:42	3-4	1-2	2-4	2	3	5	2	4	0	2	0	9
6/19	at NY	W	22:13	2-4	1-1	1-2	1	2	3	2	1	2	0	0	6
6/20	WAS	L	28:37	5-8	1-2	0-0	2	2	4	2	4	2	0	0	11
6/26	CHI	L	28:49	6-11	0-1	3-4	1	6	7	1	2	1	3	1	15
6/30	at CON	W	26:03	2-5	1-2	8-10	0	1	1	3	0	4	0	0	13
7/2	WAS	W	31:53	6-13	1-2	3-4	3	8	11	2	2	4	1	1	16
7/8	SEA	W	29:34	3-10	2-5	0-0	1	2	3	2	0	2	1	0	8
7/10	SAN	W	27:15	3-6	0-0	5-6	0	3	3	3	3	2	0	0	11
7/15	TUL	W				•		DND - Le	ft ankle	sprain			•		
7/17	at WAS	L						DND – Le	ft ankle	sprain					
7/21	at SAN	L						DND – Le	ft ankle	sprain					
7/28	at CON	W	33:55	6-15	1-4	0-0	1	6	7	1	1	1	3	0	13
7/29	NY	W	27:16	8-14	1-4	2-2	2	6	8	3	1	0	3	0	19
8/2	CON	W	27:29	6-10	2-3	2-2	1	3	4	0	2	3	2	0	16
8/4	at CHI	L	18:32	4-9	2-3	1-1	1	1	2	4	1	0	1	0	11
8/7	ATL	W	25:30	5-7	0-1	5-5	2	5	7	2	2	3	2	0	15
8/11	at WAS	W	28:12	4-5	0-0	3-3	0	9	9	3	0	0	2	0	11
8/16	at PHO	W	25:43	2-8	1-5	0-0	3	4	7	5	3	1	0	1	5
8/18	at LA	W	30:20	2-6	1-3	4-4	3	5	8	2	1	1	2	0	9
8/21	at SEA	W	31:12	6-11	2-3	2-4	2	3	5	3	4	0	0	0	16
8/23	NY	W	23:53	4-8	1-3	1-2	0	3	3	4	1	0	3	1	10
8/26	LA	L	22:46	7-11	1-3	1-1	1	3	4	2	3	0	3	0	16
8/28	ATL	L	32:17	6-10	3-4	4-4	2	3	5	1	6	0	5	0	19
8/30	at TUL	L	32:16	4-11	1-2	0-1	0	4	4	6	6	1	3	0	9
9/1	CON	W	16:48	2-5	0-1	1-1	0	3	3	1	1	2	1	0	5
9/4	at MIN	L	21:15	2-5	0-0	0-0	0	2	2	3	0	1	2	0	4
9/8	at WAS	L	32:54	2-5	1-2	2-2	1	5	6	3	5	1	4	0	7
9/11	at ATL	W	30:03	4-11	1-4	4-6	1	7	8	3	2	2	4	1	13
9/13	NY	W	26:07	1-5	0-1	4-4	1	5	6	2	2	0	0	0	6
						2015 SE	ASON A	ERAGE	S						
G	GS	PPG	RPG	AP	G	SPG	TOPG	В	PG	MPG		FG%	3-PT F	3%	FT %
31	27	10.9	4.9	2.4	4	1.13	1.8	0	.1	26.2		.467	.413		.805

POSTSEASON CAREER

2014: Played in both Western Conference Semifinal games against Minnesota...averaged 2.0 points in 8.5 minutes per game...Scored four points to go with a rebound and an assist in Game 1 at Minnesota, 8/21 ... **2012:** Played in both Western Conference Semifinal games against Los Angeles...averaged 3.0 points, 3.0 rebounds and 1.0 assist per game...recorded four points and four rebounds in 12 minutes off the bench in Game 1, 9/27.

MISCELLANEOUS SEASON TOTALS

10+ points – 17 (19, vs. ATL, 8/28) Led team in scoring – 5 (16, vs. LA, 8/26) Led team in rebounding – 7 (5, at SEA, 8/21) Lead team in assists – 7 (3, at WAS, 9/8) DND-Left ankle sprain – 3 (7/15-21)



In her first season with the Fever, Johnson averaged 10.9 points (25th in the WNBA), a career-high 4.9 rebounds (22nd) and 2.4 assists (21st) per game.

Finished 3rd in the WNBA while shooting a career-best 41.3 percent from three-point range.

Shot a career-high 46.7 percent from the field – 15th in the WNBA.

Shot at least 80 percent from the free throw line for the third time in her four-year WNBA career, finishing 80.5 percent from the foul line, tied for 30th in the league.

Finished 16th in the league with an average of 1.13 steals per game. She tied her career high with four steals in consecutive games against Connecticut and Washington, 6/30-7/2.

Fell one point shy of her career high with a season-best 19 points in the win over New York, 7/29, and against Atlanta, 8/28.

Recorded the second double-double of her career as she scored 16 points and pulled down a career-high 11 rebounds in the win over Washington, 7/2.

Set new career-highs with eight free throws on 10 attempts and tied a career-best with four steals in the win at Connecticut, 6/30.

Averaged 6.0 points, 3.3 rebounds and 1.4 assists per game while shooting a career-best .400 from the field in 30 games for San Antonio last season.

Averaged 7.6 points, 3.7 rebounds and 1.7 assists per game in 95 appearances over three seasons with San Antonio.

Selected by San Antonio with the fifth overall selection in the 2012 WNBA Draft.

Was a three-time All-ACC First Team selection and two-time All-American at the University of Miami as she averaged 17.3 points, 7.7 rebounds, 4.2 assists and 3.0 steals per game from 2008-12.



													INT GO	DALS	FRE	ETHR	ows	RE	BOUN	IDS						
Year	Rd SAN	Date ANTON		Opponent STARS	W-L	G	GS	MIN	FGM	FGA	PCT	FGM	FGA	PCT	FTM	FTA	PCT	OFF	DEF	тот	AST	PF	STL	то	BLK	PTS
2012	ESF	9/27	@	Los Angeles	L	1		12	2	5	.400	0	3	.000	0	0	.000	2	2	4	0	1	0	1	0	4
2012	ESF	9/29		Los Angeles	L	1		13	1	4	.250	0	1	.000	0	0	.000	0	2	2	2	0	1	0	0	2
2014	ESF	8/21	@	Minnesota	L	1		10	4	5	.200	0	1	.000	2	2	1.000	0	1	1	1	0	0	1	O	4
2014	ESF	8/23		Minnesota	L	1		7	0	3	.000	0	0	.000	0	0	.000	0	0	0	1	0	0	0	0	0

INDIANA FEVER

 2015
 ESF
 9/17
 @ Chicago

 2015
 ESF
 9/19
 Chicago

 2015
 ESF
 9/21
 @ Chicago

TOTALS	4	0	42	4	17	.235	0	5	.000	2	2	1.000	2	5	7	4	1	1	2	0	10
averages		1	0.5	1.0	4.3	. 10	0.0	1.3		0.5	0.5		0.5	1.3	1.8	1.0	0.3	0.25	0.5	0.00	2.5
career high			13	2	5	.400	0	3	.000	2	2	1.000	2	2	4	2	1	1	1	0	4
career low			7	0	3	.000	0	0	.000	0	0	.000	0	0	0	0	0	0	0	0	0

	-83			4		~~~						STAT									
BY ROUND				FIE	LD GO.	ALS	3-PO	INT GO	DALS	FREE	THR	ows	RE	BOUN	DS						
	G	GS	MIN	FGM	FGA	PCT	FGM	FGA	PCT	FTM	FTA	PCT	OFF	DEF	TOT	AST	PF	STL	TO	BLK	P
Conference Semifinals	4	0	42	4	17	.235	0	5	.000	2	2	1.000	2	5	. 7	4	1	1	2	0	1
averages			10.5	1.0	4.3		0.0	1.3		0.5	0.5		0.5	1.3	1.8	1.0	0.3	0.3	0.5	0.0	2
Conference Finals	0	0	0	0	0	.000	0	0	.000	0	0	.000	0	0	0	0	0	0	0	0	(
averages			0.0	0.0	0.0		0.0	0.0		0.0	0.0		0.0	0.0	0.0	0.0	0.0	0.0	0.0	0.0	0
WNBA Finals	0	0	0	0	0	.000	0	0	.000	0	0	.000	0	0	0	0	0	0	0	0	- (
averages	_		0.0	0.0	0.0	-	0.0	0.0		0.0	0.0		0.0	0.0	0.0	0.0	0.0	0.0	0.0	0.0	0
WINS/LOSSES		_	_	FIE	LD GO.	ALS	3-PO	INT GO	DALS	FREI	THR	ows	RE	BOUN	DS						
	G	GS	MIN	FGM	FGA	PCT	FGM	FGA	PCT	FTM	FTA	PCT	OFF	DEF	TOT	AST	PF	STL	TO	BLK	P
Wins	0	0	0	0	0	.000	0	0	.000	0	0	.000	0	0	0	0	0	0	0	0	1
averages			0.0	0.0	0.0		0.0	0.0		0.0	0.0		0.0	0.0	0.0	0.0	0.0	0.0	0.0	0.0	0
Losses	4	0	42	4	17	.235	0	5	.000	2	2	1.000	2	5	7	4	1	1	2	0	1
averages			10.5	1.0	4.3		0.0	1.3	****	0.5	0.5	11111	0.5	1.3	1.8	1.0	0.3	0.3	0.5	0.0	2
SEASON TOTALS		FIELD GOALS 3-POINT GOALS F								FREE	ETHR	ows	RE	BOUN	IDS		_			_	
	G	GS	MIN	FGM	FGA	PCT	FGM	FGA	PCT	FTM	FTA	PCT	OFF	DEF	TOT	AST	PF	STL	TO	BLK	P
2012 SAN	2	0	25	3	9	.333	0	4	.000	0	0	.000	2	4	6	2	1	1	1	0	
2014 SAN	2	0	17	1	8	.125	0	1	.000	2	2	1.000	0	1	1	2	0	0	1	0	. 6
2015 IND	0	0	0	0	0	.000	0	0	.000	0	0	.000	0	0	0	0	0	0	0	0	
SAN ANTONIO CAREER TOTALS	4	0	42	4	17	.235	0	5	.000	2	2	1.000	2	5	7	4	1	1	2	0	-
Los Angeles Career Averages			10.5	1.0	4.3		0.0	1.3		0.5	0.5		0.5	1.3	1.8	1.0	0.3	0.25	0.5	0.00	2
INDIANA CAREER TOTALS	0	.0.	0	0	0	.000	0	.0.	.000	0	0	.000	.0.	0	.0.	0	0	0	0	0.	- I
Indiana Career Averages			0.0	0.0	0.0		0.0	0.0		0.0	0.0		0.0	0.0	0.0	0.0	0.0	0.0	0.0	0.0	C
	_	-			-3-2	7200	ů.		***	~				-	-		- 40				
CAREER TOTALS	4	0	42	4	17	.235	0	5	.000	2	2	1.000	2	5	7	4		-	2	0	- 17

INDIANA FEVE

12 LYNETTA KIZER

Forward 6-4 230 4/4/90 Maryland '12 3 Yrs. WNBA



	PLAYOFF CAREER HIGHS	REGULAR SEASON CAREER HIGHS	2015 SEASON HIGHS
PTS	6(4x), vs. CHI, 9/3/14	19(2x), at PHO, 8/16/15	19, at PHO, 8/16
FGM	3(3x), vs. WAS, 8/21/14	9, vs. TUL, 9/14/12	8, at PHO, 8/16
FGA	5, vs. CHI, 9/3/14	16, at WAS, 9/8/15	16, at WAS, 9/8
3FGM		1(3x), vs. MIN, 9/21/12	0
3FGA		1(9x), at PHO, 8/16/15	1(2x), at PHO, 8/16
FTM	2, vs. CHI, 9/3/14	7, at NY, 6/9/15	7, at NY, 6/9
FTA	2(2x), vs. CHI, 9/3/14	7, at NY, 6/9/15	7, at NY, 6/9
OR	2, at LA, 9/23/13	5(2x), at LA, 8/18/15	5, at LA, 8/18
DR	2, vs. CHI, 9/3/14	7(2x), at WAS, 7/17/15	7, at WAS, 7/17
TR	4, vs. CHI, 9/3/14	11, at LA, 8/18/15	11, at LA, 8/18
AST	2, vs. CHI, 8/30/14	2(6x), at SEA, 8/21/15	2(3x), at SEA, 8/21
STLS	1(3x), vs. CHI, 8/30/14	3(2x), at NY, 8/17/14	2(4x), at WAS, 9/8
BLKS	2, vs. CHI, 9/3/14	2(2x), vs. ATL, 8/7/15	2(2x), vs. ATL, 8/7
MINS	13. at LA. 9/23/13	32. at WAS, 9/8/15	32. at WAS, 9/8

					G	ame-By	Game S	Statistic	:s						
Date	OPP	W-L	MIN	FG	3FG	FT	OR	DR	TR	Α	PF	STL	то	BS	PTS
6/5	at CHI	L	14:47	2-5	0-0	2-3	1	1	2	2	3	0	2	0	6
6/6	MIN	L	6:51	2-5	0-1	0-0	0	0	0	0	0	1	2	0	4
6/9	at NY	L	19:30	3-7	0-0	7-7	3	3	6	0	3	0	2	0	13
6/12	PHO	W	10:30	3-4	0-0	1-1	1	0	1	0	4	0	1	0	7
6/14	CHI	L	18:53	2-5	0-0	0-0	1	3	4	1	4	2	1	1	4
6/16	at ATL	W	18:46	4-4	0-0	2-2	0	3	3	1	1	0	1	0	10
6/19	at NY	W	18:11	4-7	0-0	4-4	1	1	2	0	6	1	2	0	12
6/20	WAS	L	20:53	6-15	0-0	2-2	4	2	6	0	3	1	1	0	14
6/26	CHI	L	13:06	2-5	0-0	2-4	0	3	3	0	4	0	2	1	6
6/30	at CON	W	18:18	4-8	0-0	1-2	2	0	2	0	3	0	0	0	9
7/2	WAS	W	15:26	4-6	0-0	0-0	0	2	2	0	3	1	0	1	8
7/8	SEA	W	19:11	7-10	0-0	3-3	2	4	6	0	1	2	1	1	17
7/10	SAN	W	15:50	5-5	0-0	3-4	0	4	4	0	1	1	1	2	13
7/15	TUL	W	16:02	2-7	0-0	0-0	2	0	2	0	3	1	1	0	4
7/17	at WAS	L	26:42	5-11	0-0	0-0	1	7	8	1	4	1	2	0	10
7/21	at SAN	L	12:25	1-5	0-0	0-0	0	1	1	0	2	0	1	0	2
7/28	at CON	W	6:22	0-1	0-0	0-0	1	2	3	2	2	1	0	0	0
7/29	NY	W	12:00	1-3	0-0	2-2	3	0	3	0	3	0	3	0	4
8/2	CON	W	11:55	2-3	0-0	4-4	0	1	1	1	2	0	1	0	8
8/4	at CHI	L	17:38	1-8	0-0	0-0	2	4	6	0	2	1	0	0	2
8/7	ATL	W	21:29	3-5	0-0	5-5	1	4	5	0	4	0	3	2	11
8/11	at WAS	W	10:07	4-5	0-0	0-0	1	0	1	0	3	0	0	0	8
8/16	at PHO	W	24:49	8-15	0-1	3-3	1	3	4	1	5	0	2	0	19
8/18	at LA	W	24:34	2-9	0-0	1-2	5	6	11	1	1	0	1	0	5
8/21	at SEA	W	24:21	6-10	0-0	2-2	2	3	5	2	3	1	2	0	14
8/23	NY	W	28:47	5-9	0-0	0-0	1	5	6	0	3	0	2	0	10
8/26	LA	L	27:02	6-7	0-0	0-0	0	3	3	0	2	0	1	0	12
8/28	ATL	L	21:05	1-3	0-0	2-2	1	1	2	0	4	2	3	0	4
8/30	at TUL	L	25:25	4-9	0-0	1-2	2	1	3	0	0	0	0	0	9
9/1	CON	W	18:59	2-8	0-0	2-2	1	1	2	0	1	1	2	0	6
9/4	at MIN	L	5:46	1-1	0-0	0-0	0	0	0	0	5	0	1	0	2
9/8	at WAS	L	31:31	5-16	0-0	2-2	3	3	6	1	2	2	2	0	12
9/11	at ATL	W	13:25	5-7	0-0	0-0	1	2	3	0	4	0	3	0	10
9/13	NY	W	,			O1E SEA		DND – So		Knee					

					2015 S	EASON AVE	RAGES				
G	GS	PPG	RPG	APG	SPG	TOPG	BPG	MPG	FG%	3-PT FG%	FT %
33	14	8.3	3.5	0.4	0.6	1.4	0.2	17.9	.491	.000	.879

POSTSEASON CAREER

2014: Appearing in all five Fever playoff games, Kizer shot 6-of-14 from the floor while posting averages of 3.0 points and 1.2 rebounds against the Mystics and Sky ... **2013:** Kizer made five playoff appearances with the Mercury, averaging 3.2 points and 1.2 rebounds...she was 3-of-3 shooting for six points in Game 1 of the West Semis against Los Angeles, and 3-of-4 shooting for six points in Game 3 against L.A.

MISCELLANEOUS SEASON TOTALS

10+ points – 14 (12, at ATL, 9/11) Led team in scoring – 3 (19, at PHO, 8/16) Led team in rebounding – 5 (5, at SEA, 8/21) Led team in assists – 1 (2, at CON, 7/28) Disqualifications – 1 (at NY, 6/19) Did Not Dress – Sore Right Knee – 1 (vs. NY, 9/13)



Posted career highs in nearly every statistical category in 2015, averaging 8.3 points and 3.5 rebounds per contest in 33 games (14 starts).

Scored in double figures a career-high 14 times and finished 34th in the WNBA in scoring.

Tied her career high with 19 points on 8-for-15 shooting in the win at Phoenix, 8/16.

Finished 10th in the WNBA while shooting a career-best 49.1 percent from the field. Ranked 13th in the league while shooting a team-best 87.9 percent from the free throw line.

Pulled down a career-high 11 rebounds, including five on the offensive glass, in the win at Los Angeles, 8/18.

Added 13 points off the bench and set career-highs by shooting a perfect 7-for-7 from the foul line at New York, 6/9

Played in 31 games and made one start in her first season with Indiana in 2014, averaging 3.8 points and 2.4 rebounds per game.

Appeared in all five playoff games off the bench and averaged 3.0 points per game on 42.9 percent shooting.

Recorded the first double-double of her career with 13 points and a career-high 10 rebounds at Connecticut, 6/17/14.

Acquired from Phoenix along with a first-round draft pick in exchange for Erin Phillips and a second-round pick on March 11, 2014.

Originally selected by the Tulsa Shock in the third round (29th overall) of the 2012 WNBA Draft.



DMarket

Paris

nserrestamentumumumumum

								FIE	LD GO	ALS	3-PO	INT GO	ALS	FREE	THR	ows	RE	BOUN	DS						
Year	Rd PHC	Date DENIX N		Opponent CURY	W-L	G	S MIN	FGM	FGA	PCT	FGM	FGA	PCT	FTM	FTA	PCT	OFF	DEF	TOT	AST	PF	STL	то	BLK	PTS
2013	WSF	9/19	@	Los Angeles	W	1	11	3	3	1.000	0	0	.000	0	0	.000	0	1	1	0	2	1	1	1	6
2013	WSF	9/21		Los Angeles	L	1	8	1	1	1.000	0	0	.000	0	0	.000	1	0	111	0	1	0	0	0	2
2013	WSF	9/23	@	Los Angeles	W	1	13	3	4	.750	0	0	.000	0	1	.000	2	0	2	0	2	1	1	0	6
2013	WF	9/26	@	Minnesota	L	1	10	1	3	.333	0	0	.000	0	0	.000	0	1	1	0	1	0	0	0	2
2013	WF	9/29		Minnesota	L	1	5	0	0	.000	0	0	.000	0	0	.000	0	1	1	0	2	0	0	0	0
	IN	IDIANA	FEV	ER .																					
2014	ESF	8/21		Washington	W	1	7	3	4	.750	0	0	.000	0	0	.000	1	0	1	0	1	0	0	0	6
2014	ESF	8/23	@	Washington	W	1	4	0	2	.000	0	0	.000	0	0	.000	0	0	0	1	1	0	0	0	0
2014	EF	8/30		Chicago	W	1	9	1	2	.500	0	0	.000	1	2	.500	0	0	0	2	2	1	0	0	3
2014	EF	9/1	@	Chicago	L	1	4	0	1	.000	0	0	.000	0	0	.000	0	1	1	0	1	0	0	0	0
2014	EF	9/3		Chicago	L	1	6	2	5	.400	0	0	.000	2	2	1.000	2	2	4	0	2	0	0	2	6
2015	ESF	9/17	@	Chicago																					
2015	ESF	9/19		Chicago																					
2015	ESF	9/21	@	Chicago																					

TOTALS	10	0	77	14	25	.560	0	0	.000	3	5	.600	6	6	12	3	15	3	2	3	31
averages			7.7	1.4	2.5		0.0	0.0		0.3	0.5	UULI	0.6	0.6	1.2	0.3	1.5	0.30	0.2	0.30	3.1
career high			13	3	5	1.000	0	0	.000	2	2	1.000	2	2	4	2	2	1	1	2	6
career low			4	0	0	.000	0	0	.000	0	0	.000	0	0	0	0	1	0	0	0	0

BY ROUND					D GO			INT GO		_	THRO	ATIS		BOUN	DC						
BY KOUND	G	GS	MIN	FGM	FGA	PCT	5-PO FGM		PCT	FTM	FTA	PCT			TOT	AST	PF	STL	TO	BLK	PT
Conference Semifinals	5	0	43	10	14	714	0	0	.000	0	1	000	4	1	5	1	7	2	2	1	20
averages		U	8.6	2.0	2.8	913	0.0	0.0	.000	0.0	0.2	.000	0.8	0.2	1.0	0.2	1.4	0.4	0.4	0.2	4.
Conference Finals	5	0	34	4	11	.364	0	0	.000	3	4	.750	2	5	7	2	8	1	0	2	1
averages			6.8	0.8	2.2		0.0	0.0		0.6	0.8		0.4	1.0	1.4	0.4	1.6	0.2	0.0	0.4	2.
WNBA Finals	0	0	0	0	0	.000	0	0	.000	0	0	.000	0	0	0	0	0	0	0	0	0
averages		-	0.0	0.0	0.0		0.0	0.0	1 707	0.0	0.0		0.0	0.0	0.0	0.0	0.0	0.0	0.0	0.0	0.
WINS/LOSSES		=	-	FIEI	D GO	ALS	3-PO	INT GO	DALS	FREE	ETHRO	SWC	RE	BOUN	DS		-	_	=	_	
	G	GS	MIN	FGM	FGA	PCT	FGM	FGA	PCT	FTM	FTA	PCT	OFF	DEF	TOT	AST	PF	STL	TO	BLK	PT
Wins	5	0	44	10	15	.667	0	0	.000	1	3	.333	3	1	4	3	8	3	2	1	2
averages			8.8	2.0	3.0		0.0	0.0		0.2	0.6		0.6	0.2	0.8	0.6	1.6	0.6	0.4	0.2	4.
Losses	5	0	33	4	10	.400	0	0	.000	2	2	1.000	3	5	8	0	7	0	0	2	1
averages		-	6.6	8.0	2.0		0.0	0.0		0.4	0.4	~ ~ ~ ~	0.6	1.0	1.6	0.0	1.4	0.0	0.0	0.4	2.
SEASON TOTALS			-	FIEI	D GO	ALS	3-PO	INT GO	FREE	ETHR	ows	RE	BOUN	DS							
	G	GS	MIN	FGM	FGA	PCT	FGM	FGA	PCT	FTM	FTA	PCT	OFF	DEF	TOT	AST	PF	STL	TO	BLK	PT
2013 PHO	5	0	47	8	11	.727	0	0	.000	0	1	.000	3	3	6	0	8	2	2	1	1
2014 IND	5	0	30	6	14	.429	0	0	.000	3	4	.750	3	3	6	3	7	1	0	2	13
2015 IND	0	0	0	0	0	.000	0	0	.000	0	0	.000	0	0	0	0	0	0	0	0	C
PHOENIX CAREER TOTALS	5	0	47	8	11	.727	0	0	.000	0	1	.000	3	3	6	0	8	2	2	1	1
Phoenix Career Averages			9.4	1.6	2.2		0.0	0.0		0.0	0.2		0.6	0.6	1.2	0.0	1.6	0.40	0.4	0.20	3.
INDIANA CAREER TOTALS	5	0	30	6	14	.429	0	.0.	.000	3	4	.750	3	3	6	3	7	1	0	2	1
Indiana Career Averages			6.0	1.2	2.8		0.0	0.0		0.6	8.0		0.6	0.6	1.2	0.6	1.4	0.2	0.0	0.4	3
CAREER TOTALS	10	0	77	14	25	.560	0	0	.000	3	5	.600	6	6	12	3	15	3	2	3	3
OURCEPUT TO MITTO		-	0.0	200	200 100		-	-													

INDIANA FEVE

2 ERLANA LARKINS

Forward 6-1 205 4/2/86 North Carolina '08 5 Yrs. WNBA



	PLAYOFF CAREER HIGHS	REGULAR SEASON CAREER HIGHS	2015 SEASON HIGHS
PTS	16(3x), at MIN, 10/14/12	17(2x), vs. SEA, 6/11/14	10, vs. CON, 8/2
FGM	8(2x), at MIN, 10/14/12	8, vs. ATL, 5/17/14	4, at SAN, 7/21
FGA	13, vs. ATL, 10/2/12	11(2x), at WAS, 8/11/15	11, at WAS, 8/11
3FGM	0		
3FGA	1, at WAS, 8/23/14		
FTM	6, at ATL, 9/30/12	8(2x), vs. TUL, 6/25/14	6, vs. CON, 8/2
FTA	7, at ATL, 9/30/12	10, vs. TUL, 6/25/14	8, vs. CON, 8/2
OR	9, vs. ATL, 10/2/12	10, at ATL, 9/4/13	6, vs. CON, 8/2
DR	11, vs. ATL, 10/2/12	16, at ATL, 5/25/14	8, vs. CON, 9/1
TR	20, vs. ATL, 10/2/12	22, at ATL, 5/25/14	13, vs. CON, 8/2
AST	3(4x), at WAS, 8/23/14	6(3x), vs. SAN, 7/5/14	3(3x), vs. NY, 9/13
STLS	4, at MIN, 10/17/12	6(2x), at ATL, 5/25/14	4, at CON, 7/28
BLKS	4, at ATL, 9/26/13	3, vs. CHI, 8/16/14	2, vs. ATL, 8/7
MINS	45. at CHI. 9/1/14	42. at ATL. 5/25/14	29. at WAS, 8/11

					(ame-By	-Game	Statistic	:s						
Date	OPP	W-L	MIN	FG	3FG	FT	OR	DR	TR	Α	PF	STL	то	BS	PTS
6/5	at CHI	L	14:33	1-4	0-0	2-5	1	4	5	2	3	0	1	0	4
6/6	MIN	L	8:36	1-2	0-0	0-0	0	2	2	0	0	1	0	0	2
6/9	at NY	L					١	IWT – Ri	ght Knee	Injury					
6/12	PHO	W					[DND – Ri	ght Knee	Injury					
6/14	CHI	L					[DND – Ri	ght Knee	Injury					
6/16	at ATL	W					١	IWT – Ri	ght Knee	Injury					
6/19	at NY	W					1	IWT – Ri	ght Knee	Injury					
6/20	WAS	L						OND – Ri	ght Knee	Injury					
6/26	CHI	L						OND – Ri	ght Knee	Injury					
6/30	at CON	W					1	NWT – Ri	ght Knee	Injury					
7/2	WAS	W	8:39	1-2	0-0	2-4	1	0	1	1	0	0	0	0	4
7/8	SEA	W	11:23	1-2	0-0	2-2	1	1	2	1	2	1	1	1	4
7/10	SAN	W	17:30	1-2	0-0	0-0	1	5	6	1	2	0	1	0	2
7/15	TUL	W	23:58	0-1	0-0	2-4	0	4	4	1	2	0	0	0	2
7/17	at WAS	L	15:36	0-1	0-0	1-2	1	3	4	2	2	2	1	0	1
7/21	at SAN	L	23:27	4-6	0-0	1-1	3	0	3	1	4	1	2	0	9
7/28	at CON	W	26:12	1-2	0-0	2-2	4	4	8	2	1	4	2	0	4
7/29	NY	W	25:34	3-3	0-0	1-2	1	3	4	1	3	2	1	0	7
8/2	CON	W	26:06	2-4	0-0	6-8	6	7	13	3	0	1	0	0	10
8/4	at CHI	L	15:38	1-3	0-0	2-2	0	1	1	3	2	0	1	0	4
8/7	ATL	W	19:39	3-5	0-0	0-0	2	1	3	1	0	1	0	2	6
8/11	at WAS	W	28:48	2-11	0-0	0-0	5	3	8	2	2	3	0	0	4
8/16	at PHO	W						NWT - I	eft Leg I	njury					
8/18	at LA	W						NWT - I	eft Leg I	njury					
8/21	at SEA	W						NWT - I	eft Leg I	njury					
8/23	NY	W						DND – L	eft Leg I	njury					
8/26	LA	L						DND – L	eft Leg I	njury					
8/28	ATL	L	14:42	0-1	0-0	2-2	0	2	2	1	2	0	0	1	2
8/30	at TUL	L	9:28	1-2	0-0	2-2	2	1	3	0	0	1	1	0	4
9/1	CON	W	15:40	0-2	0-0	0-0	0	8	8	2	1	0	1	0	0
9/4	at MIN	L	13:07	0-2	0-0	0-0	2	1	3	1	3	0	0	0	0
9/8	at WAS	L	2:12	0-0	0-0	0-0	0	0	0	0	2	0	2	0	0
9/11	at ATL	W	5:36	0-1	0-0	0-0	0	0	0	0	0	0	0	0	0
9/13	NY	W	25:24	2-3	0-0	1-2	4	4	8	3	3	3	1	0	5
						2015 SEA									
G	GS	PPG	RPG	AP	G S	PG	TOPG	В	PG	MPG		FG%	3-PT F	G%	FT %
21	3	3.5	12	1	2	1 Ո	0.7	0	2	16.7		407			68/

POSTSEASON CAREER

The current WNBA postseason record-holder with 3.9 offensive rebounds per game, Larkins is fourth all-time in total rebounds per game in the playoffs with an average of 9.2. Her 53.2 percent shooting (84-of-158) is also fourth in league playoffs history. 2014: Larkins had exactly 11 rebounds in 4 of 5 playoff games in 2014, including a double-double with 15 points in a double-overtime win at Chicago, 9/1...she shot 53 percent (17-of-32) in the playoffs while averaging 9.0 points and 10.4 boards ... 2013: Starting in all four playoff games, Larkins averaged a double-double with 10.8 points and 10.3 points per game ... 2012: Larkins played in all ten Fever playoff games, starting in nine...she was inserted into the starting lineup for Game 2 of the Eastern Conference Semifinals at Atlanta, 9/30, and responded with a record-breaking run all the way to the Fever championship...she averaged 9.9 points, 10.9 rebounds and 1.2 assists per game, leading the club with a franchise-record 109 rebounds in one playoffs season...in Game 3 of the Eastern Conference semi-finals against Atlanta, 10/2, she finished with her first career double-double – regular season or playoffs - with 16 points and 20 rebounds – matching the Fever postseason record, which is second in WNBA Playoffs history...her nine offensive rebounds set a franchise record and tied the WNBA record ... 2008: Larkins played in all six Liberty playoff games during the Eastern Conference semifinals and finals...playing 14.5 minutes per game, she averaged 4.3 points and 4.8 boards..she had a high of nine points at Detroit, 9/29, in Game 3 of the conference finals...she posted a high of seven rebounds in Game 1 against Detroit, 9/26.

MISCELLANEOUS SEASON TOTALS

10+ points – 1 (10, vs. CON, 8/2) Led team in rebounding – 6 (8, vs. NY, 9/13) DND-Right Knee – 8 (6/9-30) $\label{eq:condition} Double-doubles-1~(10~points, 13~rebounds, vs.~CON, 8/2)\\ Lead~team~in~assists-2~(3, vs.~NY, 9/13)\\ DND~Left~Leg~Injury-5~(8/16-26)$



Appeared in 21 games during the regular season, averaging 3.5 points and 4.2 rebounds in 16.8 minutes per game.

Recorded her only double-double of the year and season-highs with 10 points and 13 rebounds in the win over Connecticut, 8/2.

Posted career-highs as she averaged 9.7 points, 9.2 rebounds 2.5 assists and 1.9 steals per game in 33 starts during the 2014 season.

Led the WNBA last season by shooting .599 from the field while finishing fourth in the league in rebounds and steals per game.

Set a new Indiana franchise record with 303 rebounds during the 2014 regular season.

Also set the franchise mark with 14 games of 10 or more rebounds last season.

Signed with the Fever as a free agent on March 14, 2012.

Averaged 7.2 points and 7.1 rebounds per game while shooting 56.0 percent from the field in 101 games (69 starts) for the Fever over the last three seasons.

Averaged nearly a double-double with 9.8 points and 10.6 rebounds per game in 19 playoff games over the last three years.



							2 -	riani	a La	rkins	HA	151	ME	LAY	OFF	5 5	ATIS	110								
									FIE	LD GO	ALS	3-PO	NT GO	DALS	FREE	THR	SWC	RE	BOUN	IDS						
/ear	Rd NEW	Date YORK		Opponent ERTY	W-L	G	GS	MIN	FGM	FGA	PCT	FGM	FGA	PCT	FTM	FTA	PCT	OFF	DEF	TOT	AST	PF	STL	ТО	BLK	PT
2008	ESF	9/18		Connecticut	W	1		16	3	4	.750	0	0	.000	2	3	.667	1	3	4	0	4	1	2	0	8
2008	ESF	9/20	@	Connecticut	L	1		15	1	4	.250	0	0	.000	0	0	.000	1	4	5	1	3	0	0	0	2
800	ESF	9/22	@	Connecticut	W	1		16	0	1	.000	0	0	.000	1	6	.167	2	4	6	0	0	0	1	0	1
800	EF	9/26		Detroit	W	1		13	2	6	.333	0	0	.000	0	0	.000	5	2	7	0	0	-1	1	0	4
008	EF	9/28	@	Detroit	L	1		17	1	2	.500	0	0	.000	0	0	.000	1	2	3	0	2	1	3	1	2
800	EF	9/29	@	Detroit	L	1		12	4	7	.571	0	0	.000	4	1	1.000	2	2	4	0	3	0	1	0	9
	ÎN	DIANA	FEV	ER																						
012	ESF	9/28		Atlanta	L	1		25	4	5	.800	0	0	.000	3	4	.750	4	1	5	0	1	1	4	2	11
012	ESF	9/30	@	Atlanta	W	1	1	32	5	6	.833	0	0	.000	6	7	.857	2	5	7	1	4	0	3	1	16
012	ESF	10/2		Atlanta	W	1	1	38	8	13	.615	0	0	.000	0	0	.000	9	11	20	0	3	0	4	2	16
012	EF	10/5	@	Connecticut	L	1	1	33	4	8	.500	0	0	.000	1	2	.500	3	5	8	2	5	0	2	0	9
012	EF	10/8		Connecticut	W	1	1	28	3	8	.375	0	0	.000	3	4	.750	6	5	11	0	1	0	0	1	9
012	EF	10/11	@	Connecticut	W	1	1	29	2	5	.400	0	0	.000	0	0	.000	3	7	10	3	2	0	2	0	4
012	Finals	10/14	@	Minnesota	W	1	1	35	8	12	.667	0	0	.000	0	0	.000	7	8	15	3	0	0	1	1	10
012	Finals	10/17	@	Minnesota	L	1	1	34	1	6	.167	0	0	.000	1	2	.500	1	4	5	1	2	4	1	1	3
012	Finals	10/19		Minnesota	W	1	1	29	3	5	.600	0	0	.000	4	4	1.000	8	7	15	1	2	1	0	0	10
012	Finals	10/21		Minnesota	W	1	1	32	1	4	.250	0	0	.000	3	4	.750	6	7	13	1	3	1	4	0	5
013	ESF	9/20	@	Chicago	W	1	1	35	4	7	.571	0	0	.000	4	4	1.000	1	10	11	2	5	0	2	0	12
013	ESF	9/22		Chicago	W	1	1	34	6	9	.667	0	0	.000	2	2	1.000	4	7	11:	0	4	0	1	2	14
013	EF	9/26	@	Atlanta	L	1	1	36	6	9	.667	0	0	.000	3	3	1.000	6	6	12	3	1	0	4	4	1
013	EF	9/29		Atlanta	L.	1	1	29	1	5	.200	0	0	.000	0	0	.000	2	5	7	0	5	1	3	0	2
014	ESF	8/21		Washington	W	1	1	33	3	7	.429	0	0	.000	2	2	1.000	5	6	11	+	1	1	1	1	8
014	ESF	8/23	@	Washington	W	1	1	41	4	9	.444	0	1	.000	1	4	.250	6	5	11	3	3	3	1	0	9
014	EF	8/30		Chicago	W	1	1	20	1	4	.250	0	0	.000	2	2	1.000	3	5	8	2	5	0	0	0	4
014	EF	9/1	@	Chicago	L	1	1	45	5	6	.833	0	0	.000	5	5	1.000	3	8	11	2	6	1	4	2	1
014	EF	9/3		Chicago	L	1	1	37	4	6	.667	0	0	.000	1	2	.500	6	5	11	1	4	1	1	0	9
015	ESF	9/17	@	Chicago																						
015	ESF	9/19		Chicago																						
015	ESF	9/21	@	Chicago																						

TOTALS	25 1	714	84	158	.532	0	1	.000	45	61	.738	97	134	231	27	69	17	43	18	213
averages		28.6	3.4	6.3		0.0	0.0		1.8	2.4		3.9	5.4	9.2	1.1	2.8	0.68	1.7	0.72	8.5
career high		45	8	13	.833	0	1	.000	6	7	1.000	9	11	20	3	6	4	4	4	16
career low		12	0	1	.000	0	0	.000	0	0	.000	1	1	3	0	0	0	0	0	1

BY ROUND		_			D GO			INT GO		_	THR	ATIS		BOUN	ne						
DI KOUND	G	GS	MIN	FGM	FGA	PCT	FGM	FGA	PCT	FTM	FTA	PCT	OFF	DEF	TOT	AST	PF	STL	TO	BLK	PTS
Conference Semifinals	10		285	38	65	.585	0	1	.000	21	32	.656	35	56	91	8	28	6	19	8	97
averages			28.5	3.8	6.5	.000	0.0	0.1	.000	2.1	3.2	.000	3.5	5.6	9.1	0.8	2.8	0.6	1.9	0.8	9.7
Conference Finals	11	8	299	33	66	.500	0	0	.000	16	19	.842	40	52	92	13	34	5	21	8	82
averages			27.2	3.0	6.0		0.0	0.0		1.5	1.7		3.6	4.7	8.4	1.2	3.1	0.5	1.9	0.7	7.
WNBA Finals	4	4	130	13	27	.481	0	0	.000	8	10	.800	22	26	48	6	7	6	3	2	34
averages		150	32.5	3.3	6.8		0.0	0.0	1 777	2.0	2.5	-	5,5	6.5	12.0	1.5	1.8	1.5	0.8	0.5	8.
WINS/LOSSES	_	_		FIEL	D GO	ALS	3-PO	INT GO	DALS	FREE	ETHR	ows	RE	BOUN	DS						
	G	GS	MIN	FGM	FGA	PCT	FGM	FGA	PCT	FTM	FTA	PCT	OFF	DEF	TOT	AST	PF	STL	TO	BLK	PT
Wins	15	12	431	53	100	.530	0	1	.000	30	42	.714	68	92	160	17	37	8	20	8	13
averages			28.7	3.5	6.7		0.0	0.1		2.0	2.8		4.5	6.1	10.7	1.1	2.5	0.5	1.3	0.5	9.
Losses	10	6	283	31	58	.534	0	0	.000	15	19	.789	29	42	71	10	32	9	23	10	7
averages	_		28.3	3.1	5.8	_	0.0	0.0	_	1.5	1.9	_	2.9	4.2	7.1	1.0	3.2	0.9	2.3	1.0	7.
SEASON TOTALS				FIEL	D GO	ALS	3-PO	INT GO	DALS	FREE	ETHR	ows	RE	BOUN	DS				100	70	
	G	GS	MIN	FGM	FGA	PCT	FGM	FGA	PCT	FTM	FTA	PCT	OFF	DEF	TOT	AST	PF	STL	TO	BLK	PT
2008 NY	6	0	89	11	24	.458	0	0	.000	4	10	.400	12	17	29	1	12	3	8	1	20
2012 IND	10	9	315	39	72	.542	0	0	.000	21	27	.778	49	60	109	12	23	7	18	8	9
2013 IND	4	4	134	17	30	.567	0	0	.000	9	9	1.000	13	28	41	5	15	1	10	6	4:
2014 IND	5	5	176	17	32	.531	0	1	.000	11	15	.733	23	29	52	9	19	6	7	3	45
2015 IND	0	0	0	0	0	.000	0	0	.000	0	0	.000	0	0	0	0	0	0	0	0	0
NEW YORK CAREER TOTALS	6	0	89	11	24	.458	0	0	.000	4	10	.400	12	17	29	1	12	3	8	1	2
New York Career Averages			14.8	1.8	4.0		0.0	0.0		0.7	1.7		2.0	2.8	4.8	0.2	2.0	0.50	1.3	0.17	4.
INDIANA CAREER TOTALS	19	18	625	73	134	.545	0	1	.000	41	51	.804	85	117	202	26	57	14	35	17	18
Indiana Career Averages			32.9	3.8	7.1		0.0	0.1		2.2	2.7		4.5	6.2	10.6	1.4	3.0	0.74	1.8	0.89	9.
CAREER TOTALS	25	18	714	84	158	.532	0	1	.000	45	61	,738	97	134	231	27	69	17	43	18	21
					6.3		0.0	0.0		1.8	2.4		3.9	5.4	9.2	1.1	2.8	0.68	1.7	0.72	8

9	
Finish Line	

	PLAYOFF CAREER HIGHS	REGULAR SEASON CAREER HIGHS	2015 SEASON HIGHS
PTS	8, vs. CHI, 8/30/14	23, at NY, 6/19/15	23, at NY, 6/19
FGM	3, vs. CHI, 8/30/14	7, at NY, 6/19/15	7, at NY, 6/19
FGA	8, vs. CHI, 8/30/14	12(2x), at CHI, 8/4/15	12(2x), at CHI, 8/4
3FGM	2, vs. CHI, 8/30/14	5, at NY, 6/19/15	5, at NY, 6/19
3FGA	4, vs. CHI, 8/30/14	10, at MIN, 6/22/14	8, at NY, 6/19
FTM		4(4x), vs. NY, 9/13/15	4(4x), vs. NY, 9/13
FTA		5, at NY, 6/19/15	5, at NY, 6/19
OR	0	1(4x), at NY, 6/19/15	1, at NY, 6/19
DR	1, vs. CHI, 9/3/14	3(2x), at ATL, 6/16/15	3, at ATL, 6/16
TR	1, vs. CHI, 9/3/14	3(3x), at ATL, 6/16/15	3, at ATL, 6/16
AST	0	4(2x), at NY, 8/17/14	3(2x), at CHI, 8/4
STLS	0	2(4x), vs. ATL, 8/28/15	2(2x), vs. ATL, 8/28
BLKS	1(2x), vs. CHI, 8/30/14	1(8x), vs. CON, 9/1/15	1(3x), vs. CON, 9/1
MINS	12. vs. CHI, 8/30/14	30. at MIN. 6/22/14	27. vs. CHI. 6/14

						Game-B	y-Game S	Statistic	:S						
Date	OPP	W-L	MIN	FG	3FG	FT	OR	DR	TR	Α	PF	STL	то	BS	PTS
6/5	at CHI	L	11:50	0-3	0-2	1-2	0	0	0	1	1	0	0	1	1
6/6	MIN	L	3:56	0-1	0-1	0-0	0	1	1	0	2	0	0	0	0
6/9	at NY	L	15:59	1-7	1-5	0-0	0	2	2	2	0	2	2	0	3
6/12	PHO	W	10:26	1-2	1-2	0-0	0	0	0	0	1	0	0	0	3
6/14	CHI	L	27:10	3-11	2-7	2-2	0	1	1	1	4	0	4	0	10
6/16	at ATL	W	25:26	6-10	4-7	1-2	0	3	3	3	4	1	0	0	17
6/19	at NY	W	25:39	7-12	5-8	4-5	1	1	2	2	1	0	0	0	23
6/20	WAS	L	20:00	0-5	0-4	0-0	0	0	0	1	1	1	0	0	0
6/26	CHI	L	23:40	1-3	1-2	3-4	0	1	1	2	3	0	1	0	6
6/30	at CON	W	20:35	3-4	2-3	1-1	0	1	1	0	2	0	2	0	9
7/2	WAS	W						OND – Ri	ght Hip P	ointer					
7/8	SEA	W						OND – Ri	ght Hip P	ointer					
7/10	SAN	W					Į.	OND – Ri	ght Hip P	ointer					
7/15	TUL	W	8:17	1-2	1-2	3-4	0	1	1	0	0	0	0	0	6
7/17	at WAS	L	14:50	2-4	2-2	0-0	0	0	0	1	1	0	0	0	6
7/21	at SAN	L	14:22	1-5	0-1	1-1	0	1	1	0	1	0	2	0	3
7/28	at CON	W	6:08	0-3	0-1	0-0	0	0	0	0	1	0	0	0	0
7/29	NY	W	15:22	2-4	2-3	0-0	0	0	0	1	1	1	0	1	6
8/2	CON	W	7:39	0-1	0-1	0-0	0	0	0	1	3	0	0	0	0
8/4	at CHI	L	20:12	5-12	4-7	0-0	0	1	1	3	2	0	0	0	14
8/7	ATL	W	19:12	2-7	0-4	4-4	0	0	0	1	1	1	1	0	8
8/11	at WAS	W	4:04	0-1	0-0	0-0	0	0	0	0	0	0	0	0	0
8/16	at PHO	W	12:25	0-2	0-1	0-0	0	2	2	0	0	0	0	0	0
8/18	at LA	W	13:12	1-1	1-1	0-0	0	0	0	0	2	1	0	0	3
8/21	at SEA	W						DNP – Co	ach's De	cision					
8/23	NY	W	15:36	3-3	1-1	4-4	0	1	1	0	3	0	0	0	11
8/26	LA	L	9:46	1-1	1-1	0-0	0	0	0	2	0	0	0	0	3
8/28	ATL	L	13:11	2-6	1-4	1-2	0	1	1	0	1	2	2	0	6
8/30	at TUL	L	6:29	1-3	0-0	0-0	0	0	0	0	0	1	0	0	2
9/1	CON	W	22:22	5-9	1-2	0-0	0	2	2	1	1	0	2	1	11
9/4	at MIN	L	24:54	3-8	0-2	0-0	0	1	1	0	0	0	2	0	6
9/8	at WAS	L	12:15	1-7	0-3	2-2	0	2	2	1	3	0	0	0	4
9/11	at ATL	W	9:34	1-3	0-1	0-0	0	1	1	2	3	0	0	0	2
9/13	NY	W	16:06	1-5	1-5	4-4	0	1	1	1	0	1	1	0	7
						2015 SE									
G	GS	PPG	RPG	AP	G	SPG	TOPG	В	PG	MPG		FG%	3-PT F	3%	FT %
30	0	5.7	0.8	0.8	8	0.4	0.6	0	.1	15.0		.372	.373		.838

POSTSEASON CAREER

2014: Lucas saw time in all five Fever playoff games, netting three 3-pointers with 13 points total...she had eight points in a win in Game 1 of the East Finals over Chicago, 8/30.

MISCELLANEOUS SEASON TOTALS

20+ points - 1 (23, at NY, 6/19) 10+ points - 5 (Last: 11, vs. CON, 9/1) Led team in scoring - 2 (14, at CHI, 8/4) DND-Right Hip Pointer - 3 (7/2-10)



Made 30 appearances off the bench, averaging 5.7 points in 15.0 minutes per game.

Finished 10th in the WNBA while shooting 37.3 percent from three-point range.

Set career-highs with 23 points on 7for-12 shooting, five three-point field goals and four free throws on five attempts at New York, 6/19.

Set a new WNBA record for most points in the first quarter by a player off the bench as she added 14 over a span of 3:10 in the opening period at New York, 6/19.

Acquired from Phoenix in exchange for a second-round draft pick before the 2014 regular season on May, 12, 2014.

Made 30 appearances off the bench for the Fever in 2014 as she averaged 3.7 points per game.

Played in all five playoff games last season as she averaged 2.6 points per game and shot 42.9 percent (3-7) from three-point range.

Missed only one free throw during the regular season, finishing the season 22-for-23 (.957) from the foul line.

Holds the second-longest streak to begin a WNBA career as she made her first 19 attempts from the free throw line last season.

Was a two-time Big Ten Player of the Year who scored 2,510 career points which was second in school history and fourth in conference history.

Averaged 21.0 points per game as a senior, finishing her career with a Big Ten and Penn State-record 365 3-point field goals, 12th in NCAA history.

Shot better than 40 percent from 3point range and better than 90 percent from the foul line in her fouryear career.

Set a Big Ten record with a career free throw percentage of .907.



									FIE	LD GO.	ALS	3-PO	INT G	DALS	FRE	ETHRO	ows	RE	BOUN	DS						
Year	Rd	Date	Site	Opponent	W-L	G	GS	MIN	FGM	FGA	PCT	FGM	FGA	PCT	FTM	FTA	PCT	OFF	DEF	TOT	AST	PF	STL	TO	BLK	PT
	IN	IDIANA	FEV	/ER																						
2014	ESF	8/21		Washington	W	1		6	1	3	.333	0	2	.000	0	0	.000	0	0	0	0	2	0	1	0	2
2014	ESF	8/23	@	Washington	W	1		8	1	1	1.000	1	1	1.000	0	0	.000	0	0	0	0	1	0	0	1	3
2014	EF	8/30		Chicago	W	1		12	3	8	.375	2	4	.500	0	0	.000	0	0	0	0	2	0	0	1	8
2014	EF	9/1	@	Chicago	L	1		5	0	1	.000	0	0	.000	0	0	.000	0	0	0	0	1	0	0	0	0
2014	EF	9/3		Chicago	L	1		5	0	0	.000	0	0	.000	0	0	.000	0	1	1	0	3	0	0	0	0
2015	ESF	9/17	@	Chicago																						
2015	ESF	9/19		Chicago																						
2015	ESF	9/21	@	Chicago																						

TOTALS	5	0	36	5	13	.385	3	7	.429	0	0	.000	0	1	1	0	9	0	1	2	13
averages			7.2	1.0	2.6		0.6	1.4		0.0	0.0		0.0	0.2	0.2	0.0	1.8	0.0	0.2	0.4	2.6
career high			12	3	8	1.000	2	4	1.000	0	0	.000	0	1	1	0	3	0	1	1	8
career low			5	0	0	.000	0	0	.000	0	0	.000	0	0	0	0	1	0	0	0	0

27/24/12								ME		4.50				2 2							
BY ROUND				FIE	D GO	ALS	3-PO	INT GO	DALS		THR	ows	RE	BOUN	IDS						
	G	GS	MIN	FGM	FGA	PCT	FGM	FGA	PCT	FTM	FTA	PCT	OFF	DEF	TOT	AST	PF	STL	TO	BLK	PTS
Conference Semifinals	2	0	14	2	4	.500	1	3	.333	0	0	.000	0	0	0	0	3	0	1	1	5
averages		4	7.0	1.0	2.0		0.5	1.5		0.0	0.0		0.0	0.0	0.0	0.0	1.5	0.0	0.5	0.5	2.5
Conference Finals	3	0	22	3	9	.333	2	4	.500	0	0	.000	0	1	1	0	6	0	0	1	8
averages			7.3	1.0	3.0		0.7	1.3		0.0	0.0		0.0	0.3	0.3	0.0	2.0	0.0	0.0	0.3	2.7
WNBA Finals	0	0	0	0	0	.000	0	0	.000	0	0	.000	0	0	0	0	0	0	0	0	0
averages	_		0.0	0.0	0.0	-	0.0	0.0		0.0	0.0	-	0.0	0.0	0.0	0.0	0.0	0.0	0.0	0.0	0.0
WINS/LOSSES				FIEI	D GO	ALS	3-PO	INT G	DALS	FREE	THR	ows	RE	BOUN	IDS					-	
	G	GS	MIN	FGM	FGA	PCT	FGM	FGA	PCT	FTM	FTA	PCT	OFF	DEF	TOT	AST	PF	STL	TO	BLK	PTS
Wins	3	0	26	5	12	.417	3	7	.429	0	0	.000	0	0	0	0	5	0	1	2	13
averages			8.7	1.7	4.0		1.0	2.3		0.0	0.0		0.0	0.0	0.0	0.0	1.7	0.0	0.3	0.7	4.3
Losses	2	0	10	0	1	.000	0	0	.000	0	0	.000	0	1	1	0	4	0	0	0	0
averages		_	5.0	0.0	0.5		0.0	0.0		0.0	0.0		0.0	0.5	0.5	0.0	2.0	0.0	0.0	0.0	0.0
SEASON TOTALS				FIEI	D GO	ALS	3-PO	INT G	DALS	FREE	THR	ows	RE	BOUN	IDS						
	G	GS	MIN	FGM	FGA	PCT	FGM	FGA	PCT	FTM	FTA	PCT	OFF	DEF	TOT	AST	PF	STL	TO	BLK	PTS
2014 IND	5	0	36	5	13	.385	3	7	.429	0	0	.000	0	1	1	0	9	0	1	2	13
2015 IND	0	0	0	0	0	.000	0	0	.000	0	0	.000	0	0	0	0	0	0	0	0	0
INDIANA CAREER TOTALS	5	0	36	5	13	.385	3	7	.429	0	0	.000	0	1	1	0	9	0	1	2	13
ndiana Career Averages			7.2	1.0	2.6		0.6	1.4		0.0	0.0		0.0	0.2	0.2	0.0	1.8	0.0	0.2	0.4	2.6



	PLAYOFF CAREER HIGHS	REGULAR SEASON CAREER HIGHS	2015 SEASON HIGHS
PTS	14, at CON, 10/11/12	17(2x), at NY, 6/3/12	6(4x), at ATL, 9/11
FGM	5, at CON, 10/11/12	5(3x), at CHI, 6/27/12	2(6x), at ATL, 9/11
FGA	8, vs. ATL, 9/29/13	11, vs. TUL, 9/23/12	5(4x), at CHI, 8/4
3FGM	4, at CON, 10/11/12	5, at PHO, 6/19/11	2(3x), at ATL, 9/11
3FGA	4(2x), vs. CHI, 9/22/13	8, vs. SEA, 9/12/12	5, vs. CHI, 6/14
FTM	0	4, at TUL, 9/5/11	2(2x), vs. ATL, 8/7
FTA	2, vs. ATL, 9/29/13	5, at TUL, 9/5/11	2(3x), vs. ATL, 8/7
OR	1(2x), vs. ATL, 9/27/11	2(5x), at CON, 9/15/13	1(5x), at ATL, 9/11
DR	3, at MIN, 10/14/12	7, at CON, 9/15/13	3(2x), vs. TUL, 7/15
TR	3(2x), at MIN, 10/14/12	9, at CON, 9/15/13	4, vs. CHI, 6/26
AST	2, at CON, 10/11/12	4, at CON, 7/17/11	3(2x), vs. TUL, 7/15
STLS	1(5x), vs. ATL, 9/29/13	4, at CON, 9/19/12	2(3x), at ATL, 9/11
BLKS	0	2(2x), at SEA, 6/17/11	1, at ATL, 9/11
MINS	19. at CON, 10/11/12	40. at WAS, 9/21/12	23(2x), at CHI, 8/4

						Game-By	/-Game :	Statistic	cs						
Date	OPP	W-L	MIN	FG	3FG	FT	OR	DR	TR	Α	PF	STL	то	BS	PTS
6/5	at CHI	L	16:23	0-2	0-1	0-0	0	0	0	0	1	2	3	0	0
6/6	MIN	L	3:27	0-0	0-0	0-0	0	0	0	0	0	0	0	0	0
6/9	at NY	L	10:12	0-1	0-1	0-0	0	1	1	0	2	0	0	0	0
6/12	PHO	W	5:53	1-2	0-1	0-0	0	1	1	0	1	0	0	0	2
6/14	CHI	L	22:55	1-5	1-5	2-2	0	0	0	2	4	2	1	0	5
6/16	at ATL	W	3:25	0-0	0-0	0-0	0	0	0	0	0	0	0	0	0
6/19	at NY	W	0:41	1-1	0-0	0-0	0	0	0	0	0	0	0	0	2
6/20	WAS	L	7:45	2-3	1-2	1-1	0	0	0	0	0	0	1	0	6
6/26	CHI	L	17:25	1-2	1-2	0-0	1	3	4	2	1	1	1	0	3
6/30	at CON	W						NWT – R	ight Calf	Strain					
7/2	WAS	W						DND – R	ight Calf	Strain					
7/8	SEA	W	11:07	2-5	2-4	0-0	1	0	1	3	5	1	0	0	6
7/10	SAN	W	15:56	2-2	0-0	0-0	0	1	1	2	1	0	0	0	4
7/15	TUL	W	15:10	1-3	1-3	1-2	0	3	3	3	3	1	0	0	4
7/17	at WAS	L	16:21	1-5	1-4	0-0	0	1	1	1	1	0	0	0	3
7/21	at SAN	L	10:07	1-1	1-1	0-0	0	1	1	0	2	0	0	0	3
7/28	at CON	W	5:03	0-2	0-0	0-0	0	0	0	0	0	0	0	0	0
7/29	NY	W						DNP – Co	oach's De	cision					
8/2	CON	W	1:19	0-0	0-0	0-0	0	0	0	0	0	0	0	0	0
8/4	at CHI	L	22:46	1-5	1-3	0-0	1	1	2	0	1	2	2	0	3
8/7	ATL	W	7:40	0-2	0-1	2-2	0	1	1	0	0	0	0	0	2
8/11	at WAS	W						DNP – Co	oach's De	cision					
8/16	at PHO	W	2:56	0-0	0-0	0-0	1	0	1	0	0	0	1	0	0
8/18	at LA	W					_		oach's De	cision					_
8/21	at SEA	W	7:20	1-2	1-2	0-0	0	0	0	0	0	1	0	0	3
8/23	NY	W							oach's De						
8/26	LA	L							oach's De	cision					_
8/28	ATL	L	1:45	0-0	0-0	0-0	0	0	0	0	0	0	1	0	0
8/30	at TUL	L	12:27	2-4	2-4	0-0	0	2	2	1	0	1	0	0	6
9/1	CON	W	12:04	2-2	1-1	0-0	0	1	1	0	1	1	0	0	5
9/4	at MIN	L	3:05	0-0	0-0	0-0	0	0	0	0	0	0	0	0	0
9/8	at WAS	L						DNP – Co	oach's De	cision					
9/11	at ATL	W	21:23	2-3	2-3	0-1	1	1	2	2	0	2	1	1	6
9/13	NY	W	3:58	0-0	0-0	0-0	0	0	0	0	0	0	0	0	0
						2015 SE/									
G	GS	PPG	RPG	AP		SPG	TOPG		PG	MPG		FG%	3-PT F	3%	FT %
26	1	2.4	0.8	0	5	0.5	0.4	0	.0	10.0		.404	.395		.750

POSTSEASON CAREER

2013: Pohlen saw limited time in the final three games of the playoffs...she recorded seven points in games against Chicago, 9/22, and Atlanta, 9/29...she shot 50 percent from the field against Chicago, 9/22 ... 2012: Pohlen played in six of the 10 Fever postseason games before tearing her left ACL in Game 2 of the WNBA Finals...she totaled 19 points through six games, 14 coming as part of a 5-of-5 shooting night with four 3-pointers in a decisive Game 3 of the conference finals at Connecticut, 10/11, while replacing Katie Douglas ... 2011: Pohlen saw action in five of the six Fever postseason games...in 36 total minutes, she scored 10 points ... she scored a playoff career-high eight points at New York, 9/17, in the Eastern Conference Semifinals

MISCELLANEOUS SEASON TOTALS

NWT-Right Calf Strain – 2 (6/30-7/2) DNP-CD – 6 (7/29; 8/11; 8/18; 8/23-26; 9/8)



After missing the 2014 season due to injury, Pohlen returned to the court in 2015 to make 26 appearances (one start) and average 2.4 points in 9.9 minutes per game.

Shot 37.2 percent from the field, 37.2 percent from three-point range and 83.8 percent from the foul line.

Scored a season-high six points four times during the regular season, most recently in the road finale at Atlanta, 9/11.

Appeared in 81 games (five starts) while averaging 4.0 points per game over her previous three seasons (2011-13) with Indiana.

Missed all of the 2014 WNBA season with a torn left Achilles tendon.

Played in the final 13 regular season games of the 2013 season as she averaged 3.2 points and 1.9 rebounds per game.

Holds career shooting percentages of .433 from the field, .432 from three-point range and .839 from the free throw line.

Selected by the Fever with the ninth overall selection in the 2011 WNBA

Helped lead Stanford to four consecutive Final Four appearances as she averaged 9.7 points per game and shot 37.7 percent from three-point range over her college career.

Earned All Pac-10 honors in each of her final three collegiate seasons and All-American honors after averaging 14.5 points and 3.2 rebounds per game as a senior.



								FIE	LD GO.	ALS	3-PO	INT GO	DALS	FREE	THRO	ows	RE	BOUN	DS						
Year	Rd	Date	Site	Opponent	W-L	G	S MIN	FGM	FGA	PCT	FGM	FGA	PCT	FTM	FTA	PCT	OFF	DEF	TOT	AST	PF	STL	TO	BLK	PT
	IN	DIANA	FEV	ER																					
2011	ESF	9/15		New York	W	1	7	0	1	.000	0	1	.000	0	0	.000	0	0	0	1	1	0	1	0	0
2011	ESF	9/17	@	New York	L	1	10	3	3	1.000	2	2	1.000	0	0	.000	0	0	0	1	1	0	0	0	8
2011	ESF	9/19		New York	W	1	2	0	0	.000	0	0	.000	0	0	.000	0	0	0	0	0	0	0	0	0
011	EF	9/22		Atlanta	W		DNP -	Coach'	s Decis	ion					- 5										
011	EF	9/25	@	Atlanta	L	1	9	1	2	.500	0	1	.000	0	0	.000	1	0	17	0	3	0	0	0	2
011	EF	9/27		Atlanta	L	1	8	0	2	.000	0	0	.000	0	0	.000	1	2	3	1	0	1	0	0	0
012	ESF	9/28		Atlanta	L	1	12	0	1	.000	0	0	.000	0	0	.000	0	0	0	0	2	0	2	0	0
012	ESF	9/30	@	Atlanta	W		DNP -	Coach'	s Decis	ion															
012	ESF	10/2		Atlanta	W		DNP -	Coach'	s Decis	ion					-,.										
012	EF	10/5	@	Connecticut	L	1	11	0	1	.000	0	0	.000	0	0	.000	0	0	0	0	2	1	1	0	0
012	EF	10/8		Connecticut	W	1	8	0	0	.000	0	0	.000	0	0	.000	0	1	1	0	0	1	0	0	0
012	EF	10/11	@	Connecticut	W	1	19	5	5	1.000	4	4	1.000	0	0	.000	0	0	0	2	0	1	0	0	14
012	Finals	10/14	@	Minnesota	W	1	17	1	1	1.000	0	0	.000	0	0	.000	0	3	3	0	1	0	2	0	2
012	Finals	10/17	@	Minnesota	L	1	2	1	1	1.000	1	1	1.000	0	0	.000	0	0	0	0	0	0	0	0	3
9.4	Finals			Minnesota	W			Torn Le																	
012	Finals	10/21		Minnesota	W		DND -	Torn Le	eft ACL																
013	ESF	9/20	@	Chicago			DNP -	Coach'	s Decis	ion					1										
013	ESF	9/22		Chicago	W	1	17	3	6	.500	1	4	.250	0	0	.000	0	1	1	1	2	0	1	0	7
013	EF	9/26	@	Atlanta	L	1	1	0	0	.000	0	0	.000	0	0	.000	0	0	0	0		0	0	0	0
013	EF	9/29		Atlanta	L	1	16	3	8	.375	1	2	.500	0	2	.000	0	1	1	0	1	1	1	0	7
015	ESF	9/17	@	Chicago																					
015	ESF	9/19		Chicago																					
015	ESF	9/21	@	Chicago																					

TOTALS	14	0 1	139	17	31	.548	9	15	.600	0	2	.000	2	8	10	6	13	5	8	0	43
averages			9.9	1.2	2.2		0.6	1.1		0.0	0.1		0.1	0.6	0.7	0.4	0.9	0.36	0.6	0.00	3.1
career high		1	19	5	8	1.000	4	4	1.000	0	2	.000	1	3	3	2	3	1	2	0	14
career low			1	0	0	.000	0	0	.000	0	0	.000	0	0	0	0	0	0	0	0	0

								ПМ			محم										
BY ROUND				FIEL	D GO	ALS	3-PO	INT GO	DALS	FREE	THRO	ows	RE	BOUN	DS						
	G	GS	MIN	FGM	FGA	PCT	FGM	FGA	PCT	FTM	FTA	PCT	OFF	DEF	TOT	AST	PF	STL	TO	BLK	PTS
Conference Semifinals	5	0	48	6	11	.545	3	7	.429	0	0	.000	0	1	1	3	6	0	4	0	15
averages			9.6	1.2	2.2		0.6	1.4		0.0	0.0		0.0	0.2	0.2	0.6	1.2	0.0	8.0	0.0	3.0
Conference Finals	7	0	72	9	18	.500	5	7	.714	0	2	.000	2	4	6	3	6	5	2	0	23
averages			10.3	1.3	2.6		0.7	1.0		0.0	0.3		0.3	0.6	0.9	0.4	0.9	0.7	0.3	0.0	3.3
WNBA Finals	2	0	19	2	2	1.000	1	1	1.000	0	0	.000	0	3	3	0	1	0	2	0	5
averages		-	9.5	1.0	1.0	-	0.5	0.5	_	0.0	0.0		0.0	1.5	1.5	0.0	0.5	0.0	1.0	0.0	2.5
WINS/LOSSES				FIEL	D GO	ALS	3-PO	INT GO	DALS	FREE	THRO	ows	RE	BOUN	DS						
	G	GS	MIN	FGM	FGA	PCT	FGM	FGA	PCT	FTM	FTA	PCT	OFF	DEF	TOT	AST	PF	STL	TO	BLK	PT
Wins	6	0	70	9	13	.692	5	9	.556	0	0	.000	0	5	5	4	4	2	4	0	23
averages			11.7	1.5	2.2		0.8	1.5		0.0	0.0		0.0	0.8	0.8	0.7	0.7	0.3	0.7	0.0	3.8
Losses	8	0	69	8	18	.444	4	6	.667	0	2	.000	2	3	5	2	9	3	4	0	20
averages	_		8.6	1.0	2.3		0.5	0.8		0.0	0.3	1000	0.3	0.4	0.6	0.3	1.1	0.4	0.5	0.0	2.5
SEASON TOTALS				FIEL	D GO	ALS	3-PO	INT G	DALS	FREE	THRO	ows	RE	BOUN	DS			-		-	
	G	GS	MIN	FGM	FGA	PCT	FGM	FGA	PCT	FTM	FTA	PCT	OFF	DEF	TOT	AST	PF	STL	TO	BLK	PT
2011 IND	5	0	36	4	8	.500	2	4	.500	0	0	.000	2	2	4	3	5	1	1	0	10
2012 IND	6	0	69	7	9	.778	5	5	1.000	0	0	.000	0	4	4	2	5	3	5	0	19
2013 IND	3	0	34	6	14	.429	2	6	.333	0	2	.000	0	2	2	1	3	1	2	0	14
2015 IND	0	0	0	0	0	.000	0	0	.000	0	0	.000	0	0	0	0	0	0	0	0	0
INDIANA CAREER TOTALS	14	0	139	17	31	.548	9	15	.600	0	2	.000	2	8	10	6	13	5	8	0	4:
Indiana Career Averages			9.9	1.2	2.2		0.6	1.1		0.0	0.1	-	0.1	0.6	0.7	0.4	0.9	0.36	0.6	0.00	3.

1 SHAVONTE ZELLOUS Guard 5-10 155 8/28/86 Pittsburgh '09 6 Yrs. WNBA

Sings	finish tine	
	boost	

	PLAYOFF CAREER HIGHS	REGULAR SEASON CAREER HIGHS	2015 SEASON HIGHS
PTS	30, vs. MIN, 10/19/12	33, vs. TUL, 6/25/14	22, vs. NY, 9/13
FGM	10, vs. MIN, 10/19/12	12, vs. TUL, 6/25/14	9, at CON, 7/28
FGA	21, vs. CHI, 9/1/14	20, at CHI, 9/12/09	17, at CON, 7/28
3FGM	3(3x), vs. CHI, 8/30/14	6, vs. PHO, 6/8/13	2, vs. NY, 9/13
3FGA	8, at CHI, 9/1/14	8, vs. ATL, 6/29/14	4, vs. LA, 8/26
FTM	10, vs. IND, 9/23/09	17, at ATL, 6/26/09	8(2x), vs. NY, 9/13
FTA	11, vs. IND, 9/23/09	19, at ATL, 6/26/09	11, vs. NY, 9/13
OR	5, at IND, 9/25/09	4(2x), vs. CHI, 7/7/12	2(3x), at MIN, 9/4
DR	5(2x), at ATL, 9/25/11	7(2x), at TUL, 7/25/13	5, vs. LA, 8/26
TR	9, at IND, 9/25/09	7(8x), vs. ATL, 7/12/14	6, vs. LA, 8/26
AST	5, vs. IND, 9/23/09	6, at CON, 8/15/10	5(2x), at ATL, 9/11
STLS	3(2x), at CON, 10/11/12	4(2x), at SAN, 7/21/15	4, at SAN, 7/21
BLKS	2(4x), vs. CHI, 8/30/14	3(5x), at CHI, 8/6/13	2, at WAS, 7/17
MINS	45. at CHI. 9/1/14	40. vs. TUL. 6/25/14	31. at ATL. 9/11

					_ (Game-By	-Game S	tatistic	s						
Date	OPP	W-L	MIN	FG	3FG	FT [*]	OR	DR	TR	Α	PF	STL	то	BS	PTS
6/5	at CHI	L				SUSPENDE	D LIST (C	ROATIAN	NOITAN N	NAL TEAN	/ ASSIGN	NMENT)			
6/6	MIN	L				SUSPENDE	D LIST (C	ROATIAN	NOITAN N	NAL TEAN	/ ASSIGN	NMENT)			
6/9	at NY	L				SUSPENDE	D LIST (C	ROATIAN	NOITAN N	NAL TEAN	/ ASSIGN	NMENT)			
6/12	PHO	W	26:23	2-6	0-1	3-4	0	3	3	1	3	3	1	1	7
6/14	CHI	L	12:21	0-4	0-0	3-4	0	0	0	0	1	0	0	0	3
6/16	at ATL	W					1	NWT – So	ore Lowe	r Back					
6/19	at NY	W					1	NWT – So	ore Lowe	r Back					
6/20	WAS	L					[DND – Sc	re Lowe	r Back					
6/26	CHI	L					I	OND – Sc	re Lowe	r Back					
6/30	at CON	W					1	NWT – So	ore Lowe	r Back					
7/2	WAS	W					- 1	OND – Sc	re Lowe	r Back					
7/8	SEA	W					1	OND – So	re Lowe	r Back					
7/10	SAN	W					[DND – Sc	re Lowe	r Back					
7/15	TUL	W	21:39	5-11	0-1	6-8	1	2	3	2	6	1	0	0	16
7/17	at WAS	L	21:37	1-9	0-2	0-0	0	4	4	1	3	0	3	2	2
7/21	at SAN	L	21:32	1-7	0-1	1-4	1	2	3	4	1	4	1	0	3
7/28	at CON	W	27:51	9-17	0-2	1-1	1	0	1	0	2	2	0	0	19
7/29	NY	W	26:23	4-12	0-2	3-4	1	2	3	1	2	0	1	1	11
8/2	CON	W	24:56	0-4	0-1	8-8	0	3	3	3	4	1	0	0	8
8/4	at CHI	L	17:36	0-4	0-0	3-4	0	2	2	3	2	2	1	0	3
8/7	ATL	W	19:46	2-9	0-0	5-6	2	0	2	3	4	1	0	0	9
8/11	at WAS	W	18:57	3-3	1-1	0-0	0	2	2	1	3	0	0	0	7
8/16	at PHO	W	22:41	4-7	0-1	3-3	1	2	3	2	2	0	0	0	11
8/18	at LA	W	21:21	1-5	1-2	0-0	0	1	1	2	3	1	1	0	3
8/21	at SEA	W	19:58	1-5	0-2	5-5	0	2	2	0	3	0	1	1	7
8/23	NY	W	19:18	3-6	1-3	1-2	0	3	3	1	1	1	2	0	8
8/26	LA	L	25:56	1-5	1-4	6-8	1	5	6	5	3	0	1	0	9
8/28	ATL	L	21:44	2-3	1-1	0-0	0	0	0	1	4	0	2	0	5
8/30	at TUL	L	24:44	3-8	0-0	0-0	2	0	2	1	6	0	2	1	6
9/1	CON	W	16:19	2-5	0-1	0-0	0	3	3	1	3	0	0	0	4
9/4	at MIN	L	18:45	3-8	0-1	1-2	2	0	2	0	1	2	0	0	7
9/8	at WAS	L	26:26	3-6	0-0	3-5	0	2	2	3	4	1	4	1	9
9/11	at ATL	W	31:09	5-8	0-1	4-4	1	2	3	5	4	1	4	1	14
9/13	NY	W	23:53	6-9	2-2	8-11	0	2	2	3	3	2	3	0	22
						2015 SEA									
G	GS	PPG	RPG	AP		PG	TOPG		PG	MPG		FG%	3-PT F	3%	FT %
23	1	8.4	2.4	1.9	9 :	1.0	1.0	0	.3	22.2		.379	.241		.771

POSTSEASON CAREER

2014: Zellous tallied 14.4 points per game in five playoff games for Indiana...it was her highest playoff scoring average in five seasons with the Fever...she reached double figure scoring with 18, 20 and 16 points, respectively, in all three games of a conference finals series against Chicago ... 2013: Zellous started all four playoff games for the Fever, averaging 12.8 points per game...she scored a team-high 20 points at Chicago, 9/20, finishing 7-of-11 from the floor and was 3-for-3 from beyond the arc...she shot 92 percent (12-of-13) from the free throw line during the playoffs ... 2012: One of the heroes of the Fever playoffs, Zellous played in all 10 games and started five...she averaged 10.6 points, 2.9 rebounds and 1.7 assists...in Game 3 of the Finals vs. Minnesota, 10/19, she had a career-high 30 points on 10-of-17 shooting, including 3-of-6 from behind the arc and a perfect 7-of-7 from the free-throw line...she capped a last-second frenzy by hitting a game-winning jumper with 0.5 seconds left against Connecticut, 10/8, to force a final game in the Eastern Conference Finals ... 2011: Zellous saw action in 5 of 6 Fever postseason games and started Game 3 of the East Finals...she averaged 8.6 points and 2.6 rebounds per game...she scored 13 points in 17 minutes at New York, 9/17 ... 2010: Zellous averaged 4.0 points per game during a three-game conference semifinal series against the New York Liberty ... 2009: Zellous helped spark Detroit to the Eastern Conference Finals with a playoff average of 15.6 points per game...her playoff high of 23 points came in Game 1 of the East Finals in Detroit against Indiana here she hit 10-of-11 free throws.

MISCELLANEOUS SEASON TOTALS

20+ points – 1 (22, vs. NY, 9/13) Led team in scoring – 4 (22, vs. NY, 9/13) Led team in assists – 5 (3, vs. NY, 9/13) DND-Sore Lower Back – 8 (6/16-7/10) 10+ points – 6 (Last: 22, vs. NY, 9/13) Led team in rebounding – 1 (3, at SAN, 7/21) NWT-Suspended List (Croatian National Team) – 3 (6/5-9)



Played in 23 games for the Fever in 2015, averaging 8.4 points, 2.4 rebounds and 1.9 assists per game.

Saved her finest performance of the season for the regular season finale against New York, 9/13, finishing with a season-high 22 points while shooting 6-for-9 from the field and 8-for-11 from the free throw line.

Moved past Ebony Hoffman (1,494) into fifth place on Indiana's career scoring list against Los Angeles, 8/26.

Finished 36th in the WNBA in free throw percentage (.771).

Appeared in all 34 games and made a career-high 33 starts last season as she averaged 11.0 points, 2.8 rebounds and 2.1 assists per game.

Named the 2013 WNBA Most Improved Player after posting careerhighs in scoring (14.7 per game), FG% (.415), 3FG% (.348), rebounds (3.4), steals (0.98) and blocks (0.72).

Has played in 154 games, made 95 starts and averaged 8.9 points and 2.7 rebounds per game in five seasons with Indiana.

Acquired by the Fever in a May 27, 2010 trade with the Tulsa Shock. In her rookie season (2009) with Detroit, she made 155 free throws, second in the WNBA to the Fever's Tamika Catchings (158).

Has posted career averages of 9.4 points, 2.7 rebounds and 1.7 assists per game in 189 career appearances over her six previous WNBA seasons.

Originally selected by Detroit with the 11th overall selection in the first round of the 2009 WNBA Draft.



									FIE	LD GO.	ALS	3-PO	INT GO	DALS	FREE	ETHR	SWC	RE	BOUN	DS						
ear	Rd	Date TROIT		Opponent	W-L	G	GS	MIN	FGM	FGA	PCT	FGM	FGA	PCT	FTM	FTA	PCT	OFF	DEF	тот	AST	PF	STL	то	BLK	PT
009	ESF	9/16		Atlanta	W	1		24	5	13	.385	2	2	1.000	0	Ò	.000	1	3	4	2	4	1	0	0	1:
009	ESF	9/18	@	Atlanta	W	1		30	6	12	.500	4	4	.250	8	9	.889	1	5	6	4	4	3	2	10	2
009	EF	9/23	•	Indiana	W	1		32	6	16	.375	1	1	1.000	10	11	.909	1	3	4	5	2	1	1	1	- 5
009	EF	9/25		Indiana	Ĺ	1		29	6	20	.300	2	7	.286	5	7	.714	5	4	9	3	2	1	1	1	13
009	EF	9/26		Indiana	L	1		31	1	7	.143	1	3	.333	0	0	.000	0	2	2	0	3	0	3	0	- 3
	IN	DIANA	FEV	ER																						
010	ESF	8/26	@	New York	L	1		10	2	2	1.000	0	0	.000	3	3	1.000	0	0	0	0	2	0	4	0	
010	ESF	8/29		New York	W	1		11	1	3	.333	0	1	.000	3	4	.750	0	0	0	4	0	0	0	0	15
010	ESF	9/1	@	New York	L	1		9	0	0	.000	0	0	.000	0	0	.000	1	1	2	1	t	0	1	1	
11	ESF	9/15		New York	W			DNP																		
111	ESF	9/17	@	New York	L	1		17	5	6	.833	1	1	1.000	2	5	.400	0	0	0	0	4	0	1	0	
011	ESF	9/19		New York	W	1		8	1	4	.250	1	2	.500	0	0	.000	0	0	0	0	0	0	1	0	
111	EF	9/22		Atlanta	W	1		21	4	9	.444	1	2	.500	2	4	.500	0	3	3	3	3	1	2	1	3
011	EF	9/25	@	Atlanta	L	1		23	2	9	.222	0	3	.000	4	4	1.000	2	5	7	3	2	1	1	2	
)11	EF	9/27		Atlanta	L	1	1	27	3	7	.429	1	2	.500	1	2	.500	1	2	3	1	5	0	1	0	
112	ESF	9/28		Atlanta	L	1	1	21	1	5	.200	0	0	.000	2	2	1.000	1	1	2	2	4	0	1	0	
112	ESF	9/30	@	Atlanta	W	1		27	5	8	.625	1	2	.500	3	6	.500	3	3	6	3	4	1	2	1	3
112	ESF	10/2	4	Atlanta	W	1		20	1	7	.143	0	3	.000	1	2	.500	0	4	4	1	0	0	1	2	
112	EF	10/5	@	Connecticut	L	1		15	1	6	.167	0	2	.000	0	0	.000	1	0	1	2	4	1	1	0	
012	EF	10/8		Connecticut	W	1		26	2	6	.333	0	0	.000	0	0	.000	1	3	4	1	1	1	1	1	
012	EF	10/11	@	Connecticut	W	1	- 2	30	5	8	.625	1	1	1.000	0	0	.000	1	2	3	1	4	3	0	0	
	Finals	1 21 // 2 1	@	Minnesota	W	1	1	32	2	9	.222	1	6	.167	2	2	1.000	1	1	2	4	5	1	1	1	
			@	Minnesota	W	1	1	36	5	9	.556	1	3	.333	5	5	1.000	0	1	1	2	5	0	6	0	1.5
	Finals Finals			Minnesota Minnesota	W	1	1	35 36	10 5	17 18	.588 .278	3	6 7	.500 .143	7	7	1.000	2	2	4	0	1	0	0	1	3
13	ESF	9/20	@	Chicago	w	1	1	27	7	11	.636	3	3	1.000	3	3	1.000	1	1	2	2	2	4	0	1	
13	ESF	9/22	w	Chicago	W	1	1	28	3	9	.333	1	4	.250	3	4	.750	1	4	5	2	4	o	0	o	П
13	EF	9/26	@	Atlanta	L	1	4	25	5	8	.625	4	3	.333	4	4	1.000	o	2	2	4	4	0	0	0	
13	EF	9/29	w	Atlanta	Ĺ	1	1	26	2	10	.200	0	2	.000	2	2	1.000	2	4	6	3	2	0	0	1	
114	ESF	8/21		Washington	W	1	1	34	5	12	.417	0	2	.000	0	O.	.000	1	2	3	2	2	1	4	1	
14	ESF	8/23	0	Washington	W	1	1	34	3	12	.250	0	3	.000	2	2	1.000	0	1	1	0	5	1	0	0	
14	EF	8/30		Chicago	W	1	1	30	7	14	.500	3	6	.500	1	2	.500	3	3	6	2	2	0	0	2	
14	EF	9/1	@	Chicago	L	1	1	45	7	21	.333	2	8	.250	4	4	1.000	1	4	5	0	4	0	1	0	
14	EF	9/3	7	Chicago	L	1	1	35	6	13	.462	2	5	.400	2	4	.500	0	2	2	9	4	0	1	1	
15	ESF	9/17	@	Chicago																						
115	ESF	9/19	-	Chicago																						
115	ESF	9/21	@	Chicago																						

TOTALS	32	15	834	124	311	.399	31	94	.330	83	102	.814	31	70	101	53	88	20	35	21	362
averages			26.1	3.9	9.7		1.0	2.9		2.6	3.2		1.0	2.2	3.2	1.7	2.8	0.63	1.1	0.66	11.
career high			45	10	21	1.000	3	8	1.000	10	11	1.000	5	5	9	5	5	3	6	2	30
career low			8	0	0	.000	0	0	.000	0	0	.000	0	0	0	0	0	0	0	0	0

BY ROUND				FIEL	D GO	ALS	3-PO	INT GO	DALS	FREE	THR	ows	RE	BOUN	DS						
	G	GS	MIN	FGM	FGA	PCT	FGM	FGA	PCT	FTM	FTA	PCT	OFF	DEF	TOT	AST	PF	STL	TO	BLK	PT
Conference Semifinals	14	5	300	45	104	.433	10	27	.370	30	40	.750	10	25	35	20	33	8	11	7	13
averages			21.4	3.2	7.4		0.7	1.9		2.1	2.9		0.7	1.8	2.5	1.4	2.4	0.6	0.8	0.5	9.3
Conference Finals	14	6	395	57	154	.370	15	45	.333	35	44	.795	18	39	57	26	42	9	13	10	16
averages			28.2	4.1	11.0		1.1	3.2		2.5	3.1		1.3	2.8	4.1	1.9	3.0	0.6	0.9	0.7	11
WNBA Finals	4	4	139	22	53	.415	6	22	.273	18	18	1.000	3	6	9	7	13	3	11	4	68
averages		_	34.8	5.5	13.3		1.5	5.5		4.5	4.5	-	0.8	1.5	2.3	1.8	3.3	8.0	2.8	1.0	17
WINS/LOSSES		_	-	EIEI	D GO	212	3.PO	INT GO	2140	EDE	ETHR	2005	DE	BOUN	ns		-			_	
Millo, EGGGEG	G	GS	MIN	FGM	FGA	PCT	FGM	FGA	PCT	FTM	FTA	PCT	OFF	DEF	TOT	AST	PF	STL	ТО	BLK	РТ
Wins	19	9	521	83	197	.421	21	58	362	54	65	.831	17	43	60	36	50	17	22	15	24
averages	112	-	27.4	4.4	10.4		1.1	3.1		2.8	3.4		0.9	2.3	3.2	1.9	2.6	0.9	1.2	0.8	12
Losses	13	6	313	41	114	.360	10	36	.278	29	37	.784	14	27	41	17	38	3	13	6	12
averages		35.	24.1	3.2	8.8	13.67	0.8	2.8	24.	2.2	2.8		1.1	2.1	3.2	1.3	2.9	0.2	1.0	0.5	9.
SEASON TOTALS			-	EIEI	D GO	212	3-P0	INT GO	PALS	EDE	THR	210/5	PE	BOUN	ns			_			
SEASON TO TALE	G	GS	MIN	FGM	FGA	PCT	FGM	FGA	PCT	FTM	FTA	PCT	OFF	DEF	TOT	AST	PF	STL	TO	BLK	PT
2009 DET	5	0	146	24	68	.353	7	17	412	23	27	.852	8	17	25	14	15	6	7	3	78
2010 IND	3	0	30	3	5	.600	0	1	.000	6	7	.857	1	1	2	2	3	0	2	1	13
2011 IND	5	1	96	15	35	.429	4	10	.400	9	15	.600	3	10	13	7	14	2	6	3	4:
2012 IND	10	5	278	37	93	.398	8	30	.267	24	28	.857	10	19	29	17	27	9	17	8	10
2013 IND	4	4	106	17	38	.447	5	12	.417	12	13	.923	4	11	15	8	12	1	0	2	5
2014 IND	5	5	178	28	72	.389	7	24	.292	9	12	.750	5	12	17	5	17	2	3	4	7
2015 IND	0	0	0	0	0	.000	0	0	.000	0	0	.000	0	0	0	0	0	0	0	0	C
DETROIT CAREER TOTALS	5	0	146	24	68	.353	7	17	.412	23	27	.852	8	17	25	14	15	6	7	3	7
Detroit Career Averages			29.2	4.8	13.6		1.4	3.4		4.6	5.4		1.6	3.4	5.0	2.8	3.0	1.20	1.4	0.60	15
INDIANA CAREER TOTALS	27	15	688	100	243	.412	24	77	.312	60	75	.800	23	53	76	39	73	14	28	18	28
Indiana Career Averages			25.5	3.7	9.0		0.9	2.9		2.2	2.8		0.9	2.0	2.8	1.4	2.7	0.52	1.0	0.67	10
CAREER TOTALS	32	15	834	124	311	.399	31	94	.330	83	102	.814	31	70	101	53	88	20	35	21	36
		-	-	3.9	9.7	-	1.0	2.9	-	2.6	3.2		1.0	2.2	3.2	1.7	2.8	0.63	1.1	0.66	11

BACK TO THE PLAYOFFS

Returning to the WNBA Playoffs for an 11th consecutive season in 2015, and for the 12th time in the franchise's 16-year history, the Indiana Fever hope for a return to the WNBA Finals for the third time since 2009.

Indiana enters the Eastern Conference Semifinals in 2015 where it meets the Chicago Sky. The Fever dropped all four outings against the Sky this season, three by margins of 20 points or more.

The Fever and Sky have been paired in playoff matchups each of the past two seasons, with the lower-seeded team prevailing each year.

It is the third time in franchise history that Indiana has entered as the No. 3 seed, falling in the conference semifinals on each of previous two occasions — to Bill Laimbeer's Detroit Shock in 2006 and to a New York squad in 2010.

2002	16-16	No. 4	lost to NY in ESF
2005	21-13	No. 2	lost to Conn. in EF
2006	21-13	No. 3	lost to Detroit in ESF
2007	21-13	No. 2	lost to Detroit in EF
2008	17-17	No. 4	lost to Detroit in ESF
2009	22-12	No. 1	lost to Phoenix in Finals
2010	21-13	No. 3	lost to New York in ESF
2011	21-13	No. 1	lost to Atlanta in EF
2012	22-12	No. 2	WNBA CHAMPIONS
2013	16-18	No. 4	lost to Atlanta in EF
2014	16-18	No. 2	lost to Chicago in EF
2015	20-14	No. 3	

IN FOR 11

Indiana's 11-year run of reaching the postseason is the longest in league history.

Longest streaks of playoff appearances in WNBA history:

- * Indiana Fever, 2005-2015 11
- 10 Seattle Storm, 2004-2013
- Los Angeles Sparks, 1999-2006 8
- Detroit Shock, 2003-2009
- Houston Comets, 1997-2003

CONSECUTIVE AND TOTAL APPEARANCES

The Fever now own the WNBA record with 11th consecutive playoff appearances. Overall, it is Indiana's 12 playoff appearance which is third in WNBA history:

- 15 Los Angeles
- 13 New York
- 12 Indiana
- 11 Seattle
- Phoenix 10
- 9 Tulsa (Detroit)
- 9 Connecticut
- 9 Houston
- San Antonio
- Sacramento

60

SECOND IN PLAYOFF GAMES PLAYED

Entering the 2015 playoffs, Indiana's 56 playoff games ranks second in WNBA history in terms of total playoff games, trailing Los Angeles (62) and barely edging New York (55).

MOST EXPERIENCED PLAYOFF VENUE

Similarly, Bankers Life Fieldhouse has been the site of more WNBA playoff games, 28, than any venue.

- 28 Bankers Life Fieldhouse (Indianapolis)
- 26 US Airways Center (Phoenix)
- Palace of Auburn Hills (Detroit)
- STAPLES Center (Los Angeles) 26
- 26 Madison Square Garden (New York)
 - Key Arena (Seattle)

WON 18 OF LAST 24

Since losing consecutive home games between the 2005 and 2006 postseasons, the Fever have lost just six of its last 24 playoff games at Bankers Life Fieldhouse (18-6, .750).

ALL-TIME PLAYOFF WINS BY FRANCHISE

Indiana's 29 playoff wins are the fourth-most wins by any franchise in WNBA Playoffs history. By percentage (29-27, .518), Indiana is seventh in league history.

Among teams currently in the Eastern Conference, Indiana's wins and percentage are tops among all franchises.

The Fever need two wins to break the record for playoff wins by a team representing the Eastern Conference (Detroit, 30).

Franchise Winning Pct.	Record	Pct.
Minnesota Lynx	23-11 *	.676
Tulsa (Detroit) Shock	30-19 *	.612
Phoenix Mercury	30-21 *	.588
Houston Comets	20-14	.588
Sacramento Monarchs	24-19	.558
Los Angeles Sparks	33-30 *	.524
Indiana Fever	29-27*	518

EIGHT IN-A-ROW -- WNBA RECORD

Indiana has earned at least one playoff win in eight consecutive seasons (every year since 2007). The streak is unmatched in WNBA Playoffs history.

- 8 Indiana, 2007-2013
- Connecticut, 2003-2008 6
- Sacramento, 2003-2008 6
- Los Angeles, 1999-2004

TRUTH IN SEEDING

* Active in 2015 playoffs

Indiana has participated in 20 playoff series during its 11 previous WNBA Playoffs seasons, and in 15 of 20 series, the top seed has advanced.

REVISITING I-65 PLAYOFF UPSETS

The I-65 series between Chicago and Indiana has seen the lower-seeded team beat its higher-seeded counterpart each of the past two years.

In the 2014 East Finals, No. 2 Indiana was beaten by No. 4 Chicago as the Sky advanced to their first WNBA Finals.

The Fever captured Game 1 in Indy, but an 86-84 overtime decision in Chicago blew momentum in the Sky's direction. Two nights later, Chicago thwarted Indiana's hopes for a repeat championship with a 75-62 win that reflected the Fever's biggest home playoff loss since 2011.

In the 2013 East Semis, Indiana took on top-seeded Chicago in what was the Sky's first venture into the WNBA Playoffs. The No. 4-seed Fever offered a rude welcome.

Indiana won 85-72 at Allstate Arena in Game 1, then captured Game 2, 79-57, in Indianapolis. The two-game blowout was the fifth-largest combined margin of victory of any series in WNBA Playoffs history.

45 pts	Minnesota def. Phoenix, 2011 WF (2gms)
43 pts	Sacramento def. Houston, 2006 ESF (2gms)
40 pts	Los Angeles def. Phoenix, 2000 WSF (2gms)
37 pts	Los Angeles def. Charlotte, 2001 Finals (2gms)
35 pts	Indiana def. Chicago, 2013 ESF (2gms)
35 ntc	Phoenix def San Antonio 2000 ESE (3ams)

FINALS OR BUST

Indiana reached the WNBA Finals in 2009 and won its first WNBA crown by reaching the Finals again in 2012.

Overall. Indiana has reached at least the conference finals in seven of the past 10 seasons, including four-in-a-row.

Since the WNBA's three-round conference playoff format originated in 1999, Indiana is one of just three teams to reach the conference finals at least seven times.

- Los Angeles
- Indiana
- New York
- 6 Phoenix
- 5 Connecticut
- Tulsa (Detroit) 5 Sacramento
- Minnesota

FOUR STRAIGHT EAST FINALS

The Indiana Fever and Minnesota Lynx each have reached the conference finals in four straight seasons, joining a small cast of other clubs to accomplish the feat.

- Los Angeles Sparks, 1999-03
- * Indiana Fever, 2011-14
- * Minnesota Lynx, 2011-14
- 4 Tulsa (Detroit) Shock, 2006-09
- Connecticut Sun, 2003-06
- Sacramento Monarchs, 2003-06
- New York Liberty, 1999-02
- Phoenix Mercury, 2009-11
 - * Active streak

^{*} Active streak

ALMOST ROUTINE

Indiana seeks a fifth consecutive trip to the East Finals and its eighth in the past 11 years.

Last year, the Fever matched a WNBA standard for conference finals appearances in a 10-year span (7).

The Indiana Fever and Los Angeles Sparks are the only WNBA franchises ever to reach the conference finals at least seven times within a 10year period.

For sake of comparison, the last NBA team to reach the conference finals at least seven times within 10 seasons was the Chicago Bulls, with eight appearances from 1989 to 1998.

In the NHL, the Edmonton Oilers made eight appearances from 1983 to 1992.

Most WNBA Conference Finals in a 10-Year Span	
Indiana Fever 2005, 07, 09, 11, 12, 13, 147	
LA Sparks 2000, 01, 02, 03, 06, 08, 09	
LA Sparks 1999, 2000, 01, 02, 03, 06, 08,	

IN ELIMINATION GAMES

The Fever has won four of its past six elimination games, winning each of those four games during its 2012 run to the WNBA championship.

Overall, Indiana is 11-9 all-time in elimination contests, 8-2 at Bankers Life Fieldhouse.

PLAYOFF-TESTED

Five players remain from Indiana's 2012 championship team, and 10 total players have appeared on past Fever playoff teams. Eleven of 12 players, including trade acquisition Shenise Johnson, boast previous WNBA playoff experience.

Rookie Natalie Achonwa is the only player without WNBA postseason experience.

Tamika Catchings makes her 12th playoff appearance, appearing in every playoff game (56) in Fever history.

Catchings ranks third all-time in WNBA history in playoff games played, and second with 55 games started. She is the league's active leader on both lists.

Player (Playoff App)	Titles	Finals	Conf Finals
Achonwa (1st)	-	-	-
Catchings (12th)	1	2	7
Coleman (6th)	-		2
Clarendon (3rd)	-	-	2
Howard (2nd)	-	-	1
January (7th)	1	2	5
Johnson (3rd)	-	-	-
Kizer (3rd)	-	-	2
Larkins (5th)	1	1	4
Lucas (2nd)	-	-	1
Pohlen (4th)	1	1	3
Zellous (7th)	1	1	5

ALL-TIME PLAYOFF WINS BY PLAYER

Indiana's 29 wins are fourth among all teams in WNBA Playoffs history. Tamika Catchings has played in all of them, ranking among all-time leaders in playoff victories.

Player	W-L
Taj McWilliams-Franklin	40-24
* Rebekkah Brunson	39-16
* Lindsay Whalen	36-19
Katie Douglas	32-24
Deanna Nolan	30-18
Lisa Leslie	30-22
* Swin Cash	29-20
DeLisha Milton-Jones	29-21
* Tamika Catchings	29-27
Penny Taylor	28-17
Tangela Smith	
Diana Taurasi	27-15
Tamecka Dixon	27-19

*Active in 2015 playoffs

CATCHINGS AMONG POSTSEASON LEADERS

Tamika Catchings became the league's top postseason scorer and rebounder during the 2014 WNBA Playoffs. Prior to last year, she already was the league's all-time playoffs leader in free throws and steals.

She will continue adding to those totals in 2015. She is the only player in league history to rank in the Top 10 among career playoff leaders in points, rebounds, assists, steals and blocked shots.

Catchings Among All-Time Playoffs Leaders	Rank
Games Played	3rd (56)
Games Started	2nd (55)
Minutes Played	2nd (1,921)
Field Goals Made	4th (290)
Field Goal Attempts	2nd (741)
3-Point Field Goals Made	8th (66)
3-Point Field Goals Attempted	5th (212)
Free Throws Made	1st (303)
Free Throws Attempted	1st (355)
Offensive Rebounds	5th (126)
Defensive Rebounds	1st (386)
Total Rebounds	1st (512)
Assists	3rd (194)
Steals	1st (127)
Blocks	7th (51)
Points	1st (949)



CATCHINGS FOR 1,000

Tamika Catchings enters the 2015 postseason within 51 points of being the first player in league history to score 1,000 points in the postseason.

DOUBLE-DOUBLES LEADERBOARD

Tamika Catchings is the WNBA's all-time leader in playoff double-doubles.

She has recorded a double-double in nearly 40 percent of her career playoff games, posting 24 in 56 career playoff appearances entering the 2015 postseason.

Even at 35 years-old in the 2014 playoffs, Catchings had double-double efforts in three of five games.

Career Playons Double-Doubles	
* Tamika Catchings	24
Lisa Leslie	18
Cheryl Ford	13
Yolanda Griffith	11
Taj McWilliams-Franklin	10
* Rebekka Brunson	9
* Candace Parker	8
* Erika de Souza	7
* Erlana Larkins	7
* Active in 2015 playoffs	

roor Disvoffs Double Doubles

ERLANA IN THE PLAYOFFS

Prior to 2012 with Indiana, Erlana Larkins had appeared in six playoff games with New York in 2008 — with no starts, no double-figure scoring and no double-digit rebounds.

Fast forward to the present, in three playoff seasons (19 games) with Indiana, she totals an AVERAGE of 9.8 points (187) and 10.6 (202) rebounds.

Larkins had three double-doubles in four games in 2013 and another in 2014. She has seven in 19 postseason games overall.

MOST IMPORTANTLY — Indiana is 12-6 in the playoffs with Larkins in the starting lineup, entering the lineup for the first time in Game 2 of the 2012 East Semis at Atlanta on Sept. 30, 2012.

ABOVE THE AVERAGE

Both Tamika Catchings and Erlana Larkins rank in the top 5 all-time in career rebounding average in WNBA Playoffs history.

Notably, since arriving in Indiana, Larkins has averaged 9.84 boards per game (187 in 19 games) with the Fever in past three postseasons. That figure would rank No. 2 on the list.

All-Time Playoffs RPG Leaders	G	Total	RPG
* Sylvia Fowles	11	111	10.1
Cheryl Ford	38	371	9.8
* Candace Parker	21	205	9.8
* Erlana Larkins	25	231	9.2
* Tamika Catchings	56	512	9.1
Lisa Leslie	52	471	9.1
Natalie Williams	11	92	8.4
* Erika de Souza	30	245	8.2
* Active in 2015 playoffs			

WNBA POSTSEASON ALL-TIME LEADERS
GAMES
1. Taj McWilliams-Franklin64
2. Becky Hammon
3. Katie Douglas
+5. Rebekkah Brunson
+5. Lindsay Whalen55
7. Vickie Johnson53
GAMES STARTED
1. Taj McWilliams-Franklin64
2. Katie Douglas
2. Lindsay Whalen55
5. Vickie Johnson53
6. Lisa Leslie52
BAINITEC
MINUTES 1. Taj McWilliams-Franklin
+2. Tamika Catchings
3. Lisa Leslie
4. Katie Douglas
5. Deanna Nolan
+6. Lindsay Whalen1,733
FIFTH COALCAMARE
FIELD GOALS MADE 1. Lisa Leslie
2. Deanna Nolan
+3. Tamika Catchings
4. Taj McWilliams-Franklin287
5. Diana Taurasi273
6. Katie Douglas244
FIELD GOAL ATTEMPTS
1. Deanna Nolan
+2. Tamika Catchings
3. Lisa Leslie716
TOTAL FREE THROWS +1. Tamika Catchings
2. Lisa Leslie
+3. Lindsay Whalen
4. Angel McCoughtry190
5. Yolanda Griffith184
FREE THROW ATTEMPTS +1. Tamika Catchings
+1. Tamika Catchings
+3. Lindsay Whalen
4. Angel McCoughtry238
5. Yolanda Griffith234
THREE-POINT FIELD GOALS MADE 1. Becky Hammon112
1. Diana Taurasi
3. Katie Douglas
+4. Kara Lawson82
5. Deanna Nolan80
6. Katie Smith
7. Mwadi Mabika
10. Tanina catcinigs
THREE-POINT FIELD GOAL ATTEMPTS
1. Diana Taurasi310
2. Katie Douglas
2. Becky Hammon
4. Katie Smith
+5. Tamika Catchings
o. Dearma Notati204
+ Players active in the 2015 playoffs

LARKINS AMONG ALL-TIME LEADERS

shooting percentage which is currently fourth in league history.

All-Time Playoffs FG Pct. Leaders	FG-A	Pct.
* Candice Dupree	165-275	.600
Aneika Henry	33-55	.600
* Brittney Griner	71-120	.592
* Erlana Larkins	84-158	.532
* Candace Parker	166-314	.529
* Sylvia Fowles	68-130	.523

* Active in 2015 playoffs

With 97 career offensive rebounds, Larkins is the WNBA's all-time postseason leader with an average of 3.9 offensive rebounds per game.

All-Time Playoffs ORPG Leaders	G	Total	ORPG
* Erlana Larkins	25	97	3.9
Natalie Williams	11	41	3.7
Cheryl Ford	38	120	3.2
Yolanda Griffith	42	172	3.1
* Sylvia Fowles	11	34	3.1
* Candace Parker	21	63	3.0
* Active in 2015 playoffs			

All-Time Playoffs Offensive Rebounds Leaders	Total
Taj McWilliams-Franklin	137
Yolanda Griffith	132
* Rebekkah Brunson	129
Lisa Leslie	127
* Tamika Catchings	126
Cheryl Ford	120
DeLisha Milton-Jones	114
Tina Thompson	100
* Erlana Larkins	97
* Swin Cash	90
* Erika de Souza	86
Kara Braxton	
Tangela Smith	75
* Active in 2015 playoffs	

'WHITE' HOT FEVER

In her first season as head coach, Stephanie White won more games (20) than any first-year head coach in Fever franchise history. Lin Dunn went 17-17 in her first season as head coach in the 2008 season.

The Fever have featured 10 different starting lineups this season, have entered only two games this season with all 12 players in uniform (July 28 at Connecticut and August 28 vs. Atlanta) and have never ended a game with all 12 players healthy.

White became the third rookie head coach in WNBA history to record at least 20 wins in his or her first year. Michael Cooper set the record with 28 wins during his first year as head coach of the Los Angeles Sparks in 2000.

WINNING WAYS

After beginning the season 3-6, the Fever won 17 of their final 25 games, including a 12-6 mark after the All-Star break. The Fever recorded the third-longest winning streak in team history as they won six consecutive games from August 7-23.

The Fever posted their first winning record In the playoffs, Larkins sports a 53.2 career during the regular season and won 20 games for the first time since 2012. This season marks the eighth time in franchise history the Fever won at least 20 games.

> Indiana set a franchise record with five straight wins by double-figure margins from August 11-21.

> The Fever won eight consecutive home games from July 2 through August 23, the third-longest streak in team history.

	Last 25	FIRST 9
Team Statistics	games	games
Record	17-8	3-6
Points per game	78.0	76.8
Field goal percentage	.432	.402
Three point percentage	.353	.374
Free throw percentage	.825	.737
Turnovers per game	14.2	15.1
Opponents points per game	73.4	82.6
Opponents 3-pt percentage	.280	.362
Opponents TO per game	16.6	15.2

ROAD WARRIORS

Indiana won four consecutive road games from Aug. 11-21, a new franchise record for the longest regular season road winning streak. Indiana won all four games by double figures and by an average of 12.0 points per game

The Fever finished 9-8 away from home this season, tying the franchise record for most road victories in a season for the third time in the last four seasons.

Team Splits	Home	Road
Record	11-6	9-8
Points per game	80.9	74.5
Field goal percentage	.444	.405
Three-point field goal percentage	.332	.387

GET OFF MY LINE!

The Fever led the WNBA in three-point percentage defense during the regular season, holding opponents to just 30.1 percent shooting from long distance

Over the four wins from August 16-23, Indiana held opponents to just 6-for-46 shooting (.110) from three-point range.

OFFENSIVE BEHAVIOR

Indiana finished the regular season ranked fourth in the league in scoring, first in three-point percentage and sixth in free throw percentage. The Fever shot 50 percent or better from the field in four consecutive games (June 30-July 10) - a new franchise record - and were 5-0 this season making at least half of their field goal attempts.

Team Stats	Average	WNBA Rank
Points per game	77.7	4th
Three-point field goal percentage	e .360	1st
Free throw percentage	.799	6th
Offensive rebounds per game	9.68	5th

Four Indiana players finished ranked in the top 25 among league leaders in 3-point field goal percentage, led by Briann January, who led all qualified leaders this season by shooting a career-best 43.1 percent from long distance:

Player	3-Pt Percentage	WNBA Rank
Briann January	.431	1st
Shenise Johnson	.413	3rd
Maggie Lucas	.373	10th
Marissa Coleman	.336	T-23rd

THIEVING FEVER

With an average of 8.7 steals per game, the Fever finished second in the WNBA in thefts this season. Already the WNBA's career leader in steals, Tamika Catchings became the first player in league history to record 1,000 steals against Los Angeles, 8/26.

Led by Catchings, four Indiana players finished in the top 25 in the league in steals per game.

Player	Steals per game	WNBA Rank
Tamika Catchings	1.83	4th
Marissa Coleman	1.24	11th
Shenise Johnson	1.13	16th
Briann January	1.03	23rd
TEAM	8.68	2nd

TEAM IN TRANSITION

The Fever have mixed their up-tempo style to become one of the more disruptive teams defensively in the league, ranking among the league leaders in steals, turnovers forced and points off turnovers. Indiana also checks in as one of the league leaders in fast break points while limiting opponents' transition opportunities.

Team Stats	Average	WNBA Rank
Steals per game	8.5	2nd
Opp. TO per game	16.2	1st
Points off turnovers per game	17.7	1st
Opp. fast break points	6.8	2nd

'MOE'-ST IMPROVED?

In her first season with the Fever, Shenise 'Moe' Johnson revitalized her WNBA career as she averaged 10.9 points, a career-high 4.9 rebounds and 2.4 assists per game this season.

She finished third among all qualified players this season in three-point percentage, shooting a career-best 41.3 percent from long distance, and a career-high 46.7 percent from the field overall, 15th in the league.

Johnson is the ONLY WNBA player among the league's top ten BEST IMPROVEMENTS in points per game (6th, 10.9), rebounds per game (7th, 4.9 rpg), field goal percentage (2nd, 46.7%) and 3-point field goal percentage (5th, 41.3%).

She fell one point shy of her career high as she tallied a season-best 19 points in the win over New York, 7/29, and against Atlanta, 8/28.

Johnson recorded the second double-double of her WNBA career as she scored 16 points and pulled down a career-high 11 rebounds in the win over Washington, 7/2.

ACING HER INTRODUCTION

After sitting out the entire 2014 WNBA season while rehabilitating a torn left ACL, Natalie Achonwa made her presence known early in her career.

The ninth overall selection in 2014 out of Notre Dame, Achonwa led all WNBA rookies in field goal percentage (.550), finished fourth in scoring (8.0) and tied for fourth in rebounding (3.5).

Achonwa ranked third overall in the WNBA in field goal percentage before leaving for her latest stint on the Canadian National Team on August 7.

She became the first Fever player in franchise history to be honored as the WNBA's Rookie of the Month after she led all rookies with 10.2 points per game to go with 4.6 rebounds per game during the month of June.

BENCH BOOST

Indiana used a deep rotation to maximize its fast-paced style of play this season. Utilizing all 13 players that were on the roster this season, a healthy Fever player in uniform did not record a DNP-CD until the 18th game of the season against New York, 7/29.

As a result, the Fever developed the top-scoring second unit in the WNBA this season. Indiana's bench outscored its opponents in 17 of the 20 wins this season and 25 of 34 games overall.

Team Stats	Average	WNBA Rank
Bench points per game	29.4	1st

COLEMAN HOLDING COURT

After setting a new career-high with 9.1 points per game during the 2014 season, Coleman surpassed that mark by scoring in double figures in 17 games this season and averaging 10.4 points per game.

A first-time All Star in 2015, Coleman finished30th in the WNBA in scoring and 23rd in three-point percentage, shooting 33.6 percent from long distance.

CLARENDON IN CHARGE

Layshia Clarendon earned a larger role in Indiana's attack this season and responded by recording career highs with 6.7 points, 2.7 rebound and 2.0 assists per game. She also made a career-high 12 starts.

Clarendon scored a career-high 17 points against Atlanta, 8/28. She dished out a career and team-best seven assists in the win at Atlanta, 6/16.

She finished 30th in the league in assists this season with 2.0 per game.

WNBA POSTSEASON ALL-TIME LEADERS

OFFENSIVE REBOUNDS
1. Taj McWilliams-Franklin137
2. Yolanda Griffith132
+3. Rebekkah Brunson
4. Lisa Leslie
+5. Tamika Catchings
6. Cheryl Ford
8. Tina Thompson
10. Swin Cash
11. Erika de Souza
12. Kara Braxton
12. Rata Braxton
DEFENSIVE REBOUNDS
+1. Tamika Catchings
2. Lisa Leslie
3. Taj McWilliams-Franklin305
+4. Rebekkah Brunson262
5. Cheryl Ford251
TOTAL REBOUNDS
+1. Tamika Catchings 512
2. Lisa Leslie471
3. Taj McWilliams-Franklin442
+4. Rebekkah Brunson391
5. Cheryl Ford
ASSISTS
+1. Lindsay Whalen232
2. Ticha Penicheiro
+3. Tamika Catchings 194
4. Sue Bird191
5. Vickie Johnson
5. Vickie Johnson 186 5. Teresa Weatherspoon 186
5. Vickie Johnson
5. Vickie Johnson 186 5. Teresa Weatherspoon 186 7. Becky Hammon 173
5. Vickie Johnson 186 5. Teresa Weatherspoon 186 7. Becky Hammon 173
5. Vickie Johnson 186 5. Teresa Weatherspoon 186 7. Becky Hammon 173 STEALS 1. Tamika Catchings 127
5. Vickie Johnson 186 5. Teresa Weatherspoon 186 7. Becky Hammon 173 STEALS 1. Tamika Catchings 127 2. DeLisha Milton-Jones 73
5. Vickie Johnson 186 5. Teresa Weatherspoon 186 7. Becky Hammon 173 STEALS 1. Tamika Catchings 127 2. DeLisha Milton-Jones 73 3. Katie Douglas 72
5. Vickie Johnson 186 5. Teresa Weatherspoon 186 7. Becky Hammon 173 STEALS 1. Tamika Catchings 127 2. DeLisha Milton-Jones 73
5. Vickie Johnson 186 5. Teresa Weatherspoon 186 7. Becky Hammon 173 STEALS 1. Tamika Catchings 127 2. DeLisha Milton-Jones 73 3. Katie Douglas 72
5. Vickie Johnson 186 5. Teresa Weatherspoon 186 7. Becky Hammon 173 STEALS 1. Tamika Catchings 127 2. DeLisha Milton-Jones 73 3. Katie Douglas 72 3. Angel McCoughtry 72
5. Vickie Johnson 186 5. Teresa Weatherspoon 186 7. Becky Hammon 173 STEALS 1. Tamika Catchings 127 2. DeLisha Milton-Jones 73 3. Katie Douglas 72 3. Angel McCoughtry 72 BLOCKED SHOTS 1. Lisa Leslie 132 2. Ruth Riley 77
5. Vickie Johnson 186 5. Teresa Weatherspoon 186 7. Becky Hammon 173 STEALS 1. Tamika Catchings 127 2. DeLisha Milton-Jones 73 3. Katie Douglas 72 3. Angel McCoughtry 72 BLOCKED SHOTS 1. Lisa Leslie 132
5. Vickie Johnson 186 5. Teresa Weatherspoon 186 7. Becky Hammon 173 STEALS 1. Tamika Catchings 127 2. DeLisha Milton-Jones 73 3. Katie Douglas 72 3. Angel McCoughtry 72 BLOCKED SHOTS 1. Lisa Leslie 132 2. Ruth Riley 77 3. Taj McWilliams-Franklin 68 4. Margo Dydek 59
5. Vickie Johnson 186 5. Teresa Weatherspoon 186 7. Becky Hammon 173 STEALS 1. Tamika Catchings 127 2. DeLisha Milton-Jones 73 3. Katie Douglas 72 3. Angel McCoughtry 72 BLOCKED SHOTS 1. Lisa Leslie 132 2. Ruth Riley 77 3. Taj McWilliams-Franklin 68 4. Margo Dydek 59 4. Tammy Sutton-Brown 59
5. Vickie Johnson 186 5. Teresa Weatherspoon 186 7. Becky Hammon 173 STEALS 1. Tamika Catchings 127 2. DeLisha Milton-Jones 73 3. Katie Douglas 72 3. Angel McCoughtry 72 BLOCKED SHOTS 1. Lisa Leslie 132 2. Ruth Riley 77 3. Taj McWilliams-Franklin 68 4. Margo Dydek 59 4. Tammy Sutton-Brown 59 6. Tangela Smith 58
5. Vickie Johnson 186 5. Teresa Weatherspoon 186 7. Becky Hammon 173 STEALS 1. Tamika Catchings 127 2. DeLisha Milton-Jones 73 3. Katie Douglas 72 3. Angel McCoughtry 72 BLOCKED SHOTS 1. Lisa Leslie 132 2. Ruth Riley 77 3. Taj McWilliams-Franklin 68 4. Margo Dydek 59 4. Tammy Sutton-Brown 59 6. Tangela Smith 58 +7. Tamika Catchings 51
5. Vickie Johnson 186 5. Teresa Weatherspoon 186 7. Becky Hammon 173 STEALS 1. Tamika Catchings 127 2. DeLisha Milton-Jones 73 3. Katie Douglas 72 3. Angel McCoughtry 72 BLOCKED SHOTS 1. Lisa Leslie 132 2. Ruth Riley 77 3. Taj McWilliams-Franklin 68 4. Margo Dydek 59 4. Tammy Sutton-Brown 59 6. Tangela Smith 58 +7. Tamika Catchings 51 8. DeLisha Milton-Jones 49
5. Vickie Johnson 186 5. Teresa Weatherspoon 186 7. Becky Hammon 173 STEALS 1. Tamika Catchings 127 2. DeLisha Milton-Jones 73 3. Katie Douglas 72 3. Angel McCoughtry 72 BLOCKED SHOTS 1. Lisa Leslie 132 2. Ruth Riley 77 3. Taj McWilliams-Franklin 68 4. Margo Dydek 59 4. Tammy Sutton-Brown 59 6. Tangela Smith 58 47. Tamika Catchings 51 8. DeLisha Milton-Jones 49 9. Lauren Jackson 47
5. Vickie Johnson 186 5. Teresa Weatherspoon 186 7. Becky Hammon 173 STEALS 1. Tamika Catchings 127 2. DeLisha Milton-Jones 73 3. Katie Douglas 72 3. Angel McCoughtry 72 BLOCKED SHOTS 1. Lisa Leslie 132 2. Ruth Riley 77 3. Taj McWilliams-Franklin 68 4. Margo Dydek 59 4. Tammy Sutton-Brown 59 6. Tangela Smith 58 +7. Tamika Catchings 51 8. DeLisha Milton-Jones 49
5. Vickie Johnson 186 5. Teresa Weatherspoon 186 7. Becky Hammon 173 STEALS 1. Tamika Catchings 127 2. DeLisha Milton-Jones 73 3. Katie Douglas 72 3. Angel McCoughtry 72 BLOCKED SHOTS 1. Lisa Leslie 132 2. Ruth Riley 77 3. Taj McWilliams-Franklin 68 4. Margo Dydek 59 4. Tammy Sutton-Brown 59 6. Tangela Smith 58 4.7. Tamika Catchings 51 8. DeLisha Milton-Jones 49 9. Lauren Jackson 47 +10. Rebekkah Brunson 46
5. Vickie Johnson 186 5. Teresa Weatherspoon 186 7. Becky Hammon 173 STEALS 1. Tamika Catchings 127 2. DeLisha Milton-Jones 73 3. Katie Douglas 72 3. Angel McCoughtry 72 BLOCKED SHOTS 1. Lisa Leslie 132 2. Ruth Riley 37 3. Taj McWilliams-Franklin 68 4. Margo Dydek 59 4. Tammy Sutton-Brown 59 6. Tangela Smith 58 +7. Tamika Catchings 51 8. DeLisha Milton-Jones 49 9. Lauren Jackson 47 +10. Rebekkah Brunson 46
5. Vickie Johnson 186 5. Teresa Weatherspoon 186 7. Becky Hammon 173 STEALS 1. Tamika Catchings 127 2. DeLisha Milton-Jones 73 3. Katie Douglas 72 3. Angel McCoughtry 72 BLOCKED SHOTS 1. Lisa Leslie 132 2. Ruth Riley 77 3. Taj McWilliams-Franklin 68 4. Margo Dydek 59 4. Tammy Sutton-Brown 59 6. Tangela Smith 58 47. Tamika Catchings 51 8. DeLisha Milton-Jones 49 9. Lauren Jackson 47 +10. Rebekkah Brunson 46 POINTS SCORED +1. Tamika Catchings 949
5. Vickie Johnson 186 5. Teresa Weatherspoon 186 7. Becky Hammon 173 STEALS 1. Tamika Catchings 127 2. DeLisha Milton-Jones 73 3. Katie Douglas 72 3. Angel McCoughtry 72 BLOCKED SHOTS 1. Lisa Leslie 132 2. Ruth Riley 77 3. Taj McWilliams-Franklin 68 4. Margo Dydek 59 4. Tammy Sutton-Brown 59 6. Tangela Smith 58 +7. Tamika Catchings 51 8. DeLisha Milton-Jones 49 9. Lauren Jackson 47 +10. Rebekkah Brunson 46 POINTS SCORED +1. Tamika Catchings 949 2. Lisa Leslie 908
5. Vickie Johnson 186 5. Teresa Weatherspoon 186 7. Becky Hammon 173 STEALS 1. Tamika Catchings 127 2. DeLisha Milton-Jones 73 3. Katie Douglas 72 3. Angel McCoughtry 72 BLOCKED SHOTS 1. Lisa Leslie 132 2. Ruth Riley 77 3. Taj McWilliams-Franklin 68 4. Margo Dydek 59 4. Tammy Sutton-Brown 59 6. Tangela Smith 58 +7. Tamika Catchings 51 8. DeLisha Milton-Jones 49 9. Lauren Jackson 47 +10. Rebekkah Brunson 46 POINTS SCORED +1. Tamika Catchings 949 2. Lisa Leslie 908 3. Diana Taurasi 877
5. Vickie Johnson 186 5. Teresa Weatherspoon 186 7. Becky Hammon 173 STEALS 1. Tamika Catchings 127 2. DeLisha Milton-Jones 73 3. Katie Douglas 72 3. Angel McCoughtry 72 BLOCKED SHOTS 1. Lisa Leslie 132 2. Ruth Riley 77 3. Taj McWilliams-Franklin 68 4. Margo Dydek 59 4. Tammy Sutton-Brown 59 6. Tangela Smith 58 +7. Tamika Catchings 51 8. DeLisha Milton-Jones 49 9. Lauren Jackson 47 +10. Rebekkah Brunson 46 POINTS SCORED +1. Tamika Catchings 949 2. Lisa Leslie 908 3. Diana Taurasi 877 4. Deanna Nolan 867
5. Vickie Johnson 186 5. Teresa Weatherspoon 186 7. Becky Hammon 173 STEALS 1. Tamika Catchings 127 2. DeLisha Milton-Jones 73 3. Katie Douglas 72 3. Angel McCoughtry 72 BLOCKED SHOTS 1. Lisa Leslie 132 2. Ruth Riley 77 3. Taj McWilliams-Franklin 68 4. Margo Dydek 59 6. Tangela Smith 58 6. Tangela Smith 58 7. Tamika Catchings 51 8. DeLisha Milton-Jones 49 9. Lauren Jackson 47 +10. Rebekkah Brunson 46 POINTS SCORED +1. Tamika Catchings 949 2. Lisa Leslie 908 3. Diana Taurasi 877 4. Deanna Nolan 867 5. Katie Douglas 730
5. Vickie Johnson 186 5. Teresa Weatherspoon 186 7. Becky Hammon 173 STEALS 1. Tamika Catchings 127 2. DeLisha Milton-Jones 73 3. Katie Douglas 72 3. Angel McCoughtry 72 BLOCKED SHOTS 1. Lisa Leslie 132 2. Ruth Riley 77 3. Taj McWilliams-Franklin 68 4. Margo Dydek 59 4. Tammy Sutton-Brown 59 6. Tangela Smith 58 47. Tamika Catchings 51 8. DeLisha Milton-Jones 49 9. Lauren Jackson 47 +10. Rebekkah Brunson 46 POINTS SCORED +1. Tamika Catchings 949 2. Lisa Leslie 908 3. Diana Taurasi 877 4. Deanna Nolan 867 5. Katie Douglas 730 6. Becky Hammon 722
5. Vickie Johnson 186 5. Teresa Weatherspoon 186 7. Becky Hammon 173 STEALS 1. Tamika Catchings 127 2. DeLisha Milton-Jones 73 3. Katie Douglas 72 3. Angel McCoughtry 72 BLOCKED SHOTS 1. Lisa Leslie 132 2. Ruth Riley 77 3. Taj McWilliams-Franklin 68 4. Margo Dydek 59 4. Tammy Sutton-Brown 59 6. Tangela Smith 58 +7. Tamika Catchings 51 8. DeLisha Milton-Jones 49 9. Lauren Jackson 47 +10. Rebekkah Brunson 46 POINTS SCORED +1. Tamika Catchings 949 2. Lisa Leslie 908 3. Diana Taurasi 877 4. Deanna Nolan 867 5. Katie Douglas 730 6. Becky Hammon 722 7. Taj McWilliams-Franklin 716
5. Vickie Johnson 186 5. Teresa Weatherspoon 186 7. Becky Hammon 173 STEALS 1. Tamika Catchings 127 2. DeLisha Milton-Jones 73 3. Katie Douglas 72 3. Angel McCoughtry 72 BLOCKED SHOTS 1. Lisa Leslie 132 2. Ruth Riley 77 3. Taj McWilliams-Franklin 68 4. Margo Dydek 59 4. Tammy Sutton-Brown 59 6. Tangela Smith 58 +7. Tamika Catchings 51 8. DeLisha Milton-Jones 49 9. Lauren Jackson 47 +10. Rebekkah Brunson 46 POINTS SCORED +1. Tamika Catchings 949 2. Lisa Leslie 908 3. Diana Taurasi 877 4. Deanna Nolan 867 5. Katie Douglas 730 6. Becky Hammon 722 7. Taj McWilliams-Franklin 716 +8. Lindsay Whalen 715
5. Vickie Johnson 186 5. Teresa Weatherspoon 186 7. Becky Hammon 173 STEALS 1. Tamika Catchings 127 2. DeLisha Milton-Jones 73 3. Katie Douglas 72 3. Angel McCoughtry 72 BLOCKED SHOTS 1. Lisa Leslie 132 2. Ruth Riley 77 3. Taj McWilliams-Franklin 68 4. Margo Dydek 59 4. Tammy Sutton-Brown 59 6. Tangela Smith 58 +7. Tamika Catchings 51 8. DeLisha Milton-Jones 49 9. Lauren Jackson 47 +10. Rebekkah Brunson 46 POINTS SCORED +1. Tamika Catchings 949 2. Lisa Leslie 908 3. Diana Taurasi 877 4. Deanna Nolan 867 5. Katie Douglas 730 6. Becky Hammon 722 7. Taj McWilliams-Franklin 716 48. Lindsay Whalen 715 9. Angel McCoughtry 687
5. Vickie Johnson 186 5. Teresa Weatherspoon 186 7. Becky Hammon 173 STEALS 1. Tamika Catchings 127 2. DeLisha Milton-Jones 73 3. Katie Douglas 72 3. Angel McCoughtry 72 BLOCKED SHOTS 1. Lisa Leslie 132 2. Ruth Riley 77 3. Taj McWilliams-Franklin 68 4. Margo Dydek 59 4. Tammy Sutton-Brown 59 6. Tangela Smith 58 +7. Tamika Catchings 51 8. DeLisha Milton-Jones 49 9. Lauren Jackson 47 +10. Rebekkah Brunson 46 POINTS SCORED +1. Tamika Catchings 949 2. Lisa Leslie 908 3. Diana Taurasi 877 4. Deanna Nolan 867 5. Katie Douglas 730 6. Becky Hammon 722 7. Taj McWilliams-Franklin 716 +8. Lindsay Whalen 715

+ Players active in the 2015 playoffs

INDIANA FEVER REGULAR SEASON ALL-TIME LEADERS

TOTAL POINTS
1. Tamika Catchings, 2001 to present 6,947
2. Katie Douglas, 2008-13
4. Tammy Sutton-Brown, 2007-12
5. Shavonte Zellous, 2010 to present
6. Ebony Hoffman, 2004-10
7. Tan White, 2005-08
8. Tully Bevilaqua, 2005-10
9. Natalie Williams, 2003-05
10. Jessica Davenport, 2009-13907
TOTAL FIELD GOALS
1. Tamika Catchings, 2001 to present 2,235
2. Katie Douglas, 2008-13899
3. Tammy Sutton-Brown, 2007-12607
4. Ebony Hoffman, 2004-10581
5. Briann January, 2009 to present 553
6. Shavonte Zellous, 2010 to present 528
7. Tan White, 2005-08453
8. Natalie Williams, 2003-05412
9. Tully Bevilaqua, 2005-10383
10. Jessica Davenport, 2009-13354
TOTAL 3-POINT FIELD GOALS
1. Tamika Catchings, 2001 to present 569
2. Katie Douglas, 2008-13344
3. Tully Bevilagua, 2005-10203
4. Briann January, 2009 to present
5. Tan White, 2005-08
6. Rita Williams, 2000-02
7. Shavonte Zellous, 2010 to present 105
8. Stephanie White, 2000-04
9. Anna DeForge, 2006-0791
10. Ebony Hoffman, 2004-1085
10. Niele Ivey, 2001-0485
TOTAL FREE THROWS
1. Tamika Catchings, 2001 to present
2. Tammy Sutton-Brown, 2007-12444
3. Briann January, 2009 to present
4. Katie Douglas, 2008-13
5. Shavonte Zellous, 2010 to present
6. Ebony Hoffman, 2004-10247
7. Natalie Williams, 2003-05
I & Rita Williams 2000-02
8. Rita Williams, 2000-02
9. Tan White, 2005-08208
9. Tan White, 2005-08
9. Tan White, 2005-08208

KIZER CASHES IN

Seeing a larger role while Erlana Larkins missed an extended period of time this season, Lynetta Kizer responded by setting new career highs in nearly every statistical category. She averaged 8.3 points and 3.5 rebounds in 17.9 minutes per game while playing in 33 games and making 14 starts. She scored in double figures a career high 14 times and finished ranked 10th in the WNBA while shooting 49.1 percent from the field and 13th at 87.9 percent from the free throw line.

Kizer tied her career high as she scored 19 points on 8-for-15 shooting in the victory at Phoenix, 8/16.

LETHAL LUCAS

After Maggie Lucas tied career-highs with 17 points and four three-point field goals in the win over Atlanta, 6/16, she exploded for 23 points while shooting 7-12 from the field, 5-8 from deep and 4-5 from the foul line, all career highs, the following game at New York 6/19.

She added 14 points off the bench in the opening quarter against the Liberty, setting a new WNBA record for the most points scored by a player off the bench in the first quarter.

Lucas finished 10th in the WNBA while shooting 37.3 percent from three-point range.

FEVER 1,000-POINT SCORERS

Indiana boasts five current players who have eclipsed the 1,000-point plateau in their careers.

Shenise Johnson reached 1,000 career points on Aug. 26 against Los Angeles, while Erlana Larkins fell just short of adding her name to that list this season.

Indiana's current 1,000-point scorers

6,947	Tamika Catchings (IND)
1,990	Shavonte Zellous (DET/TUL, IND)
1,726	Briann January (IND)
1,607	Marissa Coleman (WAS, LA, IND)
1,076	Shenise Johnson (SAN, IND)
978	Erlana Larkins (NYL, IND)

MINUS CATCHINGS

Tamika Catchings sat out the first two games of the 2015 season with a sore right knee and missed the game against Chicago, 6/14, while serving a suspension. Indiana has posted an 1-3 record in her absence.

The Fever have not fared well historically without Catchings on the court, just 19-31 all-time without her.

	Fever Record	
Year	Minus T.C.	Circumstances/Reasons for Absence
2015	1-3	Right knee; League Suspension; DNP-CD
2014	8-10	sore back; DNP-CD
2013	0-4	sore back, family; rest
2011	0-1	knee sprain
2008	5-4	rehab (torn Achilles')
2007	5-8	partially torn plantar fascia
2006	0-2	sprained right arch

POURING PER QUARTER

Through the first 14 games this season, the Fever scored 30 or more points in a quarter four different times, matching the number of 30+ point quarters they recorded during the entire 2014 regular season.

The Fever recorded seven quarters with 30 or more points this season and posted a 5-1 recorin games in which they have recorded a 30-point period.

In addition, the Fever recorded 50 or more points in a half eight times this season with a 6-2 record in those games.

CATCHING HER MARKS

Tamika Catchings played in her 400th career game and recorded her 3,000th career rebound in Indiana's win at Connecticut, 6/30.

She passed Taj McWilliams-Franklin (3,013) into third place on the WNBA's all-time rebounding list in the win over Tulsa, 7/15. Later at Phoenix, 8/16, she moved into second place past Tina Thompson (3,070) in the win over the Mercury.

Catchings moved passed Diana Taurasi (6,722) into second place on the WNBA's all-time scoring list and canned the winning jumper with 6.5 seconds remaining as the Fever survived an overtime scare to outlast the Connecticut Sun, 7/28.

Already the WNBA's career leader in steals, Catchings recorded the 1,000th theft of her career against Los Angeles, 8/26.

KEY EFFICIENCY

According to Basketball-Reference.com, Tamika Catchings finished 8th in the WNBA this season in player efficiency rating.

Player	Team	PER
1. Elena Delle Donne	CHI	32.7
2. Candace Parker	LAS	31.9
3. Brittney Griner	PHO	26.2
4. Maya Moore	MIN	25.5
5. Epiphanny Prince	NYL	24.3
6. Sylvia Fowles	MIN	24.1
7. Angel McCoughtry	ATL	23.1
8. Tamika Catchings	IND	23.0
9. Nneka Ogwumike	LAS	22.4
10. Emma Meesseman	WAS	21.6

EFFICIENCY CONSISTENCY

Finishing 8th in the WNBA in player efficiency rating this season, Tamika Catchings has ranked in the top 10 in the league in PER rating all 14 seasons in her WNBA career.

Catchings is now the only WNBA player to ever finished in the top-10 of PER 14 times in her entire career, much less in the first 14 years of her career. Lisa Leslie finished in the top-10 of PER 11 times in her 12 year career.

Season 2015	Catchings' PER Rating 23.0	WNBA Rank 8th
2014	26.0	4th
2013	27.4	5th
2012	27.3	2nd
2011	24.6	5th
2010	27.2	3rd
2009	23.0	6th
2008	23.1	9th
2007	29.4	2nd
2006	26.1	4th
2005	25.1	3rd
2004	26.3	3rd
2003	28.1	2nd
2002	30.9	1st

OFFENSIVE RATINGS

According to Basketball-Reference.com, Shenise Johnson finished 10th in the WNBA this season in individual offensive rating:

Player	Team	PER
1. Elena Delle Donne	CHI	125.6
2. Skylar Diggins	TUL	116.5
3. Karima Christmas	TUL	115.6
4. Epiphanny Prince	NYL	113.3
5. Courtney Vandersloot	CHI	113.0
6. Nneka Ogwumike	LAS	113.0
7. Emma Meesseman	WAS	112.3
8. Candace Parker	LAS	112.3
9. Brittney Griner	PHO	111.8
10. Shenise Johnson	IND	110.2

FEVER CENTURY CLUB

With 106 points against the Atlanta Dream on August 7, the Fever posted their second-largest scoring total in franchise history. It marked the sixth time in franchise history the team topped 100 or more points and the first since 2010.

Indiana finished with 59 points in the second half against the Dream, tied for the most points scored in any half in team history. The Fever also set franchise records and WNBA season-highs with 40 free throws on 44 attempts in the victory.

Indiana's 106-point effort tied for the highest scoring total in the WNBA this season with the Chicago Sky, who posted 106 points against the Fever three nights prior.

FRANCHISE MARKS ON D

The Fever limited Washington to season-lows with 50 points on 29.3 percent shooting and earneda 73-50 win over the Mystics on July 2. The Mystics finished with 16 points in the second half with nine points in the third quarter and seven in the fourth.

Against Connecticut on Sept. 1, the Fever allowed only 15 points in the first half, the second-fewest points allowed in a half in franchise history and the fewest by an opponent in any half at Bankers Life Fieldhouse.

According to Elias Sports Bureau, this is the second time in WNBA history that a team has held opponents to two single-digit quarters in a game, twice in one season. The only other team to accomplish that feat was the Fever in 2008.

SCORING DEFENSE SINCE 2005

From 2005 through 2014, the Indiana defense ranked among the WNBA's top three scoring defenses in every season.

After 10 consecutive seasons among the top three, the 2015 Fever allowed 75.8 points per game, ranked sixth.

Year	Opponents PPG	WNBA Rank
2015	75.8	6th
2014	75.1	3rd
2013	70.5	1st
2012	72.3	2nd
2011	73.8	3rd
2010	74.1	3rd
2009	73.6	3rd
2008	72.3	3rd
2007	69.7	1st
2006	68.1	1st
2005	62.7	2nd

AUGUST FEVER

Indiana finished the month of August with an 8-4 record, tying the franchise record for the most victories in a single month

The Fever won six games in a row for just the fourth time in franchise history while extending their home winning streak to eight games during August, the third longest streak in team history.

ON FIRE IN JULY

The Fever finished the month of July with a record of 6-2 - tied with New York for the Eastern Conference's best record during the month.

It marked Indiana's best winning percentage in a month since the Fever went 6-1 in August of the 2012 regular season.

INDIANA FEVER REGULAR SEASON ALL-TIME LEADERS

TOTAL REBOUNDS	
1. Tamika Catchings, 2001 to present	3,153
2. Ebony Hoffman, 2004-10	. 1,115
3. Tammy Sutton-Brown, 2007-12	923

4. Erlana Larkins, 2012 to present 802 5. Natalie Williams, 2003-05676 6. Katie Douglas. 2008-13......630 7. Shavonte Zellous, 2010 to present 467 9. Jessica Davenport, 2009-13.......411 11. Kelly Schumacher, 2002-05......400

13. Tamika Whitmore, 2006-07......335

14. Tan White, 2005-08326

15. Jurgita Streimikyte, 2000-01, 2005......311

1. 2.

3.

OTAL ASSISTS	
Tamika Catchings, 2001 to present	1,417
Briann January, 2009 to present	675
Katie Douglas, 2008-13	470
Tully Bevilaqua, 2005-10	467
Shavonte Zellous, 2010 to present	297
Ebony Hoffman, 2004-10	265
Rita Williams, 2000-02	258
Tan White, 2005-08	251
Stephanie White, 2000-04	225
). Niele Ivey, 2001-04	198

TOTAL STEALS

1. Tamika Catchings, 2001 to present	1,012
2. Tully Bevilaqua, 2005-10	356
3. Katie Douglas, 2008-13	251
4. Ebony Hoffman, 2004-10	238
5. Briann January, 2009 to present	233
6. Rita Williams, 2000-02	169
7. Erlana Larkins, 2012 to present	166
8. Tammy Sutton-Brown, 2007-12	163
9. Tan White, 2005-08	134
10. Natalie Williams, 2003-05	118
11. Stephanie White, 2000-04	115

TOTAL BLOCKED SHOTS

2. Tammy Sutton-Brown, 2007-12	26
3. Kelly Schumacher, 2001-05	13
4. Jessica Davenport, 2009-13	11
5. Ebony Hoffman, 2004-10	10
6. Shavonte Zellous, 2010 to present	9
7. Natalie Williams, 2003-05	5
8. Jurgita Streimikyte, 2000-01, 2005	5
9. Katie Douglas, 2008-13	5
10. Kara Wolters, 2000	4

1. Tamika Catchings, 2001 to present 375

WNBA REGULAR SEASON ALL-TIME LEADERS
ALL-TIVIL LEADERS
GAMES PLAYED
1. +DeLisha Milton-Jones
2. Tina Thompson 496 3. Katie Smith 482
4. Tangela Smith
5. Ticha Penicheiro
6. Becky Hammon450
7. +Swin Cash
8. Taj McWilliams-Franklin
9. Tully Bevilaqua
11. +Sue Bird
12. Katie Douglas412
TOTAL POINTS
1. Tina Thompson
2. + Tamika Catchings 6,947
3. Diana Taurasi6,722
4. Katie Smith
5. Lisa Leslie
TOTAL FIELD GOALS
1. Tina Thompson2,630
2. Lisa Leslie
3. + Tamika Catchings
5. + Cappie Pondexter
6. Lauren Jackson2,090
7. + DeLisha Milton-Jones2,083
8. Tangela Smith2,059
TOTAL 3-POINT FIELD GOALS
1. Katie Smith906
2. Becky Hammon829
3. Diana Taurasi
4. Tina Thompson
6. + Sue Bird
7. + Kara Lawson584
8. Nicole Powell580
9. + Tamika Catchings
10. + IVOI y Latta400
TOTAL FREE THROWS
1. + Tamika Catchings
2. Diana Taurasi
4. Lisa Leslie
5. Katie Smith
TOTAL PEROLINIS
TOTAL REBOUNDS 1. Lisa Leslie
2. + Tamika Catchings
3. Tina Thompson3,070
4. Taj McWilliams-Franklin
5. + Rebekkah Brunson
6. + DeLisha Milton-Jones
8. Lauren Jackson
9. Yolanda Griffith2,444
10. +Swin Cash2,416
+ indicates players active in 2015 season through games played on September 13, 2015
iniough guines played on september 15, 2015

DOUBLE-DIGIT MARGINS

Not since the Fever's first season in 2000 has Indiana played as many games decided by 20 points or more. In addition, the Fever played more games decided by double-digit margins than any season in franchise history. 56 percent of Indiana's games were decided by at least 10 points, as the Fever posted a 12-7 record in those games.

Below is a year-by-year comparison:

	Record in G	Pct. Games		
Season	20+	10+	<10	10+
2015	4-3 (7)	12-7 (19)	8-7 (15)	19/34 (56%)
2014	0-1 (1)	4-7 (11)	12-11 (23)	11/34 (33%)
2013	2-1 (3)	9-7 (16)	7-11 (18)	16/34 (47%)
2012	4-0 (4)	14-4 (18)	8-8 (16)	18/34 (53%)
2011	3-1 (4)	11-5 (16)	10-8 (18)	6/34 (47%)
2010	4-1 (5)	9-4 (13)	12-9 (21)	13/34 (38%)
2009	2-1 (3)	11-6 (17)	11-6 (17)	17/34 (50%)
2008	1-2 (3)	8-7 (15)	9-10 (19)	15/34 (44%)
2007	2-1 (3)	10-5 (15)	11-8 (19)	15/34 (44%)
2006	3-1 (4)	11-6 (17)	10-7 (17)	17/34 (50%)
2005	1-1 (2)	7-7 (14)	14-6 (20)	14/34 (41%)
2004	1-3 (4)	6-6 (12)	9-13 (22)	12/34 (35%)
2003	3-2 (5)	10-7 (17)	6-11 (17)	17/34 (50%)
2002	0-0 (0)	4-4 (8)	12-12 (24)	8/32 (25%)
2001	0-0 (0)	3-8 (11)	7-14 (21)	11/32 (34%)
2000	4-3 (7)	8-9 (17)	1-14 (15)	17/32 (53%)

HOME SWEET HOME

After beginning the season 1-4 at Bankers Life Fieldhouse, the Fever won eight home games in a row from July 2 through August 23, the third-longest streak in franchise history. Indiana won five of those games by double figures and four by margins of 20 or more.

With an 11-6 home record at home this season, the Fever have now posted a winning record at home in 13 of the last 14 seasons with 10 or more wins on 12 occasions.

Team Stats at Home Since July 2	IND	Opponents
Record	10-2	2-10
Points per game	83.8	72.3
Field goal percentage	.468	.411
Three-point field goal percentage	.349	.255
Assists	14.4	13.3
Steals	8.8	7.4
Turnovers	13.4	16.4

ENDING ROAD WOES AT THE CASINO

Indiana shot 55.4 percent from the field and led by as many as 23 points as the Fever snapped Connecticut's seven-game winning streak over the then-first place Sun on June 30. The victory also snapped a seven-game regular season road losing streak to the Sun, as the Fever earned their first victory at Connecticut since July 28, 2011.

STOPPING THE STORM

Indiana limited the Seattle Storm to just 45 field goal attempts on July 8, the fewest in the WNBA this season and fewest against the Fever since May 27, 2012.

PACKING THE HOUSE

Consistently in the top half of the WNBA in attendance every season, numbers once again ranked among the best in the league this season.

A crowd of 9,034 was welcomed for the home opener on June 6. A Kids Day crowd of 12,189 on July 8 was the 10th largest regular season crowd in franchise history and largest since 2003.

The Fever wrapped up the regular season against New York on Sept. 13 in front of a crowd of 9,210, bringing the season average to 7,485 for the season.

It is the seventh consecutive season that Indiana has finished among the league's top half of home attendance rankings.

Top WNBA Home Attendance Figures in 2015					
Team	Total	Average			
1. Phoenix Mercury	169,077	9,946			
Minnesota Lynx	159,189	9,364			
3. New York Liberty	155,695	9,159			
4. Los Angeles Sparks	154,097	9,065			
5. Washington Mystics	131,136	7,714			
6. Indiana Fever	127,244	7,485			
WNBA	1,492,927	7,318			

'GOEST' OF HONOR

Fever assistant coach Gail Goestenkors was inducted into the Women's Basketball Hall of Fame on Saturday, June 13 in Knoxville, Tennessee. Goestenkors compiled a 498-163 (.753) record during her 20-year head coaching career at Duke University (1992-2007) and the University of Texas (2007-12). She led the Blue Devils to four NCAA Women's Final Four berths and two appearances in the NCAA Championship Game (1999, 2006).

ALL-STAR FEVER

Tamika Catchings became the first WNBA player to appear in 10 All Star Games and became the leading career scorer in WNBA All Star Game history as she finished with eight points in the game in Uncasville, CT on July 25.

Meanwhile, Fever forward Marissa Coleman made her first All-Star appearance as she sank a pair of three pointers for the East squad.

GLOWING REVIEWS

On June 6, Bankers Life Fieldhouse became the site of history as Indiana fans established a new Guinness World Record for most people lights a glowstick simultaneously in a single venue.

Fever fans ignited their way into the history books as 3,712 glowsticks were lit simultaneously before the team's home opener against the Minnesota Lynx.

9,034 total fans in attendance witnessed the home opener as the Fever fell 69-78 to the Lynx.

LAYUPS FOR LAUREN

As part of the Fever's tribute to Greendale, Ind. native Lauren Hill on June 14, the Pacers Foundation's Be YOUnique Fund donated \$9,600 to The Cure Starts Now Cancer Research Foundation as 32 combined layups were converted by Chicago and Indiana during the game.

SPORTS HUMANITARIAN OF THE YEAR

Tamika Catchings was honored as the winner of the inaugural Sports Humanitarian of the Year Award, presented by ESPN and PlayStation on July 14. Other finalists included Anquan Boldin (NFL, San Francisco 49ers), John Cena (WWE) and Henrik Lundqvist (NHL, New York Rangers). Catchings was awarded \$75,000 to benefit her Catch the Stars Foundation.

IN INDIANA, BASKETBALL IS RELIGION.

Welcome To The Cathedral.

The Fever's home arena, Bankers Life Fieldhouse, is annually regarded as one of the topranked arenas in the NBA. A basketball and entertainment showplace, it is renowned for its annual lineup of concerts and sporting events.

Opened on Nov. 6, 1999, the building "takes a step into the future while taking a walk back into history."

It played host to the 2002 FIBA World Basketball Championships, the 2004 FINA World Short Course Swimming Championships and the United States Gymnastics Championships. In April 2011, it was host to the NCAA Women's Final Four. In 2012, the Fieldhouse provided a border to the east side of the Super Bowl Village for Super Bowl XLVI. It has been an annual host to Big Ten Conference men's and women's basketball tournaments and has been a gathering point for the National FFA Convention – the nation's largest annual youth gathering.

WNBA REGULAR SEASON ALL-TIME LEADERS

TOTAL DOUBLE-DOUBLES
1. Lisa Leslie
2. + Tina Charles
3. + Tamika Catchings96
4. + Sylvia Fowles94
5. Yolanda Griffith81
6. Lauren Jackson76
TOTAL ASSISTS
1. Ticha Penicheiro2,599
2. + Sue Bird2,215
3. + Lindsay Whalen
4. Becky Hammon
5. Diana Taurasi
6. Shannon Johnson
7. + Tamika Catchings
8. + Temeka Johnson
9. Teresa Weatherspoon
10. Dawn Staley
TOTAL STEALS
1. + Tamika Catchings
2. Ticha Penicheiro
3. Sheryl Swoopes
4. Katie Douglas
5. + DeLisha Milton-Jones
6. Taj McWilliams-Franklin
7. Tully Bevilaqua
8. Jia Perkins
9. + Sue Bird
10. Yolanda Griffith
TOTAL BLOCKED SHOTS
1. Margo Dydek877
2. Lisa Leslie822
3. Lauren Jackson 586
4. Tangela Smith557
5. Tammy Sutton-Brown555
6. Ruth Riley505
7. Taj McWiliams-Franklin443
8. Michelle Snow
9. +Sylvia Fowles402
10. + Candace Parker380
11. + Tamika Catchings
12. Tina Thompson372
TOTAL MINUTES
1. Tina Thompson
2. Katie Smith
3. + DeLisha Milton-Jones
4. Taj McWilliams-Franklin
5. + Tamika Catchings
6. + Sue Bird
7. +Swin Cash
8. Ticha Penicheiro
9. Tangela Smith
10. Katie Douglas
+ indicates players active in 2015 season
through games played on September 13, 2015

2015 WNBA REGULAR SEASON STATISTICS

FINAL STANDINGS

EASTERN CONFERENCE								
	W L	PCT	GB	HOME	ROAD	LAST-	10 STRE	AK
New York	23 11	.676	-	12- 5	11- 6	6-4	Lost	2
Chicago	21 13	.618	2	13- 4	8- 9	7-3	Lost	1
Indiana	20 14	.588	3	11- 6	9- 8	5-5	Won	2
Washington	18 16	.529	5	11- 6	7-10	3-7	Lost	1
Atlanta	15 19	.441	8	9-8	6-11	6-4	Won	1
Connecticut	15 19	.441	8	8- 9	7-10	3-7	Won	1
WESTERN CONFERENCE								
	WL	PCT	GB	HOME	ROAD	LAST-	10 STRE	AK
Minnesota	22 12	.647	-	13- 4	9-8	4-6	Lost	1
Phoenix	20 14	.588	2	13- 4	7-10	5-5	Lost	1
Tulsa	18 16	.529	4	12- 5	6-11	8-2	Won	1
Los Angeles	14 20	.412	8	9-8	5-12	6-4	Lost	2
Seattle	10 24	.294	12	8- 9	2-15	4-6	Lost	1
San Antonio	8 26	.235	14	7-10	1-16	1-9	Won	1

ATTENDANCE

		HOME ATTEND		ANCE		
TEAM	G	ATT	AVG	G	ATT	AVG
Phoenix Mercury	17	169,077	9,946	17	114,437	6,732
Minnesota Lynx	17	159,189	9,364	17	121,626	7,154
New York Liberty	17	155,695	9,159	17	112,559	6,621
Los Angeles Sparks	17	154,097	9,065	17	123,807	7,283
Washington Mystics	17	131,136	7,714	17	122,637	7,214
Indiana Fever	17	127,244	7,485	17	116,277	6,840
Chicago Sky	17	117,201	6,894	17	122,581	7,211
Seattle Storm	17	110,767	6,516	17	139,268	8,192
Atlanta Dream	17	104,080	6,122	17	134,770	7,928
Connecticut Sun	17	94,467	5,557	17	121,051	7,121
Tulsa Shock	17	87,844	5,167	17	127,850	7,521
San Antonio Stars	17	82,130	4,831	17	136,064	8,004
WNBA TOTALS	204	1,492,927	7,318	204	1,492,927	7,318

2015 WNBA REGULAR SEASON STATISTICS

WNBA TEAM STATISTICS

TEAMS' STATISTICS / INCLUDES GAMES OF SUNDAY, SEPTEMBER 13, 2015

		FIELD GOALS	3-PT. F.G.'S	FREE THROWS	REBOUNDS	MISCELLANEOUS	SCORING	
TEAM	G	MADE ATT. PCT.	MADE ATT. PCT.	MADE ATT. PCT.	OFF. DEF. TOT.	AST PF DQ STL TO BLK	PTS AVG.	
Chi.	34	1070 2398 .446	141 431 .327	537 650 .826	339 906 1245	542 632 3 227 411 227	2818 82.9	
Atl.	34	954 2320 .411	166 519 .320	571 725 .788	374 803 1177	548 744 12 314 545 125	2645 77.8	
Tulsa	34	907 2298 .395	206 634 .325	622 785 .792	393 819 1212	480 663 3 236 427 127	2642 77.7	
Ind.	34	939 2214 .424	182 506 .360	581 727 .799	329 771 1100	506 708 5 295 490 97	2641 77.7	
Minn.	34	984 2233 .441	139 419 .332	459 562 .817	303 896 1199	617 537 1 209 446 149	2566 75.5	
Phoe.	34	936 2142 .437	157 485 .324	526 649 .810	245 890 1135	552 625 2 248 438 234	2555 75.1	
Conn.	34	969 2296 .422	209 623 .335	403 544 .741	306 747 1053	536 654 2 279 460 107	2550 75.0	
N.Y.	34	940 2208 .426	128 414 .309	521 674 .773	338 911 1249	569 616 2 250 497 146	2529 74.4	
L.A.	34	959 2121 .452	145 489 .297	440 540 .815	240 853 1093	621 608 10 197 450 140	2503 73.6	
Wash.	34	919 2180 .422	205 593 .346	458 578 .792	275 824 1099	606 631 3 226 448 166	2501 73.6	
Sea.	34	898 2068 .434	159 493 .323	439 539 .814	179 854 1033	569 609 1 205 514 114	2394 70.4	
S.A.	34	861 2206 .390	128 434 .295	464 597 .777	274 834 1108	516 519 2 246 475 130	2314 68.1	

OPPONENTS' STATISTICS / INCLUDES GAMES OF SUNDAY, SEPTEMBER 13, 2015

	FIELD GOALS	3-PT. F.G.'S	FREE THROWS	REBOUNDS	MISCELLANEOUS	SCORING
TEAM	MADE ATT. PCT.	MADE ATT. PCT.	MADE ATT. PCT.	OFF. DEF. TOT.	AST PF DQ STL TO BLK	PTS AVG. DIFF.
N.Y.	855 2176 .393	196 564 .348	510 629 .811	252 820 1072	532 633 5 246 495 131	2416 71.1 +3.3
Wash.	910 2245 .405	136 440 .309	466 566 .823	348 845 1193	515 637 3 231 466 125	2422 71.2 +2.3
Minn.	935 2256 .414	173 556 .311	396 481 .823	270 853 1123	571 601 2 231 433 139	2439 71.7 +3.7
Phoe.	913 2305 .396	164 517 .317	468 588 .796	334 857 1191	507 612 5 232 441 122	2458 72.3 +2.9
L.A.	915 2206 .415	160 490 .327	545 703 .775	310 809 1119	550 577 0 239 375 110	2535 74.6 -0.9
Ind.	945 2149 .440	153 509 .301	534 683 .782	287 829 1116	536 703 5 264 552 167	2577 75.8 +1.9
Sea.	962 2230 .431	174 552 .315	488 618 .790	300 856 1156	572 597 3 264 433 148	2586 76.1 -5.6
Conn.	957 2175 .440	161 450 .358	530 642 .826	311 832 1143	542 550 5 240 509 130	2605 76.6 -1.6
S.A.	1039 2266 .459	131 424 .309	399 523 .763	296 916 1212	594 604 2 254 446 184	2608 76.7 -8.6
Tulsa	964 2168 .445	162 480 .338	530 669 .792	287 857 1144	556 720 7 211 465 196	2620 77.1 +0.6
Chi.	994 2337 .425	177 513 .345	515 673 .765	303 840 1143	601 630 4 232 442 150	2680 78.8 +4.1
Atl.	947 2171 .436	178 545 .327	640 795 .805	297 794 1091	586 682 5 288 544 160	2712 79.8 -2.0
AVG.'S	945 2224 .425	164 503 .325	502 631 .795	300 842 1142	555 629 4 244 467 147	2555 75.1
	11336	6040	6021	10108	6662 46 5601	30658
	26684	1965	7570	3595 13703	7546 2932 1762	

TEAMS' STATISTICS (PER GAME) / INCLUDES GAMES OF SUNDAY, SEPTEMBER 13, 2015

		FIELD GOALS			3-PT.	F.G.'S	FREE	FREE THROWS -			EBOUNDS	3		М	ISCELL	ANEOUS			
TEAM	G	MADE	ATT	PCT	MADE	ATT P	T MADE	ATT	PCT	OFF	DEF	TOT	AST	PF	DQ	STL	TO	BLK	PTS
Atl.	34	28.06	68.24 .	.411	4.88 1	5.26 .32	0 16.79	21.32	.788	11.00	23.62	34.62	16.12	21.88	0.35	9.24	16.03	3.68	77.8
Chi.	34	31.47	70.53 .	.446	4.15 12	2.68 .32	7 15.79	19.12	.826	9.97	26.65	36.62	15.94	18.59	0.09	6.68	12.09	6.68	82.9
Conn.	34	28.50	67.53 .	.422	6.15 18	8.32 .33	5 11.85	16.00	.741	9.00	21.97	30.97	15.76	19.24	0.06	8.21	13.53	3.15	75.0
Ind.	34	27.62	65.12 .	.424	5.35 1	4.88 .36	0 17.09	21.38	.799	9.68	22.68	32.35	14.88	20.82	0.15	8.68	14.41	2.85	77.7
L.A.	34	28.21	62.38 .	.452	4.26 1	4.38 .29	7 12.94	15.88	.815	7.06	25.09	32.15	18.26	17.88	0.29	5.79	13.24	4.12	73.6
Minn.	34	28.94	65.68 .	.441	4.09 12	2.32 .33	2 13.50	16.53	.817	8.91	26.35	35.26	18.15	15.79	0.03	6.15	13.12	4.38	75.5
N.Y.	34	27.65	64.94 .	.426	3.76 13	2.18 .30	9 15.32	19.82	.773	9.94	26.79	36.74	16.74	18.12	0.06	7.35	14.62	4.29	74.4
Phoe.	34	27.53	63.00 .	.437	4.62 1	4.26 .32	4 15.47	19.09	.810	7.21	26.18	33.38	16.24	18.38	0.06	7.29	12.88	6.88	75.1
S.A.	34	25.32	64.88 .	.390	3.76 13	2.76 .29	5 13.65	17.56	.777	8.06	24.53	32.59	15.18	15.26	0.06	7.24	13.97	3.82	68.1
Sea.	34	26.41	60.82 .	.434	4.68 1	4.50 .32	3 12.91	15.85	.814	5.26	25.12	30.38	16.74	17.91	0.03	6.03	15.12	3.35	70.4
Tulsa	34	26.68	67.59 .	.395	6.06 18	8.65 .32	5 18.29	23.09	.792	11.56	24.09	35.65	14.12	19.50	0.09	6.94	12.56	3.74	77.7
Wash.	34	27.03	64.12 .	.422	6.03 1	7.44 .34	6 13.47	17.00	.792	8.09	24.24	32.32	17.82	18.56	0.09	6.65	13.18	4.88	73.6

OPPONENTS' STATISTICS (PER GAME) / INCLUDES GAMES OF SUNDAY, SEPTEMBER 13, 2015

		FIE	LD GOAL	S	3-PT	. F.G.	'S	'S FREE THROWS				BOUNDS	3	MISCELLANEOUS						
TEAM	G	MADE	ATT	PCT	MADE	ATT	PCT	MADE	ATT	PCT	OFF	DEF	TOT	AST	PF	DQ	STL	TO	BLK	PTS
Atl.	34	27.85	63.85	.436	5.24	16.03	.327	18.82 23	3.38 .	805	8.74	23.35	32.09	17.24	20.06	0.15	8.47	16.00	4.71	79.8
Chi.	34	29.24	68.74	.425	5.21	15.09	.345	15.15 19	.79 .	765	8.91	24.71	33.62	17.68	18.53	0.12	6.82	13.00	4.41	78.8
Conn.	34	28.15	63.97	.440	4.74	13.24	.358	15.59 18	8.88 .	826	9.15	24.47	33.62	15.94	16.18	0.15	7.06	14.97	3.82	76.6
Ind.	34	27.79	63.21	.440	4.50	14.97	.301	15.71 20	.09 .	782	8.44	24.38	32.82	15.76	20.68	0.15	7.76	16.24	4.91	75.8
L.A.	34	26.91	64.88	.415	4.71	14.41	.327	16.03 20	.68 .	775	9.12	23.79	32.91	16.18	16.97	0.00	7.03	11.03	3.24	74.6
Minn.	34	27.50	66.35	.414	5.09	16.35	.311	11.65 14	1.15 .	823	7.94	25.09	33.03	16.79	17.68	0.06	6.79	12.74	4.09	71.7
N.Y.	34	25.15	64.00	.393	5.76	16.59	.348	15.00 18	3.50 .	811	7.41	24.12	31.53	15.65	18.62	0.15	7.24	14.56	3.85	71.1
Phoe.	34	26.85	67.79	.396	4.82	15.21	.317	13.76 17	7.29 .	796	9.82	25.21	35.03	14.91	18.00	0.15	6.82	12.97	3.59	72.3
S.A.	34	30.56	66.65	.459	3.85	12.47	.309	11.74 15	.38 .	763	8.71	26.94	35.65	17.47	17.76	0.06	7.47	13.12	5.41	76.7
Sea.	34	28.29	65.59	.431	5.12	16.24	.315	14.35 18	3.18 .	790	8.82	25.18	34.00	16.82	17.56	0.09	7.76	12.74	4.35	76.1
Tulsa	34	28.35	63.76	.445	4.76	14.12	.338	15.59 19	.68 .	792	8.44	25.21	33.65	16.35	21.18	0.21	6.21	13.68	5.76	77.1
Wash.	34	26.76	66.03	.405	4.00	12.94	.309	13.71 16	.65 .	823	10.24	24.85	35.09	15.15	18.74	0.09	6.79	13.71	3.68	71.2
ONE TEA	M	27.78	65.40	.425	4.82	14.80	.325	14.76 18	3.55 .	795	8.81	24.77	33.59	16.33	18.50	0.11	7.19	13.73	4.32	75.1
BOTH TE	AMS	55.57	130.80	.425	9.63	29.61	.325	29.51 37	1.11 .	795	17.62	49.55	67.17	32.66	36.99	0.23	14.37	27.46	8.64	150.3

2015 WNBA REGULAR SEASON STATISTICS

WNBA TEAM STATISTICS

TEAMS' STATISTICS, RANK WITHIN LEAGUE

	ATL	CHI	CT	IND	LA	MIN	NY	PHO	SA	SEA	TUL	WAS
Points/game	2	1	7	4	9	5	8	6	12	11	3	10
FG pct.	10	2	8	7	1	3	6	4	12	5	11	9
FT pct.	9	1	12	6	3	2	11	5	10	4	8	7
3-pt FG pct.	9	5	3	1	11	4	10	7	12	8	6	2
Off. Reb./gm	2	3	6	5	11	7	4	10	9	12	1	8
Def. Reb./gm	10	2	12	11	6	3	1	4	7	5	9	8
Rebounds/game	5	2	11	8	10	4	1	6	7	12	3	9
Assists/game	7	8	9	11	1	2	4t	6	10	4t	12	3
Steals/game	1	8	3	2	12	10	4	5	6	11	7	9
Turnovers/gm	12	1	7	9	6	4	10	3	8	11	2	5
Blocks/gm	9	2	11	12	6	4	5	1	7	10	8	3
Pers.Fouls/gm	12	8	9	11	3	2	5	6	1	4	10	7
DQ/game	12	7t	3t	10	11	1t	3t	3t	3t	1t	7t	7t

OPPONENTS' STATISTICS, RANK WITHIN LEAGUE

	ATL	CHI	CT	IND	LA	MIN	NY	PHO	SA	SEA	TUL	WAS
Points/game	12	11	8	6	5	3	1	4	9	7	10	2
FG pct.	8	6	10	9	5	4	1	2	12	7	11	3
FT pct.	8	2	12	4	3	10	9	7	1	5	6	11
3-pt FG pct.	8	10	12	1	7	4	11	6	2	5	9	3
Off. Reb./gm	6	8	10	3t	9	2	1	11	5	7	3t	12
Def. Reb./gm	1	6	5	4	2	8	3	10t	12	9	10t	7
Rebounds/game	2	6t	6t	3	4	5	1	10	12	9	8	11
Assists/game	10	12	5	4	6	8	3	1	11	9	7	2
Steals/game	12	4t	7	<u>10t</u>	6	2t	8	4t	9	10t	1	2t
Turnovers/gm	2	8	3	1	12	10t	4	9	7	10t	6	5
Blocks/gm	9	8	4	10	1	6	5	2	11	7	12	3
Pers.Fouls/gm	3	6	12	2	11	9	5	7	8	10	1	4
DQ/game	2t	7	2t	2t	12	10t	2t	2t	10t	8t	1	8t

COMBINATION TEAM/OPPONENT STATISTICS, RANK WITHIN LEAGUE

Pts/game/diff.	10	1	9	6	8	2	3	4	12	11	7	5
Off. Reb. Pct.	1	4	6	5	10	7	3	11	9	12	2	8
Def. Reb. Pct.	8	3	11	9	7	2	1	10	6	5	4	12
Total Reb. Pct.	3	4	7	6	9	5	1	10	8	12	2	11

2015 WNBA REGULAR SEASON STATISTICS

WNBA INDIVIDUAL STATISTICS LEADERS

SCORING AVERAGE	G	FG	FT	PTS	AVG	REBOUNDS PER
Delle Donne, Chi.	31	238	207	725	23.4	Paris, Tul.
Moore, Min.	33	238	136	681	20.6	Charles, N.Y
McCoughtry, Atl.	34	235	178	685	20.1	Delle Donne
Charles, N.Y.	34	243	93	580	17.1	Lavender, L.
Bonner, Pho.	33	158	175	521	15.8	Brunson, Mir
Williams, Tul.	29	130	136	452	15.6	Griner, Pho.
Bone, Ct.	33	224	61	509	15.4	Catchings,
Griner, Pho.	26	147	99	393	15.1	Moore, Min.
Pondexter, Chi.	29	163	84	434	15.0	de Souza, At
Bentley, Ct.	25	142	44	367	14.7	Appel, S.A.
Lavender, L.A.	34	211	67	492	14.5	Stokes, N.Y.
Dupree, Pho.	33	192	81	465	14.1	Bone, Ct.
McBride, S.A.	27	131	58	373	13.8	Meesseman, V
Latta, Was.	34	143	90	455	13.4	Breland, Chi
Perkins, S.A.	26	124	73	346	13.3	Langhorne, S
Catchings, Ind.	30	125	125	393	13.1	Bonner, Pho
Hayes, Atl.	28	115	99	360	12.9	Dolson, Was
Pierson, Tul.	30	152	63	384	12.8	McCoughtry,
Toliver, L.A.	28	119	65	346	12.4	Dupree, Pho.
Meesseman, Was.	34	178	34	396	11.6	Young-Malcol
Young-Malcolm, S.A.	34	151	90	392	11.5	Christmas, 7
Vandersloot, Chi.	34	146	64	388	11.4	Johnson, Inc
Langhorne, Sea.	34	156	66	378	11.1	Henry, Atl.
Quigley, Chi.	32	140	38	354	11.1	dos Santos,
Johnson, Ind.	31	121	66	339	10.9	Dantas, Min
Whalen, Min.	29	121	67	315	10.9	Baugh, Tul.
Loyd, Sea.	34	125	104	364	10.7	Hamby, S.A.
Dolson, Was.	34	148	54	360	10.6	Pierson, Tul
Christmas, Tul.	32	101	104	338	10.6	Swords, N.Y.
Coleman, Ind.	34	127	59	355	10.4	Pondexter, (
Bird, Sea.	27	107	39	278	10.3	J. Thomas, (
Robinson, S.A.	30	105	65	275	9.2	Gatling, Sea
Currie, Pho.	34	104	51	287	8.4	Clark, Sea.
Kizer, Ind.	33			275		Hollingswort
Little, Ct.	34	106			8.2	Little, Ct.
Tokashiki, Sea.	30	98			8.2	Coleman, Inc
J. Thomas, Ct.	34	100	47	278	8.2	Kizer, Ind.
January, Ind.	29	81		236	8.1	Loyd, Sea.
		0.4	F 0	0.00	0 1	
Rodgers, N.Y. Achonwa, Ind.	33 28	84	59 47		8.1	Achonwa, Ind Bishop, Sea

REBOUNDS PER GAME	G	OFF	DEF	TOT	AVO
Paris, Tul.	34	102	215	317	9.3
Charles, N.Y.	34	72	216	288	8.5
Delle Donne, Chi.	31	60	200	260	8.4
Lavender, L.A.	34	68	213	281	8.3
Brunson, Min.	34	87	189	276	8.3
Griner, Pho.	26	43	167	210	8.3
Catchings, Ind.	30	51	162	213	7.3
Moore, Min.	33	62	159	221	6.
de Souza, AtlChi.	34	78	143	221	6.5
Appel, S.A.	29	30	エモラ	187	6.4
Stokes, N.Y.	34	60	159	219	6.4
Bone, Ct.	33	49	159		6.3
Meesseman, Was.	34	60	153	213	6.3
Breland, Chi.	33	70	124	194	5.9
Langhorne, Sea.	34	39	155	194	5.
Bonner, Pho.	33	37	150	187	5.
Dolson, Was.	34	49	143	192	5.6
McCoughtry, Atl.	34	64	116	180	5.3
Dupree, Pho.	33	40	128	168	5.3
Young-Malcolm, S.A.	34		121	170	5.0
Christmas, Tul.	32	72	87	159	5.0
Johnson, Ind.	31	39	114	153	4.9
Henry, Atl.	29	42	93	135	4.
dos Santos, Chi.	31	55	89		4.6
Dantas, MinAtl.	32	42	97	139	4.3
Baugh, Tul.	34	49	91	140	4.1
Hamby, S.A.	31	42	85	127	4.1
Pierson, Tul.	30	35	87		4.1
Swords, N.Y.	34	51	85	136	4.0
Pondexter, Chi.	29	7	103	110	3.8
J. Thomas, Ct.	34	19	108	127	3.
Gatling, Sea.	25	22	71	93	3.
Clark, Sea.	33	13	108	121	3.
Hollingsworth, Sea.	27	21	77	98	3.6
Little, Ct.	34	46	77	123	3.6
Coleman, Ind.	34	33	87	120	3.5
Kizer, Ind.	33	43	73	116	3.5
Loyd, Sea.	34	33	86	119	3.5
Achonwa, Ind.	28	40	57	97	3.5
Bishop, Sea.	26	7	83	90	3.5

SAME	G	AST	AVG
Chi.	34	198	5.8
	27	147	5.4
Α.	30	149	5.0
	29	125	4.3
	34	133	3.9
	28	104	3.7
	34	122	3.6
	33	116	3.5
	34	119	3.5
	34	115	3.4
	29	98	3.4
	33	110	3.3
L.	32		
	34	95	2.8
Atl.	34	94	2.8
SeaMin	1. 36	99	
	34	92	2.7
	34	91	2.7
	34	87	2.6
L.	29	74	2.6
	34	83	2.4
	34	82	2.4
	33	79	2.4
•	31	74	2.4
			2.3
nd.			2.2
			2.2
			2.2
ni.			2.1
			2.0
nd.			2.0
			2.0
			1.9
			1.9
			1.9
			1.9
		62	1.8
		45	1.7
as.	34	58	1.7
	Chi. A. A. Atl. GeaMir D. Augusta Au	Chi. 34 27 A. 30 29 C. 34 C. 28 C. 34 C. 29 C. 34 C. 34 C. 29 C. 34 C. 34 C. 34 C. 34 C. 34 C. 34 C. 39 C. 30 C. 31 C. 32 C. 31 C. 32 C. 32 C. 34 C. 34 C. 35 C. 34 C. 36 C. 36 C. 37 C. 37 C. 38 C. 3	Chi. 34 198 27 147 A. 30 149 A. 30 149 29 125 C. 34 133 C. 38 104 C. 34 122 C. 33 116 C. 34 115 C. 29 98 C. 34 91 C. 34 91 C. 34 92 C. 34 91 C. 34 92 C. 34 91 C. 34 87 C. 34 87 C. 36 62 C. 36 62 C. 36 62 C. 37 66 C. 37 66 C. 38 66 C. 30 57 C. 34 66 C. 35 68 C. 34 68 C. 34 68 C. 34 68 C. 34 68 C. 35 68 C. 34 68 C. 35 68 C. 36 68 C. 36 68 C. 37 68 C. 37 68 C. 38

FIELD GOAL PCT.	FG	FGA	PCT
Griner, Pho.	147	260	.565
Meesseman, Was.	178	320	.556
Langhorne, Sea.	156	286	.545
Ogwumike, L.A.	147	280	.525
Lavender, L.A.	211	402	.525
Dupree, Pho.	192	375	
Bone, Ct.	224		
Fowles, Min.	103	203	
Dolson, Was.	148	299	.495
Kizer, Ind.	112	228	.491
Parker, L.A.	116		.489
Paris, Tul.	104	214	
Lyttle, Atl.	104	219	.475
de Souza, AtlChi.	109		
Prince, N.Y.	136	291	.467
Johnson, Ind.	121	259	
Vandersloot, Chi.	146	315	.463
Whalen, Min.	121	262	
Delle Donne, Chi.	238	517	
Charles, N.Y.	243		
Young-Malcolm, S.A.	151	330	
Brunson, Min.	105	230	.457
Toliver, L.A.	110	265	.449
Pondexter, Chi.	163	371	.439
Pierson, Tul.	152	348	
Quigley, Chi.	140		
Moore, Min.	238		
McCoughtry, Atl.	235	569	
Loyd, Sea.	125	304	.411
Currie, Pho.	104	253	.411
Bentley, Ct.	142	347	.409
Latta, Was.	143		
Little, Ct.	106		
Christmas, Tul.	101		
Hayes, Atl.	115	293	
Robinson, S.A.		269	
Coleman, Ind.	127	331	.384
Bird, Sea.	107		.384
Catchings, Ind.	125	327	.382

131 343 .382

McBride, S.A.

3-PT FIELD GOAL PCT.	3FG 25	3GA 58	PCT .431
January, Ind. Liston, Min.	27		.429
Johnson, Ind.	31		.413
Mitchell, Pho.	44	111	.396
Latta, Was.	79		.389
Christmas, Tul.		83	.386
Toliver, L.A.	43		.384
O'Hea, Sea.		94	.383
Schimmel, Atl.	49		.383
Lucas, Ind.		83	.373
McBride, S.A.	53		.373
Currie, Pho.	28	77	.364
McCoughtry, Atl.	37	102	.363
Hodges, Atl.	27	75	.360
Moore, Min.	69	192	.359
Stricklen, Ct.	51	142	.359
Prince, N.Y.	26	73	.356
Vandersloot, Chi.	32	90	.356
Williams, Tul.	56	162	.346
Little, Ct.	39	113	.345
Hooper, Tul.	38	111	.342
Quigley, Chi.	36	106	.340
Bentley, Ct.	39	116	.336
Coleman, Ind.	42	125	.336
Lacy, L.ACt.		75	.333
Lawson, Was.	26	81	.321
Rodgers, N.Y.	41	128	.320
Hill, Was.	37	116	.319
Delle Donne, Chi.	42	134	.313
Montgomery, SeaMin	33		.308
Bird, Sea.	25	83	.301
J. Thomas, Ct.	31		.298
Hayes, Atl.	31	113	.274
Perkins, S.A.	25	92	.272
Bonner, Pho.	30	118	.254

FREE THROW PCT.	FT		PCT
Delle Donne, Chi.	207		
Dantas, MinAtl.	51		
Latta, Was.	90		
Loyd, Sea.	104		
Robinson, S.A.		72	
Toliver, L.A.	65		
Vandersloot, Chi.	64		.901
Prince, N.Y.	63 67	70	
Lavender, L.A.	67	76	
Whalen, Min.	6/	76	
Rodgers, N.Y.		67	
Perkins, S.A.		83	
Kizer, Ind.	51	58	.879
McBride, S.A.	58	66	.879
Dolson, Was.	54	62	.871
Catchings, Ind.	125	144	.868
Bonner, Pho.	175	202	.866
Ogwumike, L.A.	84	97	.866
Currie, Pho.	51	59	.864
Tokashiki, Sea.	50	58	.862
Moore, Min.	136	159	.855
Williams, Tul.	136	160	.850
Sims, Tul.	122	144	.847
Wright, N.Y.	60	71	.845
Brunson, Min.	54	65	.831
Pondexter, Chi.	84	102	.824
Ajavon, Atl.	60	73	.822
Parker, L.A.	66	81	.815
Pierson, Tul.		78	.808
McCoughtry, Atl.	178	221	.805
Hayes, Atl.	99	123	.805
Johnson, Ind.	66	82	.805
Dupree, Pho.	81	101	.802
Christmas, Tul.	104	133	.782
Griner, Pho.	99	128	.773
Zellous, Ind.	64	83	.771
Ruffin-Pratt, Was.	66	87	.759
Langhorne, Sea.	66	88	.750
Coleman, Ind.	59	79	
Young-Malcolm, S.A.	90	122	.738

2015 WNBA REGULAR SEASON STATISTICS

WNBA INDIVIDUAL STATISTICS LEADERS

STEALS PER GAME	G	STL AVG	BLOCKS PER GAME	G BLK AVG	MINUTES PER GAME	G MIN AVG
Lyttle, Atl.	24	54 2.25	Griner, Pho.	26 105 4.04	Ogwumike, L.A.	23 784 34.1
McCoughtry, Atl.	34	72 2.12	Sanders, Was.	23 48 2.09	Lavender, L.A.	34 1148 33.8
Bentley, Ct.	25	49 1.96	Delle Donne, Chi.	31 64 2.06	Moore, Min.	33 1102 33.4
Catchings, Ind.	30	55 1.83	Stokes, N.Y.	34 67 1.97	Bonner, Pho.	33 1099 33.3
Moore, Min.	33	54 1.64	Meesseman, Was.	34 46 1.35	Delle Donne, Chi.	31 1032 33.3
Williams, Tul.	29	43 1.48	Appel, S.A.	29 38 1.31	Dupree, Pho.	33 1028 31.2
Perkins, S.A.	26	38 1.46	Lavender, L.A.	34 41 1.21	Charles, N.Y.	34 1053 31.0
Ajavon, Atl.	33	47 1.42	Paris, Tul.	34 41 1.21	Toliver, L.A.	28 864 30.9
Bonner, Pho.	33	44 1.33	Breland, Chi.	33 36 1.09	Griner, Pho.	26 799 30.7
Vandersloot, Chi.	34	45 1.32	Dolson, Was.	34 36 1.06	Pondexter, Chi.	29 877 30.2
Coleman, Ind.	34	42 1.24	Tolo, L.A.	28 28 1.00	Whalen, Min.	29 874 30.1
Little, Ct.	34	42 1.24	Peters, Min.	33 30 0.91	Robinson, S.A.	30 902 30.1
Young-Malcolm, S.A.	34	42 1.24	Tokashiki, Sea.	30 27 0.90	McCoughtry, Atl.	34 1021 30.0
J. Thomas, Ct.	34	41 1.21	Henry, Atl.	29 25 0.86	Bentley, Ct.	25 749 30.0
Boyd, N.Y.	30	35 1.17	Bonner, Pho.	33 28 0.85	Hayes, Atl.	28 836 29.9
Johnson, Ind.	31	35 1.13	Alexander, S.A.	29 24 0.83	Vandersloot, Chi.	34 1015 29.8
Brunson, Min.	34	38 1.12	de Souza, AtlChi.	34 28 0.82	Bone, Ct.	33 961 29.1
Langhorne, Sea.	34	37 1.09	Catchings, Ind.	30 24 0.80	Christmas, Tul.	32 919 28.7
McBride, S.A.	27	29 1.07	Moore, Min.	33 26 0.79	Bird, Sea.	27 773 28.6
Delle Donne, Chi.	31	33 1.06	Bishop, Sea.	26 20 0.77	Pierson, Tul.	30 843 28.1
Christmas, Tul.	32	34 1.06	Brunson, Min.	34 26 0.76	Williams, Tul.	29 813 28.0
Hayes, Atl.	28	29 1.04	Parker, Chi.	30 22 0.73	McBride, S.A.	27 756 28.0
January, Ind.	29	30 1.03	Bass, Pho.	33 24 0.73	Brunson, Min.	34 945 27.8
Dupree, Pho.	33	34 1.03	Charles, N.Y.	34 23 0.68	Young-Malcolm, S.A.	34 931 27.4
Mitchell, Pho.	34	35 1.03	Francis, Pho.	34 22 0.65	Perkins, S.A.	26 710 27.3
Pierson, Tul.	30	29 0.97	Swords, N.Y.	34 22 0.65	Latta, Was.	34 927 27.3
Pondexter, Chi.	29	28 0.97	Zahui B., Tul.	31 19 0.61	Meesseman, Was.	34 924 27.2
Hill, Was.	32	30 0.94	dos Santos, Chi.	31 18 0.58	January, Ind.	29 784 27.0
Currie, Pho.	34	31 0.91	Bone, Ct.	33 19 0.58	Little, Ct.	34 918 27.0
Meesseman, Was.	34	31 0.91	Gatling, Sea.	25 14 0.56	J. Thomas, Ct.	34 907 26.7
Bird, Sea.	27	24 0.89	Ouigley, Chi.	32 17 0.53	Catchings, Ind.	30 799 26.6
Cloud, Was.	34	29 0.85	McCoughtry, Atl.	34 18 0.53	Johnson, Ind.	31 811 26.2
Ruffin-Pratt, Was.	32	27 0.84	Vandersloot, Chi.	34 18 0.53	Loyd, Sea.	34 882 25.9
Colson, S.A.	34	28 0.82	Hamson, L.A.	25 13 0.52	Langhorne, Sea.	34 873 25.7
Kiesel, Tul.	34	28 0.82	Williams, Tul.	29 15 0.52	Stokes, N.Y.	34 862 25.4
Wright, N.Y.	34	28 0.82	Achonwa, Ind.	28 14 0.50	Paris, Tul.	34 849 25.0
Toliver, L.A.	28	23 0.82	Jones, Min.	31 15 0.48	Coleman, Ind.	34 842 24.8
Montgomery, SeaMin	36	29 0.81	Dantas, MinAtl.	32 14 0.44	Dolson, Was.	34 841 24.7
Appel, S.A.	29	23 0.79	Howard, Ind.	30 13 0.43	de Souza, AtlChi.	34 821 24.1
==						

WNBA SEASON HIGHS

```
BY INDIVIDUAL
Minutes -- 45, Moore, MIN vs. CT, 7/22 (OT)
Minutes -- 40, (5 times, most recently) Goodrich, SEA vs. SA, 9/13
Field Goals -- 15, Toliver, LA vs. TUL, 7/3
FG Attempts -- 32, Moore, MIN vs. CT, 7/22 (OT)
FG Attempts -- 28, McCoughtry, ATL vs. TUL, 7/7
FG Attempts -- 28, Moore, MIN vs. PHO, 8/30
3-Pt. Field Goals -- 7, Mitchell, PHO at IND, 6/12
3-Pt. Field Goals -- 7, Toliver, LA vs. TUL, 7/3
3-Pt. FG Attempts -- 14, Moore, MIN at CHI, 7/10
Free Throws -- 19, Delle Donne, CHI vs. ATL, 6/24 (OT)
Free Throws -- 18, Williams, TUL at ATL, 7/7
FT Attempts -- 20, Williams, TUL at ATL, 7/7
Off. Rebounds -- 11, Paris, TUL at SA, 6/14
Def. Rebounds -- 14, Paris, TUL at PHO, 8/4 (OT)
Def. Rebounds -- 14, Ogwumike, LA at NY, 6/28
Rebounds -- 19, Ogwumike, LA vs. PHO, 7/5 (OT)
Rebounds -- 19, Paris, TUL at SA, 6/14
Rebounds -- 19, Paris, TUL vs. WAS, 7/21
Assists -- 13, (3 times, most recently) Bird, SEA at SA, 8/8 Steals -- 8, Parker, LA vs. IND, 8/18
Turnovers -- 8, McCoughtry, ATL at CHI, 6/24 (OT)
Turnovers -- 8, Ogwumike, LA at SEA, 7/15
Blocks -- 9, Griner, PHO at MIN, 8/30
Points -- 45, Delle Donne, CHI vs. ATL, 6/24 (OT)
Points -- 43, Toliver, LA vs. TUL, 7/3
```

```
Field Goals -- 43, Chicago, vs. IND, 8/4
Fewest Field Goals -- 15, Seattle, at TUL, 6/9
FG Attempts -- 92, Connecticut, at PHO, 6/19 (2 OT)
FG Attempts -- 84, Tulsa, at SA, 6/14
Fewest FG Attempts -- 43, Seattle, vs. WAS, 8/30
Field Goal Pct. -- .632, Chicago, vs. IND, 8/4
Lowest Field Goal Pct. -- .238, Seattle, at TUL, 6/9
3-Pt. Field Goals -- 13, Atlanta, at PHO, 7/14
3-Pt. FG Attempts -- 28, Connecticut, at ATL, 8/16
3-Pt. FG Pct. -- .786, Atlanta, at CT, 8/23
Free Throws -- 40, Indiana, vs. ATL, 8/7
Fewest Free Throws -- 1, Los Angeles, vs. MIN, 6/16
FT Attempts -- 44, Indiana, vs. ATL, 8/7
Fewest FT Attempts -- 3, Minnesota, at PHO, 8/7
Free Throw Pct. -- 1.000, (13 times, most recently) Seattle, vs. SA,
9/13
Lowest Free Throw Pct. -- .412, Los Angeles, at ATL, 9/9
Off. Rebounds -- 30, Tulsa, at SA, 6/14
Fewest Off. Rebounds -- 1, San Antonio, at CT, 8/4
Fewest Off. Rebounds -- 1, Seattle, at SA, 8/8
Def. Rebounds -- 39, Chicago, at IND, 6/14
Fewest Def. Rebounds -- 12, Washington, at LA, 9/3
Rebounds -- 57, Tulsa, at SA, 6/14
Fewest Rebounds -- 18, Indiana, at SA, 7/21
Fewest Rebounds -- 18, Washington, at LA, 9/3
Assists -- 30, Washington, at SA, 7/31
Fewest Assists -- 6, (3 times, most recently) Chicago, at WAS, 8/23 Personal Fouls -- 31, Tulsa, at IND, 7/15
Personal Fouls -- 31, Indiana, vs. ATL, 8/28
Fewest Personal Fouls -- 8, San Antonio, at MIN, 7/12
Fewest Personal Fouls -- 8, San Antonio, vs. CT, 9/4
Steals -- 18, Connecticut, at ATL, 6/7
Turnovers -- 27, Atlanta, at CT, 6/14
Fewest Turnovers -- 4. Phoenix, at LA, 7/5 (OT)
Blocks -- 14, Los Angeles, at SA, 8/23
Points -- 106, Chicago, vs. IND, 8/4
Points -- 106, Indiana, vs. ATL, 8/7
Fewest Points -- 45, Seattle, at TUL, 6/9
Fewest Points -- 45, San Antonio, vs. NY, 8/19
```

2015 INDIANA FEVER STATISTICS & GAME RECAPS

DAY-BY-DAY RESULTS (End of Regular Season)

INDIANA FEVER									
Date Opponent	Team/Opp	Home	Road T	otal	High Scoring	High Rebounds	High Assists	Opponent Scoring	Atten.
Jun 5 @Chicago	L 72- 95	0-0	0-1	0-1	Coleman-18	Howard-8	January-3	Delle Donne-31	8,123
Jun 6 MINNESOTA	L 69- 78	0-1	0-1	0-2	Coleman-16	Tied with-5	January-3	Whalen-17	9,034
							Coleman-3		
							Clarendon-3		
Jun 9 @New York	L 79- 86	0-1	0-2	0-3	Clarendon-14	Catchings-7	January-5	Charles-21	5,663
Jun 12 PHOENIX	W 77- 74	1-1	0-2	1-3	Catchings-27	Catchings-13	Johnson-2	Mitchell-25	6,987
							Catchings-2		
Jun 14 CHICAGO	L 72- 98	1-2	0-2	1-4	Coleman-16	Johnson-7	Johnson-4	Delle Donne-24	6,433
Jun 16 @Atlanta	W 90- 79	1-2	1-2	2-4	Coleman-18	Catchings-10	Clarendon-7	Lyttle-19	9,814
Jun 19 @New York	W 80- 63	1-2	2-2	3-4	Lucas-23	Catchings-8	Coleman-7	Wright-12	7,815
Jun 20 WASHINGTON	L 75- 87	1-3	2-2	3-5	Kizer-14	Kizer-6	January-7	Latta-24	7,627
		1 4	0 0	2 6	January-14	a 1 0	- 4	D 1 . 00	
Jun 26 CHICAGO	L 77- 83	1-4	2-2 3-2	3-6 4-6	Coleman-16	Coleman-8	January-4	Pondexter-23 Bone-21	6,889
Jun 30 @Connecticut Jul 2 WASHINGTON	W 92- 84 W 73- 50	2-4	3-2	4-6 5-6	Catchings-26 Johnson-16	Catchings-10 Johnson-11	January-7	Ruffin-Pratt-12	5,083
Jul 2 WASHINGTON	W /3- 50	2-4	3-2	5-6	Johnson-16	Johnson-II	Catchings-5	Dolson-12	7,573
Jul 8 SEATTLE	W 88- 65	3-4	3-2	6-6	Kizer-17	Kizer-6	Clarendon-5	Loyd-15	12,189
						Coleman-6			
Jul 10 SAN ANTONIO	W 83- 76	4-4	3-2	7-6	Coleman-25	Larkins-6	January-4	Young-Malcolm-27	6,457
						Coleman-6			
Jul 15 TULSA	W 83- 80	5-4	3-2	8-6	Zellous-16	Howard-11	Clarendon-4	Williams-31	6,435
						Catchings-11			
Jul 17 @Washington	L 50- 68	5-4	3-3	8-7	Coleman-11	Kizer-8	Clarendon-4	Sanders-14 Meesseman-14	7,111
Jul 21 @San Antonio	L 62- 80	5-4	3-4	8-8	Catchings-20	Tied with-3	Zellous-4	Robinson-18	6,846
Jul 28 @Connecticut	W 75- 73(OT)	5-4	4-4	9-8	Zellous-19	Larkins-8	Tied with-2	Bone-14	4,868
						Catchings-8			
Jul 29 NEW YORK	W 84- 72	6-4	4 - 4	10-8	Johnson-19	Johnson-8	January-8	Charles-18	6,807
Aug 2 CONNECTICUT	W 83- 70	7-4	4-4	11-8	Johnson-16	Larkins-13	January-5	Bone-20	6,601
Aug 4 @Chicago	L 82-106	7-4	4-5	11-9	Lucas-14	Catchings-8	Johnson-4	Delle Donne-19	4,979
Aug 7 ATLANTA	W106- 77	8-4	4-5	12-9	Coleman-19	Johnson-7	Coleman-4	McCoughtry-23	7,869
Aug 11 @Washington	W 73- 62	8-4	5-5	13-9	Catchings-20	Johnson-9	January-6	Ruffin-Pratt-17	7,236
Aug 16 @Phoenix	W 75- 63	8-4	6-5	14-9	Kizer-19	Catchings-9	Johnson-5	Griner-12	11,336
							_	Dupree-12	
Aug 18 @Los Angeles	W 79- 68	8-4	7-5	15-9	Catchings-20	Kizer-11	January-3	Parker-25	7,046
Aug 21 @Seattle	W 75- 63	8-4	8-5	16-9	Johnson-16	Kizer-5 Johnson-5	Coleman-4	Loyd-15	5,726
Aug 23 NEW YORK	W 80- 79	9-4	8-5	17-9	Catchings-14	Catchings-7	January-5	Charles-18	7,240
Aug 26 LOS ANGELES	w 80- 79 L 79- 81	9-5	8-5		Johnson-16	Catchings-7	Zellous-5	Dabovic-18	6,822
Aug 28 ATLANTA	L 84- 90	9-6	8-5		Catchings-24	Catchings 10	Catchings-3	Haves-28	7,303
Aug 30 @Tulsa	L 70- 76	9-6	8-6		Catchings 24	Catchings 7	Johnson-6	Sims-30	4,512
Sep 1 CONNECTICUT	W 81- 51	10-6	8-6		Catchings 22	Larkins-8	Catchings-3	Bone-17	5,768
Sep 4 @Minnesota	L 65- 81	10-6	8-7		Coleman-16	Catchings-9	Johnson-3	Fowles-18	9,034
							Clarendon-3		- /
Sep 8 @Washington	L 72- 76(OT)	10-6	8-8	18-14	Clarendon-15	Catchings-7	Zellous-3	Latta-25	5,262
	,						Johnson-3		•
							Catchings-3		
Sep 11 @Atlanta	W 75- 67	10-6	9-8	19-14	Zellous-14	Achonwa-9	Zellous-5	Lyttle-19	5,823
Sep 13 NEW YORK	W 81- 76	11-6	9-8	20-14	Zellous-22	Larkins-8	Zellous-3	Rodgers-15	9,210
							Larkins-3		

2015 INDIANA FEVER STATISTICS & GAME RECAPS

REGULAR SEASON STATISTICS (20-14)

			-FIE	LD GOA	LS-	-3-PO	INT FG		-FREE	THRO	WS-	REB	OUNDS									
PLAYER	G GS	MIN	FG	FG	PCT	FG	FGA	PCT	FT	FTA	PCT	OFF	DEF	TOT	AST	PF	DQ	STL	TO	BLK	PTS	AVG
Catchings	30 30	799		327	.382	18	61	.295	125	144	.868	51	162	213	67	76	0	55	50	24	393	13.1
Johnson	31 27	811	121	259			75	.413	66	82	.805	39	114	153	74	67	2	35	56	5	339	10.9
Coleman	34 34	842	127	331	384	42	125	.336	59	79	.747	33	87	120	54	65	0	42	63	10	355	10.4
Zellous	23 1	511	61	161	379	7	29	.241	64	83	.771	13	42	55	43	68	2	22	27	8	193	8.4
Kizer	33 14	591	112	228	.491	0	2	.000	51	58	.879	43	73	116	13	91	1	19	46	8	275	8.3
January	29 29	784	81	190	.426	25	58	.431	49	58	.845	14	38	52	98	65	0	30	63	6	236	8.1
Achonwa	28 17	484	88	160	.550	0	0		47	63	.746	40	57	97	17	58	0	14	37	14	223	8.0
Clarendon	29 12	602	77	173	.445	13	32	.406	26	34	.765	28	50	78	57	57	0	20	47	0	193	6.7
Lucas	30 0	451	54	145	.372	31	83	.373	31	37	.838	1	24	25	26	42	0	11	19	3	170	5.7
Howard	30 2	343	47	124	.379	0	2	.000	31	43	.721	28	51	79	13	61	0	13	28	13	125	4.2
Larkins	21 3	352	24	59	.407	0	0		26	38	.684	34	54	88	28	34	0	20	15	4	74	3.5
Pohlen	26 1	259	21	52	.404	15	38	.395	6	8	.750	5	17	22	16	23	0	13	11	1	63	2.4
Butler	3 0	23	1	Ē	.200	0	1	.000	0	0		0	2	2	0	1	0	1	1	1	2	0.7
FEVER	34 -	6850	939	2214	.424	182	506	.360	581	727	.799	329	771	1100	506	708	5	295	490	97	2641	77.7
OPPONENTS	34 -	6850	945	2149	.440	153	509	.301	534	683	.782	287	829	1116	536	703	5	264	552	167	2577	75.8
				E HIGH					ERAGE							HIGH	• -	=SET,			IS SEA	,
PLAYER	MIN	REB A	ST ST	то ві	PTS	 MIN	REB	AS	T :	STL	TO	BLK	PI	's	FG	FGA	FT	FT	A F	REB	AST	PTS
Catchings	MIN 38	REB A	ST ST	TO BI	PTS 27	26.6	REB	AS	T .	STL .83	TO 1.7	BLK	P1	's 1	FG 13	FGA 24	FT	FT	A F	16	AST 11	PTS 32
Catchings Johnson	MIN 38 34	REB A 13 11	ST ST 5 5 6 4	TO BI 5 3	PTS 27 19	26.6 26.2	REB 7.1 4.9	AS 2. 2.	T 2 1 4 1	.83	TO 1.7 1.8	BLK 0.80 0.16	P1 13. 10.	's 1 9	FG 13 10	FGA 24 18	FT 17	FT 1	A F 9 0C	16 11C	11 8	PTS 32 20
Catchings Johnson Coleman	MIN 38 34 33	REB A 13 11 8	ST ST 5 5 6 4 7 4	TO BI 5 3 5 1	PTS 27 19 25	26.6 26.2 24.8	7.1 4.9 3.5	2. 2. 1.	T 8 2 1 4 1 6 1	.83 .13	TO 1.7 1.8 1.9	BLK 0.80 0.16 0.29	13. 10. 10.	2 s 1 9 4	FG 13 10 9C	FGA 24 18 16C	FT 17 8	FT 1 C 1	A F 9 0C 2C	16 11C 12	11 8 7C	PTS 32 20 25C
Catchings Johnson Coleman Zellous	MIN 38 34 33	13 11 8 6	ST ST 5 5 6 4 7 4 5 4	TO BI 5 3 5 1 4 2	PTS 27 19 25 22 22	26.6 26.2 24.8 22.2	7.1 4.9 3.5 2.4	2. 2. 1.	T 2 1 4 1 6 1 9 0	.83 .13 .24	TO 1.7 1.8 1.9	BLK 0.80 0.16 0.29 0.35	13. 10. 10. 8.	1 9 4 4	FG 13 10 9C 12	FGA 24 18 16C 20	FT 17 8 8	FT 1 C 1 1	A F 9 0C 2C 9	16 11C 12 7	11 8 7C 6	PTS 32 20 25C 33
Catchings Johnson Coleman Zellous Kizer	MIN 38 34 33 31 32	REB A 13 11 8 6 11	5T 5T 5 5 6 4 7 4 5 4 2 2	TO BI 5 3 5 1 5 1 4 2 3 2	PTS 3 27 19 25 2 22 2 19	26.6 26.2 24.8 22.2 17.9	7.1 4.9 3.5 2.4 3.5	2. 2. 1. 1. 0.	T : 2 1 4 1 6 1 9 0 4 0	.83 .13 .24 .96	TO 1.7 1.8 1.9 1.2	BLK 0.80 0.16 0.29 0.35 0.24	13. 10. 10. 8.	1 9 4 4 3	FG 13 10 9C 12 9	FGA 24 18 16C 20 16C	FT 17 8 8 17	FT 1 1 1 1 C	A F 9 0C 2C 9	16 11C 12 7 11C	11 8 7C 6 2T	PTS 32 20 25C 33 19T
Catchings Johnson Coleman Zellous Kizer January	MIN 38 34 33 31 32 35	REB A 13 11 8 6 11 5	5T 5T 5 5 6 4 7 4 5 4 2 2 8 4	TO BI 5 3 5 1 4 2 3 2 5 2	PTS 3 27 19 25 2 22 2 19 2 16	26.6 26.2 24.8 22.2 17.9 27.0	7.1 4.9 3.5 2.4 3.5	2. 2. 1. 1. 0.	T : 2 1 4 1 6 1 9 0 4 0 4 1	.83 .13 .24 .96 .58	TO 1.7 1.8 1.9 1.2 1.4 2.2	BLK 0.80 0.16 0.29 0.35 0.24 0.21	PI 13. 10. 10. 8. 8.	1 9 4 4 3	FG 13 10 9C 12 9	FGA 24 18 16C 20 16C 18	FT 17 8 8 17 7	FT 1 C 1 1 C 1 1 C 1	A F 9 0C 2C 9 7C 5	16 11C 12 7 11C	11 8 7C 6 2T 10	PTS 32 20 25C 33 19T 23
Catchings Johnson Coleman Zellous Kizer January Achonwa	MIN 38 34 33 31 32 35 32	REB A 13 11 8 6 11 5 9	5T 5T 5 5 6 4 7 4 5 4 2 2 8 4 2 2	TO BI 5 3 5 1 6 2 7 3 2 7 4 2 7 4 2	PTS 3 27 19 25 2 22 2 19 2 16 2 14	26.6 26.2 24.8 22.2 17.9 27.0	7.1 4.9 3.5 2.4 3.5 1.8 3.5	2. 2. 1. 1. 0. 3. 0.	T : 2 1 4 1 6 1 9 0 4 0 4 1 6 0	.83 .13 .24 .96 .58 .03	TO 1.7 1.8 1.9 1.2 1.4 2.2	BLK 0.80 0.16 0.29 0.35 0.24 0.21	13. 10. 10. 8. 8.	1 9 4 4 3 1	FG 13 10 9C 12 9 8 7C	FGA 24 18 16C 20 16C 18 11C	FT 17 8 8 17 7 144 5	FT 1 C 1 1 C 1 C 1 C 1	A F 9 0C 2C 9 7C 5 7C	16 11C 12 7 11C 7	11 8 7C 6 2T 10 2C	PTS 32 20 25C 33 19T 23 14C
Catchings Johnson Coleman Zellous Kizer January Achonwa Clarendon	MIN 38 34 33 31 32 35 32 33	REB A 13 11 8 6 11 5 9 7	ST ST 5 5 6 4 7 4 5 4 2 2 8 4 2 7 3	TO BI 5 3 5 1 4 2 3 2 4 2 4 2 4 0	PTS 3 27 4 19 5 25 6 22 6 19 6 16 7 14 7 17	26.6 26.2 24.8 22.2 17.9 27.0 17.3 20.8	7.1 4.9 3.5 2.4 3.5 1.8 3.5	AS' 2. 2. 1. 1. 0. 3. 0. 2.	T 2 1 4 1 6 1 9 0 4 0 4 1 6 0 0 0	.83 .13 .24 .96 .58 .03 .50	TO 1.7 1.8 1.9 1.2 1.4 2.2 1.3	BLK 0.80 0.16 0.29 0.35 0.24 0.21 0.50	PT 13. 10. 10. 8. 8. 8. 8. 6.	25 1 9 4 4 3 1 0 7	FG 13 10 9C 12 9 8 7C 8C	FGA 24 18 16C 20 16C 18 11C 16C	FT 17 8 8 17 7 144 55	FT 1 C 1 1 C 1 C 1 C 1	A F 9 0C 2C 9 7C 5 7C	7 11C 7 11C 7 9C 7C	11 8 7C 6 2T 10 2C 7C	PTS 32 20 25C 33 19T 23 14C 17C
Catchings Johnson Coleman Zellous Kizer January Achonwa Clarendon Lucas	MIN 38 34 33 31 32 35 32 33 27	REB A 13 11 8 6 11 5 9 7 3	5 5 6 4 7 4 5 4 2 2 8 4 2 2 7 3 3 2	TO BI 5 3 5 1 4 2 3 2 4 2 4 0 4 1	PTS 3 27 19 25 2 22 2 19 2 16 2 14 0 17 2 23	26.6 26.2 24.8 22.2 17.9 27.0 17.3 20.8 15.0	7.1 4.9 3.5 2.4 3.5 1.8 3.5 2.7	AS 221	T : 2 1 4 1 6 1 9 0 4 0 4 1 6 0 0 9 0	.83 .13 .24 .96 .58 .03 .50 .69	TO 1.7 1.8 1.9 1.2 1.4 2.2 1.3 1.6	BLK 0.80 0.16 0.29 0.35 0.24 0.21 0.50 0.00	PT 13. 10. 10. 8. 8. 8. 6. 5.	1 9 4 4 4 3 1 0 7 7 7	FG 13 10 9C 12 9 8 7C 8C 7C	FGA 24 18 16C 20 16C 18 11C 16C 12C	FT 17 8 8 8 17 7 14 5 5 4	FT 1 C 1 1 C 1 C 1 C T	A F 9 0C 2C 9 7C 5 7C 7C 5C	7 11C 7 9C 7C 3T	11 8 7C 6 2T 10 2C 7C 4	PTS 32 20 25C 33 19T 23 14C 17C 23C
Catchings Johnson Coleman Zellous Kizer January Achonwa Clarendon Lucas Howard	MIN 38 34 33 31 32 35 32 37 27	REB A 13 11 8 6 11 5 9 7 3 11	5 5 5 6 4 7 4 5 4 2 2 8 4 2 2 7 3 3 2 2 3	TO BI 5 3 5 1 4 2 3 2 4 2 4 0 4 1 5 2	PTS 3 27 19 25 2 22 2 19 2 16 2 14 0 17 2 23 2 13	26.6 26.2 24.8 22.2 17.9 27.0 17.3 20.8 15.0	7.1 4.9 3.5 2.4 3.5 1.8 3.5 2.7 0.8	AS 2 2 1 1 0 3 0 2 0 0 0	T : 2 1 4 1 1 6 1 9 0 4 0 4 1 6 0 0 0 9 0 4 0	.83 .13 .24 .96 .58 .03 .50 .69	TO 1.7 1.8 1.9 1.2 1.4 2.2 1.3 1.6 0.6	BLK 0.80 0.16 0.29 0.35 0.24 0.21 0.50 0.00 0.10 0.43	PT 13. 10. 10. 8. 8. 8. 6. 5. 4.	1 9 4 4 4 3 1 0 7 7 2 2	FG 13 10 9C 12 9 8 7C 8C 7C	FGA 24 18 16C 20 16C 18 11C 16C 12C 16	FT 17 8 8 17 7 144 5 4 7	FT 1 C 1 C 1 C 1 C T C	A F 9 0C 2C 9 7C 5 7C 7C 5C 8	16 11C 12 7 11C 7 9C 7C 3T 11C	11 8 7C 6 2T 10 2C 7C 4	PTS 32 20 25C 33 19T 23 14C 17C 23C 21
Catchings Johnson Coleman Zellous Kizer January Achonwa Clarendon Lucas Howard Larkins	MIN 38 34 33 31 32 35 32 37 27 27	REB A 13 11 8 6 11 5 9 7 3 11 13	5 5 5 6 4 7 4 5 4 2 2 2 8 4 2 2 7 3 3 2 2 3 3 4 4	TO BI 5 3 5 1 4 2 3 2 4 2 4 0 4 1 5 2 2 2	PTS 3 27 19 25 2 22 2 19 2 16 2 14 0 17 2 23 2 13	26.6 26.2 24.8 22.2 17.9 27.0 17.3 20.8 15.0 11.4 16.8	REB 7.1 4.9 3.5 2.4 3.5 1.8 3.5 2.7 0.8 2.6 4.2	AS 2. 2. 1. 1. 0. 3. 0. 2. 0. 0. 1.	T : 1	.83 .13 .24 .96 .58 .03 .50 .69 .37 .43	TO 1.7 1.8 1.9 1.2 1.4 2.2 1.3 1.6 0.6 0.9	BLK 0.80 0.16 0.29 0.35 0.24 0.21 0.50 0.00 0.10 0.43 0.19	P1 13. 10. 10. 8. 8. 8. 6. 5. 4.	1 9 4 4 4 3 1 0 7 7 2 5 5	FG 13 10 9C 12 9 8 7C 8C 7C	FGA 24 18 16C 20 16C 18 11C 16C 12C 16 11T	FT 17 8 8 17 7 14 5 5 4 7 8	FT 1 C 1 1 C 1 C 1 C T C	A F 9 0C 2C 9 7C 5 7C 7C 5C 8 0	16 11C 12 7 11C 7 9C 7C 3T 11C 22	11 8 7C 6 2T 10 2C 7C 4 3 6	PTS 32 20 25C 33 19T 23 14C 17C 23C 21 17
Catchings Johnson Coleman Zellous Kizer January Achonwa Clarendon Lucas Howard Larkins Pohlen	MIN 38 34 33 31 32 35 32 7 27 29 23	REB A 13 11 8 6 11 5 9 7 3 11 13 4	5 5 5 6 4 7 4 5 4 2 2 2 8 4 2 2 3 3 2 2 3 3 4 3 2 2	TO BI 5 3 5 1 4 2 3 2 4 2 4 0 4 1 5 2 2 2 3 1	PTS 3 27 19 25 2 22 2 19 2 16 2 14 3 17 2 23 2 13 2 10 6	26.6 26.2 24.8 22.2 17.9 27.0 17.3 20.8 15.0 11.4 16.8 9.9	REB 7.1 4.9 3.5 2.4 3.5 1.8 3.5 2.7 0.8 2.6 4.2 0.8	AS: 2 2 1 0 3 0 2 0 0	T : 1	STL . 83 . 13 . 24 . 96 . 58 . 03 . 50 . 69 . 37 . 43 . 95 . 50	TO 1.7 1.8 1.9 1.2 1.4 2.2 1.3 1.6 0.6 0.9 0.7	BLK 0.80 0.16 0.29 0.35 0.24 0.21 0.50 0.00 0.10 0.43 0.19	PT 13. 10. 10. 8. 8. 8. 6. 5. 4. 3. 2.	1 9 4 4 4 3 1 0 7 7 2 2 5 4	FG 13 10 9C 12 9 8 7C 8C 7C 10 8	FGA 24 18 16C 20 16C 18 11C 16C 12C 16 11T 11	FT 17 8 8 17 7 144 5 5 4 4 7 8 4 4	FT 1 C 1 1 C 1 C 1 C 1 C 1 C 1	A F 9 0C 2C 9 7C 5 7C 7C 5 5C 8 0	7 11C 7 9C 7C 3T 11C 22 9	11 8 7C 6 2T 10 2C 7C 4 3 6 4	PTS 32 20 25C 33 19T 23 14C 17C 23C 21 17
Catchings Johnson Coleman Zellous Kizer January Achonwa Clarendon Lucas Howard Larkins Pohlen Butler	MIN 38 34 33 31 32 35 32 37 27 27 29 23 13	REB A 13 11 8 6 11 5 9 7 3 11 13 4 2	5 5 5 6 4 7 4 5 4 2 2 2 8 4 2 2 7 3 3 2 2 3 3 4 4	TO BI 5 3 5 1 4 2 3 2 4 2 4 0 4 1 5 2 2 2	PTS 3 27 19 25 2 22 2 19 2 16 2 14 1 23 2 13 2 10 6 2	26.6 26.2 24.8 22.2 17.9 27.0 17.3 20.8 15.0 11.4 16.8 9.9 7.5	REB 7.1 4.9 3.5 2.4 3.5 1.8 3.5 2.7 0.8 2.6 4.2 0.8 0.7	AS 2 2 1 0 3 0 2 0 0 0 0	T 2 1 4 1 1 6 1 9 0 4 0 4 1 6 0 0 9 0 4 0 3 0 6 0 0 0	STL . 83 . 13 . 24 . 96 . 58 . 03 . 50 . 69 . 37 . 43 . 95 . 50 . 33	TO 1.7 1.8 1.9 1.2 1.4 2.2 1.3 1.6 0.6 0.9 0.7 0.4 0.3	BLK 0.80 0.16 0.29 0.35 0.24 0.21 0.50 0.00 0.10 0.43 0.19	PT 13. 10. 10. 8. 8. 8. 6. 5. 4. 3. 2. 0.	1 9 4 4 4 3 1 0 7 7 2 2 5 4 7	FG 13 10 9C 12 9 8 7C 8C 7C 10 8 5 5	FGA 24 18 16C 20 16C 18 11C 16C 12C 16 11T 11 11	FT 17 8 8 17 7 14 5 5 4 7 8	FT 1 C 1 C 1 C 1 C T C 1	A F 9 0C 2C 9 7C 5 7C 7C 5C 8 0 5	7 11C 7 9C 7C 3T 11C 22 9 8	11 8 7C 6 2T 10 2C 7C 4 3 6 4 5	PTS 32 20 25C 33 19T 23 14C 17C 23C 21 17 17 13
Catchings Johnson Coleman Zellous Kizer January Achonwa Clarendon Lucas Howard Larkins Pohlen	MIN 38 34 33 31 32 35 32 7 27 29 23	REB A 13 11 8 6 11 5 9 7 3 11 13 4 2 42	5 5 5 6 4 7 4 5 4 2 2 2 8 4 2 2 2 3 3 2 2 3 3 4 3 2 2 0 1 1 23 14	TO BI 5 1 5 1 4 2 3 2 4 2 4 0 4 1 5 2 2 2 3 1 1 1	PTS 3 27 19 25 2 22 2 19 2 16 2 14 17 2 23 2 13 2 10 6 2 5 106	26.6 26.2 24.8 22.2 17.9 27.0 17.3 20.8 15.0 11.4 16.8 9.9	REB 7.1 4.9 3.5 2.4 3.5 1.8 3.5 2.7 0.8 2.6 4.2 0.8	AS: 2 2 1 0 3 0 2 0 0	T	STL . 83 . 13 . 24 . 96 . 58 . 03 . 50 . 69 . 37 . 43 . 95 . 50 . 33 . 68	TO 1.7 1.8 1.9 1.2 1.4 2.2 1.3 1.6 0.6 0.9 0.7	BLK 0.80 0.16 0.29 0.35 0.24 0.21 0.50 0.00 0.10 0.43 0.19	PT 13. 10. 10. 8. 8. 8. 6. 5. 4. 3. 2.	1 9 4 4 4 3 1 0 7 7 2 5 4 7 7	FG 13 10 9C 12 9 8 7C 8C 7C 10 8	FGA 24 18 16C 20 16C 18 11C 16C 12C 16 11T 11	FT 17 8 8 17 7 144 5 5 4 4 7 8 4 4	FT 1 C 1 C 1 C 1 C 1 C 1 C 1 C 1 C 4	A F 9 0C 2C 9 7C 5 7C 7C 5 5C 8 0	7 11C 7 9C 7C 3T 11C 22 9	11 8 7C 6 2T 10 2C 7C 4 3 6 4	PTS 32 20 25C 33 19T 23 14C 17C 23C 21 17

RECORD BREAKDOWN

-Behind: 3-10 3-4 0-6 - Tied: 0-1 0-0 0-1

```
INDIANA FEVER / MISCELLANEOUS STATISTICS
          RECORD HOME ROAD OT
Overall 20-14 11- 6 9- 8 1- 1 EASTERN 13- 9 7- 4 6- 5 1- 1
WESTERN 7-5 4-2 3-3
TEAM WINNING & LOSING STREAKS:
                      HOME
     OVERALL
                                                                              ROAD
Win - 2
Long:Win - 6
                                           Win - 2
                                                                              Win - 1
                                           Win - 8
                                                                              Win - 4
                                           Loss- 3
      Loss- 3
                                                                              Loss- 3
Last:Win -09/13 vsNY 81-76 Win -09/13 vsNY 81-76 Win -09/11 @ ATL 75-67 Loss-09/08 @ WAS 72-76 Loss-08/28 vsATL 84-90 Loss-09/08 @ WAS 72-76
        WON LOST
                         OFFENSE VSUPP
70+ 20-10 .500+ 12- 9
70< 0-4 .500< 8- 4
DEFENSE
                                      OFFENSE
                                                            VsOPP
                                                                                    HOME ATTENDANCE
        0 0
                                                                                         17 Games
May
June 4 6
July 6 2
Aug. 7 4
Sep. 3 2
                                                                                   127,244
                                                                                     7,485 Average
                                  70+ 11-13
                                                                                     12,189
                                                                                                   High
                               70< 9- 1
MARGINS 1 2 3 4 5 6 7 8 9 10 11 12 13 14 15 16 17 18 19 20 21 22 23
Won By: 1 1 2 1 1 2 3 3 1 1 2 Lost By: 1 1 3 1 1 1 1 1 2 1
Lost By:
          24 25 26 27 28 29 30 31 32 33 34 35 36 37 38 39 40 41 42 43 44 45 46+
Won By:
                                  1 1
Lost By: 1
                      1

        FG%
        OVERALL
        HOME
        ROAD

        -44%
        9-12
        3-4
        6-8

        45-49%
        6-2
        5-2
        1-0

        50-54%
        4-0
        3-0
        1-0

        55-59%
        1-0
        0-0
        1-0

        +60%
        0-0
        0-0
        0-0
        0-0

At Start Of: OVERALL HOME ROAD
2nd- Ahead: 13-4 8-3 5-1
    -Behind: 5-10 1-3 4-7
- Tied: 2-0 2-0 0-0
3rd- Ahead: 15- 4
-Behind: 4-10
- Tied: 1- 0
                            8- 3
                                       7- 1
- Tied: 1-0 1-0 0-0
4th- Ahead: 17-3 8-2 9-1
```

2015 INDIANA FEVER STATISTICS & GAME RECAPS

SEASON HIGHS (Regular Season)

PLAYER	MINUTES	FIELD GOALS	FREE THROWS		REBOUNDS -	TOTAL	ASSISTS	STEALS	TURNOVERS	BLOCKED SHOTS	POINTS
NATALIE ACHONWA	32C JUN. 6 vs Minn.	7C JUN. 6 vs Minn.	5C(3) SEP. 1 vs Conn.	4C JUN. 12 vs Phoe.	6C SEP. 11 at Atl.	9C SEP. 11 at Atl.	2C(4) SEP. 11 at Atl.	2C(4) SEP. 13 vs N.Y.	4C(2) JUN. 16 at Atl.	2C(3) SEP. 13 vs N.Y.	14C JUN. 6 vs Minn.
BRIANA BUTLER	13 JUN. 5 at Chi.	JUN. 5 at Chi.	0	0	JUN. 6 vs Minn.	JUN. 6 vs Minn.	0	JUN. 5 at Chi.	1 JUN. 6 vs Minn.	JUN. 6 vs Minn.	2 JUN. 5 at Chi.
TAMIKA CATCHINGS	38 SEP. 8 at Wash.	9 (3) AUG. 11 at Wash.	11 AUG. 28 vs Atl.	5 (3) AUG. 4 at Chi.	11 AUG. 30 at Tulsa	13 (2) AUG. 30 at Tulsa	5 JUL. 2 vs Wash.	5 (2) AUG. 26 vs L.A.	5 JUN. 30 at Conn.	3 (3) SEP. 13 vs N.Y.	JUN. 12 vs Phoe.
LAYSHIA CLARENDON	33 SEP. 8 at Wash.	8C AUG. 28 vs Atl.	5T JUL. 15 vs Tulsa	4T JUL. 17 at Wash.	4 (3) JUL. 15 vs Tulsa	7C JUL. 17 at Wash.	7C JUN. 16 at Atl.	3T SEP. 1 vs Conn.	4T(3) AUG. 28 vs Atl.	0	17C AUG. 28 vs Atl.
MARISSA COLEMAN	33 JUN. 19 at N.Y.	9C JUL. 10 vs S.A.	7 AUG. 7 vs Atl.	3 (2) SEP. 8 at Wash.	6 (2) AUG. 16 at Phoe.	8 JUN. 26 vs Chi.	7C JUN. 19 at N.Y.	4 AUG. 21 at Sea.	5T(2) JUL. 17 at Wash.	1 (10) AUG. 30 at Tulsa	25C JUL. 10 vs S.A.
NATASHA HOWARD	27 JUN. 6 vs Minn.	5 SEP. 1 vs Conn.	5 AUG. 4 at Chi.	4 SEP. 4 at Minn.	8C JUL. 15 vs Tulsa	11C JUL. 15 vs Tulsa	2 (2) JUL. 28 at Conn.	3T AUG. 11 at Wash.	5 JUL. 15 vs Tulsa	2 (2) AUG. 11 at Wash.	13 AUG. 4 at Chi.
BRIANN JANUARY	35 (2) AUG. 2 vs Conn.	5 (4) SEP. 13 vs N.Y.	5 (3) JUL. 29 vs N.Y.	2 (4) AUG. 23 vs N.Y.	5 JUN. 19 at N.Y.	5 (2) JUN. 19 at N.Y.	8 JUL. 29 vs N.Y.	4T JUN. 16 at Atl.	5 AUG. 26 vs L.A.	2 JUL. 15 vs Tulsa	16 AUG. 18 at L.A.
SHENISE JOHNSON	34 JUL. 28 at Conn.	8 JUL. 29 vs N.Y.	8C JUN. 30 at Conn.	3 (5) AUG. 18 at L.A.	9C AUG. 11 at Wash.	11C JUL. 2 vs Wash.	6 AUG. 30 at Tulsa	4T(2) JUL. 2 vs Wash.	5C AUG. 28 vs Atl.	1T(5) SEP. 11 at Atl.	19 (2) AUG. 28 vs Atl.
LYNETTA KIZER	32C SEP. 8 at Wash.	8 AUG. 16 at Phoe.	7C JUN. 9 at N.Y.	5T AUG. 18 at L.A.	7T JUL. 17 at Wash.	11C AUG. 18 at L.A.	2T(3) AUG. 21 at Sea.	2 (4) SEP. 8 at Wash.	3 (4) SEP. 11 at Atl.	2C(2) AUG. 7 vs Atl.	19T AUG. 16 at Phoe.
ERLANA LARKINS	29 AUG. 11 at Wash.	4 JUL. 21 at S.A.	6 AUG. 2 vs Conn.	6 AUG. 2 vs Conn.	8 SEP. 1 vs Conn.	13 AUG. 2 vs Conn.	3 (3) SEP. 13 vs N.Y.	4 JUL. 28 at Conn.	2 (3) SEP. 8 at Wash.	2 AUG. 7 vs Atl.	10 AUG. 2 vs Conn.
MAGGIE LUCAS	27 JUN. 14 vs Chi.	7C JUN. 19 at N.Y.	4C(4) SEP. 13 vs N.Y.	1T JUN. 19 at N.Y.	3T JUN. 16 at Atl.	3T JUN. 16 at Atl.	3 (2) AUG. 4 at Chi.	2T(2) AUG. 28 vs Atl.	4C JUN. 14 vs Chi.	1T(3) SEP. 1 vs Conn.	23C JUN. 19 at N.Y.
JEANETTE POHLEN	23 (2) AUG. 4 at Chi.	2 (6) SEP. 11 at Atl.	2 (2) AUG. 7 vs Atl.	1 (5) SEP. 11 at Atl.	3 (2) JUL. 15 vs Tulsa	4 JUN. 26 vs Chi.	3 (2) JUL. 15 vs Tulsa	2 (3) SEP. 11 at Atl.	3 JUN. 5 at Chi.	1 SEP. 11 at Atl.	6 (4) SEP. 11 at Atl.
SHAVONTE ZELLOUS	31 SEP. 11 at Atl.	9 JUL. 28 at Conn.	8 (2) SEP. 13 vs N.Y.	2 (3) SEP. 4 at Minn.	5 AUG. 26 vs L.A.	6 AUG. 26 vs L.A.	5 (2) SEP. 11 at Atl.	4T JUL. 21 at S.A.	4 (2) SEP. 11 at Atl.	2 JUL. 17 at Wash.	22 SEP. 13 vs N.Y.
FEVER High Games	225 (2) SEP. 8 at Wash.	36 JUL. 8 vs Sea.	40 AUG. 7 vs Atl.	19 AUG. 18 at L.A.	31 (2) JUL. 15 vs Tulsa	42 JUL. 15 vs Tulsa		14 AUG. 7 vs Atl.	20 (2) SEP. 11 at Atl.	6 AUG. 30 at Tulsa	106 AUG. 7 vs Atl.
FEVER Low Games	200 (32) SEP. 13 vs N.Y.	18 JUL. 17 at Wash.	6 SEP. 4 at Minn.	3 JUL. 10 vs S.A.	13 JUL. 21 at S.A.	18 JUL. 21 at S.A.	6 JUN. 12 vs Phoe.	2 AUG. 23 vs N.Y.	8 JUL. 2 vs Wash.	0 (2) AUG. 18 at L.A.	50 JUL. 17 at Wash.
OPPONENTS High Games	225 (2) SEP. 8 at Wash.	43 AUG. 4 at Chi.	31 AUG. 28 vs Atl.	15 JUN. 5 at Chi.	39 JUN. 14 vs Chi.	46 JUN. 14 vs Chi.	28 AUG. 4 at Chi.	14 JUN. 5 at Chi.	26 AUG. 7 vs Atl.	13 AUG. 4 at Chi.	106 AUG. 4 at Chi.
OPPONENTS Low Games	200 (32) SEP. 13 vs N.Y.	17 JUL. 2 vs Wash.	5 SEP. 4 at Minn.	2 AUG. 30 at Tulsa	16 JUN. 30 at Conn.	20 AUG. 2 vs Conn.	8 JUL. 2 vs Wash.	JUL. 2 vs Wash.	9 JUL. 17 at Wash.	1 JUN. 19 at N.Y.	50 JUL. 2 vs Wash.

[&]quot;C" indicates a new career-high, "T" a tied career-high.

 $Numbers \ in \ parentheses \ indicate \ the \ number \ of \ games \ in \ which \ a \ player \ or \ team \ has \ reached \ a \ given \ total \ (if \ more \ than \ one).$

2015 TEAM & INDIVIDUAL SUPERLATIVES

TE	A۱	Λ	SI	JP	ER	LAT	IVES	
----	----	---	----	----	----	-----	------	--

TEAIN SUPERLATI	VES			
	INDIANA HIGH	INDIANA LOW	OPPONENT HIGH	OPPONENT LOW
Points, Game	106 vs. Atlanta, 8/7	50 at Washington, 7/17	106 at Chicago, 8/4	50 vs. Washington, 7/2 51 vs. Connecticut, 9/1
Points, 1st Half	55 vs. New York, 8/23	21 vs. Chicago, 6/14	57 at Chicago, 8/4	15 vs. Connecticut, 9/1
Points, 2nd Half	* 59 vs. Atlanta, 8/7	21 at Washington, 7/17	52 vs. Atlanta, 8/28	% 16 vs. Washington, 7/2
Points, 1st Quarter	32 at New York, 6/19	11 at Washington, 8/11	31 at Chicago, 8/4	7 vs. Connecticut, 9/1
Points, 2nd Quarter	33 at Atlanta, 6/16	9 vs. Chicago, 6/14	30 at San Antonio, 7/21	9 vs. Connecticut, 9/1
Points, 3rd Quarter	30 at Seattle, 8/21 30 vs. Atlanta, 8/7	6 at Washington, 7/17	25 vs. Washington, 6/20	6 at Los Angeles, 8/18
	30 vs. Chicago, 6/14			
Points, 4th Quarter	29 vs. Atlanta, 8/7	7 at Connecticut, 7/28	29 vs. Atlanta, 8/28 29 at Connecticut, 6/30	7 vs. Washington, 7/2
Scoring Margin, Game	+30 (81-51) vs. Connecticut, 9/1 +29 (106-77) vs. Atlanta, 8/7	-26 (98-72) vs. Chicago, 6/14	, , , , , , , , , , , , , , , , , , ,	
Scoring Margin, Half	+26 (41-15, 1st) vs. Connecticut, 9/1 +25 (49-24, 2nd) at Los Angeles, 8/18	-32 (53-21, 1st) vs. Chicago, 6/14		
Scoring Margin, Quarter	+21 (30-9, 3rd) at Seattle, 8/21	-18 (27-9, 2nd) vs. Chicago, 6/14		
Field Goals Made	36 vs. Seattle, 7/8	21 at San Antonio, 7/21	43 at Chicago, 8/4	17 vs. Washington, 7/2
Field Goals Att.	81 at Connecticut, OT, 7/28	56 vs. New York, 8/23	78 at Chicago, 6/5	45 at San Antonio, 7/21
		56 at Connecticut, 6/30	3	45 vs. Seattle, 7/8
Field Goal Pct.	.554 (31-56) at Connecticut, 6/30	.315 (23-73) vs. Chicago, 6/14	.632 (43-68) at Chicago, 8/4	.293 (17-58) vs. Washington, 7/2
3-Pt. Field Goals Made	10 at Los Angeles, 8/18 10 at New York, 6/19 10 at Chicago, 8/4	1 vs. Washington, 7/2	10 vs. Washington, 6/20	0 at Phoenix, 8/16
3-Pt. Field Goals Att.	25 vs. Chicago, 6/14	4 vs. Washington, 7/2	22 vs. Washington, 6/20	7 at Chicago, 6/5
3-Pt. Field Goal Pct.	.615 (8-13) at Connecticut, 6/30	.125 (2-16) at Connecticut, OT, 7/28	.500 (5-10) at San Antonio, 7/21	+ .000 (0-13) at Phoenix, 8/16
	(5 _5, 5	(,,,,,,,, _	.500 (5-10) vs. Chicago, 6/14 .500 (5-10) at Chicago, 8/4	.077 (1-13) at Los Angeles, 8/18
Free Throws Made	** 40 vs. Atlanta, 8/7	6 at Minnesota, 9/4	31 vs. Atlanta, 8/28	5 at Minnesota, 9/4
Free Throws Att.	** 44 vs. Atlanta, 8/7	8 at Minnesota, 9/4	36 vs. Atlanta, 8/28	6 at Minnesota, 9/4
Free Throw Pct.	1.000 (15-15) vs. Connecticut, 9/1 1.000 (10-10) at Phoenix, 8/16	.529 (9-17) vs. Minnesota, 6/6	.947 (18-19) vs. New York, 9/13	.600 (9-15) at Seattle, 8/21 .600 (6-10) at Washington, 8/11
Offensive Rebounds	19 at Los Angeles, 8/18	3 vs. San Antonio, 7/10	15 at Chicago, 6/5	2 at Tulsa, 8/30
Defensive Rebounds	31 vs. Tulsa, 7/15 31 vs. Chicago, 6/26	13 at San Antonio, 7/21	39 vs. Chicago, 6/14	16 at Connecticut, 6/30
Total Rebounds	42 vs. Tulsa, 7/15	18 at San Antonio, 7/21	46 vs. Chicago, 6/14	20 vs. Connecticut, 8/2
Rebound Margin	+17 (37-20) vs. Connecticut, 8/2	-19 (27-46) vs. Chicago, 6/14	3 , ,	, ,
Assists	23 at Atlanta, 6/16	6 vs. Phoenix, 6/12	23 at New York, 6/9	8 vs. Washington, 7/2
Steals	14 vs. Atlanta, 8/7	2 vs. New York, 8/23	14 at Chicago, 6/5	2 vs. Washington, 7/2
Turnovers	20 at Atlanta, 9/11 20 at Chicago, 6/5	7 vs. Washington, 7/2	26 vs. Atlanta, 8/7	9 at Washington, 7/17
Blocked Shots	6 at Tulsa, 8/30	0 at Los Angeles, 8/18 0 vs. Washington, 6/20	13 at Chicago, 8/4	1 at New York, 6/19
Personal Fouls	31 vs. Atlanta, 8/28	12 vs. Connecticut, 9/1	31 vs. Tulsa, 7/15	12 at Phoenix, 8/16

OPPONENT HIGH

INDIVIDUAL SUPERLATIVES

INIDIANIA	
INDIANA	HIGH

	INDIA	NA HIGH	OPPOI	NENT HIGH
Points, Game	27	Tamika Catchings vs. Phoenix, 6/12	31	Riquna Williams vs. Tulsa, 7/15 Elena Delle Donne at Chicago, 6/5
			30	Odyssey Simsa at Tulsa, 8/30
Points, Half	20	Marissa Coleman vs. San Antonio (2nd), 7/10	21	Ivory Latta vs. Washington, 6/20
Points, Quarter	14	Maggie Lucas at New York (1st), 6/19	14	Riguna Williams vs. Tulsa (2nd), 7/15
				Leilani Mitchell vs. Phoenix (2nd), 6/12
Field Goals Made	9	Tamika Catchings at Washington, 8/11	11	Elena Delle Donne at Chicago, 6/5
		Shavonte Zellous at Connecticut, OT, 7/28		3,7,1,1
		Marissa Coleman vs. San Antonio, 7/10		
		Tamika Catchings at Connecticut, 6/30		
		Tamika Catchings vs. Phoenix, 6/12		
Field Goals Attempted	18	Tamika Catchings at Washington, 8/11	23	Riguna Williams vs. Tulsa, 7/15
Field Goal Pct. (5 att.)	1.000	Lynetta Kizer (5-5) vs. San Antonio, 7/10	.833	Tanisha Wright (5-6) at New York, 6/19
Field Goal Pct. (10 att.)	.900	Tamika Catchings (9-10) at Connecticut, 6/30	.727	Sancho Lyttle (8-11) at Atlanta, 6/16
3-Pt. Field Goals Made	5	Maggie Lucas at New York, 6/19	++ 7	Leilani Mitchell vs. Phoenix, 6/12
3-Pt. Field Goals Attempted	8	Maggie Lucas at New York, 6/19	10	Leilani Mitchell vs. Phoenix, 6/12
3-Pt. Field Goal Pct. (5 att.)	.800	Marissa Coleman (4-5) vs. Chicago, 6/26	.800	Danielle Adams (4-5) at San Antonio, 7/21
Free Throws Made	11	Tamika Catchings vs. Atlanta, 8/28	14	Tiffany Hayes vs. Atlanta, 8/28
Free Throws Attempted	12	Marissa Coleman vs. Chicago, 6/14	15	Tiffany Hayes vs. Atlanta, 8/28
Free Throw Pct. (5 att.)				
Free Throw Pct. (10 att.)	1.000	Tamika Catchings (11-11) vs. Atlanta, 8/28	1.000	Odyssey Sims (12-12) at Tulsa, 8/30
			1.000	Lindsay Whalen (11-11) vs. Minnesota, 6/6
Offensive Rebounds	6	Erlana Larkins vs. Connecticut, 8/2	9	Jessica Breland at Chicago, 6/5
Defensive Rebounds	9	Shenise Johnson at Washington, 8/11	11	Elena Delle Donne vs. Chicago, 6/26
		Tamika Catchings at Connecticut, 6/30		
Total Rebounds	13	Tamika Catchings at Tulsa, 8/30	14	Sylvia Fowles at Minnesota, 9/4
		Erlana Larkins vs. Connecticut, 8/2		Elena Delle Donne vs. Chicago, 6/26
		Tamika Catchings vs. Phoenix, 6/12		
Assists	8	Briann January vs. New York, 7/29	9	Candace Parker vs. Los Angeles, 8/26
Steals	5	Tamika Catchings vs. Los Angeles, 8/26	+ 8	Candace Parker at Los Angeles, 8/18
		Tamika Catchings at Connecticut, OT, 7/28		
Blocked Shots	3	Tamika Catchings vs. New York, 9/13	5	Elizabeth Williams at Connecticut, OT, 7/28
		Tamika Catchings at Tulsa, 8/30		Courtney Paris vs. Tulsa, 7/15
		Tamika Catchings at Atlanta, 6/16		
Minutes	37:46	Tamika Catchings at Washington, OT, 9/8	38:50	Sancho Lyttle at Atlanta, 6/16

^{*} tied Indiana franchise record | ** NEW Indiana franchise record | + tied franchise record by opponent | ++ NEW franchise record by opponent | % Bankers Life Fieldhouse record by Fever opponent

2015 TOP PERFORMANCES & TENDENCIES

TOP INDIVIDUAL PERFORMANCES (REGULAR SEASON)

POINTS		
Player	Points	Opponent
Tamika Catchings	27	vs. Phoenix, 6/12
Tamika Catchings	26	at Connecticut, 6/30
Marissa Coleman	25	vs. San Antonio, 7/10
Tamika Catchings	24	vs. Atlanta, 8/28
Maggie Lucas	23	at New York, 6/19
Shavonte Zellous	22	vs. New York, 9/13
Tamika Catchings	22	at Tulsa, 8/30
Tamika Catchings	20	at Los Angeles, 8/18
Tamika Catchings	20	at San Antonio, 7/21
Tamika Catchings	20	at Washington, 8/11
Shenise Johnson	18	vs. Atlanta, 8/28
Lynetta Kizer	19	at Phoenix, 8/16
Marissa Coleman	19	vs. Atlanta, 8/7
Shenise Johnson	19	vs. New York, 7/29
Shavonte Zellous	19	at Connecticut, OT, 7/28

REBOUNDS		
Player	Rebounds	Opponent
Tamika Catchings	13	at Tulsa, 8/30
Erlana Larkins	13	vs. Connecticut, 8/2
Tamika Catchings	13	vs. Phoenix, 6/12
Lynetta Kizer	11	at Los Angeles, 8/18
Tamika Catchings	11	vs. Tulsa, 7/15
Natasha Howard	11	vs. Tulsa, 7/15
Shenise Johnson	11	vs. Washington, 7/2
Tamika Catchings	10	vs. Los Angeles, 8/26
Tamika Catchings	10	at Connecticut, 6/30
Tamika Catchings	10	at Atlanta, 6/16
Tamika Catchings	9	at Minnesota, 9/4
Tamika Catchings	9	at Phoenix, 8/16
Shenise Johnson	9	at Washington, 8/11

ASSISTS		
Player	Assists	Opponent
Briann January	8	vs. New York, 7/29
Briann January	7	at Connecticut, 6/30
Marissa Coleman	7	at New York, 6/19
Layshia Clarendon	7	at Atlanta, 6/16
Briann January	6	at Washington, 8/11
Briann January	6	at Atlanta, 6/16

STEALS		
Player	Steals	Opponent
Tamika Catchings	5	vs. Los Angeles, 8/26
Tamika Catchings	5	at Connecticut, OT, 7/28
Marissa Coleman	4	at Seattle, 8/21
Erlana Larkins	4	at Connecticut, OT, 7/28
Shavonte Zellous	4	at San Antonio, 7/21
Shenise Johnson	4	vs. Washington, 7/2
Shenise Johnson	4	at Connecticut, 6/30
Briann January	4	at Atlanta 6/16

Briann January	4	at Atlanta, 6/16
BLOCKED SHOTS Player	Blocks	Opponent
Tamika Catchings Tamika Catchings Tamika Catchings	3 3 3	vs. New York, 9/13 at Tulsa, 8/30 at Atlanta, 6/16

DOUBLE-DOUBLES		
Player	Breakdown	Opponent
Tamika Catchings	22 points, 13 rebounds	at Tulsa, 8/30
Tamika Catchings	10 points, 10 rebounds	vs. Los Angeles, 8/26
Erlana Larkins	10 points, 13 rebounds	vs. Connecticut, 8/2
Tamika Catchings	11 points, 11 rebounds	vs. Tulsa, 7/15
Shenise Johnson	16 points, 11 rebounds	vs. Washington, 7/2
Tamika Catchings	26 points, 10 rebounds	at Connecticut, 6/30
Tamika Catchings	11 points, 10 rebounds	at Atlanta, 6/16
Tamika Catchings	27 points, 13 rebounds	vs. Phoenix, 6/12

STARTING LINEUPS

STARTING EINEUFS	
Lineup	Record
F-Larkins, F-Coleman, C-Kizer, G-Clarendon, G-Jol	hnson 1-0
F-Catchings, F-Coleman, C-Kizer, G-Clarendon, G-	Johnson 1-4
F-Catchings, F-Coleman, C-Kizer, G-January, G-Joh	nnson 4-2
F-Catchings, F-Coleman, C-Larkins, G-January, G-	Johnson 2-0
F-Catchings, F-Coleman, C-Kizer, G-January, G-Cla	rendon 1-2
F-Catchings, F-Coleman, C-Achonwa, G-January,	G-Johnson 10-3
F-Zellous, F-Coleman, C-Achonwa, G-January, G-G	Clarendon 0-1
F-Catchings, F-Coleman, C-Achonwa, G-January,	G-Clarendon 1-1
F-Coleman, F-Howard, C-Achonwa, G-January, G-	Clarendon 0-1
F-Johnson, F-Coleman, C-Howard, G-January, G-F	Pohlen 0-1

INDIANA FEVER TENDENCIES (REGULAR SEASON)

(112002) 111 027 100117			
Fever Record			
Overall			
Home			
Road	9-8	6-5	3-3
Leading at the half	15.4	11.2	4.1
Trailing at the half			
Tied at the half			
	2 0		2 0
Leading after three quarters	17-3	11-3	6-0
Trailing after three quarters			
Tied after three quarters	0-1	0-0	0-1
Leading with 4:00 to play			
Trailing with 4:00 to play Tied with 4:00 to play			
Tied with 4.00 to play	2 0	2 0	0 0
In single overtime	1-1	1-1	0-0
In double overtime			
Shooting 50% or better			
Shooting below 50%			
Shooting 40% or better			
Shooting below 40%	2-8	1-6	1-2
Opponent shooting 50% or better	1-5	1-3	0-2
Opponent shooting below 50%			
Opponent shooting 40% or better			
Opponent shooting below 40%			
Shoot higher FG% than opponent			
Shoot lower FG% than opponent			
FG% is even	0-0	0-0	0-0
Shooting more FG attempts	10-0	6-4	1-1
Shooting fewer FG attempts			
FG attempts are even			
·			
Shooting more FT attempts			
Shooting fewer FT attempts			
FT attempts are even	0-0	0-0	0-0
Outrebounding opponent	11 2	0 1	2.2
Outrebounded by opponent			
Rebounding is even			
5			
More turnovers than opponent			
Fewer turnovers than opponent			
Turnovers are even	1-0	0-0	1-0
More fouls than opponent	7 10	2 7	12
Fewer fouls than opponent			
Fouls are even			
Zero Fever players foul out			
1+ Fever players foul out	2-2	1-1	1-1
Score more points in the paint Score fewer points in the paint			
Points in the paint are even			
Tomas in the paint are even	2-0	2-0	0-0
Score more fast break points	14-6	9-4	5-2
Score fewer fast break points			
Fast break points are even	0-1	0-0	0-1
Score more second-chance points			
Score fewer second-chance points			
Second-chance points are even	1-2	1-2	0-0
Score more points off turnovers	13-6	8-4	5-2
Score fewer points off turnovers			
Points off turnovers are even			
Scoring more bench points			
Scoring fewer bench points			
Bench scoring is even	U-0	0-0	0-0

Fever Record	. Overall	Fast	Wes
Games decided by three or less			
Games decided by five or less			
Games decided by six to nine			
Games decided by 10 or less			
Games decided by 10 or more			
Games decided by 10-19			
Games decided by 20 or more			
Vs. Team with winning record	11-7	9-5	2-2
Vs. Team with .500 record	1-4	0-3	1-1
Vs. Team with losing record	8-3	4-1	4-2
Player scores 30+ points	0-0	0-0	0-0
Player scores 20+ points	7-3	4-1	3-2
Fever scores < 60 points	0-1	0-1	0-0
Fever scores 60+ points			
Fever scores 70+ points			
Fever scores 80+ points			
Fever scores 90+ points	3-0	3-0	0-0
Opp. Player scores 30+ points			
Opp. Player scores 20+ points	7-7	3-7	4-0
Opponent scores < 60 points	2-0	2-0	0-0
Opponent scores 60+ points	18-14	11-10	7-4
Opponent scores 70+ points	11-13	8-7	3-5
Opponent scores 80+ points			
Opponent scores 90+ points	0-4	0-4	0-0
In May	0-0	0-0	0-0
In June	4-6	3-5	1-1
In July	6-2	3-1	3-1
In August			
In September	3-2	3-1	0-1
In day games	2-3	1-1	1-2
In night games (5pm or later)			
In back-to-back games (2nd game)	1-2	1-1	0-1

Fever Top Scorer (includes ties)

Tamika Catchings	9
Marissa Coleman	9
Shenise Johnson	5
Shavonte Zellous	4
Lynetta Kizer	3
Layshia Clarendon	2
Maggie Lucas	2
Briann January	1

Fever Top Rebounder (includes ties)

Tamika Catchings	. 1
Shenise Johnson	7
Erlana Larkins	6
Lynetta Kizer	5
Natasha Howard	
Marissa Coleman	
Natalie Achonwa	
Briann January	
Shavonte Zellous	

Fever Top Assists (includes ties)

Briann January	13
Shenise Johnson	7
Tamika Catchings	6
Layshia Clarendon	6
Marissa Coleman	5
Shavonte Zellous	5
Natasha Howard	1
Lynetta Kizer	1
Friana Larkins	1

FEVER'S LARGEST

Lead: 34 (79-45, 2:46, 4th quarter) vs. Connecticut, 9/1 **Deficit:** 41 (62-21, 7:13, 3rd quarter) vs. Chicago, 6/14

Comeback by Fever: 17 (0:46, 1st quarter, trailed 28-11) at Tulsa, 8/30 (lost, 76-70)

Comeback by Opponent: 12 (9:20, 2nd quarter, led 26-14) vs. Atlanta, 8/28 (lost, 90-84); (5:15, 2nd quarter, led 37-25) vs. Los Angeles, 8/26 (lost, 81-79); (4:14, 1st quarter, led 19-7) vs. Phoenix, 6/12 (won, 77-74)

Margin of Victory: 30 (81-51) vs. Connecticut, 9/1 Margin of Defeat: 26 (98-72) vs. Chicago, 6/14 Home Crowd: 12,189 vs. Seattle, 7/8 Road Crowd: 11,336 at Phoenix, 8/16

2015 FEVER AND OPPONENTS TEAM GAME-BY-GAME STATISTICS

FEVER AND OPPONENTS TEAM GAME-BY-GAME STATISTICS (REGULAR SEASON)

									•				•															
DATE	OPPONENT	FG	FGA	PCT	3P	3PA	PCT	FT	FTA	PCT	OR	DR	тот	AST	PF	ST	то	BS	1Q	2Q	3Q	4Q	1H	2H	ОТ	ОТ	ОТ	FINAL
June 5	at Chicago	36	78	.462	1	7	.143	22	26	.846	15	29	44	22	22	14	13	9	29	22	22	22	51	44				95
	Indiana	26	66	.394	7	20	.350	13	23	.565	11	20	31	14	23	6	20	3	19	19	20	14	38	34				72
June 6	Minnesota	24	62	.387	4	14	.286	26	31	.839	13	27	40	9	18	9	15	4	21	15	20	22	36	42				78
	at Indiana	28	66	.424	4	15	.267	9	17	.529	7	24	31	11	24	8	12	4	14	13	20	22	27	42				69
June 9	at New York	29	59	.492	5	12	.417	23	32	.719	7	20	27	23	18	7	14	7	20	18	24	24	38	48				86
	Indiana	24	64	.375	8	18	.444	23	25	.920	10	23	33	15	23	7	16	2	22	19	13	25	41	38				79
June 12	Phoenix	24	69	.348	9	21	.429	17	21	.810	7	24	31	12	20	10	14	5	14	26	15	19	40	34				74
	at Indiana	29	68	.426	3	7	.429	16	20	.800	13	26	39	6	23	8	16	3	21	22	10	24	43	34				77
June 14	Chicago	38	67	.567	5	10	.500	17	20	.850	7	39	46	19	26	7	17	10	26	27	24	21	53	45				98
	at Indiana	23	73	.315	5	25	.200	21	32	.656	10	17	27	14	21	7	10	2	12	9	30	21	21	51				72
June 16	at Atlanta	31	69	.449	4	14	.286	13	20	.650	10	18	28	18	26	10	17	4	18	17	17	27	35	44				79
	Indiana	30	60	.500	9	19	.474	21	31	.677	10	24	34	23	23	8	19	4	16	33	25	16	49	41				90
June 19	at New York	23	62	.371	4	15	.267	13	16	.813	11	26	37	13	21	5	17	1	12	21	22	8	33	30				63
	Indiana	27	66	.409	10	17	.588	16	19	.842	4	25	29	17	20	7	12	2	32	16	18	14	48	32				80
June 20	Washington	31	60	.517	10	22	.455	15	19	.789	10	26	36	22	19	7	20	3	29	15	25	18	44	43				87
	at Indiana	26	72	.361	5	20	.250	18	20	.900	12	17	29	18	23	10	13	0	21	21	16	17	42	33				75
June 26	Chicago at Indiana	32 25	77 57	.416 .439	5 7	15 14	.333 .500	14 20	17 26	.824 .769	11 6	26 31	37 37	16 13	18 24	10 7	10 18	5 3	22 27	21 25	21 16	19 9	43 52	40 25				83 77
L 20					-																							
June 30	at Connecticut Indiana	33 31	66 56	.500 .554	7 8	18 13	.389 .615	11 22	16 26	.688 .846	5 8	16 19	21 27	20 17	20 17	13 7	12 19	2 1	26 27	18 22	11 25	29 18	44 49	40 43				84 92
July 2	Washington	17	58	.293	3	21	.143	13	15	.867	13	20	33	8	17	2	18	2	20	14	9	7	34	16				50
July 2	at Indiana	29	58	.500	1	4	.250	14	18	.778	8	24	32	10	18	11	8	4	21	17	19	16	38	35				73
July 8	Seattle	19	45	.422	5	17	.294	22	26	.846	4	24	28	12	17	4	23	4	17	18	20	10	35	30				65
,	at Indiana	36	72	.500	7	21	.333	9	11	.818	13	17	30	18	27	9	11	4	26	27	20	15	53	35				88
July 10	San Antonio	28	66	.424	1	9	.111	19	26	.731	10	26	36	11	17	7	14	4	20	18	14	24	38	38				76
	at Indiana	31	61	.508	2	8	.250	19	25	.760	3	25	28	12	23	8	10	5	26	12	22	23	38	45				83
July 15	Tulsa	30	75	.400	6	21	.286	14	22	.636	14	26	40	14	31	8	12	6	22	23	15	20	45	35				80
	at Indiana	28	61	.459	5	15	.333	22	34	.647	11	31	42	15	23	8	13	5	30	22	18	13	52	31				83
July 17	at Washington	27	70	.386	3 7	17	.176	11	14 9	.786	12	31	43	21	16	11	9	5	18	16	23 6	11	34	34				68
July 21	Indiana at San Antonio	18 27	57 45	.316 .600	5	18 10	.389 .500	7 21	25	.778 .840	7 5	27 29	34 34	15 18	24 19	6 6	18 24	2 2	15	14 30	20	15 12	29 48	21 32				50 80
July 21	Indiana	21	62	.339	3	8	.375	17	22 22	.773	5	13	18	13	22	1 0	10	2	14	18	20	10	32	30				62
July 28	at Connecticut	28	65	.431	5	20	.250	12	14	.857	7	24	31	19	17	7	19	7	15	19	20	13	34	33	6			73
,	Indiana	33	81	.407	2	16	.125	7	9	.778	13	22	35	14	17	13	16	3	21	21	18	7	42	25	8			75
July 29	New York	28	58	.483	2	9	.222	14	18	.778	7	20	27	13	23	8	21	6	21	18	20	13	39	33				72
	at Indiana	30	63	.476	6	19	.319	18	22	.818	10	22	32	16	18	10	17	5	24	16	23	21	40	44				84
August 2	Connecticut	25	55	.455	3	12	.250	17	27	.630	3	17	20	12	28	9	16	4	25	16	16	13	41	29				70
	at Indiana	25	59	.424	5	12	.417	28	30	.933	14	23	37	17	21	7	14	1	14	18	23	28	32	51				83
August 4	at Chicago	43	68	.632	5	10	.500	15	20	.750	7	32	39	28	23	10	15	13	31	26	27	22	57	49				106
A	Indiana	26	75 61	.347 .393	10 7	20	.500	20	25	.800	12	17 22	29	19	17	9 6	14	1	22	18	17	25	40	42				82 77
August 7	Atlanta at Indiana	24 31	68	.393 .456	4	15 14	.467 .286	22 40	26 44	.846 .909	10 10	23	32 33	12 16	30 23	14	26 10	8 5	30 30	10 17	22 30	15 29	40 47	37 59				106
August 11	at Washington	25	57	.439	6	14	.429	6	10	.600	4	22	26	14	17	4	17	8	14	17	13	18	31	31				62
	Indiana	30	70	.429	2	7	.286	11	12	.917	12	25	37	18	19	10	11	2	11	21	20	21	32	41				73
August 16	at Phoenix	23	60	.383	0	13	.000	17	19	.895	7	26	33	14	12	3	11	4	15	14	15	19	29	34				63
	Indiana	31	70	.443	3	15	.200	10	10	1.000	11	26	37	19	20	6	11	4	20	19	24	12	39	36				75
August 18	at Los Angeles	26	57	.456	1	13	.077	15	18	.833	6	23	29	18	21	12	19	7	21	23	6	18	44	24				68
	Indiana	25	68	.368	10	19	.526	19	22	.864	19	22	41	13	17	9	18	0	20	10	24	25	30	49				79
August 21	at Seattle	25	54	.463	4	12	.333	9	15	.600	3	25	28	12	19	3	19	4	22	21	9	11	43	20				63
August 22	Indiana Now York	27	65	.415	5	17 °	.294	16	19	.842	9	18	27	17 10	17	13	11	2	25	12	30	8 17	37	38				75
August 25	New York at Indiana	32 27	68 56	.471 .482	2 7	8 15	.250 .467	13 19	18 24	.722 .792	10 7	22 25	32 32	19 17	21 17	8 2	10 15	5 1	20 28	26 27	16 10	17 15	46 55	33 25				79 80
August 26	Los Angeles	28	63	.444	8	21	.381	17	24	.708	9	21	30	20	19	10	10	3	21	18	23	19	39	42				81
/ tugust 20	at Indiana	30	63	.476	5	16	.313	14	19	.737	9	23	32	16	21	7	15	1	25	18	18	18	43	36				79
August 28	Atlanta	28	63	.444	3	14	.214	31	36	.861	9	21	30	9	28	11	15	2	14	24	23	29	38	52				90
	at Indiana	27	59	.458	7	17	.412	23	25	.920	5	19	24	10	31	9	19	1	24	17	26	17	41	43				84
August 30	at Tulsa	26	58	.448	7	17	.412	17	19	.895	2	25	27	14	22	3	14	6	28	10	19	19	38	38				76
	Indiana	27	70	.386	5	9	.556	11	14	.786	10	24	34	12	22	8	16	6	15	21		13	36	34				70
Sept. 1	Connecticut	21	63	.333	3	17	.176	6	9	.667	7	19	26	13	17	8	17	3	7	8	17	19	15	36				51
Cont 4	at Indiana	31	65	.477	4	10	.400	15	15	1.000	9	30	39	12	12	10	15	2	17	24	23	17	41	40				81
Sept. 4	at Minnesota Indiana	34 28	64 69	.531 .406	8 3	18 12	.444 .250	5 6	6 8	.833 .750	10 12	26 17	36 29	18 11	15 14	5 7	17 11	3 3	22 20	19 12	19 14	21 19	41 32	40 33				81 65
Sept. 8	at Washington	27	64	.422	5	21	.238	17	23	.739	9	27	36	13	23	9	23	4	17	21		15	38	28	10			76
Jept. 0	Indiana	26	71	.366	2	9	.222	18	21	.857	11	23	34	14	28	11	18	4	16	19	21		35	31	6			72
Sept. 11	at Atlanta	26	71	.366	3	12	.250	12	16	.750	12	22	34	13	18	10	19	3	23	12	16	16	35	32				67
	Indiana	29	62	.468	4	16	.250	13	20	.650	10	24	34	20	20	12	20	4	17	21	15	22	38	37				75
Sept. 13	New York	27	72	.375	4	20	.200	18	19	.947	11	28	39	17	25	8	15	2	13	20		16	33	43				76
	at Indiana	24	61	.393	7	21	.333	26	30	.867	8	25	33	14	16	11	14	5	13	18	26	24	31	50				81

GAME 1 – CHICAGO 95, INDIANA 72 June 5, 2015 – Allstate Arena

ROSEMONT, III. - Elena Delle Donne scored 31 points and the Chicago Sky beat the Indiana Fever 95-72 to win their fourth consecutive WNBA opener.

The Sky raised their Eastern Conference championship banner prior to the tip, took a double digit lead 5 minutes into the game and led by 13 at intermission, 51-38. Chicago outscored Indiana 22-14 in the final 10 minutes.

Delle Donne was 11 of 20 from the field, 9 of 10 from the free throw line and had eight rebounds, four blocks and three steals.

Courtney Vandersloot added 13 points for Chicago, which got points from every player on its roster and shot 36 of 78 from the field (46.2 percent).

Marissa Coleman scored 18 points to lead Indiana and Natalie Achonwa added 10. The Fever shot just 26 of 66 from the field (39.4 percent). They hit 7 of 20 3-points, but committed 20 turnovers.

	2015 Alistate Arena, Ro cials: #35 Billy Smith, i			h, #5	5 Eric	Brew	ton										INAL	
																e of G tenda		
	ITOR: Indiana Fever (I PLAYER	0-1)	MIN	FG	FGA	3P	зра.	FT	FTA	OR	DR	TOT	A	PF	ST	то	BS	PTS
42	Shenise Johnson	F	24:05	4	12	- 1	4	0	0	3	0	3	- 4	3	-1	2	0	
25	Mariasa Coleman	F	29:26	7	13	3	7	1	1	0	- 1	1	1	2	. 4	5	0	18
33	Natasha Howard	C	15:40	1	6	n	0	2	- 5	3	5	8	11	4	1	2	1	- 14
32	Jeanette Pohlen	G	16:23	0	2	0	1	0	0	0	0	0	0	1	7	3	0	
20	Briann January	G	26:00	3	6	3	4	0	0	1	1	2	3	2	1	2	1	9
5	Layshia Clarendon		18:38	3	7	0	1	3	4	1	3	4	1	2	0	2	0	9
12	Lyneits Kizer		14:47	2	5	0	0	2	3	4	1	2	2	3	0	2	0	Ē
В	Maggie Lucas		11:50	0	3	0	2	1	2	0	o	0	1	1	0	0	1	- 4
14	Briana Butler		13:22	1	3	0	1	0	0	D	0	0	0	0	- 10	0	Ò	1 2
11	Natalie Achonya		15:17	4	5	0	0	2	3	1	5	6	2	2	0	1	0	10
2	Erlana Larkins		14:33	- 1	- 4	0	0	2	5	1	4	5	2	3	0	1	0	1 4
24	Tamika Catchings		DND - R	ight !	(nee		- 2			-					-		-	
	TOTALS:			26	66	7	20	13	23	11	20	31	14	23	6	20	3	72
	PERCENTAGES:			3	9.4%	35	.0%	56	3.5%	13	MR	EB: 9			TOT	10: 20	(29	PTS
нон	ME: CHICAGO SKY (1	-0)																
	PLAYER		MIN	FG	FGA	3P	3PA	FT	FTA	OR	DR	TOT	A	PF	ST	TO	BS	PTS
1	Tamera Young	F	28:37	2	7	0	0	5	6	1	3	4	2	3	4	2	2	
11	Elena Delle Donne	F	33:04	11	20	0	3	9	10	3	5	8	1	3	3	1	4	31
45	Sasha Goodlett	C	17:58	2	2	0	0	0	0	D	1	1	0	1	0	0	0	1.0
23	Capple Pondexter	G	24:16	.4	12	0	1	0	0	0	3	3	4	1	2	1.1	0	8
22	Courtney Vandersloot	G	24:07	3	7	1	2	6	6	D	5	5	4	3	2	11	0	13
51	Jessica Breland		19:33	3	7	0	D	0	0	9	4	13	4	0	0	0	1	
21	Jamierra Faulkner		11:17	1	4	0	0	2	2	0	2	2	1	2	0	2	0	14
14	Allie Quigley		18:29	2	9	0	-1	0	0	1	0	1	5	- 4	- 1	2	1	
32	Cheyenne Parker		11:30	4	5	0	0	0	0	0	4	4	0	2	1	2	0	. 8
25	Victoria Macaulay		3:43	1	2	D	0	0	0	0	0	0	0	2	- 1	.0	1	- 2
8	Clarissa Dos Santos		3:43	1	1	0	0	0	0	1	2	3	1	0	0	0	0	12
44	Betnijah Laney		3:43	2	2	0	0	0	2	0	0	0	0	- 1	0	0	0	- 4
	TOTALS:			36	78	1	7	22	26	15	29	44	22	22	14	11	9	95
	PERCENTAGES:			4	8.2%	14	.3%	84	1.6%	T	N RE	B: 12			TOT	TO: 1	3 (6	PTS
SCO	ORE BY PERIODS	1	2 19 2	3	4	FINA	L 2											
SK		29	22 2	2 2	2	8	5											
Tec	hnical Fouls - Defensive Fever (1): 4:54 3rd SKY: NONE	The	ee Seco	nd														
Pts. 2nd FB	in the Pt. Fever 32 (16 Chance Pts. Fever 18 Pts. Fever 9 (3/3), SKY	(7/1 15 (SKY 50 1), SKY 6/7)	(25/4) 12 (4)	15)			Le	ad Ch	Lead langer	5 1	r 4, S	CY 26					
	MO: Largest opening ni	-		e in s	Sky his	story (Prev	6721	n 201	4)								

Copyright (c) 2015 NBA Properties, INC. All Rights Reserved

GAME 2 – MINNESOTA 78, INDIANA 69 June 6, 2015 – Bankers Life Fieldhouse

INDIANAPOLIS - When Shenise Johnson hit a 3-pointer with seven minutes left in the fourth quarter, slicing the Indiana Fever deficit to three, she was feeling good. She wanted the ball. Again and again.

"(Coach Stephanie White) let everybody know: If somebody has it going, let's try to get her shots," Johnson said. "We're all about making each other better, making the extra pass. I just happened to be open and feeling it."

But despite Johnson's heroics, the Fever rally lost its steam. Against the Minnesota Lynx, a favorite to win the WNBA championship in 2015, Johnson's 15 points – including nine in the fourth – weren't enough. Sixteen from Indiana's Marissa Coleman, 14 from Natalie Achonwa and 11 from Briann January weren't enough.

The veteran Lynx departed Bankers Life Fieldhouse with a 78-69 victory. The Fever, dealing with injuries and working to implement a new offense, knew there would be some hard landings in the early going this year. This felt like one of them.

The Fever are 0-2 after back-to-back games against Chicago and the Lynx. But Stephanie White, Indiana's first-year coach, struck an optimistic tone the Saturday night loss. She liked her club's resilience and focused effort after Friday's 95-72 setback at Chicago.

"I'm just really proud of the way this team bounced back," White said. "It's really a 180-degree turnaround from where we were last night."

The Fever reduced their turnovers from 20 against Chicago to 12 against Minnesota. They held Minnesota to 38.7 percent field-goal shooting after Chicago recorded a 46.2 mark. The Fever improved their own shooting to 42.4 percent from 39.4.

But after Johnson's 3 early in the fourth quarter made it a 60-57 game, the Lynx began building their margin again. When Rebekkah Brunson grabbed a deflected ball and scored on a putback, Minnesota took an eight-point lead with only 46.2 seconds remaining.

The Fever played a second consecutive game without veteran forward Tamika Catchings (bruised knee). Veteran center Erlana Larkins has been limited by injuries in the early season. Achonwa, after sitting out last season following knee surgery, is seeing plenty of action as a rookie and capitalizing.

Achonwa, who collected 10 points and six rebounds at Chicago, earned her first WNBA start against Minnesota. She quickly went into what she called "attack mode." $\frac{1}{2} \int_{-\infty}^{\infty} \frac{1}{2} \left(\frac{1}{2} \int_{-\infty}^{\infty} \frac{$

"Given the opportunities I was when they were switching on our screen and rolls, I just looked to square up and go to the rim," said the Notre Dame graduate.

Johnson took over the scoring load in the second half. Indiana trailed by as much as 14 early in the half. Johnson used Indiana's fast-paced offense to her advantage, looked for open shots and hit 6-of-12 from the field, including 2-of-4 from the 3-point arc. She also grabbed five rebounds.

The night began with 3,712 spectators simultaneously lighting a glowstick, which painted a picture-perfect radiance at The Fieldhouse and also broke the Guinness World Record for the most people creating such illumination. The afterglow didn't quite last long enough to produce a Fever victory.

NATIONAL BASKETBALL ASSOCIATION

NATIONAL BASKETBALI 6/6/2015 Bankers Life Fie				s IN								OFFI	CIAL	SCO	RER'S F	REP INAL	
Officials: #19 Tiara Cruse					#46 Ti	im Gr	ene								of G		
VISITOR: Minnesota Lvi	nv (2-C	11												At	tenda	nce: 8	9,034
NO PLAYER	IK (&~	" MIN	FG	FGA	3P	3РА	FT	FTA	OR	DR	тот	Α	PF	ST	то	BS	PTS
23 Maya Moore	F	31:23		12	1	5	7	8	5	5	10	3		3	3	0	16
32 Rebekkah Brunson	Ė	37:22	6	8	ò	ŏ	4	6	4	6	10	ŏ	5	ŏ	2	2	16
34 Damiris Dantas	ċ	22:20	4	5	ŏ	ŏ	ō	ŏ	2	3	5	ŏ	5	2	1	ō	8
33 Seimone Augustus	Ğ	31:39	4	14	1	3	2	2	ī	2	3	ŏ	1	ō	ò	ŏ	11
13 Lindsay Whalen	Ğ	32:49	3	12	ó	ŏ	11	11	ó	4	4	5	3	1	6	ŏ	17
20 Tricia Liston		15:59	1	4	1	4	0	0	0	0	0	0	2	1	0	0	3
14 Devereaux Peters		4:13	0	0	0	0	0	0	0	0	0	0	0	0	1	1	0
21 Reshanda Gray		10:07	1	3	0	0	0	2	0	3	3	0	0	1	0	1	2
0 Jennifer O'Neili		14:08	_ 1	. 4	_ 1	2	2	2	1	4	5	1	2	1	1	0	5
51 Anna Cruz		NWT - I			Comp	etitior	1										
15 Asjha Jones		DND - F				_											
22 Monica Wright TOTALS:		DND - 8	Straine 24	d Rig 62	nt Car 4	14	26	31	13	27	40	9	18	9	14	4	78
												9		-			
PERCENTAGES:			38	3.7%	28	3.6%	8	3.9%	1	M RE	EB: 9		•	TOT 1	O: 15	(14	PTS)
HOME: INDIANA FEVER	₹ (0-2)																
NO PLAYER		MIN		FGA	3P	3PA		FTA	OR		TOT	Α	PF	ST	то		<u>PTS</u>
25 Marissa Coleman	F	29:55	5	10	1	4	5	9	1	2	3	3	2	2	1	1	16
33 Natasha Howard	F	27:18	1	6	0	1	0	2	1	4	5	1	5	1	1	0	2
11 Natalie Achonwa	C	31:52	7	11	0	0	0	0	2	3	5	1	1	0	2	1	14
5 Layshia Clarendon	G	26:17	2	6	1	2	0	0	0	3	3	3	4	0	2	0	.5
20 Briann January	G	29:21	4	11	0	2	3	4	2	3	5	3	4	3	1	1	11
42 Shenise Johnson		24:54	6	12	2	4	1	2	1	4	5	0	5	0	2	0	15
12 Lynetta Kizer		6:51	2	5	ō	1	Ó	0	Ó	Ó	Ó	Ó	Ō	1	2	Ó	4
8 Maggie Lucas		3:56	0	1	0	1	0	0	0	1	1	0	2	0	0	0	0
32 Jeanette Pohlen		3:27	0	0	0	0	0	0	0	0	0	0	0	0	0	0	0
2 Erlana Larkins		8:36	1	2	0	0	0	0	0	2	2	0	0	1	0	0	2
14 Briana Butler		7:33	0	2	0	0	0	0	0	2	2	0	1	0	1	1	0
24 Tamika Catchings		DND - F	Right ⊦	(nee													
TOTALS:			28	66	4	15	9	17	7	24	31	11	24	8	12	4	69
PERCENTAGES:			4:	2.4%	26	3.7%	5	2.9%	1	M RE	B: 9			тот	TO: 1	2 (5 F	PTS)
SCORE BY PERIODS	1	2	3	4	FINA	VL.											
Lynx	21			2		78											
FEVER	14	13 2	20 2	2	6	39											
Technical Fouls - Defensi Lynx: NONE FEVER (1): 3:53 1st	ive Thi	ee Seco	ond														
	0/23).	FEVER	32 (16	3/30)			Bi	ggest	Lead	Lynx	14, F	EVER	4				
Pts. in the Pt. Lynx 20 (1) 2nd Chance Pts. Lynx 20 FB Pts. Lynx 6 (2/4), FE\	(7/12 VER 5), FEVE (2/5)	R 8`(3	/8)			Le	ad Ch mes T	ange	s 1	•						

MEMO: Guinness World Record 3,712 Glowsticks Lit Before Tip

OFFICIAL SCOPED'S DEPORT

GAME 3 - NEW YORK 86, INDIANA 79 June 9, 2015 - Madison Square Garden

NEW YORK - Tina Charles scored 21 points and Essence Carson added 14 to lead the New York Liberty to an 84-74 win over the Indiana Fever. The Liberty (2-1) earned its second straight home win at Madison Square Garden while Indiana fell to 0-3.

Despite a rebounding edge and outscoring the Liberty in three of four quarters, Indiana's 16 turnovers contributed to 24 Liberty points and New York shot 49 percent from the floor to send the Fever to its third straight defeat, matching an identical start in 2014.

"It all comes down to our turnovers." said first-year head coach Stephanie White who received her first technical foul with 1:26 left in the game. "You can't give away free possessions. [New York] took advantage and made it tough on us to come back."

"We had a rough third quarter again," she added. "We came out flat, without any sense of urgency on either end of the court. We had four straight turnovers on offense, and that got us out of sorts on the defensive end."

The Fever led most of the first half and clung to a 41-38 lead at intermission, but New York doubled the Fever in the third quarter, 24-12, beginning with a game-changing 20-4 run out of the locker room.

Indiana closed the gap to 8 on a 3-pointer by Shenise Johnson with 28 seconds left in the third, but the Liberty pushed their lead to 14, 68-54, on a hook shot and three-point play by Charles with 8:33 in the final quarter. Maggie Lucas' 3-pointer with 5:25 remaining narrowed the gap to 6, 71-65, but six straight Liberty points pushed New York ahead by double figures again.

Tanisha Wright added 12 points for New York, and Kiah Stokes pitched in 11.

Indiana's 41 points at the half were a season-high in one half for the Fever, but the 13 points in the third were a season-low for a quarter.

The loss overshadowed a career scoring high of 14 points by Layshia Clarendon and the 2015 debut of three-time Olympic gold medalist and nine-time WNBA All-Star Tamika Catchings. Catchings, the WNBA's active leader in points, rebounds, steals and free throws, scored seven points in the first quarter and finished with 13 points and seven rebounds.

Johnson, Lynetta Kizer and rookie Natalie Achonwa also added 13 points apiece for the Fever who played without veteran center Erlana Larkins (right knee).

NATIONAL	BASKETBALL	ASSOCIATION

OFFICIAL SCORER'S REPORT FINAL BOX

6/9/2015 Madison Square Garden, New York, NY Officials: #24 Tony Dawkins, #39 Michael Price, #57 Donald Hudson

vis	ITOR: Indiana Fever (0-3	1)													At	tenda	nce: t	,663
NO	PLAYER	_	MIN	FG	FGA	3P	3PA	FT	FTA	OR	DR	TOT	A	PF	ST	то	BS	PTS
24	Tamika Catchings	F	21:59	4	9	1	2	4	4	0	7	7	2	3	1	1	1	13
25	Marissa Coleman	F	21:32	1	2	1	2	3	4	1	0	1	2	2	0	2	0	6
11	Natalie Achonwa	С	22:04	5	11	0	0	3	4	3	1	4	0	3	1	4	0	13
5	Layshia Clarendon (G	28:24	5	9	2	3	2	2	1	4	5	2	3	2	1	0	14
20	Briann January	G	19:50	0	6	0	1	0	0	1	2	3	5	3	1	1	0	0
42	Shenise Johnson		23:53	3	7	3	4	4	4	1	2	3	2	0	0	2	0	13
12	Lynetta Kizer		19:30	3	7	0	0	7	7	3	3	6	0	3	0	2	0	13
33	Natasha Howard		15:00	2	5	0	0	0	0	0	1	1	0	4	0	0	1	4
32	Jeanette Pohlen		10:12	0	1	0	1	0	0	0	1	1	0	2	0	0	0	0
14	Briana Butler		1:37	0	0	0	0	0	0	0	0	0	0	0	0	0	0	0
8	Maggie Lucas		15:59	1	7	1	5	0	0	0	2	2	2	0	2	2	0	3
2	Erlana Larkins	[DNP - C	oach'	s Dec	ision												
	TOTALS:			24	64	8	18	23	25	10	23	33	15	23	7	15	2	79
	PERCENTAGES:			37	7.5%	4	4.4%	9	2.0%	1	M RE	B: 8			тот	TO: 16	3 (24 F	PTS)
но	ME: NEW YORK LIBERT	Υ (2-1)															

но	ME: NEW YORK LIBER	tTY ((2-1)															
NO	PLAYER		MIN	FG	FGA	3P	3PA	FT	FTA	OR	DR	TOT	Α.	PF	ST	то	BS	PTS
31	Tina Charles	F	30:09	8	12	0	0	5	7	0	4	4	4	1	3	3	1	21
17	Essence Carson	F	23:40	5	8	3	3	1	1	0	1	1	1	1	1	0	0	14
41	Klah Stokes	С	26:48	4	6	0	0	3	5	2	4	6	1	2	0	0	3	11
15	Brittany Boyd	G	26:25	3	7	0	0	2	2	0	1	1	5	2	0	4	0	8
30	Tanisha Wright	G	21:15	4	6	2	2	2	3	1	2	3	5	2	0	0	0	12
14	Sugar Rodgers		24:39	2	10	0	6	1	2	0	1	1	2	3	2	2	1	5
8	Carolyn Swords		8:59	1	4	0	0	4	4	1	3	4	0	3	1	1	2	6
7	Avery Warley-Talbert		5:29	0	0	0	0	1	2	2	2	4	1	0	0	1	0	1
32	Swin Cash		19:47	2	6	0	1	4	6	1	2	3	3	3	0	1	0	8
2	Candice Wiggins		12:49	0	0	0	0	0	0	0	0	0	1	1	0	0	0	0
9	Rebecca Allen		DND - K	ínee l	njury													
	TOTALS:			29	59	5	12	23	32	7	20	27	23	18	7	12	7	86
	PERCENTAGES:			4	9.2%	41	1.7%	71	.9%	TN	/ REE	3: 13			тот	TO: 14	(16 F	PTS)

SCORE BY PERIODS I IRFRTY

Technical Fouls - Individual Fever (1): White 1:26 4th LIBERTY: NONE

in the Pt. Fever 24 (12/28), LIBERTY 38 (19/32) Chance Pts. Fever 13 (2/5), LIBERTY 11 (4/5) Pts. Fever 11 (3/7), LIBERTY 8 (3/3)

er 6, LIBERTY 14

Copyright (c) 2015 NBA Properties, INC. All Rights Reserved

GAME 4 - INDIANA 77, PHOENIX 74 June 12, 2015 - Bankers Life Fieldhouse

INDIANAPOLIS - It ranked as a memorable night for Stephanie White - and not just because she collected her first victory as a head coach. It was special for White because of the Indiana Fever's full-bore effort. Special because of their perseverance. Notable because of their clutch plays in the waning moments against the defending WNBA champions.

"I'm really proud of how we gutted it out," said White, the Fever's first-year coach, whose team knocked off the Phoenix Mercury, 77-74, and lifted its record to 1-3. "We know it's going to be looseball, tough, scrappy types of plays that are going to win us ball games.

Nobody executed better than Fever star Tamika Catchings, who finished with 27 points and 13 rebounds at Bankers Life Fieldhouse. She scored 12 in the fourth quarter on 4-of-6 shooting from the field and 4-of-5 from the line.

"Was she 25 again?" White said about the 35-year-old veteran. "She looked like she was young. ... She dominated in every aspect of the ball game. She had control of our team. She had control of the ball. She controlled the moment.

"She picked and chose her spots on when to have her foot on the brake and when to have it on the accelerator.

With 5:54 left in the game, Catchings accelerated a little too hard and was called for a personal foul and then a technical foul. Three Phoenix free throws tied the game at 64. White quickly sat Catchings down for about 1 ½ minutes.

Catchings returned, totally locked in. She converted a three-point play with 2:59 left, then added another free throw and a layup.

With 58 seconds remaining, Catchings unleashed a 75-foot pass that hit Natalie Achonwa in stride for a layup, sending the Fever up 73-69. With 23.9 seconds remaining and Indiana's lead at only two, White called a timeout and set up a pick-and-roll play with Briann January handling the ball and Catchings as the screener.

"We wanted Bri to attack," White said, "and we wanted Catch to be the one that (January) was in the pick-and-roll with. We knew in that situation, (Phoenix) would probably have to switch and one of them would get a shot."

It worked to perfection. The Mercury left a lane for January, who drove for a bucket that sent Indiana ahead by four.

The Fever needed it. The Mercury's Leilani Mitchell, who scored 25 points and hit a Fever-opponent record of seven 3-pointers, buried a trey with 7.3 seconds remaining. Mitchell barely missed tying the game at the buzzer with a desperation try from nearly half-court.

For Indiana, Marissa Coleman, with 11 points, was the only player other than Catchings in double-digit scoring. Shavonte Zellous, who returned from Croatia on Thursday night, found enough energy to help the Fever with seven points, three rebounds and three steals in 26 ½ minutes.

NATIONAL BASKETBALL ASSOCIATION

OFFICIAL SCORER'S REPORT FINAL BOX

6/12/2015 Bankers Life Fieldhouse, Indianapolis, IN Officials: #21 Byron Jarrett, #24 Tony Dawkins, #45 Tom Mauer

TOT TO: 16 (16 PTS)

VIS	ITOR: Phoenix Mercu	urv (1-	2)													e of G Itenda		
	PLAYER	., (.	_, MIN	FG I	FGA	3P	3PA	FT	FTA	OR	DR	тот	Α	PF	ST	то	BS	PTS
24	DeWanna Bonner	F	36:39	4	19	1	6	3	3	2	4	6	4	1	2	3	0	12
4	Candice Dupree	F	36:54	7	13	0	0	7	8	1	4	5	2	4	1	3	1	21
8	Mistie Bass	С	10:37	1	2	0	0	0	0	1	1	2	1	1	0	0	0	2
25	Monique Currie	G	28:19	2	8	0	2	4	6	1	2	3	2	5	4	1	1	8
5	Leilani Mitchell	G	31:18	8	14	7	10	2	2	0	1	1	0	3	2	2	0	25
22	Cayla Francis		15:33	1	3	0	1	1	2	1	7	8	0	3	0	3	2	3
12	Alex Harden		9:50	0	3	0	0	0	0	0	0	0	0	2	0	0	1	- (
45	Noelle Quinn		10:09	0	3	0	0	0	0	0	2	2	2	1	0	0	0	
9	Tess Madgen		20:41	1	4	1	2	0	0	1	3	4	1	0	1	0	0	
23	Tiffany Bias		DNP - C	coach'	s Dec	ision												
20	Shameka Christon		DNP - C	coach'	s Dec	Islon												
42	Brittney Griner		NWT - L	.eague	e Sus	pensi	on											
10	Marta Xargay Casademont		NWT - 1															
	TOTALS:			24	69	9	21	17	21	7	24	31	12	20	10	12	5	74
	PERCENTAGES:			34	1.8%	4:	2.9%	8	1.0%	TI	M REI	3: 15			тот :	TO: 14	4 (22 I	PTS

но	ME: INDIANA FEVER (1-3)																
NO	PLAYER		MIN	FG	FGA	3P	3PA	FT	FTA	OR	DR	TOT	Α.	PF	ST	TO	BS	PTS
24	Tamika Catchings	F	29:55	9	17	1	1	8	10	5	8	13	2	3	1	2	0	27
25	Marissa Coleman	F	25:18	4	8	1	1	2	3	1	5	6	0	3	1	1	0	11
11	Natalie Achonwa	С	17:57	3	8	0	0	0	0	4	3	7	0	2	2	3	1	6
5	Layshia Clarendon	G	17:34	1	4	0	0	0	0	1	4	5	0	4	0	1	0	2
20	Briann January	G	27:07	3	8	0	0	2	2	0	1	1	1	1	1	2	0	8
42	Shenise Johnson		15:54	1	5	0	1	0	0	0	0	0	2	0	0	2	0	2
1	Shavonte Zellous		26:23	2	6	0	1	3	4	0	3	3	1	3	3	1	1	7
33	Natasha Howard		13:03	1	4	0	0	0	0	1	1	2	0	1	0	2	1	2
12	Lynetta Kizer		10:30	3	4	0	0	1	1	1	0	1	0	4	0	1	0	7
8	Maggie Lucas		10:26	1	2	1	2	0	0	0	0	0	0	1	0	0	0	3
32	Jeanette Pohlen		5:53	1	2	0	1	0	0	0	1	1	0	1	0	0	0	2
2	Erlana Larkins		DNP - C	oach'	в Dec	ision												
	TOTALS:			29	68	3	7	16	20	13	26	39	6	23	8	15	3	77

42.9%

80.0%

SCORE BY PERIODS 26 22

42.6%

Mercury: NONE FEVER (1): Catchings 5:54 4th in the Pt. Mercury 16 (8/25), FEVER 40 Chance Pts. Mercury 9 (4/12), FEVER • Pts. Mercury 4 (1/3), FEVER 20 (7/11)

PERCENTAGES:

Technical Fouls - Individual

rcury 4, FEVER 12

TM REB: 7

GAME 5 – CHICAGO 98, INDIANA 72 June 14, 2015 – Bankers Life Fieldhouse

INDIANAPOLIS – Missed shots and missed opportunities engulfed the Indiana Fever in the first half. By the time they recovered, it was too late.

The Fever found themselves trying to climb from a 41-point hole. The Chicago Sky went on to capture a 98-72 victory at Bankers Life Fieldhouse. The Fever departed The Fieldhouse knowing things must improve.

Stephanie White, the Fever's first-year coach, left no doubt about it.

"Obviously, very disappointed in how we started the game, really embarrassed at how we started the game," White said. "We had no pride, didn't compete, didn't have any energy. And we let Chicago run over us.

"We have to learn from the way we started this ball game," White added. "There is absolutely no excuse for that. ... There will not be days where we don't compete. We didn't compete."

Indiana fell behind by 20 points halfway through the second quarter. Fell behind by 30 with 1:50 left in the second quarter. Fell behind by 40 after Chicago opened the third quarter on an 8-0 run.

The Fever righted the ship thereafter and outscored Chicago, 51-37, the rest of the way. But the damage was done.

The Fever played the game without three of its inside players. Tamika Catchings sat out because of a one-game league suspension for making contact with a game official in a Friday game. Catchings' backup, Natasha Howard, was out with an injured hand and will likely miss a week. Erlana Larkins has played only sparingly this season with an injured knee.

With Indiana using a small lineup, Chicago scored 46 points in the paint.

"That's part of it," White said about Indiana's lack of size resulting in Chicago's inside dominance. "But I think the other part is our positioning, our attention to detail, our coverages. Our one-on-one contain defense was not good."

Also injured for Indiana was Shavonte Zellous, who sat out the second half with a lower-back problem. The Fever had only eight players available after halftime.

But White made it clear she didn't want her team sulking about injuries or any other difficulties.

"You don't have time to feel sorry for yourself," she said. "You have to fight for your job every single day."

The Sky shot 56.7 percent from the field and outrebounded the Fever, 46-27. Six Sky players scored in double digits, led by Elena Delle Donne with 24. Chicago's starting backcourt of Cappie Pondexter and Courtney Vandersloot combined for 29 points on 11-of-20 shooting.

Marissa Coleman led Indiana with 16 points and added six rebounds.

NATIONAL BASKETBALL ASSOCIATION OFFICIAL SCORER'S REPORT FINAL BOX 6/14/2015 Bankers Life Fieldhouse, Indianapolis, IN Officials: #53 Jeff Smith, #8 Daryl Humphrey, #9 Denise Brooks Time of Game: 2:06 Attendance: 6,433 VISITOR: Chicago Sky (2-2) BS PTS NO PLAYER MIN FG FGA 3P 3PA FT FTA OR DR TOT TO Jessica Breland Elena Delle Donne 2 11 0 10 0 11 0 2 2 4 4 20 24 25:21 Sasha Goodlett 13:44 0 ó Cappie Pondexte 26:44 10 10 Courtney Vanders Tamera Young Cheyenne Parke 21:39 0 0 2 7 3 2 0 3 0 5 0 6 4 5 2 8 2 9 6 000 0 2 0 0 5 3 0 1 2 4 4 000 1 2 0 14:53 13:40 11:47 3 10 0 rra Faulkne 25 Victoria Macaulay 0 no Sa Betnijah Laney 38 67 5 10 17 20 7 39 46 19 26 7 15 PERCENTAGES: 56.7% 50.0% 85.0% TM REB: 7 TOT TO: 17 (16 PTS) HOME: INDIANA FEVER (1-4) MIN NO PLAYER FG FGA 3P 3PA FT FTA OR DR TOT PF ST то BS PTS Shavonte Zellous Marissa Coleman Natalie Achonwa 12:21 26:11 24:56 4 16 11 25 11 12 4 2 2 16 12 0 24:16 25:53 5 10 Lavshia Clarendon 3 Briann January 42 12 32 Shenise Johnson 17:25 2 1 3 6 5 0 3 0 2 2 4 0 7 1057 3 1 0 0 Lynetta Kizer Jeanette Pohlen 18:53 22:55 27:10 5 11 8 Maggie Lucas Tamika Catchings NWT - League Si DND - Left Hand DNP - Coach's Dec Erlana Larkins TOTALS: 73 5 21 32 10 17 27 14 21 7 10 PERCENTAGES TM REB: 13 31.5% 20.0% 65.6% TOT TO: 10 (14 PTS) SCORE BY PERIODS FINAL 98 72 27 27 9 3 24 30 26 12 21 21 Sky FEVER Pts. in the Pt. Sky 46 (23/36), FEVER 24 (12/33) 2nd Chance Pts. Sky 14 (7/8), FEVER 14 (5/11) FB Pts. Sky 11 (3/4), FEVER 6 (2/2) est Lead Sky 41, FEVER 0 1 Changes 0 Lead Chang Times Tied

GAME 6 – INDIANA 90, ATLANTA 79 June 16, 2015 – Philips Arena

ATLANTA – Rebounding from a 26-point home loss on Sunday, the Indiana Fever ran away with a 90-79 afternoon victory over the Atlanta Dream at Philips Arena. The Fever, long known as a defensive stalwart that grinded for points, showed off the new-look transition game heralded by new head coach Stephanie White by blasting the Dream over two quarters then holding off a valiant Dream rally in the fourth.

Indiana scored a season high in points despite playing without injured stars Natasha Howard, Erlana Larkins and Shavonte Zellous. The Fever took control early in the second period and only briefly looked back while recording its third straight road win over the Dream.

After trailing by as many as 29, Atlanta awoke in the final period to rally within 10, 79-69. Free throws by Sancho Lyttle cut the margin to 9, and another pair by Roneeka Hodges trimmed the lead to 7, 84-77, with under two minutes remaining. Under a minute, though, the Fever's Briann January stopped the momentum with a steal and four free throws of her own to preserve the win.

Marissa Coleman paced five Fever players in double figures with 18 points, and was largely credited with containing Dream All-Star Angel McCoughtry on the defensive end. Maggie Lucas matched career highs with 17 points and four 3-point field goals. She and Coleman combined to shoot 7-of-11 from 3-point range.

The Fever made 9-of-18 3-pointers overall and shot 50 percent from the floor. As part of its up-tempo offense, Indiana posted 23 assists on 30-of-60 shooting overall, with January dishing six assists and Layshia Clarendon adding a career-high seven.

"The biggest factor for us was getting back to details and playing with energy," said White. "We needed to bounce back from Sunday. I thought we played well. I was proud of our team, but you're never in control against Atlanta because, the way they play, they make runs and they make big runs."

"We made some of the hustle plays when we needed them, though," she added. "We got some big rebounds and we got up and down the floor well, consistently."

Rookie center Natalie Achonwa shot 5-of-6 from the floor for 12 points. Returning from a league-imposed suspension on Sunday, Tamika Catchings contributed 11 points and Lynetta Kizer had 10 as Indiana posted its first road win.

Sancho Lyttle led Atlanta with a game-high 19 points and Angel McCoughtry netted 15. Rookie Erica Wheeler came off the bench to register a career-best 13 points, and Erika de Souza added 10 as the Dream lost their second straight game.

Trailing 18-16 after the opening quarter, Indiana blitzed the home team with a 33-point second quarter while taking a 49-35 lead into halftime. It was the Fever's highest scoring half of the season and the second-highest scoring quarter in Fever history – a stark contrast to a nine-point second period two days earlier against Chicago.

The Indiana onslaught continued into the third quarter as the Fever scored the first six points, then added another 12-0 run for a 73-44 advantage with 2:03 left in the quarter that was the club's largest lead in two seasons.

	iais. #10 Fatou Cissor	co-St	, GA ephens,	#42	Roy G	ulbey	an, #	46 Tir	n Gre	ene						of G		
	TOR: Indiana Fever (2	2-4)						_					_					
	PLAYER		MIN	FG			3PA		FTA.	OR		TOT_	_A	PF.	ST	TO		PTS
	Tamika Catchings	F	31:34	2	13	1	5	6	8	2	8	10	4	4	1	3	3	1
	Marissa Coleman	F	30:43	6	15	3	4	3	4	3	3	6	0	1	2	1	1	1
	Natalie Achonwa	С	18:05	5	6	0	0	2	2	1	2	3	0	5	0	4	0	1:
	Shenise Johnson	G	23:42	3	4	1	2	2	4	2	3	5	2	4	0	2	0	
20	Briann January	G	28:52	1	3	0	0	5	8	1	1	2	6	3	4	3	0	
12	Lynetta Kizer		18:46	4	4	0	0	2	2	0	3	3	1	1	0	1	0	1
5	Layshia Clarendon		19:28	3	5	0	1	0	1	1	1	2	7	1	0	4	0	
8	Maggie Lucas		25:26	6	10	4	7	1	2	0	3	3	3	4	1	0	0	1
32	Jeanette Pohlen		3:25	0	0	0	0	0	0	0	0	0	0	0	0	0	0	
33	Natasha Howard		DNP - C	cach'	s Dec	ision												
2	Erlana Larkins		DNP - C	cach'	s Dec	ision												
1	Shavonte Zellous		DNP - C	coach'	s Dec	ision												
	TOTALS:			30	60	9	19	21	31	10	24	34	23	23	8	18	4	9
	PERCENTAGES:			50	0.0%	47	7.4%	67	7.7%	т	M REE	3: 11			TOT :	TO: 19	(25	PT9
ION	IE: ATLANTA DREAM	1 (2-4)															
10	IE: ATLANTA DREAM		MIN	FG			3PA		FTA	OR		тот	A	PF	ST	то	BS	
<u>40</u> 35	PLAYER Angel McCoughtry	F	MIN 28:13	5	12	0	1	5	9	3	2	5	4	5	3	1	0	1
NO 35 20	PLAYER Angel McCoughtry Sancho Lyttle	F	MIN 28:13 38:50	5 8	12 11	0	1	5	9	3	2 5	5 5	4	5 5	3 2	1	0	1
NO 35 20 14	PLAYER Angel McCoughtry Sancho Lyttle Erika de Souza	F F C	28:13 38:50 28:52	5 8 5	12 11 9	0	1 0 0	5 3 0	9 5 0	3 0 5	2 5 4	5 5 9	4 0 4	5 5 3	3 2 1	1 1 3	0 0 2	1
10 35 20 14 5	PLAYER Angel McCoughtry Sancho Lyttle Erika de Souza Roneeka Hodges	F F C G	MIN 28:13 38:50 28:52 31:57	5 8 5 3	12 11 9 10	0 0 0 1	1 0 0 4	5 3 0 2	9 5 0 2	3 0 5 1	2 5 4 2	5 5 9 3	4 0 4 3	5 5 3 1	3 2 1 1	1 1 3 2	0 0 2 0	1
10 35 20 14 5	PLAYER Angel McCoughtry Sancho Lyttle Erika de Souza	F F C	28:13 38:50 28:52	5 8 5	12 11 9	0	1 0 0	5 3 0	9 5 0	3 0 5	2 5 4	5 5 9	4 0 4	5 5 3	3 2 1	1 1 3	0 0 2	1
NO 35 20 14 5 10	PLAYER Angel McCoughtry Sancho Lyttle Erika de Souza Roneeka Hodges	F F C G	MIN 28:13 38:50 28:52 31:57	5 8 5 3	12 11 9 10	0 0 0 1	1 0 0 4	5 3 0 2	9 5 0 2	3 0 5 1	2 5 4 2	5 5 9 3	4 0 4 3	5 5 3 1	3 2 1 1	1 1 3 2	0 0 2 0	1 1
NO 35 20 14 5 10 23	PLAYER Angel McCoughtry Sancho Lyttle Erika de Souza Roneeka Hodges Matee Ajavon	F F C G	MIN 28:13 38:50 28:52 31:57 18:15	5 8 5 3	12 11 9 10 5	0 0 0 1	1 0 0 4 0	5 3 0 2 0	9 5 0 2 0	3 0 5 1	2 5 4 2 0	5 5 9 3 0	4 0 4 3 2	5 5 3 1 2	3 2 1 1 2	1 1 3 2 4	0 0 2 0 1	1
NO 35 20 14 5 10 23 3	PLAYER Angel McCoughtry Sancho Lyttle Erika de Souza Roneeka Hodges Matee Ajavon Shoni Schimmel	F F C G	MIN 28:13 38:50 28:52 31:57 18:15 21:41	5 8 5 3 3	12 11 9 10 5	0 0 0 1 0	1 0 0 4 0	5 3 0 2 0	9 5 0 2 0	3 0 5 1 0	2 5 4 2 0	5 5 9 3 0	4 0 4 3 2	5 5 3 1 2	3 2 1 1 2	1 1 3 2 4	0 0 2 0 1	1 1 1
NO 35 20 14 5 10 23 3	PLAYER Angel McCoughtry Sancho Lyttle Erika de Souza Roneeka Hodges Matee Ajavon Shoni Schimmel Erica Wheeler	F F C G	MIN 28:13 38:50 28:52 31:57 18:15 21:41 15:14	5 8 5 3 3 2 5	12 11 9 10 5 6 12	0 0 1 0 2	1 0 0 4 0 5	5 3 0 2 0 1 2	9 5 0 2 0 2 2	3 0 5 1 0	2 5 4 2 0 1	5 5 9 3 0 2	4 0 4 3 2 3 1	5 5 3 1 2 1 3	3 2 1 1 2 1 0	1 1 3 2 4 2	0 0 2 0 1	1 1
10 15 10 14 15 10 13 13 13 12	PLAYER Angel McCoughtry Sancho Lyttle Erika de Souza Roneeka Hodges Matee Ajavon Shoni Schimmel Erica Wheeler Nadia Colhado	F F C G	MIN 28:13 38:50 28:52 31:57 18:15 21:41 15:14 7:08	5 8 5 3 3 2 5 0	12 11 9 10 5 6 12 0	0 0 0 1 0 2 1 0	1 0 0 4 0 5 2	5 3 0 2 0 1 2	9 5 0 2 0 2 2	3 0 5 1 0	2 5 4 2 0 1 1	5 9 3 0 2 1	4 0 4 3 2 3 1	5 5 3 1 2 1 3 2	3 2 1 1 2 1 0	1 1 3 2 4 2 0 1	0 0 2 0 1	1 1
NO 35 20 14 5 10 23 3 31 22	PLAYER Angel McCoughtry Sancho Lyttle Erika de Souza Roneeka Hodges Matee Ajavon Shoni Schimmel Erica Wheeler Nadla Colhado Samantha Logic	F F C G	MIN 28:13 38:50 28:52 31:57 18:15 21:41 15:14 7:08 6:32	5 8 5 3 3 2 5 0	12 11 9 10 5 6 12 0 4	0 0 0 1 0 2 1 0	1 0 0 4 0 5 2 0 2	5 3 0 2 0 1 2 0	9 5 0 2 0 2 2 0	3 0 5 1 0 1 0	2 5 4 2 0 1 1 1	5 5 9 3 0 2 1 1	4 0 4 3 2 3 1 1 0	5 5 3 1 2 1 3 2 3	3 2 1 1 2 1 0 0	1 1 3 2 4 2 0 1 0	0 0 2 0 1 0 0 1	1 1
NO 35 20 14 5 10 23 3 31 22	PLAYER Angel McCoughtry Sancho Lyttle Erika de Souza Roneeka Hodges Matee Ajavon Shoni Schimmel Erica Wheeler Nadia Colhado Samantha Logic DeLisha Milton-Jones	F F C G	MIN 28:13 38:50 28:52 31:57 18:15 21:41 15:14 7:08 6:32	5 8 5 3 3 2 5 0 0 0	12 11 9 10 5 6 12 0 4	0 0 0 1 0 2 1 0 0 0	1 0 0 4 0 5 2 0 2	5 3 0 2 0 1 2 0 0 0	9 5 0 2 0 2 2 0 0	3 0 5 1 0 1 0 0 0	2 5 4 2 0 1 1 1 1	5 5 9 3 0 2 1 1 1 1 28	4 0 4 3 2 3 1 1 0 0	5 5 3 1 2 1 3 2 3 1	3 2 1 1 2 1 0 0 0	1 1 3 2 4 2 0 1 0 3	0 0 2 0 1 0 0 1 0 4	1 1 1
NO 35 20 14 5 10 23 3 3 3 1 22 1	PLAYER Angel McCoughtry Sancho Lyttle Erita de Souza Roneaka Hodges Matee Ajavon Shoni Schimmel Erica Wheeler Nadla Colhado Samantha Logic DeLisha Milton-Jones TOTALS: PERCENTAGES:	F C G G	MIN 28:13 38:50 28:52 31:57 18:15 21:41 15:14 7:08 6:32 3:19	5 8 5 3 3 2 5 0 0 0 31	12 11 9 10 5 6 12 0 4 0 69	0 0 0 1 0 2 1 0 0 0 4	1 0 0 4 0 5 2 0 2 0 14 3.6%	5 3 0 2 0 1 2 0 0 0	9 5 0 2 0 2 2 0 0 0	3 0 5 1 0 1 0 0 0	2 5 4 2 0 1 1 1 1 1	5 5 9 3 0 2 1 1 1 1 28	4 0 4 3 2 3 1 1 0 0	5 5 3 1 2 1 3 2 3 1	3 2 1 1 2 1 0 0 0	1 1 3 2 4 2 0 1 0 3	0 0 2 0 1 0 0 1 0 4	1 1 1
NO 35 20 14 5 10 23 3 3 3 1 22 1	PLAYER Angel McCoughtry Sancho Lyttle Erika de Souza Roneeka Hodges Matee Ajavon Shoni Schimmel Erica Wheeler Nadia Colhado Samantha Logic DeLisha Milton-Jones TOTALS: PERCENTAGES: RE BY PERIODS	F F C G	MIN 28:13 38:50 28:52 31:57 18:15 21:41 15:14 7:08 6:32 3:19	5 8 5 3 2 5 0 0 0 31 4	12 11 9 10 5 6 12 0 4 0	0 0 0 1 0 2 1 0 0 0 4 28	1 0 0 4 0 5 2 0 2 0 14 3.6%	5 3 0 2 0 1 2 0 0 0	9 5 0 2 0 2 2 0 0 0	3 0 5 1 0 1 0 0 0	2 5 4 2 0 1 1 1 1 1	5 5 9 3 0 2 1 1 1 1 28	4 0 4 3 2 3 1 1 0 0	5 5 3 1 2 1 3 2 3 1	3 2 1 1 2 1 0 0 0	1 1 3 2 4 2 0 1 0 3	0 0 2 0 1 0 0 1 0 4	1 1 1
NO 35 20 14 5 10 23 3 3 3 1 22 1	PLAYER Angel McCoughtry Sancho Lyttle Erita de Souza Roneaka Hodges Matee Ajavon Shoni Schimmel Erica Wheeler Nadla Colhado Samantha Logic DoLisha Milton-Jones TOTALS: PERCENTAGES: RE BY PERIODS or	F C G G	MIN 28:13 38:50 28:52 31:57 18:15 21:41 15:14 7:08 6:32 3:19	5 8 5 3 2 5 0 0 0 31 4	12 11 9 10 5 6 12 0 4 0 69 1.9%	0 0 0 1 0 2 1 0 0 0 4 28	1 0 0 4 0 5 2 0 2 0 14 3.6%	5 3 0 2 0 1 2 0 0 0	9 5 0 2 0 2 2 0 0 0	3 0 5 1 0 1 0 0 0	2 5 4 2 0 1 1 1 1 1	5 5 9 3 0 2 1 1 1 1 28	4 0 4 3 2 3 1 1 0 0	5 5 3 1 2 1 3 2 3 1	3 2 1 1 2 1 0 0 0	1 1 3 2 4 2 0 1 0 3	0 0 2 0 1 0 0 1 0 4	1 1 1

GAME 7 – INDIANA 80, NEW YORK 63 June 19, 2015 – Madison Square Garden

NEW YORK – Maggie Lucas scored career highs with 23 points and five 3-pointers to lead the Indiana Fever past the New York Liberty, 80-63, at Madison Square Garden.

Lucas and Marissa Coleman combined for 39 points and seven 3-pointers as Indiana avenged a road loss to the Liberty just 10 days ago at The Garden. Indiana raced to a 22-point lead before half-time and staved off steady pressure from New York in the second half.

Indiana (3-4) won its second road game in three days, winning back-to-back road games by double figures for the first time since its championship season in 2012 – and just the second time in its history. New York (3-3) lost its second straight.

Indiana got 14 points from Maggie Lucas in a furious first period that saw the Fever begin the game on a 14-4 run, and end the period with an 18-3 streak. The Fever led 32-12 after the first period, eclipsing 30 points in a quarter for the third straight game

In the third, the Liberty used a 7-2 run to pull within 10 points, 50-40. New York chipped into the Indiana lead and pulled within 70-63 on a bucket and free throw by Sugar Rodgers with 6:24 remaining in the contest. But the Liberty never scored again and managed just eight points in the final period.

Meanwhile, Indiana responded to Rodgers' three-point play with three consecutive baskets by Lynetta Kizer and Briann January, pushing the Indiana lead to double digits with 3:30 to play.

Indiana's offensive flow produced a 48-point first half and the 32-point first quarter. Since held to a 9-point second quarter last Sunday against Chicago, the Fever has reeled off 10 consecutive periods with at least 15 points. Its three 30-point quarters in the past five days match all that Indiana had last season.

Lucas, a second-year star from Penn State was the beneficiary of Indiana's new free moving offense, finding open looks and firing. "I just try to keep battling," said Lucas. "When my teammates keep finding me, it helps us all be successful. I think Marissa hit me on at least three of them."

Indeed, Coleman also added a career-high seven assists in the win.

"I can't say enough about the toughness of Marissa Coleman," added White. "She's playing well. She had seven assists and six rebounds. She's seeing the floor well and I know she hit Maggie a bunch of times tonight."

Uncharacteristic for Indiana was a "0" in the scoring column for Tamika Catchings. For just the second time in her lengthy All-Star career, the former MVP, 0-of-10 shooting, was held scoreless. Ending a string of 168 consecutive games in the scoring with points, her only other scoreless occurrence was on July 23, 2009.

Indiana played without Natasha Howard and starters Erlana Larkins and Shavonte Zellous, all absent due to injury. The Liberty played without starting guard Epipphany Prince who was competing in the European Championships.

NATIONAL BASKETBALL ASSOCIATION 6/19/2015 Madison Square Garden, New York, NY Officials: #21 Byron Jarrett, #35 Billy Smith, #45 Tom Mauer Time of Game: 2:10

	ITOR: Indiana Fever (3~ PLAYER	٠,	MIN	FG	EGA	3P	3PA	FT	FTA	OR	DR '	тот	Α	PF	ST	то	Be	PTS
		_					JFA.											
24	Tamika Catchings	F	25:46	0	10	0	1	0	0	0	8	8	2	2	0	0	0	.0
25	Marissa Coleman	F	32:53	6	14	2	4	2	2	1	5	6	7	1	3	1	0	16
11	Natalie Achonwa	С	23:10	1	5	0	0	3	4	0	3	3	0	4	0	1	2	5
20	Briann January	G	29:52	4	6	1	1	0	0	0	5	5	1	5	1	4	0	9
42	Shenise Johnson	G	22:13	2	4	1	1	1	2	1	2	3	2	1	2	0	0	6
12	Lynetta Kizer		18:11	4	7	0	0	4	4	1	1	2	0	6	1	2	0	12
8	Maggie Lucas		25:39	7	12	5	8	4	5	1	1	2	2	1	0	0	0	23
5	Layshia Clarendon		21:36	2	7	1	2	2	2	0	0	0	3	0	0	1	0	7
32	Jeanette Pohlen		0:41	1	1	0	0	0	0	0	0	0	0	0	0	0	0	2
14	Briana Butler	- 1	NWT -															
33	Natasha Howard	- 1	NWT - L	eft Ha	and In	iurv												
2	Erlana Larkins		NWT - F	Riaht H	(nee i	niurv												
1	Shavonte Zellous		NWT - L															
	TOTALS:			27	66	10	17	16	19	4	25	29	17	20	7	9	2	80
	PERCENTAGES:			40	.9%	58	3.8%	84	.2%	TN	/ REE	3: 15			тот	TO: 1	2 (7	PTS)

	IOIALO.			21	•		.,,		10	-	20	20	• • •	20	•	•	_	00
	PERCENTAGES:			40	0.9%	58	3.8%	84	1.2%	TI	/ REE	3: 15			тот	TO: 1	12 (7 I	PTS)
но	ME: NEW YORK LIBER	tTY .	(3-3)															
NO	PLAYER		MIN	FG	FGA	3P	3PA	FT	FTA	OR	DR	TOT	Α	PF	ST	TO	BS	PTS
17	Essence Carson	F	23:39	1	6	0	1	0	0	2	3	5	0	0	1	2	0	2
31	Tina Charles	F	28:17	3	13	0	1	0	1	2	6	8	5	2	0	1	0	6
41	Kiah Stokes	С	26:10	2	2	0	0	0	0	2	6	8	1	2	0	1	0	4
15	Brittany Boyd	G	25:52	4	11	1	3	2	2	3	2	5	2	4	2	2	0	11
30	Tanisha Wright	G	23:47	5	6	1	1	1	1	0	2	2	0	5	0	5	1	12
8	Carolyn Swords		12:13	1	2	0	0	3	4	0	1	1	1	3	0	2	0	5
14	Sugar Rodgers		27:43	3	11	1	6	4	4	1	2	3	3	4	0	- 1	0	11
32	Swin Cash		20:07	2	7	1	3	3	4	1	2	3	0	1	1	1	0	8
2	Candice Wiggins		7:57	1	2	0	0	0	0	0	1	1	1	0	1	0	0	2
7	Avery Warley-Talbert		4:15	1	2	0	0	0	0	0	1	1	0	0	0	1	0	2
9	Rebecca Allen		NWT - F	Right I	(nee l	njury												
	TOTALS:			23	62	4	15	13	16	11	26	37	13	21	5	16	1	63
	PERCENTAGES:			37	7.1%	20	3.7%	81	1.3%	7	M RE	B: 3			TOT 1	TO: 17	(24 F	PTS)

SCORE BY PERIODS 1 2 3 4 FINAL Fever 32 16 18 14 80 LIBERTY 12 21 22 8 63

Technical Fouls - Individual Fever (2): January 7:23 1st , Catchings 9:22 3rd LIBERTY (1): Charles 7:23 1st

Technical Fouls - Defensive Three Second Fever (1): 2:23 2nd LIBERTY (1): 1:21 1st

Flagrant Fouls
Fever: NONE
LIBERTY (1): 6:41 1st Charles-FLG1
Pts in the Pt Fever 22 (11/26) LIBERTY (1)

In the Pt. Fever 22 (11/28), LIBERTY 28 (14/28) Chance Pts. Fever 10 (3/6), LIBERTY 9 (4/9) His. Fever 12(3), LIBERTY 4 (2/6) Times Tied 0

MEMO: Johnson selected by New York to replace injured Coleman to shoot free throws.

GAME 8 – WASHINGTON 87, INDIANA 75 June 20, 2015 – Bankers Life Fieldhouse

INDIANAPOLIS – As Indiana Coach Stephanie White analyzed the Fever's defensive inconsistencies, a look at the visitors' shooting statistics amplified her words.

The Washington Mystics opened with 71.4 percent shooting in the first quarter. They cooled some before halftime, but their 51.7 percent marksmanship in the second half proved too much for Indiana to overcome. The Fever stumbled, 87-75, at Bankers Life Fieldhouse.

The Mystics also totaled 51.7 percent (31-of-60) for the game. They were at 45.5 percent (10-of-22) from 3-point range. Ivory Latta led the Mystics with 24 points, hitting 7-of-12 overall and 6-of-8 on 3-pointers.

"I thought we were a step slow early in the ball game and really established a soft tone on the defensive end in that first quarter," White said. "We tried to fight and claw our way back.

"Washington, give them credit. They made every big play. Latta made every big shot. They got every loose ball. They made all the hustle plays, the ones we made last night to come away with a victory in New York."

One night earlier, Indiana (3-5) captured a satisfying 80-63 triumph at New York. The Fever didn't get back to Indianapolis until about noon Saturday. An element of fatigue played into their performance a few hours later.

But Washington, too, came into Saturday night's game after playing Friday night. And the Mystics were still hitting shots in the final minutes, including eight straight points by Latta at the end that locked up the victory.

"We have to find a way to fight through that mentally," White said about fatigue. "We can't be late to our coverages. We can't miss our coverages. We have to be there. We might be a step slow, but we have to get there. And we weren't getting there tonight."

Washington (4-2) hurt the Fever with inside stuff as well as treys. Post players Emma Meesseman and Stefanie Dolson combined for 12-of-18 shooting and 27 points.

"We just really let them drive middle," said Fever veteran Tamika Catchings. "That's not in our defensive plan at all. They got a lot of middle penetrations, which we were trying to figure out."

Added Fever guard Briann January: "We allowed them to gain some momentum and feel comfortable on offense. They hit some big shots and they got rolling."

January and Lynetta Kizer led the Fever with 14 points apiece. But Indiana's shooting, like its defense, looked out of synch at times. The Fever were at 36.1 percent overall (26-of-72) and just 25 percent (5-of-20) from 3-point range.

Still, Indiana made it a six-point game (76-70) when Kizer scored at the 3:30 mark of the fourth quarter. But Indiana had no answer for the Mystics' outside gunning, which resulted in three clinching 3-pointers over the next two minutes.

NATIONAL BASKETBALL ASSOCIATION

OFFICIAL SCORER'S REPORT

6/20/2015 Bankers Life Fieldhouse, Indianapolis, IN Officials: #26 Jonathan Sterling, #38 Lamont Simpson, #49 Kevin Sparrock

									_								
LS:			31	60	10	22	15	19	10	26	36	22	19	7	17	3	87
ughn		DND - C	Concu	ssion													
ırtley		DNP - C			ision												
Thornton		3:47	0	0	0	0	0	0	2	0	2	0	0	0	0	0	0
HIII		14:09	1	6	1	6	1	2	0	0	0	0	1	1	0	0	4
e Herrington		10:18	4	5	0	0	2	4	0	1	1	0	1	0	2	0	10
a Cloud		21:10	3	6	1	2	2	3	1	4	5	4	0	1	3	0	9
lott		21:01	1	3	1	2	0	0	1	1	2	1	1	0	1	1	3
atta	G	29:28	7	12	6	8	4	4	0	1	1	0	2	1	2	0	24
awson	G	31:13	2	8	1	4	3	3	1	8	9	7	5	1	1	0	8
e Dolson	С	23:55	5	7	0	0	2	2	2	5	7	3	4	0	3	2	12
Meesseman	F	30:43	7	11	0	0	1	1	3	4	7	2	3	3	3	0	15
Ruffin-Pratt	F	14:16	1	2	0	0	0	0	0	2	2	5	2	0	2	0	2
		MIN	FG	FGA	3P	3PA	_FT_	FTA.	OR	DR	TOT	A	PF	ST	<u>TO</u>	BS	PTS
Washington M R	ystics	(4-2) MIN	FG	FGA	3P	ЗРА	FT	FTA	OR	DR	тот	Α	PF	ST	то		•
	gton M	gton Mystics	gton Mystics (4-2)												gton Mystics (4-2)	gton Mystics (4-2)	

	IOIALS:			31	60	10	22	15	19	10	26	36	22	19	- /	1/	3	87
	PERCENTAGES:			5	1.7%	45	5.5%	78	3.9%	1	M RE	B: 9			TOT	ΓO: 20	(21	PTS)
	ME: INDIANA FEVER	(3-5)				۵.	004	_						-			-	DT0
NO	PLAYER		MIN	FG	FGA_	3P	3PA	FT.	FTA	OR	DR.	TOT.	A_	PF.	ST	TO	BS	PTS
24	Tamika Catchings	F	19:35	1	8	1	3	2	2	0	5	5	3	3	- 1	3	0	5
25	Marissa Coleman	F	29:00	2	9	0	3	4	4	2	1	3	3	4	2	2	0	8
11	Natalie Achonwa	С	20:12	4	7	0	0	5	7	2	1	3	0	2	0	3	0	13
42	Shenise Johnson	G	28:37	5	8	1	2	0	0	2	2	4	2	4	2	0	0	11
20	Briann January	G	31:39	4	10	2	6	4	4	0	2	2	7	3	2	2	Ō	14
33	Natasha Howard		7:51	1	4	0	0	0	0	0	2	2	0	1	0	0	0	2
12	Lynetta Kizer		20:53	6	15	0	0	2	2	4	2	6	0	3	- 1	- 1	0	14
5	Lavshia Clarendon		14:30	1	3	0	0	0	0	2	2	4	2	2	- 1	- 1	0	2
8	Maggie Lucas		20:00	0	5	0	4	0	0	0	0	0	1	1	1	0	0	0
32	Jeanette Pohlen		7:45	2	3	1	2	1	1	0	0	0	0	0	0	- 1	0	6
2	Erlana Larkins		DND - F	tiaht K	(nee													
1	Shavonte Zellous		DND - L															
	TOTALS:			26	72	5	20	18	20	12	17	29	18	23	10	13	0	75

25.0%

90.0%

SCORE BY PERIODS 1 2 3 4 FINAL Mystics 29 15 25 18 87 FEVER 21 21 16 17 75

Technical Fouls - Individual Mystics: NONE FEVER (1): Coleman 1:27 2nd

PERCENTAGES:

Technical Fouls - Defensive Three Second Mystics: NONE FEVER (1): 1:30 3rd

Flagrant Fouls Mystics (1): 6:42 2nd Dolson-FLG1 FEVER: NONE

Pts. in the Pt. Mystics 30 (15/24), FEVER 32 (16/32) 2nd Chance Pts. Mystics 9 (4/7), FEVER 9 (3/13) FB Pts. Mystics 0 (0/0), FEVER 14 (5/7)

Biggest Lead Mystics 13, FEVER 4 Lead Changes 1 Times Tied 2

TM RFR: 7

TOT TO: 13 (8 PTS)

GAME 9 – CHICAGO 83, INDIANA 77 June 26, 2015 – Bankers Life Fieldhouse

INDIANAPOLIS – The Indiana Fever departed Bankers Life Fieldhouse harboring feelings of regret. Squandering an opportune situation will do that to a team.

The Fever opened impressively against Chicago before they unraveled amid late turnovers and defensive lapses. They let a potential victory against the Sky slip away. It was a game that Indiana led by 11 points in the first half and by various margins through most of 3 ½ quarters.

"No question about it: definitely a missed opportunity," Fever Coach Stephanie White said after the 83-77 setback to Chicago. "This was our ball game to win. And we started playing not to lose, instead of playing to win."

The triumph was Chicago's third of the young season against Indiana. The first two came by margins of 23 and 26 points.

Clearly, the Fever (3-6) played better this time, much better, but the game broke down into a tale of two halves – and the second half didn't favor the home team.

The Fever's fast-paced offense was at its best in the first two quarters, leading to a 56.3 percent first-half shooting mark from the field, with 11 assists on 18 buckets. The second half flipped, with Indiana taking its foot off the gas pedal, hitting only 28 percent from the field and recording only two assists on seven total buckets.

Also, 11 second-half turnovers sabotaged a lot of what the Fever wanted to do. And the miscues led to 13 points for Chicago, which outscored the Fever 40-25 after halftime.

"I felt like we competed," White said. "Yet when things got a little tough, we had too many breakdowns – too many breakdowns on both ends."

Indiana's turnovers played a large part in changing the complexion of the game.

"Not to take anything away from Chicago, a lot of it was unforced, just losing the ball, fumbling the ball," Indiana's Johnson said. "There's no defense for that. If we're giving them the ball and they're getting layups, we can't cover that. We have to be better."

Johnson had 15 points and seven rebounds for the Fever. Marissa Coleman totaled 16 points and eight boards. Catchings added 13 points, seven rebounds and three steals.

Cappie Pondexter led Chicago with 23 points, Allie Quigley had 17 and Courtney Vandersloot added 13. Elena Delle Donne, the WNBA's leading scorer who totaled 45 in Chicago's overtime victory at Atlanta on Wednesday, had 14 points and 14 rebounds against the Fever.

In the second half, Indiana's defense struggled against Chicago's pick-and-roll. Sometimes, the Fever were late on rotations. Other times, as White said, a nice defensive possession didn't get finished with a box-out and the Fever lost the rebound.

With 5:25 left in the fourth quarter, Chicago (5-3) took a 73-72 lead on a Vandersloot 3-pointer. Indiana never led again. When Delle Donne took a pass from Jessica Breland and laid it in with 27.4 seconds remaining, Chicago opened an 81-77 margin.

NATIONAL BASKETBALL ASSOCIATION OFFICIAL SCORER'S REPORT FINAL BOX 6/26/2015 Bankers Life Fieldhouse, Indianapolis, IN Officials: #4 Sue Blauch, #57 Donald Hudson, #8 Daryl Humphrey Time of Game: 1:56 VISITOR: Chicago Sky (5-3) MIN FG FGA 3P 3PA DR TOT BS PTS NO PLAYER FT FTA OR Cappie Pondexter Elena Delle Donne Jessica Breland 34:02 32:20 26:56 17 13 4 14 10 4 0 7 5 0 3 2 0 0 3 3 2 0 1 11 5 2 5 Allie Quigley Courtney Vande 24:02 10 22 34:17 3 1 0 6 4 0 002 0 0 0 8 Clarissa Dos Santos 15:19 0 0 0 6 000 0 2 1 0 1 20 11101 Betnijah Land 0 3 1 0 0 3:59 5:43 Cheyenne Parker 5 0 rra Faulkne 2 0 1 2 0 1 0 Sasha Goodlett 4.40 ń Jacki Gemelo DNP - Coach's DND - Thumb nera Young TOTALS 5 15 14 17 11 26 37 16 18 10 PERCENTAGES: 33 3% TM RFR: 6 41.6% 82 4% TOT TO: 10 (13 PTS) HOME: INDIANA FEVER (3-6) NO PLAYER MIN FG FGA OR DR TOT TO BS PTS Tamika Catchings Marissa Coleman 30:38 30:39 10 12 2 2 0 0 13 16 Natalie Achonwa 17:50 0 osndol. e 28:49 11 Briann January Lynetta Kizer Maggie Lucas Natasha Howa 12 13:06 1 1 1 0 0 2 0 2 5 3 3 2 0202 3 0 0 0 0 1 1 3 1 0 000 23:40 8:22 17:25 33 32 Jeanette Pohlen DND . - Right Knee Shavonte Zellou 57 7 14 20 26 6 31 37 13 24 7 18 3 77 TOTALS: 25 PERCENTAGES: 50.0% 76.9% TM REB: 6 TOT TO: 18 (17 PTS) SCORE BY PERIODS 3 21 16 21 25 19 83 77 SKY FEVER Technical Fouls - Defe Sky (1): 8:59 1st FEVER: NONE d Sky 6, FEVER 11 198 11 Pts. In the Pt. Sky 30 (15/27), FEVER 20 (10/27) 2nd Chance Pts. Sky 16 (5/8), FEVER 2 (1/5) FB Pts. Sky 6 (3/4), FEVER 4 (1/3)

GAME 10 – INDIANA 92, CONNECTICUT 84 June 30, 2015 – Mohegan Sun Arena

UNCASVILLE, Conn. – The Indiana Fever certainly have enjoyed playing on the road. So much so that perennial All-Star Tamika Catchings was nearly perfect during a 92-84 Fever victory over the Connecticut Sun.

Indiana (4-6) won its third straight road game, nearly running away with a third straight double-figure road margin until Connecticut staged a comeback in the final period.

The 35-year old Catchings played in the 400th game of her WNBA career and became the fourth player in league history with 3,000 rebounds. She finished with game highs of 26 points and 10 rebounds to register the 93rd double-double of her career. Remarkably, she didn't miss a shot until 8:06 remained in the contest, finishing 9-of-10 from the floor with four 3-pointers.

Deadlocked at 31 with nine lead changes and seven ties by the early moments of the second quarter, the stage was set for a 40-minute nailbiter. From that point though, Catchings and Indiana outscored the home team 43-20 over the next 17 minutes to command a 23-point lead, 74-51, with 1:48 left in the third.

The Fever maintained a 76-55 advantage early in the fourth when the Sun awoke to swing the pendulum. Seven minutes and a 24-7 spurt later, the Sun had raged within 83-79 with still 2:23 to play. Kelsey Bone scored 10 during the period for Connecticut and Indianapolis native Alex Bentley contributed nine.

Who else would play hero for Indiana, but Catchings? The former MVP calmly pocketed a baseline jumper for a six-point advantage. Bentley pulled the Sun within three, 85-82, on a 3-pointer with 1:05 left but on the same play, Bone was whistled for a flagrant foul that resulted in her ejection and a pair of free throws by Natalie Achonwa.

Achonwa's free throws, plus two more from Catchings and a steal by Catchings, helped put the game on ice for Indiana to halt the Sun's seven-game win streak.

Bentley capped an 18-point evening with a layup in the final minute, but free throws from Layshia Clarendon and Shenise Johnson sealed the first road win by either team in the Sun-Fever series since 2012. Bone paced the Sun with 21 points. Also in double figures for Connecticut were Jasmine Thomas. with 14. and Alvssa Thomas and Camille Little. each with 12.

Johnson added 13 points and Achonwa had 10 in a balanced scoring effort for Indiana. Lynetta Kizer, Natasha Howard and Maggie Lucas each pitched in nine off the bench, combining to shoot 11-of-16 among them. Lucas was forced out of the game with an injured hip with 44 seconds remaining.

Tied at 31, Johnson scored six points during an 8-0 Fever run to command a 39-31 advantage and eventually take a 49-44 lead into the locker room. And at that time, Catchings was still perfect - 12 points, 5 rebounds, 2 assists at the break, while perfect on 5-of-5 shooting with two 3-pointers.

Catchings' near perfection and Indiana's new up-tempo offense produced a season-high 92 points. The Fever shot a season-best 55 percent from the floor, including 8-of-13 (62 percent) from 3-point range.

NATIONAL BASKETBALL ASSOCIATION

Pts. in the Pt. Fever 32 (16/32), SUN 38 (19/35) 2nd Chance Pts. Fever 13 (4/7), SUN 5 (2/8) FB Pts. Fever 2 (0/0), SUN 11 (5/7)

)/2015 Mohegan Sun			dla (ът.								OFF		3001		INAL	
Offi	cials: #18 Kurt Walke	er, #55	Eric Bre	wton	, #9 [enise	Brook	ks							Time	of G	ame:	2:05
															At	tenda	nce: (5,083
	ITOR: Indiana Fever	r (4-6)				-		_						-	~~			-
	PLAYER		MIN		FGA		3PA		FTA.	OR		TOT	_ <u>A</u>	PF	ST	то		PTS
24	Tamika Catchings	E	25:20	9	10	4	4	4	4	1	9	10	2	3	1	5	0	26
25	Marissa Coleman	F	24:29	2	5	0	2	0	0	1	3	4	2	2	0	3	0	4
11 42	Natalie Achonwa	C G	23:44 26:03	4	7 5	0	0	2	2 10	3	3	6 1		2	0	2	1	10
20	Shenise Johnson Briann January	G	28:59	2 1	4	ò	2	8	4	ŏ	0	ò	3 7	3	2	2	ŏ	13 6
20	Dilailii Jailualy	G	20.08	٠,	*	U	-	-	-	U	U	٠		•		_	U	0
5	Layshia Clarendon		20:25	2	9	1	2	1	2	0	1	1	2	2	0	3	0	6
12	Lynetta Kizer		18:18	4	8	0	0	1	2	2	0	2	0	3	0	0	0	9
33			12:07	4	4	0	0	1	1	1	1	2	0	0	0	2	0	9
8	Maggie Lucas		20:35	3	4	2	3	1	1	0	1	1	0	2	0	2	0	9
2	Erlana Larkins		NWT - F															
32			NWT - F															
1	Shavonte Zellous		NWT - S	Sore I		Back												
	TOTALS:			31	56	8	13	22	26	8	19	27	17	17	7	19	1	92
	PERCENTAGES:			5	5.4%	61	1.5%	84	1.6%	7	M R	EB: 9		•	TOT	TO: 19	(13	PTS)
но	ME. CONNECTION	CLINI	7 0)															
	ME: CONNECTICUT PLAYER	SUN	,/-2) MIN	EG	FGA	3P	3РА	FT	FTA	OR	DD	тот	Α	PF	ST	то	De	PTS
25		F	35:09	4	9	0	0	4	6	2	3	5	3	1	1	3	1	12
25	Alyssa Thomas Camille Little	F	32:15	3	5	2	3	4	4	2	3	5	1	5	3	2	ò	12
3	Kelsey Bone	ć	28:40	9	15	ő	ő	3	6	ő	4	4	3	3	1	ő	ŏ	21
20		Ğ	33:54	8	17	2	5	ŏ	ŏ	ŏ	ō	ō	6	2	i	2	ŏ	18
6	Jasmine Thomas	Ğ	30:53	6	12	2	6	ŏ	ŏ	ŏ	2	2	5	4	4	2	ŏ	14
٠		_		_		_		-	-	_		_		-	-		_	
12			9:07	2	4	1	2	0	0	1	0	1	1	0	0	0	0	5
1	Elizabeth Williams		4:54	0	0	0	0	0	0	0	1	1	0	1	0	1	0	0
40	Shekinna Stricklen		5:48	0	1	0	1	0	0	0	0	0	0	1	1	0	0	0
7	Kayla Pedersen		14:11	1	2	0	0	0	0	0	2	2	1	2	2	0	1	2
34			5:09	0	1	0	1	0	0	0	1	1	0	1	0	0	0	0
13	Chiney Ogwumike		DND -															
33	Inga Orekhova		DNP - C															
	TOTALS:			33	66	7	18	11	16	5	16	21	20	20	13	10	2	84
	PERCENTAGES:			5	0.0%	38	3.9%	68	3.8%	T	M REI	3: 10		•	тот	TO: 12	2 (16	PTS)
SC	ORE BY PERIODS	1	2	3	4	FIN/	NL.											
Fev	er	27	22 2	5	18		92											
SUI	N	26	18 1	1 :	29		84											
Flag	grant Fouls Fever: NONE SUN (1): 1:05 4th Bo	ne-FL	G2															
Ejec	ctions Fever: NONE SUN (1): 1:05 4th Bo	one (1s	t Flagrai	nt Typ	e 2)													

Biggest Lead Fever 23, SUN 6 Lead Changes 9 Times Tied 7

OFFICIAL SCORER'S REPORT

GAME 11 - INDIANA 73, WASHINGTON 50 July 2, 2015 - Bankers Life Fieldhouse

INDIANAPOLIS - Coach Stephanie White left no doubt after her Indiana Fever team captured a rousing 73-50 victory over the visiting Washington Mystics.

No question, best performance of the year," White declared

Robust offense. Stout defense. Unrelenting effort. The Fever produced the whole package in dominating Washington.

"My challenge to our team was to compete at a high level, execute at a high level, for 40 minutes," said White, whose 5-6 squad played the first of four straight home games. "I felt like we did that. There's no question that we took a huge step forward."

Offensively, the Fever committed a season-low eight turnovers, hit 50 percent from the field (29of-58) and outscored the Mystics by a whopping 38-14 margin in the paint. Shenise Johnson led Indiana with 16 points and a career-high 11 rebounds, recording the second double-double of her four-year WNBA career.

On the defensive end, Indiana looked especially strong. Washington's total of 50 points represented the fewest Indiana has allowed in a game since September 2012. The Mystics hit just 29.3 percent of their field goal tries (17-of-58) and committed 18 turnovers.

Washington's rhythm offense looked out of synch, especially after halftime. Indiana held the visitors to 16 second-half points, the fewest ever allowed in a half by the Fever at Bankers Life Fieldhouse.

Indiana hands seemed to be everywhere, harassing the Mystics, with the home team's total of deflected passes easily reaching double digits. The Fever turned back the clock to a few years ago when they won consistently with hard-nosed defensive efforts.

"Now we just have to maintain that." said White, who has emphasized the Fever need to avoid lunging for steals and focus more on deflections. "The way we played defense tonight is the way we have to play defense to win ball games."

Indiana's Johnson, acquired from San Antonio before this season, said she didn't know about her double-double until teammate Shavonte Zellous informed her from the bench. It was the fourth consecutive game in double-figure points for Johnson, who also contributed a career-high four steals.

White likes what she is seeing from Johnson. The coach praises her often for an ability to create her own shots. White also has said Johnson owns the potential to be a WNBA All-Star.

Johnson's single-handed steal and fast-break layup early in the second quarter, followed by Marissa Coleman's steal and layup, started the Fever on a 9-0 run. It was the Fever defense and fast-paced offense at their best, setting the Mystics (6-4) back on their heels.

Washington recorded shooting marks of only 25 percent in the second quarter, 18.2 percent in the third and 12.5 percent in the fourth. When Tamika Catchings scored on a layup with 2 1/2 minutes left in the game, Indiana opened a 21-point margin.

Catchings produced double-digit scoring for Indiana with 15 and added seven rebounds and a game-high five assists. Nine players appeared in the game for the Fever. Each scored at least four points

OFFICIAL SCORER'S REPORT FINAL BOX NATIONAL BASKETBALL ASSOCIATION 7/2/2015 Bankers Life Fieldhouse, Indianapolis, IN Officials: #39 Michael Price, #46 Tim Greene, #48 Vladimir Voyard-Tada Time of Game: 1:52 Attendance: 7.573 VISITOR: Washington Mystics (6-4) NO PLAYER FG FGA Tierra Ruffin-Pratt 27:13 11 12 9 5 2 2 0 0 1 4 6 0 2 30:16 26:37 õ Emma Me 0 1 3 3 Stefanie Dolson 000 Ô 24:51 25:24 9 3 0 20 Kara Laws 12 Ivory Latta 2 5 5 0000 003 000 Tayler Hill Ally Malott 16:19 0 0 0 5 2 1 1 2 1 2 Kayla Thorr Natasha Cl 14:27 11:04 2 0 3 000 000 ha Cloud 0 0 Bria Harti Kla Vaughr TOTALS: 17 58 3 21 13 15 13 20 33 8 17 2 15 2 50 **PERCENTAGES** 29.3% 86.7% TM REB: 6 TOT TO: 18 (21 PTS) HOME: INDIANA FEVER (5-6) NO PLAYER MIN FG FGA 24 Tamika Catchings 27:35 3 0 2 0 5 0 6 2 2 6 3 0 25 11 0 . 5 31:53 13 5 8 Shenise Johnson 0 0 2 4 1 16 7 20 **Briann January** 33:03 7 6 30:08 0 Layshia Clarendon 0 0 0 0 2 2 3 1 0 0 0 1 1 8 Lynetta Kizer Natasha Howard 15:26 33 2 15:33 0 0 0 DND - Right Hip Maggle Lucas 32 ette Pohler DND - Right Calf DND - Back Shavonte Zellous 58 4 14 18 8 24 32 10 18 11 7 4 73 TOTALS 1 PERCENTAGES TM REB: 5 SCORE BY PERIODS Mystics FEVER 3 9 19 14 17 4 7 16 20 21 Technical Fouls - Individual Mystics (1): Latta 5:22 3rd FEVER: NONE

Pts. in the Pt. Mystics 14 (7/19), FEVER 38 (19/34) 2nd Chance Pts. Mystics 10 (4/16), FEVER 10 (5/7) FB Pts. Mystics 2 (1/2), FEVER 6 (3/4)

GAME 12 - INDIANA 88, SEATTLE 63 July 8, 2015 - Bankers Life Fieldhouse

INDIANAPOLIS - Lynetta Kizer took her turn as the Indiana Fever's center of attention

Kizer, the Fever's backup center, scored a game-high 17 points - just two off her career high - and combined with some strong team defense to propel Indiana to an 88-65 victory over the Seattle Storm at Bankers Life Fieldhouse. The matinee game drew a crowd of 12,189 - the highest total for a regular-season outing at the Fieldhouse since 2003.

The triumph was Indiana's third in a row, squaring the home team's record 6-6. It also marked the second straight victory of a dominating nature for the Fever, who also beat Washington by 23 points late last week

For Kizer, her performance served as further proof of Indiana's multifaceted and multiple-player talents at the center position

Natalie Achonwa, who was just named the WNBA's Rookie of the Month, usually starts at center, with Kizer coming off the bench. Achonwa had nine points and three rebounds Wednesday to go with Kizer's 17 and six. Combined, the two are shooting 53 percent from the field this season and averaging 19.0 points and 9.6 rebounds. That's some hearty production from the "five" position.

"One comes out, the next one goes in, with no dropoff," said Fever forward Marissa Coleman, who had 15 points and six rebounds in the victory. "That's something that I think we'll be able to utilize, especially down the stretch."

'Offensively, I've never been worried about Kizer," coach Stephanie White said. "Her skill set is tremendous. She's got the skills of a guard, really. She can handle the ball. She can shoot the ball. She has great hands and really good touch. She wants the ball, so we have to give it to her when she's out there, because she's very effective.'

Indeed, that was the case against the Storm. Seattle's defenders usually positioned themselves behind the Fever's low-post players and Kizer capitalized. She demanded the ball, muscled her way to the basket and connected on 7-of-10 shots.

Once Indiana established itself inside, the perimeter players opened up. The Fever totaled 50 percent shooting from the field (36-of-72), including 33 percent (7-of-21) from 3-point range.

Seattle (3-10) shot 42.2 percent from the field (19-of-45) in a game that could have gotten away from the visitors even sooner if they hadn't hit 22-of-26 free throws. Indiana forced the Storm into 23 turnovers, which led to 24 Fever points.

In the last two games, Indiana has scored 45 points off of 41 opponent turnovers. According to White, the Fever's speed and athleticism could help the 2015 team become one of the franchise's best defensive groups. Indiana has built its reputation and resume - with a WNBA-record 10 consecutive playoff berths - as a defensive club.

The Fever bench totaled a season-high 38 points as White subbed extensively within Indiana's fast-paced scheme. Indiana's 88-point total represented the third-highest of the season. During its current three-game winning streak, Indiana is averaging 84.3 points and outscoring opponents by

"I feel momentum," said Fever forward Tamika Catchings, who scored 12 points. "I'm excited to see just how good we can consistently get."

7/8/	TIONAL BASKETBALL 2015 Bankers Life Fiel	dhou	se. Ind	iana	iloge	s, IN								OFF	CIAL	SCOI		REP INAL	
	cials: #21 Byron Jarrer			lau	ch, :	#42 F	loy G	ulbeya	an							Time	of G endan	ame: ce: 12	1:50 2,189
	PLAYER	J-10	, WII		FG	FGA	3P	3РА	FT	FTA	OR	DR	тот	Α	PF	ST	то	BS	PTS
32		F	23:5	0	1	5	1	5	4	4	1	1	2	1	2	0	3	0	7
5	Abby Bishop	F	24:0	Ď	4	5	2	3	2	2	1	4	5	1	4	ŏ	2	1	12
1	Crystal Langhome	С	17:5	4	4	4	0	0	0	0	0	2	2	1	0	1	1	0	8
4	Jenna O'Hea	G			0	0	0	0	0	0	0	0	0	0	1	0	1	0	0
10	Sue Bird	G	24:0	4	2	8	0	4	2	2	0	3	3	5	0	1	2	0	6
24	Jewell Loyd		27:0	0	3	7	1	2	8	10	1	0	1	3	2	0	2	0	15
13	Quanitra Hollingswort	h	13:4		1	1	0	0	2	4	1	5	6	0	5	0	2	0	4
7	Ramu Tokashiki		16:0		1	5	0	0	2	2	0	3	3	0	1	0	0	1	4
21			22:0		2	4	1	1	0	0	0	3	3	0	1	1	4	- 1	5
23	Lewis		10:0	-	1	4	0	2	0	0	0	0	0	0	1	1	1	0	2
9	Markeisha Gatling		8:2		0	0	0	0	2	2	0	3	3	0	0	0	1	1	2
3	Angel Goodrich		6:3	В	0	2	0	0	0	0	0	0	0	1	0	0	0	0	0
	TOTALS:				19	45	5	17	22	26	4	24	28	12	17	4	19	4	65
	PERCENTAGES:				42	2.2%	29	9.4%	84	1.6%	7	TM RE	B: 8		•	TOT	TO: 23	3 (24 F	'TS)
шО	ME: INDIANA FEVER	/e e\																	
	PLAYER	(0-0)	, MII		FG	FGA	3P	3РА	FT	FTA	OR	DR	тот	Α	PF	ST	то	BS	PTS
25	Marissa Coleman	F		_	7	15	1	4	· · ·	0	2	4	6	3	4	1	.0	1	15
24		Ė			5	11	i	4	1	1	1	7	1	2	5	i	2	ò	12
11		ċ			4	- 5	ö	ŏ	i	ż	i .	2	з	ō	2	ò	ī	ŏ	9
42		Ğ			3	10	ž	5	ò	ō	i	2	š	ž	ō	ž	- i	ŏ	ě
20	Briann January	Ğ	28:2	В	3	5	ō	1	Õ	ŏ	Ó	ō	ŏ	2	3	1	3	ŏ	6
5	Layshia Clarendon		23:5	1	2	5	1	3	0	0	3	2	5	5	1	0	0	0	5
12			19:1		7	10	ò	ŏ	š	3	2	4	6	ŏ	i	2	1	1	17
33			9:2		2	4	ŏ	ŏ	2	3	1	2	3	ŏ	4	ō	2	- i	6
32	Jeanette Pohlen		11:0	7	2	5	2	4	ō	ō	1	ō	1	3	5	1	0	Ó	6
2	Erlana Larkins		11:2	3	1	2	0	0	2	2	1	1	2	1	2	1	1	1	4
8	Maggie Lucas		DND -			lip 💮													
1	Shavonte Zellous		DND .	Ba	ck														
	TOTALS:				36	72	7	21	9	11	13	17	30	18	27	9	11	4	88
	PERCENTAGES:				50	0.0%	3	3.3%	8	1.8%	7	TM RE	B: 2			тот	TO: 1	11 (8 F	'TS)
Sto	ORE BY PERIODS m /ER	1 17 26	2 18 27	3 20 20	- 1	4 0 5		AL 65 88											

st Lead Storm 2, FEVER 25

endance in Fever History; Best since 8-23-03

Pts. in the Pt. Storm 20 (10/16), FEVER 44 (22/34) 2nd Chance Pts. Storm 6 (2/4), FEVER 15 (7/11) FB Pts. Storm 1 (0/3), FEVER 4 (2/3) MEMO: IND - 10th-Highest Reg. Season Att

st Lead Mystics 6, FEVER 23 Changes 6

Lead Changes Times Tied 4

GAME 13 – INDIANA 83, SAN ANTONIO 76 July 10, 2015 – Bankers Life Fieldhouse

INDIANAPOLIS - After the Indiana Fever played a less than stellar first half, they needed inspiration. Marissa Coleman provided it in resounding fashion.

Coleman scored a career-high 25 points, including 20 after halftime, to boost the Fever to an 83-76 victory over the visiting San Antonio Stars. Coleman's former University of Maryland teammate, Lynetta Kizer, contributed 13 points with 5-of-5 shooting from the field.

Coleman is averaging 13.3 points – tied with Tamika Catchings for the team lead – and might be headed to her first appearance in the WNBA All-Star Game on July 25 in Connecticut. She is also averaging 4.3 rebounds and is Indiana's top scorer from the arc with 18 made 3-pointers on 46 attempts.

"If she's not an All-Star, something is wrong," Fever Coach Stephanie White said. "She's just had a terrific year."

The 6-foot-1 Coleman was at her best when the Fever needed it most – after they missed nine of their last 12 shots of the second quarter and saw San Antonio grab a 38-all tie at the half. Coleman ramped up her aggressiveness in the third quarter, churning, slashing and spinning to get to the bucket.

"The first half," Coleman said, "I was settling for a lot of jump shots. I was frustrated with a couple of transition 3s that I took when I could have gotten to the rim. I just wanted to make it a point in the second half to get to the basket, get to the (foul) line."

Said White: "Her defensive energy in the second half really got her going offensively."

The triumph was the Fever's fourth straight, pushing them to 7-6 and above .500 for the first time this season. When Tulsa visits Bankers Life Fieldhouse on Wednesday, the Fever will seek their first five-game streak since the 2012 WNBA championship season.

The Fever have shot 51.4 percent from the field and averaged 84 points in their four-game winning string.

"We're setting one another up very well," White said. "We're very unselfish. We don't really care who puts the ball in the hole as long as it goes in the hole."

However, it wasn't going in the bucket as the second quarter ended. And a halftime talk by White made it clear to the Fever that the coaching staff wasn't satisfied with a lot of things.

Coleman quickly changed that, burying 12 points in the third quarter. Indiana's defensive effort rose, too, holding San Antonio to 28.6 percent shooting (4-of-14) in the period.

By the fourth quarter, Indiana led by 13, but the Stars weren't surrendering. They cut the margin to seven with 2:42 left, and to six with 30.4 seconds remaining.

But a nifty, left-handed hook shot by Catchings and a 15-foot jumper by Coleman helped to hold San Antonio (3-9) at bay. Catchings and Shenise Johnson each added 11 points for Indiana. Sophia Young-Malcolm led San Antonio with a season-high 27 points.

OFFICIAL SCORER'S REPORT FINAL BOX NATIONAL BASKETBALL ASSOCIATION 7/10/2015 Bankers Life Fieldhouse, Indianapolis, IN Officials: #24 Tony Dawkins, #34 Maj Forsberg, #38 Lamont Simpson Time of Game: 2:04 Attendance: 6.457 VISITOR: San Antonio Stars (3-9) MIN FG FGA 3P 3PA FT FTA OR DR TOT 33 Sophia Young-Malcolm 34:38 10 14 0 2 17:54 26:15 32:19 Dearica Hamby 3 7 14 15 1 3 6 5 0 0 1 0 0 0 3 0 2 0 2 2 0 3 3 2 0 1 0 8 4 1 3 2 1 0 3 1 0 3 0 2 0 0 102 32 3 13 CGG Jayne Appel 13 12 4 Danielle Robinson 32:23 17:29 20:57 23 51 Danielle Adams 1 0 3 0 0 3 4 4 2 1 3 1 2 0 000 Sydney Colson Samantha Logic Kayla Alexander Kayla McBride ō 0 NWT - Foot Alex Montgomen NWT - Knee TOTALS: 66 9 19 26 10 26 36 11 17 7 13 4 76 **PERCENTAGES** 11.1% HOME: INDIANA FEVER (7-6) MIN FG FGA BS PTS NO PLAYER 28:55 25:06 17:05 27:15 25 24 11 0 Tamika Catchings 3 3 1 3 4 Shenise Johnson 6 0 ŏ _,..என Kizer Layshia Clarendon Natasha ப 12 5 15:50 5 2 2 2 1 5 6 3 2 2 0 0 0 0 2 1 13 00000 02000 0 0000 4 1 1 1 6 1 4 3 1 2 21:22 0000 4:29 15:56 000 ò 17:30 Erlana Larkins Maggle Lucas Shavonte Zellous DND - Right Hip 2 19 25 3 28 12 23 31 61 8 25 8 10 5 83 PERCENTAGES 50.8% 25.0% 76.0% TM REB: 9 TOT TO: 10 (9 PTS) FINAL 76 83 SCORE BY PERIODS 3 14 22 18 12 24 23 FEVER Pts. in the Pt. Stars 38 (19/38), FEVER 38 (19/34) 2nd Chance Pts. Stars 16 (6/9), FEVER 3 (1/3) FB Pts. Stars 9 (3/5), FEVER 8 (2/7) Biggest Lead Stars 2, FEVER 13 Lead Changes Times Tied 7

GAME 14 – INDIANA 83, TULSA 80 July 15, 2015 – Bankers Life Fieldhouse

INDIANAPOLIS - Their performance looked frayed around the edges at times, but the Indiana Fever's winning streak remains intact. Tamika Catchings made sure of it.

The Indiana forward totaled 11 points and 11 rebounds – the 94th double-double of her illustrious WNBA career – and lifted the Fever to an 83-80 victory over the visiting Tulsa Shock.

One rebound for Catchings stood out above the rest. With 10.9 seconds remaining and Indiana clinging to a two-point lead, she maneuvered around Tulsa's Plenette Pierson to grab a missed free throw by the Fever's Marissa Coleman.

Catchings' hustle, extending the possession, helped to save the Fever on a night when they nearly frittered away a 15-point first-half lead. Indiana's high-energy start lost some steam after halftime, and Tulsa mounted a 16-6 run in the fourth quarter.

"It's absolutely what she's all about," said Fever Coach Stephanie White, admiring Catchings' late heroics. "It's why she's one of the greatest players ever to put on a jersey."

With 3,022 rebounds, Catchings moved into third place on the WNBA's career list.

And her team owns a five-game winning streak – its longest since the WNBA championship season in 2012 – as it begins a three-game road trip before the All-Star break.

The common thread in the Fever streak, according to White, is defensive tenacity. The Fever have held opponents to 71 points a game and 41 percent shooting in the past five. Tulsa hit 40 percent from the field (30-of-75).

"You're finding out about the identity of your team," said White, who saw her club lock down the Shock (10-5) in the final minute after some earlier defensive lapses. "I thought we showed tremendous toughness. I thought we showed great fight. Finding ways to win: I think that shows the growth of our team."

Catchings hit one of two free throws with 7.1 seconds left to extend Indiana's margin to 83-80. After a timeout, Tulsa's Riquna Williams, who totaled 31 points in the game, missed a 3-point attempt from the corner. Indiana's Layshia Clarendon rebounded to wrap up her team's eighth triumph in 14 games.

Shavonte Zellous, who missed eight games with a back injury, came off the bench to lead Indiana with 16 points. Clarendon scored 13 and added a team-high four assists.

The Fever played without guard Shenise Johnson, who had a sprained ankle, and center Natalie Achonwa, who is with the Canadian national team for a few weeks. Ten players saw action. The five who came off the bench totaled 35 points for the Fever, whose reserves are the top-scoring subs in the WNBA.

"It's going to be huge for us all season long," White said about bench production. "We have to do it collectively. ... Everybody on our team knows you are going to get an opportunity."

Indiana's Natasha Howard contributed a career-best 11 rebounds off the bench.

NATIONAL BASKETBALL 7/15/2015 Bankers Life Fie				lie IN	ı							OFFI	CIAL	SCO	RER'S F	REP INAL	
Officials: #30 Thomas Nur	16Z,	#44 Jane	etta G	rahan	n, #49	Kevi	n Spa	arrock							of G		
VISITOR: Tulsa Shock (1) NO PLAYER	U-O)	MIN	FG	FGA	3P	3РА	FT	FTA	OR	DR	тот	Α	PF	ST	то	BS	PTS
13 Karima Christmas	F		4	7	2	3	- ;	4	4	3	7	2	3	0	1	1	13
22 Plenette Pierson	F		3	10	õ	ő	ŏ	7	7	2	2	4	6	3	2	ò	6
3 Courtney Paris	ċ	24:08	6	7	ŏ	ŏ	1	5	1	7	8	1	4	ŏ	ī	5	13
2 Riguna Williams	Ğ		ğ	23	4	ğ	ė	11	ż	5	7	i	4	ž	ż	ŏ	31
1 Brianna Kiesel	Ğ		ŏ	1	Ó	ŏ	ŏ	0	1	ŏ	1	2	3	ō	1	ŏ	Ö
0 Odyssey Sims		31:08	4	11	0	3	0	0	0	1	1	3	5	3	4	0	8
24 Vicki Baugh		16:28	3	6	0	0	1	2	3	4	7	1	2	0	0	0	7
35 Jordan Hooper		15:54	0	4	0	4	0	0	0	0	0	0	1	0	0	0	0
55 Theresa Plaisance		9:29	1	4	0	2	0	0	3	4	7	0	1	0	0	0	2
32 Amanda Zahui B		2:39	0	2	0	0	0	0	0	0	0	0	2	0	1	0	0
4 Skylar Diggins		DND - A		_													
12 Brittany Hrynko		DNP - C		B Dec	ision												
33 Tiffany Jackson-Jones	3	NWT - L		_													
25 Glory Johnson		NWT - C															
TOTALS:			30	75	6	21	14	22	14	26	40	14	31	8	12	6	80
PERCENTAGES:			40	0.0%	28	3.6%	6	3.6%	1	M RE	B: 8			TOT	TO: 1	2 (7 F	'TS)
HOME, INDIANA ED/ED	(0 e)																
HOME: INDIANA FEVER	(0-0)	MIN	FG	FGA	3P	3РА	FT	FTA	OR	DR	тот	Α	PF	ST	то	BS	PTS
25 Marissa Coleman	F	20:32	4	8	2	4	1	2	0	2	2	1	2	3	3	0	11
24 Tamika Catchings	F	22:50	4	9	0	3	3	4	5	6	11	2	1	Ó	1	2	11
12 Lynetta Kizer	С	16:02	2	7	0	0	0	0	2	0	2	0	3	1	1	0	4
5 Layshia Clarendon	G	29:26	4	7	0	1	5	7	0	4	4	4	1	1	1	0	13
20 Briann January	G	24:56	4	6	1	1	0	0	0	1	1	1	4	1	2	2	9
1 Shavonte Zellous		21:39	5	11	0	1	6	8	1	2	3	2	6	1	0	0	16
2 Erlana Larkins		23:58	0	1	0	0	2	4	0	4	4	1	2	0	0	0	2
33 Natasha Howard		17:10	3	7	0	0	1	3	3	8	11	1	1	0	5	1	7
32 Jeanette Pohlen		15:10	1	3	1	3	1	2	0	3	3	3	3	- 1	0	0	4
8 Maggie Lucas		8:17	. 1	2	_ 1	_ 2	3	4	0	1	1	0	0	0	0	0	6
11 Natalie Achonwa		NWT - C			ationa	l Tear	m										
42 Shenise Johnson		DND - L															
TOTALS:			28	61	5	15	22	34	11	31	42	15	23	8	13	5	83
PERCENTAGES:			45	5.9%	33	3.3%	6	4.7%	1	M RE	:B: 8			TOT	rO: 13	(10 F	'TS)
	1 22 30	2 23 1 22 1	Š 2	4 0 3		L 30 33											
Pts. in the Pt. Shock 38 (1 2nd Chance Pts. Shock 16 FB Pts. Shock 8 (2/3), FE	9/36) 3 (6/1 /ER), FEVER 1), FEVI 13 (5/10)	R 30 (1 ER 10)	(3/8))		Le	ggest ad Ch nes T	ange	s 0	k 0, F	EVER	R 15				

MEMO: IND - Howard - Career-High Rebounds (11)

MEMO: IND - Catchings - 94th Career Double-Double

MEMO: IND - Catchings becomes #3 rebounder in WNBA history (3,022)

GAME 15 – WASHINGTON 68, INDIANA 50 July 17, 2015 – Verizon Center

WASHINGTON, D.C. – LaToya Sanders had career highs of 14 points and 10 rebounds, and Emma Meesseman added 14 points with a career-high 13 rebounds to help pace the Washington Mystics to a 68-50 rout of the Indiana Fever.

The Mystics snapped a three-game losing skid while Indiana ended a five-game win streak.

While the lead traded hands in the first half, it was all Mystics after halftime. Washington held a 34-29 lead at intermission, but blew the game open in the third quarter, limiting Indiana to a single 3-point field goal and three free throws. It was the Fever's lowest-scoring quarter of the season, outscored 23-6 as the Mystics took a 22-point advantage into the fourth quarter.

"Washington played like it was a team with its back against the wall," said Fever coach Stephanie White. "They did everything they had to do to win."

"They are one of the most difficult teams to guard because they have five skilled players on the floor at all times. They did a good job reading mismatches and they took advantage on offense. And defensively, they turned up their intensity and bothered us up and down the floor."

Indiana, averaging 79 points per game, was limited to 18-of-57 shooting (31 percent) while scoring its fewest points since a 50-48 defeat seven years ago on the same floor, falling 50-48 to the Mystics, July 8, 2008. Adding to the Mystics' command was a 43-34 rebounding edge.

Indiana got double-figure scoring from a pair of University of Maryland alums, Marissa Coleman and Lynetta Kizer, who both returned to their hometowns near the nation's capital. Coleman scored 11 points while Kizer contributed 10 points and eight rebounds.

NATIONAL BASKETBALL ASSOCIATION

OFFICIAL SCORER'S REPORT

7/17/2015 Verizon Center, Washington, DC Officials: #21 Byron Jarrett, #30 Thomas Nunez, #45 Tom Mauer

Time of Game: 1:52 Attendance: 7,111

TOT TO: 9 (6 PTS)

Me	ITOR: Indiana Fever (8	71													At	tenda	nce: 7	7,111
	PLAYER	-,,	MIN	FG	FGA	3P	3PA	FT I	FΤΔ	OR	DR '	тот	Α	PF	ST	то	RS	PTS
					<u> </u>						<u> </u>				<u> </u>			
24	Tamika Catchings	F	21:32	0	7	0	2	2	3	1	4	5	1	4	0	- 1	0	2
25	Marissa Coleman	F	23:57	3	7	- 1	3	4	4	0	2	2	2	3	1	5	0	11
12	Lynetta Kizer	С	26:42	5	11	0	0	0	0	1	7	8	1	4	- 1	2	0	10
5	Layshia Clarendon	G	24:14	2	5	1	2	0	0	4	3	7	4	3	1	- 1	0	5
20	Briann January	G	24:20	2	4	2	3	0	0	0	2	2	1	1	1	3	0	6
2	Erlana Larkins		15:36	0	1	0	0	1	2	1	3	4	2	2	2	1	0	1
1	Shavonte Zellous		21:37	- 1	9	0	2	0	0	0	4	4	1	3	0	3	2	2
32	Jeanette Pohlen		16:21	- 1	5	1	4	0	0	0	1	1	1	1	0	0	0	3
33	Natasha Howard		10:51	2	4	0	0	0	0	0	1	1	1	2	0	1	0	4
8	Maggie Lucas		14:50	2	4	2	2	0	0	0	0	0	1	1	0	0	0	6
11	Natalie Achonwa		NWT - C	Canad	ian Na	ationa	l Tear	m Duty	,									
42	Shenise Johnson		DND - L	eft An	ikle			·										
	TOTAL S:			18	57	7	18	7	-	7	27	34	15	24	R	17	- 2	50

42	Shenise Johnson		DND - L			auona	i i eai	II Duç	, 									
	TOTALS:			18	57	7	18	7	9	7	27	34	15	24	6	17	2	50
	PERCENTAGES:			3′	1.6%	38	3.9%	77	'.8%	1	M RE	B: 5		7	гот т	O: 18	(12 F	PTS)
	ME: WASHINGTON M	IYSTI																
NO	PLAYER		MIN	FG	FGA_	3P	3PA	FT.	FTA.	OR	DR.	TOT.	A_	PF	ST	TO	BS	<u>PTS</u>
14	Tierra Ruffin-Pratt	F	20:13	3	9	0	3	0	0	0	3	3	1	1	2	1	0	6
33	Emma Meesseman	F	30:36	6	11	0	1	2	2	5	8	13	4	1	1	1	2	14
31	Stefanie Dolson	С	20:55	4	8	0	0	2	2	2	3	5	1	4	1	1	0	10
15	Natasha Cloud	Ğ	15:22	2	3	1	1	Ō	ō	0	3	3	3	3	2	Ó	Ō	5
20	Kara Lawson	G	15:27	1	4	1	3	Ö	Ō	Ō	1	1	1	1	0	Ō	Ō	3
8	Bria Hartley		16:03	1	3	0	0	1	1	1	1	2	2	0	1	2	1	3
12	Ivory Latta		24:38	- 1	11	1	7	0	1	0	1	1	2	1	0	1	0	3
30	LaToya Sanders		25:22	5	8	0	0	4	6	2	8	10	5	3	2	1	2	14
4	Tayler Hill		22:01	3	9	0	2	0	0	0	2	2	1	1	1	2	0	6
22	Armintie Herrington		6:16	1	3	0	0	0	0	2	1	3	1	1	1	0	0	2
11	Ally Malott		3:07	0	1	0	0	2	2	0	0	0	0	0	0	0	0	2
9	Kia Vaughn		DNP - C	oach'	s Dec	ision												
	TOTALS:			27	70	3	17	11	14	12	31	43	21	16	11	9	5	68

17 6%

78 6%

SCORE BY PERIODS 1 2 3 4 FINAL Fever 15 14 6 15 50 MYSTICS 18 16 23 11 68

Technical Fouls - Individual Fever (1): Rizer 7:06 4th MYSTICS (1): Thibauti 6:08 2nd Pts. in the Pt. Fever 22 (11/27), MYSTICS 32 (16/37) 2nd Chance Pts. Fever 8 (2/6), MYSTICS 16 (7/13) FB Pts. Fever 2 (0/1), MYSTICS 7 (2/7)

PERCENTAGES

Biggest Lead Fever 5, MYSTICS 24 Lead Changes 4 Times Tied 5

TM RER: 5

MEMO: MYSTICS - Sanders, Ties Career High Points (14), Career High Rebounds (Prev. 9) MEMO: MYSTICS - Meesseman, Ties Career High Rebounds (13)

GAME 16 – SAN ANTONIO 80, INDIANA 62 July 21, 2015 – Freeman Coliseum

SAN ANTONIO – Danielle Robinson paced four double-figure scorers Tuesday afternoon while leading the San Antonio Stars to an 80-62 victory over the Indiana Fever. Robinson shot 6-of-8 from the floor and was 6-of-7 at the free throw stripe.

San Antonio won for just the second time in its last six games while sending the Fever to a second straight road defeat as both teams ended the first half of the season prior to Saturday's WNBA All-Star Game

The defeat spoiled a 20-point effort from Fever All-Star Tamika Catchings (6,720 career points) who closed within two points of Diana Taurasi (6,722) as the No. 2 all-time scorer in WNBA history. Catchings shot 6-of-12 from the floor and made 8-of-10 free throws. Catchings already is the league's all-time leader in steals and free throws, and is currently the league's third-leading career rebounder.

Catchings was the Fever's only double-figure scorer. Indiana shot just 34 percent from the floor while San Antonio shot 60 percent. San Antonio also manhandled the Fever on the boards, 34-18.

"We let our lack of efficiency on offense affect us on the defensive end," said Fever coach Stephanie White. "And [the Stars] hurt us. San Antonio made us pay. I was disappointed in our energy."

Robinson used six points to spark an 8-0 San Antonio run late in the first half, extending the Stars lead to 18, 46-28. Indiana managed six straight points in the third quarter and two free throws from Briann January brought the Fever within 53-43. The Stars answered with their own 6-0 spurt, however, and Indiana never got closer.

Sophia Young-Malcolm added 15 points and 10 rebounds for the Stars. Kayla McBride added 14 and Danielle Adams scored 12, all on 3-point shots.

The lead changed hands on five straight baskets early in the game, until San Antonio pulled ahead 18-14 after the first period. San Antonio shot 70 percent from the floor (16-of-23) in the first half and outrebounded Indiana 20-8 to lead by as many as 18 and carry a 48-32 advantage into the halftime locker room.

OFFICIAL SCORER'S REPORT FINAL BOX NATIONAL BASKETBALL ASSOCIATION 7/21/2015 Freeman Collseum, San Antonio, TX Officials: #35 Billy Smith, #44 Janetta Graham, #55 Eric Brewton Time of Game: 1:56 Attendance: 6,846 VISITOR: Indiana Fever (8-8) NO PLAYER FG FGA 3P 3PA FT FTA OR DR TOT BS PTS ST 10 0 0 Tamika Catchings F 25:02 12 9 5 2 6 0 1 0 0 3 000 20 7 2 2 7 Marissa Colemar Lynetta Kizer 23:19 12:25 ò FCGG Lavshia Clarendon 20:45 2 2 2 0 1 Briann January ò 'n 20 23:27 2 33 Erlana Larkins 0 1 Natasha Howard 19:06 Ó ŏ ō 3 ń 10:07 21:32 040 32 leanette Pohler ō ŏ ō 04 040 000 Shavonte Zellous Maggie Lucas Natalie Achonwa 14:22 NWT - canadian national team Shenise Johnson - Coach's Decis TOTALS: 21 62 3 8 17 22 5 13 18 13 22 10 10 2 62 PERCENTAGES: 37.5% 77.3% TM REB: 7 TOT TO: 10 (16 PTS) HOME: SAN ANTONIO STARS (5-12) FG FGA NO PLAYER 3P 3PA FT FTA OR DR TOT ST TO BS PTS 33 Sophia Young-Malcolm F 32:02 0 0 2 8 10 0 2 20:00 25:43 26:23 Danielle Adams 3 2 3 5 FCGG 4 2 5 6 1 0 0 1 0 1 0 5 2 2 Jayne Appel Kayla McBride 1 4 0 1 0 0 6 14 18 28:29 8:01 4 0 4 5 51 Dearica Hamby 0 0 1 0 2 3 0 3 2 3 0 0 0 Sydney Colson Samantha Logic 22·48 0 0 2 0 1 2 0 0 1 2 0 20:34 13:13 ò 000 000 Kayla Alexa 0 1 0 1 Kalana Greene 2:47 n Alex Montgon Jia Perkins DND - right kno TOTALS: 45 5 10 21 25 5 29 34 18 19 6 20 2 80 PERCENTAGES: 50.0% TM REB: 9 60.0% 84.0% TOT TO: 24 (23 PTS) SCORE BY PERIODS 18 30 20 20 10 12 STARS

Technical Fouls - Defensive Three Second Fever (1): 6:41 3rd STARS: NONE

Pts. in the Pt. Fever 30 (15/37), STARS 28 (14/25 2nd Chance Pts. Fever 7 (3/6), STARS 4 (1/3) FB Pts. Fever 7 (3/7), STARS 14 (6/7)

Biggest Lead Fever 2, STARS 22 Lead Changes 6 Times Tied 2

GAME 17 – INDIANA 75, CONNECTICUT 73 (OT) July 28, 2015 – Mohegan Sun Arena

UNCASVILLE, Conn. – Tamika Catchings' fadeaway jumper with 6.5 seconds left in overtime was the exclamation point to a 75-73 victory as the Indiana Fever withstood a second-half rally to defeat the Connecticut Sun.

The Fever snapped a two-game losing slide while beating the Sun on the road for the second time this season, but it was Catchings' first and final buckets that grabbed headlines.

Just 38 seconds into the contest, she passed Diana Taurasi as the WNBA's second-leading regular season scorer as her 3-pointer helped Indiana streak to an early 11-0 advantage.

Already the league's career leader in steals and free throws, Catchings had 15 points and finished with eight rebounds to pull within 33 of passing Tina Thompson as the league's No. 2 all-time rebounder. Her five steals were a season-high.

Catchings and Shavonte Zellous guided the Fever into their first overtime contest of the season, snapping the Sun's unbeaten streak of three overtime wins. The Sun, after starting the year 7-1, lost for the seventh time in eight games, including twice to Indiana.

Off the bench, Zellous paced Indiana with 19 points on 9-of-17 shooting.

Overcoming a Connecticut defense that limited Indiana to seven fourth-quarter points and forced shot clock violations three times in the last three minutes of regulation, Zellous twice beat the shot-clock buzzer in overtime to stake Indiana to a 71-67 lead. Kelsey Bone's three-point play brought the Sun within 71-70 and Camille Little's 3-pointer put the home team into the lead for just the second time of the game, with 1:52 remaining in OT.

Catchings scored the game's final two buckets, though. First, she knotted the score with a reverse layup, then, after corralling a defensive rebound, she cradled the ball for a timeout with 33 seconds left

Zellous appeared on the verge of extending the narrow lead with free throws when she was fouled on an offensive rebound and tip with 18.6 seconds to play, but a common foul on Jasmine Thomas was ruled before her shot. It was Zellous' only rebound of the game, but perhaps the game's largest.

Indiana retained possession with a 14-second shot clock and Catchings canned her game-winner as she entered the lane and knocked down the 8-foot jumper for the 6,735th point of her career.

With the win, Indiana (9-8) leap-frogged past the Sun (8-8) into fourth place in the Eastern Conference standings.

Indiana matched a season high with 13 offensive rebounds, leading to 21 second-chance points compared to just four by Connecticut. The Fever's 35-31 rebound advantage was led by Catchings and another eight from Erlana Larkins, who also added four steals. Shenise Johnson added 13 points and seven rebounds in her first game since July 10.

Indiana led from the opening tip, but Connecticut used an 18-7 streak to knot the score at 63 with 6:14 remaining. Connecticut forced the Fever into consecutive shot clock violations, then took its first lead of the contest on Bone's layin with 3:50 left in regulation. Larkins knotted the score for Indiana 11 seconds later and Natasha Howard put the Fever back into the lead, 67-65. Bone tied the score again at 67 with 1:10 left. The Sun forced another shot clock infraction with 4.7 seconds left, but Alex Bentley's 3-point attempt was off the mark as regulation came to a close.]

Bone led the Sun with 14 points and Shekinna Stricklen added 12. Alyssa Thomas and Camille Little each had 10 points.

NATIONAL BASKETBALL ASSOCIATION OFFICIAL SCORER'S REPORT FINAL BOX 7/28/2015 Mohegan Sun Arena, Uncasville, CT Officials: #35 Billy Smith, #46 Tim Greene, #53 Jeff Smith Time of Game: 2:10 Attendance: 4,868 Indiana Fever (9-8) MIN FG FGA DR TOT BS PTS NO PLAYER 3P 3PA FT FTA OR ST TO 25 24 11 Marissa Coleman Tamika Catchings 20:51 0 6 0 31:29 Natalie Achonwa 16:37 4 6 3 15 0 0 13 6 6 0 1 1 ò Briann January 1 2 17 2 0 0 12 Lynetta Kizer 6:22 0 1 9 0 0 0 2 3 1 2 0 0 0 0 Layshia Clarendor Shavonte Zellous 020 0 0 2 0 0 2 0 Ó ō 32 Jeanette Pohlen 5:03 0 0 Friana I arkins 26:12 0 Maggie Lucas Natasha Howard 0 81 2 16 9 13 22 35 13 75 TOTALS: 33 7 14 17 13 3 PERCENTAGES: 40.7% 12.5% 77.8% TM REB: 17 TOT TO: 16 (20 PTS) HOME: CONNECTICUT SUN (8-8) NO PLAYER FG FGA DR TOT BS PTS 24:06 21:48 29:51 10 10 Alyssa Thoma Camille Little 3 2 4 2 4 2 1 2 1 5 3 0 4 1 3 4 11 6 7 Kelsey Bone 25:43 31:27 Jasmine Tho Elizabeth William 12:41 2 6 0 0 2 2 4 4 0 0 2 3 2 0 0 2 5 0 00022 3 2 5 2 000 13:33 25:40 a Gray 6 13 0 7 Kavla Pede Shekinna Stricklen 26:38 Kelly Faris 13 Chiney Ogw DND 28 65 5 20 12 14 7 24 31 19 17 7 18 7 73 TOTALS: PERCENTAGES: 43.1% 25.0% 85.7% TM REB: 6 TOT TO: 19 (18 PTS) 4 10T 7 8 13 6 FINAL 75 73 SCORE BY PERIODS 3 18 20 21 19 21 15 n the Pt. Fever 46 (23/42), St Thance Pts. Fever 21 (9/18), s. Fever 6 (3/5), SUN 7 (2/2) er 11, SUN 2

GAME 18 – INDIANA 84, NEW YORK 72 July 29, 2015 – Bankers Life Fieldhouse

INDIANAPOLIS — Implementing team toughness and receiving outstanding performances from Shenise Johnson and Briann January, the Indiana Fever snagged a convincing victory over the hottest team in the WNBA.

Johnson contributed a season-best 19 points in Indiana's 84-72 triumph over the visiting New York Liberty, which had won five straight games. January turned in 12 points, all in the second half, and added a season-high eight assists while taking control at the point down the stretch.

Indiana lifted its record to 10-8, extending its post-All-Star break winning streak to two. New York, the Eastern Conference leader, lost for just the sixth time in 18 games.

The Fever weren't happy with the way they finished the season's first half, mounting a five-game winning steak only to see it detour into a pair of losses before the All-Star Game. They talked about it. They vowed to make things right.

"We were able to kind of just let it go, refocus and come back refreshed," January said. "We really talked about attention to detail and not settling and holding each other accountable. I think we've come back and responded really well off of All-Star break."

Johnson – whom White describes simply as "a playmaker" – did her part, scoring in double digits for the seventh time in her last eight games. Johnson, acquired in an off-season trade with San Antonio, finished one point away from her career high. She totaled a team-high eight rebounds.

"It takes a while to transition," Johnson, who is averaging 11.1 points, said about adapting to her new club. "I have great teammates, and I'm still learning. At the same time, you just become a little more aggressive and confident as you start to understand it. I can play through my instincts now ... and that was kind of like a turning point for me."

January turned to her instincts, too, especially in the second half as she shifted into attack mode. The point guard committed only one turnover as Indiana held its total to 15 – compared to 21 for the Liberty. Indiana scored 24 points off of Liberty turnovers.

January's nifty pass to Maggie Lucas for a 3-pointer with 6:10 left in the game put the Fever up by 14 points. New York cut the margin to four with 4:19 left, but January's 4-of-4 shooting from the foul line helped keep the Liberty at bay in the final minutes.

"In the second half, down the stretch (it was January) stepping up and basically taking over," said Indiana's Tamika Catchings, who had 11 points.

Said White about January: "Her poise, her composure, her decision-making was really the best it's been all year. She was the catalyst and one of the main reasons that we could control the tempo for a majority of this game."

The Fever finished the month of July with a 6-2 record, their best monthly mark since going 6-1 in August of their WNBA championship season in 2012. Consistent effort and hard-nosed rebounding have played a big part.

Indiana outrebounded the Liberty, the WNBA's top rebounding team, by a 32-27 margin.

"... That doesn't happen very often," said Liberty Coach Bill Laimbeer. "We gave them way too many second shots. They had 19 points on second shots. That doesn't happen against us."

32	Jeanette Pohlen TOTALS:		DNP - C	oach 30	's Dec 63	ision 6	19	18	22	10	22	32	16	18	10	15	5	8
5	Layshia Clarendon		DND - L															
8	Maggle Lucas		15:22	2	_ 4	2	3	0	0	0	0	0	1	1	1	0	1	
	Lynetta Kizer		12:00	1	3	0	0	2	2	3	0	3	0	3	0	3	0	
2	Erlana Larkins		25:34	3	3	0	0	1	2	1	3	4	1	3	2	1	0	
33	Natasha Howard		5:05	1	2	ŏ	ő	ő	ō	ò	2	2	ò	2	ŏ	2	ö	
1	Shavonte Zellous	Ī	26:23	4	12	0	2	3	4	1	2	3	1	2	0	1	1	1
20	Briann January	Ğ	29:31	3	7	i	2	5	5	ō	2	2	8	ò	1	1	ŏ	4
12	Shenise Johnson	Ğ	27:16	8	14	ĭ	4	2	2	2	6	ė	3	1	ō	å	ŏ	
11	Natalie Achonwa	- 5	9:02	3	3	ŏ	ō	0	ó	6	1	1	ó	2	2	1	6	
25 24	Marissa Coleman Tamika Catchings	F	25:23 24:24	2	7 8	2	4	0 5	0 7	1 2	3	4 5	0	0	1	1 2	1 2	
<u> </u>	ME: INDIANA FEVER		MIN		FGA		3PA		FTA	OR	DR		A	PF	ST	то	BS	РТ
	PERCENTAGES:			4	0.3%	24	∠ 70	"	.076		M PCE	:B: 0			101	ΓO: 2 ⁻	(24	PI
	TOTALS:			28	58 8.3%	2	9 2.2%	14	.8%	7	20 M RE	27	13	23	8 TOT 1	21	6	-
9	Rebecca Allen		NWT - H															7
15	Brittany Boyd		4:46	. 0	0	0	0	0	0	0	0	0	0	0	1	2	0	
14	Sugar Rodgers		15:21	2	5	1	1	0	0	1	1	2	0	1	0	2	1	
2	Candice Wiggins		7:29	0	0	0	0	0	0	1	1	2	0	0	2	2	0	
41	Kiah Stokes		14:04	2	2	0	0	0	0	0	2	2	0	6	0	2	0	
17	Essence Carson		18:30	3	6	ŏ	1	ż	2	ó	1	1	1	Ö	1	ż	1	
7	Avery Warley-Talbert		7:47	0	2	0	0	1	2	1	1	2	0	1	0	1	0	
30	Tanisha Wright	G	27:45	5	11	0	1	3	3	1	0	1	3	3	1	2	1	•
10	Epiphanny Prince	Ğ	31:24	7	13	1	5	2	3	Ō	3	3	4	3	3	4	1	
8	Carolyn Swords	ċ	13:29	2	3	ŏ	ŏ	ŏ	ŏ	ō	2	2	1	4	ŏ	1	ō	
31	Tina Charles	Ė	35:18	6	12	ŏ	ò	6	8	ż	6	8	2	4	ŏ	3	2	1
<u>NU</u> 32	PLAYER Swin Cash	F	MIN 24:07	1	<u>FGA</u>	<u> </u>	3PA 1		FTA_	OR 1	DR 3	4	_A_	<u>PF</u>	ST 0	TO 0	<u>BS</u>	PI
	TOR: New York Liber	ty (1:			FGA			_								tenda		

Technical Fouls - Individual Liberty (1): Laimbeer 1:22 4th FEVER (1): White 4:19 4th

Pts. in the Pt. Liberty 38 (19/34), FEVER 24 (12/22) 2nd Chance Pts. Liberty 9 (1/2), FEVER 19 (7/7) FB Pts. Liberty 6 (3/6), FEVER 11 (3/4) Biggest Lead Liberty 2, FEVER 14 Lead Changes 8 Times Tied 3

87

GAME 19 – INDIANA 83, CONNECTICUT 70 August 2, 2015 – Bankers Life Fieldhouse

INDIANAPOLIS – Her balky right knee still gets sore at times, but that didn't stop Erlana Larkins from producing her breakout game of the 2015 season.

The 6-foot-1 forward, a rebounding phenom during the Indiana Fever's WNBA championship run in 2012, played like the Larkins of old Sunday. Her game-high 13 rebounds and 10 points off the bench provided a spark for an Indiana team that struggled mightily before pulling out an 83-70 victory over the visiting Connecticut Sun.

"I'm not sure if she'll be 100 percent this season," Indiana Coach Stephanie White said about Larkins, who sat out eight games with soreness earlier this season. "But what she showed tonight is exactly why she is such an important piece of what we do.

"(It is) her toughness, her mentality that she won't be denied. ... She's just a huge piece of the puzzle for us."

Larkins said she hurt her knee late during her season in Turkey – just before reporting to Indiana's training camp. She still deals with occasional soreness and is uncertain of her off-season plans if the knee problem persists. Meantime, Larkins knows she must play through the pain.

Seldom has Larkins been better than what she showed in the fourth quarter against Connecticut. She totaled six rebounds in the period, including three on successive possessions while the Fever were locking down the Sun with a 15-0 run in the final three-plus minutes.

"Tonight, you could tell she was so much more comfortable, so much more confident. A monster on the boards," Fever forward Tamika Catchings said.

Fever rookie center Natalie Achonwa, a standout all year, left the game in the first quarter after banging her surgically-repaired knee. She returned in the second half, but wound up playing only 7 minutes.

Achonwa did nothing wrong. The lineup of veterans Larkins, Catchings, Briann January, Shavonte Zellous and Shenise Johnson was simply playing too well to replace, especially late in the fourth quarter. The Fever outscored the visitors, 28-13, in the fourth while holding them to 3-of-13 shooting.

"We wanted those experienced players on the floor," White said, adding that her team "made every hustle play down the stretch."

Five Indiana players hit double-digit scoring, led by Johnson's 16 points. On a night when the Fever needed to ramp up its effort after falling behind by 11 in the first half, it turned into a true "team" victory after halftime.

"We just had to channel our inner toughness and go out there and get it done," Johnson said.

It was Indiana's third straight victory and eighth in the last 10 games. The Fever are 11-8 and in fourth place in the Eastern Conference – a half-game behind Chicago.

Kelsey Bone led Connecticut (9-9) with 20 points and Alyssa Thomas had 18.

Thanks in large part to Larkins, the Fever outrebounded the Sun, 37-20 – Indiana's largest advantage of the season. The Fever also established a new season high by making 28 free throws in 30 attempts – a season-best 93.3 percentage.

NATIONAL BASKETBALL ASSOCIATION OFFICIAL SCORER'S REPORT FINAL BOX 8/2/2015 Bankers Life Fieldhouse, Indianapolis, IN Officials: #15 Fatou Cissoko-Stephens, #45 Tom Mauer, #62 Jeff Wooten Time of Game: 2:02 Attendance: 6,601 VISITOR: Connecticut Sun (9-9) FG FGA BS PTS MIN 3P 3PA FT FTA OR DR TOT NO PLAYER Camille Little 22:11 0 0 2 5 18 20 2 0 5 10 Alyssa Thoma Kelsey Bone 28:56 16 31:56 ine Thomas 28:24 3 1 0 0 31:21 Alex Bentley Kayla Pedersen Shekinna Strick 10:26 3 0 0 0 0 1 0 0 1 0 2 0 1 1 1 010 0 1 2 0 3 0 2 2 0 4 3 5 2 0 0 18:20 11:36 10:56 na Stricki ò Chelsea Gray Elizabeth Will 0 Kelly Faris 3:41 0 Õ 0 0 0 0 Õ Ô 2 0 0 0 Ó Chiney Ogwumil DND - Right Knee 55 3 12 17 27 3 17 20 12 9 12 4 70 TOTALS: 25 PERCENTAGES: 45.5% 25.0% 63.0% TM REB: 13 TOT TO: 16 (20 PTS) HOME: INDIANA FEVER (11-8) NO PLAYER MIN FG FGA 3P 3PA FT FTA DR TOT ST TO BS PTS Marissa Coleman Tamika Catchings 12 8 4 23:49 25:00 11 10 40 1 4 3 6 5 3 Natalie Achony 9:07 Ó Shenise Johnson Briann January Friana I arkins 26:06 10 8 8 0 2 2 0 2 0 0 0 8 8 7 3 13 3 0 4 2 3 1000 0 0 24:56 11:55 12 Lynetta Kizer 0 0 4 0 0 ò aggie Lucas 7:39 0 7:18 1:19 2 2 2 0 ò Jeanette Pohlen DND - Conc Layshia Clarendo Symp 59 12 28 30 14 23 37 7 13 1 83 TOTALS: 25 5 PERCENTAGES: 42.4% 41.7% 93.3% TM REB: 6 TOT TO: 14 (14 PTS) SCORE BY PERIODS 16 23 13 28

Technical Fouls - Individual Sun: NONE FEVER (2): Coleman 3:42 3rd , Zellous 7:54 4th Pts. In the Pt. Sun 34 (17/27), FEVER 32 (16/32) 2nd Chance Pts. Sun 4 (1/1), FEVER 19 (6/10) FB Pts. Sun 9 (3/5), FEVER 2 (1/3)

Biggest Lead Sun 11, FEVER 16 Lead Changes 5 Times Tled 1

GAME 20 – CHICAGO 106, INDIANA 82 August 4, 2015 – Allstate Arena

ROSEMONT, III. – Elena Delle Donne led six double-figure scorers and the Chicago Sky recorded WNBA season highs for points and 63.2 percent shooting while racing past the Indiana Fever, 106-82, at Allstate Arena on Tuesday.

The Sky rode Delle Donne to a first-quarter lead, then buried Indiana by outscoring the Fever 53-35 over the second and third quarters.

The WNBA's leading scorer, Delle Donna finished with 19 points while Cappie Pondexter and Jamierra Faulkner had 16. Tamera Young and Betnijah Laney added 14 and 12 points, off the bench, and Erika de Souza finished with 10 in her fourth game in Chicago since being traded last week from Atlanta.

Eclipsing 70 percent shooting in both the first and second quarters, the Sky became the third team in WNBA history to shoot at least 70 percent in both quarters of a half. The Sky's 71.9 percent shooting in the first half (23-of-32) was the WNBA's best shooting half since July 4, 2013.

Maintaining a lead over Indiana in the Eastern Conference standings, Chicago swept its series with the Fever for the first time in its 10-year history and snapped the Fever's three-game win streak. In four victories over Indiana, the Sky won by margins of 23, 26, 6 and tonight's 24-point difference.

"They're a very talented team and good enough they could return to the WNBA Finals again," said Fever coach Stephanie White about the Sky, who beat Indiana in the 2014 conference finals to reach the league championship series.

"When we play with a tough defensive mentality, we can be a very good team," added White. "But when we don't, we struggle. Tonight was a combination of us lacking energy and them being really, really good."

Indiana led 18-14 in the early going before the Sky ended the first period with a 17-4 spurt to record the highest-scoring period, 31 points, the Fever had allowed all season. Delle Donne triggered the run with eight points of her own, then the Sky scored the first eight points of the second quarter.

The Sky took a 57-40 lead into halftime, then scored the first nine points of the third quarter to lead by 26, 66-40, before Maggie Lucas hit back-to-back 3-pointers for the Fever. Indiana used Lucas' spark for a 10-4 mini-run to cut the difference to 20, but after an offensive foul and double-technical foul called on Indiana's Shavonte Zellous – and a breakaway layup by Faulker – the Sky's lead reached 77-50

Zellous was ejected at the 2:44 mark of the third quarter. The Sky's lead ballooned to 32, 100-68, on Faulkner's three-point play with 4:33 left in the contest.

Lucas paced the Fever with 14 points, all in the second half on the strength of four 3-pointers. Marissa Coleman and Natasha Howard each scored 13 and Shenise Johnson added 11 for Indiana which returns to Bankers Life Fieldhouse on Friday to host the Atlanta Dream (7:00 p.m.) on Breast Health Awareness Night.

OFFICIAL SCORER'S REPORT FINAL BOX NATIONAL BASKETBALL ASSOCIATION 8/4/2015 Alistate Arena, Rosemont, IL Officials: #39 Michael Price, #49 Kevin Sparrock, #57 Donald Hudson VISITOR: Indiana Fever (11-9) NO PLAYER FG FGA Tamika Catchings Marissa Coleman Natalie Achonwa Shenise Johnson 16:17 19:39 17:09 18:32 20:19 11 7 5 9 4 FFCGG 03020 00000 2 4 0 1 3 13 6 11 7 Erlana Larkins Shavonte Zellous Lynetta Kizer Jeanetta Kizer 000370 3 4 8 5 12 4 3 3 14 13 124112 2 2 TOTALS: 75 10 20 25 12 17 29 17 9 13 1 82 20 19 PERCENTAGES: 34.7% 50.0% 80.0% TM REB: 13 TOT TO: 14 (20 PTS) HOME: CHICAGO SKY (13-8) PLAYER Elena Delle Donn Jessica Breland Erika de Souza Capple Pondexter Courtney Vanders 10 3 6 9 4 1 2 1 2 10:26 17:29 22:37 19:52 Allie Quigley Cheyenne Parker Jamierra Faulkne 15:40 22:31 0 2 7 6 6 1 2 4 10 11 7 2 0 0 0 203200 0 2 5 1 2 3 1 040100 2 4 16 14 12 2 20:08 19:45 16:17 0 0 0 00 Tamera Young Betnijah Laney 0 44 5 8 1 0 Jacki Ge DND - Leg Clarissa Dos S 10 68 5 15 20 32 39 28 23 10 14 13 106 PERCENTAGES: 63.2% 50.0% 75.0% TM REB: 3 TOT TO: 15 (15 PTS) SCORE BY PERIODS Fever SKY 18 26 22 31 17 27 25 22 Fever (3): Catchings 7:44 3rd , Zellous 2:44 3rd , Zellous 2:44 3rd SKY (1): Parker 3:25 4th Fever (1): 2:44 3rd Zellous (2nd Technical) SKY: NONE Pts. in the Pt. Fever 22 (11/33), SKY 48 (24/ 2nd Chance Pts. Fever 9 (3/13), SKY 6 (3/7) FB Pts. Fever 10 (4/5), SKY 21 (8/9) MEMO: Sky- New record for points in regulation game. Prev 105 vs NY 6/18/14

Copyright (c) 2015 NBA Properties, INC. All Rights Reserved

MEMO: Sky- Tied team record for blocks in game (I ast vs NY 7/20/13)

GAME 21 - INDIANA 106, ATLANTA 77 August 7, 2015 - Bankers Life Fieldhouse

INDIANAPOLIS - Goal No. 1 for the Indiana Fever was to slash and drive to the rim for high-percentage baskets. If that didn't work, maybe goal No. 2 could be realized: drawing fouls with their aggressive approach.

The Fever found success on both objectives – and thrived in various other ways, too – in a resounding 106-77 victory over the Atlanta Dream at Bankers Life Fieldhouse. Indiana thumped the Dream with 40 inside points. The Fever also set franchise records for made and attempted free throws, hitting 40-of-44.

"We came in with an attack mindset and our players executed it," Fever Coach Stephanie White said.

Indiana entered the game as only the WNBA's ninth-best free throw club at 77.4 percent. The Fever picked a fortuitous night to improve that mark with 90.9 percent foul shooting - against an Atlanta team that ranked No. 1 in fouls committed

The Fever lifted their season record to 12-9 ahead of four straight games on the road. They have won seven consecutive home games, tying the third-longest streak in franchise history.

"When you have the energy of the crowd behind you, if you're struggling, they give you an extra boost," White said about the Fieldhouse fans, who numbered 7,869 for Friday's Breast Health Awareness game, "If you're celebrating, it takes you to another level,

The Fever, wearing pink uniforms in honor of the evening's festivities, played aggressively but not always with smarts in the first half.

They led by just seven at halftime, but the first nine seconds of the third quarter provided a window to the rest of the night. Shenise Johnson swiped the ball from Atlanta's Shoni Schimmel and zoomed to a fast-break bucket. It ignited a 20-8 run for Indiana.

"I think her coming in and setting the tone right off the bat was great for us offensively," Fever forward Tamika Catchings said about Johnson. "And defensively, I think we all got energized from that and just kept it going."

An 11-0 Fever run to start the fourth quarter led to an 88-64 lead and shut the door on Atlanta, which lost its sixth straight game for a 7-14 record. It was a performance the Fever needed ahead of their road trip and after a 106-82 loss at Chicago earlier this week.

Indiana's 106 points against Atlanta ranked as the second-highest total in franchise history.

Five Fever scored in double figures: Coleman with 19, Catchings 18, Johnson 15, Lynetta Kizer 11 and Briann January 10. Johnson led Indiana with seven rebounds.

OFFICIAL SCORER'S REPORT FINAL BOX NATIONAL BASKETBALL ASSOCIATION 8/7/2015 Bankers Life Fieldhouse, Indianapolis, IN Officials: #24 Tony Dawkins, #34 Maj Forsberg, #38 Lamont Simpson Time of Game: 2:08

Me	TOD: Atlanta Danson C														At	tenda	nce: 7	,869
	ITOR: Atlanta Dream (7	-14						_										
NO	PLAYER		MIN	FG	FGA_	3P	3PA	FT.	FTA_	OR	DR.	TOT_	Α_	PF	ST	то	BS	<u>PTS</u>
5	Roneeka Hodges	F	21:25	4	7	4	6	0	0	0	1	1	0	2	0	2	0	12
12	Damiris Dantas	F	24:17	4	9	1	2	5	6	1	4	5	2	2	0	5	1	14
13	Aneika Henry	С	18:15	1	2	0	0	2	2	1	6	7	1	3	0	2	0	4
15	Tiffany Haves	G	22:05	4	8	0	1	2	3	0	0	0	1	6	1	2	2	10
23	Shoni Schimmel	G	21:28	3	5	1	2	1	1	0	4	4	3	4	0	7	1	8
21	Reshanda Gray		23:23	0	4	0	0	0	0	2	1	3	1	6	1	2	2	0
1	DeLisha Milton-Jones		14:05	2	4	1	1	0	0	0	1	1	0	4	1	2	1	5
4	Sydney Carter		23:38	0	4	0	2	1	2	1	2	3	1	1	1	3	0	1
35	Angel McCoughtry		26:33	6	16	0	0	11	12	5	3	8	3	2	2	1	1	23
10	Matee Ajavon		4:51	0	2	0	1	0	0	0	0	0	0	0	0	0	0	0
11	Cierra Burdick		DND - F	oot														
20	Sancho Lyttle		DNP - C	oach'	s Dec	ision												
	TOTALS:			24	61	7	15	22	26	10	22	32	12	30	6	26	8	77
	PERCENTAGES:			39	9.3%	46	3.7%	84	1.6%	1	M RE	B: 9		•	TOT	TO: 26	(27 F	PTS)

11	Cierra Burdick		DND - F	oot														
20	Sancho Lyttle		DNP - C	cach'	s Dec	ision												
	TOTALS:			24	61	7	15	22	26	10	22	32	12	30	6	26	8	77
	PERCENTAGES:			39	9.3%	4	6.7%	8	4.6%	-	TM RE	B: 9			тот	TO: 20	3 (27	PTS)
но	ME: INDIANA FEVER	(12-9)															
NO	PLAYER		MIN	FG	FGA	3P	3PA	FT	FTA	OR	DR	TOT	Α.	PF	ST	TO	BS	PTS
25	Marissa Coleman	F	26:05	5	11	2	5	7	7	1	2	3	4	4	0	2	0	19
24	Tamika Catchings	F	23:45	5	11	1	1	7	9	1	5	6	2	1	3	1	1	18
2	Erlana Larkins	С	19:39	3	5	0	0	0	0	2	1	3	1	0	1	0	2	6
42	Shenise Johnson	G	25:30	5	7	0	1	5	5	2	5	7	2	2	3	2	0	15
20	Briann January	G	21:47	3	5	1	2	3	4	1	0	1	3	4	3	1	0	10
12	Lynetta Kizer		21:29	3	5	0	0	5	5	1	4	5	0	4	0	3	2	11
33	Natasha Howard		15:07	3	6	0	0	2	2	0	5	5	0	3	2	0	0	8
8	Maggie Lucas		19:12	2	7	0	4	4	4	0	0	0	1	1	1	1	0	8
1	Shavonte Zellous		19:46	2	9	0	0	5	6	2	0	2	3	4	1	0	0	9
32	Jeanette Pohlen		7:40	0	2	0	1	2	2	0	1	1	0	0	0	0	0	2
11	Natalie Achonwa		NWT - C	Canad	ian Na	ationa	al Tea	m										
5	Layshia Clarendon		DND - C	oncu	ssion													
	TOTALS:			31	68	4	14	40	44	10	23	33	16	23	14	10	5	106

28.6%

90.9%

45.6%

15 29

Technical Fouls - Individual Dream (1): Cooper FEVER: NONE 6:06 4th

PERCENTAGES

SCORE BY PERIODS

Technical Fouls - Defensive Three Second Dream: NONE FEVER (1): 3:27 2nd

Pts. in the Pt. Dream 30 (15/29), FEVER 40 (20/41) 2nd Chance Pts. Dream 13 (3/7), FEVER 14 (5/11) FB Pts. Dream 12 (5/5), FEVER 13 (6/9)

MEMO: IND - Franchise record FTM (40) and FTA (44) MEMO: IND - 106 points is 2nd highest in franchise history MEMO: IND - 59 points (2nd half) ties franchise record

Biggest Lead Dream 2, FEVER 31 ead Changes imes Tied 9

TM REB: 8

TOT TO: 10 (8 PTS)

GAME 22 - INDIANA 73, WASHINGTON 62 August 11, 2015 - Verizon Center

WASHINGTON - Tamika Catchings scored a game-high 20 points, 10 in the fourth quarter, to pace the Indiana Fever to a 73-62 win over the Washington Mystics.

Catchings shot 9-of-18 from the floor and also finished with six rebounds to match Tina Thompson as the second-leading rebounder in WNBA history (3,070). She already is the league's second-leading scorer and its all-time leader in steals and free throws.

Overall, Indiana owned a 37-26 rebounding edge and used a dominant third quarter to overcome an early deficit to win for the fifth time in six games since the All-Star Break. Indiana evened the season series with Washington (2-2) and pulled into a third-place tie with Washington in the Eastern Conference, both at 13-9.

"I looked at this game like a playoff game," said Catchings, avenging a 2-point performance and a 68-50 loss here on July 17. "As a team, we left here with a bad taste in our mouths the last time."

Asked of tying Thompson on the league's all-time rebounding chart, Catchings quipped, "I'm old. That's what that means."

The 36-year old All-Star added, "It's important for me to go hard every time I step on the floor. It's the way I play."

Playing hard is how the Fever overcame its 12-point deficit midway through the second period.

"For us to come back like we did, with all our energy and hustle plays just to get back in the game by halftime, that was special," said Fever coach Stephanie White

Indiana led 11-9 early, but surrendered an 11-2 run to lose the lead. Back-to-back-to-back 3-pointers by Tierra Ruffin-Pratt, Tayler Hill and Ivory Latta staked the Mystics to a 29-17 lead with 6:20 left in the first half.

Remarkably though, Indiana led at the break and never looked back.

The Fever outscored the Mystics 15-2 to close the second quarter, then opened the third period with a 10-4 run. After three successive offensive rebounds, a driving layup by Tamika Catchings put the Fever ahead 44-35 with 5:11 left in the third.

Indiana dominated Washington 20-6 in the third period and enjoyed its largest lead at 52-37 on a short jumper by Lynetta Kizer. Washington scored the last seven points though, to pull within 52-44 entering the final quarter.

But the Mystics never got closer. Catchings made 4 of 5 shots in the fourth quarter and iced the game with a pair of free throws in the final minute.

Former University of Maryland and Mystics star Marissa Coleman added 11 points for the Fever. as did offseason trade acquisition Shenise Johnson who scored in double figures for the 11th time in the past 12 games, coinciding with a streak that has seen the Fever win 9 of 12.

Washington was led by Ruffin-Pratt's 17 points. Latta added 13 and Hill pitched in 12.

NATIONAL BASKETBALL ASSOCIATION OFFICIAL SCORER'S REPORT FINAL BOX 8/11/2015 Vertzon Center, Washington, DC Officials: #22 Tyler Ford, #35 Billy Smith, #4 Sue Blauch Time of Game: VISITOR: Indiana Fever (13-9) NO PLAYER MIN FG FGA 3PA OR Marissa Coleman 25 28:47 FFCGG 13 18 11 5 4 5 1 0 0 0 10000 2 0 3 0 2 3 0 3 0 1 5 3 9 1 1 3 0 0 2 2 0 00000 11 20 4 11 4 28:18 28:48 28:12 25:46 Tamika Catchings 24 2 42 20 Erlana Larkins e Johnson Sheni 2 Briann January Lynetta Kizer 10:07 0 33 tasha Howard 12:47 5 Ó 2 2 3 2 3 2 ŏ 'n Shavonte Zellous 18:57 Ô I avehia Clarendo 14:14 0 Maggie Lucas Natalie Achonwa NWT - Canadian National Team 32 Jeanette Pohlen DNP - Coach's Decision TOTALS: 70 2 7 11 12 12 25 37 18 19 10 10 2 73 PERCENTAGES TM REB: 7 42.9% 28.6% 91.7% TOT TO: 11 (4 PTS) HOME: WASHINGTON MYSTICS (13-9) NO PLAYER Tierra Ruffin-Pratt Emma Meessema Stefanie Dolson 28:48 12 4 7 0 0 O 01200 1 0 2 0 8 0 3 0 4 0 3 2 2 2 2 2 16:58 22:19 14:47 23:13 0 . 3 33 31 FCGG Natasha Cloud 3 5 2 2 2 1 0 0 2 13 12 Ivory Latta 23:02 30 20 LaToya Sande 2 5 0 0 0 0 2 5 5 12 0 0 2 3 2 0 2 4 1 1 0 2 2 0 4 0 1 0 Kara Lawson 13:52 11 2 23:55 0 0 2 4 1 Õ Õ 5 1 0 0 Kia Vaughn 0 0 2 0 0 0 Armintie Herrington 5:28 ñ Ally Malott DNP - Coach's Dec 8 62 TOTALS: 25 57 6 14 6 10 4 22 26 14 17 4 14 PERCENTAGES: 42.9% 60.0% TM REB: 7 TOT TO: 17 (18 PTS) SCORE BY PERIODS FINAL 73 62 21 17 20 13 21 18 MYSTICS Technical Fouls - Individual Fever (1): Johnson 6:20 3rd MYSTICS: NONE chnical Fouls - Defens Fever (1): 7:46 4th MYSTICS: NONE

d Change nes Tied

st Lead Fever 15, MYSTICS 12 Changes 3

e Second

Pts. in the Pt. Fever 32 (16/36), MYSTICS 32 (16/27) 2nd Chance Pts. Fever 9 (3/12), MYSTICS 7 (3/4) FB Pts. Fever 6 (2/2), MYSTICS 2 (1/4)

GAME 23 - INDIANA 75, PHOENIX 63 August 16, 2015 - US Airways Center

PHOENIX - If injuries can spark a team to inspired play, the Indiana Fever may have downed the Phoenix Mercury with just that inspiration.

The absence of both its centers, and first quarter stitches to starting guard Shenise Johnson, were the backdrop to a 75-63 Indiana blowout at US Airways Center.

Lynetta Kizer scored a career-high 19 points in her fourth start of the season, replacing Erlana Larkins who remained in Indianapolis with an injured left leg that required further evaluation from Fever medical personnel. Indiana was already playing without 16-game starting center Natalie Achonwa, who remained absent while helping the Canadian National Team earn a berth in the 2016 Olympics.

Minus Larkins and Achonwa, Indiana responded by outrebounding Brittney Griner and the taller Mercury, 37-33. The Fever used 19 assists on 31 field goals to shoot 44 percent from the floor to race past the defending champions.

Indiana's bench, averaging a WNBA-high 29 points per game, finished with 26 points. Six players scored at least seven points and the Fever defense limited Phoenix to 38 percent shooting. The Mercury, third in the WNBA in 3-point shooting percentage, missed all 13 attempts outside the arc.

It may have been a brief absence by WNBA Most Improved Player candidate Shenise Johnson that lit the Fever's fire.

The Fever trailed 9-8 when Johnson exited after an elbow to the left side of her forehead late in the first period. Seven minutes later, she returned after receiving stitches, but not after a 10-0 Indiana spurt led by Layshia Clarendon put the Feyer in the lead.

Clarendon, Johnson's replacement, ignited what would become a 20-6 Indiana streak, forcing Phoenix to call timeout when the Fever lead ballooned to 24-15. Clarendon scored six of her eight points during the early run, shooting 3-of-3 from the floor and setting the tone for Indiana the rest

Indiana took a 39-29 advantage into the halftime locker room, and saw its lead reach 19, 50-31, on a jumper by Kizer with 7:28 in the third. The Fever led by 23 with 3:52 in the third, 59-36, when a Johnson steal produced a sprinting layup and subsequent free throw by Shavonte Zellous.

The Mercury never posed a serious challenge thereafter, getting only as close as 12 at the final

In a return to her college hometown where she played at Arizona State, Briann January finished with 12 points and four assists while becoming the third-leading scorer in franchise history. Her perimeter defense was largely responsible for the Mercury's long-distance shooting woes

Johnson snapped a streak of seven straight games with double-figure scoring, but added seven rebounds, five assists, four stitches and a steal to her five points, Zellous scored 11 points, Marissa Coleman added nine points and five rebounds, and Tamika Catchings had four points and nine boards

The first of Catchings' rebounds, at the 7:34 mark of the first quarter, was the 7,031st of her career, pushing her past Tina Thompson as the second-leading rebounder in WNBA history. She also added two assists to become just the seventh player in league history with 1,400 assists.

OFFICIAL SCORER'S REPORT FINAL BOX NATIONAL BASKETBALL ASSOCIATION 8/16/2015 US Airways Center, Phoenix, AZ Officials: #42 Roy Gulbeyan, #55 Eric Brewton, #9 Denise Brooks Time of Game: 1:57 ince: 11,336 (Sellout) VISITOR: Indiana Fever (14-9) PLAYER MIN FG FGA 25 Marissa Coleman 24:01 4 2 8 2 0 0 3 0 1 0 0 3 0 1 0 4 1 6 5 3 4 2 6 9 4 7 2 20201 Tamika Catchings 31:02 24:49 25:43 ò 24 12 11 15 2 FCGG Lynetta Kizer 2 3 5 3 42 20 Shenise Johnson 8 1 5 1 5 12 Briann January 25:49 Shavonte Zellous 22:41 3 2 2 5 0 11 7 0 3 2 1 2 1 2 1 2 0 0 4 2 4 0 0 33 Natasha Howard 15:12 15:22 12:25 I avehia Clarendon 000 0 ŏ Maggle Luc te Pohlen DND DND - Left Leg Erlana Larkins TOTALS: 31 70 3 15 10 10 11 26 37 19 20 6 10 4 75 **PERCENTAGES** 100.0% TM REB: 5 TOT TO: 11 (6 PTS) HOME: PHOENIX MERCURY (15-9) NO PLAYER MIN FG FGA OR FT FTA DR TOT то BS PTS Candice Dupree DeWanna Bonner 30:27 9 9 7 3 0 3 0 4 7 2 2 2 5 3 5 2 4 1 3 2 1 2 0 0 00300 4 2 5 2 0 30:27 32:32 29:14 17:52 24 42 25 **Brittney Grine** 0 0 0 6 Monia e Currie 3 ò 17:22 2 6 0 45 10 Noelle Quinn 13:25 0 0 0 0 0 0 Marta Xargay 15:35 Ó Cayla Francis Mistie Bass 22 8 0 2 0 0 0 0 1 2 1 0 7:04 0 Alex Ha 0 0 2 Tiffany Bias ka Christon TOTALS: 60 0 13 17 19 7 23 26 33 14 12 3 10 4 63 **PERCENTAGES** 00.0% 89.5% TM REB: 3 TOT TO: 11 (16 PTS) SCORE BY PERIODS 2 19 14 12 19 20 15 24 15 MERCURY Technical Fouls - Individual Fever (1): Kizer 9:26 4th MERCURY (1): Dupree 6:41 4th

in the Pt. Fever 32 (16/32), MERCURY 34 (17/30) Chance Pts. Fever 12 (4/9), MERCURY 9 (2/4) hs. Fever 13 (6/6), MERCURY 6 (1/3)

MEMO: Fever - Kizer season high points 19 (prev. 17 vs Sea 7/8)

GAME 24 - INDIANA 79, LOS ANGELES 68 August 18, 2015 - Staples Center

LOS ANGELES - In a wild turn of events, the Indiana Fever used a season-high 10 3-point field goals to fuel their biggest comeback of the season, upending Los Angeles 79-68 at Staples Center.

It marked only the third Indiana road win over L.A. in 16 seasons, but it was the Fever's third straight road win to match a franchise record – for the 11th time in club history and the second time this season. Indiana won its fourth straight game overall, capturing its seventh victory in eight games and its 12th in the past 15 after beginning the season 3-6 under first-year coach Stephanie White

Tamika Catchings, who paced the Fever with 20 points, staged a gutty head-to-head individual matchup with another former University of Tennessee star, Candace Parker. In the end, Catchings got more from her Fever teammates.

Undeterred by its 14-point deficit at the half, Indiana raced back by outscoring L.A. 24-6 in the third. The Fever got six points from Marissa Coleman and five from Catchings in the period, while limiting the Sparks to 2-of-10 shooting in the quarter and taking advantage of nine L.A. turnovers.

Shavonte Zellous erased the deficit with a 3-pointer for a 48-48 tie score with 1:19 in the period.

A Coleman layup tied it again at 50, and her four-point play with 0.8 seconds left in the quarter may have been the most dramatic play of the game. Coleman buried a fallaway 3-pointer that fell through the net after the buzzer sounded and after the Sparks' Marianna Tolo was whistled for a foul. Officials reviewed the last-second shot and ruled it good with time still left on the clock. Coleman sank the subsequent free throw to give Indiana a 4-point lead after entering the period down 44-30.

Coleman's big plays were matched only by the dual between Catchings and Parker in which big play after big play featured one of the two former Tennessee forwards. The Catchings-Parker matchup was a heavyweight subplot. In the fourth quarter alone, the Lady Vols duo combined to shoot 6-of-10 from the floor, 11-of-12 at the line with seven rebounds and a pair of steals. Parker scored 12 of her 25 in the quarter, Catchings netted 11 of her 20.

Parker posted Catchings-esque numbers while approaching a quadruple-double. She finished with 10 rebounds, six assists and a Sparks-record eight steals. Catchings, the WNBA's No. 2 career scorer and rebounder and its all-time leader in steals and free throws, finished with a stat line including seven rebounds, three assists and two steals. All seven of her free throws came in the fourth quarter.

Parker, though, also contributed seven turnovers, five in the second half, in what was a key stat that defined the game's tale of two halves. After 10 Indiana miscues led to 17 Sparks points in the first half, 13 L.A. turnovers produced 15 points for the comeback-minded Fever in the second half.

Los Angeles knotted the score at 54 on Temeka Johnson's jump shot 30 seconds into the final quarter, and the Sparks led 58-57 on a layup by Tolo. The Fever captured the lead for good, however, on Briann January's 17-foot jumper with 7:30 to play to spark a 6-0 run and give Indiana what was then its biggest lead. Parker cut the lead to 3 on a driving layup and free throw that was matched by a nearly identical three-point effort by Catchings. A turnaround jumper by Parker made it 66-63, but the Sparks never got closer as Indiana controlled the glass with 11 of the game's last 13 rebounds while pulling away.

Kizer's offensive rebound with 3:44 remaining led to a layup by Shenise Johnson. After another Parker free throw, a Catchings layup staked Indiana to a six-point margin and spurred an end-of-game rally in which the Fever outgunned the Sparks 11-4 in the last three minutes.

8/18	FIONAL BASKETBAL 3/2015 STAPLES Cer cials: #21 Byron Jarre	nter, Lo	s Angel	98, CA	\ ^ #0	Dond	Llum	nh no c					OFF	CIAL	SCO	RER'S	REP	
	ITOR: Indiana Fever			ei Piic	e, " o	Daiyi	nulli	ршөу								e of G tenda		
	PLAYER	(MIN	FG	FGA	3P	3РА	FT	FTA	OR	DR	тот	Α	PF	ST	то	BS	PTS
24	Tamika Catchings	F	31:24	6	14	1	4	7	7	3	4	7	2	4	3	2	0	20
25	Marissa Coleman	F	26:40	5	14	3	5	- i	1	2	2	4	2	4	2	2	ŏ	14
12	Lynetta Kizer	Ċ	24:34	ž	9	ŏ	ŏ	1	2	5	6	11	1	1	0	1	Õ	5
42	Shenise Johnson	G	30:20	2	6	1	3	4	4	3	5	8	2	1	1	2	0	9
20	Briann January	G	29:50	5	10	2	3	4	6	2	2	4	3	1	1	3	0	16
5	Layshia Clarendon		7:24	1	2	1	1	0	0	1	1	2	1	0	0	3	0	3
1	Shavonte Zellous		21:21	1	5	1	2	0	0	0	1	1	2	3	1	- 1	0	3
8	Maggle Lucas		13:12	1	1	- 1	1	0	0	0	0	0	0	2	1	0	0	3
11	Natalie Achonwa		9:41	1	4	0	0	2	2	1	1	2	0	1	0	2	0	4
33	Natasha Howard		5:34	_ 1	3	0	0	0	0	2	0	2	0	0	0	0	0	2
2	Erlana Larkins		NWT - I															
32	Jeanette Pohlen		DNP - C	coach'	s Dec	ision												
	TOTALS:			25	68	10	19	19	22	19	22	41	13	17	9	16	0	79
	PERCENTAGES:			36	3.8%	52	2.6%	86	.4%	1	M RE	B: 5			TOT	TO: 18	3 (21 I	PTS)
	ME: LOS ANGELES PLAYER	SPARI	(S (8-17 MIN		FGA	3P	3PA	FT.	FTA.	OR	DR	тот	A	PF	ST	то	BS	PTS
0	Alana Beard	F	31:09	2	7	0	1	0	0	0	1	1	4	3	1	1	1	4
3	Candace Parker	F	34:43	8	14	0	4	9	12	2	8	10	6	4	8	7	3	25
42	Jantel Lavender	С	31:55	5	7	0	0	0	0	0	4	4	2	4	1	3	3	10
23	Ana Dabovic	G	31:19	4	10	0	3	4	4	3	2	5	1	1	0	6	0	12
20	Kristi Toliver	G	35:19	1	6	0	2	2	2	0	3	3	2	1	1	0	0	4
2	Temeka Johnson		18:39	4	8	1	2	0	0	1	2	3	1	5	0	0	0	9
14	Marianna Tolo		13:22	2	4	0	0	0	0	0	3	3	1	3	0	0	0	4
13	Farhiya Abdi		3:34	0	_1	0	1	0	0	0	0	0	1	0	1	0	0	0
15	Crystal Bradford		DNP - C															
5	Jennifer Hamson		DNP - C															
30	Nneka Ogwumike		DND - C				mpto	ms.										
31			DND - F			<u> </u>												
	TOTALS:			26	57	1	13	15	18	6	23	29	18	21	12	17	7	68
	PERCENTAGES:			48	5.6%	07	7.7%	83	.3%	1	M RE	B: 5			тот	FO: 19	(21	PTS)
	ORE BY PERIODS	.1			4	FINA												
Fev		20			5		79											
SP/	ARKS	21	23	6 1	8	•	38											
Тес	hnical Fouls - Defens Fever (1): 2:27 1st SPARKS: NONE	ive Thr	ee Seco	nd														

Fever 11, SPARKS 14 12

Pts. in the Pt. Fever 26 (13/37), SPARKS 38 (19/29) 2nd Chance Pts. Fever 15 (6/16), SPARKS 7 (2/4) FB Pts. Fever 9 (2/5), SPARKS 6 (2/3) MEMO: LAS: Parker - Franchise record high steals (8).

FEVER FRANCHISE & PLAYOFF HISTORY | 2000 to 2015: 16 Seasons, 12 Playoff Appearances, WNBA-Record 11 Consecutive

ver 23, MERCURY 5

GAME 25 - INDIANA 75, SEATTLE 63 August 21, 2015 - Key Arena

SEATTLE -The third quarter has become friendly to the Indiana Fever. And deadly to its opponents.

The Fever came back from a 6-point halftime deficit to throttle the Seattle Storm 30-9 in the third period en route to a 75-63 victory at Key Arena in Seattle. Indiana established a franchise record with its fourth consecutive road win, eclipsing 11 previous three-game streaks. The Fever won their fifth straight game overall, captured their eighth win in nine games, and their 13th in the past 16 since opening the season 3-6.

More importantly, Indiana kept pace in the Eastern Conference, maintaining sole possession of second place just two games behind front-running New York (18-7) whom the Fever play Sunday in Indianapolis.

It was the second time in three nights and two West Coast cities the Fever trailed at the intermission, only to take the lead after a dominant third quarter. At Los Angeles on Tuesday, the Fever turned a 14-point deficit into a 24-6 third-quarter run and an eventual 25-point turnaround that resulted in an 11-point win, just Indiana's third ever at Staples Center.

The win marked just the Fever's fourth ever in Seattle, but the seventh time in eight meetings the Fever has beaten the Storm. Indiana swept the series for the second straight season and swept a three-game West Coast trip for the first time in its history.

Indiana opened its overwhelming third period with a 7-0 run capped by Briann January's 3-pointer that gave the Fever the lead at 44-43. Scoreless in the first half and returning to her home state, January finished with nine points and paced Indiana with seven in the pivotal quarter, while Tamika Catchings and Lynetta Kizer both pitched in six.

Moments later, Indiana took the lead for good on Kizer's bucket for a 46-45 lead. Catchings made it a three-point margin and Shenise Johnson made it six with a 3-pointer at the 5:23 mark. Free throws by Catchings pushed the opening run to 16-2 as the Fever opened an 8-point margin. The third period onslaught received exclamation points from Shavonte Zellous and Jeanette Pohlen, each adding 3-pointers in the final minute as the Fever led 67-52 heading to the final frame.

The key to the game-changing surge after intermission? Rebounding and defense. The Storm had enjoyed 68 percent shooting and a 17-9 rebounding edge in the first half, but the Fever harassed the Storm into just 3-of-15 shooting (20 percent) and corralled 12 of 16 caroms in the third quarter.

"As the game progressed, I thought our depth wore [Seattle] down," said coach of the year candidate and Fever coach Stephanie White. "They read and space the floor so well that they got whatever they wanted in the first half. But we turned up the intensity and got some easy buckets, and that led to being more aggressive on offense, too."

"We attacked more and that got [Seattle] on their heels."

Johnson led all Indiana scorers with a game-high 16 points, while Catchings and Kizer each finished with 14. Seattle got 15 points from rookie Jewell Loyd, with Sue Bird, Alysha Clark and Ramu Tokashiki each adding nine.

NATIONAL BASKETBALL ASSOCIATION

OFFICIAL SCORER'S REPORT FINAL BOX

Officials:	#42 Roy Gulbeyan,	#44 Janetta	Graham,	#53 Jeff Smith

	cials: #42 Roy Gulbeya			tta Gr	aham,	#53	Jeff S	mith								of Gatenda		
	ITOR: Indiana Fever (* PLAYER	10- 9)	MIN	EG	FGA	9D	3РА	FT	FTA	OR	DR	тот	Α	PF	ST	то	De	PTS
24	Tamika Catchings	F	27:07	6	10	0		- ;	2	0	3	3	3	2	3	10	0	14
25	Marissa Coleman	F	24:10	1	6	1	0 5	0	0	1	3	4	4	1	4	Ö	0	3
12	Lynetta Kizer	ć	24:21	6	10	ö	0		2		٥		7	3	7	2	ŏ	14
42	Shenise Johnson	Ğ	31:12	6	11	2	3	2	4	2	3	5 5	2 3	4	ö	ő	ŏ	16
20	Briann January	G	31:38	3	12	- 4	5	2	2	ő	2	2	3	7	2	3	1	9
20	Briann January	G	31:30	3	12	-	9	2		U			3	- 1		3	- 1	9
1	Shavonte Zellous		19:58	1	5	0	2	5	5	0	2	2	0	3	0	1	1	7
33	Natasha Howard		4:23	1	2	0	0	0	0	0	1	1	0	1	0	0	0	2
11	Natalie Achonwa		14:05	1	3	0	0	1	2	1	0	1	0	1	1	1	0	3
5	Layshia Clarendon		15:47	1	4	0	0	2	2	3	1	4	2	1	1	1	0	4
32	Jeanette Pohlen		7:20	1	2	1	2	0	0	0	0	0	0	0	1	0	0	3
2	Erlana Larkins		NWT - L															
8	Maggie Lucas		DNP - C	oach'	s Deci	ision												
	TOTALS:			27	65	5	17	16	19	9	18	27	17	17	13	8	2	75
	PERCENTAGES:			41	1.5%	2	9.4%	8	4.2%	TM	/ REE	3: 10			тот	TO: 1	1 (2	PTS)
но	ME: SEATTLE STORM	77_2	n)															
	PLAYER	(1-2	MIN	FG	FGA	3P	3РА	FT	FTA	OR	DR	тот	Α	PF	ST	то	BS	PTS
32	Alysha Clark	F	24:37	3	5		2	-:-	4	0	4	4	2	1	0	0	1	9
7	Ramu Tokashiki	F	23:49	4	10	ŏ	ō	1	2	ŏ	2	2	ō	4	ŏ	1	ż	9
4	Crystal Langhorne	ċ	29:43	3	6	ŏ	ŏ	ö	2	ŏ	-	5	2	ō	1		ō	6
24	Jewell Loyd	Ğ	29:03	7	11	1	1	ŏ	ō	1	5 5	ĕ	ī	1	'n	3	ŏ	15
10	Sue Bird	Ğ	30:06	3	10	- i	3	2	3	ò	2	ž	3	3	1	4	ŏ	9
		_		-		•	-	_	•	-	-	-	٠	٠	•		٠	·
9	Markeisha Gatling		17:00	0	0	0	0	3	4	2	4	6	1	4	0	2	0	3
4	Jenna O'Hea		18:30	1	2	1	2	0	0	0	0	0	0	2	0	4	1	3
23	Kaleena Mosqueda-		17:19	3	7	1	4	0	0	0	3	3	0	2	1	2	0	7

SCORE BY PERIODS	1	2	3	4	FINAL
Fever	25	12	30	8	75
STORM	22	21	9	11	63
STORW	~	21		• • •	00

9:55

DND - Ha DNP - Co

DND - Kn

3 0 0 0

> 12 9

33.3%

4

1

- Coach's De

25

46.3%

ochnical Fouls - Individual Fever (2): Catchings 0:03.1 2nd , Zellous 4:02 3rd STORM: NONE

Technical Fouls - Defen Fever (1): 4:09 2nd STORM: NONE

Angel Goodrich

Monica Wright

PERCENTAGES:

TOTALS:

Pts. in the Pt. Fever 30 (15/26), STORM 32 (16/29) 2nd Chance Pts. Fever 11 (4/8), STORM 7 (3/4) FB Pts. Fever 2 (1/1), STORM 0 (0/0)

er 18, STORM 7

3 25 28

TM REB: 11

0

0

15

60.0%

2

0 0

TOT TO: 19 (20 PTS)

4 63

3 19

GAME 26 - INDIANA 80, NEW YORK 79 August 23, 2015 - Bankers Life Fieldhouse

INDIANAPOLIS - The hottest team in the WNBA just kept pushing, kept climbing ahead in the Eastern Conference

The Indiana Fever made another move Sunday night - a bold and important move. Indiana knocked off the conference's first-place team, the New York Liberty, in a stirring 80-79 outcome at Bankers Life Fieldhouse. The Fever chiseled New York's lead to one game with eight regular-season outings remaining.

That makes six consecutive victories and wins in nine of the last 10 games for the Fever (17-9). They are 14-3 since a 3-6 start to the season.

Not that it has been easy. The Fever defied WNBA norms by winning four consecutive road games recently, including three that tested their stamina against far West teams. The Fever traveled all day Saturday from Seattle, tried to get their body clocks back on Eastern time and prepared for the Liberty's visit

It boiled down to mental toughness, something the Fever have stockpiled in recent weeks, according to Coach Stephanie White.

"I think it starts with Tamika," White said of All-Star Tamika Catchings. "Our team embodies her mentality. She wills us to victory.'

Sunday, the Fever went right to work, opening a 12-point lead with some nifty first-half shooting. But New York chipped away, tying the game at 65 early in the fourth quarter. Game on.

With 1:30 remaining in the final quarter, Shenise Johnson connected from the wing to give Indiana its 80-79 edge. Defense took over from there for both clubs, and the outcome came down to New York's final possession with 19.6 seconds left.

White and the Fever suspected the Liberty would want either guard Epiphanny Prince or forward Tina Charles to get the ball. Those two combined for 33 points Sunday night. The Fever talked about their defensive plan during a timeout.

When play resumed, Prince kept the ball on the perimeter. She tried to burst past Fever guard Briann January once, twice, three times. January fought successfully to stay in front of her.

"We just wanted to try to make whatever shot they got as difficult as possible," White said. "We wanted to try to get the ball out of Prince's hands, but she did a good job of maintaining it, and Bri did a heckuva job with her one-on-one defense.'

With about one second left, Prince lofted up a 16-footer that missed. Layshia Clarendon rebound-

Said Catchings: "Bri is probably one of the best on-ball defenders, period, in this league. To get by her one-on-one is hard.

Catchings led Indiana with 14 points and seven rebounds. Natalie Achonwa and Maggie Lucas came off the bench for 11 points apiece. Johnson and Lynetta Kizer each scored 10 as the Fever guaranteed themselves at least a .500 regular-season mark for the first time since 2012.

Charles scored 18 points and Prince had 15 to lead New York. Brittany Boyd added 14 points.

NATIONAL BASKETBALL ASSOCIATION OFFICIAL SCORER'S REPORT FINAL BOX 8/23/2015 Bankers Life Fieldhouse, Indianapolis, IN Officials: #25 Tiffany Bird, #62 Jeff Wooten, #9 Denise Brooks Time of Game: 1:56 VISITOR: New York Liberty (18-8) NO PLAYER BS PTS FG FGA 3P 3PA OR DR TOT 32 31 Swin Cash Tina Charles 12:01 31:27 0 0 0 3 3 2 16 18 2 15 9 1 3 14 12 Carolyn Swords 9:36 Epiphanny Prince Tanisha Wright 33:39 5 4 0 30 31:51 17 Essence Carson 7:29 2 6 0 0 0 0 0 0 2 0 0 11 1 0 0 1 4 1 1 1 200600 1 3 0 0 3 0 1 6 0 6 1 3 0 4 3 1 1 0 04000 4 8 2 14 2 3 29:39 2:53 21:45 41 7 15 Kiah Stokes Avery Warley-Talbert 1 0 Britta ny Boyd 6 Sugar Rodge 4:29 1 2 0 0 0 Õ 0 0 0 NWT - Knee 32 68 2 8 13 18 10 22 32 8 10 5 79 TOTALS 25.0% 72.2% TM REB: 6 TOT TO: 10 (9 PTS) PERCENTAGES: 47.1% HOME: INDIANA FEVER (17-9) NO PLAYER MIN FG FGA 3P 3PA FT FTA OR DR TOT PF ST TO BS PTS Marissa Coleman Tamika Catchings 25 24 12 14:38 32:08 9 3 6 FCG 00010 5 14 10 10 9 13 1 7 0 1 1 Lynetta Kizer Shenise Johnson Briann January 28:47 0 4 5 23:53 26:02 Layshia Clarendon Natalle Achonwa 20:52 10 2 1 0 5 11 1 3 0 3 3 4 0 0 0 5 05024 3 2 0 1 0 0 0 1 0 16:30 Natasha Howard 000 33 2:16 3 0 1 4 03 2 000 0 8 11 Shavonte Zellous 19:18 6 3 ò ò ō Maggie Lucas Erlana Larkins DNP - Coach's Decision 19 24 7 25 32 2 14 15 17 17 1 80 TOTALS: 27 56 7 PERCENTAGES: 48.2% 46.7% 79.2% TM REB: 5 TOT TO: 15 (13 PTS)

chnical Fouls - Individual Liberty (1): Wright 6:38 2nd FEVER: NONE

SCORE BY PERIODS

Pts. In the Pt. Liberty 40 (20/35), FEVER 14 (7/18) 2nd Chance Pts. Liberty 17 (7/10), FEVER 7 (2/4) FB Pts. Liberty 6 (1/4), FEVER 2 (1/1)

2 26 27

17 15 16 10

Lead Liberty 2, FEVER 12

GAME 27 - LOS ANGELES 81, INDIANA 79 August 26, 2015 - Bankers Life Fieldhouse

INDIANAPOLIS - Gary Kloppenburg, an Indiana assistant coach, mentioned something after Wednesday night's difficult loss that resonated with Fever Head Coach Stephanie White.

"I think Klop said it best: It's a humbling league," White said. "It really is."

The Fever learned that the hard way as they saw some positive streaks take a hit in an 81-79 defeat to the Los Angeles Sparks at Bankers Life Fieldhouse. Their overall winning string ended at six games. Their home winning streak was snapped at eight.

The second-place Fever (17-10) dropped to 1 ½ games behind New York in the WNBA Eastern Conference.

Perhaps the Fever's worst sin Wednesday night was allowing the visitors - who trailed by 12 in the first half after Indiana opened with a myriad of successful driving layups – to keep the game close in the second half.

The Fever, as White said, played "with energy but not necessarily focused energy." The Indiana lead began to dissipate amid some hurtful turnovers - nine in the second half - along with missed boxouts and defensive assignments. And the Sparks, who had four starters in double-figure scoring,

Also, Los Angeles' Candice Parker started to heat up, scoring 11 in the second half to wind up with 15 points, 10 rebounds and nine assists. One more assist and she would have collected only the sixth triple-double in WNBA regular-season history.

Los Angeles (11-17) took its first lead, 59-57, on a Crystal Bradford's 3-pointer with 2 minutes left in the third quarter. The Sparks grabbed their biggest lead, 78-71, on Ana Dabovic's trey with 4:52 remaining in the game

However, with 28.9 seconds left, January buried a 3-pointer to tie it at 79. After a timeout, the Sparks' Dabovic hit a 15-footer, making a nice shot with January in her face. Los Angeles led by two.

With 6.1 seconds remaining, the Fever had one possession to score. They called a play with three potential options: Getting the ball to Tamika Catchings, finding January on the perimeter or freeing somebody to drive to the bucket.

Parker blanketed Catchings, and January couldn't get loose. Shavonte Zellous drove to the basket and was fouled with 1.9 seconds remaining. But she missed the free throws.

The Fever, whose slashing style led to 12 first-half layups, began settling for jumpers in the second half and field goals became harder to find

Three Fever players scored in double figures, led by Shenise Johnson, who surpassed 1,000 points in her career with 16. Lynetta Kizer scored 12. Catchings had 10 points and 10 rebounds for the 95th

Catchings also collected five steals to give her 1,002 for her career. That made her the first WNBA player to hit 1,000.

NATIONAL BASKETBALL ASSOCIATION OFFICIAL SCORER'S REPORT FINAL BOX 8/26/2015 Bankers Life Fieldhouse, Indianapolis, IN Officials: #31 Arry Bonner, #41 Cheryl Flores, #55 Eric Brewton Time of Game: 1:56 VISITOR: Los Angeles Sparks (11-17) NO PLAYER MIN FG FGA 3P 3PA FT FTA OR DR TOT TO BS PTS 36:39 37:54 Jantel Lavender Candace Parker 10 10 0 1 0 2 3 39002 17 FFCGG 74084 4 10 36205 10 4:10 36:51 35:55 002 1 2 1 Marianna Tolo 2 Ana Dabovic Kristi Tollvar 15 4 2 0 2 5 0 0 8 6 1 020 530 010 0 2 2 250 510 Temeka Johnson 19:44 3 5 1 0 15 5 13 0 Crystal Bradford Jennifer Hamson 23:20 5:27 0 Farhiya Abdi DNP - Coach's Dec Alana Board DNP - Coach's Dec - Knee TOTALS: 8 21 17 24 9 21 30 20 19 10 9 3 81 PERCENTAGES: 38.1% 70.8% TM REB 6 TOT TO: 10 (11 PTS) HOME: INDIANA FEVER (17-10) MIN NO PLAYER FG FGA DR TOT TO BS PTS 27:03 31:14 27:02 10 11 7 4 2 0 0 4 0 222 3 2 2 0 100 4 6 10 1 40 FC 10 12 Tamika Catchings Lynetta Kizer Shenise Johnson 0 O D 22:46 11 Briann January Layshia Clarendon 5 13:43 1 0 1 0 040 6 0 8 2 0 Ò 0 0 1340 Shavonte Zellous Natalie Achonwa 25:56 12:58 20 11 3 Maggle Lucas 9:46 33 2 32 DNP - Co DND - Left Leg DNP - Coach's De Jeanette Pohler 63 16 14 19 9 23 32 16 21 7 15 TOTALS: 30 5 PERCENTAGES: 47.6% 31.3% 73.7% TM REB: 12 TOT TO: 15 (12 PTS) SCORE BY PERIODS 23 18 18 19 Sparks FEVER Technical Fouls - Defensive The Sparks: NONE FEVER (1): 1:45 2nd Pts. in the Pt. Sparks 30 (15/29), FEVER 36 (18/34) 2nd Chance Pts. Sparks 8 (2/6), FEVER 13 (6/10) FB Pts. Sparks 6 (2/5), FEVER 6 (2/4) Biggest Lead Sparks 7, FEVER 12 Lead Changes 3

MEMO: IND - Catchings becomes 1st player in WNBA history with 1,000 steals (1,002)

MEMO: IND - Johnson passes 1,000 career points (1,013)

GAME 28 - ATLANTA 90, INDIANA 84 August 28, 2015 - Bankers Life Fieldhouse

INDIANAPOLIS – A growing unease settled over the Indiana Fever on Friday night after the team's second consecutive loss at home.

"I'm really disappointed in this one," Indiana Coach Stephanie White said after her club fell by a 90-84 count to the Atlanta Dream. "I felt like Atlanta outworked us. They played - and I mean this ... as a compliment - with reckless abandon.

"They got every loose ball. They got every hustle play. They wanted it more than we did, and they deserved to win.'

Also, turnovers eroded any hopes the Fever had, especially in the fourth quarter when they committed seven, leading to 13 Dream points. Indiana totaled 19 turnovers in the game, from which Atlanta scored 24 points.

The loss to Atlanta, on the heels of Wednesday's defeat to Los Angeles, left the Fever at 17-11 and in a second-place tie with Chicago in the WNBA Eastern Conference. Indiana, the league's hottest team when the week started, must travel for a Sunday game at Tulsa, which has won four in a row.

Forward Tamika Catchings, who led Indiana with 24 points and seven rebounds against Atlanta, said teams saw a Fever club that won 14 of 17 games at one point and began making adjustments.

"We have to keep getting better," Catchings said.

It didn't help Friday night that the Fever lost point guard Briann January in the first half with a sore knee. Reserve Layshia Clarendon played well - a career-high 17 points on 8-of-16 shooting - but January's experience might have aided the Fever in some difficult situations.

I think her absence was key and not only offensively because of the turnovers," White said. "She's our defensive anchor. She sets the tone for us on the defensive end."

Indiana turned in spurts of strong play but couldn't maintain it. They burst to a 10-0 lead at the start and led by 12 later in the half. However, Atlanta (12-16) played like a "desperate" team, as White phrased it, and never let up.

When Catchings made a pair of free throws with 2:15 left in the game, the Fever trailed by one. But the Dream went on a 5-0 run that closed out the victory. On two different possessions during that stretch, Atlanta missed shots but got offensive rebounds to keep the ball from the home team.

"I'm not saving we didn't play hard." White emphasized. "I'm saving that (the Dream) wanted it more. You have to sacrifice everything at that point to put a body on somebody and box out. ... To me, it was more of a lack of discipline than a lack of effort."

Shenise Johnson joined Catchings and Clarendon in double figures for Indiana, tying her season

Tiffany Hayes led Atlanta with a career-best 28 points, including a 14-of-15 mark from the free

OR: Atlanta Dream (* PLAYER Angel McCoughtry Damiris Dantas Sancho Lyttle Offiany Hayes Shoni Schimmel	12-1 F C	6) MIN 15:20	FG												of G		
PLAYER Angel McCoughtry Damiris Dantas Sancho Lyttle Offany Hayes	F	MIN	FG														
Angel McCoughtry Damiris Dantas Sancho Lyttle Tiffany Hayes	F				3P	зра.	FT	FTA	OR	DR	TOT	A	PF	ST	TO	RS	PTS
Damiris Dantas Sancho Lyttle Diffany Hayes	F		3	12	0	1	5	6	0	2	2	2	2	- 4	2	0	-11
Sancho Lyttle Tiffany Hayes		10:00	ő	0	Ö	ó	2	2	0	ō	o	0	1	v.	ō	0	2
Tiffany Hayes		23:40	2	5	Ď	0	2	2	1	7	8	1	3	o	1	0	ē
	G	34:54	6	13	2	8	14	15	1	1	2	1	5	T	2	0	28
	G	23:30	1	4	1	2	2	2	0	2	2	2	2	1	2	0	
Matee Ajavon		24:49	7	9	0	1	3	5	3	4	7	2	3	3	2	1	17
Reshanda Gray		13:48	3	5	0	0	2	2	1	0	1	0	5	0	1	0	E
nelka Henry		8:37	1.	2	D	0	0	0	0	0	0	0	2	0	2	0	. 2
Sydney Carter		18:27	2	7	0	3	0	0	0	1	1	1	2	10	1	1	4
DeLisha Milton-Jones		23:55	3	6	0	1	1	2	3	4	7	0	3	3	1	0	7
Roneeka Hodges		DNP-		4 44 44													
TOTALS:			28	63	3	14	31	36	9	21	30	9	28	11	14	2	90
PERCENTAGES:			4	4.4%	21	.4%	8	3,1%	1	MR	B; 9			TOT	10, 15	(15	PTS)
E INDIANA FEVER	17.1	11															
LAYER		MIN	FG	FGA	3P	3PA	FT	FTA	OR	DR	TOT	A	PF	ST	TO	BS	PTS
Marissa Coleman	F	19:02	2	7	0	2	0	0	0	2	2	0	2	1	0	0	- 4
amika Catchings	F	28:30	6	10	- 1	3	11	11	0	7	7	3	3	3	1	0	24
ynetta Kizer	C	21:05	1	3	D	0	2	2	1	1	2	.0	4	2	3	D	4
Shenise Johnson	G	32:17	6	10	3	4	4	4	2	3	5	1	6	0	5	0	19
Briann January	G	8:41	0	1	D	1	0	0	D	1	- 1	2	1	0	0	0	
Natalie Achonwa		9:20	0	0	0	0	. 3	2	1	1	2	0	3	0	0	0	1
													-				17
																	2
																	2
		1.40		59	-	17		_		19	24	10		9	18	1	84
				5.8%	- 00	2%	-			V RE	a- 11	-		TOT	0 15	124	PTS
337.75733																	
RE BY PERIODS	1			4													
		17 2	6														
nical Fouls - Individual Pream: NONE EVER (1): Achonwa 5	:28	2nd															
	yoleks Henry yotney Carter belisha Million-Jones letera Burdick toneeka Hodges TOTALS: PERCENTAGES: E: INDIANA FEVER (* LAYER darissa Coleman amika Catchings ynetta Kizer henise Johnson triann January latale Achonwa ayshia Clarendon latasha Howard chavonte Zellous fragel Lucas criana Larkins eanette Pohlon TOTALS: E BY PERIODS 1 R 2 ical Fouls - Individual ream: NONE EVER (1): Achonwa 5 the Pt. Dream 46 C; Porem 16 E Poream 46 C; Porem 16 E Poream 46 E Porea	yolay Henry yolay Carter beLisha Militon-Jones iterra Burdick toneaka Hodges TOTALS: PERCENTAGES: E: INDIANA FEVER (17-1 LAYER darissa Coleman F amika Catchings F yoreta kizer henise Johnson G striann January G latale Achonwa ayshia Clarendon latasha Howard shavonte Zellous daggle Lucas ridana Larkins eanette Pohlen TOTALS: PERCENTAGES: EE BY PERIODS 1 1 4 1 1 1 1 1 1 1 1 1 1 1 1 1 1 1 1 1	March Marc	Notical Henry 18:37 1 19 19 19 19 19 19 19	wolks Henry yorkey Carter bollshis Million-Jones letera Burdick DNP - Cosch's Dec TOTALS: 28 63 PERCENTAGES: 28 63 PERCENTAGES: 28 63 PERCENTAGES: 28 63 PERCENTAGES: 44.4% E: INDIANA FEVER (17-11) PLAYER MIN FG FGA and a fairs as Coleman F 19:02 2 7 amika Catchings F 28:30 6 10 ynotta kizer C 21:05 1 3 intention Johnson G 32:17 6 10 intention Johnson G 32:17 6 intention	validate Henry vightey Carter belishs Million-Jones letra Burdick DNP - Coacht's Decision TOTALS: E: INDIANA FEVER (17-11) LAYER MIN FG FGA 3P LAYER MIN FG FGA 3P LAYER F 19:02 2 7 0 amika Catchings F 28:30 6 10 1 amika Catchings F 28:30 6	Nortical Henry 1	Indicate Indicate	Mailton Henry Mailton Mailton	\text{malika Henry \text{molika Henry \text{yorkey Carter} 18:27 2 7 0 3 0 0 0 0 \text{2 property of the	\text{insike Henry \text{yorkey Carter} 18:27 2 7 0 3 0 0 0 0 0 0 \text{ 1 rot bulsha Million-Jones \text{ 18:27 2 7 0 3 0 0 0 0 0 \text{ 1 rot bulsha Million-Jones \text{ 18:27 2 7 0 3 0 0 0 0 1 \text{ 2 3 4 \text{ NWT - Foot \text{ NWT	Mailton Henry Mailton Mailton	Insika Henry yorkey Carter 18:27 2 7 0 3 0 0 0 0 0 0 0 0 0 0 0 0 0 0 0 0 0	Insika Henry yorkey Carter 18:27 2 7 0 3 0 0 0 0 0 0 0 0 2 yorkey Carter 18:27 2 7 0 3 0 0 0 1 1 1 1 2 2 3 4 7 0 3 3 yorkey Carter 18:27 2 7 0 3 0 0 0 0 1 1 1 1 2 3 4 7 0 3 3 yorkey Carter 18:27 2 7 0 3 0 0 0 0 1 1 1 1 2 3 4 7 0 3 3 yorkey Carter 18:27 2 7 0 3 0 0 0 0 1 1 1 1 2 3 4 7 0 3 3 yorkey Carter 19:28 63 3 14 31 36 9 21 30 9 28 PERCENTAGES: 28 63 3 14 31 36 9 21 30 9 28 PERCENTAGES: 44.4% 21.4% 86.1% TM REB: 9 2 1 1 1 1 1 1 1 1 1 1 1 1 1 1 1 1 1 1	Insika Henry vighey Carter 18:27 2 7 0 3 0 0 0 0 0 0 0 2 0 0 0 0 0 0 2 0 0 0 0	Insilica Henry (Parker) Insilica Henry (Parker) Insilication (Park	Insilica Henry 8:37 1 2 0 0 0 0 0 0 0 2 0 0

GAME 29 – TULSA 76, INDIANA 70 August 30, 2015 – BOK Center

TULSA – Odyssey Sims scored 30 points and Karima Christmas had 18 to lead the Tulsa Shock to a 76-70 win over the Indiana Fever while clinching the team's first spot in the WNBA playoffs since moving from Detroit in 2010.

Tulsa won its fifth straight game while clinching a Western Conference playoff spot for the first time in its history sending Indiana to a third straight defeat.

With playoff spots on the line for both teams, the contest came down to the final period. But not until after Tulsa shot 79 percent for a 17-point lead in the first quarter; and not until after Indiana erased that deficit just seconds into the second half. Fittingly, the game was tied at 57 after three quarters.

In the fourth quarter, Tulsa took a 61-57 lead before Tamika Catchings got the Fever on the board with a 3-pointer with nearly four minutes gone by in the period. Plenette Pierson added a 3-pointer for Tulsa, then another putback to push the advantage to 66-60. Jeanette Pohlen's 3-pointer kept the Fever within striking distance with 3:23 remaining, and another by Catchings with 2:13 to play kept Indiana within two possessions.

The Fever cut the gap to two on a driving layup by Layshia Clarendon as the clock fell under a minute, and Indiana had the chance for a tie on a 3-on-2 fastbreak with 20 seconds remaining, but a mishandled pass produced a costly turnover.

On the ensuing possession, Shenise Johnson fouled out of the game and Sims hit the first of six free throws to ice the Tulsa victory in the game's final 20 seconds.

Sims scored eight points in the game's final 2:24, after exploding for 13 in the first quarter.

Sims and the attacking Tulsa offense overshadowed a solid effort from the 36-year old Catchings collected 22 points and 13 turnovers for the 96th double-double of her career. She also added a season-high three blocked shots.

She was Indiana's only double-digit scorer as the Fever played for the first time this year without starting point guard Briann January, who remained in Indianapolis nursing a sore left knee.

Catchings' efforts couldn't compensate a Fever team that allowed 19 points off turnovers and 17 Tulsa free throws, 12 from Sims who didn't miss from the charity stripe. Catchings shot 7-of-10 from the floor, but the rest of her Indiana teammates were 20-of-60.

Tulsa scored quickly and forced a four-minute scoring drought by the Fever to command a 28-15 lead after the first period. But the Shock shot just 3-of-12 in the second quarter and Indiana used nine different scoring options to chip away and pull within 38-36 at intermission.

With 1:27 gone in the third quarter, Layshia Clarendon's driving layup gave the Fever their first lead since 4-3 in the opening minutes. A Tamika Catchings jumper moments later gave Indiana its largest lead of the contest, 44-41, then added another layup for a 46-41 advantage with 7:42 in the third.

The deficit overcome by Indiana reflected its largest comeback since 2011 and matched the fifth-largest in its history, but it was not enough to secure the victory.

OFFICIAL SCORER'S REPORT FINAL BOX NATIONAL BASKETBALL ASSOCIATION 8/30/2015 BOK Center, Tulsa, OK Officials: #19 Tiara Cruse, #30 Thomas Nunez, #9 Denise Brooks Time of Game: 2:05 VISITOR: Indiana Fever (17-12) NO PLAYER MIN FG FGA 10 12 9 11 2 Tamika Catchings Marissa Coleman 29:43 60 2 72443 200 7021 13 2 3 4 3 300 22 22:51 25:25 32:16 25 12 00 Lynetta Kizer 11 6 3 6 5 G 32:16 G 24:21 1 0 4 5 Layshia Clarendon 0 0 0 Shavonte Zellous 0 3 0 1 00 0000 6 33 Natasha Howard 4:26 0 Erlana Larkins 9:28 3 000 0 2 0 Natalie Ac 7:51 2 0 0 0 1 2 2 0 Jeanette Pohlen 12:27 Briann Janua NWT - Left Ki 12 22 8 15 TOTALS: 27 70 5 9 11 14 10 24 34 6 70 PERCENTAGES 78.6% TM REB. 11 HOME: TULSA SHOCK (15-14) MIN FG FGA NO PLAYER TO Karima Christmas Plenette Pierson Courtney Paris 33:04 2 5 14 8 2 1 21002 5000 4001 23:09 17:45 7:09 22 3 2 0 8 0 0 Riguna Williams 2 5 D 15 12 12 D 5 ٥ 6 0 30 24 Vicki Baugh 32 Amanda Zah 17:43 0 5 00 5 2 0000 00 5 00 001 01310 0 5 0 0000 Tiffany Jackson-Jones 0 0 0 a 0 0 a Plaisance 0 0 0 0 0 0 0 TOTALS: 26 58 7 17 17 19 2 25 27 14 22 3 6 14 41.2% 89.5% TM REB: 8 PERCENTAGES: TOT TO: 14 (10 PTS) SCORE BY PERIODS 21 10 13 21 19 Fever SHOCK Inactive: Shock - Diggins Technical Fouls - Individual Fever: NONE SHOCK (1): Pierson 7:21 2nd Pts. in the Pt. Fever 30 (15/34), SHOCK 26 (13/27) 2nd Chance Pts. Fever 6 (3/13), SHOCK 0 (0/2) FB Pts. Fever 10 (5/5), SHOCK 5 (1/1) st Lead Fever 5, SHOCK 17 Changes 6

GAME 30 – INDIANA 81, CONNECTICUT 51 September 1, 2015 – Bankers Life Fieldhouse

INDIANAPOLIS – With a night's dominating victory over Connecticut, the Indiana Fever collected a WNBA record that speaks volumes about their preparedness, toughness and longevity as one of the league's best franchises.

The Fever's 81-51 triumph over the Sun at Bankers Life Fieldhouse wrapped up an 11th consecutive playoff berth. No other team in WNBA history has enjoyed such a string of postseason appearances.

Tamika Catchings, the Fever's 36-year-old star, has been a part of all 11. She smiled afterward, calling it "a cool record" for her team. She said the franchise's "core values" have made it all possible.

"It's that tradition," said Catchings, whose club is 18-12 with four regular-season games left. "It's that expectation, the way we play offensively and defensively. It's a credit to everybody on the team."

Stephanie White, the Fever's first-year head coach, pointed to the role that team President and General Manager Kelly Krauskopf has played. Krauskopf has led the franchise since its inception in 1999. White also praised the indispensable contributions of Catchings.

"I think (the record) says a lot about what Kelly has done, bringing in players who made this franchise not only an attractive place to be but made it consistent," White noted. "And I think it says a lot about Tamika. Her personality and how she plays is what this franchise is really built on.

"I think it's incredibly difficult to maintain the consistency that this franchise has maintained, and those two are really cornerstones of it."

Catchings, with 13 points against the Sun, led four Fever players in double-figure scoring. Maggie Lucas and Natalie Achonwa each scored 11. Natasha Howard added 10, hitting double digits for only the second time this season

"(Howard) really did a good job," White said about the Fever's second-year forward. "She didn't try to over-think things. She played, she hustled, she did a good job of executing in our coverages. I felt like her energy was very good."

Eleven Indiana players got into the game and 10 scored. Erlana Larkins was the only non-scorer, but she did her part with a game-high eight rebounds.

The Fever held Connecticut (13-18) to 15 first-half points, the second-fewest that Indiana has allowed in a half in franchise history. The Sun connected on only 20 percent of their first-quarter field goal tries (3-of-15) and 10.5 percent in the second quarter (2-of-19).

With 1:28 left in the third quarter, Achonwa hit a pair of free throws to provide Indiana with a 30-point lead. The winning margin of 30 points represented the Fever's biggest victory of the season and the eighth in franchise history by 30 or more.

9/1/	FIONAL BASKETBAL 2015 Bankers Life Fic cials: #31 Amy Bonn	idhou	se, Indi	anapo		Danel	d Mice	con					OFF	CIAL	SCO	RER'S	INAL	
				yiaudi	. #3/	Dorial	u mua	SOU								of G		
	ITOR: Connecticut S PLAYER	oun (13	MIN	FG	FGA	3P	ЗРА	FT	FTA	OR	DR	TOT	A	PF	ST	TO	BS	PTS
21	Jennifer Lacy	F	27:58	1 3	10	1	6	4	6	0	4	4	D	2	2		0	- 11
2	Camille Little	F	20:57	2	6	- 1	2	0	0	2	1	3	2	2	1	1	0	
3	Kelsey Bone	C	30:17	. 8	20	D	0	1	2	1	3	4	3	4	0	2	2	11
34	Kelly Faris	G	27:44	2	3	0	1	0	0	1	2	3	3	1	2	2	0	
6	Jasmine Thomas	G	25:41		9	1	4	0	0	0	5	5	1	2	1	2	0	
12	Chelsea Gray		18:15	1	4	0	1	0	0	1	2	3	3	0	1	6	0	
7	Kayla Pedersen		19:03	2	4	0	0	1	40	. 4	1	2	- 4	3	0	2	0	
40	Shekinna Stricklen		20:18	1	7	0	3	0	0	11	1	2	0	2	0	0	0	
54	Nikki Greene		9:44		0	0	0	0	0	D	0	0	0	1	- 1	0	1	
20	Alex Bentley		DND -	Anklo														
13	Chiney Ogwumike		DND -	Knee														
25	Alyssa Thomas		DND -	Shou	der													
1	Elizabeth Williams		DND-	Knee														
	TOTALS:			21	63	3	17	8	9	7	19	26	13	17	8	18	3	- 5
	PERCENTAGES:			13	33.3%	11	7.6%	0	6.7%	1	MR	EB: 7			TOT	10:17	(15	PTS
	ME: INDIANA FEVER PLAYER	? (18-1	2) MIN	FG	FGA	3F	зра	FT	FTA	OR	-	TOT	A	PF	ST	то	BS	PT
25	Marissa Coleman	F	16:47			1	2	1	1	1	3	4	1	1	1	2	0	1
24	Tamika Catchings	F	21:18	1 4	7	1	2	4	4	1	5	6	3	0	- 1	2	1	1
12	Lynetta Kizer	C	18:59			0	0	2	2	1	- 1	2	0	1	1	2	0	1
42	Shenise Johnson	G	16:48			0	1	1	1	0	3	3	1	1	2	,	0	
5	Layshia Clarendon	G	26:18	3	7	0	1	2	2	1	O	1	1	0	3	3	0	. 4
33	Natasha Howard		20:08			0	0	0	0	2	1	3	14	2	3:	1	0	- 1
2	Erlana Larkins		15:40			0	0	0	0	0	8	8	2	1	0	1	0	
1	Shavonte Zellous		16:19			0	1	0	0	0	3	3	- 1	3	0	0	0	10
В	Maggie Lucas		22:22			- 4	2	0	0	0	2	2	-1	1	0	2	- 1	1
11	Natalie Achonwa		13:17			D	0	5	5	3	3	6	1	- 1	0	1	0	
32	Jeanette Pohlen		12:04			- 1	1	Q	0	0	1	1	0	- 1	1	Q	0	3
20	Briann January		DND -			-3		_		-	-		_		_			4
	TOTALS:			31	65	4	10	15	15	9	30	39	12	12	10	15	2	8
	PERCENTAGES:				47.7%	40	0.0%	10	0.0%	1	MR	EB: 7			TOT	ro: 15	(19	PTS
Sun	ORE BY PERIODS	7		3 17 23	19		AL 51											
Pts.	in the Pt. Sun 22 (11 Chance Pts. Sun 4 (Pts. Sun 4 (2/3), FEV	/29), F 2/10),	EVER	40 (2	0/36)	- '		Le	ggest ad Ch mes T	ange	s 2	1, FEV	ÆR 3	4				

GAME 31 – MINNESOTA 81, INDIANA 65 September 4, 2015 – Target Center

MINNEAPOLIS – Sylvia Fowles and Rebekkah Brunson led five players in double figures as the Minnesota Lynx kept pace for the best record in the WNBA, beating the Indiana Fever 81-65 at Target Center

Fowles and Brunson both nearly tallied double-doubles in the first half alone, accenting a 22-13 rebounding margin at intermission. Fowles finished with 18 points and 14 rebounds. Brunson added 14 and 11.

Renee Montgomery scored 13 points for the Lynx who shot 53 percent for the game. Anna Cruz added 12 and Maya Moore contributed 11.

Indiana, which never threatened after a back-and-forth first quarter, was led by Marissa Coleman's 14 points. Tamika Catchings added 10 points and nine rebounds.

Teammates on recent U.S. Olympic teams, Catchings commented on Fowles' dominance: "She got on the boards. She got her open looks. She's tough to stop when she gets on a roll."

The Lynx delighted an audience of 9,034 with their second straight win while sending the Fever to their fourth loss in five games. The Lynx, whose 21 wins match New York with the most in the WNBA, extended their regular season win streak over Indiana to nine games, dating to 2011.

A three-point play by Moore capped a 7-0 scoring streak for Minnesota to begin the second half and the Lynx never looked back, enjoying its largest lead, then at 50-34.

The Fever trailed 64-40 after three quarters and outscored the home team 13-7 to begin the final stanza, creeping within 67-59 on a jumper from Shenise Johnson. But Indiana never got closer.

"Minnesota is one of the premier teams in the league," said first-year Fever coach Stephanie White. "They execute offensively and do all the little things that matter. They have great discipline. Defensively, they pressure you and then you add Fowles to the mix and it's no wonder they are exceptional."

The Fever were held scoreless for a 3:39 stretch in the second quarter which produced an 8-0 Minnesota run to separate the clubs after a nip-and-tuck first quarter. Indiana led for just 5.8 seconds of the game, 20-19, after a free throw by Natasha Howard broke one of three first-quarter ties with 6.6 seconds left in the first period. But Montgomery's 3-point heave with 0.8 seconds left beat the buzzer and the Lynx never trailed thereafter.

NATIONAL BASKETBALL ASSOCIATION OFFICIAL SCORER'S REPORT FINAL BOX 9/4/2015 Target Center, Minneapolis, MN Officials: #35 Billy Smith, #38 Lamont Simpson, #42 Roy Gulbeyan Time of Game: 1:42 Attendance: 9,034 VISITOR: Indiana Fever (18-13) NO PLAYER FG FGA 3P 3PA FT FTA OR DR TOT 0+0 25 24 Marissa Colem 25:07 641 14 2 2 0 0 2200 020 FFCG 2702 025 Tamika Catchings 25:11 12 42 5 0 Lynetta Kizer 5:46 4 enise Johnson 5 0 3 o 0 9 o 0 2 3 õ o 0 Layshia Clare 11 Natalie Achonwa 22:54 5 00 0 0 2 333200 0022 6 6 7 Maggie Lucas Shavonte Zellous 8 0 0242 020 0000 620 Natasha Howard 00 Erlana Larkins 13:07 0 00 3 3 00 0 ō ò 'n 28 69 12 6 12 17 29 11 10 3 PERCENTAGES: 40.6% 25.0% 75.0% TM REB 5 HOME: MINNESOTA LYNX (21-10) NO PLAYER MIN FG FGA 3P DR TOT 23:32 35:51 34:49 35:08 Maya Moore Rebekkah Brun 23 32 10 5 47765 0 1 9 9 32334 14 4 3 Sylvia Fowles 15 003 0 500 0 10 1 9 00 0 4 2 6 7 2 00 520 Devereaux Peters 21:14 2 2 3 2 0 0 1 00 0000 0000 2000 3000 3100 0000 8500 000 Tricia Listo 9:03 0:22 000 Kalana Greene 00 Asiha Jones 3:53 Seimone Augustus 33 DND - Sprained Left Foot DNP - Coach's Decision DND - Strained Right Achi Lindsay Whalen TOTALS: 64 8 18 5 6 10 26 36 18 15 5 17 83.3% TM REB: 4 TOT TO: 17 (10 PTS) PERCENTAGES: 53.1% 44.4% SCORE BY PERIODS 12 19 20 Fever Pts. in the Pt. Fever 28 (14/30), LYN. 2nd Chance Pts. Fever 7 (3/11), LYN FB Pts. Fever 10 (5/6), LYNX 9 (4/6) LYNX 40 (20/32) LYNX 12 (5/10) st Lead Fever 1, LYNX 16

GAME 32 – WASHINGTON 76, INDIANA 72 (OT) September 8, 2015 – Verizon Center

WASHINGTON – Ivory Latta scored a season-high 25 points to spark the Washington Mystics to a 76-72 overtime win over the Indiana Fever to clinch a playoff spot in the WNBA Eastern Conference.

It was Latta's three-point play that capped a fourth-quarter comeback that sent the contest to overtime, and her free throw with 24.6 seconds to play forced Indiana to shoot from beyond the arc in its final possession.

Washington welcomed a return to its home arena by snapping a four-game losing skid since last playing at home Aug. 28. While securing a playoff berth for the third straight season, the Mystics moved within a game of the Fever in third place in the East standings.

Indiana held second-half leads of 11 and 9 points, and scored the first four points in overtime, but couldn't seal their 19th win and a victory that could have clinched at least the No. 3 seed in the upcoming playoffs.

In the overtime, Tayler Hill tied the score at 72 before LaToya Sanders' putback layin with 49.3 seconds left gave Washington the lead it never relinquished. A miss by Indiana's Lynetta Kizer and a rebounding foul by Shavonte Zellous gave the Mystics the ball again with 24.6 seconds left.

Latta, fouled on the ensuing inbounds play, went to the line and hit the first of two free throws. After a Tamika Catchings missed 3-pointer with 14 seconds left, Tierra Ruffin-Pratt iced the scoring with a final free throw with 8.6 seconds left.

Hill and Sanders came off the bench to score 14 and 13 points, respectively, for the Mystics. Lynetta Kizer added 12 points for the Fever and Tamika Catchings, despite 2-of-13 shooting, finished with 10.

Indiana trailed 38-35 at the break, then got 12 straight points as part of a 16-2 run to begin the second half. Back-to-back 3-pointers from Marissa Coleman and Shenise Johnson catapulted the Fever to a 51-40 advantage and their largest lead, with 5:56 to go in the third.

Desperate for a playoff spot, the Mystics answered. Washington used an 8-2 mini-run to climb within 5, and got within a single possession when Kia Vaughn's free throw made it 54-51 with 37 seconds left in the period.

Catchings, after missing her first seven shots, nailed a deep jumper to beat the third-quarter buzzer and help Indiana head to the fourth up 56-51. A pair of free throws by Lucas and another jumper from Catchings staked the Fever to nine-point lead in the opening minute of the fourth, but in a game with playoff positioning at stake, Washington made another push.

This time, Washington came back from a 62-53 fourth-quarter deficit to pull within one, 64-63, on a bucket from Sanders. Latta's driving baseline layin and subsequent free throw capped a 13-2 run that gave Washington its first lead, 66-64, since a brief 40-39 lead early in the second half.

Clarendon knotted the game at 66 with 45 seconds to play in regulation and the Mystics missed twice within the last 1.6 seconds to force the extra session.

Officials: \$18 Kurt Walker, \$31 Arry Bonner, \$45 Torm Mauer VISITOR: Indiana Fever (18-14) NO PLAYER MIN FG FGA 3P 3PA FT FTA OR DR TOT A PF ST TO 89 PTS 24 Tarrika Catchings F 37-48 2 10 1 2 0 0 3 3 5 6 0 0 1 2 0 1 2 0 5 24 Tarrika Catchings F 37-48 2 13 0 2 6 6 2 5 7 3 5 2 2 2 10 24 Lyneta Kizer C 31:31 5 16 0 0 0 2 2 3 3 8 1 2 2 2 0 1 1 0 1 7 24 Lyneta Kizer C 31:31 5 16 0 0 0 2 2 3 3 8 1 2 2 2 0 1 1 0 1 5 25 Laysha Clarendon G 32:54 2 5 1 2 2 2 1 1 5 6 3 5 1 4 0 7 25 Laysha Clarendon G 32:58 7 8 0 0 0 1 2 0 1 2 1 2 3 2 5 1 1 1 0 15 33 Natasha Howard 8:40 1 1 0 0 2 2 2 0 0 0 0 0 0 2 2 2 0 0 0 0		TIONAL BASKETBAL 2015 Vertzon Center.				-									OFF	ICIAL	sco	RER'S		PORT
VISITOR: Indiana Fewer (18-14) NO PLAYER MIN FG FGA 3P 3PA FT FTA OR DR TOT A PF ST TO 89 PTS 25 Marissa Coleman F 28:48 2 10 1 2 0 0 3 3 3 6 0 0 0 1 2 0 5 24 Taroka Catchings F 37:48 2 13 0 2 8 6 2 5 7 3 5 2 2 2 1 0 24 Taroka Catchings F 37:48 2 13 0 2 8 6 2 5 7 3 5 5 2 2 2 1 0 24 Taroka Catchings F 37:48 2 13 0 2 8 6 6 2 5 7 3 5 5 2 2 2 1 0 24 Shenise Johnson G 32:59 7 9 0 0 1 2 1 2 3 2 5 1 1 0 1 5 24 Layshat Clarendon G 32:59 7 9 0 0 1 2 1 2 3 2 5 1 1 0 1 5 25 Layshat Clarendon G 32:59 7 9 0 0 1 2 1 2 3 2 5 1 1 0 1 5 33 Natasha Howard 1 Shavonte Zellous 28:28 3 6 0 0 3 5 5 0 2 2 5 4 1 4 1 1 9 1 1 1 Natalie Achorwa 13:29 3 4 0 0 0 0 0 1 1 2 1 0 1 1 1 6 28:28 3 6 0 0 3 5 5 0 2 2 5 4 1 4 1 1 1 6 3 Maggie Lucas 12:15 1 7 0 3 2 2 2 0 0 0 0 0 0 2 2 2 0 0 0 0 20 Briann January J Jeanette Pohlen DND- Left Knee DND- Left Knee DND- Coach's Docision TOTALS: 26 71 2 9 18 21 11 23 34 14 28 11 18 4 72 PERCENTAGES: 36:8% 22:2% 85:7% TM REB: 5 TOT TO: 18 (17 PTS) HOME: WASHINGTON MYSTICS (17-15) NO PLAYER MIN FG FGA 3P 3PA T FTR A OR DR TOT A PF ST TO BS PTS 4 Tierra Ruffin-Prati F 27:45 1 8 0 1 1 2 1 2 3 2 2 1 3 1 3 1 3 33 Emma Meessernan F 28:15 4 6 1 2 0 0 1 4 5 2 4 1 4 2 9 15 Natasha Cloud G 8:08 6 8 0 0 1 1 2 1 2 3 2 2 1 3 1 3 1 3 34 Emma Meessernan F 28:15 4 6 1 2 0 0 1 1 2 2 3 2 2 1 3 1 3 1 3 35 Emma Meessernan F 28:15 4 6 1 2 0 0 1 1 2 1 2 3 2 2 1 3 1 3 1 3 36 Emma Meessernan F 28:15 4 6 1 2 0 0 1 1 2 1 2 3 2 2 1 3 1 3 1 3 37 Emma Meessernan F 28:15 4 6 1 2 0 0 1 1 2 1 2 3 2 2 1 3 1 3 1 3 38 Emma Meessernan F 28:15 4 6 1 2 0 0 1 1 2 1 2 3 2 2 1 3 1 3 1 3 39 Emma Meessernan F 28:15 4 6 1 2 0 0 1 1 2 1 2 3 2 2 1 3 1 3 1 3 30 Latoya Sandors 28:08 6 8 0 0 1 1 2 3 9 17 10 0 0 0 0 0 1 1 1 2 1 0 0 0 0 0 1 1 1 1							#45	Tom	Mauor											
25 Marissa Coleman F 28:48 2 10 1 2 0 0 3 3 6 0 0 1 2 0 5 5 2 4 Taroka Catchings F 37:48 2 13 0 2 8 6 2 5 7 3 5 2 2 2 1 0 12 2 Imenta Kizer C 31:31 5 16 0 0 2 2 3 3 8 1 2 2 2 0 12 2 2 1 12 12 12 12 12 12 12 12 12 12			(18-1	4)													A	tenda	nce:	5,262
24 Tamika Catchings	NO	PLAYER		M	N	FG	FGA	3P	3PA	FT	FTA	OR	DR	TOT	A	PF	ST	TO	BS	PTS
12 Lynetta Kizer C 31:31 5 16 0 0 2 2 2 3 3 8 6 1 2 2 2 2 0 1 1 5 6 3 5 1 4 0 7 5 Layshia Clarendon G 32:59 7 9 0 0 1 2 1 5 6 6 3 5 5 1 4 0 7 5 Layshia Clarendon G 32:59 7 9 0 0 1 2 1 2 1 2 3 2 5 1 1 0 15 15 1 33 Natasha Howard B 4:40 1 1 0 0 0 2 2 2 0 0 0 0 0 0 2 2 2 0 0 0 4 1 1 1 0 15 15 15 15 1 1 0 15 15 15 15 1 1 0 1 1 1 0 1 15 15 15 15 1 1 0 1 1 1 0 1 15 15 15 15 1 1 0 1 1 1 0 1 15 15 15 1 1 0 1 1 1 0 1 1 1 0 1 1 1 0 1 1 1 0 1 1 1 1 0 1 1 1 0 1 1 1 1 0 1 1 1 1 0 1 1 1 1 0 1 1 1 1 0 1 1 1 1 0 1 1 1 1 1 0 1 1 1 1 1 0 1	25	Marissa Coleman	F	26:4	18	2	10	4	2	0	0	3	3	6	0	0	- 4	2	0	5
### Accordance of the content of the	24	Tamika Catchings	F	37:4	46	2	13	0	2	6	6	2	- 5	7	3	5	2	2	2	10
Say Layshia Clarendon Garage Say	12	Lynetta Kizer	C	31:3	31	5	16	0	0	2	2	3	3	6	1	2	2	2	0	12
33 Natasha Howard 1 Shavonte Zellous 26:28 3 6 0 0 3 5 0 2 2 5 4 1 4 1 9 9 1 1 1 Natale Achonwa 1 Shavonte Zellous 26:28 3 6 0 0 3 5 0 2 2 5 4 1 4 1 9 9 1 1 1 Natale Achonwa 1 3:29 3 4 0 0 0 0 0 1 1 2 1 0 0 1 1 1 6 8 1 1 1 0 0 1 1 1 6 1 1 6 8 1 1 1 1 0 1 1 1 1 6 1 1 6 1 1 1 1 1 1 1	42	Shenise Johnson	G	32:5	54	2	5	1	2	2	2	1	5	6	3	5	- 1	- 4	0	7
1 Shavonte Zellous	5	Layshia Clarendon	G	32:5	59	7	9	0	0	1	2	1	2	3	2	5	1	1	0	15
11 Natalie Achonwa	33	Natasha Howard		8:4	40	1	1	0	0	2	2	0	0	0	0	2	2	0	0	4
B Maggie Lucas 12:15 1	1	Shavonte Zellous		26:2	26	3	6	0	0	3	5	0	2	2	3	4	1	4	- 3	9
2 Erlana Leikhas	11	Natalie Achonwa		13:3	29	3	4	0	0	0	0	1	1	2	1	0	1	1	1	6
2 Eirlana Larkins 2:12 0 0 0 0 0 0 0 0 0 0 0 0 0 0 0 2 0 2 0	В	Maggie Lucas		12:	15	1	7	0	3	2	2	0			1	3	0	0	0	4
TOTALS:						0		0	0											
TOTALS: 26 71 2 9 18 21 11 23 34 14 28 11 18 4 72 PERCENTAGES: 36.6% 22.2% 85.7% TM REB: 5 TOT TO: 18 (17 PTS) HOME: WASHINGTON MYSTICS (17-15) NO PLAYER MIN FG FGA 3P 3PA FT FTA OR DR TOT A PF ST TO BS PTS 14 Tierra Ruffin-Pratt F 27-45 1 8 0 1 1 2 1 2 3 2 2 1 3 1 3 33 Envre Meesseman F 29:15 4 6 1 2 0 0 1 4 5 2 4 1 4 2 9 33 Stafanie Dolson C 19:19 1 2 0 0 0 1 4 5 2 4 1 4 2 9 31 Stafanie Dolson C 19:19 1 2 0 0 0 1 4 5 2 4 1 4 2 9 32 Stafanie Dolson C 19:19 1 2 0 0 0 0 1 3 4 0 4 0 4 0 2 2 33 Stafanie Dolson C 19:19 1 2 0 0 0 0 1 3 4 0 1 0 2 0 0 34 Only Latta G 37:16 7 15 2 7 9 10 1 1 2 3 3 1 5 0 25 8 Bris Hartley 9:28 1 4 1 3 0 0 0 1 1 2 3 9 12 0 2 0 0 1 13 31 JAIN Malott 18:02 1 4 0 3 0 0 0 1 2 3 9 12 0 2 0 0 0 1 13 31 Ally Malott 18:02 1 4 0 3 0 0 0 5 5 1 2 0 2 0 0 1 13 31 Ally Malott 18:02 1 4 0 3 0 0 0 5 5 1 2 0 2 0 2 0 2 32 Arminte Herrington DNP - Coach's Decision DND - Back TOTALS: 27 64 5 21 17 23 9 27 36 13 23 9 22 4 76 PERCENTAGES: 42:2% 23.8% 73.9% TM REB: 16 TOT TO: 23 (21 PTS) SCORE BY PERIODS 1 2 3 4 10 6 72 WYSTICS (1): 0:27.2 2nd Dolson-FLG1 Pbs. in the Pt. Fever 34 (17/39), MYSTICS 28 (14/30) Pct. in the Pt. Fever 34 (17/39), MYSTICS (15/11) FB Pts. Fever 6 (2/6), MYSTICS 4 (2/3)	20					ft Kn	99												100	0.73
PERCENTAGES: 36.6% 22.2% 85.7% TM REB: 5	32	Jeanette Pohlen		DNP	- Co	ach'	5 Dec	islon												
HOME: WASHINGTON MYSTICS (17-15) NO PLAYER MIN FG FGA 3P 9PA FT FTA OR DR TOT A PF ST TO BS PTS 14 Tierra Ruffin-Pratt F 27-45 1 8 0 1 1 2 1 2 3 2 2 1 3 1 3 1 3 3 3 Emram Messaeman F 29:15 4 6 1 2 0 0 0 1 4 5 2 4 1 4 2 9 3 1 Stafanie Dolson C 19:19 1 2 0 0 0 0 0 1 3 4 0 4 0 4 0 2 15 Natasha Cloud G 9:08 0 2 0 0 0 0 0 1 3 4 0 4 0 4 0 2 15 Natasha Cloud G 9:08 0 2 0 0 0 0 0 1 0 1 0 1 0 2 0 0 0 0 2 10 0 1 0 1		TOTALS:				26	71	2	9	18	21	11	23	34	14	28	11	18	4	72
NO PLAYER MIN FG FGA SP SP FT FTA OR DR TOT A PF ST TO BS PTS		PERCENTAGES:				36	3.6%	2	2.2%	8	5,7%	1	M R	EB: 5			TOT	10:18	(17	PTS)
33 Elemen Meesseman F 29:15 4 6 1 2 0 0 0 1 4 5 2 4 1 4 2 9 2 15 Natasha Cloud G 9:08 0 2 0 0 0 0 1 3 4 0 4 0 4 0 2 15 Natasha Cloud G 9:08 0 2 0 0 0 0 1 1 3 4 0 1 0 1 0 2 0 0 2 12 lovey Latta G 37:16 7 15 2 7 9 10 1 1 2 3 3 1 1 5 0 25 3 3 1 1 5 0 25 3 3 1 1 5 0 25 3 3 1 1 5 0 25 3 3 1 1 5 0 25 3 3 1 1 5 0 25 3 3 1 1 5 0 25 3 3 1 1 5 0 2 5 3 3 1 1 5 0 2 5 3 3 1 1 5 0 2 5 3 3 1 1 5 0 2 5 3 3 1 1 5 0 2 5 3 3 1 1 5 0 2 5 3 3 1 1 5 0 2 5 3 3 1 1 5 0 2 5 3 3 1 1 5 0 2 5 3 3 1 1 5 0 2 5 3 3 1 1 5 0 2 5 3 3 1 1 5 0 2 5 3 3 1 1 5 0 2 5 3 3 1 1 5 0 2 5 3 3 1 1 5 0 2 5 3 3 1 1 5 0 2 5 3 3 1 1 5 0 2 5 3 3 3 1 1 5 0 2 5 3 3 3 1 1 5 0 2 5 3 3 3 1 1 5 0 2 5 3 3 3 1 1 5 0 2 5 3 3 3 1 1 5 0 2 5 3 3 3 1 1 5 0 2 5 3 3 3 1 1 5 0 2 5 3 3 3 1 1 1 2				M	N	FG	-	_	_			OR		-					-	
31 Stefanie Dolson C 19:19 1 2 0 0 0 0 1 3 4 0 4 0 4 0 2 2 15 Natasha Cloud G 9:09 7 15 2 7 9 10 1 1 2 3 3 1 5 0 25 12 Norp Latta G 37:16 7 15 2 7 9 10 1 1 2 3 3 1 5 0 25 8 8 Bris Hartley 9:28 1 4 1 3 0 0 0 1 1 2 3 9 12 0 2 0 0 1 1 3 3 1 5 0 25 8 8 Bris Hartley 9:28 1 4 1 3 0 0 0 1 1 2 3 9 12 0 2 0 0 1 1 3 3 1 Ally Malott 18:02 1 4 0 3 0 0 0 5 5 1 2 0 2 0 0 1 1 3 1 Ally Malott 18:02 1 4 0 3 0 0 0 5 5 1 2 0 2 0 2 0 2 4 Taylor Hill 34:07 4 13 1 5 5 6 6 1 1 2 1 3 4 1 0 14 9 Kia Vaughn 12:31 2 2 0 0 5 5 6 1 1 2 1 3 4 1 0 14 9 Kia Vaughn 12:31 2 2 0 0 7 3 0 1 1 2 1 2 1 0 5 DNP - Coach's Decision DND - Back TOTALS: 27 64 5 21 17 23 9 27 36 13 23 9 22 4 76 PERCENTAGES: 42.2% 23.8% 73.9% TM REB: 16 TOT TO: 23 (21 PTS) SCORE BY PERIODS 1 2 3 4 10T FINAL Fever 1 6 19 21 10 6 76 TSC-PRIOS NONE Flagrant Fouls Fouls Fouls Fouls Fouls Fouls Fouls Florid Fouls Fouls Fouls Florid	14					1											1			
15 Natasha Cloud G 37:16 7 15 2 7 9 10 1 1 2 3 3 1 5 0 2 0 2 0 2 0 0 0 0 0 1 1 0 1 0 1 0 2 0 0 0 2 0 1 0 1	33																	-4		
12 Vory Latta G S7:16 7 15 2 7 9 10 1 1 2 3 3 1 5 0 25 8 Bris Hartley 9:28 1 4 1 3 0 0 0 1 1 2 1 0 0 0 0 3 9 LaToya Sanders 28:08 6 8 0 0 1 2 3 9 12 0 2 0 0 1 1 11 Ally Malott 18:02 1 4 0 3 0 0 0 5 5 1 2 0 2 0 2 0 2 12 A Taylor Hill 34:07 4 13 1 5 5 6 1 1 2 1 3 4 1 0 14 13 Kla Vaughn 12:31 2 2 0 0 1 3 0 1 1 2 1 3 4 1 0 14 122 Arminthe Herrington DNP - Coach's Decision DND - Back 15 TOTALS: 27 64 5 21 17 23 9 27 36 13 23 9 22 4 76 16 PERCENTAGES: 42:2% 23.8% 73.9% TM REB: 16 TOT TO: 23 (21 PTS) SCORE BY PERIODS 1 2 3 4 10 76 16 19 21 10 6 72 17 21 13 15 10 76 18 Total Fouls Fever 16 18 21 10 8 19 Fever 10 18 44 18 10 Fever 10 18 18 18 18 10 Four 10 18 18 10 Four 10 18 18 11 Fever 10 18 18 12 Four 10 18 18 13 Four 10 18 18 14 Four 10 18 18 15 Four 10 18 18 16 Four 10 18 18 17 Four 10 18 18 Four 10 18 18 19 Four 11 18 18 10 Four 11 18 18 10 Four 11 18 18 11 Four 12 13 18 11 Four 12 13 18 12 Four 13 18 18 13 Four 14 18 18 14 Four 15 18 18 15 Four 15 18 16 Four 16 18 18 17 Four 17 18 18 18 Four 18 18 18 19 Four 11 18 18 19 Four 11 18 18 10 Four 11 18 18 10 Four 11 18 18 10 Four 12 18 18 11 Four 16 18 11 Four 16 18 11 Four 16 18 11 Four 16 18 11 Four 18 18 12 Four 18 18 13 Four 18 18 14 Four 18 18 15 Four 18 18 16 Four	31	Stefanie Dolson	C	19:1	19	1	2	0	0	0	0	1	3		0	4	0	4	0	2
8 Bris Hartley 9:28 1 4 1 3 0 0 0 1 1 2 1 0 0 0 0 3 3 30 LaToya Sanders 26:08 6 8 0 0 1 2 3 9 12 0 2 0 0 1 1 1 3 1 Ally Malott 18:02 1 4 0 3 0 0 0 5 5 1 2 0 2 0 0 1 1 3 1 Ally Malott 18:02 1 4 0 3 0 0 0 5 5 1 2 0 2 0 2 2 4 Tayler Hill 34:07 4 13 1 5 5 6 1 1 2 1 3 4 1 0 14 9 Kis Vaughin 12:31 2 2 0 0 1 3 0 1 1 2 1 2 1 0 5 DNP - Coach's Decision DND - Back DNP - Coach's Decision DND - Back TOTALS: 27 64 5 21 17 23 9 27 36 13 23 9 22 4 76 PERCENTAGES: 42:2% 23.8% 73.9% TM REB: 16 TOTTO: 23 (21 PTS) SCORE BY PERIODS 1 2 3 4 10T FINAL Fever 16 19 21 10 6 76 Technical Fouls - Defensive Three Second Fever (1); 6:44 1st MYSTICS (1); 0:27.2 2nd Dolson-FLG1 Pbs. in the Pt. Fever 34 (17:39), MYSTICS 28 (14/30) Engant Fouls Fover (1); 0:44 1st MYSTICS (1); 0:27.2 2nd Dolson-FLG1 Pbs. in the Pt. Fever 34 (17:39), MYSTICS (16/11) FB Pts. Fever 6 (2/6), MYSTICS (16/11) FB Pts. Fever 6 (2/6), MYSTICS (16/11) Times Tied 8	15	Natasha Cloud	G	9.0	9	0	2	0	0	0	0	1	0		0	1	0		0	0
30 LaToya Sanders 28-08 6 8 0 0 1 2 3 9 12 0 2 0 0 1 13 11 Ally Malott 18:02 1 4 0 3 0 0 0 5 5 1 2 0 2 0 2 0 2 1 4 13 14 19 Kis Vaughn 12:31 2 2 0 0 1 3 0 1 1 2 1 2 1 0 5 DNP - Coach's Decision DND - Back TOTALS: 27 64 5 21 17 23 9 27 36 13 23 9 22 4 76 PERCENTAGES: 42:2% 23.8% 73.9% TM REB: 16 TOT TO: 23 (21 PTS) SCORE BY PERIODS 1 2 3 4 10T FINAL Fever 16 19 21 10 6 72 WYSTICS 11 10 10 76 TECHNICAL FOUR FOWER FOWE	12	Ivory Latta	G	37:	16	7	15	2	7	9	10	1	1	2	3	3	1	5	0	25
11 Ally Malott 18:02 1 4 0 3 0 0 0 5 5 1 2 0 2 0 2 4 Tayler Hill 34:07 4 13 1 5 5 6 1 1 2 1 3 4 1 0 14 9 14 9 14 9 14 9 14 9 14 9 14	8	Bria Hartley		9:2	85	1	4	1	.3	0	0	0	1	1	2	1	0		0	3
4 Tayler Hill 34:07 4 13 1 5 5 6 1 1 2 1 3 4 1 0 14 9 Kia Vaughn 12 2 0 0 1 3 0 1 1 2 1 2 1 0 5 DNP - Coach's Decision DND - Back TOTALS: 27 64 5 21 17 23 9 27 36 13 23 9 22 4 76 PERCENTAGES: 42.2% 23.8% 73.9% TM REB: 16 TOT TO: 23 (21 PTS) SCORE BY PERIODS 1 2 3 4 10 7 FINAL Fever 16 19 21 10 6 72 MYSTICS 17 21 13 15 10 76 Fever 17 12 13 15 10 76 Fever 18 19 21 10 8 72 Fever 19 10 8 78 Fever 19 10	30	LaToya Sanders		28:0	08	6	B	0	0	1	2	3	9	12	0	2	0	0	1	13
9 Nia Vaughn 212 Armintle Herrington 22 Armintle Herrington 20 Kara Lawson DND - Caach's Decision DND - Back TOTALS: 27 84 5 21 17 23 9 27 36 13 23 9 22 4 76 PERCENTAGES: 42.2% 23.8% 73.9% TM REB. 16 TOT TO: 23 (21 PTS) SCORE BY PERIODS 1 2 3 4 10T FINAL Fever 16 19 21 10 6 72 MYSTICS 17 21 13 15 10 76 Technical Fauls - Defensive Three Second Fever (1): 6:44 1st MYSTICS 17 13 15 10 76 Technical Fauls - Defensive Three Second Fever (1): 6:44 1st MYSTICS (1): 0:27.2 2nd Dolson-FLG1 Pts. in the Pt. Fever 34 (17/36), MYSTICS 28 (14/30) 210 Chance Pts. Fever 9 (39), MYSTICS 11 (5/11) FB Pts. Fever 6 (2/6), MYSTICS 4 (2/3) Biggest Lead Fever 11, MYSTICS 8 Laad Changes 11 Times Tied 8	11	Ally Malott		18:0)2	1	4	D	3	0	0	0	5	5	1.4	2	0	2	0	2
22 Arminte Herrington DNP - Coach's Decision DND - Back TOTALS: 27 64 5 21 17 23 9 27 36 13 23 9 22 4 76 PERCENTAGES: 42.2% 23.8% 73.9% TM REB: 16 TOT TO: 23 (21 PTS) SCORE BY PERIODS 1 2 3 4 10T FINAL Fever 16 19 21 10 6 72 MYSTICS 17 21 13 15 10 76 Technical Fouls - Defensive Three Second Fever (1) S-44 LS NONE Flagrant Fouls Fouls Fouls Fouls Fouls Fouls Found MYSTICS (1) 0:27.2 2nd Dolson-FLG1 Pls. in the Pt. Fever 34 (17/36), MYSTICS 28 (14/30) 2nd Chance Pts. Fever 9 (39), MYSTICS (1) (5/11) FB Pts. Fever 6 (2/6), MYSTICS 1 (5/11) Times Tied 8	4	Taylor Hill		34:0	7	4	13	1	5	5	6	1	1	2	11	3	- 4	1	0	14
20 Kars Lawson TOTALS: 27 64 5 21 17 23 9 27 36 13 23 9 22 4 76 PERCENTAGES: 42.2% 23.8% 73.9% TM REB: 16 TOT TO: 23 (21 PTS) SCORE BY PERIODS 1 2 3 4 10T FINAL Fever	9	Kia Vaughn		12:3	31	2	2	0	0	7	3	0	1	1	2	1	2	1	0	5
TOTALS: 27 64 5 21 17 23 9 27 36 13 23 9 22 4 76 PERCENTAGES: 42.2% 23.8% 73.9% TM REB: 16 TOT TO: 23 (21 PTS) SCORE BY PERIODS 1 2 3 4 10T FINAL Faver 16 19 21 10 6 72 MYSTICS 17 21 13 15 10 76 Technical Fauls - Defensive Three Second Faver (1): 6.44 1st MYSTICS NONE Flagrant Fouls Flagrant Flag							s Dec	ision									1.4			
PERCENTAGES: 42.2% 23.8% 73.9% TM REB: 16 TOT TO: 23 (21 PTS) SCORE BY PERIODS 1 2 3 4 10T FINAL Fever 16 19 21 10 6 72 MYSTICS 17 21 13 15 10 76 Technical Fauls - Defensive Three Second Faver (1): 6.44 15. MYSTICS NONE Flagrant Fouls Fever: NONE Flagrant Fouls Flagrant F	20			DNU	- 88	-			74	47	20			na	**	20	^	20	-	70
SCORE BY PERIODS 1 2 3 4 10T. FINAL Fever 16 19 21 10 6 72 MYSTICS 17 21 13 15 10 76 Technical Fouls - Defensive Three Second Fever (1): 6:44 1st MYSTICS NONE Flagrant Fouls Fouls Fouls Fouls Fouls Fouls Fouls Gybrid (1): 6:47 18 18 18 18 18 18 18 18 18 18 18 18 18										100		1112			13	-	37.7	100	-	-
Faver 16 19 21 10 6 72 MYSTICS 17 21 13 15 10 76 Technical Fouls - Defensive Three Second Faver (1): 6:44 1sts with the		PERCENTAGES:				4	2.2%	12	3.8%		3.9%	- 11	MRE	8: 16			Ю	10:23	1 (21	PIS)
Faver (1): 6:44 1st MYSTICS: NONE Flagrant Fouls Faver: NONE MYSTICS (1): 0:27.2 2nd Dolson-FLG1 MYSTICS (1): 0:27.2 2nd Dolson-FLG1 Pls. in the Pt. Fever 34 (17/36), MYSTICS 28 (14/30) 2nd Chance Pts. Fever 9 (3/8), MYSTICS 11 (5/11) FB Pts. Fever 6 (2/6), MYSTICS 4 (2/3) FB Pts. Fever 6 (2/6), MYSTICS 4 (2/3) Free Tied 8	Fav	er	16	19	21	1	0	6		72										
Flagrant Fouls	Tec	Fever (1): 6:44 1st	ive Th	ree Se	cor	nd														
Pts. in the Pt. Fever 34 (17/36), MYSTICS 28 (14/30) 2nd Chance Pts. Fever 9 (3/9), MYSTICS 11 (5/11) FB Pts. Fever 6 (2/6), MYSTICS 4 (2/3) Biggest Lead Fever 11, MYSTICS 8 Laad Changes 11 Times Tied 8	Flag	rant Fouls Fever: NONE	2nd I	Dolson	-FL	G1														
	2nd	in the Pt. Fever 34 (Chance Pts. Fever 9	17/36)	MYS	TIC	S 28	(14/3 (5/11)	0)		L	ad Cl	nange	5 11	r.11, I	MYST	ICS E				
						Points	(Pre	v. 24)											

GAME 33 – INDIANA 75, ATLANTA 67 September 11, 2015 – Philips Arena

ATLANTA – Playing without starters Tamika Catchings and Briann January, the Indiana Fever put five players in double figures and used a key fourth quarter stretch to get past the Atlanta Dream, 75-67

Indiana scored 10 straight points after a 61-61 deadlock midway through the fourth, getting four points from rookie Natalie Achonwa and a 3-pointer from Jeanette Pohlen to spark the run. Shenise Johnson's free throw gave the Fever their largest lead of the game, 10, with just over two minutes remaining.

The Dream got within 5, but Indiana escaped to halt a two-game slide and maintain sole possession of third place in the WNBA's Eastern Conference.

Shavonte Zellous shot 5-of-8 from the floor and was perfect on four free throws to pace Indiana with 14 points off the bench. Achonwa came off the bench to score 10 with a career-high nine rebounds. Johnson scored 13 for the Fever while former University of Maryland stars Marissa Coleman and Lynetta Kizer each scored 10.

"We got production from everybody that stepped on the floor," said Stephanie White who became the fifth rookie head coach in WNBA history with 19 or more wins. "What really stood out for me was that we got 20 assists on 29 baskets. That's sharing the basketball and playing well as a team."

Rebounding from consecutive losses, she added, "Tonight was a good first step. We got better defensively and a whole lot of people produced. Shenise played well and Zellous gave us a big game. Achonwa stepped up and Pohlen gave us some good minutes and hit some big shots."

After trailing early while using its 10th different starting lineup this season, Indiana took its first lead on Pohlen's first 3-pointer with 3:26 left in the first half, and after Angel McCoughtry tied the score in the half's final minute, Johnson hit a trey of her own for a 3-point Fever margin at intermission. 38-35.

Sancho Lyttle led the Dream with 19 points and eight rebounds. McCoughtry added 11 and Matee Ajavon had 10.

OFFICIAL SCORER'S REPORT FINAL BOX NATIONAL BASKETBALL ASSOCIATION 9/11/2015 Philips Arena, Atlanta, GA Officials: #4 Sue Blauch, #8 Daryl Humphrey, #9 Denise Bro Time of Game: VISITOR: Indiana Fever (19-14) NO PLAYER FG FGA Marissa Colem Erlana Larkins 30:42 5:36 13:25 25 2 15 200 0 50 30033 0 FFCGG 40543 40341 0 6 2 12 Lynetta Kizer 4 D 020 30:03 19:31 42 Johnson 11 13 0 0 8 5 3 0 Natalie Achonya 26:27 00000 0 5 3 6 20252 2 2 0 0 10 12:10 Natasha Howard 0 0 004 Maggle Lucas Shavonte Zellous 31:09 5 8 4 3 4 14 Jeanette Pohlen 21:23 2 62 4 16 13 20 10 24 34 20 20 12 19 4 75 PERCENTAGES 45 8% 65.0% 25.0% TM REB: 9 TOT TO: 20 (15 PTS) HOME: ATLANTA DREAM (14-19) FG FGA DR TOT Damiris Dantas Aneika Henry Sancho Lyttle 2 2 000 0+2 30932 0 2 5 3 12:03 1 20 34:23 3 19 400 34:10 12 15 10 35 21 4 18:29 2 D 100 0300 22201 33200 324 10 11 4 0 1 Angel McCoughtry Reshanda Gray 12 30 6100 0200 001 6:54 00 0 0 0 2 Sydney Carter 6:21 0 0 0 DND - Fo DND . Calf Injury **DeLishs Milto** DND - Cond 3 12 12 16 12 22 34 13 18 10 18 TOTALS: 71 3 67 PERCENTAGES 25.0% 75,0% TM REB 12 TOT TO: 19 (19 PTS) 15 16 SCORE BY PERIODS 4 22 16 17 21 Fever DREAM Technical Fouls - Individual Fever; NONE DREAM (1): Cooper 1:53 2nd Pts. in the Pt. Fever 30 (15/28), DREAM 42 (21/47) 2nd Chance Pts. Fever 5 (1/8), DREAM 14 (6/15) FB Pts. Fever 19 (8/11), DREAM 12 (6/10) Biggest Lead Fever 10, DREAM 7

GAME 34 – INDIANA 81, NEW YORK 76 September 13, 2015 – Bankers Life Fieldhouse

INDIANAPOLIS – When the curtain closed on the WNBA's regular season, the Indiana Fever quickly shifted into playoffs mode.

The 2015 postseason begins for Indiana on Thursday, when the third-seeded Fever travel to Chicago for the opener of a best-of-three series in the Eastern Conference semifinals. The Fever lost all four of their regular-season games to second-seeded Chicago. But as the Indiana players will emphasize: That was then this is now

"We know what's at stake right now," said Fever guard Shavonte Zellous. "We can't worry about what they did to us during the regular season. This is a whole new season right now."

If confidence proves to be a factor for postseason play, Zellous should be brimming with it.

The veteran came off the bench to score a season-high 22 points and lead Indiana to an 81-76 triumph over the New York Liberty at Bankers Life Fieldhouse. Eighteen of Zellous' points came in the second half, and the Fever simply rode that scoring to victory.

It was something of a milestone victory, too, lifting Indiana to 20 for the season against 14 losses. The Fever finished with 20 regular-season wins for the first time since their 2012 squad recorded a 22-12 mark and went on to the WNBA championship. Also, Indiana Coach Stephanie White became just the third rookie head coach in league history to win at least 20.

It helped, too, that Briann January returned to the lineup for Sunday's game. After missing five straight games with a sore knee, the veteran point guard scored 13 points with a couple of assists in 20 minutes.

The Fever, as a group, found their rhythm in the second half against New York. After shooting just 25.8 percent from the field in the first half, the Fever hit 53.3 percent in the second. They had four assists in the first half, 10 in the second.

Better passes, improved execution, better team play. White talked about it all at the half, when the Fever trailed by a 33-31 count.

"I just really challenged our team at halftime to come out and make each other better," White said.

A wave of fourth-quarter scoring from Zellous – who during one spell totaled 10 points in about 2 minutes – helped immensely. And with the score tied at 76-all with 1:55 remaining, Indiana took control

Rookie Natalie Achonwa hit a layup after an assist from Erlana Larkins. Achonwa, who finished with 13 points, connected on another driving shot after a post feed from Zellous. Zellous capped the closing run with a free throw.

Sugar Rodgers had 15 points to lead the Liberty, who enter the playoffs with the WNBA's best record (23-11). Indiana won four of five games against New York this summer. Also, the Fever defeated New York for the seventh consecutive time in regular-season games at the Fieldhouse.

	3/2015 Bankers Life Fi cials: #24 Tony Dawki							Bleuci	h								of G		
	ITOR: New York Libe	rty (2	3-11)							-						A	tenda		
7	PLAYER		M		FG	-	-	3PA	FT	FTA	OR		TOT	A	PF	ST	то	-	PTS
32	Swin Cash Tina Charles	F	16:1		5	10	0	0	5	5 2	3	2	3.	0	3	0	1	0	11
В	Carolyn Swords	c	10:0		3	4	D	0	2	2	3	3	6	2	4	0	à	0	8
10	Epiphanny Prince	G	18:1		1	8	1	4	- 0	1	D	1	1	2	0	0	i i	0	. 4
30	Tanisha Wright	G	15:0)2	3	10	0	0	0	0	1	1	2	1	3	2	0	0	6
7	Avery Warley-Talbert		26:5	53	2	4	0	0	2	2	2	8	10	1	4	0	2	0	6
14	Sugar Rodgers		27:4		-5	10	3	7	2	2	0	3	3	4	4	.2		0	15
2	Candice Wiggins		16:0		0	6	0	4	0	0	0	2	2	2	3	2	3	0	0
41			23:4		2	7	0	1	5	0	1	2	3	0	2	0	2	0	7
17	Essence Carson Erica Wheeler		21:5		2	4	0	2	0	0	0	2	2	0	0	1	2	0	4
9	Rebecca Allen		NWT			- 2			4			-	-			,			-
15	Brittany Boyd		DND	- W	rist														
	TOTALS:				27	72	4	20	18	19	11	28	39	17	25	8	15	2	76
	PERCENTAGES:				37	.5%	20	0.0%	9	4.7%	17	MR	B: 8		-	TOT	10:15	(14	PTS)
	ME: INDIANA FEVER	(20-1	4) MI	N	FG	FGA	3F	3PA	FT	FTA	OR	DR	TOT	A	PF	ST	TO	BS	PTS
25	Marissa Coleman	F	13:5	54	1	10	0	6	0	0	0	0	0	2	1	1	3	0	2
24	Tamika Catchings	F	22:3		1	9	0	2	4	4	2	3	5	0	2	1	2	3	6
11	Natalie Achonya	C	22:0		5	5	0	0	3	3	0	5	5	0	3	2	1	2	13
42	Shenise Johnson Briann January	G	26:0		5	5	3	1	4	4	1	5	6	2	0	0	0	0	13
1	Shavonte Zellous		23:5	53	6	9	2	2	8	11	0	2	2	3	3	2	3	0	22
5	Layshia Clarendon		15:5		2	5	1	1	2	2	D	3	3	1	Ö	3	3	0	7
2	Erlana Larkins		25:2	24	2	3	0	0	1	2	4	4	8	3	3	3	- 1	0	5
33			9.5		0	2	0	0	0	0	1	1	2	0	2	0	0	0	0
B	Maggie Lucas		16:0		1	5	1	5	4	4	0	1	1	1	0	1	1	0	7
32 12	Jeanette Pohlen Lynetta Kizer		DND		0 ight K	nee F	Pain	0	0	0	0	0	0	0	0	0	Q	0	0
	TOTALS:				24	81	7	21	26	30	8	25	33	14	15	11	14	5	81
	PERCENTAGES:				39	3%	33	3.3%	8	3.7%	1	MR	B: 7			TOT	TO:	4 (9	PTS)
	ORE BY PERIODS	1	2	3		4	FINA												
	erty VER	13	20 18	27		4		76											
Tec	hinical Fouls - Individua Liberty: NONE FEVER (2): January 9		th . La	arkir	ns 5:5	5 4th													
ec	hnical Fouls - Defension Liberty: NONE FEVER (1): 9:20 3rd																		
ets.	in the Pt. Liberty 40 (Chance Pts. Liberty 1 Pts. Liberty 7 (3/4), Ft	20/39 16 (5/ EVER), FEV 10), F 17 (4	VER EVE /6)	28 (R 10	14/24)		Le	ad Ch	Lead lange	5 15	ty 7, F	EVE	R 5				

CHICAGO SKY - EAST SEMIFINALS OPPONENT

5500 W Howard St. Skokie, IL 60077 Tel: (312) 828-9550 Fax: (847) 676-4303

Ticket Information: (877) 329-9622

www.ChicagoSky.net

Facebook: Facebook.com/ChicagoSky | Twitter: @WNBAChicagoSky | Instagram: @ChicagoSky

TEAM DIRECTORY

Principal Owner	Michael Alter
Chairman & Minority Owner	Margaret Stender
President & CEO	Adam Fox
Head Coach & General Manager	Pokey Chatman
Assistant Coaches Wayne "Tree"	Rollins, Christie Sides
Strength & Conditioning Coach/	

Strength & conditioning coderly	
Director of Basketball Operation	sAnn Crosby
Athletic Trainer	Heidi Wlezien
Video Coordinator	Jonah Herscu
VP of Operations & Marketing	Michelle Henstock
	Tel.: (312) 994-5981
r	nhenstock@chicagosky.net
Media & Communications Coordain	ntorLauren Niemiera
	Tel.: (312) 994-5984
	. Iniemiera@chicagosky.net

QUICK FACTS

Conference	Eastern
Arena	Allstate Arena (7,000; expandable to 18,500)
Colors	Sky Blue, Yellow and White
TV	WCIU, The U, The U Too

TEAM HISTORY

ILAMITION	
Franchise Evolution	Chicago Sky, 2006 to present
Franchise Record	149-191 (.438)
Franchise Playoff Record	4-7
WNBA Titles	0
2014 Record	15-19, 4th in East
2014 Playoffs	WNBA Finals
defeated Atla	nta, 2-1; defeated Indiana, 2-1
	lost to Phoenix, 0-3

2015 RECAP

Record	21-13
vs. Eastern Conference	14-8
Home	13-4
Road	8-9
Finish	2nd in East

SERIES RECORD

Overall	Fever 30, Sky 12
At Indiana	Fever 17, Sky 4
At Chicago	Fever 13, Sky 8
Playoffs	Fever 3, Sky 2
At Indiana	Fever 2, Sky 1
At Chicago	Fever 1, Sky 1



REGULAR SEASON SERIES HIGHS

FEVER TEAM

Fewest Points Largest Victory	92 at Chicago, OT, 5/22/10 57 at Chicago, 7/22/14 29 at Chicago (83-54), 7/10/09
SKY TEAM	
Most Points	106 at Chicago, 8/4/15
Fewest Points	51 at Chicago, 7/6/10
Largest Victory	26 at Indiana (98-72), 6/14/15
FEVER INDIVIDUAL	
Points 28 Tamika	Catchings at Chicago, OT 5/22/10

Points 28, Tamika Catchings at Chicago, OT, 5/22/1	.0
Rebounds13, Tamika Catchings at Indiana, 7/18/0)7
Assists11, Tamika Catchings at Indiana, 7/8/0)7

SKY INDIVIDUAL

Date

6/5/15

6/14/15

Points 31	., Elena Delle Donne	at Chicago,	6/5/15
Rebounds	20, Candice Dupree	at Chicago,	8/7/07
Assists	8, Jia Perkins a	at Chicago, 7	7/22/08

ALL-TIME SERIES RESULTS (30-12, 3-2)

Date	Site	W/L	Score
5/26/06	CHI	W	75-60
6/21/06	IND	W	77-55
7/30/06	CHI	W	69-64
8/13/06	IND	L	73-80
7/8/07	IND	W	86-70
7/18/07	IND	W	75-74
7/21/07	CHI	L	65-68
8/7/07	CHI	W	75-70 2OT
7/2/08	IND	W	74-67
7/12/08	IND	W	66-57
7/22/08	CHI	L	60-68
7/10/09	CHI	W	83-54
7/15/09	IND	W	84-74
8/5/09	IND	W	76-67
9/10/09	CHI	L	79-86
5/22/10	CHI	W	92-86 OT
5/23/10	IND	W	69-61
6/27/10	CHI	W	70-64
7/6/10	CHI	W	58-51
7/27/10	IND	W	78-74

Date	Site	W/L	Score
6/4/11	IND	W	65-57
7/21/11	IND	W	77-63
8/7/11	CHI	L	69-88
9/4/11	CHI	W	88-80
5/25/12	СНІ	W	83-72
6/16/12	IND	W	84-70
6/27/12	CHI	W	81-72
7/7/12	IND	W	88-86 OT
9/1/12	IND	W	81-64
6/22/13	IND	L	61-71
8/3/13	IND	W	79-58
8/6/13	CHI	W	64-58
9/6/13	CHI	W	82-77
5/16/14	CHI	L	71-74
6/20/14	CHI	W	83-75
7/17/14	IND	W	82-64
7/22/14	CHI	L	57-60
8/16/14	IND	W	71-67

6/26/15	IND	L	77-83
8/4/15	CHI	L	82-106
PLAYOFFS			
9/20/13	CHI	W	85-72
9/22/13	IND	W	79-57
8/30/14	IND	W	77-70
9/1/14	CHI	L	84-86 207
9/3/14	IND	L	62-75

W/L

Score

72-95

72-98

Site

CHI

IND

CHICAGO SKY - EAST SEMIFINALS OPPONENT

2015 SEASON SERIES

Date	Site	Result	Leaders - Points Rebounds Assists
June 5	Chicago	Chicago 95, Indiana 72	Fever – Coleman 18 Howard 8 January 3
			Sky – Delle Donne 31 Breland 13 Quigley 5
June 14	Indiana	Chicago 98, Indiana 72	Fever – Coleman 16 Johnson 7 Johnson 4
			Sky – Delle Donne 24 Delle Donne 9 Pondexter, Vandersloot 4
July 26	Indiana	Chicago 83, Indiana 77	Fever – Coleman 16 Coleman 8 January 4
			Sky – Pondexter 23 Delle Donne 14 Vandersloot 7
August 4	Chicago	Chicago 106, Indiana 82	Fever – Lucas 14 Catchings 8 Johnson 4
			Sky – Delle Donne 19 Delle Donne, Parker, Pondexter, Young 6 Vandersloot 7

2015 SEASON SERIES (0-4) INDIANA FEVER VS. CHICAGO

				FII	ELD GO	ALS	3-	POINT	FG	FRE	FREE THROWS		REBOUNDS											
PLAYER	G	GS	MIN	FG	FGA	PCT	FG	FGA	PCT	FT	FTA	PCT	OFF	DEF	TOT	AST	PF	DQ	STL	TO	BLK	PTS	AVG	HI
Coleman	4	4	106	21	48	.438	10	23	.435	11	18	.611	5	13	18	6	8	0	4	13	1	63	15.8	18
Johnson	4	3	89	16	38	.421	3	9	.333	7	9	.778	8	11	19	10	8	0	3	7	1	42	10.5	15
Catchings	2	2	47	6	21	.286	1	1	1.000	6	6	1.000	5	10	15	4	2	0	5	1	0	19	9.5	13
Achonwa	4	3	75	14	26	.538	0	0	.000	7	12	.583	5	10	15	4	6	0	0	4	2	35	8.8	12
Clarendon	2	1	43	6	12	.500	1	4	.250	4	6	.667	2	4	6	2	4	0	1	3	0	17	8.5	9
January	4	4	102	9	26	.346	4	12	.333	10	11	.909	2	5	7	10	8	0	3	11	1	32	8.0	9
Lucas	4	0	83	9	29	.310	7	18	.389	6	8	.750	0	3	3	7	10	0	0	5	1	31	7.8	14
Howard	3	1	38	6	16	.375	0	0	.000	7	12	.583	5	7	12	2	11	0	1	2	2	19	6.3	13
Kizer	4	0	64	7	23	.304	0	0	.000	4	7	.571	4	11	15	3	13	0	3	5	2	18	4.5	6
Larkins	2	0	30	2	7	.286	0	0	.000	4	7	.571	1	5	6	5	5	0	0	2	0	8	4.0	4
Zellous	2	1	30	0	8	.000	0	0	.000	6	8	.750	0	2	2	3	3	0	2	1	0	6	3.0	3
Pohlen	4	1	79	3	14	.214	3	11	.273	2	2	1.000	2	4	6	4	7	0	6	7	0	11	2.8	5
Butler	1	0	13	1	3	.333	0	1	.000	0	0	.000	0	0	0	0	0	0	1	0	0	2	2.0	2
FEVER	4		800	100	271	.369	29	79	.367	74	106	.698	39	85	124	60	85	0	29	62	10	303	75.8	82
SKY	4		800	149	290	.514	16	42	.381	68	83	.819	40	126	166	85	89	0	41	55	39	382	95.5	106

2015 SEASON SERIES (4-0) CHICAGO SKY VS. INDIANA

				FII	LD GO	ALS	3-	POINT	FG	FRE	E THRO	ws	REBOUNDS											
PLAYER	G	GS	MIN	FG	FGA	PCT	FG	FGA	PCT	FT	FTA	PCT	OFF	DEF	TOT	AST	PF	DQ	STL	TO	BLK	PTS	AVG	HI
Delle Donne	4	4	114	26	54	.481	4	11	.364	32	34	.941	7	30	37	12	5	0	9	4	12	88	22.0	31
Pondexter	4	4	108	25	48	.521	3	9	.333	9	10	.900	1	15	16	11	6	0	6	4	2	62	15.5	23
Vandersloot	4	4	105	17	35	.486	6	12	.500	7	7	1.000	1	11	12	22	11	0	7	8	3	47	11.8	14
de Souza	1	1	17	5	6	.833	0	0	.000	0	2	.000	0	2	2	0	3	0	2	2	1	10	10.0	10
Young	3	1	70	11	23	.478	0	0	.000	7	8	.875	6	11	17	5	6	0	4	4	5	29	9.7	14
Faulkner	4	0	51	15	27	.556	1	3	.333	4	7	.571	1	4	5	10	9	0	3	9	0	35	8.8	16
Quigley	3	1	58	9	25	.360	2	6	.333	3	4	.750	1	4	5	6	8	0	2	5	1	23	7.7	17
Laney	4	0	52	13	19	.684	0	0	.000	3	5	.600	1	7	8	2	6	0	2	2	0	29	7.3	12
dos Santos	3	0	33	10	16	.625	0	0	.000	0	0	.000	4	6	10	1	3	0	2	2	2	20	6.7	12
Goodlett	3	2	36	4	4	1.000	0	0	.000	2	2	1.000	1	6	7	2	2	0	0	1	2	10	3.3	4
Parker	4	0	53	6	11	.545	0	0	.000	1	4	.250	4	10	14	2	9	0	1	5	6	13	3.3	8
Breland	4	3	75	6	16	.375	0	0	.000	0	0	.000	12	18	30	10	14	0	2	2	4	12	3.0	6
Gemelos	1	0	12	1	2	.500	0	1	.000	0	0	.000	0	1	1	2	1	0	0	0	0	2	2.0	2
Macaulay	2	0	16	1	4	.250	0	0	.000	0	0	.000	1	1	2	0	6	0	1	1	1	2	1.0	2
SKY	4		800	149	290	.514	1642		381	68	83	.819	40	126	166	85	89	0	41	55	39	382	95.5	106
FEVER	4		800	100	271	.369	2979		367	74	106	.698	39	85	124	60	85	0	29	62	10	303	75.8	82

NEW YORK LIBERTY - POSSIBLE EAST FINALS OPPONENT

Two Pennsylvania Plaza New York, NY 10121 Tel: (212) 564-9622 Fax: (212) 465-6250

Ticket Information: (212) 465-6766

www.NYLiberty.com

Facebook: Facebook.com/NewYorkLiberty | Twitter: @NYLiberty | Instagram: @NewYorkLiberty

TEAM DIRECTORY Executive Chairman, Madison Square Garden President & CEO, Cablevision Systems Corp James L. Dolan President & CEO, MSG
Howard Jacobs Sr. VP, Marketing
QUICK FACTS

Arena......Madison Square Garden (19,812) Colors Black, Seafoam Green, Light Blue, Orange and White

TEAM HISTORY

. New York Liberty, 1997 to present
328-300 (.522)
24-31 (.436)
0
15-19, 5th in East
did not qualify



SERIES RECORD

Overall	Fever 39, Liberty 22
At Indiana	Fever 23, Liberty 7
At New York	Fever 16, Liberty 15
Playoffs	Fever 6, Liberty 5
At Indiana	Fever 5, Liberty 0
At New York	Fever 1, Liberty 5



REGULAR SEASON SERIES HIGHS

FEVER	TEAM
1/10	ct Dointe

F

=
Most Points96 at New York, 30T, 6/26/08
Fewest Points 55 at New York, 6/25/02
Largest Victory33 at New York (77-44), 8/8/06
IBERTY TEAM
Most Points 102 at New York, 30T, 6/26/08
Fewest Points 44 at New York, 8/8/06
Largest Victory
EVER INDIVIDUAL
Points32, Tamika Catchings at Indiana, 8/13/11
32, Tamika Catchings at New York, 8/22/03
32, Tamika Catchings at Indiana, 6/8/02
Rebounds16, Erlana Larkins at Indiana, 7/23/13
Assists9, Tamika Catchings at Indiana, 6/5/10
IBERTY INDIVIDUAL

Points......40, Cappie Pondexter at New York, OT, 7/18/10 Rebounds14, Tina Charles at Indiana, 5/31/1414, Tari Phillips at New York, 7/9/01 Assists...... 12, Teresa Weatherspoon at New York, 6/30/00

ALL-TIME SERIES RESULTS (39-22, 6-5)

Date	Site	W/L	Score	6/5/07
6/10/00	IND	Ĺ	62-70	6/10/07
6/23/00	IND	L	60-69	6/24/07
6/30/00	NY	L	70-72	7/12/07
6/2/01	NY	L	58-75	6/18/08
7/8/01	IND	L	56-58	6/26/08
7/9/01	NY	L	65-72	7/19/08
				9/11/08
6/8/02	IND	W	71-62	
6/25/02	NY	L	55-74	6/26/09
7/19/02	IND	L	62-70	6/27/09
				9/8/09
6/7/03	IND	W	86-66	
7/10/03	IND	W	76-69	6/5/10
7/20/03	NY	L	65-73	7/18/10
8/22/03	NY	W	64-51	8/3/10
				8/17/10
5/21/04	IND	W	69-67	
6/11/04	NY	W	72-68	6/10/11
6/19/04	IND	W	70-65	6/11/11
9/16/04	* NY	L	71-77 OT	8/13/11
				9/9/11
5/26/05	NY	W	67-59	
6/10/05	IND	W	62-59	6/2/12
7/31/05	NY	L	53-67	6/3/12
8/27/05	IND	W	75-50	7/10/12
				8/30/12
5/30/06	IND	W	91-70	
6/13/06	NY	W	80-78 OT	6/5/13
8/8/06	NY	W	77-44	7/13/13
				7/23/13
				8/30/13
				0/12/12

Date	Site	W/L	Score
6/5/07	NY	L	67-78
6/10/07	IND	W	80-61
6/24/07	NY	W	74-63
7/12/07	IND	W	79-63
6/18/08	IND	W	83-69
6/26/08	NY	L	96-102 3OT
7/19/08	** NY	W	71-55
9/11/08	IND	W	74-59
6/26/09	NY	W	82-81 OT
6/27/09	IND	W	63-54
9/8/09	NY	W	69-63
c /= /+ c			
6/5/10	IND	W	78-73
7/18/10	NY	W	84-81 OT
8/3/10	IND	L	72-82
8/17/10	NY	L	57-78
6/10/11	IND	L	80-81
6/11/11	*** NY	W	86-80
8/13/11	IND	W	82-71
9/9/11	*** NY	L	75-83
9/9/11	INT	L	75-65
6/2/12	IND	W	91-68
6/3/12	*** NY	L	72-87
7/10/12	IND	W	84-82
8/30/12	*** NY	W	76-63
6/5/13	*** NY	L	68-75 OT
7/13/13	*** NY	W	74-53
7/23/13	IND	L	72-77
8/30/13	*** NY	W	73-67
9/13/13	IND	W	66-63

Date	Site	W/L	Scor
5/31/14	IND	W	70-6
8/10/14	NY	W	90-7
8/14/14	IND	W	76-6
8/17/14	NY	L	61-7
6/9/15	NY	L	79-8
6/19	NY	W	80-6
7/29/15	IND	W	84-7
8/23/15	IND	W	84-7
9/13/15	IND	W	81-7
PLAYOFFS			
8/16/02	IND	W	73-5
8/18/02	NY	L	65-8
8/20/02	NY	L	60-7
8/30/05	NY	W	63-5
9/1/05	IND	W	58-5
8/26/10	NY	L	73-8
8/29/10	IND	W	75-6
9/1/10	NY	L	74-7
9/15/11	IND	W	74-7
9/17/11	*** NY	L	72-8
9/19/11	IND	W	72-6

um, located in the USTA Billie Jean King National Tennis Center

^{***} played at Prudential Center (Newark, NJ)

NEW YORK LIBERTY - POSSIBLE EAST FINALS OPPONENT

2015 SEASON SERIES

Date June 9	Site New York	Result New York 86, Indiana 79	Leaders - Points Rebounds Assists Fever – Clarendon 14 Catchings 7 January 5 Liberty – Charles 21 Stokes 6 Boyd, Wright 5
June 19	New York	Indiana 80, New York 63	Fever – Lucas 23 Catchings 8 Coleman 7 Liberty – Wright 12 Charles, Stokes 8 Charles 5
July 29	Indiana	Indiana 84, New York 72	Fever – Johnson 29 Johnson 8 January 8 Liberty – Charles 18 Charles 8 Prince 4
August 23	Indiana	Indiana 80, New York 79	Fever – Catchings 14 Catchings 7 January 5 Liberty – Charles 18 Wright 7 Boyd, Wright 6
September 13	Indiana	Indiana 81, New York 76	Fever – Zellous 22 Larkins 8 Larkins, Zellous 3 Liberty – Rodgers 15 Warley-Talbert 10 Charles, Rodgers 4

2015 SEASON SERIES (4-1) INDIANA FEVER VS. NEW YORK

	FIELD GOALS 3-POINT FG FREE THROWS							REBOUNDS																
PLAYER	G	GS	MIN	FG	FGA	PCT	FG	FGA	PCT	FT	FTA	PCT	OFF	DEF	TOT	AST	PF	DQ	STL	TO	BLK	PTS	AVG	HI
Zellous	3	0	70	13	27	.481	3	7	.429	12	17	.706	1	7	8	5	6	0	3	6	1	41	13.7	22
Johnson	5	4	123	18	38	.474	6	13	.462	12	14	.857	5	18	23	13	5	0	2	8	1	54	10.8	19
Lucas	5	0	89	14	31	.452	10	22	.455	12	13	.923	1	5	6	6	5	0	4	3	1	50	10.0	23
Kizer	4	1	78	13	26	.500	0	0	.000	13	13	1.000	8	9	17	0	15	1	1	9	0	39	9.8	13
Achonwa	5	4	93	17	28	.607	0	0	.000	14	16	.875	5	11	16	2	13	0	5	7	4	48	9.6	13
Catchings	5	5	127	11	49	.224	2	13	.154	20	24	.833	5	27	32	7	13	0	6	6	6	44	8.8	14
January	5	5	125	15	33	.455	7	10	.700	6	7	.857	3	11	14	21	10	0	3	8	0	43	8.6	13
Clarendon	4	1	87	10	24	.417	4	6	.667	6	6	1.000	2	9	11	8	5	0	3	6	0	30	7.5	14
Coleman	5	5	108	12	37	.324	6	18	.333	5	6	.833	3	11	14	13	6	0	5	8	1	35	7.0	16
Larkins	2	0	51	5	6	.833	0	0	.000	2	4	.500	5	7	12	4	6	0	5	2	0	12	6.0	7
Howard	4	0	32	3	9	.333	0	0	.000	0	0	.000	1	4	5	0	8	0	0	4	1	6	1.5	4
Pohlen	3	0	15	1	2	.500	0	1	.000	0	0	.000	0	1	1	0	2	0	0	0	0	2	0.7	2
Butler	1	0	2	0	0	.000	0	0	.000	0	0	.000	0	0	0	0	0	0	0	0	0	0	0.0	0
FEVER	5		1000	132	310	.426	38	90	.422	102	120	.850	39	120	159	79	94	1	37	74	15	404	80.8	84
LIBERTY	5		1000	139	319	.436	17	64	.266	81	103	.786	46	116	162	85	108	1	36	77	21	376	75.2	86

2015 SEASON SERIES (1-4) NEW YORK LIBERTY VS. INDIANA

				FII	ELD GOA	ALS	3.	-POINT	FG	FRE	E THRO	WS	RE	BOUND	S									
PLAYER	G	GS	MIN	FG	FGA	PCT	FG	FGA	PCT	FT	FTA	PCT	OFF	DEF	TOT	AST	PF	DQ	STL	TO	BLK	PTS	AVG	HI
Charles	5	5	144	31	63	.492	0	1	.000	12	18	.667	7	22	29	16	11	0	4	11	6	74	14.8	21
Prince	3	3	83	13	35	.371	2	12	.167	8	9	.889	0	6	6	10	4	0	7	7	1	36	12.0	17
Wright	5	5	120	21	45	.467	4	7	.571	6	7	.857	6	9	15	15	15	0	3	8	2	52	10.4	13
Wheeler	1	0	5	2	4	.500	0	1	.000	0	0	.000	0	2	2	0	0	0	1	2	0	4	4.0	4
Boyd	4	2	79	11	27	.407	1	4	.250	10	15	.667	5	7	12	13	7	0	3	9	0	33	8.3	14
Rodgers	5	0	100	13	37	.351	5	20	.250	7	8	.875	3	7	10	9	12	0	4	6	2	38	7.6	15
Carson	5	2	95	11	29	.379	3	7	.429	10	10	1.000	3	7	10	4	3	0	4	7	1	35	7.0	14
Cash	5	3	92	9	24	.375	1	6	.167	12	15	.800	4	10	14	5	8	0	1	4	0	31	6.2	11
Stokes	5	2	120	14	20	.700	0	1	.000	3	5	.600	8	17	25	2	16	1	1	6	7	31	6.2	11
Swords	5	3	54	8	16	.500	0	0	.000	9	10	.900	4	10	14	5	18	0	1	4	2	25	5.0	8
Warley-Talbert	5	0	47	4	9	.444	0	0	.000	4	6	.667	5	12	17	2	8	0	1	5	0	12	2.4	6
Wiggins	5	0	60	2	10	.200	1	5	.200	0	0	.000	1	7	8	4	6	0	6	5	0	5	1.0	3
LIBERTY	5		1000	139	319	.436	17	64	.266	81	103	.786	46	116	162	85	108	1	36	77	21	376	75.2	86
FEVER	5		1000	132	310	.426	38	90	.422	102	120	.850	39	120	159	79	94	1	37	74	15	404	80.8	84

WASHINGTON MYSTICS - POSSIBLE EAST FINALS OPPONENT

601 F Street NW, 3rd floor Washington, D.C., 20004 Tel: (202) 628-3200 Fax: (202) 527-7539

Ticket Information: (877) DC-HOOP1

www.WashingtonMystics.com

Facebook: Facebook.com/WashingtonMystics | Twitter: @WashMystics | Instagram: @OfficialWashingtonMystics

TEAM DIRECTORY
Owner Monumental Sports & Entertainment
ChairmanTed Leonsis
President & Managing Partner Sheila C. Johnson
General Manager & Head Coach Mike Thibault
Assistant Coaches Marianne Stanley, Eric Thibault
Director of Basketball Operations Maria Giovannetti
Head Athletic TrainerNavin Hettiarachchi
Director of Corporate & Mystics Communications
Tel: (202) 527-7535
kcolimon@monumentalsports.com
QUICK FACTS
Conference Eastern
Arena Verizon Center (10,100)
ColorsRed, White, Navy and Silver
Flagship Radio Webcast
TV Comcast SportsNet
TEAM HISTORY
Franchise EvolutionWashington Mystics, 1998 to present
Franchise Record242-358 (.403)
Franchise Playoff Record4-16 (.200)
WNBA Titles0
2014 Record16-18, T-2nd in East
2014 PlayoffsEastern Conference Semifinals
lost to Indiana, 0-2

ALL-TIME SERIES RESULTS (39-22, 4-0)

TEAM DIRECTORY

2015 RECAP	
Record	18-16
vs. Eastern Conference	10-12
Home	11-6
Road	7-10
Finish	4th in East
SERIES RECORD	
Overall	Fever 39, Mystics 22
At Indiana	Fever 20, Mystics 10
At Washington	Fever 19, Mystics 12
Playoffs	Fever 4, Mystics 0
At Indiana	Fever 2, Mystics 0
At Washington	Fever 2, Mystics 0



REGULAR SEASON SERIES HIGHS FEVER TEAM

TEVER TERM
Most Points
Fewest Points48 at Washington, 7/8/08
Largest Victory32 at Indiana (83-51), 8/21/11
MYSTICS TEAM
Most Points
Fewest Points
Largest Victory
FEVER INDIVIDUAL
Points34, Katie Douglas at Indiana, 7/28/09
Rebounds15, Tamika Whitmore at Indiana, 7/31/07
15, Tamika Catchings at Washington, 6/18/05
15, Tamika Catchings at Indiana, 8/12/03
Assists 10, Coquese Washington at Washington, 7/24/03
MYSTICS INDIVIDUAL

Points.....34, Chamique Holdsclaw at Washington, 7/24/03 Rebounds 15, Crystal Langhorne at Indiana, 9/7/1115, Chamique Holdsclaw at Washington, 7/29/03 Assists......9, Annie Burgess at Indiana, 7/20/01

Date	Site	W/L	Score	Date	Site	W/L	Score
7/12/00	WAS	W	81-58	6/3/07	IND	W	70-66
7/20/00	WAS	L	74-85	6/8/07	WAS	W	74-69
8/3/00	IND	L	71-75	7/1/07	WAS	W	69-62
				7/31/07	IND	W	66-57
7/20/01	IND	W	73-65				
7/22/01	WAS	L	61-69	5/17/08	IND	W	64-53
8/1/01	IND	W	70-64	7/8/08	WAS	L	48-50
				9/2/08	WAS	W	79-68
6/7/02	WAS	L	68-89				
7/6/02	IND	W	50-45	7/21/09	WAS	W	82-70
8/6/02	WAS	W	64-55	7/28/09	IND	W	85-81
				8/2/09	WAS	W	87-79
5/31/03	IND	W	71-60	9/6/09	IND	W	72-61
7/24/03	WAS	W	80-75				
7/29/03	WAS	W	92-91 OT	5/15/10	IND	L	65-72
8/12/03	IND	L	80-84	6/29/10	WAS	L	65-68
				7/24/10	WAS	W	78-73
5/23/04	IND	L	67-68	7/30/10	IND	L	73-77
7/1/04	WAS	L	64-69				
9/1/04	WAS	W	75-58	6/21/11	WAS	W	89-80
9/4/04	IND	W	69-42	7/9/11	IND	W	68-57
				7/29/11	WAS	W	61-59
6/18/05	WAS	L	78-88 OT	8/21/11	IND	W	83-51
7/29/05	IND	W	62-58	9/7/11	IND	W	87-69
8/7/05	WAS	L	60-61				
8/18/05	IND	W	67-57	6/15/12	WAS	L	66-67
				8/16/12	IND	W	84-66
6/7/06	IND	W	83-70	8/28/12	IND	W	83-68
6/27/06	WAS	W	74-67	9/21/12	WAS	W	66-53
7/29/06	IND	L	67-74				

Date	Site	W/L	Score
6/16/13	WAS	L	60-64
7/19/13	IND	W	77-70
7/21/13	WAS	W	65-52
9/10/13	IND	L	67-69
5/23/14	IND	L	63-79
6/6/14	WAS	W	64-61
7/2/14	WAS	W	80-77
8/8/14	IND	L	61-74
6/20/15	IND	L	75-87
7/2/15	IND	W	73-50
7/17/15	WAS	L	50-68
8/11/15	WAS	W	73-62
9/8/15	WAS	L	72-76 OT
PLAYOFFS			
9/17/09	* WAS	W	88-79
9/19/09	IND	W	81-74 OT
8/21/14	IND	W	78-73
8/23/14	WAS	W	81-76 OT

^{*} played at Comcast Center, University of Maryland (College Park, Md.)

WASHINGTON MYSTICS - POSSIBLE EAST FINALS OPPONENT

2015 SEASON SERIES

Date June 20	Site Indiana	Result Washington 87, Indiana 75	Leaders - Points Rebounds Assists Fever – January, Kizer 14 Kizer 6 January 7 Mystics – Latta 24 Lawson 9 Lawson 7
July 2	Indiana	Indiana 73, Washington 50	Fever – Johnson 16 Johnson 11 Catchings 5 Mystics – Dolson, Ruffin-Pratt 12 Meeseman 9 Latta, Lawson 3
July 17	Washington	Washington 68, Indiana 50	Fever – Coleman 11 Kizer 8 Clarendon 4 Mystics – Meeseman, Sanders 14 Meeseman 13 Sanders 5
August 11	Washington	Indiana 73, Washington 62	Fever – Catchings 20 Johnson 9 January 6 Mystics – Ruffin-Pratt 17 Dolson, Vaughn 4 Dolson 3
September 8	Washington	Washington 76, Indiana 72 (OT)	Fever – Clarendon 15 Catchings 7 Catchings, Johnson, Zellous 3 Mystics – Latta 25 Sanders 12 Latta 3

2015 SEASON SERIES (2-3) INDIANA FEVER VS. WASHINGTON

				FI	ELD GO	ALS	3	-POINT	FG	FRE	E THRO)WS	RE	BOUND	os									
PLAYER	G	GS	MIN	FG	FGA	PCT	FG	FGA	PCT	FT	FTA	PCT	OFF	DEF	TOT	AST	PF	DQ	STL	TO	BLK	PTS	AVG	HI
Johnson	4	4	122	17	31	.548	3	6	.500	8	9	.889	6	24	30	10	11	0	7	7	1	45	11.3	16
Catchings	5	5	135	18	57	.316	1	9	.111	15	17	.882	6	24	30	16	17	0	6	10	3	52	10.4	20
Kizer	5	2	105	24	53	.453	0	0	.000	4	4	1.000	9	14	23	2	15	0	5	5	1	52	10.4	14
Achonwa	3	2	50	9	17	.529	0	0	.000	7	9	.778	4	6	10	1	4	0	1	5	1	25	8.3	13
Coleman	5	5	130	13	43	.302	3	13	.231	10	10	1.000	6	7	13	6	13	0	7	11	0	39	7.8	11
January	4	4	115	11	23	.478	4	9	.444	5	5	1.000	3	5	8	16	9	0	3	9	0	31	7.8	14
Clarendon	5	2	116	15	29	.517	1	2	.500	3	4	.750	9	10	19	8	15	0	7	3	0	34	6.8	15
Zellous	3	0	67	7	18	.389	1	3	.333	3	5	.600	0	8	8	5	10	0	1	7	3	18	6.0	9
Pohlen	2	0	24	3	8	.375	2	6	.333	1	1	1.000	0	1	1	1	1	0	0	1	0	9	4.5	6
Howard	5	0	56	6	18	.333	0	1	.000	7	8	.875	0	9	9	2	6	0	5	4	3	19	3.8	5
Lucas	4	0	51	3	17	.176	2	9	.222	2	2	1.000	0	2	2	3	5	0	1	0	0	10	2.5	6
Larkins	4	1	55	3	14	.214	0	0	.000	3	6	.500	7	6	13	5	6	0	5	3	0	9	2.3	4
FEVER	5		1025	129	328	.393	17	58	.293	68	80	.850	50	116	166	75	112	0	48	68	12	343	68.6	75
MYSTICS	5		1025	127	309	.411	27	95	.284	62	81	.765	48	126	174	78	92	0	33	87	22	343	68.6	87

2015 SEASON SERIES (3-2) WASHINGTON MYSTICS VS. INDIANA

				FI	ELD GO	ALS	3	-POINT	FG	FRE	E THRO)WS	RE	BOUND)S									
PLAYER	G	GS	MIN	FG	FGA	PCT	FG	FGA	PCT	FT	FTA	PCT	OFF	DEF	TOT	AST	PF	DQ	STL	TO	BLK	PTS	AVG	HI
Latta	5	4	140	21	53	.396	13	31	.419	15	18	.833	2	7	9	10	12	0	3	10	0	70	14.0	25
Sanders	3	0	77	13	20	.650	0	0	.000	6	10	.600	6	19	25	6	8	0	2	3	7	32	10.7	14
Meesseman	5	5	138	21	41	.512	1	3	.333	4	5	.800	15	22	37	8	12	0	7	10	6	47	9.4	15
Dolson	5	5	113	18	32	.563	0	0	.000	6	6	1.000	9	19	28	8	18	0	1	12	2	42	8.4	12
Ruffin-Pratt	5	5	118	16	42	.381	2	8	.250	6	8	.750	2	11	13	10	8	0	4	9	1	40	8.0	17
Hill	5	0	111	13	44	.295	4	23	.174	6	8	.750	1	4	5	4	6	0	6	3	1	36	7.2	14
Lawson	4	3	85	7	25	.280	3	14	.214	4	4	1.000	1	11	12	11	6	0	1	8	0	21	5.3	8
Cloud	5	3	72	6	15	.400	2	4	.500	4	5	.800	3	10	13	9	6	0	4	8	0	18	3.6	9
Herrington	4	0	32	6	9	.667	0	0	.000	2	5	.400	2	5	7	2	4	0	1	3	0	14	3.5	10
Vaughn	2	0	30	2	3	.667	0	0	.000	1	3	.333	0	5	5	2	2	0	2	3	1	5	2.5	5
Hartley	4	0	41	2	11	.182	1	5	.200	4	5	.800	1	5	6	6	4	0	2	4	1	9	2.3	3
Malott	4	0	51	2	9	.222	1	6	.167	2	2	1.000	1	6	7	2	4	0	0	4	2	7	1.8	3
Thornton	2	0	18	0	5	.000	0	1	.000	2	2	1.000	5	2	7	0	2	0	0	0	1	2	1.0	2
MYSTICS	5		1025	127	309	.411	27	95	.284	62	81	.765	48	126	174	78	92	0	33	87	22	343	68.6	87
FEVER	5		1025	129	328	.393	17	58	.293	68	80	.850	50	116	166	75	112	0	48	68	12	343	68.6	75

PLAYOFFS SUMMARY, ANNUAL STATISTICS AND SEEDING

Δ11-Τ	IMF	PLAYOFF	SUMI	MΔRY														
							29	9-27 (.518))	Most Pla	yoff Wins, On	e Year:				7 (:	2012), 6 (2009	9)
1	lome R	ecord:						20-8 (.714))	Most Pla	yoff Losses, O	ne Year:			4 (2	009), 3 (200	07, 2011, 2012	2)
																	4 (2012-13	
																	2012), 2 (2009	
																	07 to 8/31/07	
								,									'07 to 8/31/07	
												,						
																	2 EF, 2012 ESF	
										Most Consecutive Series Lost:								
															•••••	4 (9/8/	05 to 8/23/07	')
											nsecutive Gan			2012 FF 2	0011 FF 2000	V F:I- 200	7 EF, 2006 ESF	-1
										••••	2 (e	agni umes, ia	151. ZU14 EF, .	2013 EF, 2	1011 EF, 2009	7 FIIIdis, 200	7 EF, 2000 ESF	-)
ANN	JAL T	EAM STA	TISTIC	CS														
OFFENS																		
YEAR	G	FG-A	PCT	3FG-A	PCT	FT-A	PCT	OR	DR	TR	AVG	Α	PF-D	ST	то	BS	PTS	AVG
2002	3	75-170	.441	19-54	.352	29-40	.725	34	58	92	30.7	46	52-1	11	46	4	198	66.0
2005	4	83-236	.352	21-46	.457	69-86	.802	50	75	125	31.3	46	87-2	34	36	11	256	64.0
2006	2	53-133	.398	10-31	.323	23-35	.657	25	44	69	34.5	20	54-2	10	32	7	139	69.5
2007	6	161-421	.382	43-120	.358	97-125	.776	56	168	224	37.3	94	112-1	49	78	21	462	77.0
2008	3	71-187	.380	19-65	.292	61-68	.897	22	70	92	30.7	45	66-0	21	51	11	222	74.0
2009	10	292-672	.435	55-176	.313	195-244	.799	89	241	330	33.0	168	208-2	91	150	50	834	83.4
2010	3	75-180	.417	15-44	.341	57-67	.851	27	61	88	29.3	37	54-0	26	38	14	222	74.0
2011	6	160-388	.412	37-104	.356	87-109	.798	73	139	212	35.3	89	112-0	48	104	27	444	74.0
2012	10	281-637	.441	62-176	.352	159-196	.811	110	214	324	32.4	134	170-1	75	146	45	783	78.3
2013	4	105-244	.430	24-67	.358	62-77	.805	38	96	134	33.5	61	84-0	19	57	14	296	74.0
2014 DEFENS	5	129-356	.362	27-89	.303	97-119	.815	70	119	189	37.8	65	105-1	36	51	20	382	76.4
YEAR	G	FG-A	PCT	3FG-A	PCT	FT-A	PCT	OR	DR	TR	AVG	Α	PF-D	ST	то	BS	PTS	AVG
2002	3	86-170	.506	12-34	.353	30-42	.714	22	55	77	25.7	A 59	49-0	21	33	3	214	71.3
2002	4	81-194	.418	16-46	.348	73-93	.785	25	85	110	27.5	48	79-1	17	50	12	251	62.8
2005	2	61-132	.462	6-18	.333	38-56	.679	26	50	76	38.0	37	45-0	10	25	7	166	83.0
2007	6	181-435	.416	37-102	.363	64-93	.688	67	184	251	41.8	108	128-0	29	90	26	463	77.2
2008	3	86-199	.432	16-43	.372	55-60	.917	33	74	107	35.7	43	71-1	25	50	9	243	81.0
2009	10	301-688	.438	65-174	.374	173-210	.824	110	238	348	34.8	144	222-3	71	161	49	840	84.0
2010	3	88-201	.438	17-47	.362	36-43	.837	36	66	102	34.0	44	58-0	16	45	8	229	76.3
2011	6	180-400	.450	32-83	.386	80-116	.690	65	146	211	35.2	99	105-1	60	85	30	472	78.7
2012	10	283-683	.414	50-147	.340	124-150	.827	125	200	325	32.5	137	192-2	79	143	50	740	74.0
2013	4	100-245	.408	8-40	.200	72-90	.800	33	85	118	29.5	53	80-1	35	43	23	280	70.0
2014	5	132-308	.429	24-70	.343	92-111	.829	38	125	163	32.6	75	117-2	25	71	36	380	76.0
COAC	HING	RECORI	os															
HEAD C				YEARS		APPEARANC	ES	GI	VIS		W-L		PCT.					
Nell For	tner			2001-03		1		3	3		1-2		.333					
Brian W	/inters			2004-07		3		1	.2		5-7		.417					
Lin Dun	n			2008-14		7		4	1		23-18		.561					
TOTALS						11		5	6		29-27		.518					
PLAY	OFF S	EEDING																
		RDS WHEN		SINGL	E-GAME R	RECORD		SERIES I										
	1 Seed				9-7				-2									
	2 Seed				15-10 1-4			6· 0·										
	‡3 Seed ‡4 Seed				1-4 4-6				-2 -3									
		Seeded Tean	0		16-8				-5 -2									
		eeded Team			2-3				-z -1									
		eeded Team			11-16				-1 -7									
14/7:5					FACT :	F	F. 00-		CT 4	14/50= 4	14/55= 5	14/50-0	14/					
		BY SEASON	nco		EAST 1	EAST 2	EAST 3		ST 4	WEST 1	WEST 2	WEST 3	WEST 4					
		oid Not Adva			NYL	CLE	ORL		AS	LAS	HOU	SAC	PHO					
		id Not Adva	nce		CLE	NYL	MIA		HA	LAS	SAC	UTA	HOU					
2002 -			nco		NYL	CHA	WAS	_	<u>ID</u>	LAS	HOU	UTA	SEA					
		oid Not Adva			DET	CHA	CON		LE	LAS	HOU	SAC	MIN					
		id Not Adva	iice		CON	NYL	DET		AS ET	LAS	SEA	MIN	SAC					
2005 -					CON	<u>IND</u>	NYL		ET	SAC	SEA	HOU	LAS					
2006 -					CON	DET	<u>IND</u> CON		'AS	LAS PHO	SAC SAN	HOU SAC	SEA SEA					
2007 -					DET	IND CON			YL									
	2008 – East No. 4 2009 – East No. 1				DET	CON	NYL	_	<u>ID</u>	SAN PHO	SEA	LAS	SAC SAN					
2009 – 2010 –					<u>IND</u> WAS	ATL NYL	DET <u>IND</u>		'AS TL	SEA	SEA PHO	LAS SAN	LAS					
2010 -					IND	CON	ATL		YL	MIN	SEA	PHO	SAN					
2011 -					CON	IND	ATL		YL YL	MIN	LAS	SAN	SEA					
2012 -					CHI	ATL	WAS		ND	MIN	LAS	PHO	SEA					
2013					ATL	IND	WAS		HI	PHO	MIN	SAN	LAS					
2017		-				1112	******	C		5		57114	213					

TUL

LAS

IND

WAS

2015 - East No. 3

PLAYOFFS ATTENDANCE FIGURES

ATTENDANCE RECORDS

LARGEST SEASON TOTAL

73,360 in 2009 (5 games) 57,219 in 2012 (5 games) 32,265 in 2011 (4 games)

22,933 in 2007 (3 games) 20,838 in 2014 (3 games)

LARGEST SEASON AVERAGE

14,672 in 2009 (5 games) 11,444 in 2012 (5 games)

10,198 in 2002 (1 game) 8,066 in 2011 (4 games) 7,644 in 2007 (3 games) LARGEST HOME ATTENDANCE

18,165 vs. Minnesota, 10/19/12

18,165 vs. Phoenix, 10/7/09 18,165 vs. Phoenix, 10/4/09

18,165 vs. Detroit, 9/26/09

15,213 vs. Minnesota, 10/21/12 10,198 vs. New York, 8/16/02 9,655 vs. Washington, 9/19/09

9,623 vs. Detroit, 8/31/07 9,225 vs. Connecticut, 10/8/12 9,210 vs. Detroit, 9/25/09

9,210 vs. Detroit, 9/25/09 9,036 vs. Atlanta, 9/27/11 8,777 vs. Connecticut, 9/10/05 8,253 vs. Atlanta, 9/22/11

7,776 vs. Atlanta, 9/28/12 LARGEST AWAY ATTENDANCE

17,313 at Phoenix, 10/9/09 16,758 at Phoenix, 10/1/09

16,682 at New York, 9/1/10 14,624 at New York, 8/26/10 14,322 at Minnesota, 10/14/12

13,478 at Minnesota, 10/17/12 12,471 at New York, 8/20/02 11,617 at Phoenix, 9/29/09 10,988 at New York, 8/18/02 10,153 at Detroit, 9/2/03 9,856 at Detroit, 8/3/03 8,830 at Detroit, 8/19/06 8,508 at New York, 9/17/11 8,296 at Detroit, 9/23/08



October 7, 2009: A capacity crowd of 18,165 looks on at Bankers Life Fieldhouse during Game 4 of the WNBA Finals between the Fever and Phoenix Mercury. Indiana led the series 2-1 with a chance to win its first WNBA crown before this throng of supporters. Phoenix won the game, 90-77, and captured the title two nights later in Arizona.

GAME-BY-GAME PLAYOFFS RESULTS

2002	2 WNBA EA	ASTERN CO	ONFERENCE SEMI	FINALS	#4 INDIANA FEVER vs. #1 N	IEW YORK LIBERTY			
Gm	Date	Site	Result	Series	IND Points	IND Rebounds	IND Assists	OPP Points	Attend.
1 2	8/16/02 8/18/02		W, 73-55 L, 65-84	1-0 1-1	Catchings 29 Catchings 20	Richardson 14 Catchings 14	McCray 5 Washington 5	Whitmore 18 Whitmore 24	10,198 10,988
3	8/20/02		L, 60-75	1-2	McCray 14	Richardson 9	Washington 7	Johnson 19	12,471
	-, -, -		,		,		5		,
			ONFERENCE SEMI		#2 INDIANA FEVER vs. #3 N				
Gm 1	Date	Site	Result	Series 1-0	IND Points	IND Rebounds	IND Assists Miller 3	OPP Points Johnson 17	Attend.
2	8/30/05 9/1/05	at IND	W, 63-51 W, 58-50	2-0	Catchings 19 Catchings 19	Catchings 12 Catchings 12	Streimikyte 4	Hammon 14	7,729 5,085
			ONFERENCE FINA		2 INDIANA FEVER vs. #1 CONN	-	,,,,,		5,555
Gm	Date	Site	Result	Series	IND Points	IND Rebounds	IND Assists	OPP Points	Attend.
1	9/8/05 9/10/05	at IND	L, 68-73	0-1	Miller 14	Catchings 8	Bevilaqua 4	McW-Franklin 24	8,777
2	9/10/05	at CON	L, 67-77 (ot)	0-2	Catchings 21	Williams 11	Catchings 5	McW-Franklin 15	7,588
2000	6 WNBA EA	ASTERN CO	ONFERENCE SEMI	FINALS	#3 INDIANA FEVER vs. #2 D	DETROIT SHOCK			
Gm	Date	Site	Result	Series	IND Points	IND Rebounds	IND Assists	OPP Points	Attend.
1 2	8/17/06 8/19/06		L, 56-68 L, 83-98	0-1 0-2	Catchings 17 Whitmore 41	Atkinson 11 Whitmore 10	Catchings 5 DeForge 3	Nolan 18 Ford 23	7,261 8,830
2	8/13/00	alDLI	L, 63-36	0-2	Williamore 41	Willianore 10	Deroige 3	roid 23	0,030
200	7 WNBA EA	ASTERN CO	ONFERENCE SEMI	FINALS	#2 INDIANA FEVER vs. #3 C	CONNECTICUT SUN			
Gm	Date	Site	Result	Series	IND Points	IND Rebounds	IND Assists	OPP Points	Attend.
1	8/23/07		L, 88-93 (3ot)	0-1	DeForge 31	Catchings 20	Catchings 7 White/Whitmore 4	Sales 25	7,271
2 3	8/25/07 8/27/07		W, 78-59 W, 93-88 (ot)	1-1 2-1	DeForge 26 Catchings 30	Catchings 13 Catchings 13	Catchings 6	Douglas 11 Douglas 27	7,298 6,012
			ONFERENCE FINA		2 INDIANA FEVER vs. #1 DETRO		G		-,-
Gm	Date	Site	Result	Series	IND Points	IND Rebounds	IND Assists	OPP Points	Attend.
1	8/31/07		W, 75-65	1-0	Catchings 22	Catchings 11	Bevilaqua 4	Pierson 19	9,623
2	9/2/07 9/3/07	at DET at DET	L, 63-77 L, 65-81	1-1 1-2	DeForge 13 Sutton-Brown 17	three with 4 Sam/Sutton-Brown 10	Whitmore 4 Sam, Whitmore 4	Nolan 24 Nolan 30	10,153 9,856
	3/3/07	0.52.	2, 03 01		Satton Brown 17	Sampatton Brown 10	Samy Winding C	1101011 50	3,030
2008	8 WNBA EA	ASTERN CO	ONFERENCE SEMI	FINALS	#4 INDIANA FEVER vs. #1 D	DETROIT SHOCK			
Gm	Date	Site	Result	Series	IND Points	IND Rebounds	IND Assists	OPP Points	Attend.
1 2	9/18/09 9/21/08		L, 72-81 W, 89-82 (ot)	0-1 1-1	Catchings/Hoffman 19 Catchings 27	Sutton-Brown 6 Hoffman 12	Catchings 7 Bevilaqua 5	Nolan 22 Nolan/Pierson 16	7,613 8,219
3	9/23/08		L, 61-80	1-2	Sutton-Brown 20	Hoffman 10	Catchings 8	Nolan 21	8,296
			ONFERENCE SEMI		#1 INDIANA FEVER vs. #4 V				
Gm 1	Date 9/17/09	Site	Result W, 88-79	Series 1-0	IND Points Catchings 26	IND Rebounds Catchings 12	IND Assists three with 3	OPP Points Langhorne 18	Attend. 6,332
2	9/19/09		W, 81-74 (ot)	2-0	Catchings 24	Catchings 16	Catchings/Douglas 5	Langhorne 15	9,655
			ONFERENCE FINA	LS #:	1 INDIANA FEVER vs. #3 DETRO		3, 3	Ü	•
Gm	Date	Site	Result	Series	IND Points	IND Rebounds	IND Assists	OPP Points	Attend.
1 2	9/23/09 9/25/09		L, 56-72 W, 79-75	0-1 1-1	Douglas 16 Catchings 22	Catchings 11 Catchings 9	Bevilaqua/Douglas 5 Catchings 5	Zellous 23 Nolan 23	7,214 9,210
3	9/25/09		w, 79-75 W, 72-67	2-1	Sutton-Brown 17	Catchings 8	Catchings 5	Nolan 16	18,165
2009	9 WNBA FI			VER vs. #1	PHOENIX MERCURY	Ü	3		ŕ
Gm	Date	Site	Result	Series	IND Points	IND Rebounds	IND Assists	OPP Points	Attend.
1 2	9/29/09 10/1/09		L, 116-120 (ot) W, 93-84	0-1 1-1	Douglas 30	Hoffman 8	January 7	Pondexter/Taylor 23 Taurasi 20	11,617
3	10/1/09		W, 86-85	2-1	Catchings 19 Hoffman 18	Catchings 9 Catchings 12	Catchings 11 Catchings/Douglas 7	Pondexter 23	16,758 18,165
4	10/7/09		L, 77-90	2-2	Catchings 24	Catchings 12	Catchings/Douglas 4	Pondexter 22	18,165
5	10/9/09	at PHO	L, 86-94	2-3	Sutton-Brown 22	Catchings 9	Douglas 9	Taurasi 26	17,313
2014	0	CTEDM CC	NICEDENICE CENT	EINIALC	#3 INDIANA FEVER vs. #2 N	IEW VODY LIBERTY			
Gm	Date	Site	Result	Series	IND Points	IND Rebounds	IND Assists	OPP Points	Attend.
1	8/26/10		L, 73-85	0-1	Catchings 18	Davenport 8	Catchings 6	Pondexter 28	14,624
2	8/29/10		W, 75-67	1-1	Catchings 17	Catchings 13	Douglas 5	Pondexter 24	7,535
3	9/1/10	at NY	L, 74-77	1-2	Douglas 24	Catchings 6	Douglas 4	Pondexter 30	16,682
201	1 WNBA F4	ASTERN CC	ONFERENCE SEMI	FINALS	#1 INDIANA FEVER vs. #4 N	IEW YORK LIBERTY			
Gm	Date	Site	Result	Series	IND Points	IND Rebounds	IND Assists	OPP Points	Attend.
1	9/15/11		W, 74-72	1-0	Douglas 25	Sutton-Brown 7	Bobbitt, Phillips 3	Pondexter 18	7,608
2 3	9/17/11 9/19/11		L, 72-87 W, 72-62	1-1 2-1	Douglas 20 Douglas 21	Catchings 9 Catchings 8	Bobbitt, Phillips 4 Catchings 4	Powell 19 Powell 19	8,508 7,368
			ONFERENCE FINA		1 INDIANA FEVER vs. #3 ATLAN	ŭ	Catchings 4	rowell 19	7,308
Gm	Date	Site	Result	Series	IND Points	IND Rebounds	IND Assists	OPP Points	Attend.
1	9/22/11		W, 82-74	1-0	Smith 25	Catchings 13	three with 3	Harding 17	8,253
2	9/25/11		L, 77-94	1-1	Douglas 25	Catchings 9	Douglas 6	Castro Marques 30	8,052
3	9/27/11	at IND	L, 67-83	1-2	Douglas 16	Douglas/Sutton-Brown 9	Catchings/Phillips 3	McCoughtry 26	9,036
2012	2 WNBA EA	ASTERN CO	ONFERENCE SEMI	FINALS	#2 INDIANA FEVER vs. #3 A	TLANTA DREAM			
Gm	Date	Site	Result	Series	IND Points	IND Rebounds	IND Assists	OPP Points	Attend.
1	9/28/12		L, 66-75	0-1	Douglas 13	Catchings 11	Catchings/January 3	Harding 23	7,776
2 3	9/30/12 10/2/12		W, 103-88 W, 75-64	1-1 2-1	Catchings 25 Douglas 24	Catchings 13 Larkins 20	January 7 January 5	McCoughtry 22 Harding 17	6,890 6,840
			ONFERENCE FINA		2 INDIANA FEVER vs. #1 CONN		, 5		3,340
Gm	Date	Site	Result	Series	IND Points	IND Rebounds	IND Assists	OPP Points	Attend.
1	10/5/12		L, 64-76	0-1	Douglas 27	Catchings 9	Catchings 5	Charles 18	7,599
2 3	10/8/12 10/11/12		W, 78-76 W, 87-71	1-1 2-1	Douglas 24 Catchings 22	Larkins 11 Catchings 13	Douglas/January 2 Catchings/January 4	Lawson 18 Charles 18	9,225 6,516
J	10/11/12	. at CON	**, 07-71	- 1	- ACCI111183 44	caterings 13	Caterinigs/January 4	CHUITCS 10	0,010

GAME-BY-GAME PLAYOFFS RESULTS

201	2 WNBA FINALS	#2 INDIANA FE	VER vs. #1	MINNESOTA LYNX				
Gm	Date Site	Result	Series	IND Points	IND Rebounds	IND Assists	OPP Points	Attend.
1	10/14/12 at M	N W, 76-70	1-0	Catchings 20	Larkins 15	January 6	Augustus 23	14,322
2	10/17/12 at M	N L, 71-83	1-1	Catchings 27	Catchings 8	Phillips 4	Augustus 27	13,478
3	10/19/12 at IN	O W, 76-59	2-1	Zellous 30	Larkins 15	Davenport 4	Brunson 12	18,165
4	10/21/12 at IN	W, 87-78	3-1	Catchings 25	Larkins 13	Catchings 8	Whalen 22	15,213
201	3 WNBA EASTERI	I CONFERENCE SEM	IFINALS	#4 INDIANA FEVER vs. #1 C	CHICAGO SKY			
Gm	Date Site	Result	Series	IND Points	IND Rebounds	IND Assists	OPP Points	Attend.
1	9/20/13 at CH	I W, 85-72	1-0	Zellous 20	Larkins 11	January 6	Delle Donne 20	5,895
2	9/22/13 at IN	O W, 79-57	2-0	Catchings 18	Catchings 12	January 4	Fowles 14	7,144
201	3 WNBA EASTERI	CONFERENCE FINA	LS #-	4 INDIANA FEVER vs. #2 ATLAN	ITA DREAM			
Gm	Date Site	Result	Series	IND Points	IND Rebounds	IND Assists	OPP Points	Attend.
1	9/26/13 at AT	L L, 79-84	0-1	Catchings 21	Larkins 12	Christmas/Clarendon 4	Hayes 23	4,238
2	9/29/13 at IN	D L, 53-67	0-2	Catchings 24	Larkins 7	Zellous 3	McCoughtry 27	7,051
201	4 WNBA EASTERI	I CONFERENCE SEM	IFINALS	#2 INDIANA FEVER vs. #3 V	VASHINGTON MYSTICS			
Gm	Date Site	Result	Series	IND Points	IND Rebounds	IND Assists	OPP Points	Attend.
1	8/21/14 at IN	O W, 78-73	1-0	Catchings 22	Larkins 11	four with 2	Latta 22	5,576
2	8/23/14 at W	AS W, 81-76 (ot)	2-0	Catchings 26	Catchings/Larkins 11	January 7	Lawson 20	6,124
201	4 WNBA EASTERI	CONFERENCE FINA	LS #	2 INDIANA FEVER vs. #4 CHICA	GO SKY			
Gm	Date Site	Result	Series	IND Points	IND Rebounds	IND Assists	OPP Points	Attend.
1	8/30/14 at IN	O W, 77-70	1-0	January 19	Larkins 8	Catchings 4	Fowles 20	7,557
2	9/1/14 at CH	I L, 84-86 (2ot)	1-1	Zellous 20	Catchings 14	January 6	Fowles 27	6,019
3	9/3/14 at IN	D L, 62-75	1-2	Zellous 16	Larkins 11	January 3	Quigley 24	7,705

¹ game played at Comcast Center (College Park, Md.)

² game played at Prudential Center (Newark, N.J.)



Before a second straight sellout crowd at Bankers Life Fieldhouse, the Indiana Fever captured the 2012 WNBA championship with an 87-78 win over the Minnesota Lynx. It was the first professional basketball crown in Indianapolis since the Indiana Pacers won an ABA title in 1973. SEATED: Strength & Conditioning Coach Emily Novitsky, Erin Phillips, Briann January, Katie Douglas, Tamika Catchings, Jeanette Pohlen. STANDING: COO & GM Kelly Krauskopf, Assistant Trainer Jenny Brennan, Jessica Davenport, Karima Christmas, Shavonte Zellous, Tammy Sutton-Brown, Sasha Goodlett, Assistant Coach Stephanie White, Erlana Larkins, Head Coach Lin Dunn, Assistant Coach Mickie DeMoss, Operations Coordinator Scott Agness, Trainer Todd Champlin.

FEVER TEAM PLAYOFFS RECORDS

HIGHEST AVERAGE PPG SEASON

83.4 in 2009 78.3 in 2012

77.0 in 2007

SERIES

91.6 vs. Phoenix, 2009 Finals 86.3 vs. Connecticut, 2007 ESF 84.5 vs. Washington, 2009 ESF

LOWEST AVERAGE PPG

SEASON 64.0 in 2005

66.0 in 2002 SERIES

60.5 vs. New York, 2005 ESF 66.0 vs. Atlanta, 2013 FF 66.0 vs. New York, 2002 ESF

MOST POINTS SCORED

SEASON 834 in 2009

783 in 2012

462 in 2007

444 in 2011

SERIES

458 vs. Phoenix, 2009 Finals

310 vs. Minnesota, 2012 Finals

259 vs. Connecticut, 2007 ESF

244 vs. Atlanta, 2012 FSF

229 vs. Connecticut, 2012 EF GAME

116 at Phoenix, OT, 9/29/09 103 at Atlanta, 9/30/12

93 at Phoenix, 10/1/09

93 vs. Connecticut, OT, 8/27/07

HALF

56 at Atlanta (2nd), 9/30/12

53 at Phoenix (1st), 9/29/09

52 at Phoenix (2nd), 9/29/09 51 at Atlanta (1st), 9/25/11

50 at Chicago (1st), 9/20/13

QUARTER

33 at Phoenix (3rd), 9/29/09

32 at Washington (4th), 9/17/09 31 vs. Washington (4th), 8/21/14

31 at Atlanta (3rd), 9/30/12

31 at Phoenix (1st), 10/1/09

31 at Phoenix (1st), 9/29/09

30 at Detroit (3rd), 8/19/06

OVERTIME

16 vs. Connecticut, 8/27/07

15 at Washington, 8/23/14 14 at Detroit, 9/21/08

12 vs. Washington, 9/19/09

11 at Phoenix, 9/29/09

FEWEST POINTS SCORED SEASON

139 in 2006

198 in 2002

121 vs. New York, 2005 ESF 132 vs. Atlanta, 2013 EF

135 vs. Connecticut, 2005 EF GAME

53 vs. Atlanta, 9/29/13

56 at Detroit, 9/23/09

56 vs. Detroit. 8/17/06

58 vs. Connecticut, 9/8/05

58 vs. New York, 9/1/05

HALF

19 at Detroit (2nd), 9/23/09 19 at Detroit (1st), 9/23/08

20 vs. Atlanta (2nd), 9/29/13

25 at Connecticut (1st), 8/23/07

QUARTER

6 at Minnesota (4th), 10/19/12 6 at Detroit (3rd), 9/23/09

7 at Detroit (1st), 9/23/08

7 at Connecticut (1st), 8/23/07

8 at Washington (2nd), 8/23/14 8 at Connecticut (2nd), 10/5/12

8 at New York (4th), 9/1/10

OVERTIME

5 vs. Chicago (2nd), 9/1/14 6 at Connecticut (2nd), 8/23/07

LARGEST WINNING MARGIN

GAME

+22 vs. Chicago (79-57), 9/22/13

+19 vs. Connecticut (78-59), 8/25/07

+18 vs. New York (73-55), 8/16/02 +17 vs. Minnesota (76-59), 10/19/12

+16 at Connecticut (87-71), 10/11/12

HAIF

+20 vs. Chicago (47-27, 1st), 9/22/13

+19 at Connecticut (43-24, 1st), 10/11/12

+19 vs. Connecticut (40-21, 1st), 8/25/07 +18 vs. Minnesota (45-27, 1st), 10/19/12

QUARTER

+14 vs. Minnesota (25-11, 3rd), 10/19/12

+13 vs. Minnesota (24-11, 2nd), 10/19/12

+13 vs. New York (21-8, 1st), 8/29/10

+13 at Detroit (24-11, 3rd), 9/23/08

OVERTIME

+7 vs. Washington (12-5), 9/19/09

+7 at Detroit (14-7), 9/21/08

+5 at Washington (15-10), 8/23/14

+5 vs. Connecticut (16-11), 8/27/07

ANY TIME OF GAME

+37 vs. Minnesota (1:58, 3rd quarter, led 70-33), 10/19/12

+26 vs. Chicago (7:50, 4th quarter, led 72-46), 9/22/13

+25 vs. Connecticut (1:32, 3rd quarter, led 59-34), 8/25/07

+24 at Connecticut (6:04, 3rd quarter, led 54-30), 10/11/12

+23 vs. New York (2:26, 2nd half, led 71-48), 8/16/02

LARGEST LOSING MARGIN

GAME

-19 at Detroit (80-61), 9/23/08

-19 at New York (84-65), 8/18/02

-17 at Atlanta (94-77), 9/25/11

-16 vs. Atlanta (83-67), 9/27/11

-16 at Detroit (72-56), 9/23/09

-16 at Detroit (81-65), 9/3/07

-30 at Detroit (49-19, 1st), 9/23/08

-19 at New York (46-27, 2nd), 8/20/02

-18 at Detroit (37-19, 2nd), 9/23/09

QUARTER

-23 at Detroit (30-7, 1st), 9/23/08 -16 at Phoenix (35-19, 2nd), 10/9/09

-15 at Washington (23-8, 2nd), 8/23/14

-15 vs. Minnesota (21-6, 4th), 10/19/12

-13 at Detroit (25-12, 2nd), 9/2/07 OVERTIME

-10 at Connecticut (17-7), 9/10/05

ANY TIME OF GAME

-31 at Detroit (5:34, 2nd quarter, trailed 41-10),

9/23/08 -29 at Detroit (2:42, 4th quarter, trailed 68-39), 9/2/07

-24 vs. Atlanta (2:50, 4th quarter, trailed 80-56),

-24 at New York (1:50, 4th quarter, trailed 85-61), 9/17/11

-24 at New York (6:33, 2nd half, trailed 71-47), 8/18/02

BEST COMEBACKS

BY FEVER

22 (6:36, 2nd quarter, trailed 39-17) vs. Connecticut, 8/27/07 (Won 93-88, OT)

11 (7:26, 1st quarter, trailed 11-0) vs. Connecticut, 10/8/12 (Won 78-76)

11 (1:10, 2nd quarter, trailed 51-40) at Phoenix, 10/9/09 (Lost 86-94)

BY OPPONENTS

15 (40-25, 2nd quarter, led 40-25) vs. New York, 9/15/11 (Won 74-72)

15 (14:40, 1st half, led 17-2) at New York, 8/20/02 (Lost 75-60) 14 (2:54, 2nd quarter, led 37-23) at Chicago,

9/1/14 (Lost 86-84, 2OT) 13 (6:00, 1st quarter, led 16-3) at Detroit, 9/3/07 (Lost 81-65)

LARGEST SWING IN POINTS [FROM DOUBLE-DIG-IT DEFICIT]

BY FFVFR

27 (6:36, 2nd quarter, trailed 39-17; 0:04.00, overtime, led 93-88) vs. Connecticut, 8/27/07 (Won. 93-88)

BY OPPONENTS

34 (14:40, 1st half, led 17-2; 1:28, 2nd half, trailed 73-54) at New York, 8/20/02 (Lost 75-60)

33 (6:00, 1st quarter, led 16-3; 3:58, 4th quarter, trailed 78-58) at Detroit, 9/3/07 (Lost 81-65)

27 (9:01, 2nd quarter, led 23-11; 1:33, 4th quarter, trailed 81-66) at Minnesota, 10/17/12 (Lost

MOST FG MADE

SEASON

292 in 2009

281 in 2012

161 in 2007

160 in 2011 SERIES

170 vs. Phoenix, 2009 Finals

106 vs. Minnesota, 2012 Finals 95 vs. Connecticut, 2007 ESF

88 vs. Connecticut, 2012 EF 87 vs. Atlanta, 2012 ESF

GAME

45 at Phoenix, OT, 9/29/09

34 at Connecticut, 10/11/12

34 at Atlanta, 9/30/12 34 at Connecticut, 30T, 8/23/07

FEWEST FG MADE

SEASON

53 in 2006

71 in 2008

SERIES

34 vs. New York, 2005 ESF

46 vs. Atlanta, 2013 EF 49 vs. Connecticut, 2005 EF

GAME

16 vs. New York, 9/1/05

18 vs. Atlanta, 9/29/13 18 at New York, 8/30/05

MOST FG ATTEMPTED

SEASON

672 in 2009

637 in 2012 421 in 2007

388 in 2011

SERIES

363 vs. Phoenix, 2009 Finals

256 vs. Minnesota, 2012 Finals

226 vs. Connecticut, 2007 ESF 219 vs. Chicago, 2014 EF

209 vs. Atlanta, 2011 EF

GAME

88 at Connecticut, 3OT, 8/23/07

87 at Chicago, 20T, 9/1/14 81 at Phoenix, OT, 9/29/09

75 at Phoenix, 10/9/09 FEWEST FG ATTEMPTED

SEASON

133 in 2006 170 in 2002

SERIES

103 vs. New York, 2005 ESF GAME 46 at Indiana, 8/30/05

52 at Minnesota, 10/17/12 52 at New York, 8/20/02 HIGHEST FG PERCENTAGE

SEASON .44118 (75-170) in 2002 .44113 (281-637) in 2012 .435 (292-672) in 2009 .430 (105-244) in 2013

SERIES

.484 (59-122) vs. Chicago, 2013 ESF .468 (170-363) vs. Phoenix, 2009 Finals .463 (87-188) vs. Atlanta, 2012 ESF .456 (88-193) vs. Connecticut, 2012 EF

.441 (75-170) vs. New York, 2002 ESF

.556 (45-81) at Phoenix, OT, 9/29/09

.548 (34-62) at Connecticut, 10/11/12

.531 (34-64) at Atlanta, 9/30/12

.509 (28-55) vs. New York, 8/16/02

LOWEST FG PERCENTAGE

SEASON

.352 (83-236) in 2005 .362 (129-356) in 2014

.380 (71-187) in 2008

SERIES .330 (34-103) vs. New York, 2005 ESF

.352 (77-219) vs. Chicago, 2014 EF .368 (49-133) vs. Connecticut, 2006 EF

GAME

.323 (21-65) vs. Detroit, 8/31/07 .324 (23-71) vs. Washington, OT, 9/19/09

MOST 3-POINT FG MADE

55 in 2009

43 in 2007

32 vs. Phoenix, 2009 Finals

24 vs. Connecticut, 2007 ESF

10 in 2006

SERIES

10 vs. Washington, 2014 ESF

10 vs. Connecticut, 2005 EF

2 vs. Chicago, 9/3/14

2 vs. Phoenix, 10/7/09

2 at Detroit, 9/23/08 3 vs. Washington, 8/21/14

3 vs. Washington, OT, 9/19/09

MOST 3-POINT FG ATTEMPTED

SEASON

176 in 2012

176 in 2009

104 in 2011

SERIES

80 vs. Minnesota, 2012 Finals

65 vs. Detroit, 2008 ESF

GAME

26 at Detroit, OT, 9/21/08 23 at Chicago, 2OT, 9/1/14

23 vs. Minnesota, 10/21/12 23 vs. Detroit, 8/31/07

SEASON

31 in 2006 44 in 2010

SERIES 22 vs. Connecticut, 2005 EF

24 vs. New York, 2005 ESF GAME

10 at Connecticut, OT, 9/10/05

.338 (66-195) vs. Detroit, 2007 EF

.2807 (16-57) vs. New York, 9/1/05 .2813 (18-64) vs. Atlanta, 9/29/13

SEASON 62 in 2012

SERIES

26 vs. Minnesota, 2012 Finals

22 vs. Connecticut, 2012 EF GAME 11 at Detroit, OT, 9/21/08

10, five times (last: at Chicago, 9/20/13)

FEWEST 3-POINT FG MADE SEASON

8 vs. Washington, 2009 ESF

10 vs. Detroit, 2006 ESF

GAME

3 vs. Connecticut, 9/28/12

120 in 2007

93 vs. Phoenix, 2009 Finals

64 vs. Detroit, 2007 EF

22 at Minnesota, 10/14/12 22 vs. Detroit, 9/19/08

FEWEST 3-POINT FG ATTEMPTED

46 in 2005

10 vs. Connecticut, 9/8/05

FEVER FRANCHISE & PLAYOFF HISTORY | 2000 to 2015: 16 Seasons, 12 Playoff Appearances, WNBA-Record 11 Consecutive

FEVER TEAM PLAYOFFS RECORDS

HIGHEST 3-POINT FG PERCENTAGE SEASON

.457 (21-46) in 2005 .3583 (43-120) in 2007 .3582 (24-67) in 2013 .356 (37-104) in 2011 .352 (62-176) in 2012

SERIES

.458 (11-24) vs. New York, 2005 ESF .469 (15-32) vs. Chicago, 2013 ESF .455 (10-22) vs. Connecticut, 2005 EF .449 (22-49) vs. Connecticut, 2012 EF .429 (24-56) vs. Connecticut, 2007 ESF

.625 (10-16) at Chicago, 9/20/13 .625 (10-16) at Connecticut, 10/11/12 .600 (6-10) vs. Connecticut, 9/8/05 .500 (10-20) vs. Connecticut, OT, 8/27/07 .500 (5-10) vs. New York, 8/30/05

LOWEST 3-POINT FG PERCENTAGE SEASON

.292 (19-65) in 2008 .313 (55-176) in 2009 .303 (27-89) in 2014 .323 (10-31) in 2006

SERIES

.229 (8-35) vs. Washington, 2009 ESF .257 (9-35) vs. Atlanta, 2013 EF .292 (19-65) vs. Detroit, 2008 ESF .293 (17-58) vs. Chicago, 2014 EF .297 (19-64) vs. Detroit, 2007 EF GAME

.111 (2-18) vs. Phoenix, 10/7/09 .118 (2-17) at Detroit, 9/23/08 .143 (2-14) vs. Chicago, 9/3/14

.150 (3-20) vs. Washington, OT, 9/19/09

MOST FT MADE

SEASON 195 in 2009

159 in 2012 97 in 2014 97 in 2007 **SERIES**

86 vs. Phoenix, 2009 Finals 72 vs. Minnesota, 2012 Finals 61 vs. Detroit, 2008 ESF 57 vs. New York, 2010 ESF

GAME

34 at Detroit OT 9/21/08 32 vs. Washington, OT, 9/19/09 29 vs. Minnesota 10/21/12 28 at Atlanta, 9/30/12 28 vs. Detroit, 9/26/09

FEWEST FT MADE

SEASON 23 in 2006 29 in 2002

23 vs. Detroit, 2006 ESF 27 vs. Connecticut, 2005 EF GAME

5 at New York, 9/17/11 6 at Detroit, 9/23/09 6 at New York, 8/20/02 7 vs. Atlanta, 9/27/11

MOST FT ATTEMPTED

SEASON 244 in 2009 196 in 2012 125 in 2007 119 in 2014 SERIES

110 vs. Phoenix, 2009 Finals 78 vs. Minnesota, 2012 Finals 78 vs. Atlanta, 2012 ESF

75 vs. Detroit, 2007 EF

41 at Atlanta, 9/30/12 38 vs. Washington, OT, 9/19/09 37 at Detroit, OT, 9/21/08 33 vs. Detroit, 8/31/07 31 vs. Minnesota, 10/21/12 31 vs. Detroit, 9/26/09

FEWEST FT ATTEMPTED

SEASON 35 in 2006 40 in 2002 SERIES

34 vs. Connecticut, 2005 FF 35 vs. Detroit, 2006 ESF

GAME

9 at Minnesota, 10/14/12 9 at Detroit, 9/23/09 9 at Detroit, 9/23/08 10 at New York, 9/17/11 10 at New York, 8/20/02

HIGHEST FT PERCENTAGE SEASON

.897 (61-68) in 2008 .851 (57-67) in 2010

.815 (97-119) in 2014 .811 (159-196) in 2012

SERIES

.923 (72-78) vs. Minnesota, 2012 Finals .900 (45-50) vs. Connecticut, 2007 ESF .897 (61-68) vs. Detroit, 2008 ESF

GAME

1.000 (9-9) at Minnesota, 10/14/12 1.000 (9-9) at Detroit, 9/23/08 .955 (21-22) vs. Minnesota, 10/19/12 .935 (29-31) vs. Minnesota. 10/21/12 .929 (13-14) at Connecticut, 3OT, 8/23/07

LOWEST FT PERCENTAGE SEASON

.657 (23-35) in 2006 SERIES

.657 (23-35) vs. Detroit, 2006 ESF .693 (52-75) vs. Detroit, 2007 EF .718 (56-78) vs. Atlanta, 2012 ESF

.500 (5-10) at New York, 9/17/11 .545 (12-22) at Detroit, 9/3/07 .600 (6-10) at New York, 8/20/02 .619 (13-21) at Detroit, 8/19/06

MOST REBOUNDS

SEASON

330 in 2009 324 in 2012 223 in 2007 212 in 2011

SERIES

165 vs. Phoenix, 2009 Finals 128 vs. Minnesota, 2012 Finals 123 vs. Connecticut, 2007 ESF 121 vs. Atlanta, 2011 EF

GAME

52 at Connecticut, 3OT, 8/23/07 49 at Chicago, 20T, 9/1/14 46 vs. Atlanta, 10/2/12 45 vs. Washington, OT, 9/19/09 43 vs. Atlanta, 9/27/11

FEWEST REBOUNDS

SEASON 69 in 2006 88 in 2010 SERIES

60 vs. Connecticut, 2005 EF 64 vs. Atlanta, 2013 EF 65 vs. New York, 2005 ESF

GAME

20 at Minnesota, 10/17/12 22 at New York, 9/1/10 23 at Detroit, 9/2/07 25 at Connecticut, 10/5/12 25 at New York, 8/26/10

MOST OFFENSIVE REBOUNDS

SEASON 110 in 2012 89 in 2009 73 in 2011 70 in 2014 SERIES 47 vs. Chicago, 2014 EF 47 vs. Atlanta, 2011 EF 41 vs. Minnesota, 2012 Finals 40 vs. Phoenix, 2009 Finals

GAME

20 at Chicago, 2OT, 9/1/14 18 vs. Atlanta, 9/27/11 18 vs. Washington, OT, 9/19/09 17 at Atlanta, 9/25/11 17 at Detroit, 8/19/06

FEWEST OFFENSIVE REBOUNDS

SEASON 22 in 2008 25 in 2006

SERIES 15 vs. Chicago, 2013 ESF 21 vs. New York, 2005 ESF

22 vs. Detroit, 2008 ESF 23 vs. Washington, 2014 ESF 23 vs. Atlanta, 2013 EF 23 vs. Detroit, 2009 EF

GAME

2 at Minnesota, 10/17/12 2 at Detroit, 9/2/07 5 vs. New York, 9/15/11 5 vs. Detroit, 9/25/09 5 at Detroit, 9/23/08

MOST DEFENSIVE REBOUNDS SEASON

241 in 2009 214 in 2012 166 in 2007 139 in 2011

SERIES 125 vs. Phoenix, 2009 Finals 95 vs. Connecticut, 2007 ESF 87 vs. Minnesota, 2012 Finals 74 vs. Atlanta, 2011 EF

GAME

41 at Connecticut, 3OT, 8/23/07 33 at Phoenix, 10/1/09 30 vs. Atlanta, 10/2/12 30 vs. Chicago, 9/22/13

FEWEST DEFENSIVE REBOUNDS SEASON

44 in 2006 58 in 2002 **SERIES**

31 vs. Connecticut, 2005 EF 41 vs. Atlanta, 2013 EF 44 vs. Detroit, 2006 ESF 44 vs. New York, 2005 ESF GAME

12 vs. Connecticut 9/8/05 13 at New York, 8/18/02

LARGEST REBOUND MARGIN SERIES

+25 vs. Chicago (119-94), 2014 EF +20 vs. New York (65-45), 2005 ESF +19 vs. Chicago (70-51), 2013 ESF +15 vs. New York (92-77), 2002 ESF

+21 vs. Atlanta (46-25), 10/2/12 +14 at Chicago (49-35), 2OT, 9/1/14 +13 vs. New York (38-25), 9/1/05 +12 vs. Chicago (35-23), 9/3/14 +11 at Chicago (32-21), 9/20/13 +11 vs. New York (35-24), 8/16/02

LARGEST REBOUND DEFICIT SERIES

-33 vs. Detroit (100-133), 2007 FF -20 vs. Detroit (88-108), 2009 EF -15 vs. Detroit (107-92), 2008 ESF GAME

-20 at Detroit (23-43), 9/2/07 -14 at New York (25-39), 8/26/10 -14 vs. Detroit (27-41), 9/25/09 -12 at Minnesota (20-32), 10/17/12

MOST ASSISTS SEASON

168 in 2009 134 in 2012 94 in 2007

SERIES

89 vs. Phoenix, 2009 Finals 56 vs. Minnesota, 2012 Finals 54 vs. Connecticut, 2007 ESF 50 vs. Atlanta, 2011 EF GAME

24 at Phoenix, 10/9/09 23 at Chicago, 9/20/13

21 at Atlanta, 9/25/11 21 at Phoenix, OT, 9/29/09

18, four times (last: at Washington, 9/17/09)

FEWEST ASSISTS

SEASON 20 in 2006 37 in 2010 SERIES

20 vs. Detroit, 2006 ESF

GAME

6 vs. Connecticut, 10/8/12 8 at New York, 8/30/05 9 vs. Chicago, 9/3/14 9 vs. Atlanta, 9/29/13 9 vs. Detroit, 8/17/06

MOST STEALS SEASON

SERIES

35 vs. Phoenix, 2009 Finals 34 vs. Detroit, 2009 EF 28 vs. Minnesota, 2012 Finals 27 vs. Connecticut, 2007 ESF

GAME

18 vs. Washington, 9/25/09 12 vs. Washington, 8/21/14 11 vs. New York, 9/19/11 11 at Connecticut, OT, 9/10/05 11 at Detroit, 9/2/07 10 vs. Connecticut, 8/25/07

FEWEST STEALS

SEASON 10 in 2006 11 in 2002 SERIES

9 vs. Chicago, 2013 ESF 10 vs. Atlanta, 2013 EF 10 vs. Detroit, 2006 ESF 11 vs. New York, 2002 ESF

GAME

1 at New York, 8/18/02 3 at Chicago, 9/20/13 3 vs. Minnesota, 10/21/12 3 at New York, 8/20/02

MOST BLOCKED SHOTS SEASON

28 vs. Phoenix, 2009 Finals 20 vs. Minnesota, 2012 Finals

17 vs. Atlanta, 2011 EF 16 vs. Atlanta, 2012 ESF

GAME

10 vs. Atlanta, 10/2/12 9 vs. Phoenix, 10/4/09 8 vs. Atlanta, 9/22/11 8 vs. Washington, OT, 9/19/09

FEWEST BLOCKED SHOTS

SEASON 4 in 2002 7 in 2006 SERIES

2 vs. Connecticut, 2005 EF 4 vs. New York, 2002 ESF GAME

0 at New York, 9/17/11 0 at Detroit, OT, 9/21/08 1, six times (last: at Chicago, 9/20/13)

107

FEVER TEAM PLAYOFFS RECORDS

MOST PERSONAL FOULS SEASON

208 in 2009 170 in 2012

112 in 2011 112 in 2007

SERIES

111 vs. Phoenix, 2009 Finals 69 vs. Chicago, 2014 EF 69 vs. Minnesota, 2012 Finals 66 vs. Detroit, 2008 ESF

62 vs. Atlanta, 2011 EF GAME

35 at Detroit, 8/19/06 30 at Phoenix, OT, 9/29/09 29 at Connecticut, OT, 9/10/05

FEWEST PERSONAL FOULS SEASON

52 in 2002 54 in 2010 56 in 2006

108

SERIES 34 vs. New York, 2005 ESF 36 vs. Washington, 2014 ESF 42 vs. Atlanta, 2013 EF 42 vs. Chicago, 2013 ESF 43 vs. Washington, 2009 ESF

12 vs. Atlanta, 10/2/12 14 vs. Connecticut, 10/8/12 14 vs. Atlanta, 9/28/12

15, six times (most recent at Minnesota, 10/17/12)

MOST DISQUALIFICATIONS SEASON

2 in 2009, 2006, 2005 SERIES

2 vs. Phoenix, 2009 Finals 2 vs. Connecticut, 2005 EF 2 vs. Detroit, 2006 ESF

GAME

2 vs. Connecticut (Tamika Catchings, Deanna Jackson), OT, 9/10/05

2 vs. Detroit (Ebony Hoffman, Tamika Whitmore), 8/19/06

MOST TURNOVERS

SEASON

150 in 2009 146 in 2012 104 in 2011 78 in 2007

61 vs. Phoenix, 2009 Finals 59 vs. Atlanta, 2012 ESF 57 vs. Atlanta, 2011 EF

56 vs. Minnesota, 2012 Finals

GAME

23 at Connecticut, 3OT, 8/23/07 22 at Minnesota, 10/17/12

21, three times (most recent vs. Detroit, 9/26/09)

FEWEST TURNOVERS SEASON

32 in 2006

36 in 2005

SERIES

15 vs. New York, 2005 ESF 20 vs. Washington, 2014 ESF

21 vs. Connecticut, 2005 EF 24 vs. Chicago, 2013 ESF

28 vs. Detroit, 2007 EF

GAME

6 vs. Chicago, 8/30/14 6 at New York, 8/30/05 7 vs. Connecticut, 10/8/12 7 vs. Detroit, 8/31/07 8 at Connecticut, 10/5/12

8 vs. Minnesota, 10/21/12

The Eastern Conference Champions in 2009, the Fever beat Detroit to end three straight years of playoff elimination by the Shock. The championship game at Bankers Life Fieldhouse wound up being the Shock's final game before moving its franchise to Tulsa. STANDING: Briann January, Tammy Sutton-Brown, Shay Murphy, Tamecka Dixon, Katie Douglas, Jessica Davenport, Ebony Hoffman, Christina Wirth and Jessica Moore. KNEELING: Tully Bevilaqua and Tamika Catchings.

FEVER INDIVIDUAL PLAYOFFS RECORDS

SEASONS PLAYED

CAREER

- 11 Tamika Catchings, 2002, 2005 to present
- Briann January, 2009 to present
- Tully Bevilaqua, 2005-10
- Katie Douglas, 2008-13
- Ebony Hoffman, 2005-10
- Tammy Sutton-Brown, 2007-12
- Shavonte Zellous, 2010 to present
- Jessica Davenport, 2009-13
- 4 Tan White, 2005-08

GAMES PLAYED CAREER

- 56 Tamika Catchings, 2002 to present
- 35 Tammy Sutton-Brown, 2007-12
- 32 Briann January, 2009 to present
- 29 Katie Douglas, 2008-13
- Tully Bevilaqua, 2005-10
- Jessica Davenport, 2009-13
- Shavonte Zellous, 2010 to present
- 22 Ebony Hoffman, 2005-10
- Erin Phillips, 2011-13
- 19 Erlana Larkins, 2012 to present

CONSECUTIVE

- 56 Tamika Catchings, 8/16/02 to present
- 32 Tammy Sutton-Brown, 8/23/07 to 10/5/12
- Katie Douglas, 9/18/08 to 10/11/12 28
- Tully Bevilaqua, 8/30/05 to 9/1/10
- 24 Shavonte Zellous, 9/17/11 to present
- 20 Erin Phillips, 9/15/11 to 9/29/13
- 19 Briann January, 9/28/12 to present
- 19 Erlana Larkins, 9/28/12 to present
- 18 Ebony Hoffman, 9/2/07 to 9/1/10

SEASON

- 10 Tamika Catchings, 2009, 2012
- 10 Briann January, 2009, 2012
- 10 Erlana Larkins, 2012
- Erin Phillips, 2012 10 10 Shavonte Zellous, 2012
- 10 Tully Bevilaqua, 2009
- 10 Tamecka Dixon, 2009
- 10 Katie Douglas, 2009
- Ebony Hoffman, 2009
- 10 Jessica Moore, 2009
- 10 Tammy Sutton-Brown, 2009

GAMES STARTED

CAREER

- 55 Tamika Catchings, 2002 to present
- 29 Tammy Sutton-Brown, 2007-12
- 28 Katie Douglas, 2008-13
- 28 Tully Bevilaqua, 2005-10
- 19 Briann January, 2009 to present
- 18 Ebony Hoffman, 2005-10
- 18 Erlana Larkins, 2012 to present
- 15 Erin Phillips, 2011-13
- 15 Shavonte Zellous, 2010 to present

CONSECUTIVE

- 36 Tamika Catchings, 8/16/02 to 9/25/11
- Tammy Sutton-Brown, 8/23/07 to 9/28/12 29
- Katie Douglas, 9/18/08 to 10/11/12 28 Tully Bevilaqua, 8/30/05 to 9/1/10 26
- Tamika Catchings, 9/28/12 to present
- Briann January, 9/28/12 to present 19
- 18 Erlana Larkins, 9/30/12 to present
- 16 Ebony Hoffman, 9/19/09 to 9/1/10

SEASON

- 10 Tamika Catchings, 2009, 2012
- 10 Briann January, 2012 Tully Bevilaqua, 2009 10
- 10 Katie Douglas, 2009
- 10 Ebony Hoffman, 2009
- 10 Tammy Sutton-Brown, 2009

MINUTES PLAYED

CARFER

- 1914 Tamika Catchings, 2002 to present
- 922 Katie Douglas, 2008-13
- Briann January, 2009 to present 922
- 849 Tammy Sutton-Brown, 2007-12 Tully Bevilagua, 2005-10 813
- Shavonte Zellous, 2010 to present 688
- Erlana Larkins, 2012 to present
- Ebony Hoffman, 2005-10 Erin Phillips, 2011-13
- Karima Christmas, 2012-14

- 361 Katie Douglas, 2009
- 357 Tamika Catchings, 2009
- 354 Tamika Catchings, 2012
- 341 Briann January, 2012
- 320 Erlana Larkins, 2012 311 Tammy Sutton-Brown, 2009
- 301 Erin Phillips, 2012
- 295 Ebony Hoffman, 2009
- 279 Shavonte Zellous 2012
- 228 Briann January, 2009 SERIES (4 OR 5 GAMES)
- 187 Katie Douglas vs. Phoenix, 2009 Finals
- Tamika Catchings vs. Phoenix, 2009 Finals 177 Ebony Hoffman vs. Phoenix, 2009 Finals 155
- Tammy Sutton-Brown vs. Phoenix, 2009 Fi-150 nals
- 146 Briann January vs. Minnesota, 2012 Finals 144 Tamika Catchings vs. Minnesota, 2012 Fi-
- Erin Phillips vs. Minnesota, 2012 Finals
- Shavonte Zellous vs. Minnesota, 2012 Finals
- 136 Erlana Larkins vs. Minnesota, 2012 Finals
- 120 Briann January vs. Phoenix, 2009 Finals

SERIES (2 OR 3 GAMES)

- 117 Anna DeForge vs. Connecticut, 2007 ESF
- 116 Tamika Catchings vs. Connecticut, 2007 ESF
- 115 Tully Bevilaqua vs. Connecticut, 2007 ESF
- 113 Tamika Catchings vs. Detroit, 2008 ESF
- 112 Tamika Catchings vs. Connecticut, 2012 EF 110 Shavonte Zellous vs. Chicago, 2014 EF
- 110 Coquese Washington vs. New York, 2002

ESF GAME

- 46:40 Tamika Catchings at Connecticut, 3OT, 8/23/07
- 46:36 Tully Bevilagua at Connecticut, 3OT. 8/23/07
- 46:26 Anna DeForge at Connecticut, 3OT, 8/23/07
- 45:22 Tamika Catchings at Chicago, 2OT, 9/1/14
- 45:10 Erlana Larkins at Chicago, 2OT, 9/1/14 44:31 Shavonte Zellous at Chicago, 2OT, 9/1/14 44 Tamika Catchings at Connecticut, OT,
- 9/10/05 44 Kelly Miller at Connecticut, OT, 9/10/05

POINTS

- CAREER 949 Tamika Catchings, 2002 to present
- 423 Katie Douglas, 2008-13
- 339 Tammy Sutton-Brown, 2007-12
- 335 Briann January, 2009 to present
- 284 Shavonte Zellous, 2010 to present
- 208 Ebony Hoffman, 2005-10 Erlana Larkins, 2012 to present
- 187
- Tully Bevilaqua, 2005-10 169
- 162 Erin Phillips, 2011-13 152 Tamika Whitmore, 2006-07
- SEASON 190 Tamika Catchings, 2012
- Tamika Catchings, 2009 172
- Katie Douglas, 2009 155
- 143 Tammy Sutton-Brown, 2009
- 119 Ebony Hoffman, 2009 118 Katie Douglas, 2011
- 115 Briann January, 2012
- 106 Shavonte Zellous, 2012
- 106 Briann January, 2009
- 101 Erin Phillips, 2012 101 Anna DeForge, 2007

SERIES (4 OR 5 GAMES)

- 89 Tamika Catchings vs. Minnesota, 2012 Fi-
- 82 Ebony Hoffman vs. Phoenix, 2009 Finals
- 81 Tamika Catchings vs. Phoenix, 2009 Finals

SERIES (2 OR 3 GAMES)

- 75 Anna DeForge vs. Connecticut, 2007 ESF 66 Katie Douglas vs. New York, 2011 ESF
- Tamika Catchings vs. Detroit, 2008 ESF 61
- Tamika Catchings vs. New York, 2002 ESF 61 GAME
 - 41 Tamika Whitmore at Detroit, 8/19/06 Anna DeForge at Connecticut, 3OT, 8/23/07 31
 - Shavonte Zellous vs. Minnesota, 10/19/12 Katie Douglas at Phoenix, OT, 9/29/09
 - Tamika Catchings vs. Connecticut, OT, 8/27/07

- 29 Tamika Catchings vs. New York, 8/16/02
- Tamika Catchings at Minnesota, 10/17/12
- Katie Douglas at Connecticut, 10/5/12
- 27 Ebony Hoffman at Phoenix, OT, 9/29/09
- 27 Tamika Catchings at Detroit, OT, 9/21/08

HALF 25

- Tamika Whitmore at Detroit (2nd), 8/19/06 20 Tamika Catchings at Atlanta (2nd), 9/30/12
- 18 Tamika Catchings vs. Washington (2nd) 8/21/14
- Tamika Catchings vs. New York (2nd), 8/16/02
- 18 Tamika Catchings vs. Connecticut (2nd),

8/27/07

- QUARTER
- 18 Tamika Catchings at Atlanta (4th), 9/30/12 Tamika Whitmore at Detroit (3rd), 8/19/06
- Tamika Catchings vs. Washington (4th), 8/21/14

Tammy Sutton-Brown at Phoenix (1st), 10/9/09

OVERTIME

- Tamika Catchings at Washington, 8/23/14
- Katie Douglas at Phoenix, 9/29/09 Tamika Whitmore at Connecticut (3rd), 3OT,

8/23/07

MOST FG MADE

- CAREER
- 290 Tamika Catchings, 2002 to present
- Katie Douglas, 2008-13
- 120 Tammy Sutton-Brown, 2007-12 110 Briann January, 2009 to present
- Shavonte Zellous, 2010 to present 100
- Ebony Hoffman, 2005-10 84 Erlana Larkins, 2012 to present 73
- Erin Phillips, 2011-13 60
- 58 Tamika Whitmore, 2006-07

56 Jessica Davenport, 2009-13 SEASON

- 56 Tamika Catchings, 2012
- Tamika Catchings, 2009 Tammy Sutton-Brown, 2009
- Katie Douglas, 2009 Ebony Hoffman, 2009 47
- Briann January, 2012
- Katie Douglas, 2011 39 Erlana Larkins, 2012

39 Tamika Whitmore, 2007 38 Erin Phillips, 2012

- SERIES (4 OR 5 GAMES)
 - 33 Ebony Hoffman vs. Phoenix, 2009 Finals
 - Tamika Catchings vs. Phoenix, 2009 Finals 30 Tammy Sutton-Brown vs. Phoenix, 2009 Finals
- Tamika Catchings vs. Minnesota, 2012 Fi-27 nals
- 27 Katie Douglas vs. Phoenix, 2009 Finals
- SERIES (2 OR 3 GAMES) 28 Anna DeForge vs. Connecticut, 2007 ESF
- Katie Douglas vs. New York, 2011 ESF 23
- Tamika Whitmore vs. Connecticut, 2007 ESF 23
- Tamika Catchings vs. New York, 2002 ESF 22 GAME
- 15 Tamika Whitmore at Detroit, 8/19/06 Katie Douglas at Phoenix, OT, 9/29/09

Ebony Hoffman at Phoenix, OT, 9/29/09

12 Anna DeForge at Connecticut, 8/23/07 MOST FG ATTEMPTED

- CAREER
- 741 Tamika Catchings, 2002 to present Katie Douglas, 2008-13 358
- 288 Briann January, 2009 to present 256 Tammy Sutton-Brown, 2007-12

Erlana Larkins, 2012 to present

Tamika Whitmore, 2006-07

- 243 Shavonte Zellous, 2010 to present
- 175 Ebony Hoffman, 2005-10 Tully Bevilaqua, 2005-10 170
- Erin Phillips, 2011-13 136
- SEASON 149 Tamika Catchings, 2012

134

127

141

- Katie Douglas, 2009 Tamika Catchings, 2009
- Briann January, 2012 108 Tammy Sutton-Brown, 2009

- 94 Katie Douglas, 2011
 - Shavonte Zellous, 2012
- Tamika Whitmore, 2007
- 85 Ebony Hoffman, 2009
- 80 Erin Phillips, 2012

SERIES (4 OR 5 GAMES)

- 73 Katie Douglas vs. Phoenix, 2009 Finals
- Tamika Catchings vs. Phoenix, 2009 Finals
- 63 Tamika Catchings vs. Minnesota, 2012 Finals

SERIES (2 OR 3 GAMES)

- 55 Tamika Whitmore vs. Connecticut, 2007 ESF 49 Katie Douglas vs. New York, 2011 FSF
- 49 Anna DeForge vs. Connecticut, 2007 ESF

48 Shavonte Zellous vs. Chicago, 2014 EF

- GAME
- 25 Tamika Whitmore at Detroit, 8/19/06 Tamika Catchings at Chicago, 20T, 9/1/14 22
- Anna DeForge at Connecticut, 3OT, 8/23/07

Shavonte Zellous at Chicago, 2OT, 9/1/14 Katie Douglas at Phoenix, OT, 9/29/09

3-POINT FG MADE CAREER

- 66 Tamika Catchings, 2002 to present
- 50 Katie Douglas, 2008-13
- 34 Tully Bevilaqua, 2005-10
- Briann January, 2009 to present
- 24 Shavonte Zellous, 2010 to present Anna DeForge, 2006-07

19 Erin Phillips, 2011-13

15 Tamika Whitmore, 2006-07

16

17

- SEASON 18 Katie Douglas, 2009
- 17 Tamika Catchings, 2012 Katie Douglas, 2011
- Erin Phillips, 2012 15
- 13 Tamika Whitmore, 2007 12 Briann January, 2009

11 Katie Douglas, 2012 11 Anna DeForge, 2007

nals

- 10 Tully Bevilaqua, 2009 SERIES (4 OR 5 GAMES)
- 10 Katie Douglas vs. Phoenix, 2009 Finals 9 Briann January vs. Phoenix, 2009 Finals 8 Tamika Catchings vs. Minnesota, 2012 Fi-
- SERIES (2 OR 3 GAMES) 9 Katie Douglas vs. New York, 2011 ESF
- 9 Tamika Whitmore vs. Connecticut, 2007 ESF 8 Katie Douglas vs. Atlanta, 2011 EF
- 8 Tamika Catchings vs. New York, 2002 ESF GAME
 - 5 Katie Douglas at Connecticut, 10/5/12 Katie Douglas at Atlanta, 9/25/11 Tangela Smith vs. Atlanta, 9/22/11

4 six times (last: Jeanette Pohlen at Connecticut. 10/11/12)

- 3-POINT FG ATTEMPTED
- CAREER 212 Tamika Catchings, 2002 to present
- 145 Katie Douglas, 2008-13 104 Tully Bevilaqua, 2005-10
- 82 Briann January, 2009 to present 77 Shavonte Zellous, 2010 to present

47 Erin Phillips, 2011-13

36 Anna DeForge, 2006-07 34 Ebony Hoffman, 2005-10

30 Tamika Whitmore, 2006-07 SEASON 58 Katie Douglas, 2009

52 Tamika Catchings, 2012 39 Katie Douglas, 2011 36 Tamika Catchings, 2009

- 32 Tully Bevilagua, 2009 SERIES (4 OR 5 GAMES)
 - 35 Katie Douglas vs. Phoenix, 2009 Finals 24 Tamika Catchings vs. Minnesota, 2012 Finals
- 22 Shavonte Zellous vs. Minnesota, 2012 Finals SERIES (2 OR 3 GAMES) 22 Katie Douglas vs. New York, 2011 ESF

21 Tamika Catchings vs. New York, 2002 ESF 19 Shavonte Zellous vs. Chicago, 2014 EF

- 18 Tully Bevilaqua vs. Detroit, 2008 ESF
- - - 109
- @INDIANAFEVER | FEVERBASKETBALL.COM

FEVER INDIVIDUAL PLAYOFFS RECORDS

GAME

- 11 Anna DeForge at Connecticut, 3OT, 8/23/07
- 10 Tamika Catchings at Minnesota, 10/14/12
- 10 Katie Douglas at Connecticut, 10/5/12
- 10 Katie Douglas at New York, 9/17/11

MOST FT MADE CAREER

- 303 Tamika Catchings, 2002 to present
- 99 Tammy Sutton-Brown, 2007-12
- 87 Briann January, 2009 to present
- 85 Katie Douglas, 2008-13
- 60 Shavonte Zellous, 2010 to present
- 41 Erlana Larkins, 2012 to present
- 28 Ebony Hoffman, 2005-10
- 27 Tully Bevilaqua, 2005-10
- 23 Karima Christmas, 2012-14
- 23 Erin Phillips, 2011-13

SEASON

- 61 Tamika Catchings, 2012
- 51 Tamika Catchings, 2009
- 36 Tamika Catchings, 2014
- 36 Tamika Catchings, 2007
- 35 Katie Douglas, 2009
- 34 Briann January, 2009
- 31 Tammy Sutton-Brown, 2009
- 28 Tamika Catchings, 2008

SERIES (4 OR 5 GAMES)

- 27 Tamika Catchings vs. Minnesota, 2012 Finals
- 18 Shavonte Zellous vs. Minnesota, 2012 Finals
- 17 Tamika Catchings vs. Phoenix, 2009 Finals

SERIES (2 OR 3 GAMES)

- 28 Tamika Catchings vs. Detroit, 2008 FSF
- 23 Tamika Catchings vs. Washington, 2014 ESF
- 23 Tamika Catchings vs. Connecticut, 2007 ESF
- 21 Tamika Catchings vs. Atlanta, 2012 ESF

GAME

- 16 Tamika Catchings vs. Connecticut, OT, 8/27/07
- 14 Tamika Catchings vs. Washington, 8/21/14
- 14 Tamika Catchings at Detroit, OT, 9/21/08
- Tammy Sutton-Brown at Detroit, OT, 9/21/08

MOST CONSECUTIVE FT MADE

- 25 Tamika Catchings, 10/17/12 to 9/22/13 (last 2 at Minnesota, 10/17/12; 6-6 vs. Minnesota, 10/19/12; 9-9 vs. Minnesota, 10/21/12; 3-3 at Chicago, 9/20/13; first 5 vs. Chicago, 9/22/13)
- 24 Shavonte Zellous, 10/2/12 to 9/22/13 (last 1 vs. Atlanta, 10/2/12; 0-0 at Connecticut, 10/5/12; 0-0 vs. Connecticut, 10/8/12; 0-0 at Connecticut, 10/11/12: 2-2 at Minnesota. 10/14/12; 5-5 at Minnesota, 10/17/12; 7-7 vs. Minnesota, 10/19/12; 4-4 vs. Minnesota, 10/21/12; 3-3 at Chicago, 9/20/13; first 2 vs. Chicago, 9/22/13)
- 23 Tamika Catchings, 9/19/08 to 9/21/08 (last 11 vs. Detroit, 9/19/08; first 12 at Detroit, OT, 9/21/08)
- 20 Anna DeForge, 8/23/07 to 9/3/07 (3-3 at Connecticut, 3OT, 8/23/07; 8-8 vs. Connecticut, 8/25/07; 1-1 vs. Connecticut, OT, 8/27/07; 6-6 vs. Detroit, 8/31/07; 0-0 at Detroit, 9/2/07; 2-2 at Detroit, 9/3/07)

MOST FT ATTEMPTED

- CAREER
- 355 Tamika Catchings, 2002 to present
- 138 Tammy Sutton-Brown, 2007-12
- 106 Katie Douglas, 2008-13 101 Briann January, 2009 to present
- 75 Shavonte Zellous, 2010 to present
- 51 Erlana Larkins, 2012 to present
- 38 Ebony Hoffman, 2005-10
- 36 Tully Bevilagua, 2005-10
- 29 Karima Christmas, 2012-14 29 Erin Phillips, 2011-13

- 68 Tamika Catchings, 2012
- 60 Tamika Catchings, 2009
- Tammy Sutton-Brown, 2009 45
- 43 Katie Douglas, 2009
- 41 Tamika Catchings, 2007
- 40 Tamika Catchings, 2014
- 40 Briann January, 2009

SERIES (4 OR 5 GAMES)

- 28 Tamika Catchings vs. Minnesota, 2012 Finals
- 25 Tammy Sutton-Brown vs. Phoenix. 2009 Finals
- 22 Tamika Catchings vs. Phoenix, 2009 Finals

SERIES (2 OR 3 GAMES)

- 30 Tamika Catchings vs. Detroit, 2008 ESF
- 24 Tamika Catchings vs. Washington, 2014 ESF
- 24 Tamika Catchings vs. Atlanta, 2012 ESF

Tamika Catchings vs. Connecticut, 2007 ESF GAME

- 17 Tamika Catchings vs. Connecticut, OT, 8/27/07
- 15 Tamika Catchings at Detroit, OT, 9/21/08
- 14 Tammy Sutton-Brown at Detroit, OT, 9/21/08
- 14 Tamika Catchings vs. Washington, 8/21/14

REBOUNDS

CAREER

- 512 Tamika Catchings, 2002 to present
- 202 Erlana Larkins, 2012 to present
- 168 Tammy Sutton-Brown, 2007-12
- 102 Ebony Hoffman, 2005-10
- 95 Katie Douglas, 2008-13
- 76 Briann January, 2009 to present
- 76 Shavonte Zellous, 2010 to present
- 66 Jessica Davenport, 2009-13
- 63 Tully Bevilagua, 2005-10
- 55 Karima Christmas, 2012-14 SEASON
- 109 Erlana Larkins, 2012
- 104 Tamika Catchings, 2009
- 85 Tamika Catchings, 2012
- Tamika Catchings, 2007
- Tammy Sutton-Brown, 2009 52 Erlana Larkins, 2014
- 50 Tamika Catchings, 2011
- 48 Ebony Hoffman, 2009
- 46 Tamika Catchings, 2014 41 Erlana Larkins, 2013

SERIES (4 OR 5 GAMES)

- 48 Erlana Larkins vs. Minnesota, 2012 Finals
- 48 Tamika Catchings vs. Phoenix, 2009 Finals 27 Ebony Hoffman vs. Phoenix, 2009 Finals

SERIES (2 OR 3 GAMES)

- 46 Tamika Catchings vs. Connecticut, 2007 ESF
- 35 Tamika Catchings vs. Atlanta, 2012 ESF
- 32 Frlana Larkins vs. Atlanta, 2012 FSF
- 32 Tamika Catchings vs. New York, 2002 ESF

GAME 20 Erlana Larkins vs. Atlanta, 10/2/12

- 20 Tamika Catchings at Connecticut, 3OT, 8/23/07
- Tamika Catchings vs. Washington, OT, 9/19/09
- 15 Erlana Larkins vs. Minnesota, 10/19/12
- 15 Erlana Larkins at Minnesota, 10/14/12

OFFENSIVE REBOUNDS

CAREER

- 126 Tamika Catchings, 2002 to present
- 97 Erlana Larkins, 2012 to present
- 54 Tammy Sutton-Brown, 2007-12 34 Katie Douglas, 2008-13
- 30 Karima Christmas, 2012-14
- 25 Ebony Hoffman, 2005-10 23 Shavonte Zellous, 2010 to present
- 22 Jessica Davenport, 2009-13
- 18 Briann January, 2009 to present
- 15 Tully Bevilagua, 2005-10 15 Sheri Sam, 2007

- SEASON 49 Erlana Larkins, 2012
 - 24 Tamika Catchings, 2009
 - 23 Erlana Larkins, 2014
 - 19 Tamika Catchings, 2011
 - Tamika Catchings, 2012
 - 17 Tammy Sutton-Brown, 2011
 - 15 Karima Christmas, 2014
 - 15 Tammy Sutton-Brown, 2009
- 15 Sheri Sam 2007

SERIES (4 OR 5 GAMES)

22 Erlana Larkins vs. Minnesota. 2012 Finals

- SERIES (2 OR 3 GAMES) 15 Erlana Larkins vs. Atlanta, 2012 ESF
 - 12 Karima Christmas vs. Chicago, 2014 EF
 - 12 Erlana Larkins vs. Chicago, 2014 EF
 - Erlana Larkins vs. Connecticut, 2012 EF
 - Tamika Catchings vs. Atlanta, 2012 ESF Tamika Catchings vs. New York, 2002 ESF

- 9 Erlana Larkins vs. Atlanta, 10/2/12
- 8 Erlana Larkins vs. Minnesota, 10/19/12
- Erlana Larkins at Minnesota, 10/14/12 7 Natalie Williams at Connecticut, OT, 9/10/05

DEFENSIVE REBOUNDS

- 386 Tamika Catchings, 2002 to present
- 117 Erlana Larkins, 2012 to present
- 114 Tammy Sutton-Brown, 2007-12
- Katie Douglas, 2008-13
- Shavonte Zellous, 2010 to present 53
- 48
- 44 Jessica Davenport, 2009-13

- SEASON
- 67 Tamika Catchings, 2012
- Tamika Catchings, 2007
- Tammy Sutton-Brown, 2009

- 26 Erlana Larkins vs. Minnesota, 2012 Finals
- 38 Tamika Catchings vs. Connecticut, 2007 ESF 23 Tamika Catchings vs. Atlanta, 2012 ESF

8/23/07

- 18 Tamika Catchings at Connecticut, 3OT.
- 12 Erlana Larkins at Atlanta, 9/26/13
- Tamika Catchings at Connecticut, 10/11/12
- Tamika Catchings vs. Phoenix, 10/4/09 seven times (last: Erlana Larkins vs. Chicago,

ASSISTS

- 194 Tamika Catchings, 2002 to present

- Katie Douglas, 2008-13
- Tully Bevilaqua, 2005-10
- 39 Shavonte Zellous, 2010 to present

- SEASON
 - 40 Katie Douglas, 2009 38 Briann January, 2012
- Tamika Catchings, 2012
- 21 Briann January, 2014
- 19 Tamika Catchings, 2007

SERIES (4 OR 5 GAMES)

- 33 Tamika Catchings vs. Phoenix, 2009 Finals
- 25 Katie Douglas vs. Phoenix, 2009 Finals
- 16 Briann January vs. Phoenix, 2009 Finals

SERIES (2 OR 3 GAMES)

- 18 Tamika Catchings vs. Detroit, 2008 ESF 15 Briann January vs. Atlanta, 2012 ESF
- 15 Tamika Catchings vs. Connecticut, 2007 ESF 14 Coquese Washington vs. New York, 2002 FSF

GAME

- 11 Tamika Catchings at Phoenix, 10/1/09 9 Katie Douglas at Phoenix, 10/9/09
- 8 Tamika Catchings vs. Minnesota, 10/21/12
- Tamika Catchings at Detroit, 9/23/08

STEALS

- CAREER 127 Tamika Catchings, 2002 to present
- 36 Tully Bevilaqua, 2005-10
- 34 Katie Douglas, 2008-13
- 29 Briann January, 2009 to present
- 23 Ebony Hoffman, 2005-10

22 Tammy Sutton-Brown, 2007-12

- SEASON
- 33 Tamika Catchings, 2009 23 Tamika Catchings, 2012
- 16 Briann January, 2012
- 14 Katie Douglas, 2009
- 13 Tamika Catchings, 2014
- 13 Tamika Catchings, 2011 13 Tamika Catchings, 2007

12 Tully Bevilagua, 2009

- SERIES (4 OR 5 GAMES)
 - 16 Tamika Catchings vs. Phoenix, 2009 Finals 8 Tamika Catchings vs. Minnesota, 2012 Fi-
- nals SERIES (2 OR 3 GAMES)
 - 12 Tamika Catchings vs. Detroit, 2009 EF 9 Tamika Catchings vs. Washington, 2014 ESF
- 9 Tamika Catchings vs. New York, 2010 ESF Tamika Catchings vs. Atlanta, 2012 ESF

- 8 Tamika Catchings vs. Detroit, 2007 EF GAME 7 Tamika Catchings vs. Washington, 8/21/14
 - 6 Tamika Catchings vs. Detroit, 9/25/09 5 Erin Phillips vs. New York, 9/19/11
 - Tamika Catchings at Phoenix, 10/9/09 Katie Douglas vs. Detroit, 9/25/09 4 nine times (last: Erlana Larkins at Minneso-

ta, 10/17/12)

- BLOCKED SHOTS
- CAREER 51 Tamika Catchings, 2002 to present
- 44 Tammy Sutton-Brown, 2007-12 18 Shavonte Zellous, 2010 to present
- 18 Jessica Davenport, 2009-13 17 Erlana Larkins, 2012 to present

15 Ebony Hoffman, 2005-10 10 Katie Douglas, 2008-13

- SEASON 18 Tamika Catchings, 2012
 - 14 Tamika Catchings, 2009

11 Tammy Sutton-Brown, 2011

- 14 Tammy Sutton-Brown, 2009 12 Tammy Sutton-Brown, 2007 8 Erlana Larkins, 2012
- 8 Shavonte Zellous, 2012 8 Jessica Davenport, 2009 SERIES (4 OR 5 GAMES)
 - 9 Tamika Catchings vs. Minnesota, 2012 Finals
- 8 Tamika Catchings vs. Phoenix, 2009 Finals 7 Jessica Davenport vs. Phoenix, 2009 Finals SERIES (2 OR 3 GAMES)
 - 10 Tammy Sutton-Brown vs. Detroit, 2007 EF 7 Tammy Sutton-Brown vs. Atlanta, 2011 EF 6 Tammy Sutton-Brown vs. Washington, 2009

- CAREER
- Ebony Hoffman, 2005-10
- Briann January, 2009 to present
- Tully Bevilagua, 2005-10
- 35 Tamika Whitmore, 2006-07
- 80 Tamika Catchings, 2009
- Erlana Larkins, 2012
- 37 Ebony Hoffman, 2009
- SERIES (4 OR 5 GAMES) 41 Tamika Catchings vs. Phoenix, 2009 Finals
- 24 Ebony Hoffman vs. Phoenix, 2009 Finals SERIES (2 OR 3 GAMES)
- 22 Tamika Catchings vs. Connecticut, 2012 EF GAME
 - Tamika Catchings vs. Chicago, 9/22/13

9/22/13)

- 109 Briann January, 2009 to present
- 39 Erin Phillips, 2011-13
- 54 Tamika Catchings, 2009
- 30 Briann January, 2009
- Tully Bevilagua, 2009 19 Tully Bevilagua, 2007

FEVER INDIVIDUAL PLAYOFFS RECORDS

GAME

- 6 Tammy Sutton-Brown vs. Detroit, 8/31/07
- 4 Tamika Catchings vs. Minnesota, 10/14/12
- 4 Tamika Catchings vs. Atlanta, 10/2/12
- 4 Tangela Smith vs. Atlanta, 9/22/11
- 4 Tamika Catchings vs. Washington, OT, 9/19/09
- 4 Tammy Sutton-Brown vs. Washington, OT, 9/19/09

PERSONAL FOULS CAREER

- 162 Tamika Catchings, 2002 to present
- 86 Tammy Sutton-Brown, 2007-12
- 85 Briann January, 2009 to present
- 74 Tully Bevilagua, 2005-10
- 73 Shavonte Zellous, 2010 to present
- 72 Ebony Hoffman, 2005-10
- Erlana Larkins, 2012 to present
- 47 Katie Douglas, 2008-13
- 41 Erin Phillips, 2011-13
- 36 Jessica Davenport, 2009-13

SEASON

- 38 Ebony Hoffman, 2009
- 34 Tamika Catchings, 2009
- 32 Briann January, 2012 30 Tammy Sutton-Brown, 2009
- 29 Tamika Catchings, 2012
- 27 Shavonte Zellous, 2012
- 26 Erin Phillips, 2012
- 25 Tully Bevilagua, 2009
- 24 Jessica Moore, 2009
- 23 Briann January, 2009

SERIES (4 OR 5 GAMES)

- 22 Ebony Hoffman vs. Phoenix, 2009 Finals
- 18 Tamika Catchings vs. Phoenix, 2009 Finals
- 15 Jessica Moore vs. Phoenix, 2009 Finals

SERIES (2 OR 3 GAMES) 15 Erlana Larkins vs. Chicago, 2014 EF

- 13 Tammy Sutton-Brown vs. Detroit, 2007 EF
- 12 Briann January vs. Atlanta, 2012 ESF
- 12 Tamika Catchings vs. Detroit, 2008 ESF 12 Tammy Sutton-Brown vs. Detroit, 2008 ESF
- 12 Sheri Sam vs. Connecticut, 2007 ESF

TURNOVERS

CAREER

- 147 Tamika Catchings, 2002 to present
- 85 Briann January, 2009 to present
- 73 Shavonte Zellous, 2010 to present
- Tammy Sutton-Brown, 2007-12 71
- Erlana Larkins, 2012 to present
- 56 Katie Douglas, 2008-13
- 35 Tully Bevilaqua, 2005-10
- 31 Erin Phillips, 2011-13
- 29 Karima Christmas, 2012-14
- 29 Ebony Hoffman, 2005-10

SEASON

- 34 Tamika Catchings, 2009
- 30 Briann January, 2012
- 30 Tammy Sutton-Brown, 2009
- 27 Tamika Catchings, 2012
- 19 Katie Douglas, 2009
- 18 Erlana Larkins, 2012 18 Ebony Hoffman, 2009
- 18 Tamika Whitmore, 2007

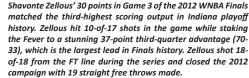
SERIES (4 OR 5 GAMES)


- 14 Tamika Catchings vs. Phoenix, 2009 Finals
- 14 Tammy Sutton-Brown vs. Phoenix, 2009 Finals

SERIES (2 OR 3 GAMES)

- 14 Tamika Catchings vs. Detroit, 2009 EF
- 14 Olympia Scott vs. New York, 2002 ESF
- 14 Tamika Whitmore vs. Connecticut, 2007 ESF GAME
 - 8 Olympia Scott at New York, 8/20/02







Erlana Larkins established a new Fever record with 109 rebounds during the 2012 playoffs season. She matched a league standard with nine offensive rebounds and grabbed 20 boards overall in Game 3 of the East Semis to match Tamika Catchings' mark which is second in league playoffs history. She twice registered 15 rebounds in the Finals which fell one shy of the single-game mark in a championship series.



Tamika Whitmore's 41 points for Indiana in a 98-83 playoff loss at Detroit, 8/19/06, was a WNBA Playoff record until 2010. Whitmore made 15-of-22 shots and added 10 rebounds in what was one of the greatest playoff performances in league history. Pacina the Fever while Tamika Catchinas was lost for the second half due to a concussion, Whitmore scored 25 points in the second half, including 15 in the third quarter.

FEVER TOP SCORING PERFORMANCES IN PLAYOFFS

PLAYER FG-A	3FG-A	FT-A	TP	PLAYER FG-A	3FG-A	FT-A	TP
Tamika Whitmore at Detroit, 8/19/0615-25	1-4	4-4	41	Tamika Catchings vs. Washington, 8/21/144-15	0-1	14-14	22
Shavonte Zellous vs. Minnesota, 10/19/1210-17	3-6	7-7	30	Tamika Catchings at Connecticut, 10/11/127-16	2-5	6-6	22
Katie Douglas at Phoenix, 9/29/0912-21	4-7	2-2	30	Tammy Sutton-Brown at Phoenix, 10/9/098-13	0-0	6-9	22
Tamika Catchings at Detroit, 9/2/076-13	2-2	16-17	30	Tamika Catchings vs. Detroit, 8/31/075-15	2-8	10-13	22
Tamika Catchings vs. Connecticut, 8/27/076-13	2-2	16-17	30	Tamika Catchings at Atlanta, 9/26/136-12	2-3	7-10	21
Tamika Catchings vs. New York, 8/16/0211-19	4-8	3-4	29	Tamika Catchings vs. Connecticut, 10/8/127-16	2-4	5-6	21
Tamika Catchings at Minnesota, 10/17/129-14	3-5	6-7	27	Katie Douglas vs. New York, 9/19/117-15	2-5	5-6	21
Katie Douglas at Connecticut, 10/5/1211-19	5-10	0-0	27	Tamika Catchings at New York, 9/1/108-18	2-5	3-4	21
Ebony Hoffman at Phoenix, 9/29/0912-14	2-2	1-1	27	Tamika Catchings at Connecticut, 9/10/058-18	1-2	4-4	21
Tamika Catchings at Detroit, 9/21/085-11	3-5	14-15	27	Shavonte Zellous at Chicago, 9/1/147-21	2-8	4-4	20
Tamika Catchings at Washington, 8/23/148-16	1-2	9-10	26	Shavonte Zellous at Chicago, 9/20/137-11	3-3	3-3	20
Anna DeForge vs. Connecticut, 8/25/078-11	2-3	8-8	26	Tamika Catchings at Minnesota, 10/14/126-20	2-10	6-6	20
Tamika Catchings vs. Minnesota, 10/21/127-16	2-5	9-9	25	Katie Douglas at New York, 9/17/117-16	3-10	3-3	20
Tamika Catchings at Atlanta, 9/30/126-17	3-7	10-12	25	Tammy Sutton-Brown at Detroit, 9/23/088-12	0-0	4-4	20
Katie Douglas at Atlanta, 9/25/118-15	5-6	4-4	25	Tamika Catchings at New York, 8/18/027-14	1-5	5-5	20
Tangela Smith vs. Atlanta, 9/22/119-15	5-7	2-2	25				
Katie Douglas vs. New York, 9/15/119-18	4-7	3-4	25				
Tamika Catchings vs. Atlanta, 9/29/136-13	3-6	9-10	24				
Katie Douglas vs. Connecticut, 10/8/129-19	1-6	5-6	24				
Katie Douglas vs. Atlanta, 10/2/129-19	3-6	3-3	24				
Briann January at Atlanta, 9/30/1210-17	1-1	3-3	24				
Katie Douglas at New York, 9/1/108-13	3-6	5-5	24				
Tamika Catchings vs. Phoenix, 10/7/0911-17	0-2	2-2	24				
Tamika Whitmore at Detroit, 9/2/079-22	4-7	2-3	24				
Tamika Whitmore vs. Connecticut, 8/27/079-22	4-7	2-3	24				

FEVER DOUBLE-DOUBLE PERFORMANCES IN PLAYOFFS

2014 (4

Tamika Catchings at Chicago, 9/1/14 (16 points, 14 rebounds) Erlana Larkins at Chicago, 9/1/14 (15 points, 11 rebounds) Tamika Catchings at Washington, 8/23/14 (26 points, 11 rebounds) Tamika Catchings vs. Washington, 8/21/14 (22 points, 10 rebounds)

2013 (4)

Erlana Larkins at Atlanta, 9/26/13 (15 points, 12 rebounds) Tamika Catchings vs. Chicago, 9/22/13 (18 points, 12 rebounds) Erlana Larkins vs. Chicago, 9/22/13 (14 points, 11 rebounds) Erlana Larkins at Chicago, 9/20/13 (12 points, 11 rebounds)

2012 (7

Erlana Larkins vs. Minnesota, 10/19/12 (10 points, 15 rebounds)
Erlana Larkins at Minnesota, 10/14/12 (16 points, 15 rebounds)
Tamika Catchings at Connecticut, 10/11/12 (22 points, 13 rebounds)
Erlana Larkins vs. Atlanta, 10/2/12 (16 points, 20 rebounds)
Tamika Catchings vs. Atlanta, 10/2/12 (16 points, 11 rebounds)
Tamika Catchings at Atlanta, 9/30/12 (25 points, 13 rebounds)
Tamika Catchings vs. Atlanta, 9/30/12 (25 points, 11 rebounds)

2011 (1

Tamika Catchings vs. Atlanta, 9/22/11 (12 points, 13 rebounds)

2010 (1)

Tamika Catchings vs. New York, 8/29/10 (17 points, 13 rebounds)

2009 (3)

Tamika Catchings vs. Phoenix, 10/7/09 (24 points, 12 rebounds)
Tamika Catchings vs. Phoenix, 10/4/09 (14 points, 12 rebounds)
* Tamika Catchings at Phoenix, 10/1/09 (19 points, 11 assists)

2008 (2)

Tamika Catchings at Detroit, 9/21/08 (27 points, 10 rebounds)

Ebony Hoffman at Detroit, 9/21/08 (15 points, 12 rebounds)

2007 (7)

Tammy Sutton-Brown at Detroit, 9/4/07 (17 points, 10 rebounds)
Tamika Catchings at Detroit, 9/2/07 (30 points, 13 rebounds)
Tamika Catchings vs. Detroit, 8/31/07 (22 points, 11 rebounds)
Tamika Catchings vs. Connecticut, 8/27/07 (30 points, 13 rebounds)
Tamika Catchings vs. Connecticut, 8/25/07 (15 points, 13 rebounds)
Tamika Whitmore at Connecticut, 8/23/07 (24 points, 14 rebounds)
Tamika Catchings at Connecticut, 8/23/07 (14 points, 20 rebounds)

2006 (1

Tamika Whitmore at Detroit, 8/19/06 (41 points, 10 rebounds)

2005 (4)

Natalie Williams at Connecticut, 9/10/05 (17 points, 11 rebounds) Natalie Williams vs. New York, 9/1/05 (13 points, 10 rebounds) Tamika Catchings vs. New York, 9/1/05 (19 points, 12 rebounds) Tamika Catchings at New York, 8/30/05 (19 points, 12 rebounds)

2002 (2)

Tamika Catchings at New York, 8/18/02 (20 points, 14 rebounds)
Tamika Catchings vs. New York, 8/16/02 (29 points, 11 rebounds)

* indicates double-double in points and assists

OPPONENT TOP SCORING PERFORMANCES IN PLAYOFFS

PLAYER FG-A	3FG-A	FT-A	TP	PLAYER FG-A	3FG-A	FT-A	TP
Iziane Castro Marques, at Atlanta, 9/25/1113-22	2-5	2-4	30	Ivory Latta, vs. Washington, 8/21/148-15	6-11	0-0	22
Cappie Pondexter, at New York, 9/1/1012-24	2-4	4-4	30	Lindsay Whalen, vs. Minnesota, 10/21/129-12	0-2	4-4	22
Deanna Nolan, at Detroit, 9/4/0711-21	7-9	1-1	30	Angel McCoughtry, at Atlanta, 9/30/126-12	1-6	9-11	22
Cappie Pondexter, at New York, 8/26/109-23	5-10	5-6	28	Cappie Pondexter, vs. Phoenix, 10/7/097-15	1-5	7-8	22
Sylvia Fowles, at Chicago, 9/1/1412-14	0-0	3-5	27	Diana Taurasi, at Phoenix, 9/29/095-17	3-8	9-11	22
Angel McCoughtry, vs. Atlanta, 9/29/1310-21	1-3	6-6	27	Deanna Nolan, vs. Detroit, 9/19/088-11	4-6	2-2	22
Seimone Augustus, at Minnesota, 10/17/1211-23	3-7	2-2	27	Asjha Jones, vs. Connecticut, 8/27/0710-18	0-0	1-2	21
Angel McCoughtry, at Atlanta, 9/25/1111-23	1-3	4-6	27	Lindsay Whalen, vs. Connecticut, 8/27/079-20	2-5	1-2	21
Katie Douglas, vs. Connecticut, 8/27/079-19	5-12	4-5	27	Deanna Nolan, at Detroit, 9/23/089-19	2-5	1-1	21
Angel McCoughtry, vs. Atlanta, 9/27/117-10	1-1	11-19	26	Sylvia Fowles, vs. Chicago, 8/30/146-12	0-0	8-10	20
Diana Taurasi, at Phoenix, 10/9/097-15	4-7	8-8	26	Kara Lawson, at Washington, 8/23/147-12	4-7	2-2	20
Nykesha Sales, at Connecticut, 8/23/078-17	3-6	6-8	25	Elena Delle Donne, at Chicago, 9/20/136-10	0-1	8-8	20
Allie Quigley, vs. Chicago, 9/3/147-9	4-6	6-6	24	Essence Carson, vs. New York, 8/29/109-19	2-3	0-0	20
Cappie Pondexter, vs. New York, 8/29/108-22	1-2	7-7	24	Diana Taurasi, at Phoenix, 10/1/097-22	2-10	4-5	20
Cappie Pondexter, at Phoenix, 10/9/0911-20	2-4	0-0	24	Asjha Jones, at Connecticut, 8/23/079-22	1-1	1-1	20
Deanna Nolan, at Detroit, 9/2/078-18	4-5	4-4	24	Plenette Pierson, at Detroit, 8/19/066-11	0-0	8-13	20
Taj McWilliams-Franklin, vs. Connecticut, 9/8/057-14	1-1	9-9	24	Tari Phillips, at New York, 8/18/028-11	0-0	4-7	20
Tamika Whitmore, at New York, 8/18/0210-12	1-1	3-4	24				
Tiffany Hayes, at Atlanta, 9/26/138-14	3-6	4-5	23				
Seimone Augustus, at Minnesota, 10/14/128-15	2-4	5-8	23				
Lindsey Harding, vs. Atlanta, 9/28/128-14	1-5	6-7	23				
Iziane Castro Marques, vs. Atlanta, 9/27/117-15	5-7	4-6	23				
Cappie Pondexter, vs. Phoenix, 10/4/0911-22	1-2	0-0	23				
Cappie Pondexter, at Phoenix, 9/29/098-14	1-2	6-7	23				
Penny Taylor, at Phoenix, 9/29/097-10	2-3	7-8	23				
Cheryl Ford, at Detroit, 8/19/0610-15	0-0	3-5	23				
Maya Moore, at Minnesota, 10/17/127-15	3-6	6-6	23				

OPPONENT DOUBLE-DOUBLE PERFORMANCES IN PLAYOFFS

2014 (1)	2007 (6)
Sylvia Fowles, vs. Chicago, 8/30/14 (20 points, 14 rebounds)	Plenette Pierson, vs. Detroit, 8/31/07 (19 points, 10 rebounds)
	Cheryl Ford, vs. Detroit, 8/31/07 (15 points, 11 rebounds)
2013 (2)	Lindsay Whalen, vs. Connecticut, 8/27/07 (21 points, 10 rebounds)
Sylvia Fowles, vs. Chicago, 9/22/13 (14 points, 14 rebounds)	*Lindsay Whalen, at Connecticut, 8/23/07 (13 points, 10 assists)
Sylvia Fowles, at Chicago, 9/20/13 (16 points, 10 rebounds)	Margo Dydek, at Connecticut, 8/23/07 (11 points, 11 rebounds)
	Asjha Jones, at Connecticut, 8/23/07 (20 points, 10 rebounds)
2012 (5)	
Maya Moore, at Minnesota, 10/14/12 (14 points, 10 rebounds)	2006 (2)
Rebekkah Brunson, at Minnesota, 10/14/12 (10 points, 10 rebounds)	Cheryl Ford, at Detroit, 8/19/06 (23 points, 10 rebounds)
Tina Charles, at Connecticut, 10/11/12 (18 points, 10 rebounds)	Cheryl Ford, vs. Detroit, 8/17/06 (11 points, 10 rebounds)
Asjha Jones, vs. Connecticut, 10/8/12 (17 points, 10 rebounds)	
Tina Charles, at Connecticut, 10/5/12 (18 points, 15 rebounds)	2005 (0)

Sancho Lyttle, vs. Atlanta, 9/27/11 (10 points, 11 rebounds)

Taj McWilliams-Franklin, at New York, 8/26/10 (15 points, 10 rebounds)

2009 (0)

2008 (0) none

none

2002 (0)

* indicates double-double in points and assists

PLAYOFFS - OPPONENT TEAM RECORDS

MOST POINTS SCORED

GAME

120. Phoenix. OT. 9/29/09

- 98, Detroit, 8/19/06
- 94. Atlanta, 9/25/11
- 94. Phoenix, 10/9/09
- 93, Connecticut, 3OT, 8/23/07
- 90, Phoenix, 10/7/09

HALF

- 60, Detroit (2nd), 8/19/06
- 56, Phoenix (1st), 9/29/09
- 55, Atlanta (1st), 9/25/11
- 51, Phoenix (1st), 10/9/09
- 50, New York (1st), 9/17/11

QUARTER

- 35, Detroit (4th), 8/19/06
- 34, Atlanta (1st), 9/25/11
- 33, Phoenix (1st), 10/7/09 31, Phoenix (1st), 9/29/09
- 30, three times (last: New York (2nd), 9/17/11)

OVERTIME

- 17, Connecticut, OT, 9/10/05
- 15. Phoenix, OT, 9/29/09

FEWEST POINTS SCORED GAME

- 50, New York, 9/1/05
- 51, New York, 8/30/05 55, New York, 8/16/02
- 57, Chicago, 9/22/13
- HALF

- 16, New York (1st), 9/1/05 23, Connecticut (2nd), OT, 9/10/05

- 8, Detroit (3rd), 9/21/08
- 8, Connecticut (2nd), 8/25/07
- 9, Detroit (4th), 9/2/07

MOST FG MADE

35, Detroit, 8/19/06

35, Connecticut, 3OT, 8/23/07

FEWEST FG MADE

- 17, Chicago, 9/22/13
- 17, New York, 9/1/05

MOST FG ATTEMPTED

- 95, Connecticut, 3OT, 8/23/07 79. Phoenix, 10/4/09
- 78. Atlanta, 10/2/12

FEWEST EG ATTEMPTED

- 46. New York, 8/30/05
- 46. Connecticut. 9/8/05

HIGHEST FG PERCENTAGE

- .593. New York (32-54), 8/18/02 .549, Atlanta (39-71), 9/25/11
- .533, Atlanta (32-60), 9/26/13
- .528, Detroit (28-53), 9/19/08

LOWEST FG PERCENTAGE

- .298, Chicago (17-57), 9/22/13
- .351, Minnesota (20-57), 10/19/12
- .354, New York (17-48), 9/1/08 .368, Connecticut (35-95), 3OT, 8/23/07

MOST 3-POINT FG MADE

- 12, Phoenix, OT, 9/29/09
- 10, Phoenix, 10/9/09
- 10, Phoenix, 10/7/09
- 9, New York, 8/26/10
- 9, Connecticut, OT, 8/27/07

FEWEST 3-POINT FG MADE

- 1, Chicago, 8/30/14
- 1, Atlanta, 9/29/13
- 1, Chicago, 9/22/13
- 1, Atlanta, 9/28/12 2, New York, 8/16/02
- 2, Detroit, 8/19/06

MOST 3-POINT FG ATTEMPTED

- 28, Connecticut, 3OT, 8/23/07
- 24, Phoenix, 10/7/09
- 23, Phoenix, 10/1/09
- 22, Phoenix, OT, 9/29/09

FEWEST 3-POINT FG ATTEMPTED

6, Detroit, 8/19/06

HIGHEST 3-POINT FG PERCENTAGE

- .667, Atlanta (8-12), 9/27/11
- .600, Detroit (6-10), 9/2/07
- .588, Phoenix (10-17), 10/9/09
- .545, Phoenix (12-22), OT, 9/29/09 .545, Detroit (6-11), 9/19/08

LOWEST 3-POINT FG PERCENTAGE

.083. Atlanta (1-12), 9/29/13 .100. Atlanta (1-10). 9/28/12

- .125, Chicago (1-8), 8/30/14
- .125, Chicago (1-8), 9/22/13
- .150. Connecticut (3-20). 8/25/07

MOST FT MADE

- 32, Phoenix, OT, 9/29/09
- 26, Detroit, 8/19/06
- 25, Atlanta, 9/30/12 25, Connecticut, 9/8/05

FEWEST FT MADE

- 3, Atlanta, 10/2/12
- 6, New York, 8/20/02 7, New York, 9/19/11
- 7, Connecticut, OT, 8/27/07

MOST FT ATTEMPTED

- 40, Detroit, 8/19/06
- 38, Phoenix, OT, 9/29/09 33. Atlanta. 9/27/11

- 32, Connecticut, OT, 9/10/05
- 32, Connecticut, 9/8/05

FEWEST FT ATTEMPTED

- 5. Atlanta. 10/2/12
- 9, New York, 9/19/11
- 9 New York 8/20/02
- 10, Atlanta, 9/28/12
- 10, Connecticut, OT, 8/27/07

HIGHEST FT PERCENTAGE

- .960, Phoenix (24-25), 10/9/09
- .952, New York (20-21), 9/17/11
- .952, Detroit (20-21), OT, 9/21/08 .950, Connecticut (19-20), 10/5/12

LOWEST FT PERCENTAGE

- .471, Detroit (8-17), 8/31/07
- .529, Atlanta (9-17), 9/22/11
- .545, Atlanta (12-22), 9/25/11
- .600, Atlanta (3-5), 10/2/12

MOST REBOUNDS

- 48, Connecticut, 3OT, 8/23/07
- 47, Detroit, 9/3/07 43. Atlanta, 9/29/13
- 43, Washington, OT, 9/19/09 43. Detroit, 8/31/07 43, Detroit, 9/2/07

- FEWEST REBOUNDS 20, New York, 8/30/05
- 21, Chicago, 9/20/13
- 24, New York, 8/16/02

MOST ASSISTS

- 27, Connecticut, 3OT, 8/23/07
- 24, Detroit, 8/19/06

FEWEST ASSISTS

- 6, Chicago, 8/30/14
- 6, Minnesota, 10/19/12 7, Chicago, 9/22/13
- 7, New York, 8/29/10

MOST STEALS

- 16, Minnesota, 10/17/12
- 15, Atlanta, 9/27/11
- 14, Atlanta, 9/28/12
- 13. Atlanta, 9/22/11

FEWEST STEALS

- 1, Detroit, 8/31/07
- 2, Washington, 8/23/14
- 2, Minnesota, 10/21/12 2, New York, 9/1/05

MOST BLOCKED SHOTS

- 13, Chicago, 2OT, 9/1/14
- 10, Chicago, 8/30/14 9, Atlanta, 9/29/13
- 9, Phoenix, 10/1/09
- 8, Chicago, 9/20/13 8, Detroit, 9/23/09

FEWEST BLOCKED SHOTS

- 0, Detroit, 9/23/08 0, New York, 8/20/02
- MOST TURNOVERS
- 24, Detroit, 9/26/05
- 24, Detroit, 9/25/05 23, Washington, OT, 9/19/09
- 20, Detroit, 9/19/08
- **FEWEST TURNOVERS**
- 6, New York, 8/18/02 9, Chicago, 9/20/13
- 9, Atlanta, 10/2/12
- 10. Detroit. 8/31/07 10. Detroit. 8/19/06

10, New York, 8/30/05

PLAYOFFS - OPPONENT INDIVIDUAL RECORDS

- MOST POINTS SCORED GAME
 - 30 Iziane Castro Margues, Atlanta, 9/25/11
 - 30 Cappie Pondexter, New York, 9/1/10 30 Deanna Nolan, Detroit, 9/3/07
- Cappie Pondexter, New York, 8/26/10 28
- 27 Sylvia Fowles, Chicago, 2OT, 9/1/14 Angel McCoughtry, Atlanta, 9/29/13
- 27 Seimone Augustus, Minnesota, 10/17/12
- 27 Angel McCoughtry, Atlanta, 9/25/11 27 Katie Douglas, Connecticut, OT, 8/27/07

26 Angel McCoughtry, Atlanta, 9/27/11

- 26 Diana Taurasi, Phoenix, 10/9/09 HALF
- 23 Seimone Augustus, Minnesota (2nd), 10/17/12 23 Cappie Pondexter, New York (1st), 8/26/10
- 20 Angel McCoughtry, Atlanta (1st), 9/25/11 20 Deanna Nolan, Detroit (1st), 9/3/07

19 Cappie Pondexter, New York (1st), 9/1/10 18 Penny Taylor, Phoenix (1st), 9/29/09

- QUARTER 15 Seimone Augustus, Minnesota (3rd), 10/17/12
 - 15 Cappie Pondexter, New York (2nd), 8/26/10
- 15 Deanna Nolan, Detroit (2nd), 9/2/07 13 Angel McCoughtry, Atlanta (1st), 9/25/11
- 13 Diana Taurasi, Phoenix (2nd), 10/9/09 12 four times (last: Elena Delle Donne, Chicago (1st), 9/20/13)

- OVERTIME
 - Cappie Pondexter, Phoenix, 9/29/09
 - 5 Kara Lawson, Washington, 8/23/14
 - Katie Douglas, Connecticut, 9/10/05 5 Lindsay Whalen, Connecticut (2nd),

8/23/07

- MOST FG MADE
 - 13 Iziane Castro Marques, Atlanta, 9/25/11
- 12 Sylvia Fowles, Chicago, 2OT, 9/1/14 12 Cappie Pondexter, New York, 9/1/10 11 five times (last: Seimone Augustus, Minne-

sota, 10/17/12)

MOST FG ATTEMPTED

22 five times (last: Iziane Castro Marques,

24 Cappie Pondexter, New York, 9/1/10 23 Seimone Augustus, Minnesota, 10/17/12 23 Angel McCoughtry, Atlanta, 9/25/11 23 Cappie Pondexter, New York, 8/26/10

Atlanta, 9/25/11)

- MOST 3-POINT FG MADE 7 Deanna Nolan, Detroit, 9/3/07
 - 6 Ivory Latta, Washington, OT, 8/23/14 5 Izianne Castro Marques, Atlanta, 9/27/11 Cappie Pondexter, New York, 8/26/10
 - Katie Douglas, Connecticut, OT, 8/27/07 six times (last: Allie Quigley, Chicago,

MOST 3-POINT FG ATTEMPTED

- 12 Katie Douglas, Connecticut, 3OT, 8/23/07
- 12 Katie Douglas, Connecticut, OT, 8/27/07 11 Ivory Latta, Washington, OT, 8/23/14 10 four times (last: Maya Moore, Minnesota,

10/14/12)

- MOST FT MADE 11 Angel McCoughtry, Atlanta, 9/27/11
 - 10 Shavonte Zellous, Detroit, 9/23/09
- MOST FT ATTEMPTED 19 Angel McCoughtry, Atlanta, 9/27/11
 - 13 Plenette Pierson, Detroit, 8/19/06 12 Swin Cash, Detroit, 8/19/06 11 Angel McCoughtry, Atlanta, 9/30/12 11 Diana Taurasi, Phoenix, OT, 9/29/09

11 Shavonte Zellous, Detroit, 9/23/09

- MOST REBOUNDS 15 Tina Charles, Connecticut, 10/5/12
- 15 Chervl Ford, Detroit, 9/3/07 14 Sylvia Fowles, Chicago, 8/30/14

13 Cheryl Ford, Detroit, 9/25/09

14 Sylvia Fowles, Chicago, 9/22/13 13 Erika de Souza, Atlanta, 9/22/11

14 Monique Currie, Washington, OT, 9/19/09

- MOST ASSISTS 10 Lindsay Whalen, Connecticut, 3OT, 8/23/07
 - 9 Courtney Vandersloot, Chicago, 9/3/14 9 Teresa Weatherspoon, New York, 8/18/02
- MOST STEALS 8 Katie Douglas, Connecticut, 3OT, 8/23/07
 - 5 Monica Wright, Minnesota, 10/17/12 5 Sancho Lyttle, Atlanta, 9/28/12 4 four times (last: Armintie Herrington,

Atlanta, 9/26/13)

- MOST BLOCKED SHOTS
 - 4 Elena Delle Donne, Chicago, 9/20/13 4 Rebekkah Brunson, Minnesota, 10/17/12
 - 4 Tina Charles, Connecticut, 10/5/12 4 Diana Taurasi, Phoenix, 10/1/09
 - 4 Taj McWilliams-Franklin, Detroit, OT, 9/21/08 4 Plenette Pierson, Detroit, 8/31/07

- MOST TURNOVERS 7 Katie Douglas, Connecticut, OT, 8/27/07 6 Taj McWilliams-Franklin, New York, 9/1/10
 - 6 Kara Braxton, Detroit, 9/25/09 6 Alexis Hornbuckle, Detroit, 9/25/09 Lindsey Harding, Washington, OT, 9/19/09
- FEVER FRANCHISE & PLAYOFF HISTORY | 2000 to 2015: 16 Seasons, 12 Playoff Appearances, WNBA-Record 11 Consecutive

2002 WNBA Playoffs First Round Game 1 – Indiana 73, New York 55

INDIANAPOLIS - The New York Liberty became the latest team that was unable to "Catch" the Indiana Fever.

Rookie Tamika Catchings had 29 points and 11 rebounds as the Fever drew first blood in their Eastern Conference first-round series with a 73-55 victory over the Liberty in the opener.

Indiana, one of the league's hottest teams, captured its first playoff game in franchise history and won for the seventh time in eight games. Top-seeded New York had made it past the first round in each of its four playoff appearances but faced elimination with the loss.

Catchings, who was named Rookie of the Year earlier in the day, came out on fire by making 6-of-8 shots, including three 3-pointers, and scoring 18 points in the first half. She drilled back-to-back 3-pointers and Olympia Scott-Richardson added a basket for an early 12-4 edge.

Indiana built a 35-24 halftime edge and continued to expand it in the second half. Coquese Washington drilled a 3-pointer for a 44-28 bulge and added another with 14:47 remaining to give the Fever a commanding 49-30 advantage.

Washington, a former member of the Liberty, was acquired from Houston after a loss to New York on July 19 and the Fever have won nine of 12 games since the trade. She scored 11 of her 13 points in the second half.

Tamika Whitmore led New York with 18 points. The Liberty lost for the fifth time in six games.

WOMEN'S NATIONAL BASKETBALL ASSOCIATION OFFICIAL SCORER'S REPORT Playoffs Game #1 **FINAL BOX** 08/16/2002 Bankers Life Fieldhouse, Indianapolis, IN Officials: #14 Patty Broderick, #20 Teresa Dahlem, #28 Ken Drayton Time of Game: 1:55 Attendance: 10.198 VISITOR: New York Liberty (0-1) NO PLAYER MN FG FGA 3P 3PA FT FTA OR DR TOT PF ST TO BS PTS Crystal Robinson 0 44 Tamika Whitmore 9 33 14 0 18 29 24 Tari Phillips 3 Teresa Weatherspoon G 27 0 n 6 31 Ŏ 2 1 55 Vickie Johnson 25 Becky Hammon 24 O 5 5 ō 0 0 0 23 Sue Wicks 42 Camille Cooper 0 Korie Hlede 0 n Ū n Ö n n n n n n n ñ Ō Linda Fröhlich 0 0 n 50 Bernadette Ngoyisa 415% 182% PERCENTAGES 75.0% TMREB: 3 TOT TO: 15 (14 PTS) HOME: INDIANA FEVER (1-0) MN FG FGA 3P 3PA FT FTA OR DR TOT PF ST TO NO PLAYER 24 Tamika Catchings 19 0 0 Ö Õ Ö 42 Nadine Malcolm 0 Õ 0 34 O. Scott-Richardson Coquese Washington G Nikki McCray G 36 37 13 5 9 n 0 2 15 Nikki McCray 0 0 0 0 0 0 5 0 2 9 32 Bridget Pettis 17 3 0 0 0 0 0 2 0 n 2 11 Kelly Schumacher 12 0 0 33 Niele Ivey 0 0 0 0 3 21 Monica Maxwell 0 n 0 n n n n n n n 0 Jackie Moore 0 43 Alicia Thompson 0 0 TOTALS 200 PERCENTAGES 50.9% 42.9% 73.3% TMREB: 3 TOT TO: 14 (10 PTS) SCORE BY PERIODS 2 FINAL 24 31 55 **FEVER** 35 38 73 Points in the Paint: Liberty 34, FEVER 34 Biggest Lead: Liberty 0, Fever 23 Second Chance Points: Liberty 9, FEVER 13 Lead Changes: 0 Times Tied: 1 Fast Break Points: Liberty 7, FEVER 17

MEMO: IND - First playoff win in franchise history

2002 WNBA Playoffs First Round Game 2 – New York 84, Indiana 65

NEW YORK - The New York Liberty rebounded from the worst playoff loss in franchise history in impressive fashion.

Tamika Whitmore paced a balanced attack with 24 points as the Liberty routed the Indiana Fever 84-65 to even their best-of-three Eastern Conference semifinal series at a win apiece.

New York, 5-0 all time at home against Indiana, earned the right to host the decisive third game of the series.

Whitmore scored 14 points in the second half, including 10 in an 18-5 spurt that gave the Liberty a 69-46 lead with 7:19 left. New York led by as many as 24.

It took a while, but the Liberty finally contained Tamika Catchings, the WNBA Rookie of the Year who collected 29 points and 11 rebounds in Indiana's 73-55 Game 1 victory.

Catchings recorded another double-double with 20 points and 14 rebounds, but she was held to just five points in the second half when the Liberty stepped up their defense.

After Catchings made two free throws to open the scoring, New York reeled off 10 straight points and never trailed thereafter.

Tari Phillips added 20 points for the Liberty, who pulled away in the second half after taking a 38-31 lead at the intermission.

	e Blai	.ch, #	36 John	NY Fullib	ove									e of G		
			FCA	20	200		ETA	on.		TOT		DE		ndano		
_				1000								-			555	
										14.4					-	2
										1						
~										1			-			
										0						
G.				-		-	_	- 2								- 2
												100	-		-	
									- 5	100			-			17
		~		~		-	-				- 2			-		(
DI		~			10	U	D.	U	U	U	U	2	1	U	.0	(
		(10,10)	20 0 00	sion	_	_			_		-			_		
- 2	200			7				14							1	6
			30.376		00,0,0	C	0.070		IIVI	NEU, O			OI.	0. 1.	Lio	FIO
RTY	(1-1)														
-	MN	FG	FGA	3P	3PA	FT	FTA	OR	DR	TOT	Α	PF	ST	TO	BS	PTS
F	32	2	3	1	2	2	2	1	2	3	2	- 0	1	0	0	Ĩ
F	31	10	12	1	1	3	4	1.0		6		2	0	0	1	2
C										5					1	20
G							2			3						10
G	28	3	6	0	0	0	0	1	1	2	9	2	1	3	0	E
	12	0	1	0	0	0	0	1	Ď	1	Ď	1	0	1	Û	0
	25	.5	8	1	3	2	2	4	2	3	3	1	0	0	0	13
	7	0	1	0	0	0	0	Ů.			1	0	0	0	0	(
	3	0	0	0	0	4		0				1	1	1	0	
	3	_ 1	1	0	0	1	2	0	2	2	0	0	0	0	0	2
DN	D-L	eff Ar	ikle Spr	ain												
3	200	32	54	5	10	15	21	9	18	27	23	15	4	- 6	2	84
			59.3%	6	50.0%	7	1.4%		TM	REB: 9			TO	TTO:	6 6	PTS
	4	2	EIL	IAI												
8			140													
	~	40		04												
	F F C G G G D N	F 21 C 28 3 31 3 36 15 21 20 20 20 20 20 20 20 22 25 7 3 3 3 3 3 3 3 3 3 3 3 3 3 3 3 3 3 3	Main FG F 37 7 7 7 2 2 2 2 2 3 3 3 2 2	MIN FG FGA F 37 7 14 C 28 1 4 4 C 28 1 4 4 C 33 1 2 9 3 36 3 11 15 2 8 21 6 9 5 0 2 3 3 0 2 2 DNP - Coaches Decider 200 23 63 365% RTY (1-1) TMIN FG FGA F 32 2 3 F 31 10 12 C 29 8 11 3 30 3 11 3 28 3 6 1 2 0 1 DND - Left Ankle Spr 200 32 54 59,3% 1 2 FIN 31 34 5 2	MIN FG FGA 3P	MIN FG FGA 3P 3PA	MIN FG FGA 3P 3PA FT	MIN FG FGA SP SPA FT FTA	MIN FG FGA 3P 3PA FT FTA OR FT 24	MIN FG FGA 3P 3PA FT FTA OR DR	Fig. Fig.	Fig. Fig.	MIN FG FGA 3P 3PA FT FTA OR DR TOT A PF	Mile	Fig. Fig.	Fig. Fig.

2002 WNBA Playoffs First Round Game 3 – New York 75, Indiana 60

NEW YORK – The New York Liberty taught the Indiana Fever it's not how you start but how you finish. Crystal Robinson and Vickie Johnson drilled 3-pointers during a decisive second-half run as the Liberty returned to the Eastern Conference finals with a 75-60 come-from-behind victory over the Fever.

New York took the last two games of the best-of-three series at home and earned the right to face the Washington Mystics in their fifth consecutive appearance in the conference finals.

Appearing in the playoffs for the first time in team history, Indiana raced to a 17-2 lead less than 5 1/2 minutes into the decisive third game. But the Fever struggled after halftime as Rookie of the Year Tamika Catchings had just four points over the final 20 minutes.

Johnson scored 19 points to lead five players in double figures for the Liberty, who shot nearly 62 percent (21-of-34) after the break while holding the Fever to 44 percent (11-of-25).

Tamika Whitmore added 17 points and Tari Phillips, Teresa Weatherspoon and reserve Becky Hammon contributed 10 apiece for New York.

Nikki McCray led Indiana with 14 points and Olympia Scott-Richardson had 10 on 5-of-6 shooting. But the Fever were unable to overcome 21 tumovers.

08/20/2002 Madison Squa Officials: #10 Bob Tramm						lonita S	pence							Time	e of G	ame:	1:50
VISITOR: Indiana Fever	4.5	2)												Atte	ndand	ce: 1:	2,47
NO PLAYER	41.5	MN	FG	FGA	3P	3PA	FT	FTA	OR	DR	TOT	A	PF	ST	TO	BS	PT
24 Tamika Catchings	F	33	4	12	3	- 8	- 1	2	3.	4	7	4	3	- 1	3	- 0	-4
42 Nadine Malcolm	F	29	3	6	0	1	2	3	0	3	3	0	1	0	1	0	
O. Scott-Richardson		37	5	6	0	0	Û	.0	3	6	.9	3	3	0	8	1	1
15 Nikki McCray	G	31	5	9	1	4	3	5	1.0	2	3	2	2	1	3	0	1
4 Coquese Washington	G					-	~	~	-		-					-	
11 Kelly Schumacher		19	4	7	Û	0	.0	0	2	2	4	1	1	Û	2	1	1
32 Bridget Pettis		11	2	4.	1	2	0	0	1.0	0	0	0	0.	0	1 0	0	
33 Niele Ivey 21 Monica Maxwell	Di			's Decis	200	1	U	U	U	U	Ü	0	1	Ü	Ų	U	
6 Jackie Moore				's Decis													
43 Alicia Thompson				's Decis													
TOTALS		200	24	52	6	- 20	В	10	10	- 20	30	15	15	3	20	- 2	- 6
PERCENTAGES				46.2%	12	30.0%	6	0.0%		TMI	REB: 3	3		TOT	0: 2	1 (26	PTS
HOME: NEW YORK LIB	СОТ	v io	ís.														
NO PLAYER	ENI	MN	FG	FGA	3P	3PA	FT	FTA	OR	DR	TOT	A	PF	ST	то	BS	PT
3 Crystal Robinson	F	31	2	6	1	3	0	0	- 0	2	2	1	- 3	1	.0	.0.	
44 Tamika Whitmore	F	34	8	15	0	0	1	3	1	2	3	2	2	- 1	1	0	- 1
24 Tari Phillips	C	30	4	12	0	0	2	2	3.	1	4	1	4	3	4	0	1
	G	33	8	14	2	6	1	2	1	6	7	6	2	3	2	0	1
11 Teresa Weatherspoor	1G	33	5	8	0	0	0	0	3	3	6	7	2	1	1	0	- 11
23 Sue Wicks		16	1	1	0	0	2	2	0	2	2	0	2	0	0	Ö	1
25 Becky Hammon		23	4	7	2	4	0	0	0	2	2	3	0	1	3	0	1
42 Camille Cooper				's Decis													
31 Linda Fröhlich				's Decis													
7 Korie Hlede 50 Bernadette Ngovisa				nkle Spi 's Decis													
TOTALS	L/	200	32	63	5	13	6	9	8	18	26	20	15	10	2.6	-0	7
PERCENTAGES		200		50.8%		13		6.7%	0		20 REB: 7				11 [O: 1:		
SCORE BY PERIODS		1	2	FII	NAL												
Fever		33	27		600												
LIBERTY		29	46		75												
CIDERTI																	

2005 WNBA Playoffs First Round Game 1 – Indiana 63, New York 51

NEW YORK – Tully Belivaqua's big basket gave the Indiana Fever a big edge in its first-round playoff series. Belivaqua's 3-pointer with 1:33 remaining keyed a closing 14-2 run as the Fever took control of its best-of-three Eastern Conference series with a 63-51 victory over the New York Liberty.

Tamika Catchings had 19 points and 12 rebounds for the Fever, who is one win away from its first postseason series win, with the luxury of the next two games at home.

Indiana erased a nine-point first-half decicit, then blew a 10-point second half lead. A 3-pointer by Elena Baranova capped a 16-6 surge by New York and forged a 49-49 tie with 3:22 to go.

Deanna Jackson and Catchings each made two free throws to give the Fever the lead for good. With the shot clock running down, Bevilaqua buried a 3-pointer for a 56-49 lead.

"We try to establish an inside game, but we're in confident taking those shots," said Bevilaqua, who made three 3-pointers. "We're going to keep taking them."

Cathrine Kraayeveld sank two foul shots with 1:07 left, but the Liberty did not score again. Bevilaqua, Jackson and Catchings each made a pair from the line in the final 62 seconds for the Fever, who made 13 of their last 14 free throws.

"When it counts, we're really starting to knock them down now," Bevilaqua said. "That's really what we have to focus on."

Belivaqua scored 14 points and Jackson added nine for the second-seeded Fever, who held a 27-20 advantage on the glass.

Vickie Johnson scored 17 points but was the only player in double figures for the thirdseeded Liberty.

08/30/2005 Madison Squ	are (3arde	n, Nei		NY	Play	off Ga	me #1				0,11	OIAL	200	-,^	INAL	вох
Officials: #39 Michael Pri	ice, #	#46 EI	Roe,	#55 Eri	c Brev	vton									e of G tenda		
VISITOR: Indiana Fever NO PLAYER	(1-0) MN	FG	FGA	3P	3PA	FT	FTA	OR	DR	TOT	Â	PF	ST	TÓ	BS	PTS
24 Tamika Catchings 7 Jurgita Streimikyte 12 Natalie Williams 41 Tully Belivaqua 8 Kelly Miller	FFCGG	39 27 30 37 35	6 2 2 4 2	11 6 9 6	1 0 0 3 2	3 0 0 4 5	6 2 4 3 1	8 2 4 5 2	2 1 1 0 0	10 0 3 2	12 1 4 2	0 1 2 2 3	3 4 1 4 2	1 1	4 0 0 0	0 1 1 1 1 0	10
11 Kelly Shumacher 15 Tan White 5 Deanna Jackson 42 Jenni Benningfield 14 Coretta Brown 32 Ebony Hoffman	DI	VP = (oach	0 4 's Decis 's Decis 's Decis	ion	0 0	0 0 5	0 0 6	2 0 0	0 3	3 0 3	0 0	0 3	1 0	0 0 1	0 0 2	(
TOTALS PERCENTAGES		200	18	46 39.1%	6	12 0.0%	21	27 7.8%	6	21 TM	27 REB: 8	8	-17	6 TOT	.5 TO:	5 5 (13	6 PTS
HOME: NEW YORK LIBE	ERT																
NO PLAYER		MN	FG	FGA	3P	зРА	FT	FTA	OR		тот	A	PF	ST	то		
NO PLAYER 20 Shameka Christon 3 Crystal Robinson 28 Elena Baranova 25 Becky Hammon 55 Vickie Johnson	FC	23 33 32 38 34	FG 1 1 2 4 7	6 8 5 9	0 0 1 1 0	1 3 2 4 2	1 2 2 0 3	2 2 2 0 4	0 0 1 0 0	1 5 6 2 2	1 5 7 2 2	1 3 2 1 2	3 5 1 6 4	0 1 2 0 0	2 0 1 5	0 0 2 0	10
NO PLAYER 20 Shameka Christon 3 Crystal Robinson 28 Elena Baranova 25 Becky Hammon	FFCGG	23 32 38 34 12 8 19 1	FG 1 1 2 4 7 1 1 1 0 Soach	6 8 5 9	0 0 1 1 0 0 0 1 0	1 3 2 4	1 2 2 0	2 2 2 0	0 0 1 0	5 6	1 5 7 2	3 2	3 5 1 6	0 1 2 0	2 0 1 5	0 0 2 0	PTS
NO PLAYER 20 Shameka Christon 3 Crystal Robinson 28 Elena Baranova 25 Besky Hammon 55 Vickie Johnson 7 La'Keshia Frett 5 Enn Thom 33 Cathrine Kraayeveld 21 Loree Moore 54 Jennifer Smith	FFCGG	23 32 38 34 12 8 19 1	FG 1 1 2 4 7 1 1 1 0 Coach 18	6 8 5 9 13 1 2 0 s Decis	0 0 1 1 0 0 0 1 0 ion	1 3 2 4 2 0 0	1 2 2 0 3 0 0 4 0	2 2 2 0 4 0 0 4	0 0 1 0 0 0 0 1	1 5 6 2 2 0 0 2 0	1 5 7 2 0 0 3	1 3 2 1 2 1 0 0 0	3 5 1 6 4 3 1 1 0	0 1 2 0 0 0 0 0 0 0	2 0 1 5 2 0 0	0 0 2 0 0 0 0 0 0	5

Times Tied. 8

Fast Break Points: Fever 2, LIBERTY 2

2005 WNBA Playoffs First Round Game 2 – Indiana 58, New York 50

INDIANAPOLIS – Tamika Catchings and Kelly Miller led the Indiana Fever to its first postseason series win. Catchings and Miller combined for all the points in a decisive second-half surge as the Fever regrouped for a 58-50 victory over the New York Liberty and a sweep of its best-of-three Eastern Conference semifinal series.

The Fever avenged a conference semifinal loss to the Liberty in 2002, then its only other appearance in the postseason.

The Liberty were eliminated in the opening round for the first time in their history. An original WNBA franchise, they have made the playoffs every year except 1998 and 2003.

Named WNBA Defensive Player of the Year earlier in the day, Catchings collected 19 points and 12 rebounds. Miller, whose late 3-pointer was a dagger in Indiana's Game 1 win, added 11 points.

Indiana squandered a 14-point first-half lead and trailed, 37-35, after a basket by New York's La'Keshia Frett with 7;47 to go. The hoop capped a 21-8 run to open the second half after an awful first half by the Liberty.

Catchings sank a 3-pointer and Miller made a jumper and 3-pointer to give the Fever a 43-37 advantage with 5:57 left. It was at least a two-possession game thereafter.

Natalie Williams added 13 points and 10 boards for the Fever, who won despite shooting just 28 percent (16-of-57) from the field. They made 21-of-25 free throws and held a 38-25 advantage on the glass.

Becky Hammon scored 14 points and Frett added 13 for the Liberty, who trailed, 27-16, after a first half in which they had five baskets and 11 turnovers.

WOMEN'S NATIONAL B. 09/01/2005 Bankers Life F							off Ga	me #2				or Fr	OIAL.	300	RER'S	INAL	
Officials: #30 Lisa Matting	dy, #	25 B				ont Sim	pson								e of G Henda		
VISITOR: New York Libe NO PLAYER		(0-2) MIN	FG	FGA	3P	ЗРА	FT	FTA	OR	DR	TOT	A	PF	ST	TO	BS	PTS
3 Crystal Robinson 28 Elena Baranova 7 La'Keshia Frett	FC	17 27 35	1 1	5 5	0	4 1 0	0 0 5	0	1 0 2	2 1 2	3 1 4	0 0	0 3 4	0 1 0	1 0 2	0 0	13
25 Becky Hammon 55 Vickie Johnson	Ğ G	38 39	5	11	1	3	3	3	0	5	5 4	3 5	3	0	5 2	0	14
20 Shameka Christon 33 Catherine Kraayeveld 5 Erin Thom 21 Loree Moore 54 Jennifer Smith 30 DeTrina White	DN	IP-	oach	6 1 0 's Decis 's Decisi	ion	3 0 0	1 0	0 2 0	0 1 0	4 3 0	4 4 0	0 0	5 0	0 0	0 2 0	0 0	(
TOTALS PERCENTAGES		200	17	48 35.4%	4	12 33%	12	15 0.0%	4	21 TMR	. 25 EB: 10	9	21	2 [OT]	12 TO: 1	2 4 (16	50 PTS
HOME: INDIANA FEVER) MIN	FG	FGA	3P	ЗРА	FT	FTA	OR	DR	TOT	Α	PF	ST	то	BS	PTS
7 Jurgita Streimikyte 24 Tamika Catchings 12 Natalie Williams 8 Kelly Miller 41 Tully Belivaqua	FFCGG	32 37 30 38 36	0 5 4 3 1	5 19 8 11 3	0 2 0 2 1	0 5 0 5 2	4 7 5 3 0	4 8 5 4 0	4 6 2 0	4 6 8 1 3	8 12 10 1	4 2 2 2 3	1 2 4 2 1	4 1 1 1 0	4 1 1 1 2	0 0 1 0 0	19 10 1
15 Tan White 11 Kelly Schumacher 5 Deanna Jackson 42 Jenni Benningfield				0 7 4 's Decis		0 0	0 0 2	0 0 4	0 2 1	0	0 2 2	0 2 0	3	0 0 1	0	0 3 0	i i
14 Coretta Brown 32 Ebony Hoffman			Coach	's Decis 's Decis													
TOTALS PERCENTAGES		200	16	57 28.1%	5	12 11.7%	21	25 34.0%	15	23 TM	38 REB: 6	15	17	8 TO	9 T TO:	9 7	.5X PTS
SCORE BY PERIODS Liberty FEVER		1 16 27	2 34 31	FIN	50 58												
Points in the Paint Libert Second Chance Points: Li									st Lead Chang		erty 2, F	EVE	R 14				

Times Tied: 1

Fast Break Points: Liberty 6, FEVER 8

2005 Eastern Conference Finals Game 1 – Connecticut 63, Indiana 58

INDIANAPOLIS – The WNBA title hopes of the Indiana Fever took a shot to the head from the Connecticut Sun.

The effectiveness of All-Star Tamika Catchings was limited by a mild concussion and the Fever never led in the second half of a 73-68 loss to the Connecticut Sun, who moved one win away from returning to the WNBA Finals.

Taj McWilliams-Franklin scored 24 points for the top-seeded Sun, who grabbed Game 1 of the Eastern Conference finals and host the next two games of the best-of-three series.

Catchings, Indiana's top scorer and rebounder and a WNBA MVP candidate, left the game with 13:48 remaining in the first half. She went to the floor and her head was fallen on by Connecticut's Brooke Wyckoff.

The WNBA Defensive Player of the Year, Catchings did not return until the second half. She was diagnosed with a mild concussion and clearly was not herself, finishing with 10 points on 2-of-11 shooting.

Without Catchings as a threat, the Fever struggled to stay with the Sun, who built a 45-40 lead behind 15 points from McWilliams-Franklin. Connecticut pushed the margin to 12 points early in the second half.

Indiana closed to 63-62 with 3:22 left on a 3-pointer by Kelly Miller, who scored 14 points. But the Fever went more than three minutes without a point as Tully Bevilaqua missed a 3-pointer and ran the baseline for a traveling violation.

With the shot clock running down, Katie Douglas banked in a 3-pointer from the left wing to give the Sun a 68-62 lead with 30 seconds left.

Nykesha Sales scored 14 points, Lindsay Whalen added 13 and Douglas nine for the Sun, who shot 48 percent (22-of-46) and limited the Fever to 38 percent (23-of-61).

Miller scored 14 points and Kelly Schumacher and Deanna Jackson added 12 each for Indiana.

WOMEN'S NATIONAL B						Confe	ence	Finals	Game	1#1					F	INAL	BOX
09/08/2005 Bankers Life F Officials: #8 Daryl Humph						Tina N	apier									ame:	
VISITOR: Connecticut S NO PLAYER		1-0) MIN	FG	FGA	3P	ЗРА	FT	FTA	OR	DR	тот	A	PF	ST	то		PTS
11 Taj McWilliams-Fran	F	32	7	14	- 1	-1	.9	9	0	2	2	1	4	112	1	0	24
12 Nykesha Sales	F	28	4	8	1	3	4	4	0	4	4	2	4	2	2	2	13
12 Margo Dydek	G	21	2	4	0	0	2	2	2 2	3	5	1	2	0	4	1	6
3 Lindsay Whalen		37	2	10	1	4	7	10	2	5	7	2	0	4	3	0	12
32 Katie Douglas	G	31	3	4	1	2	2	3	2	2	4	3	2	0	0	0	9
21 Brooke Wyckoff		18	Ü	Ü	Ď	0	1	2	0	3	3	0	2	1	1	0	1
15 Asjha Jones		16	3	4	0	0	0		3	2	5	2	3	0	0	1	6
10 Jamie Carey		14	1	2	0	1	0	0	0	0	0	0	0	0	0	0	2
34 Jennifer Derevjanik		3	0	0	Ū	0	Ū	0	0	0	0	2	1	0	0	0	C
14 Laura Summerton				s Decis													
					inn												
				3 - 13 - 1													
43 Le'Coe Willingham TOTALS		200	22	46	4	11	25	32	.9	21	30	13	18	5	11	4	
TOTALS	G 3 G 3 k k DNP n DNP		22	3 - 13 - 1	4	11 6.4%		32 8.1%	.9		30 REB: 7					4 2 (18	
TOTALS PERCENTAGES		200	22	46	4				9							W 100 M	
TOTALS PERCENTAGES HOME: INDIANA FEVER	l (0-1	200	22	46	4				9 OR		REB 7					2 (18	PTS)
TOTALS PERCENTAGES HOME: INDIANA FEVER NO PLAYER	l (0-1	200	22 FG	46 47.8%	4	6.4%	7	8.1%		TMF	REB 7	A	PF 3	TOT 1	0.1:	2 (18	PTS)
TOTALS PERCENTAGES HOME: INDIANA FEVER NO PLAYER 7 Jurgita Streimikyte	t (0-1	200) MN	22 FG	46 47.8% FGA	4 3P	6.4% 3PA	FT.	8.1% FTA	or	TMF	REB 7	A	PF 3 2	TOT T	O 1:	2 (18 BS	PTS)
TOTALS PERCENTAGES HOME: INDIANA FEVER NO PLAYER Jurgita Streimikyte 14 Tamika Catchings	t (0-1	200) MN 15	22 FG	46 47.8% FGA	3P	3PA 0	7 FT 0	8.1% FTA	OR 3	DR 1	TOT 4	Á	PF	ST 0	TO 1:	2 (18 BS	PTS) PTS
TOTALS PERCENTAGES HOME: INDIANA FEVER NO PLAYER Jurgita Streimikyte 4 Tamika Calchings 12 Natalie Williams	F C G	200) MIN 15 26 31 38	FG 2 2 3 5	46 47.8% FGA 7 11 8 7	3P 0	3 PA 0 2	FT 0 5 3 0	**************************************	OR 3 4	DR 1 4	TOT 4 8 5	A 0 2	PF 3 2 5 4	ST 0 2 1 1	TO 1	2 (18 BS 0 0 0	PTS) 4 10 9 14
TOTALS PERCENTAGES HOME: INDIANA FEVER NO PLAYER Jurgita Streimikyte La Tamika Catchings La Natalie Williams Kelly Miller	F C	200) MIN 15 26 31	22 FG 2 2 3	46 47.8% FGA 7 11 8	3P 0 1 0	3PA 0 2 0	FT 0 5 3	FTA 0 8 4	OR 3 4 3	DR 1 4 2	TOT 4 8 5	A 0 2 2	PF 3 2 5	ST 0 2 1	TO 1:	2 (18 BS 0 0	PTS) 4 10 9 14
TOTALS PERCENTAGES HOME: INDIANA FEVER MOE: INDIANA FEVER Jurgita Streimikyte Tamika Catchings Natialie Williams Kelly Milliams Kelly Milliams Tully Belivaqua	F C G	200) MIN 15 26 31 38	FG 2 2 3 5	46 47.8% FGA 7 11 8 7	3P 0 1 0 4	3PA 0 2 0 4	FT 0 5 3 0	**************************************	OR 3 4 3 0 1	DR 1 4 2	TOT 4 8 5	A 0 2 2 1	PF 3 2 5 4 3	ST 0 2 1 1	TO 1:	2 (18 BS 0 0 0	PTS 4 10 9 14
TOTALS PERCENTAGES HOME: INDIANA FEVER NO PLAYER Jurgita Streimikyte Tamika Catchings Natalie Williams Kelly Miller July Belivaqua	F C G	200) MN 15 26 31 38 38	FG 2 2 3 5 2	46 47.8% FGA 7 11 8 7	3P 0 1 0 4	3PA 0 2 0 4 4	FT 0 5 3 0 2	8.1% FTA 0 8 4 0 2	OR 3 4 3 0	DR 1 4 2 0 1 0	TOT 4 8 5 0 2	A 0 2 2 1 4 0	PF 3 2 5 4	ST 0 2 1 1 4	TO 1:	BS 0 0 0 0 0 0 0	PTS) 4 10 9 14 7
TOTALS PERCENTAGES HOME: INDIANA FEVER NO PLAYER 24 Tamika Catchings 12 Natalie Williams 3 Kelly Miller 14 Kelly Schumacher 5 Deanna Jackson	F C G	200) MIN 15 26 31 38 38 20	22 FG 2 2 3 5 2 6	46 47.8% FGA 7 11 8 7 9	3P 0 1 0 4 1	3PA 0 2 0 4 4	FT 0 5 3 0 2 0	*8.1% FTA 0 8 4 0 2 0	OR 3 4 3 0 1 3	DR 1 4 2 0 1	TOT 4 8 5 0 2 3	A 0 2 2 1 4	PF 3 2 5 4 3 2	ST 0 2 1 1 4 1	TO 1:	BS 0 0 0 0 0 1	PTS) 410 914 712
TOTALS PERCENTAGES HOME: INDIANA FEVER NO PLAYER Jungita Streimikyte Tamika Calchings La Natalie Williams Kelly Miller Tully Belivaqua Tully Belivaqua La Calchings La Natalie Williams Tully Belivaqua Tully Belivaqua Tully Schumacher Deanna Jackson Tan White	F C G G	200) MIN 15 26 31 38 38 20 28 4	FG 2 2 3 5 2 6 3 0	46 47.8% FGA 7 11 8 7 9 11 5	3P 0 1 0 4 1 0 0	3PA 0 2 0 4 4 0	FT 0 5 3 0 2 0 6	FTA 0 8 4 0 2 0 6	OR 3 4 3 0 1 3 0	DR 1 4 2 0 1 0 4	TOT 4 8 5 0 2 3 4	A 0 2 2 1 4 0 2	PF 3 2 5 4 3 2 5	ST 0 2 1 1 4 1 0	TO 1:	2 (18 BS 0 0 0 0 0 1	PTS) 4 10 9 14 7
TOTALS PERCENTAGES HOME: INDIANA FEVER NO PLAYER Jurgita Streimikyte Tamika Calchings La Natalie Williams Kelly Miller Tully Belivaqua Tully Belivaqua La Calchings La Natalie Williams Tully Belivaqua Tully Belivaqua Tully Schumacher Deanna Jackson Tan White	F F C G G	200) MIN 15 26 31 38 38 20 28 4 \P-(22 FG 2 2 3 5 2 6 3 0 Coach	46 47.8% FGA 7 11 8 7 9 11 5 3 3 's Decis	3P 0 1 0 4 1 0 0 ion	3PA 0 2 0 4 4 0	FT 0 5 3 0 2 0 6	FTA 0 8 4 0 2 0 6	OR 3 4 3 0 1 3 0	DR 1 4 2 0 1 0 4	TOT 4 8 5 0 2 3 4	A 0 2 2 1 4 0 2	PF 3 2 5 4 3 2 5	ST 0 2 1 1 4 1 0	TO 1:	2 (18 BS 0 0 0 0 0 1	PTS) 410 914 712
TOTALS PERCENTAGES HOME: INDIANA FEVER NO PLAYER 7 Jurgita Streimikyte 24 Tamika Catchings 12 Natalie Williams 3 Kelly Miller 41 Tully Belivaqua 11 Kelly Schumacher 5 Deanna Jackson 15 Tan White 22 Jenni Benningfield 14 Coretta Brown	F F C G G	200) MIN 15 26 31 38 38 20 28 4 \P-(22 FG 2 2 3 5 2 6 3 0 Coach	46 47.8% FGA 7 11 8 7 9 11 5 3 3	3P 0 1 0 4 1 0 0 ion	3PA 0 2 0 4 4 0	FT 0 5 3 0 2 0 6	FTA 0 8 4 0 2 0 6	OR 3 4 3 0 1 3 0	DR 1 4 2 0 1 0 4	TOT 4 8 5 0 2 3 4	A 0 2 2 1 4 0 2	PF 3 2 5 4 3 2 5	ST 0 2 1 1 4 1 0	TO 1:	2 (18 BS 0 0 0 0 0 1	PTS) 4 10 9 14 7
TOTALS PERCENTAGES HOME: INDIANA FEVER YOPLAYER Jurgita Streimikyte A Tamika Catchings IZ Natalie Williams Kelly Miller Holly Schumacher Deanna Jackson Tamika Catchings In Kelly Schumacher Deanna Jackson Tam White Jenni Benningfield Coratta Brown Sebony Hoffman	F F C G G	200) MIN 15 26 31 38 38 20 28 4 \P-(22 FG 2 2 3 5 5 2 6 3 0 0 Coach Coach 23	46 47.8% FGA 7 11 8 7 9 11 5 3 's Decis 's Decis 's Decis 's Decis	3P 0 1 0 4 1 0 0 ion	3PA 0 2 0 4 4 0	FT 0 5 3 0 2 0 6	FTA 0 8 4 0 2 0 6	OR 3 4 3 0 1 3 0	DR 1 4 2 0 1 0 4	TOT 4 8 5 0 2 3 4	A 0 2 2 1 4 0 2	PF 3 2 5 4 3 2 5	ST 0 2 1 1 4 1 0	TO 1:	2 (18 BS 0 0 0 0 0 1	PTS) 4 10 9 14 7 12 12
TOTALS PERCENTAGES HOME: INDIANA FEVER NO PLAYER Jurgita Streimikyte A Tamika Catchings Notable Williams Kelly Miller Miller Miller Kelly Schumacher Deanna Jackson Tamika Gentalie Jenni Benningfield Coratta Brown E Ebony Hoffman	F F C G G	200) MN 15 26 31 38 20 28 4 VP = (22 FG 2 2 3 5 5 2 6 3 0 0 Coach Coach 23	46 47.8% FGA 7 11 8 7 9 11 5 3 's Decis 's Decis 's Decis	3P 0 1 0 4 1 0 0 0 ion ion ion 6	3PA 0 2 0 4 4 0 0	7 FT 0 5 3 3 0 2 0 6 0 0	FTA 0 8 4 0 2 0 6 0	OR 3 4 3 0 1 3 0 0	DR 1 4 2 0 1 0 4 0 0	TOT 4 8 5 0 2 3 4 0	A 0 2 2 1 4 0 2 0	PF 3 2 5 4 3 2 5 0	ST 0 2 1 1 4 1 0 0	TO 1:	2 (18 0 0 0 0 0 1 0	PTS 4 10 9 14 7 12 12 0
TOTALS PERCENTAGES HOME: INDIANA FEVER NO PLAYER Jurgita Streimikyte Tamika Calchings La Natalie Williams Kelly Miller Tully Belivaqua Kelly Schumacher Deanna Jackson Tam White Jenni Benningfield Coretta Brown Sebony Hoffman TOTALS	F F C G G	200 MN 15 26 31 38 38 4 4 4 4 4 4 4 4 4 4 4 4 4	22 2 3 5 2 6 3 0 Coach Coach Coach 23	46 47.8% FGA 7 11 8 7 9 11 5 3 's Decis 's Decis 's Decis 's Decis 's Decis	3P 0 1 0 0 0 0 0 0 0 0 0 0 0 0 0 0 0 0 0	3PA 0 2 0 4 4 0 0	7 FT 0 5 3 3 0 2 0 6 0 0	8.1% FTA 0 8 4 0 2 0 6 0	OR 3 4 3 0 1 3 0 0	DR 1 4 2 0 1 0 4 0 0	TOT 4 8 5 0 2 3 4 0 0	A 0 2 2 1 4 0 2 0	PF 3 2 5 4 3 2 5 0	ST 0 2 1 1 4 1 0 0 0	TO 1:	BS 0 0 0 0 0 0 0 0 0 0 0 0 0 0 0 0 0 0 0	PTS 4 10 9 14 7 12 12 0
TOTALS PERCENTAGES HOME: INDIANA FEVER NO PLAYER Jurgita Streimikyte Tamika Catchings Matalie Williams Kelly Miller Hully Bellyaqua Kelly Schumacher Deanna Jackson Tamikie Jenni Benningfield Greatta Brown Sebony Hoffman	F F C G G	200) MN 15 26 31 38 20 28 4 VP = (22 FG 2 2 3 5 5 2 6 3 0 0 Coach Coach 23	46 47.8% FGA 7 11 8 7 9 11 5 3 's Decis 's Decis 's Decis 's Decis 's Decis	3P 0 1 0 4 1 0 0 0 ion ion ion 6	3PA 0 2 0 4 4 0 0	7 FT 0 5 3 3 0 2 0 6 0 0	8.1% FTA 0 8 4 0 2 0 6 0	OR 3 4 3 0 1 3 0 0	DR 1 4 2 0 1 0 4 0 0	TOT 4 8 5 0 2 3 4 0 0	A 0 2 2 1 4 0 2 0	PF 3 2 5 4 3 2 5 0	ST 0 2 1 1 4 1 0 0 0	TO 1:	BS 0 0 0 0 0 0 0 0 0 0 0 0 0 0 0 0 0 0 0	PTS 4 10 9 14 7 12 12 0

Times Tied: 0

Off. Possessions Sun 63, FEVER 62.

Def. Reb. Pct. Sun 600, FEVER 571

2005 Eastern Conference Finals Game 2 – Connecticut 77, Indiana 67 (ot)

UNCASVILLE, Conn. – Even their first overtime game of the season could not stop the Connecticut Sun from making a return trip to the WNBA Finals.

Margo Dydek scored four of her 12 points in the overtime as the Sun overcame a late collapse to post a 77-67 victory over the Indiana Fever en route to sweep of the Eastern Conference Finals.

Looking for their first WNBA title, the top-seeded Sun will have home-court advantage against either Sacramento or Houston.

In a tight contest throughout, the Sun grabbed a 60-56 lead with 1:31 left in regulation on two free throws by Lindsay Whalen. After Kelly Miller made 1-of-2 free throws Tamika Catchings followed a miss by Connecticut with a 3-pointer that tied it, 60-60, with 18 seconds left.

The Sun had a chance to end the game in regulation, but Game 1 star Taj McWilliams Franklin missed a layup as time expired.

In the overtime, Connecticut did not appear hesitant as Dydek buried a jumper from just inside the arc. Sales hit a 3-pointer and Dydek made a follow shot to highlight a 7-0 run that opened a 69-62 lead with 1:54 remaining.

Catchings followed with a layup, but the Sun made 8-of-12 free throws down the stretch to seal the win.

McWilliams-Franklin scored 15 points, Whalen had 14 and Asjha Jones chipped in 15 for Connecticut. An MVP candidate, Catchings bounced back from a miserable firs game that included a mild concussion, scoring 21 points and grabbing four steals.

nell,	#18 K	urt W	alker, #2	5 Bar	b Smith	f								e of G Itenda		
(0-2	2) MN	FG	FGA	3P	зРА	FT	FTA	OR	DR	тот	Α	PF				
FFCGG	22 44 43 44 41	2 8 8 2	5 18 15 12 7	0 1 0 1	0 2 1 3 4	0 4 1 3 0	0 4 3 4 0	2 1 7 0	3, 4, 4, 4, 2	5 5 11 4 2	0 5 0 4 2	3 6 4 5 4	1 4 2 2 2	1 3 0 2 4	0 1 0 0 0	2
D	NP - C	Coach	's Decis	ion	1 1 0	0 1 2	0 1 2	3 0	0 2 0	5 0	0 0	0 6	0 0	0 0	0 0	1
CLIA	225	26	72 36.1%	4	12 33.3%	11	14 8.6%	15	19 TM	34 REB: 8	12	29	TOT	10 TO:	11 (9	PTS
- 1	MN	FG	FGA	3P	3PA	FT	FTA	OR			A	PF	ST	то	- 7/7	PT
FFCGG	37 33 22 36 38	5 3 5 3 2	11 10 7 7 5	0 3 0 0 2	0 3 0 2 4	5 0 2 8 5	6 0 2 10 8	3 1 1 1	0 6 3 4	7 1 7 4 5	2 1 0 4 3	5 2 0 4	1 0 2	3 1 0 4 2	0 1 2 0 0	1 1
	16 25 9 7 1	060000	1 12 1 0 0	0 0 0 0	0 0 0 0	3 1 0 0 0	4 2 0 0 0	2 0 1 0 0 0	3 4 1 0 0	5 4 2 0 0	1 1 4 0 0 0	3 1 0 0 0	0 0 1 0 0 0	1 0 1 0 0	0 0 0 0 1	
_	225	24	54 44.4%	5	10	24	32 5.0%	10	25 TMR	.35 EB: 10	16	16	7	13 TO: 1	3 (15	PTS
							4.47									
	FFCGG DDDD	(O-2) MIN F 22 F 44 C 43 G 44 2 2 DNP - (DNP - (DNP - (DNP - (DNP - (DNP - (C 43) SUN (2-0) MIN F 37 F 33 C 22 G 36 G 36 G 36 G 37 G	N	O-2)	C -2 MIN	NIN FG FGA 3P 3PA	No. No.	Name	NIN FG FGA 3P 3PA FT FTA OR	No. Fig. Fig. Sept. Fig. Fig. Fig. Provided Prov	MIN FG FGA 3P 3PA FT FTA OR DR TOT	MIN	MIN FG FGA 3P 3PA FT FTA OR DR TOT A PF	MIN FG FGA SP SPA FT FTA OR DR TOT A PF ST	MIN FG FGA SP SPA FT FTA OR DR TOT A PF ST TO	MIN FG FGA SP SPA FT FTA OR DR TOT A PF ST TO BS

Fast Break Points: Sun 8, FEVER 2 Reb. Pct. Sun .514, FEVER .485

Off. Reb. Pct. Sun 429, FEVER 400

2006 WNBA Playoffs First Round Game 1 – Detroit 68, Indiana 56

INDIANAPOLIS – The Detroit Shock used a 13-0 run in the second half to break open what had been a close game before coming away with a 68-56 win over the Indiana Fever in Game 1 of the Eastern Conference Semifinals in Bankers Life Fieldhouse.

Tamika Catchings, who was honored as the league's Defensive Player of the Year prior to the game, led Indiana with 17 points, six rebounds and five assists. Tamika Whitmore had 12 points, while Ebony Hoffman contributed 10 points, three rebounds and a career-high three blocked shots for the Fever (0-1).

Deanna Nolan scored a game-high 18 points on 9-of-11 shooting for Detroit (1-0). Katie Smith finished with 17 points, including four 3's, to go along with seven rebounds and four assists.

The Fever scored seven unanswered points to cut what had been a double-digit Shock lead down to four points with 2:24 left in the fourth quarter. Catchings' step-back jumper made the score 58-54, Detroit. Moments later, Smith netted a 3-pointer from the top of the key to extend Detroit's lead to seven. The Shock led by as many as 12 down the stretch, which proved to be the final margin.

The officiating was tight early with ten fouls called in the game's opening four minutes. After falling behind midway through the first quarter, Detroit pulled in front on the strength of a 7-0 run. Nolan's jumper gave Detroit the lead, and pair of free throws from Smith then made the score 13-9

Detroit led by as many as seven in the second quarter. Indiana, though, kept pace with Detroit, tying the score at 28 following a 7-0 run. Whitmore's 3-pointer from the left wing tied the score for the first time since it was 13-all. A Nolan steal and fast-break lay-up with 13.2 left in the second gave the Shock a 30-28 edge at the half.

The Fever enjoyed its first lead since early in the first quarter on a 3-point play from Whitmore. Indiana moved in front 36-34. The lead changed hands eleven times in the third quarter. However, Detroit led 47-44 after three.

Detroit scored the first nine points of the fourth quarter to race to its largest lead of the game. A Nolan jumper gave the Shock a 56-44 lead with 6:10 left in regulation.

							ame #1						Time		INAL ame:	
	ap a ves	2 IVEG	idei i iic	io, muc	, Ello D	OWLO									noe: 7	
VISITOR: Detroit Shock NO PLAYER	(1-0) MIN	FG	FGA	3P	зРА	FT	FTA	OR	DR	тот	A	PF	ST	то	BS	PTS
32 Swin Cash	F11:11	- 1	4	0	0	0	0	0	3	3	1	-4	0	4	0	- 5
35 Cheryl Ford	F.26:48	4	10	0	0	3	4	4	6	10	0	5	4	2	0	1
00 Ruth Riley	C31:39	4	9	0	0	0	Õ	2	3	5	1	2	0	- 1	2	1
14 Deanna Nolan	G39:53	9	11	0	1	0	0	0	3	3	4	2	1	2	0	18
30 Katie Smith	G39:53	4	11	4	8	5	6	3	4	7	4	4	0	3	0	17
5 Elaine Powell	11:39	0	1	0	0	0	0	0	0.	0	2	2	0	0	0	- 0
11 Kedra Holland-Com	5:49	0	4	0	3	0	0	0	- 3	1	0	4	0	0	0	0
23 Plenette Pierson	15:29	2	5	0	0	3	4	3	5	5	1	3	0	2	1	.7
45 Kara Braxton	10:59	1	6	0	0	1	2	0	5		0	3	0		0	7
33 Angelina Williams	6:41	1	3	0	0	0	0	0	0	0	0	0	1	0	0	2
21 Jacqueline Batteast	DNP = 0	Coach	's Decis	sion												
TOTALS	200	26	64	4	12	12	16	12	30	42	13	26	3	14	3	63
PERCENTAGES		10	40.6%	3	3.3%	7	5.0%		TMI	REB: 9			TOT I	TO: 18	5 (12	PTS
HOME: INDIANA FEVER	(0-1)															
NO PLAYER	MN	FG	FGA	3P	3PA	FT	FTA	OR	DR	TOT	À	PF	ST	TO	BS	PTS
24 Tamika Catchings	F32:03	6	16	2	4	3	4	0	6	6	5	4	1	3	0	17
91 Tamika Whitmore	F35:13	4	15	1	3	3	3	-1	2	3	2	3	0	3	0	12
32 Ebony Hoffman	C30.09	5	7	0	Ũ	0	1	1	2	3	0	4	2	1	3	10
30 Anna DeForge	G32:43	3	10	1	4	0	0	0	2	2	0	3	1	0	0	7
41 Tully Bevilaqua	G33:33	1	6	0	1	2	2	0	.5	5	0	3	0	0	0	2
Olympia Scott	8:27	1.1	4	0	1	0	0	0	0	0	0	1	0	0	0	2
22 La Tangela Atkinson	15:12	1	3	0	0	2	4	6	.5	31	4	0	0	4	1	2
15 Tan White	11 16	0	3	0	2	0	0	0	1	- 1	1	1	0	- 1	0	.0
23 Charlotte Smith	1:24	0	0	0	0	0	0	0	0	0	0	0	0	0	0	0
13 Linda Fröhlich	DNP = 0															
3 K.B. Sharp	DNP - X	25. 34.		sion												
TOTALS	200	21	64	4	15	10	14	8	23	31	.9	19	4	.9	4	56
PERCENTAGES			32.8%	2	26.7%	7	1 4%		TMI	REB: 7			TOT 1	O. 1:	2 (14	PTS)
SCORE BY PERIODS	1	2	3	4	FIN	VAL										
Shock	18	12	17	21	100	63										
FEVER	14	14	16	12		56										

2006 WNBA Playoffs First Round Game 2 – Detroit 98, Indiana 83

DETROIT - Tamika Whitmore scored a WNBA playoff-record 41 points as the Indiana Fever attempted to even its first-round playoff series with the Detroit Shock. Whitmore's career night, though, would come in a losing effort as the host Shock bested the Fever 98-83 in the Palace of Auburn Hills.

With the win, Detroit swept Indiana in the best-of-three series and advanced to the Eastern Conference Finals. Detroit's 98 points was its highest postseason output in franchise history.

Whitmore's 41 points came on 15-of-25 shooting and 10-of-10 from the free throw line. She tied a playoff record with the most free throws without a miss, and her 25 second-half points were also a playoffs record.

Tamika Catchings finished with 11 points and six rebounds for Indiana. Catchings suffered what was called a mild concussion after hitting her head on the floor while fighting for a lose ball midway through the third quarter. She did return, however was not able to help her team erase a double-digit fourth quarter deficit.

Cheryl Ford paced Detroit with 23 points and 10 rebounds. Swin Cash added 17 points, nine rebounds and eight assists, while Plenette Pierson netted 20 off Detroit's bench

Detroit outscored Indiana 18-6 in first four minutes of the fourth quarter before racing out to an 81-70 lead. The Shock led by as many as 17 late in regulation before coming away with its third consecutive win over Indiana.

After trailing for much of the first half, Detroit took its first lead of the game midway through the second quarter. A Kara Braxton lay-up made the score 25-24, Detroit. The Shock would go on a 7-2 run in the closing minutes of the second before leading 38-34 at the half.

Whitmore kept Indiana close, scoring 16 points in a first half that saw neither team lead by more than six points.

Following a Catchings bank-shot that regained the lead for the Fever, Detroit went on a 10-3 run to pull in front 57-52. The Fever responded with a run of its own, outscoring the Shock 9-1 to lead by three late in the third quarter. Indiana led 64-63 heading in the fourth quarter.

WOMEN'S NATIONAL B 08/19/2006 Palace of Aut				AHON		ffs G	ame #2			ć)FFIC	JAL	SCOF	RER'S F	INAL	
Officials: #4 Sue Blauch,				Jeff S	mith									e of G tenda		
VISITOR: Indiana Fever NO PLAYER	(0-2) MIN	FG	FGA	3P	зРА.	FT	FTA	OR	DR	тот	Α	PF	ST	то	BS	PTS
24 Tamika Catchings	F29:49	4	15	2	4	- 1	2	2	4	6	2	4	1	3	-1	11
91 Tamika Whitmore	F 33:50	15	25	1	4	10	10	3	7	10	Ô	6	1	7	Ů.	41
32 Ebony Hoffman	022:01	1	2	0	0	0	4	4	2	3	4	6	1	2	4	2
41 Tully Bevilaqua	G28:22	1	4	- 1	2	2	4	0	1	1	2	4	1	0	0	5
30 Anna DeForge	G31:00	2	5	4	4	0	0	.4	1	5	3	4	0	0	0	5
Ölympia Scott	17:59	4	5	0	0	0	0	3	2	5	Ď	4	1	3	Û	8
22 La'Tangela Atkinson		1	6	Ô.	0	0	0	4	2	6	2	2	1	1	1	2
15 Tan White	23:26	4	7	1	2	0	1	Ō	2	2	1	5	0	3	0	9
13 Linda Fröhlich	DNP-0	Coach	s Decis	ion												
3 K.B. Shamp	DNP-0	Coach	's Decis	ion												
23 Charlotte Smith	DNP-	Coach	's Decis	ion												
TOTALS	200	32	69	6	16	13	21	17	21	38	11	35	6	19	3	83
PERCENTAGES			46.4%	1	7.5%	6	1.9%		TMI	REB: 9	10		TOT	10: 20	0 (19	PTS)
	K (2 M)		46.4%	4	37.5%	6	31.9%		TMI	REB: 9			TOT	FO: 20	0 (19	PTS)
PERCENTAGES HOME: DETROIT SHOC NO PLAYER	K (2-0) MIN	FG	46.4% FGA	3P	37.5%		1.9% FTA	OR		REB: 9	A	PF	ST	TO: 21		PTS)
HOME: DETROIT SHOC			55.0				FTA		DR		A				BS	
HOME: DETROIT SHOC NO PLAYER 32 Swin Cash	MN F37:05	FG	FGA	3P	ЗРА	FŤ	FTA	-1	DR 8	TOT		PF	ST 1	TO		PTS
HOME: DETROIT SHOC NO PLAYER 32 Swin Cash 35 Cheryl Ford	MN	FG 5	FGA	3P	3PA	FT	FTA	1 5	DR	TOT 9 10	A	PF	ST	то	BS 2	PTS 17 23
HOME: DETROIT SHOC NO PLAYER 32 Swin Cash	F37:05 F26:52	FG 5 10	FGA 11 15	3P	3PA 0 0 0	FT 7 3	FTA 12 5	-1	DR 8 5	TOT	A 8	PF 1 5	ST 1	TO	BS	PTS
HOME: DETROIT SHOC NO PLAYER 32 Swin Cash 35 Cheryl Ford 00 Ruth Riley	F 37:05 F 26:52 G 24:44	FG 5 10 5	FGA 11 15 8	3P 0 0	3PA 0 0	FT 7 3 0	FTA 12 5 0	1 5 2	DR 8 5 1	9 10 3	8 1	PF 1 5 3	ST 1 0 2	TO 0 2 4	BS	PTS 17 23 10
HOME: DETROIT SHOC NO PLAYER 32 Swin Cash 35 Cheryl Ford 00 Ruth Riley 30 Katie Smith 14 Deanna Notan	F37.05 F26:52 C24.44 G40.00 G39:30	FG 5 10 5 3 4	FGA 11 15 8 7 12	3P 0 0 0 1	3PA 0 0 0 3 3	FT 7 3 0 3 5	FTA 12 5 0 4 6	1 5 2 2 1	DR 8 5 1 0 3	9 10 3 2 4	8 1 1 4 6	PF 1 5 3 3 1	\$T 1 0 2 0 3	TO 0 2 4 0 2	BS 2 0 0 0 0 0	PTS 17 23 10 10 14
HOME: DETROIT SHOC NO PLAYER 32 Swin Cash 35 Cheryl Ford 00 Kuth Riley 30 Katie Smith 14 Deanna Nolan 23 Plenette Pierson	F37.05 F26.52 C24.44 G40.00 G39.30 21.18	FG 5 10 5 3 4 6	FGA 11 15 8 7	3P 0 0 0 1	3PA 0 0 0 3 3	FT 7 3 0 3 5 8	FTA 12 5 0 4 6 13	1 5 2 2 1 3	DR 8 5 1 0 3 1	9 10 3 2 4 4	8 1 1 4 6 3	PF 1 5 3 3 1 5	\$T 1 0 2 0 3	TO 0 2 4 0 2 0	BS 2 0 0 0 0 0 1	PTS 17 23 10 10 14 20
HOME: DETROIT SHOC NO PLAYER 32 Swim Cash 35 Chenyl Ford 00 Ruth Riley 30 Katie Smith 14 Deanna Nolan 23 Plenette Pierson 45 Kara Braxton	F37.05 F26:52 C24.44 G40.00 G39:30	FG 5 10 5 3 4	FGA 11 15 8 7 12 11	3P 0 0 0 1	3PA 0 0 0 3 3	FT 7 3 0 3 5	FTA 12 5 0 4 6	1 5 2 2 1	DR 8 5 1 0 3	9 10 3 2 4	8 1 1 4 6	PF 1 5 3 3 1	\$T 1 0 2 0 3	TO 0 2 4 0 2	BS 2 0 0 0 0 0	PTS 17 23 10 10 14 20
HOME: DETROIT SHOC NO PLAYER 32 Swin Cash 35 Cheryl Ford 00 Ruth Riley 30 Katie Smith 14 Deanna Notan 23 Plenette Pierson 45 Kara Braxton 21 Jacqueline Batteast	F37:05 F26:52 C24:44 G40:00 G39:30 21:18 8:56	FG 5 10 5 3 4 6 2	FGA 11 15 8 7 12 11 4	3P 0 0 1 1	3PA 0 0 0 3 3 0 0	FT 7 3 0 3 5 8 0	FTA 12 5 0 4 6 13 0	1 5 2 2 1 3 0	DR 8 5 1 0 3 1 2	9 10 3 2 4 4 2	8 1 1 4 6 3	PF 1 5 3 3 1 5 1	\$T 1 0 2 0 3 1 0	TO 0 2 4 0 2 0 2	BS 2 0 0 0 0 0 1 1	PTS 17 23 10 10 14 20 4
HOME: DETROIT SHOC NO PLAYER 32 Swim Cash 35 Chenyl Ford 00 Ruth Riley 30 Katie Smith 14 Deanna Nolan 23 Plenette Pierson 45 Kara Braxton	F37:05 F26:52 C24:44 G40:00 G39:30 21:18 8:56 0:48	FG 5 10 5 3 4 6 2 0 0	FGA 11 15 8 7 12 11 4 0 0	3P 0 0 1 1 0 0	3PA 0 0 0 3 3 0 0 0	73 0 3 5 8 0 0	FTA 12 5 0 4 6 13 0 0	1 5 2 2 1 3 0	DR 8 5 1 0 3 1 2 0	TOT 9 10 3 2 4 4 2 0	8 1 1 4 6 3 1 0	PF 1 5 3 3 1 5 1 0	\$T 1 0 2 0 3 1 0	TO 0 2 4 0 2 0 2 0	BS 2 0 0 0 0 1 1 0	PTS 17 23 10 10 14 20 4
HOME: DETROIT SHOC NO PLAYER 32 Swin Cash 35 Cheryl Ford 90 Swith Riley 30 Katie Smith 14 Deanna Notan 23 Plenette Pierson 45 Kara Braxton 21 Jacqueline Batleast 11 Kedra Holland-Com	F 37 05 F 26 52 G 24 44 G 40 00 G 39 30 21 18 8 56 0 48 0 48	FG 5 10 5 3 4 6 2 0 0 Coach	FGA 11 15 8 7 12 11 4 0 0 0 is Decis	3P 0 0 1 1 0 0 0 0 0	3PA 0 0 0 3 3 0 0 0	73 0 3 5 8 0 0	FTA 12 5 0 4 6 13 0 0	1 5 2 2 1 3 0	DR 8 5 1 0 3 1 2 0	TOT 9 10 3 2 4 4 2 0	8 1 1 4 6 3 1 0	PF 1 5 3 3 1 5 1 0	\$T 1 0 2 0 3 1 0	TO 0 2 4 0 2 0 2 0	BS 2 0 0 0 0 1 1 0	PTS 17 23 10 10 14 20 4 0
HOME: DETROIT SHOC NO PLAYER 32 Swim Cash 35 Chenyl Ford 00 Ruth Riley 30 Katie Smith 14 Deanna Nolan 23 Plenette Pierson 45 Kara Braxton 21 Jacqueline Batteast 11 Kadra Holland-Com 5 Elaine Powell	F 37 05 F 26 52 G 24 44 G 40 00 G 39 30 21 18 8 56 0 48 DNP - (FG 5 10 5 3 4 6 2 0 0 Coach	FGA 11 15 8 7 12 11 4 0 0 0 is Decis	3P 0 0 1 1 0 0 0 0 0	3PA 0 0 0 3 3 0 0 0	73 0 3 5 8 0 0	FTA 12 5 0 4 6 13 0 0	1 5 2 2 1 3 0	DR 8 5 1 0 3 1 2 0	TOT 9 10 3 2 4 4 2 0	8 1 1 4 6 3 1 0	PF 1 5 3 3 1 5 1 0	\$T 1 0 2 0 3 1 0	TO 0 2 4 0 2 0 2 0	BS 2 0 0 0 0 1 1 0	PTS 17 23 10 10 14 20 4 0
HOME: DETROIT SHOC NO PLAYER 32 Swin Cash 35 Cheryl Ford 00 Ruth Riley 30 Katie Smith 14 Deanna Nolan 23 Plenette Pierson 45 Kara Braxton 21 Jacqueline Batteast 11 Kadra Holland-Com 5 Elaine Powell 33 Angelina Williams	F37:05 F26:52 C24:44 G40:00 G39:30 21:18 8:56 0:48 0:48 DNP = 0	5 10 5 3 4 6 2 0 0 Coach Coach 35	11 15 8 7 12 11 4 0 0 (s Decis S Decis S Decis S	3P 0 0 1 1 0 0 0 0 0 0 0 0 0	3PA 0 0 0 3 3 0 0 0 0 0 0	FT 7 3 0 3 5 8 0 0 0 0	FTA 12 5 0 4 6 13 0 0 0	1 5 2 1 3 0 0	DR 8 5 1 0 3 1 2 0 0	TOT 9 10 3 2 4 4 2 0 0 0	8 1 1 4 6 3 1 0 0	PF 1 5 3 3 1 5 1 0 0	ST 1 0 2 0 3 1 0 0 0	TO 0 2 4 0 2 0 0 0	BS 2 0 0 0 0 0 1 1 0 0 0	PTS 17 23 10 10 14 20 4 0 0
HOME: DETROIT SHOC NO PLAYER 32 Swin Cash 35 Cheryl Ford 00 Ruth Riley 30 Katie Smith 14 Deanna Notan 23 Plenette Pierson 45 Kara Braxton 21 Jacqueline Batteast 11 Kedra Holland-Com 5 Elaine Powell 33 Angelina Williams TOTALS PERCENTAGES	MN F 37.05 F 26.52 C 24.44 G 40.00 G 39.30 21.18 8.56 0.48 DNP - (DNP - 0	FG 5 10 5 3 4 6 2 0 0 Coach Coach 35 3	FGA 11 15 8 7 12 11 4 0 0 0 is Decis 68 51.5%	3P 0 0 0 0 1 1 1 0 0 0 0 0 0 0 0 0 0 0 0	3PA 0 0 0 3 3 0 0 0 0	FT 7 3 0 3 3 5 8 0 0 0 0	FTA 12 5 0 4 6 13 0 0 0	1 5 2 1 3 0 0	DR 8 5 1 0 3 1 2 0 0	TOT 9 10 3 2 4 4 2 0 0 0	8 1 1 4 6 3 1 0 0	PF 1 5 3 3 1 5 1 0 0	ST 1 0 2 0 3 1 0 0 0	TO 0 2 4 0 2 0 2 0 0	BS 2 0 0 0 0 0 1 1 0 0 0	PTS 17 23 10 10 14 20 4 0 0
HOME: DETROIT SHOC NO PLAYER 32 Swin Cash 35 Cheryl Ford 00 Ruth Riley 30 Katie Smith 14 Deanna Notan 23 Plenette Pierson 45 Kara Braxton 21 Jacqueline Batteast 11 Kedra Holland-Com 5 Elaine Powell 33 Angelina Williams:	F37:05 F26:52 C24:44 G40:00 G39:30 21:18 8:56 0:48 0:48 DNP = 0	5 10 5 3 4 6 2 0 0 Coach Coach 35	FGA 11 15 8 7 12 11 4 0 0 (s Decis % Decis	3P 0 0 1 1 0 0 0 0 0 0 0 0 0	3PA 0 0 0 3 3 0 0 0 0	FT 7 3 0 3 5 8 0 0 0 0	FTA 12 5 0 4 6 13 0 0 0	1 5 2 1 3 0 0	DR 8 5 1 0 3 1 2 0 0	TOT 9 10 3 2 4 4 2 0 0 0	8 1 1 4 6 3 1 0 0	PF 1 5 3 3 1 5 1 0 0	ST 1 0 2 0 3 1 0 0 0	TO 0 2 4 0 2 0 2 0 0 0 0 0 0 0 0 0 0 0 0 0	BS 2 0 0 0 0 0 1 1 0 0 0	PTS 17 23 10 10 14 20 4 0 0

Biggest Lead: Fever 6, SHOCK 17

Lead Changes 13 Times Tied: 4

SHOCK (2): Plenette Pierson 6:23 3rd: Buth Biley 0:38 8 3rd.

MEMO: Tamika Whitmore sets WNBA single-game playoff points record

MEMO: Shock records franchise high and WNBA's 3rd highest single-game playoff scoring total

Points in the Paint: Fever 28, SHOCK 56

Fast Break Points: Fever 0, SHOCK 11

Second Chance Points: Fever 10, SHOCK 16

2007 WNBA Playoffs First Round Game 1 – Connecticut 93, Indiana 88 (3OT)

UNCASVILLE, Conn. (AP) -- Nykesha Sales scored 25 points to lead the Connecticut Sun to a 93-88 triple-overtime victory against the Indiana Fever in the first triple-overtime playoff game in WNBA history. The Sun took a 1-0 series lead in the best-of-three first-round playoff series.

Anna DeForge had a season-high 31 points for the Fever, while Tamika Whitmore added 24. Tamika Catchings, playing in her first game since tearing a muscle in her foot on July 20, had 14 points and 20 rebounds.

Asjha Jones, who missed the final three games of the season with an ankle sprain, returned to give the Sun 20 points and 10 rebounds.

The Sun held Indiana scoreless in the final 2 1/2 minutes of the third overtime. Jones scored the first basket of the period for Connecticut, but Whitmore answered with seven straight points to give Indiana an 88-83 lead. Those would be the Fever's final points of the game.

Sales hit a pair of free throws, followed by layups by Lindsay Whalen and Kristen Rasmussen to put the Sun up 89-88.

The Fever appeared to have a chance to retake the lead, but Whitmore turned the ball over with 43.6 seconds left.

Whalen hit a three-point basket and two free throws for the Sun to start the second overtime. Connecticut was held to just a single point the rest of the period, Catchings had four of the Fever's six points in the second overtime, including a pair of free throws with 3.8 seconds left.

With 10 seconds left in the first overtime, Anna DeForge hit her second 3-pointer of the period to send it into double overtime. DeForge's three with 1:19 left in regulation tied the game at 63 and kept Indiana's hopes alive. It capped a rally that erased a 17-point Connecticut lead late in the third quarter.

Jones hit a lay-up and Sales went 1-of-2 at the line to give the Sun a 66-63 lead, but a three by Whitmore with 20.6 seconds left sent the game into overtime.

officials: #6 Bonita Spend (ISITOR: Indiana Fever		yl Hu	mphrey	,#39 l	vichae	Price								e of G tenda		
IO PLAYER	MN	FG	FGA	3P	ЗРА	FT	FTA	OR	DR	TOT	A	PF	ST	TO	BS	PTS
Anna DeForge	F 46:26	12	22	4	- 11	3	3	1	2	3	2	5	-1	4	0	31
4 Tamika Catchings	F 46:40	5	17	0	3	4	4	2	18	20	7	2	3	3	1	14
Tammy Sutton-Brown	C 14:19	1	4	0	.0	1	2	0	3	3	1	1	0	3	0	3
 Tully Bevilaqua 	G 46:36	4	7	0	0	2	2	2	2	4	2	6	1	0	0	10
5 Tan White	G 19:28	0	f	0	0	0	0	1	1	2	2	1	1	4	1	0
5 Sheri Sam	26:59	2	7	Ö	0	Ō	0	1	1	2	1	4	1.	1	0	4
1 Tamika Whitmore	45:24	9	24	3	4	3	3	3	11	14	2	5	1	6	0	24
K.B. Sharp	8:24	0	2	0	0	0	0	0	1	1	0	0	0	0	0	0
3 Alison Bales	4:40	0	0	0	0	0	0	O	Ö	0	0	0	0	Ö	0	0
2 Ebony Hoffman	16:04	1	4	0	2	0	0	1	2	3	1	1	0	2	0	2
Ann Strother	DNP-	Coach	's Decis	sion												
OTALS	275	34	88	7	20	13	14	-11.	41	52	18	25	- 8	23:	2	88
ERCENTAGES			38.6%	×	35.0%	13	92.9%		TMI	REB S)	-	TOT I	0. 2	3 (17	PTS)
OUT. COMMENTALISM	num a ov															
OME: CONNECTICUT S O PLAYER	MN	FG	FGA	201	ЗРА	FT	200	OR	4-1-1	тот	A	PF	ST	то		PTS
5 Asjha Jones	F 47:21	9	22	1	1	- 1	1	3	7	10	5	3	0.	0	1	20
2 Nykesha Sales	F 47:08	8	17	3	6	6	8	0	5	5	4	2	1.	4	0	25
2 Margo Dydek	C35:52	5	12	1	2	0	0	3	8	11	1	2	0	2	3	11
3 Lindsay Whalen	G 47:31	4	14	1	-4	4	4	1	6	7	10	3	0	3	0	13
2 Katie Douglas	G 47:44	4	21	2	12	4	4	4	4	8	4	3	8	5	0	14
2 Kristen Rasmussen	22:54	4	6	Ü	1	Ō	Ō	0	3	3	2	2	1	0	1	8
Evanthia Maltsi	12:35	0	2	0	2	0	0	O.	2	2	0	1	0	Ö	1	0
0 Jamie Carey	10:02	0	.0	0	0	0	0	0	1	1	1	0	0	0	0	0
3 Le Coe Willingham	3:53	1	- 1	0	0	0	0	0	1	1	0	0	0	0	0	2
1 Ericka deSouza	DNP-0	Coach	's Decis	sion												
4 Megan Mahoney	DNP - 0	Coach	's Decis	sion												
OTALS	275	35	95	8	28	15	17	11	37	48	27	16	10	14	6	93
ERCENTAGES:		100	36.8%	2	28.6%		88.2%		TM	REB 8	3		TOT	0: 13	5 (12	PTS)
CORE BY PERIODS	1	2	3	4	10T	201	30T	FINAL								
ever	7	18	17	24	9	6	7	88								
UN	12	20	22	12	9	6	12	93								
				100	9		14	QC.								
nactive: Fever-Terry, Sur	r-Chamber	rs, Ha	inston													
oints in the Paint: Fever	32, SUN	40					Bigge	st Lead	Fe	/er 5, 8	UN 1	7				
econd Chance Points: F								Change Tied: 6		0.						
ast Break Points: Fever /EMO: DeForge-Career			iah /31	1												

2007 WNBA Playoffs First Round Game 2 – Indiana 78, Connecticut, 59

INDIANAPOLIS (AP) -- Anna DeForge scored 26 points to help the Indiana Fever defeat the Connecticut Sun 78-59 Saturday and tie their first-round playoff series at one game apiece.

It was Indiana's first win against the Sun in six tries this season. The Fever will host the decisive Game 3 on Monday night.

Tamika Catchings added 15 points and 13 rebounds for the Fever in her second game back from a left foot injury that sidelined her for 13 games. Her double-double followed a 14-point, 20-rebound effort in Thursday's 93-88 triple-overtime loss.

Tamika Whitmore added 12 points for the Fever.

Katie Douglas, Connecticut's leading scorer during the regular season, led the Sur with 11 points. She is shooting 9-for-33 from the field in the series. Nykesha Sales was held to five points after scoring 25 on Thursday.

Indiana held Connecticut to 37 percent shooting. The Fever shot 46 percent and scored 21 points off turnovers.

Indiana's starters outscored Connecticut's 58-34. It was just the fourth playoff win ir Fever history, and it ended a five-game postseason losing streak.

DeForge has been at her best against the Sun. She scored a career-high 31 points in Thursday's loss. She scored 29 points in a regular-season loss to the Sun on Aug. 15.

Indiana fell behind 11-9 early, but went on a 14-2 run to take a 23-13 lead at the end o the first quarter. The Fever never led by fewer than eight points the rest of the way.

Indiana led 40-21 at halftime. The Fever held the Sun to 31 percent shooting and forced 14 turnovers before the break.

DeForge scored 11 points in the third quarter to help the Fever take a 61-38 lead into the fourth quarter.

Officials: #10 Bob Tramm			anapolis Ilbeyan,		amero	n Inou	ye							e of G tenda		
/ISITOR: Connecticut S NO PLAYER	iun (1-1) MIN	FG	FGA	3P	зРА	FT	FTA	OR	DR	TOT	A	PF	ST	то	BS	PT
5 Asjha Jones 12 Nykesha Sales 12 Margo Dydek 13 Lindsay Whalen 12 Katie Douglas	F25:25 F21:42 C24:17 G22:31 G23:02	3 2 3 1 5	4 8 7 9 12	0 0 0 1	0 1 0 4 4	0 1 0 4 0	0 2 2 4 0	3 1 0 0	2 5 4 1	5 6 5 4 1	0 1 0 2 1	3 0 1 2	0 0 0 1	3 2 1 4 3	0 0 3 0	
52 Kristeri Rasmussen 14 Ericka deSouza 15 Evarithia Maltsi 16 Jamie Carey 15 Le'Coe Willingham 14 Megan Mahoney 16 TALS	15 19 6:39 17:26 22:01 11:01 10:37	2 0 0 1 3 3	4 1 4 5 4 4 4	0 0 0 1 1 0 3	1 0 4 4 1 1 20	0 0 2 2 1	0 0 3 2 2	0 0 0 0 2 2	1 0 2 0 3 1	1 0 2 0 5 3	0 1 1 4 0 0	3 0 2 0 0 2	0 0 1 1 0 1	0 0 3 0 2 0	0 0 2 0 0 0	
PERCENTAGES		3	37.1%		5.0%	6	67%		TMR	EB; 10			TOT	ro: 1	8 (21	PT
HOME: INDIANA FEVER NO PLAYER 24 Tamika Calchings 55 Sheri Sam 5 Tammy Sutton-Brown 60 Anna DeForge 11 Tully Bewilaqua	MN F26:37 F29:18	FG 6 3 1 8 3	FGA 14 5 8 11 7	3P 0 0 2 3	3PA 2 0 0 3 6	FT 3 0 0 8 0	FTA 3 0 2 8 0	OR 2 2 0 1 0	DR 11 1 6 1	TOT 13 3 1 7	A 2 1 0 1 3	PF 3 3 0 1 2	ST 2 1 0 3 2	TO 2 1 0 0 2	BS 0 0 1 0 0 0	PT
31 Tamika Whitmore 15 Tan White 3 K.B. Sharp 82 Ebony Hoffman 13 Alison Bales 7 Ann Strother	24:48 19:42 14:16 8:45 2:41 2:41	5 1 0 3 0 0	9 2 4 3 0 2	0 0 0 0 0	3 0 1 0 0	0 0 0 0	0 0 0 0	0 0 1 0 0	5 3 0 1 0 0	5 3 0 2 0	4 4 2 0 0	1 5 1 0 0	0 1 0 0 0 1	6 2 0 0 0	0 0 0 0 0	
FOTALS PERCENTAGES	200	30	65 46.2%	7	16 13.8%	11	13 34.6%	6	29 TM	35 REB: 4	18	-17	10 TOT :	13 [O: 1	2 5 (10	PTS
SCORE BY PERIODS Sun TEVER nactive: Sun-Chambers, I	1 13 23	2 8	3 17 21	4 21 17		MAL 59 78										

2007 WNBA Playoffs First Round Game 3 – Indiana 93, Connecticut 88 (OT)

INDIANAPOLIS - Tamika Catchings had 30 points and 13 rebounds, and the Indiana Fever made the biggest comeback in WNBA playoff history to defeat the Connecticut Sun 93-88 in overtime and advance to the Eastern Conference finals.

The Fever overcame a 39-17, second-quarter deficit to win the series 2-1. The previous biggest deficit overcome was 21 points, by Minnesota in a 74-72 win on Aug. 28, 2003, against Los Angeles.

Katie Douglas led Connecticut with 27 points and Lindsay Whalen and Asjha Jones both added 21. The Sun won their first five games against the Fever this season, but lost the two that mattered most.

In overtime, Catchings hit a 3-pointer with 31 seconds left to give the Fever an 89-86 lead. Douglas missed a 3-pointer, and Indiana rebounded with 15.1 seconds left.

Tamika Whitmore made the first of two free throws with 14.4 seconds left to bump Indiana's lead to 90-86. Nykesha Sales scored on a layup with 5 seconds left to cut the Fever's lead to 90-88.

Catchings was fouled on a dead ball and made the one shot. Catchings was fouled again on the subsequent inbounds pass. She made both free throws with four seconds left to seal the win for Indiana.

Connecticut led 64-48 in the fourth quarter when an 11-0 run by the Fever cut the deficit to 64-59 with 6:40 to go. Sheri Sam had five points in the run.

Indiana chopped the lead to 66-64 on a 3-pointer by Whitmore with 3:05 left, then took the lead on a 3-point play by Whitmore with 2:30 to go.

Indiana took a 73-72 lead on two free throws by Catchings with 45.5 seconds left. Connecticut took possession, but Indiana tipped the ball out of bounds with 8 seconds left on the shot clock. Whalen shot an airball on a fadeaway mid-range jumper with the shot clock winding down, and Indiana rebounded with 21.5 seconds to go.

Catchings made two free throws with 20.3 seconds left to give Indiana a 75-72 lead. Douglas missed a 3-pointer, but Connecticut got the loose ball, and Sales made a 3-pointer to tie the game at 75.

Douglas fouled Catchings as she brought the ball upcourt, and Catchings made two free throws with 5.8 seconds left to give the Fever a 77-75 lead. Connecticut quickly moved the ball downcourt, and Douglas redeemed herself with a layup with 1.5 seconds left that forced overtime.

08/27/2007 Bankers Life I Officials: #4 Sue Blauch,						illa G	ame #3						Time		inaL ame:	
		гчирго	7 10 10		211101										nde: 6	
VISITOR: Connecticut S NO PLAYER	Sun (1-2) MIN	FG	FGA	3P	зРА	FT	FTA	OR	DR	тот	A	PF	ST	TO	BS	PTS
15 Asjha Jones	F 43:37	10	18	0	0	1	2	1	8	9	5	5	3	2	- 1	21
42 Nykesha Sales	F35:05	3	6	1	2	0	0	0	4	4	1	- 5	0	-1	0	7
12 Margo Dydek	C 19:59	2	6	0	0	0	0	0	3	3	1	2	0	0	2	4
13 Lindsay Whalen	G39:37	9	20	2	5	1	2	- 4	9	10	3	4	1	4	0	21
32 Katie Douglas	G 43:19	9	19	5	12	4	5	2	5	7	5	2	1	7	0	27
10 Jamie Carey	15:06	1	2	1	2	0	0	0	0	1	1	4	1	Ô	A:	0
43 Le'Coe Willingham	25:46	2	3	0	0	1	4	3	1	4	2	5	0	1	1	5
9 Evanthia Maltsi	2:29	0	0	0.	0	0	-0	0	0	0	0	0	0	0	0	0
34 Megan Mahoney	0:03	0	0	0	0	0	0	0	0	0	0	1	0	0	0	0
41 Ericka deSouza	DNP = 0	Coach	's Decis	ion												
52 Kristen Rasmussen	DNP = 0	Coach	's Decis	ion												
TOTALS	225	36	74	9	21	7	10	7	.31	38	21	25	5	16	4	88
PERCENTAGES	- 22		48.6%	2	12.9%	7	0.0%		TM	REB: 9	1	1	TOT 1	0: 1	7 (30)	PTS)
COLE MINIAMA CENTER																
HOME: INDIANA FEVER NO PLAYER	MN	FG	FGA	3P	зРА	FT	FTA	OR	DR	TOT	A	PF	ST	то	BS	PTS
24 Tamika Catchings	F 42:49	6	13	2	2	16	17	4	9	13	6	2	0	2	-1	30
55 Sheri Sam	F33:11	6	7	2	2	0	0	4	3	7	3	5	1	3	0	14
3 Tammy Sutton-Brown	C 12:55	1	5	0	0	2	2	- 4	2	3	0	1	0	1	1	4
30 Anna DeForge	G41-48	8	16	1	2	4	1	1	3	4	2	4	2	1	0	18
41 Tully Bevilagua	G 42:41	1	7	1	6	0	0	0	2	2	5	1	3	- 1	0	3
91 Tamika Whitmore	34:16	9	22	4	7	2	3	0	.5	5	4	5	0	2	0	24
15 Tan White	15:01	0	3	0	4	0	0	1	1	2	4	1	3	2	1	0
3 K.B. Sharp	2:19	0	0	0	0	0	0	0	0	0	0	0	0	0	0	0
43 Alison Bales	DNP = 0	Coach	's Decis	ion		-							-			
7 Ann Strother	DNP-0	Coach	's Decis	ion												
35 Kasha Terry	DNP-	Coach	's Decis	ion												
TOTALS	225	31	73	10	20	21	23	11	25	36	18	16	9	12	3	93
PERCENTAGES			42.5%	į,	50.0%	8	11.3%		TM	REB: 2	2		TOT I	0: 10	2 (13 1	PTS)
	4	2	3	4	OT	FI	NAL									
SCORE BY PERIODS							88									
SCORE BY PERIODS	29	15	46	17	11											
SCORE BY PERIODS Sun FEVER	29 17	15 15	16	17	11		93									

Times Tied 7

Fast Break Points: Sun 10. FEVER 12

MEMO: Fever overcome largest deficit (22 points) in WNBA Playoffs history.

2007 Eastern Conference Finals Game 1 – Indiana 75, Detroit 65

INDIANAPOLIS - Tamika Catchings had 22 points and 11 rebounds to help the Indiana Fever beat the Detroit Shock 75-65 in Game 1 of the Eastern Conference Finals.

The win puts the Fever one win away from its first trip to the Finals

Catchings set a franchise record with her fourth consecutive double-double. She is averaging 20.3 points and 14.3 rebounds in the playoffs.

Tamika Whitmore scored 18 points for the Fever and Tammy Sutton-Brown, the All-Star who all but disappeared in the first round of the playoffs, added 11 points, eight rebounds and six blocks for Indiana.

Plenette Pierson led Detroit with 19 points and 10 rebounds and Cheryl Ford added 15 points and 11 rebounds for the Shock.

Indiana outscored Detroit 26-8 from the free-throw line.

Detroit beat Indiana 2-0 in the first round of the 2006 playoffs on the way to its second championship in four years.

The Fever got into the bonus with more than six minutes left in the fourth quarter on a shot by Anna DeForge. She completed the three-point play to give Indiana a 64-57 lead.

Detroit cut the lead to 66-63 on a basket by Pierson before Whitmore went to work again.

First, she scored after a spin to the baseline to make it 68-63. Then, Pierson blocked Whitmore's mid-range jumper, but the ball bounced right back to her, and she drained the shot to make the lead 70-63 with 1:41 to go.

Detroit's bench was called for a technical foul, and Catchings made the free throw to make it a 71-63 game. Tully Bevilaqua followed that with a 3-pointer with 1:02 left.

Indiana shot 20 percent in the first quarter, but still led 15-13 after 10 minutes

The Fever led 33-31 at halftime. Whitmore shot 5-for-8 from the field in the first half, but her teammates shot 5-for-30.

08/31/2007 Bankers Life F					1.2		ame #4									.BOX
Officials: #7 Clarke Steve		une C	ourteau	,#381	Lamont	Simps	soņ							e of G ttenda		
VISITOR: Detroit Shock NO PLAYER	(U-1) MIN	FG	FGA	3P	3PA	FT	FTA	OR	DR	TOT	A	PF	ST	TO	BS	PTS
32 Swin Cash	F 14:33	- 1	5	- 0	0	0	- 0	O.	-1	1	-1	- 1	0	-1	0	
35 Cheryl Ford	F31:39	6	.9	Ö	0	3	6	6	5	11	0	4	Ö	2	0	
44 Katie Feenstra	C 9:09	1	1	0	0	- 1	2	2	3	5	0	2	0	0	0	3
14 Deanna Nolan	G39:19	6	18	1	2	0	0	0	4	4	6	4	1	2	Û	
30 Katie Smith	G39:19	2	8	- 1	3	2	2	Û	- 1	1	1	4	0	3	0	7
45 Kara Braxton	11:20	1	3	0	0	0	2	1	5	6	Ò	3	0	Ô	Ō	2
23 Plenette Pierson	32:54	8	21	1	Ŷ	2	5	5	5	10		5	0	2	4	
7 Shannon Johnson	11:24	0	0	0	0	ō	0	1	1	2	3 2 2	2	ō	ñ	Ď	
5 Elaine Powell	9:01	1	1	Ô	0	Ô	0	Ó	2	2 2	2	2	ŏ	0	0	
12 Ivory Latta	0:41	0	- 4	0	0	0	0	a	n	ō	ñ	0	Ö	ā	n	
1 Ayana Walker	0:41	1	1	ŏ	Ö	ŏ	ŏ	1	0	1	Ď	Ő.	0	ō	0	
TOTALS	0.11	27	68	3	6	8	17	16	:27	43	15	27	1	10	4	65
PERCENTAGES			39.7%		50.0%		7.1%	10		REB 8				TO: 1		
HOME: INDIANA FEVER NO PLAYER	MN	FG	FGA		ЗРА	FT	FTA	OR		тот	A	PF		то	BS	PTS
24 Tamika Catchings	F36:00	5	15	2	8	10	13	1	10	11	1	4	3	1	- 1	22
55 Shen Sam	F30:48	1		0	1	3	5	4	2	6	2	1	1	0	0	5
8 Tammy Sutton-Brown	C28:50	3	7	0	0	5	7	3	5	8	1	3	0	1	6	- 11
30 Anna DeForge	G26:15	2	9	-1	3	6	6	1.	2	3	0	- 1	0	0	Û	- 11
41 Tully Bevilagua	G37:36	1	7	1	4	2	2	2	2	4	4	3	0	0	0	5
91 Tamika Whitmore	25:05	8	14	2	3	0	0	2	3	5	Ŧ	4	2	3	Ď	18
15 Tan White	13:02	1	4	1	4	0	0	Ď.	1	1	2	1	0	0	0	
3 K.B. Sharp	2:24	0	0	0	0	0	0	1	0	1	0	0	0	0	0	0
43 Alison Bales	DNP-0	Coach	's Decis	ion												
32 Ebony Hoffman	DNP - 0															
35 Kasha Terry	DNP-															
TOTALS		21	65	7	23	26	33	14	25		11	17	6	- 5	7	
PERCENTAGES		-	32.3%		30.4%	1	8.8%		IMH	EB: 11			10	TTO:	16	PIS)
SCORE BY PERIODS	1	2	3	4		FI	NAL									
Shock	13	18	23	11			65									
FEVER	15	18	26	16			75									
Inactive: Shock – Mills, T. Technical Fouls: – Individu Shock (1): Cherl Reevi Fever: NONE	ual		Strothe	r												
Points in the Paint: Shock	28 FFV	FR 14					Binnes	at Lear	1 Sh	ock 1, F	EVE	R 12				
Second Chance Points: S							Lead (_ , _					
Fast Break Points: Shock							Times									

2007 Eastern Conference Finals Game 2 – Detroit 77, Indiana 63

AUBURN HILLS, Mich. (AP) – The Detroit Shock got 24 points from Deanna Nolan and evened the Eastern Conference Finals at 1-1 with a 77-63 win over the Indiana Fever.

The Shock, 6-0 when facing elimination in the past two postseasons, hope to make it 7-0 in the series finale.

Detroit had five players in double figures, including Swin Cash, who had 12 points and nine rebounds after being benched for a poor effort in Game 1.

"Swin knows that when she's not at the right mental level, I'm not going to play her, and that's what happened in Game 1," Laimbeer said. "Tonight, she set the tone with her energy and focus."

Most importantly for Detroit, facing two must-win games in 29 hours, All-Star Cheryl Ford was only forced to play 22 minutes on a bad knee.

"That was big," Laimbeer said. "I wanted to buy her as much time for tomorrow as possible."

Anna DeForge led Indiana, scoring 13 points against her former team. Tamika Whitmore had 12, but only two in the second half, and Tamika Catchings finished with just seven.

Indiana led 20-16 after one quarter, but had no answers for Nolan or Detroit's zone defense in the second.

Nolan hit all five of her shots in the quarter, and the Fever managed just four field goals while looking confused by the Shock's defense.

That let Detroit take a 41-32 lead into intermission despite 13 turnovers.

Cash didn't score in the first half, but had three baskets early in the third quarter as Detroit opened an 18-point lead midway through the period.

Detroit led 68-47 going into the fourth quarter, but Indiana got within 71-59 before their rally stalled.

WOMEN'S NATIONAL E						offs G	ame #5			C	OFFIC	CIAL	COF	RER'S F		ORT BOX
Officials: #4 Sue Blauch,	,#10 Bob				Walker									e of G endar		100
VISITOR: Indiana Feve NO PLAYER	r (1-1) MIN	FG	FGA	3P	зРА	FT	FTA	OR	DR	TOT	A	PF	ST	то	BS	PTS
24 Tamika Calchings 55 Sheri Sam 8 Tammy Sutton-Browl 30 Anna DeForge 41 Tully Bevilaqua	F 42:49 F 33:11 n C 12:55 G 41:48 G 42:41	6 1 8 1	13 7 5 16 7	2 0 1	2 2 0 2 6	16 0 2 1	17 0 2 1	4 1 1 0	9 3 2 3 2	13 7 3 4 2	63025	5 1 1	0 1 0 2 3	2 3 1	0 1 0 0	30 14 4 18
91 Tamika Whitmore 15 Tan White 3 K.B. Sharp 43 Alison Bales 7 Ann Strother 35 Kasha Terry	34:16 15:01 2:19 DNP = 0 DNP = 0	Coach	's Decis	ion	7 1 0	0 0	3 0 0	0 1 0	5 1 0	5 2 0	1 1 0	5 1 0	0	2 0	0 1 0	24 C
TOTALS PERCENTAGES	225	31	73 42,5%	10	20 50.0%	21	.23 91.3%	11	25 TM	36 REB 2	18	16	9 TOT :	12 TO: 1	3 2 (13	93 PTS)
HOME: DETROIT SHOON	CK (1-1) MIN	FG	FGA	3P	ЗРА	FT	FTA	OR	DR	тот	A	PF	ST	то	BS	PTS
32 Swin Cash 35 Cheryl Ford 44 Katie Feenstra 14 Deanna Nolan 30 Katie Smith	F31 14 F 18 50 C 12:38 G38:15 G36:29	5 1 1 8 6	9 3 3 18 14	0 0 0 4 2	0 0 0 5 5	2 0 2 4	4 0 4 4 0	3 1 2 0	6 5 4 6 3	9 6 6 6 3	3 2 0 6 6	3 3 3 2	0 1 0 0	2 0 3 2 4	0 0 0	12 2 4 24 14
45 Kara Braxton 23 Plenette Pierson 7 Shannon Johnson 5 Elaine Powell 12 Ivory Latta 1 Ayana Walker	18:37 28:56 7:05 4:38 1:54 1:24	5 3 0 0 0	5 9 0 1 1	0 0 0 0 0	0 0 0 0	500000	0 8 0 0 0	0 3 1 0 0 0	3 6 0 0 0	3 9 1 0 0	0 1 1 0 0 0	4 1 1 0 0 0	1 0 1 1 0 0	0 4 1 1 0 0	2 1 0 0 0 0	10
TOTALS PERCENTAGES		29	63 46.0%	6	10 30.0%	13	20 35.0%	10	33 TMF	43 EB: 11	19	20	4 TOT	17 TO: 1	3 7 (18	PTS)
SCORE BY PERIODS Fever SHOCK	1 20 16	2 (2 25	3 15 27	4 16 9		FI	NAL 63 77									
Inactive: Fever - Terry St Technical Fouls - Individ Fever (1): Whitmore 4 SHOCK: NONE Flagrant Fouls Fever (1): 2:46:3rd Ca SHOCK: NONE	lual 1:46:3rd		Smith													
Points in the Paint: Feve								st Lea		ver 5, S	HOC	K 29				

Lead Changes: 2

Times Tied 2

2007 Eastern Conference Finals Game 3 – Detroit 81, Indiana 65

AUBURN HILLS, Mich. - The Indiana Fever had two chances in 29 hours to advance to their first WNBA finals. Deanna Nolan wouldn't let it happen.

A day after scoring 15 points in the second quarter of Detroit's victory in Game 2 of the Eastern Conference finals, Nolan had a franchise playoff-record 30 points as the Shockadvanced to the championship round with a 81-65 victory in Game 3.

The Fever led by as many as 13 points in the first quarter, but Nolan scored 20 points in a 14-minute span to pull Detroit back into the game, She was 7-for-9 on 3-pointers.

Nolan's 54 points in two days helped the defending champs improve to 7-0 wher facing elimination in the past two seasons. The Shock advanced to seek their third title ir five years.

Indiana lost both the lead and All-Star forward Tamika Catchings in the second quarter. Catchings, who missed the final 13 regular-season games with a left-foot injury strained her right Achilles' tendon in the last minute of the first half and did not return.

Catchings left the arena immediately after the game to fly back to Indiana for ar examination and did not speak to the media.

Cheryl Ford, playing her third game in four days on a bad knee, had 15 rebounds in just 18 minutes.

Tammy Sutton-Brown (17) and Tully Bevilaqua (14) were the only Fever players to reach double figures. Tamika Whitmore, who had a league-record 41 points agains Detroit in a first-round game a year earlier, finished with nine on 3-for-10 shooting.

The Shock, known for their slow starts, trailed 16-3 just four minutes into the game with Ford on the bench in foul trouble, but Nolan's surge helped the Shock tie the score at 28 Plenette Pierson's jumper then gave the Shock their first lead, drawing a standing ovation from the previously silent crowd.

Detroit used a 28-10 run over a 13-minute stretch to take a 35-30 lead at the half, and scored the first six points of the third quarter to go up by 11.

Indiana came back, pulling within 44-43, but two straight put-backs by Ford helped the Shock build a safer margin.

Ford had nine rebounds and a blocked shot in the period, and Detroit took a 57-47 lead into the fourth. The Shock led by as many as 20 in the fourth.

WOMEN'S NATIONAL B 09/02/2007 The Palace a						ffs G	ame #6				JFF IL	JAL :	5001	RER'S F	INAL	
Officials: #39 Michael Pri	ce, #11 Ti				Matting	glý								e of G ttenda		
VISITOR: Indiana Fever NO PLAYER	(1-2) MN	FG	FGA	3P	зРА	FT	FTA	OR	DR	TOT	A	PF	ST	то	BS	PT:
24 Tamika Catchings 55 Sheri Sam 8 Tammy Sutton-Browr 30 Anna DeForge 41 Tully Bevilaqua	F 16:28 F 39:28 1 C 30:12 G 25:41 G 36:19	3 4 7 1 3	6 18 14 7 9	1 0 0 0 3	2 2 0 3 8	0 1 3 0 5	0 3 6 0 6	2 4 3 0 1	3 6 7 1	5 10 10 1 1	2 4 1 0 3	2 3 5 1 2	1 1 0 2	0 0 0 3 3	0 0 2 0 0	6
91 Tamika Whitmore 3 K.B. Sharp 43 Alison Bales 7 Ann Strother 15 Tan White	30:47 4:24 2:02 7:47 DNP = 0		7 A S S S S		2 1 0 2	3 0 0 0	7 0 0 0	1 0 0 0	1 0 1 3		4 0 0 1	2 0 0 1	0 0 0	1 1 0	0 0 0	1
TOTALS PERCENTAGES		24	73 32.9%	5	20 25.0%	12	22 54.5%	12	27 TMF	39 IEB: 12	15	16	5 101	9 TO: 1	2 0 (17	6X PTS
HOME: DETROIT SHOO NO PLAYER	K (2-1) MIN	FG	FGA	3P	ЗРА	FT	FTA	OR	DR	тот	A	PF	ST	то	BS	PT:
32 Swin Cash 35 Cheryl Ford 44 Katie Feenstra 14 Deanna Nolan 30 Katie Smith	F30:07 F18:46 C15:32 G37:58 G37:58	6 2 5 11 3	8 8 6 21 13	0 0 0 7	0 0 0 9 6	0 1 1 1 1	0 1 1 1	0 6 3 2	0 9 4 5	0 15 7 7 5	1 0 0 5 7	3 5 3 0 2	0 0 1	0 2 0 2 4	1 1 0 0	1.
45 Kara Braxton 23 Plenette Pierson 7 Shannon Johnson 5 Elaine Powell 12 Ivory Latta 1 Ayana Walker	18:33 25:05 6:44 5:39 2:17 1:21	1 3 0 0 0 0	4 7 3 2 1	0 0 0 0 0	1 0 0 0 1 0	4 3 0 0 0	6 4 0 0 0 0	1 3 0 0 0 0	5 2 1 1 0 0	6 5 1 1 0	0 1 1 0 1 0	5 5 0 0 0 1	2 1 0 0 0 0	2 1 0 1 0	2 0 0 0 0 0	
TOTALS PERCENTAGES		31	73 42.5%	8	17 17 1%	11	14 78.6%	15	32 TM	47 REB: 6	16	24	5 TOT	12 TO: 1:	4 2 (12	8 PTS
SCORE BY PERIODS Fever SHOCK	1 20 14	2 10 21	3 17 22	4 18 24		FI	NAL 65 81									
Inactive: Fever - Terry Sh Points in the Paint: Fever Second Chance Points: F Fast Break Points: Fever	r26, SHO Fever9, S	CK 32 HOCK					Bigges Lead (Times	Chang	es: 1	ver 13,	SHO	OK 20).			
MEMO: Deanna Nolan re	cords fran	chise	playoff	record	for poin	nts in	a post-s	seaso	n gan	16.						

Second Chance Points: Fever 3. SHOCK 17.

Fast Break Points: Fever 4, SHOCK 11

2008 Eastern Conference Semifinals Game 1 – Detroit 81, Indiana 72

INDIANAPOLIS (AP) — With aspirations of winning their third WNBA title since 2003, the Detroit Shock beat the Indiana Fever 81-72 in the opener of the Eastern Conference first-round playoff series.

Detroit, which swept Indiana in three regular-season games and had won five straight over the Fever - including the last two games of the 2007 conference finals – put itself in position to wrap up the best-of-three series at home in Game 2.

Deanna Nolan had 22 points, and Plenette Pierson scored 11 for the Shock.

Tamika Catchings posted 19 points and seven assists, Ebony Hoffman scored 19, and Tan White chipped in 11 for the Fever. Before the game, Hoffman was chosen as this season's Most Improved Player in the WNBA.

The Shock, who shot 59 percent in the first half and opened a 39-29 lead, took their biggest advantage, 68-52, on Katie Smith's two free throws with 7:42 left in the fourth quarter.

Indiana cut the deficit to 77-68 on White's layup with 1 minute left, but McWilliams-Franklin pushed the lead back to 12 points with a three-point play on Detroit's ensuing possession.

WOMEN'S NATIONAL B 09/19/2008 Bankers Life I	Fieldhous	e, Indi	anapolis	, INI	Playe		ame #1								NAL	BOX
Officials: #13 Cameron In	nouye, #38	Lam	ont Sim	pson,	#58 Jos	sh Tive	en							e of G tenda		
VISTOR: Detroit Shock NO PLAYER	(1-0) MN	FG	FGA	3P	3PA	FT	FTA	OR	DR	тот	A	PF	ST	то		PTS
30 Katie Smith 44 Taj McWilliams-Fran 45 Kara Braxton 5 Elaine Powell 14 Deanna Nolan	F24:48 F31:16 C14:27 G24:58 G36:32	0 6 3 2 8	3 11 6 3 11	0 1 0 0 4	0 0 6	3 4 3 0 2	4 5 4 4 2	0 1 4 0 0	0 6 3 2	0 7 7 3 2	3 0 1 2 2	5 2 3 1 3	0 0 1	2 1 3 4 1	0 0 0	17
23 Pleriette Pierson 24 Olayinka Sanni 22 Alexis Hombuckle 11 Kelly Schumacher 55 Sheri Sam 3 Ashley Shields	24:17 11:57 23:29 5:13 2:43 0:19	3 2 3 0 1 0	7 3 7 0 2 0	0 0 0 0	0 0 3 0 0	5 0 2 0 0	5 0 2 0 0	2 1 0 0 0	4 0 5 1 1	6 1 5 1 1 0	2 0 0 1 0	5 1 1 0 1	1 0 0 0	4 0 5 0 0	0 0 1 0 0	19
TOTALS PERCENTAGES		28	53 52.8%	6	11 54.5%	19	22 6.4%	8	25 TMI	.33 REB: 5	12	23	6 TOT 1	20 [0: 2:	2	8 PTS
HOME: INDIANA FEVER	R (0-1) MIN	FG	FGA	3P	3PA	FT	FTA	OR	DR	тот	А	PF	ST	то	BS	PT:
24 Tamika Catchings 32 Ebony Hoffman 8 Tammy Sutton-Browr 23 Katie Douglas 41 Tully Bevilaqua	F36:11 F28:21 C24:54 G29:20 G33:25	4 9 1 0 3	10 13 8 4 9	0 0 0 3	4 2 0 2 7	11 0 3 2	12 1 3 4 0	1 1 2 1 3	4 2 4 4	5 3 6 5 4	7 2 0 3	5 3 3	2 1 2 1	3 2 0 4	2 0 1 1 0	15
15 Tan White 44 Kristen Mann 1 Khadijah Whittington 21 Allison Feaster 4 Doneeka Lewis	19:38 12:47	4 2 1 0	12 4 5 0	1 0 0	4 3 0 0	2 0 0	2 0 0 0	2 1 0 0	0 3 0	2 1 3 0	0 0 1 0	0 2 3 0	0 0 1 0	3 1 0 0	0 0 1 0	1
50 Bernadetter Ngoyisa TOTALS	DNP = 0	Coach 24	's Decis 65	ion 6	22	18	22	11	18	29	13	21	.9.	13	5	- 7.
PERCENTAGES			36,9%		27.3%		1.8%	1);		REB: 6				10 1		
SCORE BY PERIODS Shock FEVER	1 22 17	2 17 12	3 23 21	4 19 22		FI	NAL 81 72									
Inactive: Shock - Ford FE	- T			-			15									
Points in the Paint Shoc Second Chance Points: S Fast Break Points: Shock Rebound Pct Shock ,501	Shock 6, F 2, FEVE	EVEF R6					Bigges Lead (Times	Chang Tied:	es: 2 1	oak 16, Shock i			77			

2008 Eastern Conference Semifinals Game 2 – Indiana 89, Detroit 82 (OT)

AUBURN HILLS, Mich. (AP) - The Indiana Fever have been knocked out of the WNBA playoffs by the Detroit Shock the last two seasons. The Fever delayed Detroit's hat trick, at least for a day.

Tamika Catchings had 27 points and 10 rebounds and the Fever won 89-82 in overtime to force a decisive third game in the Eastern Conference playoff series.

Indiana came into the game with a 0-4 record against the Shock, including Detroit's win

The Shock were more upset about a fourth-quarter incident that left Plenette Pierson with a shoulder injury that is expected to rule her out of Game 3.

Pierson and Ebony Hoffman got their arms tangled while battling for position on a rebound, and Pierson ended up crumpled on the floor in obvious pain.

Laimbeer immediately asked the officials to eject Hoffman, but they decided to give both players technical fouls. Hoffman then hit two key 3-pointers to help Indiana win the game.

Pierson was suspended for four games earlier in the season after a fight with Los Angeles' Candace Parker, and Laimbeer practically demanded that Hoffman also get suspended. The controversy threatened to overshadow a memorable finish.

The teams made the first 43 free throws of the game before Tammy Sutton-Brown's miss with 24.8 seconds left. That left Detroit down three, and Katie Smith could only split a pair from the line at the other end.

Katie Douglas then hit one of two, leaving the Fever up 73-70 with 13.8 seconds to go. Yinka Sanni's layup made it 73-72, but Catchings made two more free throws to restore the three-point edge.

Deanna Nolan, though, came back down the floor and hit a 3-pointer with 6 seconds to play to force overtime.

The Shock, though, struggled to hit inside, and Indiana clinched the game with consecutive 3-pointers by Hoffman and Tully Bevilaqua.

WOMEN'S NATIONAL B 09/21/2008 The Palace a			2007			ffs G	ame #2			(OFFI	CIAL	SCOI	RER'S F		ORT BOX
Officials: #22 June Court	eau, #42 l				Kurt Wa	alker								e of G		
VISITOR: Indiana Fever NO PLAYER	(1-1) MIN	FG	FGA	3P	ЗРА	FT	FTA	OR	DR	TOT	A	PF	ST	то	BS	PTS
24 Tamika Catchings 32 Ebony Hoffman 8 Tammy Sutton-Brown	F 41:51 F 41:19 r C38:16	5 5 3	11 14 11	3 3 0	5 7 0	14 2 13	15 2 14	2 1 2	8	10 12 5	3 2	5 3 5	0	3 1 3	0	16
23 Kafie Ďouglas 41 Tully Bevilaqua	G36:11 G32:05	2	5 8	1 2	2 7	5 0	6	0.1	1	1 2	4 5	3	1	4	0	10
 44 Kristen Mann 4 Doneeka Lewis 15 Tan White 1 Khadijah Whitlington 21 Allison Feaster 	DNP = 1				1 4 0 0	0 0 0	0 0 0	0 0 0	0 2 0 0	0 2 0 0	1 0	2 1 2 0	0 2 0	1 1 0	0 0 0	2
50 Bemadetter Ngoyisa TOTALS PERCENTAGES	DNP-	22	rs Decis 60 36,7%	11	26 42,3%	34	37 31.9%	6	26 TMR	32 EB: 10	17	25	5 TOT	15 TO: 1	0 6 (18	- 177
HOME: DETROIT SHOO NO PLAYER	K (1-1) MIN	FG	FGA	3P	ЗРА	FT	FTA	OR	DR	тот	A	PF	ST	то	BS	PTS
30 Katie Smith 44 Taj McWilliams-Fran	F 43:08	5	14	3	10	2	3	1 3	4 2	5 5	3	4 5	1	2	0	
45 Kara Braxton	C25:48	3	8	0	0	0	0	2	4	6	0	5	0	5	1	6
14 Deanna Nolan 5 Élaine Powell	G 45:00 G 26:01	5 2	19 6	2	9	4	4	1	2 6	3. 7	1	3 6	3	3	0	16
22 Alexis Hombuckle 23 Plenette Pierson 24 Olayınka Sanni	19:00 29:21 3:44	6	14	0 0	1 0 0	4 4 0	4 4 0	3	1 4 0	4 7 0	5 0	5 2		1 2	1 0	
11 Kelly Schumacher 55 Sheri Sam 3 Ashley Shields	6:20 DNP - (DNP - (0	0	0	Ô	Ů.	Û	Û	1	0	0	Ô	Ç
TOTALS PERCENTAGES		28	73 38.4%	6	20 30.0%	20	21 5.2%	14	23 TM	37 REB: 8	17	32	9 TOT	16 TO:	7 17 (8	PTS)
SCORE BY PERIODS Fever SHOCK	1. 24 19	18 19	3 13 8	4 20 29	10T 14 7	FI	NAL 89 82									
Inactive: Fever – Baker, E Technical Fouls – Individu Fever (1): Hoffman 4 SHOCK (1): Pierson Points in the Paint: Fever Second Chance Points: F Fast Break Points: Fever Rebound Pct. Fever 428 Off. Rebound Pct. Fever:	ual 4:26 4th 4:26 4th r8, SHOC Fever 10, 1 0, SHOC SHOCK	K 38 SHOO K 12 571	CK 14				Lead (Times Off, Po	Chang Tied: ossess	es: 4 6 iions l	ver 9, 5 Fever 8 Fever	7, SH	łock		793		

2008 Eastern Conference Semifinals Game 3 – Detroit 80, Indiana 61

AUBURN HILLS, Mich. (AP) - The Detroit Shock played angry in Game 3 of the Eastern Conference Semifinals. It turned out pretty well for them.

Detroit led Indiana 41-10 midway through the second quarter and cruised to an 80-61 victory to advance to its third straight Eastern Conference final.

Detroit, which got 21 points from Deanna Nolan and 15 from Katie Smith, will face New York in the conference finals. Last season, the Shock beat New York and Indiana in the first two rounds before losing the WNBA finals to Phoenix.

The Shock were furious about an incident in Game 2 that saw star forward Plenette Pierson suffer a dislocated shoulder after being flipped to the court by Indiana's Ebony Hoffman. The Shock's outrage only grew when Hoffman was fined, but not suspended, by the league.

That meant she was on the floor for Tuesday's opening tip while Pierson was on the Detroit bench with her right arm in a sling.

The fired-up Shock scored the game's first 12 points, led 30-7 at the end of the first quarter and continued to pour it on in the second.

"I think we were stunned," Indiana's Tamika Catching said. "There was a point where you looked up at the scoreboard and we were down by 30 in the first half, and they were still coming at us on both ends of the floor. I just wanted us to wake up."

The half might have been summed best by the final 20 seconds. Indiana held the ball for a last shot, despite trailing by 30 points, and Tammy Sutton-Brown hit a layup with 7.1 seconds to play.

WOMEN'S NATIONAL B						ffs G	ame #3			(OFFIC	CIAL	SCOF	RER'S F	REP	
Officials: #39 Michael Pri	ce, #9 De				rke Ste	/ens								e of G Itenda		
VISITOR: Indiana Fever NO PLAYER	(1-2) MIN	FG	FGA	3P	ЗРА	FT	FTA	OR	DR	TOT	A	PF	ST	то	BS	PTS
24 Tamika Catchings	F34:39	6	13	0	2	3	3	0	8	8	8	3	1	5	0	15
32 Ebony Hoffman	F32:17	0	6	0	2	0	0	2	8	10	1	3	4	0	2	(
8 Tammy Sutton-Brown		8	12	0	0	4	4	2	.3	5	0	4	0	3	3	20
23 Katie Douglas	G27:24	5	13	0	4	0	0	0	1	1	0	1	1	2	1	10
41 Tully Bevilaqua	G28:15	2	7	0	4	1	1	0	1	1	2	3	1	1	0	5
44 Kristen Mann	5:14	0	2	0	2	0	0	0	0	0	0	0	0	1	0	- (
15 Tan White	13:26	1	- 1	0	.0	- 1	1	0.	1	1.1	1	3	0	2	0	1
4 Doneeka Lewis	11.45	1	3	1	1	0	0	0	0	0	3	2	0	2	0	V. 2. V. 4. V.
21 Allison Feaster	4:31	1	2	1	2	.0	0	0	0	0	0	0	0	1	0	3
1 Khadijah Whittington	10:17	1	3	0	0	0	0	1	.3	4	0	1	0	3	0	
50 Bernadetter Ngoyisa	2:03	0	0	0	0	0	0	0	1	- 1	0	0	0	1	0	(
TOTALS PERCENTAGES		25	62 40.3%	2	17 11.8%	9	9	5	26 TM	31 REB: 5	15	20	7	21 TO: 2	6	6' PTS
			10.070		1.070	100	/0.010		1,000	110. 0			CS II) (()	
HOME: DETROIT SHOC NO PLAYER	K (2-1) MIN	FG	FGA	3P	ЗРА	FT	FTA	OR	DR	тот	A	PF	ST	то	BS	PTS
30 Katie Smith	F27:27	6	17	- 1	4	- 2	2	0	.2	2	1	3	0	- 2	.0.	10
44 Taj McWilliams-Fran	F30:50	5	10	Ü	Û	Û	Û	0	4	4	4	2	1	2	0	10
45 Kara Braxton	C21.45	4	9	0	0	4	4	3	4	7	0	0	1	0	0	12
14 Deanna Nolan	G35:43	9	19	2	- 5	1	1	1	5	6	2	2	2	4	0	2
5 Elaine Powell	G 15:16	0	0	0	0	4	4	1	2	3	1	3	0	2	0	
24 Olayinka Sanni	18:15	Ö	5	Ď	ń	1	2	2	3	5	2	1	3	0	0	
22 Alexis Hombuckle	28:10	3	6	1	3	2	2	3	5	8	4	3	1	1	ō	3
55 Sheri Sam	10:53	0	1	n	ñ	2	2	0	0	0	0	2	1	0	0	
11 Kelly Schumacher	9:10	2	2	0	0	Ď	Ď	1	1		Ô	Ů.	ů.	4	0	Uş
3 Ashley Shields	2:31	1	4	0	D	D	0	0	0	0	0	0	1	0	0	3
23 Plenette Pierson	DND-1	RIGHT	SHOU	LDER	DISLO	CATIO	NC									
TOTALS		30	73	4	12	16	17	11	26	37	14	16	10	12	0	80
PERCENTAGES			41.1%	13	33,3%	5	94.1%		HM	REB 8	3		101	TO:	12 18	HIS
SCORE BY PERIODS	1	2	3	4		FI	NAL									
Fever	7	12	24	18			61									
SHOCK	30	19	11	20			80									
Inactive: Fever - Baker, E Technical Fouls - Individu Fever: NONE SHOCK (1): Powell 3:4	ual	CK=I	Ford													
Points in the Paint: Fever Second Chance Points: F Fast Break Points: Fever							Bigges Lead (ver 0, S	HOC	K31				

2009 Eastern Conference Semifinals Game 1 – Indiana 88, Washington 79

COLLEGE PARK, Md. (AP) - Tamika Catchings said the Indiana Fever had a simple mantra as they walked off the court trailing after three quarters in their playoff opener: "Pick It Up."

From their offensive pace to their defensive intensity, the top-seeded Fever did exactly that as they opened the fourth quarter with a 17-3 run on the way to an 88-79 victory over the Washington Mystics in their Eastern Conference first-round series.

Katie Douglas added 19 points and Briann January was a spark off the bench with 16 - all in the second half - for the Fever, who entered the fourth quarter down 58-56.

Indiana came into the playoffs having lost seven of its last 10 games, but the Fever turned up their noted defensive pressure late and improved to 5-0 against the Mystics this season and 17-4 in their last 21 meetings.

Trailing by 12 points midway through the fourth quarter, the Mystics rallied behind two 3-pointers from Marissa Coleman and a three-point play by Chasity Melvin to pull within 70.76

On the Fever's next possession, Catchings converted a three-point play after being fouled while hitting a running floater. January, the sixth pick in the 2009 WNBA draft, was perfect on eight free throws, including four in the final 42 seconds to seal the win.

For the Mystics, which sports the youngest roster among the playoff teams, the second-half collapse has been an unwanted but common theme this season overall and specifically against the Fever, who outscored them 134-91 in the final quarter of their five meetings this season.

Crystal Langhorne led Washington with 18 points and 10 rebounds. Coleman finished with 16 points and Matee Ajavon had 10 for the Mystics, who were making their first playoff appearance since 2006.

The game was played in front of a sparse but energetic crowd at the University of Maryland's Comcast Center, hours after President Obama spoke about the ongoing health care debate at a campaign-style rally in front of about 15,000 students. The game was moved from the Verizon Center, where the Mystics play their home games, due to a scheduling conflict.

WOMEN'S NATIONAL B						ffs G	ame #1							F	INAL	BOX
09/17/2009 Comcast Cer Officials: #4 Sue Blauch,				3 Jeff 9	Smith									e of G Itenda		
VISITOR: Indiana Fever NO PLAYER	(1-0) MN	FG	FGA	3P	3PA	FT	FTA	OR	ĎR	TOT	A	PF	ST	то		PTS
24 Tamika Catchings 32 Ebony Hoffman 8 Tammy Sutton-Brown	F35:24 F16:20 C27:48	9 0 5	15 1 8	2 0 0	3 0 0	6 0 2	7 0 3	5 0 1	7 2 5	12 2 6	3 2	2 5 4	2	3 2 3	0 2	- 26 ()
23 Katie Douglas 41 Tully Bevilaqua	G35:10 G21:01	6	15 7	2	5	5	6	0	5 2 2	4 2	2 3	0	3	3	0	18
21 Tamecka Dixon 20 Briann January	6:20 19:31	4	1 8	0	0	0	0	0	0	0	0	1 4	0	0	0	16
31 Jessica Moore 50 Jessica Davenport	18:05 3:24	0	1	0	0	2	0	0	0	0	0	1	0	1	0	2
14 Shay Murphy 34 Christina Wirth	2:34 14:23	0	1 5	0	1	0	0	0	0	0	2	0	0	0	0	2
TOTALS PERCENTAGES		30	63 47.6%	5	15 3.3%	23	26 8.5%	8	24 TM	32 REB: 9	18	21	11 TOT	17 TO: 1	3 8 (19	PTS)
HOME: Washington My NO PLAYER	stics (0-1 MIN		FGA	3P	3PA	FT	FTA	OR	DR	тот	A	PF	ST	то	BS	PTS
25 Monique Currie	F11:23	- 1	5	0	1	0	0	1	0	-1	-1	4	0	0	1	2
1 Crystal Langhorne	F37:56	7	9	0	0	4	6	3	7	10	1	3	1	3	0	18
44 Chasity Melvin 20 Alana Reard	C26:47 G27:33	4	6	0	0	0	0	1	1 2	2	4	3	2	4	0	9
10 Lindsey Harding	G27.33 G38:47	5	14	Ô	1	1	1	4	0	4	3	1	2	4	0	1
22 Matee Ajavon	13:40	3	5	1	3	3	4	0	1	- 1	2	3	2	0	0	10
4 Marissa Coleman	29:20	5	15	3	6	3	3	2	6	8	1.	2	2	3	4	16
43 Nakia Sanford	13:40	2	3	0	0	0	0	- 3	1	2	2	4	0	2	0	4
33 Bemice Mosby 32 Nikki Blue 24 Kristen Mann	DNP = 0 DNP = 0	Coach	's Deci	sion												
TOTALS PERCENTAGES		31 1.9%	69	5 33.3%	15	12 -80	15 .0%	10	18 TM1	28 REB: 8	17	24 TOT	9 TQ: '	16 16 (15	5 PTS)	79
SCORE BY PERIODS	1	2	3	4		FI	NAL									
Fever MYSTICS	23 27	16 16	17 15	32 21			88 79									
Points in the Paint: Fevel Second Chance Points: F Fast Break Points: Fever	ever 11, I	MYST	ICS 14				Bigges Lead (Times	Chang	es: 8	ver 12,	MYS	TICS	9			

2009 Eastern Conference Semifinals Game 2 – Indiana 81, Washington 74 (OT)

INDIANAPOLIS (AP) - The Indiana Fever has found a winning combination - Tamika Catchings' dominating offense and Tully Bevilaqua's scrappy play.

The two led the Fever to a 81-74 overtime victory over the Washington Mystics to sweep their best-of-three Eastern Conference semifinal series.

Catchings had 24 points, 16 rebounds, five assists, four steals and four blocked shots before a noisy Bankers Life Fieldhouse crowd of 9,655. Point guard Bevilaqua scored six of her 13 points and had three rebounds in overtime to spark the Fever, who draw Detroit to start the conference finals.

"I call her Mighty Mouse," Catchings said of 5-foot-7 Bevilaqua. "Lindsey Harding had five fouls. We wanted to get her out. We didn't get her out, but Tully attacked her, took away some of her offense."

Tammy Sutton-Brown scored 16 points and Katie Douglas 13 for Indiana, which made five of its first seven shots and then just 18-of-65 the rest of the way to finish at 32.4 percent.

"We did not shoot as well as we have in the past, but we found a way to win," Fever coach Lin Dunn. "Tully Bevilaqua sparked us with her defense, had rebounds and showed toughness. Tammy Sutton-Brown was a warrior out there. Tamika Catchings had a magnificent. MVP performance."

Crystal Langhorne scored 11 of her 15 points in the second half to keep the Mystics in the game. Harding and Alana Beard scored 10 each for Washington, which lost Chastity Melvin and Nakia Sanford to fouls in the game's waning minutes.

Catchings, driving the lane, drew a foul and made two free throws to tie it at 69 all, with 2.6 seconds remaining in regulation.

Beard shot a 10-foot airball from the left side as the fourth quarter expired.

In the overtime, Sutton-Brown scored on a layup with 1:18 to play to break a tie, and the Fever scored the final five points.

09/19/2009 Bankers Life F Officials: #55 Eric Brewto					Felicia (3rinter							Tim	e of G	ame:	23
Waltan III II I		A											At	tlenda	nce. 9	9,658
VISITOR: Washington N NO PLAYER	MN	FG	FGA	3P	ЗРА	FT	FTA	OR	DR	TOT	A	PF	ST	TO	BS	PT
25 Monique Currie 1 Crystal Langhorne 44 Chasity Melvin 20 Alana Beard	F 25:08 F 41:13 C 18:32 G 26:00	1 7 3 4	10 11 6 14	0 0 0	2 0 0 4	6 1 2 2	7 2 2 3	7 2 1 0	7 8 3	14 10 4 1	0 0 0 2	4 3 6 3	4 0 0 2	3 3 0	1 0	15
10. Lindsey Harding	G41:49	5	12	0	2	0	0	Ō	4	4	5	5	1	6	0	10
43 Nakia Sanford 22 Matee Ajavon 4 Marissa Coleman 24 Kristin Mann	20:06 19:52 24:02 8:18	3 1	4 11 4 2	0 1 1	0 5 2	0 2 2	2 2 2	1 1	1 3 1	3 4 2	1 1 2 0	6 3 1	2 2	2 4	1 0 0	£
32 Nikki Blue 33 Bernice Mosby	DNP - 0															
TOTALS PERCENTAGES	37	28 8%	74	3 17.6%	17	15 75	20 .0%	15	28 TM	43 REB; 8	11	32 TOT	11 TO: 2	22 23 (20	PTS)	7.
HOME; INDIANA FEVER	R (2-0)	FG	FGA	3P	ЗРА	FT	FTA	OR	DR	TOT	Α	PF	ST	то	BS	PTS
HOME: INDIANA FEVER NO PLAYER 24 Tamika Catchings 32 Ebony Hoffman 8 Tammy Sutton-Brown 23 Katle Douglas	F 40:25 F 29:16	FG 6 2 7 3 4	FGA 11 3 12 15 10	3P	3PA 4 0 0 5 5	FT 11 4 2 7 3	FTA 12 4 4 8 4	OR 5 4 3 0 3	DR 11 2 6 1 4	TOT 16 6 9 1	A 5 1 0 5 2	PF 4 2 44 2 4	\$T 4 1 1 3	TO 3 3 5 3 1	## 0 4 0 0 0	2.
HOME: INDIANA FEVER NO PLAYER 24 Tamika Catchings 32 Ebony Hoffman	F 40:25 F 29:16 1 C 37:24 G 38:03	6 2 7 3	11 3 12 15	1 0 0 0	4 0 0 5	11 4 2 7	12 4 4 8	5 4 3 0	11 2 6 1	16 6 9	5 1 0 5	4 2 44 2	4 1 1	3353	4 0 4 0	PT:
HOME: INDIANA FEVER NO PLAYER 24 Tamika Calchings 32 Eborry Hoffman 8 Tammy Sutton-Brown 23 Katile Douglas 41 Tully Bevilaqua 21 Tamecka Dixon 20 Briann January 31 Jessica Novre 14 Shay Murphy	F 40:25 F 29:16 C 37:24 G 38:03 G 30:27 5:20 24:50 7:57 5:17 3:12	6 2 7 3 4 0 0 1 0 0 0	11 3 12 15 10 4 9 2 1 3	1 0 0 0 0 0 0 0 0 0 0 3	4 0 0 5 5 1 4 0 1	11 4 2 7 3 2 3 0 0 0	12 4 4 8 4 2 4 0 0	5 4 3 0 3 0 2 0 1	11 2 6 1 4 1 0 1 0 1	16 6 9 1 7 1 2 1 0 2	5 1 0 5 2 0 3 0 0 0 0 16	4 2 44 2 4 0 1 2 2 0 1	4 1 1 3 1 0 0 0 0	335310200	4 0 4 0 0 0 0 0 0 0	2- 16 13 13 14 14 15 16 16 17 18

2009 Eastern Conference Finals Game 1 – Detroit 72, Indiana 56

AUBURN HILLS, Mich. (AP) - For 17 minutes, the Indiana Fever looked like the best team in the Eastern Conference.

After that, they regressed back to the group that has been eliminated by the Detroit Shock in each of the last three postseasons.

After leading for the entire first half, the Fever only scored 19 second-half points as Detroit rolled to an easy 72-56 victory in Game 1 of the Eastern Conference Finals.

"I thought Detroit played like a team that wanted to win the game more than we did," Indiana coach Lin Dunn said. "We didn't match their energy or their intensity in the second half, and that's very disappointing."

Detroit, which has won 12 of its last 14 games after a 9-14 start, is looking for a fourth straight trip to the WNBA finals despite losing Plenette Pierson (shoulder) and Katie Smith (back).

The Fever led 35-24 with three minutes left in the second quarter, but Detroit went on a 11-2 run to make it a two-point game at halftime.

"I thought we really missed a big opportunity there," said Katie Douglas, who led Indiana with 16 points. "We started off really well, and we had them on their heels, but we let them get some confidence."

Rookie Shavonte Zellous scored 16 of her game-high 23 points in the first half, including 12 in the second quarter.

The Shock kept the momentum after the break, scoring the first six points of the third quarter. They held Indiana to six third-quarter points to take a 52-43 lead into the fourth. The Fever missed 13 of 16 shots in the period and turned the ball over six times.

The Fever cut the margin to four, but Deanna Nolan scored the next six points and Zellous added a three-point play to put Detroit ahead 63-50 with 5:09 to play. Nolan, who received a trophy before the game for her All-WNBA second-team berth, finished with 22 points.

WOMEN'S NATIONAL B 09/23/2009 The Palace of Officials: #4 Sue Blauch,	Auburn H	tills, A	ubum	HIII	Playe		ame #3				2111	JAL	Tim	e of G	INAL iame:	2:04 7:214
VISITOR: Indiana Fever NO PLAYER	(0-1) MIN	FG	FGA	3P	3PA	FT	FTA	OR	DR	тот	A	PF	ST	TO		PTS
24 Tamika Catchings 32 Ebony Hoffman 8 Tammy Sutton-Brown 23 Katie Douglas 41 Tully Bevilaqua	F32:52 F27:35 C33:35 G34:53 G26:51	4 3 5 6	11 8 8 19 6	1 0 0 4 1	5 2 0 7 4	0 0 4 0	0 0 5 0	6 0 1 1 0	5 3 1	11 3 4 2	3 1 0 5 5	3 4 4 1 2	3 0 1 0 1	4 0 1 2 2	1 0 2 2 0	
31 Jessica Moore 20 Briann January 21 Tamecka Dixon 50 Jessica Davenport 14 Shay Murphy 34 Christina Wirth	11 45 19:57 6:06 1:41 2:35 2:10	0 3 0 0 0	1 7 1 0 1	0 0 0 0 0	0 0 0 0 0 0	1 0 0 0 0 0	2 0 0 0	10000	0 4 1 1 0 0	1 5 1 1 0	1 1 0 0 0	3 2 0 0 1 0	0 0 0 0	2 3 2 1 0 1	0 0 0 0	0000
TOTALS PERCENTAGES HOME: DETROIT SHOC NO PLAYER	K (1-0)	22 FG	62 35.5% FGA		18 3.3% 3PA		9 6.7% FTA	10 OR		29 EB: 11		20 PF	fot TOT	18 TO 1	4.4	56 PTS)
NO PLATER 6 Nikki Teasley 44 Taj McWilliams 35 Cheryl Ford 14 Deanna Nolan 22 Alexis Hornbuckle	F 14.37 F 30:05 0 22:39 G 35:42 G 36:28	1 2 1 9 2	3 3 5 8 9	1 0 0 1	2 0 0 5	0 0 3 4	0 0 0 3 4	0 1 3 2 1	0 4 6 0 5	0 5 9 2 6	0 1 1 1	23531	0 0 1 3 2	1 4 2 3	1 1 2	3 4 2 22
45 Kara Braxton 1 Shavonte Zellous 42 Crystal Kelly 24 Olayınka Sanni 23 Plenette Pierson	19:41 31:44 7:23 1:41 DND - I	4 6 0 0 Right	10 16 0 1 3hould	0 1 0 0 er Surg	0 1 0 0	2 10 0	4 11 0	5 1 0 0	4 3 1 0	9 4 1 0	5 1 0	2 2 0 0	0 1 0 0	0 1 0 0	1 0 1	10
30 Katie Smith TOTALS PERCENTAGES	DND = 1	Low B 25 5%	ack Pa 65	in 3 33.3%	.9	19 86	22	13	23 TM	36 REB: 1	13	18 TOT	7	12 13 (9 F	8 (219	72
SCORE BY PERIODS Fever SHOCK	1 18 13	2 19 22	3 6 17	4 13 20			NAL 56 72							15/01	10)	
Points in the Paint: Fever Second Chance Points: F Fast Break Points: Fever	ever 10,	SHOC					Lead I	Chang	es: 1	ver 11,	SHO	UK 16	0.			

2009 Eastern Conference Finals Game 2 – Indiana 79, Detroit 75

INDIANAPOLIS (AP) - Tamika Catchings went down after being fouled hard in the third quarter, and her teammates and more than 9,000 Indiana Fever fans waited in stunned silence to see if she'd recover.

Two years ago, the Fever were in the decisive Game 3 of the Eastern Conference Finals - also against the Detroit Shock - when Catchings went down with a torn righ Achilles' tendon. A competitive game turned into a blowout, and Detroit cruised into the WNBA finals.

In Game 2 of the East Finals, Catchings was sprawled on the ground for severa minutes with trainers around her. This time, she got up and made Detroit pay.

Catchings scored 22 points, and the Fever avoided elimination with a 79-75 win forcing a decisive Game 3 at Bankers Life Fieldhouse.

Catchings said her neck already was hurting before she was hit with 3:06 left in the third quarter. The foul on the play was charged to Alexis Hornbuckle.

Catchings felt the contact was excessive.

Catchings not only got up, she never left the game. She dusted herself off and made one of two free throws to cut Detroit's lead to 50-49. On Detroit's next possession Catchings stole a pass, then found an open Briann January for a 3-pointer that gave the Fever a 52-50 lead.

Indiana never trailed again. Indiana outscored Detroit 31-25 after Catchings wen down.

Catchings, who earlier in the day was named the league's defensive player of the year also had nine rebounds, six steals and five assists.

Now, the Fever will have a chance to play for a spot in the WNBA finals, and ar Indiana legend is trying to help them pack the home arena.

Katie Douglas added 14 points and five steals for the Fever, who will host the decisive Game 3. Deanna Nolan led Detroit with 23 points and Shavonte Zellous added 19 points and nine rebounds.

Indiana set a postseason record with 18 steals and scored 28 points off Detroit's 24 turnovers.

WOMEN'S NATIONAL BA						offs G	ame #4	B		C	FFIC	CIAL	SCOF	RER'S F	REP	
Officials: #13 Cameron In	iouye, #17				18 Kur	t Walk	er							e of G ttenda		
HOME: DETROIT SHOC NO PLAYER	MN	FG	FGA	3P	3PA	FT	FTA	OR	DR	TOT	A	PF	ST	TO	BS	PT
6 Nikki Teasley 44 Taj McWilliams 35 Cheryl Ford 14 Deanna Nolan 22 Alexis Hombuckle	F20:57 F23:27 C37:17 G39:54 G30:29	3 4 3 7 0	5 4 6 19 5	1 0 0 3 0	2 0 0 8 0	0 1 2 6 0	0 2 2 6 0	0 3 5 1	1 3 8 0 5	1 6 13 1 6	1 0 3 3	3 3 4 4 4	0 1 1 2 3	3 5 4 4 6	1 0 1	7
45 Kara Braxdon 1 Shavonte Zellous 24 Oleyinka Sanni 42 Crystal Kelly 23 Plenette Pierson 30 Katle Smith	16:33 28:40 2:43 DNP = 1 DND = 1	Right:	Shoulde	er Surg	0 7 0	1 5 0	2 7 0	2 5 0	3 4 0	5 9 0	1 3 0	3 2 2	0	1 0	1	
TOTALS PERCENTAGES VISITOR: Indiana Fever		27 .5%	65	6 35,3%	17	15 78	19 3.9%	17	24 TM	41 REB; 7	12	25 TOT	8 TO: 2	24 24 (28	7 PTS)	,
NO PLAYER	MN	FG	FGA	3P	3PA	FT	FTA	OR	DR	TOT	Α	PF	ST	TO	BS	PT
24 Tamika Catchings 32 Ebony Hoffman 8 Tammy Sutton-Brown 23 Katie Douglas 41 Tully Bevilagua	F36:03 F32:30 C29:50 G33:33 G21:38	6 5 4 5 0	13 5 9 10 5	1 0 1 0	6 1 0 3 3	9 2 0 3	11 3 0 8 2	1 1 0 1	8 4 3 1	9 5 4 1 2	5 2 2 1 2	4 3 4 1 3	6 3 2 5 0	4 2 3 1	0 1 2 1 0	2
31 Jessica Moore 20 Briann January 21 Tamecka Dixon 50 Jessica Devenport 14 Shay Murphy 34 Christina Wirth	11:04 21:58 6:49 6:36 DNP = 1		4 9 3 2 's Decis		0 4 0 0	0 2 0 4	0 2 0 4	0 1 0 0	202	1 3 0 2	3 1 0	1 2 1 0	0 0 0 2	0 0 0	0 0 0	
TOTALS PERCENTAGES		27	60 45.0%	5	17 29.4%	20 f	30 36.7%	5	22 TMF	27 EB: 10	16	19	18 TOT	11 TQ	4 13 (9	PT:
SCORE BY PERIODS Shock FEVER	1 15 17	2 23 22	3 20 21	4 17 19		FI	NAL 75 79									
Points in the Paint: Shock Second Chance Points: S							Bigges Lead (ock 6, Fl	EVER	R 7				

Times Tied: 9

Fast Break Points: Shock 16, FEVER 7

2009 Eastern Conference Finals Game 3 - Indiana 72, Detroit 67

INDIANAPOLIS -- Tamika Catchings ripped the ball out of the air after Detroit's final miss, and Indiana's players jumped into each other's arms.

Finally, the Fever will play for a championship.

The Fever advanced to the WNBA finals for the first time, beating the defending champion Shock 72-67 in Game 3 of the Eastern Conference Finals.

"Finally!" Catchings said. "I've been waiting for this for eight years. I don't want to get too excited; I want to finish it off."

The Fever, who were eliminated by the Shock the last three seasons, advanced to the finals to meet either Phoenix or Los Angeles.

The Fever and their Bankers Life Fieldhouse crowd, listed at 18,165 after Pacers president Larry Bird bought the entire balcony and gave the tickets away, roared at the

Tammy Sutton-Brown led the Fever with 17 points. Katie Douglas scored 14, and Ebony Hoffman and Catchings added 10 apiece. Catchings also had eight rebounds, five assists and three steals.

The Fever made their last 16 free throws, all in the fourth quarter.

Deanna Nolan had 16 points for Detroit, Alexis Hornbuckle scored 15 before fouling out with 18 seconds to play. Cheryl Ford finished with 12 points and 11 rebounds.

Hornbuckle drove the lane for a layup, trimming the deficit to 68-67 with 19 seconds left. Hornbuckle fouled Hoffman on the ensuing inbounds pass, and she swished both free throws for another three-point margin.

Nolan missed a 3-pointer, and the ball went to the Fever after it was tipped out of bounds. Nolan fouled Douglas on the inbounds pass, and she swished both free throws for the final margin with 8.5 seconds left. Nolan missed a 3-pointer and Catchings grabbed an emphatic rebound as time expired.

With Catchings guarding Nolan, the Shock missed four of their last five shots.

The Fever scored the last seven points of the first quarter and the first two of the second to build a 28-21 lead. But Nolan hit back-to-back 3-pointers to fuel a 12-0 run by the Shock that put the visitors ahead 33-28 with six minutes to play in the period.

WOMEN'S NATIONAL BASKETBALL ASSOCIATION OFFICIAL SCORER'S REPORT Playoffs Game #5 **FINAL BOX** 09/26/2009 Bankers Life Fieldhouse, Indianapolis, IN Officials: #9 Denise Brooks, #45 Tom Mauer, #55 Eric Brewton Time of Game: 2.07 Attendance: 18,165 (selfout) HOME: DETROIT SHOCK (1-2) MIN FG FGA 3P 3PA FT FTA OR DR TOT ST TO BS PTS NO PLAYER 6 Nikki Teasley 8:57 0 0 0 0 0 44 Taj McWilliams F 29:56 35 Cheryl Ford 14 Deanna Nolan 0 033:48 9 0 0 6 2 3 8 11 2 4 0 12 3 6 6 2 5 16 G 40:00 18 22 Alexis Hombuckle G36:55 10 0 0 3 2 5 6 3 0 45 Kara Braxton 20:19 0 0 6 3 Shavonte Zellous 24 Olavinka Sanni DNP - Coach's Decision DNF - Coach's Decision 42 Crystal Kelly 23 Plenette Pierson DND - Right Shoulder Surgery 30 Katie Smith DND - Low Back Pain TOTAL S 12 1 75.0% TMREB: 3 **PERCENTAGES** 43.9% 38.5% TOT TO: 24 (24 PTS) VISITOR: Indiana Fever (2-1) NO PLAYER MN FG FGA FT FTA OR TOT ST PTS 24 Tamika Catchings F35.18 32 Ebony Hoffman F34:05 16 Tammy Sutton-Brown C32:24 5 0 0 8 17 23 Katie Douglas Ô G31:50 3 41 Tully Bevilaqua G20:50 2 4 2 4 0 0 3 3 Ō 3 2 2 0 6 31 Jessica Moore 11:30 0 0 3 2 Briann January 21:58 0 0 0 Ô 21 Tamecka Dixon 10:04 6 0 Ô Ô 0 3 0 0 0 Jessica Davenport 0 14 Shay Murphy DNP - Coach's Decision DNP - Coach's Decision 34 Christina Wirth PERCENTAGES 37.7% 30.8% 90.3% TMREB: 6 TOT TO: 21 (28 PTS) SCORE BY PERIODS 2 3 FINAL 21 12 23 **FEVER** 26 14 9 72 Points in the Paint: Shock 28, FEVER 22 Biggest Lead: Shock 5, FEVER 7 Lead Changes: 18 Second Chance Points: Shock 15, FEVER 12 Times Tied: 16

Fast Break Points: Shock 5, FEVER 7

2009 WNBA Finals Game 1 - Phoenix 120, Indiana 116 (OT)

PHOENIX (AP) - The WNBA finals was supposed to feature Phoenix's offense against Indiana's defense. After one game, it was all offense

Cappie Pondexter missed a game-winning tip-in at the fourth-quarter buzzer then scored seven of her 23 points in overtime to help the Mercury beat the visiting Fever 120-116 in the highest-scoring game in WNBA history.

"If you didn't like women's basketball," Phoenix coach Corey Gaines said, "I think you do now."

Pondexter, frustrated and in foul trouble in the first half, scored the final five points to close out Game 1 of the best-of-five series. Penny Taylor scored 23 points and newly crowned league MVP Diana Taurasi had 22 for Phoenix

Katie Douglas tied it with a 3-pointer for Indiana with 7.1 seconds left in regulation, then scored eight in overtime for the Fever to reach a career playoff high 30 points. Ebony Hoffman had a career-high 27 on 12 of 14 shooting as the Fever set a franchise scoring record in just the second 100-point game in the club's history.

The Fever, though, are supposed to be built on defense. Did Indiana coach Lin Dunn think her team had that much offense in it?

"Sure I did," she said, "When the ball goes in we're really good,"

Indiana's Tamika Catchings had just eight points before fouling out with 2:42 left in overtime but harassed Taurasi into a 5 of 17 shooting night.

Rookie DeWanna Bonner's two free throws put Phoenix ahead 105-102 with 14.2 seconds left in regulation, then after a timeout, the Fever got the ball to the open Douglas, who sank the 3 that tied it.

The Mercury pushed downcourt, where Bonner missed a driving layup, but Pondexter went up for the uncontested tip-in. Her shot bounced off the rim to send the game into overtime

The lead changed hands six times in overtime. Douglas' 15-footer gave Indiana its final lead at 116-115 with 1:40 left. Pondexter scored on a drive to put the Mercury ahead 117-116 with 1:27 to go, then sank a 16-footer with 20.2 seconds to go to make it 119-116. She finally finished off the Fever by making one of two free throws with 3 seconds to play.

enter Pho	eniv A	7		Playo	ffs G	ame #6							F	INAL	BO)
			y, #45	Tom N	buer										
(0-1) MIN	FG	FGA	3P	зРА.	FT	FTA	OR	DR	тот	Α	PF	ST	то		PTS
F31:07 F37:48 C37:31 G40:22 G32:40	2 12 8 12 4	7 14 17 21 6	1 2 0 4 2	4 2 0 7 4	3 1 3 2 4	3 1 5 2 4	1 1 3 0 0	57331	6 8 6 3 1	5 2 1 2 4		2	23322	2 0 0 0	19
DNP-0	Coach	's Decis	sion	0 0 4	1 0 2	2 0 2	0 0	1 0 1	2 0 1	0 0 7	4 0 4	2 0 0	0 2	0 0	12
	45	81	10	21	16	19	6	- 21 TMB	27 EB: 13	21	30	8	14 ro 1	2 5 (02)	116 PT9
	ř														
F33:11 F22:20 C25:32 G33:39	8 1 5 5 4	14 3 9 17 8	1 0 2 3 3	2 0 5 8 3	6 1 2 9	7 2 2 11	2 1 1 2 1	1 2 4 7 3	3 3 5 9 4	3 1 0 6	3 1 3 5 4	1 0 2	1 2 5 3	0 0 2 0 0	2
9:54 24:46 19:28 27:14 DNP = 0	2 5 1 7	5 9 1 10 's Decis	1 0 0 2	0 0 3	0 5 0 7	0 6 0 8	0 4 0 1	0 1 3 1	0 5 3 2	3 0 0 2	0 2 1	0 1 0 2	0 1 1 0	0 2 0	18
DNP = 0	38	76	12	22	32	38	12	22	34	18	20				120
1 31	2 22	50.0% 3 33	4 19	0T				TMR	EB: 10)		TOT	TO: 1	4 (17	PTS:
	enter, Pho- eau, #8 D F (0-1) MN F 31:07 F 37:48 G 30:21 G 30:240 14:41 3:41 3:41 3:41 5:41 DNP = (DNP = (riter, Phoenix, A reau, #8 Daryl H riter Min FG F31:07 2 F37:48 12 G32:40 4 14:41 2 3:41 1 27:10 4 DNP - Coach DNP - Coach DNP - Coach DNP - Coach F33:41 8 F32:20 1 C25:32 5 G33:39 5 G38:46 4 9:54 2 24:46 5 19:28 7 DNP - Coach	## Control of the con	### Phoenix AZ ### Ph	rrer, Phoenix, AZ eau, #8 Daryl Humphrey, #45 Tom N r 0-1) MN FG FGA 3P 3PA F31:07 2 7 1 4 F33:748 12 14 2 2 16 33:31 8 17 0 0 3:41 1 2 21 4 0 3:41 1 2 0 0 3:41 1 2 0 0 3:41 1 2 0 0 3:41 1 2 0 0 3:41 1 2 0 0 3:41 1 2 0 0 3:41 1 2 0 0 3:41 1 2 0 0 3:41 1 2 0 0 3:41 1 2 0 0 3:41 1 2 0 0 3:41 1 2 0 0 3:41 1 2 0 0 3:41 1 2 0 0 3:41 1 2 0 0 3:41 1 2 0 0 3:41 1 2 0 0 3:41 1 2 0 0 0 3:41 1 2 0 0 0 0 0 0 0 0 0 0 0 0 0 0 0 0 0 0 0	### Part	### Playoffs Game ####################################	### Playoffs Game ### Playoffs	### Process of Parameters of P	### Playoffs Game ### Playoffs	Playoffs Game #6 required; Phoenix, AZ required; Playoffs Came #6 r	### Playoffs Game ##6 ### Playoffs Game ##6	### Playoffs Game ##6 Fig. Fig.	Figure 1. Section 1. S	FINAL PRINCIPLE STATE AND ALTER AND

2009 WNBA Finals Game 2 – Indiana 93, Phoenix 84

PHOENIX (AP) - The Tamika Catchings-Diana Taurasi matchup is at the heart of these WNBA Finals. Give Game 2 to Catchings, on offense AND defense.

The Indiana star fell one rebound shy of the first triple-double in WNBA finals history and the Fever beat the Phoenix Mercury 93-84 to square the best-of-five series 1-1.

After scoring just eight points and fouling out in Game 1, Catchings had 19 points, 11 assists (tying a finals record) and nine rebounds to help the Fever steal home-court advantage in the series with the next two games in Indianapolis.

The WNBA defensive player of the year for the third time, Catchings also harassed the league MVP Taurasi into a 7-for-22 shooting night. Taurasi finished with 20 points, going 2 of 10 on 3-pointers.

There hasn't been a triple-double in any WNBA game since 2005 and it's happened only once in the playoffs. When Catchings, runner-up to Taurasi in the MVP voting, needed only two rebounds in the final six-plus minutes, it looked as if she would get there. But her ninth didn't come until there was just 28 seconds to play.

The cold-shooting Mercury were without supersub Penny Taylor most of the second half. The Aussie, who scored all 14 of her points in the first half, took an elbow from Indiana rookie Briann January and left with a cut lip with 3:33 to play in the third quarter.

January, a standout at nearby Arizona State, finished with 16 points on 5-of-7 shooting, 3 of 4 on 3-pointers.

The Mercury struggled on offense two nights after a 120-116 overtime victory in Game 1, the highest-scoring contest in WNBA history. Phoenix shot 39.7 percent for the game and was just 5 of 20 in the third quarter, when the Fever built a 17-point lead.

Catchings led six Indiana players in double figures. Ebony Hoffman scored 16. Katie Douglas and Tammy Sutton-Brown each scored 14, and Jessica Davenport had 10.

Temeka Johnson had 14 for Phoenix. Pondexter shot 5 of 16 - 0 of 4 on 3s - en route to 12 points, Tangela Smith also scored 12 for the Mercury.

The Fever, in their first WNBA finals, took control with a 12-2 run, going up 71-55 after Catchings made two free throws with 2 1/2 minutes left in the third quarter. Davenport scored the first five points of the run.

A late 14-5 run cut the Fever's lead to 85-80 on Taurasi's layup with 1:23 to play. But Sutton-Brown responded with a basket inside, then January and Douglas put the game away with free throws.

WOMEN'S NATIONAL B 10/01/2009 US Airways C Officials: #39 Michael Pri	enter, Ph	oenix,	AZ		Play		ame #7				21 1 1	JINE.		RER'S F	INAL	вох
VISITOR: Indiana Fever		FG	FGA		зра	FT	FTA	OR	D.D.	тот	- 1	PF		endan TO	ce: 1	
24 Tamika Catchings 32 Ebony Hoffman 8 Tammy Sutton-Brown 32 Katie Douglas 41 Tully Bevilaqua	F35:42 F33:31	8 6 5 3 0	17 13 10 7 3	0 0 1 0	3 1 0 4 2	3 4 4 7 0	3 5 5 8 0	1 0 1 2	8 5 7 5 3	9 5 8 7 4	11 0 0 3 1	3 4 1 1 4	2 1 0 0 1	4 2 1 1 2	0 0 1 2 0	19 16 14 14
31 Jessica Moore 20 Briann January 50 Jessica Davenport 21 Tamecka Dixon 34 Christina Wirth	10:28 20:28 11:51 4:42 0:25 DNP = 0	1 5 4 1 0	3 7 6 1	0 3 0	0 4 0 0	0 3 2 0	0 4 4 0 0	2 0 0 0	1 2 2 0 0	3 2 2 0 0	1 0 0	2 4 1 1 0	0 0 0	0 0 0 0	3 0 0	16 10 2
14 Shay Murphy TOTALS PERCENTAGES		33	67 49.3%	4	14 28.6%	23	29 '9.3%	₹.	33 TM	40 REB: 6	17	21	5 TOT	10 [O: 1:	7 2 (12	go PTS
HOME: PHOENIX MERC NO PLAYER	URY (1-1) MIN	FG	FGA	3P	ЗРА	FT	FTA	OR	DR	TOT	A	PF	ST	TO	BS	PTS
23 Cappie Pondexter 43 Lecoe Willingham 50 Tangela Smith 3 Diana Taurasi 2 Tameka Johnson	F31:20 F20:01 C28:03 G33:34 G26:25	5 2 5 7 4	16 6 6 22 8	0 0 2 2 2	4 0 2 10 3	2 0 0 4 4	2 0 0 5 6	2 3 1 2 1	2 2 5 5 1	4 5 6 7 2	4 1 0 3 5	5 2 4 5	1 1 1 1 0	2 0 0 3	0 2 0 4 0	12 12 20 14
11 Ketia Swanier 24 DeWanna Bonner 30 Nicole Ohlde 13 Penny Taylor 33 Kelly Mazzante 21 Brooke Smith	13:35 19:59 11:57 11:30 3:36 DNP = 0	0. 1 4 0 Coach	2 6 3 4 0 's Decis	0 0 0 2 0 sion	2 0 0 2 0	0 4 0 4 0	0 6 0 5	0 2 0 0 0	2 3 2 2 0	2 5 2 2 0	0 1 0 1	0 2 3 2 0	0 1 0 0	2 0 1 2 0	0 2 1 0 0	0 6 2 14
TOTALS PERCENTAGES		29	73 39.7%	8	23 34.8%	18	24 '5.0%	11	24 TMB	35 EB: 10	15	24	5 TOT:	11 (0: 1	9 (17	84 PTS
SCORE BY PERIODS Fever MERCURY	1 31 24	2 17 21	3 29 18	4 16 21		93 84							700		8.7	
Points in the Paint: Fever Second Chance Points: Fest Break Points: Fever	ever9, N	ERCU	JRY9				Bigges Lead (Times	Chang	es: 4	ver 17,	MER	CUR'	74			

2009 WNBA Finals Game 3 – Indiana 86, Phoenix 85

INDIANAPOLIS (AP) - Ebony Hoffman's two big plays put the Indiana Fever one wir away from their first WNBA title. She hit the jumper that gave her team a one-point lead with 57 seconds left, then blocked Tangela Smith's shot with a second remaining to help Indiana defeat Phoenix 86-85 in Game 3 of the finals. The Fever took a 2-1 lead in the series and can clinch the championship with a win at home in Game 4.

Indiana forward Tamika Catchings said Hoffman has been a force since going through a slump at the end of the regular season.

"In the playoffs, she's stepped up her game and done such big things, especially in the Phoenix series, playing unbelievable, out of her mind," Catchings said. "That's awesome to see that, especially with the hard work she's put in over the years."

Hoffman, who led Indiana with 18 points, did it all with a sprained right shoulder. She left the game with 7:21 left and returned with 3:40 to play.

Catchings had 14 points, 12 rebounds and seven assists, Briann January scored 17 points, and Katie Douglas had 15.

Cappie Pondexter led Phoenix with 23 points and Le'coe Willingham added 17. Diana Taurasi, the league's MVP, scored 18 points but shot 6-for-16 from the field.

The lead seesawed throughout the fourth quarter.

Hoffman's long shot from the left corner put Indiana ahead in the final minute. The officials reviewed it to determine if she was behind the arc and concluded it was a 2-pointer, giving Indiana an 86-85 lead.

Pondexter rushed downcourt and missed a layup, and Catchings rebounded. Ther Indiana missed twice in close, but got the offensive rebound. January dribbled the bal out of bounds with 22 seconds left, though, to give Phoenix a final chance.

Phoenix wasn't looking for Smith on the play. "It was designed for Penny (Taylor),' Pondexter said. "I think I overthrew the pass and it ended up in Tangela's hands Tangela got a decent look, and Ebony blocked the shot. We had numerous chances to get a good-looking shot. We didn't execute. Sometimes, that happens."

There were seven lead changes and three ties in the second half.

The series has been tight throughout, with Phoenix winning Game 1 in overtime and Indiana taking Game 2, 93-84.

09/29/2009 Bankers Life I Officials: #22 June Court					Eric Bre	wton							Tim	e of G	ame:	2.0
											A	ttend	ance:	18,16	5 (Se	llou
VISITOR: Phoenix Merc NO PLAYER	ury (1-2) MIN	FG	FGA	3P	ЗРА	FT	FTA	OR	DR	тот	Α	PF	ST	то	BS	PT
23 Cappie Pondexter 43 Le'coe Willingham 50 Tangela Smith 2 Tameka Jöhnson 3 Diana Taurasi	F33:29 F29:22 C30:06 G20:44 G36:36	11 7 2 2 6	22 11 11 5 16	1 0 1	2 0 4 2 8	0 3 0 0 5	0 3 0 0 7	3 4 2 0 0	2 1 8 3 7	5 5 10 3 7	8 0 1 2 1	1 4 1 2 3	2 1 2 0 0	0 1 2 4 3	0 1 1 1 0	1
30 Nicole Ohlde 13 Penny Taylor 24 DeWanna Bonner 11 Ketia Swanier 33 Kelly Mazante 21 Brooke Smith	9:54 :27:32 8:50 3:24 0:03 DNP = 0	3 4 1 0 0	4 7 3 0 0 's Decis	0 0 0 0 0	0 1 0 0	0 2 0 0 0	0 2 0 0	0 2 0 0	3 1 0 0	0 5 1 0	0 2 0 0 0	1 4 2 0 0	0 0 0 0	0 0 2 0 0	0 0 0	1
TOTALS PERCENTAGES		36	79 45.6%	3	17 17.6%	10	12 33.3%	11	25 TMR	36 EB: 12	14	18	5 TOT :	12 TO: 1:	3 2 (17	-8 PTS
HOME: INDIANA FEVER	(2-1) MIN	FG	FGA	3P	зра.	FT	FTA	OR	DR	тот	A	PF	ST	то	BS	PT
24 Tamika Catchings 32 Ebony Hoffman 8 Tammy Sutton-Brown 23 Katie Douglas 41 Tully Bevilaqua	F37:52 F29:02	3 6 4 6 2	12 7 12 17 6	1 2 0 3	3 3 0 8 3	7 4 1 0 0	10 4 2 0	0 1 1 5 0	12 3 3 1	12 4 4 6	7 0 0 7 0	1 5 1 4 0	4 0 1 1 0	4 3 2 2	3 2 2 1 0	1
31 Jessica Moore 20 Briann January 21 Tamecka Dixon 50 Jessica Davenport	17:56 25:39 4:10 3:23	2 5 2 0	3 8 2 2	0 3 0	0 4 0 0	0 4 0	0 4 0 0	1 0 0	0 1 0 1	1 2 0	0 2 0 1	2 0 1	0 0 0 0	0 1 0 0	1 0 0	1
14 Shay Murphy 34 Christina Wirth	DNP = 0															
TOTALS PERCENTAGES		30	69 43.5%	10	21 17.6%	16	20 30.0%	9	22 TM	31 REB: 9	17	15	6 TOT	13: TO:	9 13 (9	8 PTS
SCORE BY PERIODS Mercury FEVER	1 17 24	2 30 20	3 20 26	4 18 16	FIN	85 86										
Points in the Paint: Merci	ury 52, FE	VER 2					Bigges	st Lear	d Me	rcury 7	FEV	ER 1	ά			

2009 WNBA Finals Game 4 – Phoenix 90, Indiana 77

INDIANAPOLIS (AP) - The high-scoring Phoenix Mercury saved their season with defense. The Indiana Fever led the WNBA finals series 2-1 and had a chance to clinch their first title in front of an active sellout crowd that included local celebrities such as Indianapolis Colts players Peyton Manning and Reggie Wayne. None of that mattered as the Mercury beat the Fever 90-77 to tie the series and force Game 5 in Phoenix.

Indiana shot 2-for 13 in the fourth quarter, stifling any chance it had of overcoming the 72-65 deficit it faced going into the period. The Fever scored 12 points in the quarter, the third-lowest total in a fourth quarter in finals history.

While Phoenix defended well, Indiana's stagnant offense helped. Tamika Catchings led Indiana with 24 points and 12 rebounds. She shot 11-for-17 and Ebony Hoffman scored 17 points on 7-for-10 shooting. The rest of the team shot 11-for-44.

All-Star Katie Douglas, who was hoping to celebrate a clinching win in her hometown, scored seven points on 2-for-14 shooting.

Indiana's bench, which both coaches had said was the reason the Fever were leading the series, struggled on Wednesday. The Fever bench shot a combined 2-for-16 from the field.

Indiana rookie reserve Briann January, whose quickness had been a matchup nightmare for the Mercury, shot 1-for-9 and finished with eight points.

Phoenix's offense was in tune as usual. Cappie Pondexter scored 22 points, Penny Taylor added 17 points and Taurasi and Smith each scored 16.

Phoenix shot 72 percent from the field in the first quarter to jump out to a 33-22 lead. The Fever held the Mercury to 16 points in the second quarter and cut their deficit to 49-47 at the half.

Indiana tied the score at 59 on a layup by Catchings with 4:30 left in the third quarter, but Phoenix went on a quick 6-0 run to force a timeout and put the fans, who had been standing in anticipation of a Fever lead, back in their seats. The Mercury extended their lead to 72-65 at the end of the third quarter.

Indiana trimmed its deficit to 72-68 on a steal and layup by Catchings, but the Fever went cold and the Mercury pulled away with a 12-2 spurt. A 3-pointer by Taylor made it 84-70 with 2:33 to go.

WOMEN'S NATIONAL B						ffs G	me #9			10	OFFIC	CIAL	SCOF	RER'S	REP	
10/7/2009 Bankers Life Fi Officials: #9 Denise Broo					ırt Walk	er					Á	ttend:		e of G 18,16		
VISITOR: Phoenix Merc NO PLAYER	ury (2-2) MIN	FG	FGA	3P	ЗРА	FT	FTA	OR	DR	тот	A	PF	ST	то		PTS
23 Cappie Pondexter 43 Le'coe Willingham 50 Tangela Smith 2 Tameka Johnson 3 Diana Taurasi	F35:23 F31:58 C33:10 G20:57 G33:56	7 3 6 3 7	15 8 10 6 16	1 0 4 2 2	5 0 6 3 8	7 2 0 2 0	8 2 0 2 0	1 0 0	5 7 4 3 5	5 8 5 3 5	7 1 1 5 0	5 3 5 3	2 0 2 0 1	1 3 0 2 3	0 1 0 1	22 8 16 10 16
13 Penny Taylor	29:44	6	12	4	2	4.	5	4	2	3	3	1	1	2	0	17
24 DeWanna Bonner 30 Nicole Ohlde 33 Kelly Mazzante 21 Brooke Smith 11 Ketia Swanier	8,02 6:50 DNP - 0 DNP - 0	oach'	s Decis	ion	0	1 0	0	1	1.1	1	0	0	0	0	0	0
TOTALS PERCENTAGES		32	67 47.8%	10	24 11.7%	16	19 4.2%	4	28 TM	32 REB: 9	17	19	6 TOT	11 TO: 1	2 3 (14	.90 PTS
HOME: INDIANA FEVER NO PLAYER	(2-2) MIN	FG	FGA	3P	3PA	ÉΤ	FTA	OR	DR	TOT	A	PF	ST	то	BS	PTS
24 Tamika Catchings 32 Ebony Hoffman 8 Tammy Sutton-Brown 23 Katie Douglas 41 Tully Bevillaqua 20 Briann January 31 Jessica Moore 21 Tamecka Dovon 50 Jessica Døvernort	F34:56 F35:07 F31:15 G34:37 G16:40 23:20 9:21 10:27 3:15	11 7 5 2 2 1 0	17 10 10 14 4 9 2 3	0 1 0 1 0 0 0 0 0 0 0	2 2 0 7 2 4 0 1 0	2 2 2 2 0 6 2 0	2 3 4 2 0 8 2	4 0 1 1 0 1 2 0 1	8 8 2 3 1 1 1 2 0	12 8 3 4 1 2 3 2	4 0 4 0 2 0 0	4 4 2 0 2 2 6 1 0	3 2 1 1 0 0 0 0 0	3 2 3 2 0 1 0 0	1 1 0 1 0 0 0 2	24 17 12 7 4 8 2
14 Shay Murphy 34 Christina Wirth	1:02 DND - S	0	ō	0	0	0	0	Ô	0	Ó	Ö	1	0	0	0	Č
TOTALS PERCENTAGES		29	71 40.8%	-2	18 11.1%	17	22 7.3%	10	26 TM	.36 REB; 8	10	22	8 TOT	11 (0; 1	6 1 (20	77 PTS
SCORE BY PERIODS Mercury FEVER	1 33 22	2 16 25	3 23 18	4 18 12	FI	90 77										
LE ALLA			100													

Times Tied 5

Fast Break Points: Mercury 9, FEVER 12

2009 WNBA Finals Game 5 - Phoenix 94, Indiana 86

PHOENIX (AP) – The Phoenix Mercury held off a late rally by the tenacious Indiana Fever for a 94-86 victory in a deciding Game 5.

League and finals MVP Diana Taurasi scored 26 points, Pondexter had 24, and Taylor made two crucial free throws with 37.7 seconds left for the Mercury, who won the last two games to take the intense series 3-2.

Tammy Sutton-Brown scored 22 points, and Jessica Davenport had a career-high 18 for Indiana in its first finals appearance. Tamika Catchings added 16 points and nine rebounds for the Fever.

Sutton-Brown pointed to the crucial home loss in Game 4.

"We had an opportunity to close it out at home, and we let that one slip away," she said, "but I think we came out and fought hard tonight. Phoenix is a great team. I think it was a great series. It was great for the WNBA."

Indiana rallied from 10 down in the second half to tie it at 80 on Sutton-Brown's layup with 4:29 to play, then Tangela Smith made two 3-pointers, her only field goals of the night, to put the Mercury ahead for good.

Her second, after Davenport scored for Indiana, put Phoenix ahead 86-82 with 3:34 to go.

Pondexter's 9-footer made it 88-82 with 2:22 left, but the Fever - who had led the series 2-1 - weren't finished. Davenport's inside basket cut it to 88-84, then Catchings' rebound basket made it 88-86 with 2:07 to play.

On the Mercury's next possession, Taylor took the ball and drove the lane into a crowd of defenders. Davenport was called for the foul, and Taylor's two free throws made it 90-86. Two free throws apiece by DeWanna Bonner and Taurasi provided the final margin.

Taylor added 14 points and Bonner 13 for Phoenix. Katie Douglas had her second straight rough shooting night. The Indiana star was 4 of 14 for 13 points after going 2 of 14 in Game 4. The Mercury made 10 of 17 3s.

After a cold-shooting first quarter, the Mercury turned it on with one of their best 10 minutes of the season, shooting a finals record 76.5 percent (13 of 17) - and they even missed their last two shots - in a second-quarter blitz.

Phoenix also set a finals second-quarter record for points, outscoring Indiana 35-19 to take a 51-42 lead at the break.

Taurasi, after struggling with her shot against Catchings' defense in the first four games, was 5 for 5 in a 13-point second quarter, three of them 3-pointers.

10/09/2009 US Ainways (me #10)							INAL	
Officials: #39 Michael Pr		e Blau	ch, #55	Eric E	3newton						A	ttend		e of G 17,31		
VISITOR: Indiana Feve NO PLAYER	r (2-3) MIN	FG	FGA	3P	3PA	FT	FTA	OR	DR	TOT	A	PF	ST	то	BS	PTS
24 Tamika Catchings	F37:07	- 6	13	2	4	2	4	1	8	9	6	4	5	1	2	16
32 Ebony Hoffman	F 19:35	2	8	0	2	0	0.	1	1	2	0	5	0	0	Û	
8 Tammy Sutton-Brown	1 C27:38	8	13	0	0	6	9	1	4	5	1	3	0	5	Û	2
32 Katie Douglas	G38:17	4	14	1	9	4	4	1	3	4	9	2	1	1	0	1.
41 Tully Bevilaqua	G 16:39	1	2	- 1	1	0	0	0	1	1	3	1	0	0	0	3
20 Briann January	23:21	3	7	2	3	0	1	4	T	2	4	3	1	Ů.	0	8
31 Jessica Moore	7:25	0	3	0	0	0	0	1	1	2	0	1	1	0	0	(
21 Tamecka Dixon	4:36	0	3	0	0	0	Ü	2	0	2 2 2	0	Ö	0	0	0	(
50 Jessica Davenport	17:53	8	11	0	0	2	2	0	2	2	1	3	0	3	2	18
34 Christina Wirth	7:30	1	1	0	0	0	0	0	2	2	Û	1	0	1	0	2
		Vanalo	'e Doois	rion												
14 Shay Murphy	DNP = 0	POSCII	9 DARCE	erder.												
14 Shay Murphy TOTALS	DNP = 0	33	75	6	19	14	20	8	23	31	24	23	8	9	4	
14 Shay Murphy	DNP = 0	33	1000	6	19 31.6%		20 0.0%			31 EB: 16				9 [0: 1		er PTS
14 Shay Murphy TOTALS PERCENTAGES		33	75	6												
14 Shay Murphy TOTALS PERCENTAGES HOME: PHOENIX MERC NO PLAYER		33	75	6					TMR						0 (14	PTS
14 Shay Murphy TOTALS PERCENTAGES HOME: PHOENIX MERC NO PLAYER 23 Cappie Pondexter	CURY (3-2) MIN F33:24	33 FG	75 44.0% FGA 20	6 3 3P	31.6%	FT 0	0.0% FTA	OR 2	DR 2	EB: 16	A 2		ST	FO: 11	0 (14	PTS
14 Shay Murphy TOTALS PERCENTAGES HOME: PHOENIX MERC NO PLAYER 23 Cappie Pondexter 43 Le'coe Willingham	CURY (3-2) MIN F33:24 F26:09	33 FG 11 2	75 44.0% FGA 20 3	3P 2 0	3PA 4 0	FT FT	0.0% FTA 0 3	OR 2 2	DR 2	TOT 4 5	A 2	PF 2	ST 0	TO 0	BS 0 1	PTS
14 Shay Murphy TOTALS PERCENTAGES HOME: PHOENIX MERC NO PLAYER 23 Cappie Pondexter 43 Le'coe Willingham 50 Tangela Smith	F 33:24 F 26:09 G 30:47	33 FG 11 2 2	75 44.0% FGA 20 3 5	3P 2 0 2	3PA 4	FT 0 3 0	0.0% FTA 0 3	OR 2 2 2 2	DR 2 3 6	TOT 4 5	A 2 2 2 2	PF 2 1 5	ST 0 0 1	TO 0 4 0	BS 0 1 2	PTS 2/2
14 Shay Murphy TOTALS PERCENTAGES HOME: PHOENIX MERC NO PLAYER 23 Cappie Pondexter 43 Le'coe Willingham 50 Tangela Smith 3 Diana Taurasi	F.33:24 F.26:09 G.30:47 G.37:00	33 FG 11 2 2 7	75 44.0% FGA 20 3 5	3P 2 0 2 4	3PA 4 0	FT 0 3 0 8	00% FTA 0 3 0 8	OR 2 2 2 0	DR 2 3 6 6	TOT 4 5 8 6	A 2 2 2 4	PF 2 1 5 4	ST 0 0 1 1	TO 10 10 10 10 10 10 10 10 10 10 10 10 10	BS 0 1 2 3	PTS
14 Shay Murphy TOTALS PERCENTAGES HOME: PHOENIX MERC NO PLAYER 23 Cappie Pondexter 43 Le'coe Willingham 50 Tangela Smith	F 33:24 F 26:09 G 30:47	33 FG 11 2 2	75 44.0% FGA 20 3 5	3P 2 0 2	3PA 4 0	FT 0 3 0	0.0% FTA 0 3	OR 2 2 2 2	DR 2 3 6	TOT 4 5	A 2 2 2 2	PF 2 1 5	ST 0 0 1	TO 0 4 0	BS 0 1 2	
14 Shay Murphy TOTALS PERCENTAGES HOME: PHOENIX MERC NO PLAYER 23 Cappie Pondexter 43 Le'coe Willingham 50 Tangela Smith 3 Diana Taurasi	F.33:24 F.26:09 G.30:47 G.37:00	33 FG 11 2 2 7	75 44.0% FGA 20 3 5	3P 2 0 2 4	3PA 4 0	FT 0 3 0 8	0.0% FTA 0 3 0 8 0 7	OR 2 2 2 0	DR 2 3 6 6	TOT 4 5 8 6	A 2 2 2 4	PF 2 1 5 4	ST 0 0 1 1 1 1	TO 10 10 10 10 10 10 10 10 10 10 10 10 10	BS 0 1 2 3	PTS 20
14 Shay Murphy TOTALS PERCENTAGES HOME: PHOENIX MERC NO PLAYER 23 Cappie Pondexter 43 Le'coe Willingham 50 Tangela Smith 3 Diana Taurasi 2 Tameka Johnson	F33:24 F26:09 G37:00 G 19:35	33 FG 11 2 2 7	75 44.0% FGA 20 3 5 15 6	3P 2 0 2 4 1 1 0 0	3PA 4 0	FT 0 3 0 8 0	0.0% FTA 0 3 0 8 0	OR 2 2 2 0 0 1 0	DR 2 3 6 6 1	TOT 4 5 8 6 1	A 2 2 2 4 0 5 0	PF 2 1 5 4 1 2 0	ST 0 0 1 1 1 0 0	TO 0 4 0 3 2 2 0	0 (14 BS 0 1 2 3 0	PTS 20 20 20 20 10
14 Shay Murphy TOTALS PERCENTAGES HOME: PHOENIX MERC NO PLAYER 23 Cappie Pondexter 43 Lecoe Willingham 50 Tangela Smith 3 Diana Taurasi 2 Tameka Johnson 13 Penny Taylor	F33:24 F26:09 C30:47 G37:00 G19:35 30:11 13:51 9:03	33 FG 11 2 7 1 3 4 0	75 440% FGA 20 3 5 15 6 6 7	3 P 2 0 2 4 1 1 0 0	37A 4 0 4 7 1	FT 0 3 0 8 0 7	0.0% FTA 0 3 0 8 0 7	OR 2 2 2 0 0 1	DR 2 3 6 6 1 3	TOT 4 5 8 6 1 4	A 2 2 2 4 0 5	PF 2 1 5 4 1 2	ST 0 0 1 1 1 0	TO 10 10 10 10 10 10 10 10 10 10 10 10 10	0 (14 BS 0 1 2 3 0 0	PTS 20 20 20 10
14 Shay Murphy TOTAL S PERCENTAGES HOME: PHOENIX MERC NO PLAYER 23 Cappie Pondexter 43 Le'coe Willingham 50 Tangela Smith 3 Diana Taurasi 2 Tameka Johnson 13 Penny Taylor 24 DeWanna Bonner 30 Nicole Ohlde 33 Kelly Mazzante	F33:24 F36:09 G30:47 G37:00 G19:35 30:11 13:51 9:03 DNP=0	FG 11 2 2 7 1 3 4 0 Coach	75 44.0% FGA 20 3 5 15 6 7 1 's Decis	3 P 2 0 2 4 1 1 0 0 0 sion	3PA 4 0 4 7 1 1 0	FT 0 3 0 8 0 7 5	0.0% FTA 0 3 0 8 0 7 5	OR 2 2 2 0 0 1 0	DR 2 3 6 6 1 3 3	TOT 4 5 8 6 1 4 3	A 2 2 2 4 0 5 0	PF 2 1 5 4 1 2 0	ST 0 0 1 1 1 0 0	TO 0 4 0 3 2 2 0	0 (14 BS 0 1 2 3 0 0 1	PTS 20 20 20 10
14 Shay Murphy TOTALS PERCENTAGES HOME: PHOENIX MERC NO PLAYER 23 Cappie Pondexter 43 Lefoce Willingham 50 Tangela Smith 3 Diana Taurasi 2 Tameka Johnsori 13 Penny Taylor 24 DeWanna Bonner 30 Nicole Ohlde 31 Kelly Mazzante 21 Brooke Smith	F33:24 F33:24 F36:09 G37:00 G19:35 30:11 13:51 9:03 DNP=(FG 11 2 2 7 1 3 4 0 Coach Coach	75 44.0% FGA 20 3 5 15 6 6 7 1 's Decis	3 P 2 0 2 4 1 1 0 0 sion	3PA 4 0 4 7 1 1 0	FT 0 3 0 8 0 7 5	0.0% FTA 0 3 0 8 0 7 5	OR 2 2 2 0 0 1 0	DR 2 3 6 6 1 3 3	TOT 4 5 8 6 1 4 3	A 2 2 2 4 0 5 0	PF 2 1 5 4 1 2 0	ST 0 0 1 1 1 0 0	TO 0 4 0 3 2 2 0	0 (14 BS 0 1 2 3 0 0 1	PTS 20 20 20 10
14 Shay Murphy TOTAL S PERCENTAGES HOME: PHOENIX MERC NO PLAYER 23 Cappie Pondexter 43 Le'coe Willingham 50 Tangela Smith 3 Diana Taurasi 2 Tameka Johnson 13 Penny Taylor 24 DeWanna Bonner 30 Nicole Ohlde 33 Kelly Mazzante	F33:24 F36:09 G30:47 G37:00 G19:35 30:11 13:51 9:03 DNP=0	FG 11 2 2 7 1 3 4 0 Coach Coach	75 44.0% FGA 20 3 5 15 6 6 7 1 's Decis	3 P 2 0 2 4 1 1 0 0 sion	3PA 4 0 4 7 1 1 0	FT 0 3 0 8 0 7 5	0.0% FTA 0 3 0 8 0 7 5	OR 2 2 2 0 0 1 0	DR 2 3 6 6 1 3 3	TOT 4 5 8 6 1 4 3	A 2 2 2 4 0 5 0	PF 2 1 5 4 1 2 0	ST 0 0 1 1 1 0 0	TO 0 4 0 3 2 2 0	0 (14 BS 0 1 2 3 0 0 1	PTS 20 20 20 10
14 Shay Murphy TOTALS PERCENTAGES HOME: PHOENIX MERC NO PLAYER 23 Cappie Pondexter 43 Le'coe Willlingham 50 Tangela Smith 3 Diana Taurasi 2 Tameka Johnson 13 Penny Taylor 24 DeWanna Bonner 30 Nicole Orlide 33 Kelly Mazzante 21 Brooke Smith 11 Keita Swanier TOTALS	F33:24 F33:24 F36:09 G37:00 G19:35 30:11 13:51 9:03 DNP=(33 11 2 2 7 1 3 4 0 0 Coachi Coachi 30	75 44.0% FGA 20 3 5 15 6 6 7 1 's Decis 's Decis 's Decis	3P 2 0 2 4 1 1 0 0 sion sion	3PA 4 0 4 7 1 1 0 0	FT 0 3 0 8 0 7 5 1	0.0% FTA 0 3 0 8 0 7 5 2	OR 2 2 2 0 0 1 0	DR 2 3 6 6 1 3 3 1	TOT 4 5 8 6 1 4 3 1	A 2 2 2 2 4 0 5 0 0	PF 2 1 5 4 1 2 0 2 2	ST 0 0 1 1 1 0 0 0	TO 10 4 0 3 2 2 0 0 0	BS 0 (14 2 3 0 0 1 0 0 7	PTS 24 24 13 14 15 15 16 15 16 15 16 16 16 16 16 16 16 16 16 16 16 16 16
14 Shay Murphy TOTALS PERCENTAGES HOME: PHOENIX MERC NO PLAYER 23 Cappie Pondexter 43 Le'coe Willingham 50 Tangela Smith 3 Diana Taurasi 2 Tameka Johnson 13 Penny Taylor 24 DeWanna Bönner 30 Nicole Ohide 33 Kelly Mazzante 21 Brooke Smith 11 Keita Swanier	F33:24 F33:24 F36:09 G37:00 G19:35 30:11 13:51 9:03 DNP=(33 11 2 2 7 1 3 4 0 0 Coachi Coachi 30	75 44.0% FGA 20 3 5 15 6 7 1 's Decis's Decis's Decis's	3P 2 0 2 4 1 1 0 0 sion sion	3PA 4 0 4 7 1 1 0 0	FT 0 3 0 8 0 7 5 1	0.0% FTA 0 3 0 8 0 7 5 2	OR 2 2 2 0 0 1 0 0	DR 2 3 6 6 1 3 3 1	TOT 4 5 8 6 1 4 3 1	A 2 2 2 2 4 0 5 0 0	PF 2 1 5 4 1 2 0 2 2	ST 0 0 1 1 1 0 0 0	TO 10 4 0 3 2 2 0 0	BS 0 (14 2 3 0 0 1 0 0 7	PTS 24 24 13 14 15 15 16 15 16 15 16 16 16 16 16 16 16 16 16 16 16 16 16
14 Shay Murphy TOTALS PERCENTAGES HOME: PHOENIX MERC NO PLAYER 23 Cappie Pondexter 43 Le'coe Willingham 50 Tangela Smith 3 Diana Taurasi 2 Tameka Johnson 13 Penny Taylor 24 DeWanna Bonner 30 Nicole Ohlde 33 Kelly Mazzante 24 Teoke Smith 11 Keita Swanier TOTALS PERCENTAGES	F33:24 F36:09 G37:00 G19:35 30:11 13:51 9:03 DNP=(FG 11 2 2 7 1 3 4 0 0 Coach Coach 30	75 44.0% FGA 20 3 5 15 6 6 7 1 's Decis 's Decis 's Decis 's Decis	3P 2 0 2 4 1 1 0 0 0 0 0 0 0 0 0 0 0 0 0 0 0 0 0	3PA 4 0 4 7 1 1 0 0 0 17 58.8%	7 FT 0 3 0 8 0 7 5 1	0.0% FTA 0 3 0 8 0 7 5 2	OR 2 2 2 0 0 1 0 0	DR 2 3 6 6 1 3 3 1	TOT 4 5 8 6 1 4 3 1	A 2 2 2 2 4 0 5 0 0	PF 2 1 5 4 1 2 0 2 2	ST 0 0 1 1 1 0 0 0	TO 10 4 0 3 2 2 0 0 0	BS 0 (14 2 3 0 0 1 0 0 7	PTS 24 24 13 14 15 15 16 15 16 15 16 16 16 16 16 16 16 16 16 16 16 16 16
14 Shay Murphy TOTALS PERCENTAGES HOME: PHOENIX MERC NO PLAYER 23 Cappie Pondexter 43 Le'coe Willlingham 50 Tangela Smith 3 Diana Taurasi 2 Tameka Johnson 13 Penny Taylor 24 DeWanna Bonner 30 Nicole Orlide 33 Kelly Mazzante 21 Brooke Smith 11 Keita Swanier TOTALS	F33:24 F33:24 F36:09 G37:00 G19:35 30:11 13:51 9:03 DNP=(33 11 2 2 7 1 3 4 0 0 Coachi Coachi 30	75 44.0% FGA 20 3 5 15 6 6 7 1 's Decis 's Decis 's Decis	3P 2 0 2 4 1 1 0 0 sion sion	3PA 4 0 4 7 1 1 0 0 0 17 58.8%	FT 0 3 0 8 0 7 5 1	0.0% FTA 0 3 0 8 0 7 5 2	OR 2 2 2 0 0 1 0 0	DR 2 3 6 6 1 3 3 1	TOT 4 5 8 6 1 4 3 1	A 2 2 2 2 4 0 5 0 0	PF 2 1 5 4 1 2 0 2 2	ST 0 0 1 1 1 0 0 0	TO 10 4 0 3 2 2 0 0 0	BS 0 (14 2 3 0 0 1 0 0 7	PTS 24 24 13 14 15 15 16 15 16 15 16 16 16 16 16 16 16 16 16 16 16 16 16

Times Tied: 3

Fast Break Points: Fever 8, MERCURY 2

2010 Eastern Conference Semifinals Game 1 – New York 85, Indiana 73

NEW YORK (AP) — Cappie Pondexter scored 23 of her 28 points in the first half, Essence Carson scored nine of her 17 in a big fourth-quarter run and the New York Liberty beat the Indiana Fever 85-73 in the opening game of their Eastern Conference semifinals series.

Taj McWilliams-Franklin had 15 points and 10 rebounds, and Nicole Powell added 13 points for the Liberty, who closed the regular season with 15 wins in 18 games after the All-Star break.

Tamika Catchings scored 18 points, Ebony Hoffman had 13 and Tammy Sutton-Brown added 10 for the Fever, who were in first place heading into the final week but lost their last three and finished one game behind Washington and New York.

Pondexter topped the Liberty's previous postseason record of 24 points, set by Tari Phillips against Houston in Game 1 of the WNBA finals on Aug. 24, 2000. Pondexter tied the team's playoff record for 3-pointers, set by Vickie Johnson on Aug. 24, 2002, in Game 2 of the conference finals against Washington.

Powell's jumper with 2:15 left in the third quarter gave the Liberty the lead for good as they closed the period with a 9-2 run to take a 66-59 advantage heading to the fourth. The Liberty outscored Indiana 17-12 in the quarter and outshot the Fever 40 percent (8 for 20) to 31 percent (4 for 13).

Carson had nine points in a 17-2 spurt that extended New York's lead to 83-63 - its biggest of the game - with 2:40 left.

Hoffman's 3-pointer 14 seconds later - the Fever's third field goal of the fourth quarter - ended their scoring drought of 4:39.

Indiana shot 53 percent (17 for 32) in the first half, but just 30 percent (9 for 30) over the final 20 minutes.

The Fever opened the second quarter with an 11-2 run to take a 33-23 lead on Catchings' layup with 7:40 to go in the first half.

The Liberty scored the next seven points, pulling within four on Pondexter's 3 about a minute later. She hit another 3 and Carson had a layup cut the deficit 38-36 with about 4 1/2 minutes to go in the second quarter.

Pondexter's fifth 3 of the game tied the score at 43-all with 2:05 to go in the half.

Mitchell made two free throws with less than a second left to give New York a 48-47 lead at the break.

8/26/2010 Madison Squa Officials: #4 Sue Blauch,					7.00	,,,,	ame #1							e of G	INAL ame: ice: 14	1:55
VISITOR: Indiana Fever	(0-1) MIN	FG	FGA	3P	ЗРА	ET	FTA	OR	DR	тот	Α	PF	ST	TO	BS	PI
24 Tamika Catchings 32 Ebony Hoffman 8 Tammy Sutton-Brown 41 Tully Bevilaqua 23 Katie Douglas	F35.55 F28.07 C28:09 G 21:20 G26.54	5 5 4 3 0	15 14 8 5	1 0 2 0	5 3 0 3 0	7 2 2 0 0	8 2 3 0	0 1 2 0 0	7 2 2 0 2	7 3 4 0 2	6 0 1 1	3 4 1 1	4 1 2 0 1	2 1 2 1	2 1 1 0 0	18 13 10 8
20 Briann January 50 Jessica Davenport 1 Shavonte Zellous 31 Jessica Moore 10 Jene Morris	23:32 16:43 10:07 7:01 2:12	3 4 2 0 0	9 7 2 1 0	1 0 0 0 0	2 0 0 0	2 0 3 0	2 0 3 0	0 4 0 0	0 4 0 1 0	0 8 0 1	3 0 0 0 0	2 1 2 2 0	0 0 0 1 0	3 2 1 0	0 0 0 1 0	8 8 7 0 0
21 Joy Cheek TOTALS PERCENTAGES	DNP-0	26	62 41.9%	5	13 38.5%	16	18 38.9%	₹.	18 TM	25 REB; 9	12	19	9 TOT	13 [O: 1	5 3 (22)	7. PTS
HOME: PNEW YORK LIE	ERTY (1-	0) FG	FGA	3P	ЗРА	FT	FTA	OR	DR	TOT	A	PF	ST	то	BS	PTS
4 Janel McCarville 14 Nicole Powell 7 Taj McWilliams-Frank 5 Lellani Mitchell 23 Cappie Pondexter	F29:38 F27:37	1 5 7 0 9	6 9 9 4 23	0 3 0 0 5	0 6 0 4	0 0 1 0 5	0 0 3 0 6	5 2 4 2	2 5 6 4 3	7 7 10 6 3	7 2 2 3 4	1 4 4 1 1	1 1 2 1 1	3 2 2 3 1	2 0 0 0 0	10 15
17 Essence Carson 33 Plenette Pierson 32 Kalana Greene 15 Kia Vaughn 6 Sidney Spencer 1 Nikki Blue	26:20 16:32 4:27 1:28 1:00 1:00	7 4 0 0 0	10 7 2 0 0	1 0 0 0 0 0	1 0 0 0 0	2 1 1 0 0 0	2 2 2 0 0	1 0 0 0	3 1 0 0 0 0 0	4 2 0 0 0	1 2 0 0 0	3 1 1 0 0	0 0 0 0	3 0 0 0 0 0	0 0 0 0 0 0	100
TOTALS PERCENTAGES		.333	70 47.1%	9	21 12.9%	10	15 6.7%	15	24 TM	39 REB: 7	21	17	7 TOT	14 TO: 1	2 5(10	8 PTS
SCORE BY PERIODS Fever LIBERTY	1 22 21	25 27	3 12 18	4 14 19	FII	73 85										
Points in the Paint: Fever Second Chance Points: F	32, LIBER	RTY 3	4 Y 22	10			Bigges Lead	Chang	es: 7	ver 10,	LIBE	RTY	20			

2010 Eastern Conference Semifinals Game 2 – Indiana 75, New York 67

INDIANAPOLIS (AP) – After picking up some individual awards earlier in the day Tamika Catchings led the Indiana Fever to a big win.

Catchings started the day by being selected the WNBA's defensive player of the year and earning the league's sportsmanship award, and then was picked for the all-defensive team.

She ended it with a 17-point, 13-rebound effort to help the Fever beat the New York Liberty 75-67 to tie their best-of-three Eastern Conference semifinal series.

Catchings had her 14th double-double in 30 career playoff games to help the Fever fight off elimination and earn one more chance to defend their Eastern Conference crown.

Indiana trailed Detroit 1-0 in the Eastern Conference Finals last year, but recovered to win 2-1 and advance to the Finals for the first time.

New York outrebounded Indiana 39-25 in Game 1 on Thursday, but Indiana won tha battle 41-36 on Sunday.

New York had won 12 of its previous 13 games, but the Fever held the Liberty to 37 percent shooting. Essence Carson scored 24 points and Cappie Pondexter had 20 fo the Liberty, but they were the only New York players to score in double figures. The Liberty starters shot a combined 12 for 42 from the field.

Indiana's Katie Douglas sprained her ankle in the regular-season finale and was scoreless in 27 minutes in Game 1 against New York. She was much more active ir Game 2 and had 11 points and five assists.

Tammy Sutton-Brown scored 14 points and former Liberty player Jessica Davenpor had 10 points and eight rebounds for the Fever.

Carson scored 10 of her 12 first-half points in the second quarter to give New York's offense a boost, but Indiana still led 39-27 at the break.

The Fever opened the second half with a 9-0 run to break the game open. A long 2 point jumper by Douglas gave Indiana a 48-27 lead and led to a New York timeout. New York didn't score for nearly 3 1/2 minutes to start the quarter, and Indiana led 64-46 a the end of the period.

New York outscored Indiana 21-11 in the fourth quarter, but that meant little to the Liberty.

WOMEN'S NATIONAL B 8/29/2010 Bankers Life F			188001	AHUI		offs G	ame #2				JFFI	JAL	SCUI		REP	
O£3/2010 Bankers Elle i Officials: #18 Kurt Walker			eyan, #4	14 Feli	cia Grir	iter									ame: ance:	
Visitor: NEW YORK LIB NO PLAYER	ERTY (1-1 MIN	FG.	FGA	3P	зРА	FT	FTA	OR	DR	тот	A	PF	ST	то	BS	PT
14 Nicole Powell 7 Janel McCarville 7 Taj McWilliams-Frank 23 Cappie Pondexter 5 Leilani Mitchell	F22:29 F33:31 dinC27:12 G35:01 G30:26	0 2 1 8 1	4 9 22 3	0 0 0 1	4 0 1 2 2	2 4 0 7 0	2 4 0 7 0	3 3 1	3 8 2 4 2	3 11 5 7 3	1 0 2 2	3 5 2 4	0 2 1 1	1 3 2 1 2	0 0 1 0 0	2
33 Plenette Pierson 17 Essence Carson 15 Kia Vaughn 32 Kalana Greene 1 Nikki Blue 6 Sidney Spencer	7:02 28:09 12:15 3:55 DNP—C DNP—C				0 3 0 0	0 0 0	0 1 0	0 0	0 2 1 1	0 5 1 1	0 1 0	5 3 0 0	0 0 0	3 1 1 0	0 1 1 0	2
TOTALS PERCENTAGES HOME: Indiana Fever (1			68 36.8%		12 33.3%		14 92.9%	13		36 REB: 3		23			3 14(13	PTS
NO PLAYER	MN	FG	FGA	3P	3PA	FT	FTA	OR		TOT	A	PF	ST	TO	BS	PT
24 Tamika Catchings 32 Ebony Hoffman 8 Tammy Sutton-Brown 23 Katie Douglas 41 Tully Bevilagua	F34.52 F31.03 C30:18 G 33:58 G23:01	62533	13 9 9 10 5	2 0 0 0 2	4 2 0 3 4	3 3 4 5 0	4 4 7 0	4 2 2 1	9 5 4 2 1	13 7 6 3	1 2 0 5 1	33223	21211	1 2 3 1 2	0 0 0 1 0	1 1
20 Briann January 50 Jessica Davenport 1 Shavonte Zellous 31 Jessica Moore 10 Jene Morris 21 Joy Cheek	16:59 17:58 11:10 0:41 DNP—C DNP = 0			0 0 0 0 0	1 0 1 0	3 2 3 0	4 2 4 Q	1 2 0 0	2 6 0 0	3 8 0 0	3 0 1 0	4 2 0 0	0 1 0 0	3 1 0 0	0 3 0 0	ď
TOTALS PERCENTAGES		24	59 40.7%	4	15 26,7%	23	29 79.3%	12	29 TM	41 REB: 5	13.	19	8 101	13 TO: 1	4 3 (11	PTS
SCORE BY PERIODS Fever LIBERTY	1 22 21	2 25 27	3 12 18	4 14 19	Fil	73 85										
Points in the Paint: Libert Second Chance Points: I							Bigges Lead			erty 2,	FEVE	R 21				

Times Tied: 1

Fast Break Points: Liberty 2, FEVER 4

2010 Eastern Conference Semifinals Game 3 – New York 77, Indiana 74

NEW YORK (AP) – Cappie Pondexter scored 30 points, including a tiebreaking jumper with 28 seconds remaining, to lead the New York Liberty to a 77-74 victory over the Indiana Fever to advance to the Eastern Conference Finals.

Kia Vaughn took advantage of some extended playing time and scored a season-high 13 points, and Essence Carson added 11 as the Liberty reached the conference finals for the second time in three years.

Katie Douglas scored 24 points, Tamika Catchings had 21 and Ebony Hoffman added 13 for the Fever, who fell to 0-7 in postseason series in which they didn't have home court advantage.

After Pondexter made her go-ahead jumper from the right side of the basket while going out of bounds, Catchings missed a driving layup 4 seconds later and Taj McWilliams-Franklin grabbed the rebound off the side of the rim.

The Liberty called timeout, but were called for a 5-second violation on the ensuing inbounds play, turning the ball over to the Fever. Catchings missed another layup with 12.9 seconds to go, McWilliams-Franklin again corralled the rebound and passed to Vaughn, who was fouled by Douglas. Vaughn then made 1 of 2 free throws to extend the Liberty's lead to three points. January missed a potential tying 3 with 3.9 seconds left.

New York was without starting center Janel McCarville, sidelined by a sprained left ankle. Plenette Pierson started in her place, and Vaughn played a season-high 26 minutes.

Douglas scored nine points in the third quarter - on two 3s and three free throws — as the Fever, who led by one at halftime, increased their advantage to seven points on three occasions. The last time came when Catchings made 1 of 2 free throws to make it 66-59 with 1 1/2 minutes left in the period.

Pondexter had a layup about 15 seconds later and McWilliams-Franklin had a basket with under 32 seconds left to pull the Liberty to 66-63 heading to the fourth quarter.

WOMEN'S NATIONAL B. 9/1/2010 Madison Square						ffs G	ame #3				2) [1	ARL.		RER'S F	INAL	
Officials: #9 Denise Brook	ks—Claus				mpson,	#55 E	ric Brev	wton						e of G endan		
VISITOR: Indiana Fever NO PLAYER	(1-2) MN	FG	FGA	3P	ЗРА	FT	FTA	OR	37,04.5	тот	Α	PF	ST	то	BS	P
24 Tamika Catchings 32 Ebony Hoffman 8 Tammy Sutton-Brown 41 Tully Bevilaqua 23 Katie Douglas	F36:21 F29:25 C31:26 G 21:47 G34:21	8 5 1 1 8	18 13 4 4 13	2 1 0 0 3	5 1 0 2 6	3 2 3 0 5	4 2 4 0 5	1 2 1 0 2	5 2 2 1 2	6 4 3 1 4	2 2 0 2 4	1 1 1 5	3 1 0 1 2	0 3 2	0 2 1 0	2 1:
20 Briann January 50 Jessica Davenport 1 Shavonte Zellous 31 Jessica Moore 21 Joy Cheek 10 Jene Morris	18:13 11:20 9:18 7:49 DNP_C DNP = 0		5 2 0 0 's Decisi		0 0 0	4 1 0 0	4 1 0 0	0 0 1	1 0 1 0	1 0 2	0 0 1	0 2 1	1 0 0	1 1	1 1	6
TOTALS PERCENTAGES		25	59 42.4%	6	16 37.5%	18	20 90.0%	8	14 TM	22 REB: 8	12	16	9 TOT '	10 10: 1:	5 2 (13	74 PTS
HOME: PNEW YORK LIE NO PLAYER	ERTY (2- MIN	1) FG	FGA	3P	3PA	FT	FTA	OR	DR	тот	A	PF	ST	то	BS	PTS
33 Plenette Pierson 14 Nicole Powell 7 Taj McWilliams-Frank 5 Lellani Mitchell 23 Cappie Pondexter	F 22:57 F 17:20 linC30:54 G 34:26 G 38:37	4 2 1 1 12	7 3 5 6 24	0 1 0 0 2	1 2 0 3 4	0 0 4 2 4	0 0 4 2 4	0 0 5 0	1 0 6 3	1 0 11 3 3	2 1 4 4 4	2 0 3 4 1	0 0 1 2	0 2 6 3	0 0 2 0 0	30
15 Kia Vaughn 17 Essence Carson 32 Kalana Greene 1 Nikki Blue 4 Janel McCarville 6 Sydney Spencer	26:09 28:56 0:41 DNP—C DND- SI DNP- C	5 0 coach	8 10 0 i's Decis ed Left A	0 1 0 ion inkle	0 4	3 0 0	4	2 1 0	5 1 0	7 2 0	0 1 0	3 5 0	0 1 0	1 0	0 1 0	13
TOTALS PERCENTAGES		30	63 47.6%	4	14 28.6%	13	14	-8	19 TMB	27 EB; 13	16	18	4 TOT	14 TO: 1	3 6 (20	77 PTS
SCORE BY PERIODS Fever LIBERTY	1 26 21	2 21 25	3 19 17	8		74 77			20.00							
Points in the Paint Fever Second Chance Points: F							Bigges Lead (ver 8, L	IBER	TY 6				

2011 Eastern Conference Semifinals Game 1 – Indiana 74, New York 72

INDIANAPOLIS (AP) — Indiana Fever guard Erin Phillips had never made a gamewinning shot.

With WNBA All-Stars Tamika Catchings and Katie Douglas on Phillips' team, the New York Liberty certainly didn't expect that to change Thursday night - not in the opening game of the Eastern Conference semifinals.

Phillips made this clutch shot look routine, sinking a turnaround jumper with 1.5 seconds left to give the Fever a 74-72 win and the early edge in the best-of-three series.

New York's Cappie Pondexter missed a 3-pointer, with Phillips guarding her, that would have won the game as time expired.

Douglas led the Fever with 25 points, Catchings scored 15, and Tammy Sutton-Brown added 14.

Pondexter led the Liberty with 18 points. She had scored at least 20 in six consecutive playoff games against the Fever, dating to her days with Phoenix in 2009.

Nicole Powell scored 12 points and Kia Vaughn added 10 for New York, which will host Game 2 of the series on Saturday.

The Fever led 71-70 in the fourth quarter when Phillips threw a bad pass that Carson intercepted. Indiana's Tangela Smith was called for a clear path foul, giving the Liberty two shots and the ball. Carson missed both free throws, and New York failed to score on the extra possession.

New York tied the game at 72 on a pair of free throws by Kia Vaughn with 50.7 seconds left. The Liberty then had a chance to take the lead on a fast break after an Indiana miss, but Catchings caught up with Pondexter and forced her into a turnover. That gave Phillips the chance to make her game-winning shot.

New York cut Indiana's lead to 44-37 early in the third quarter before Douglas drained two 3-pointers during an 8-0 run that gave the Fever a 52-37 lead and forced New York to call timeout.

The Liberty rallied again, and a three-point play by Kara Braxton cut Indiana's lead to 52-48. New York cut the deficit to two before Indiana got a basket in close by Jessica Davenport and a fast-break layup by Douglas to push the lead to 60-54.

Indiana led 62-58 at the end the third quarter, then went cold in the fourth.

9/15/2011 Bankers Life Fi	ASKETBA eldhouse	LL A	SSOCI	ATION		offs G	ame #1				OFFI	CIAL	SCOF	RER'S F	INAL	
Officials: #38 Lamont Sim		Roy	Gulbeya	in, #9	Denise	Brook	S							e of G		
Visitor: NEW YORK LIBE NO PLAYER	ERTY (0-1 MIN	FG.	FGA	3P	ЗРА	FT	FTA	OR	DR	TOT	A	PF	ST	то	BS	PTS
33 Plenette Pierson 14 Nicole Powell 15 Kia Vaughn 5 Leilani Mitchell 23 Cappie Pondexter	F 30:24 F 35:54 C27:25 G27:23 G34:23	4 5 4 1 6	8 14 7 5 15	0 2 0 1	0 5 0 4	1 0 2 0 5	2 0 2 0 5	3 3 2	3 5 4 0 4	3 8 7 2 5	2 2 0 3 6	5 1 3 2 1	3 0 0 0	1 0 2 1 2	2 2 0 0 2	12 10
45 Kara Braxton 17 Essence Carson 9 Quanitra Hollingswort 50 Sydney Cotson 22 Alex Montgomery 53 Ta'Shia Phillips	15:34 22:21	3 2 pachís	7 (0 3 Decision S Decis	0 1 0 on ion	1 2 0	1 2 0	1 4 0	2 0 1	3 1 1	5	0 0	3 2 0	0 2 1	4 1 2	0 0	
TOTALS PERCENTAGES	Divis	28	69 40.6%	5	16 31.3%	11	14 78.6%	12	21 TMI	33 REB: 7	14	17	6 TOT	13; TO: 1	6 4(14	PTS
HOME: INDIANA FEVER	R (1-0) MIN	FG	FGA	3P	ЗРА	FT	FTA	OR	DR	тот	A	PF	ST	то	BS	PT
19-11-12-12-12-1	17.00															
5 Tangela Smith 8 Tammy Sutton-Brown 23 Katie Douglas	F 36:44 F 32:08 C 32:56 G 36:43 G 29:10	63292	12 8 4 18 6	1 0 4 0	3 0 7	2 0 10 3	3 0 10 4 2	1 0 2 2 0	5 4 5 4	6 4 7 6 2	1 2 0 2 3	2 3 4 1	3 1 0 1 0	2 3 1 2	0 2 0 0	1.
5 Tangela Smith 8 Tammy Sutton-Brown 23 Katie Douglas 13 Enn Phillips 0 Shannon Böbbilt 32 Jeanette Pohlen 50 Jessica Davenport 43 Shyva Ely 20 Briann January	F 32:08 C 32:56 G 36:43	3 2 9 2 0 0 2 oachs	8 4 18 6 0 1 6 Decision ght ACL	0 4 0 0 0 0	3 0 7	0 10 3	10 4	1 0 2 2	5 4 5	6 4 7 6	2 0	3	3 1 0 1	2 3 3	0 2 0	19
5 Tangela Smith 8 Tammy Sutton-Brown 23 Katie Douglas 13 Enn Phillips 0 Shannon Bobbitt 30 Jessica Davenport 43 Shyna Ely 20 Briann January 1 Shevorle Zellous	F 32:08 C 32:56 G 36:43 G 29:10 10:50 6:33 14:56 DNP- G DND- To	3 2 9 2 0 0 2 pach's orn Ri Rt. An	8 4 18 6 0 1 6 Decision ght ACL	1 0 4 0 0 0 0 0	3 0 7 1	0 10 3 2 0 0 3	0 10 4 2 0	1 0 2 2 0 0 0 0	5 4 5 4 2 0 1	6 4 7 6 2	1 2 0 2 3 3 1 0	3 4 1 1 1 1 2	3 1 0 1 0 0 0 2	2 3 3 1 2 0	0 2 0 0 0 0	1: 2: 7
5 Tangela Smith 8 Tammy Sutfon-Brown 2 Katle Douglas 13 Enn Phillips 0 Shannon Böbbilt 32 Jeanette Pöhlen 50 Jessica Davenport 43 Shyra Ely 20 Briann January	F 32:08 C 32:56 G 36:43 G 29:10 10:50 6:33 14:56 DNP- G DND- To	3 2 9 2 0 0 2 pach's orn Ri Rt. An	8 4 18 6 0 1 6 s Decision ght ACL kle Spra	1 0 4 0 0 0 0 0	3 0 7 1 0 1 0	0 10 3 2 0 0 3	0 10 4 2 0 0 4	1 0 2 2 0 0 0 0	5 4 5 4 2 0 1	6 4 7 6 2 0 0	1 2 0 2 3 3 1 0	3 4 1 1 1 1 2	3 1 0 1 0 0 0 2	2 3 3 1 2 0 1 2	0 2 0 0 0 0	11 22 1

2011 Eastern Conference Semifinals Game 2 – New York 87, Indiana 72

NEWARK, N.J. (AP) After losing the opener of their playoff series against Indiana, the New York Liberty relied on their strength in Game 2: their defense.

Nicole Powell scored 19 points, Plenette Pierson had 15 and the Liberty beat the Fevel 87-72 Saturday to even the best-of-three Eastern Conference semifinals.

Cappie Pondexter scored 14, Essence Carson had 12 and Kia Vaughn 10 for New York, which had 11 steals, blocked five shots, and scored 28 points off Indiana's 18 turnovers.

Katie Douglas scored 20 points and Shavonte Zellous had 13 for the Fever. Indiana leading scorer Tamika Catchings was held to two points on 1-for-8 shooting from the field. She had nine rebounds, but finished with six turnovers.

The Fever shot 46 percent (30 for 66) from the field, but were just 5 for 10 from the line. Douglas scored 11 points in the first quarter on 4-for-5 shooting, including 3 for 4 or 3s, and was 3 for 11 from the field the rest of the way, including 0 for 6 from beyond the arc.

Game 3 is Monday night in Indianapolis.

After Indiana pulled within 12 on Tammy Sutton-Brown's layup and Douglas' free throw on a technical on Pondexter, the Liberty went on a 9-0 run to take control. Piersor scored the first seven points and Carson made two free throws with 5:08 remaining to put New York ahead 76-55.

Both teams shot poorly in the third quarter. Indiana was 4 for 13, while New York was 4 for 15 and finished with a 12-9 scoring edge in the period. The Fever were 1 for 2 from the free-throw line, while New York went 4 for 4 to increase its nine-point halftime lead to 12.

The Fever missed their first six shots and the Liberty were 1 for 8 over the first 5 1/2 minutes of the third. Douglas' layup with 4:24 to go ended Indiana's scoring drought Powell's layup with about 12 seconds to go gave New York a 62-50 lead heading to the fourth

Indiana led most of the first quarter until Mitchell's 3 - the Liberty's fourth basket from beyond the arc - tied it at 20 with 45 seconds left. Douglas responded with her third 3 o the game 17 seconds later to give Indiana the lead after 10 minutes.

WOMEN'S NATIONAL B. 9/17/2011 Prudential Cent			0000	A 1101		ffs G	ame #2				01.11	JUNE 1		RER'S F	INAL	
Officials: #21 Byron Jarrel		ny Bor	iner, #3	9 Mich	ael Pric	e								e of G ttenda		
Visitor: INDIANA FEVER NO PLAYER	MN	FG	FGA	3P	ЗРА	FT	FTA	OR	DR	TOT	A	PF	ST	TO	BS	PT
24 Tamika Catchings 5 Tangela Smith 8 Tammy Sutton-Brown 23 Katie Douglas 13 Erin Phillips	F 28:40 F 24:24 C 24:58 G 28:46 G 27:19	1 3 4 7 3	8 9 6 16 7	0 1 0 3 0	3 2 0 10 2	0 0 0 3 0	2 0 0 3 0	3 1 0	6 4 3 0 4	9 5 6 1 4	2 2 1 3 4	2 4 4 1 2	0 3 2 0 2	6 1 1 3	0 0 0	2
Shannon Bobbitt Jessica Davenport Shavorite Zellous Jeanette Pohlen Shyra Ely Briann January	14:00 18:42 17:06 10:09 5:56 DND = 1	0 4 5 3 0 Tom F	4 5 6 3 2 Right AC	0 0 1 2 0	0 1 2 0	0 0 2 0 0	0 0 5 0	0 2 0 0	2 4 0 0	2 6 0 0	4 0 0 1 0	0 1 4 1 0	0 0 0 1	3 1 1 0 1	0 0 0	1
TOTALS PERCENTAGES		30	66 45.5%	7	21 33.3%	5	10	10	23 TM	33 REB: 6	17	19	8	18 TO: 1:	0 8 (28	PTS
HOME: NEW YORK LIBE NO PLAYER	RTY (1-1) FG	FGA	3P	зРА	FT	FTA	OR	DR	тот	A	PF	ST	то	BS	PT
33 Plenette Pierson 14 Nicole Powell 15 Kia Vaughn 5 Leilani Mitchell 23 Cappie Pondexter	F 26:51 F 31:55 C25:31 G23:50 G31:42	7 6 2 3 5	11 9 3 5 15	0 3 0 3	0 5 0 4 7	1 6 0 3	1 6 0 3	0 0 1 1 0	3 5 4 1 5	3 5 5 2 5	33325	2 4 1 4 1	3 3 0 1	2 3 0 1	0 1 0 0	1 1
9 Quanitra Hollingswort 17 Essence Carson 45 Kara Braxton 22 Alex Montgomery 50 Sydney Colsony 53 Ta'Shia Phillips	h 12:37 25:28 15:01 5:15 1:50 DNP—0	2 4 1 0 0 Coach	2 10 3 2 0 's Decis	0 0 0 0 0	0 2 0 1 0	2 4 0 0 0	2 5 0 0	1 1 0 0	2 3 0 0	3 4 4 0 0	0 3 2 0 0	1 0 2 1 0	0 2 1 0	2 2 1 1 0	0 1 1 0 0 0	10
TOTALS PERCENTAGES		30	60 50.0%	7	19 36.8%	20	21 95,2%	5	26 TM	31 REB: 2	21	16	11 TOT	13 TO: 1	5 13(11	8 PTS
SCORE BY PERIODS Fever LIBERTY	1 23 20	2 18 30	3 9 12	4 22 25	FI	VAL 72 87										
Technical Fouls- Individua Fever- NONE LIBERTY (1): Pondex		ith														

Biggest Lead: Fever 5, LIBERTY 24

Lead Changes: 4

Points in the Paint: Fever 36, LIBERTY 34

Fast Break Points: Fever 6, LIBERTY 4

Second Chance Points: Fever 12, LIBERTY 7

2011 Eastern Conference Semifinals Game 3 – Indiana 72, New York 62

INDIANAPOLIS (AP) - Katie Douglas dominated her matchup with Cappie Pondexter.

More than anything else, that was why the Indiana Fever clinched their Eastern Conference semifinal series with a 72-62 win over the New York Liberty on Monday. The Fever advanced to host Atlanta on Thursday in Game 1 of the Eastern Conference Finals.

Douglas handled Pondexter on both ends of the floor. The Fever guard scored 21 points in Game 3, just under her average of 22 points in the series. She also helped hold Pondexter, one of the league's top scorers, to 11 points on 4-for-14 shooting.

Pondexter shot 15-for-44 in the series. Indiana coach Lin Dunn praised Douglas' effort.

Douglas' size and smarts were the key elements that forced the explosive Pondexter into numerous bad shots or prevented her from getting the ball at all.

Pondexter had been a thorn in the Fever's side the past two years. She averaged 20.8 points in the 2009 WNBA finals and led Phoenix to a 3-2 win. She went to New York and averaged 27.3 points last year in the East semifinals against Indiana, a 2-1 win for the Liberty.

Douglas got help from her teammates against Pondexter - five different players guarded her at some point during the game.

Indiana's Tamika Catchings, limited to two points on 1-for-8 shooting in Saturday's loss in Game 2, came back with an all-around effort that included 17 points, eight rebounds, four assists and three steals.

The Fever led 59-54 with 4 minutes to play when Catchings took over. She hit a 3pointer, then scored on a putback on Indiana's next possession to push the lead to 10.

Indiana led 40-36 at halftime during a chippy affair that saw Powell and Catchings get called for double technicals.

The Fever opened the second half with an aggressive driving layup by Catchings and a baseline jumper by Phillips to take a 44-36 lead. New York went scoreless for the first 3 minutes of the second half, allowing Indiana to take a 49-36 lead.

New York closed the third quarter strong and cut Indiana's lead to 54-48. The Liberty got as close as three points in the fourth quarter, but the Fever responded with their traditional shutdown defense.

WOMEN'S NATIONAL B.	C COLUMN	ALLA	SSOCI	ATION		offs G	ame #1				OFFIC	CIAL	SCO	RER'S		ORT BOX
9/19/2011 Bankers Life Fi Officials: #4 Sue Blauch, #		√auer	, #8 Dai	ıyl Hui	mphrey									e of G Itenda		
Visitor: NEW YORK LIBE NO PLAYER.	ERTY (1-2 MIN	FG.	FGA	3P	зРА.	FT	FTA	OR	DR	тот	A	PF	ST	то	BS	PTS
14 Nicole Powell 33 Plenette Pierson 45 Kia Vaughn 23 Cappie Pondexter 5 Leilanī Mitchell	F35:37 F29:51 C25:24 G37:28 G 26:17	6 4 2 4 2	11 7 4 14 7	3 0 0 1	4 0 0 3 6	4 0 1 2 0	4 1 2 2 0	1 2 2 0 0	4 4 5 5	5 6 7 5	0 3 1 5	2 5 1 2 3	2 0 0 0	3 5 1 4	0 1 0 1	19
17 Essence Carson 9 Quantitra Hollingswort 45 Kara Braxton 22 Alex Montgomery 50 Sydney Colson 53 Ta'Shia Phillips	18:08 h 6:58 17:47 2:30 DNP 0 NWT -				0 0	0 0 0	0 0 0	3 0 1 0	2 0 3 0	5 0 4 0	1 0 2 0	3 2 3 0	2 0 0 0	3 0 0	0 1 0 1	6 6 2
TOTALS PERCENTAGES		25	58 43.1%	5	14 35.7%	7	9 7.8%	9	24 TM	33 REB: (12 5	21	5 101	17 TO: 2	5 20(26	62 PTS
HOME: INDIANA FEVER NO PLAYER.	(2-1) MIN	FG	FGA	3P	3PA	FT	FTA	OR	DR	TOT	A	PF	ST	то	BS	PTS
24 Tamika Catchings 5 Tangela Smith 8 Tammy Sutton-Brown 23 Katie Douglas 13 Enn Phillips	F35:14 F30:29 C35:56 G35:30 G34:45	6 2 0 7 4	13 9 4 15	1 0 2 0	3 5 0 5 2	4 2 3 5 4	4 2 4 6 5	4 2 2 1 0	4 5 5 3 3	8 7 7 4 3	4 1 0 2 3	33213	3 0 2 1 5	0 3 1 2 2	0 2 2 1	17
50 Jessica Davenport 0 Shannon Bobbitt 1 Jessica Davenport 32 Jeanette Pohlen 43 Shyra Ely 20 Briann January	13:35 5:15 7:46 1:30 DNP = (0 0 2 0	2 1 0 0	2 2 0 0	2 0 0 0	0 0	3 0 0	0 0 0 0	2 2 0 0	0 0 0	3 0 1 0	0 0	
TOTALS PERCENTAGES		23	58 39.7%	5	17 29.4%	21	25 34.0%	11	21 TM	32 REB:	10	16	11 TOT	12 TO:	7 14 (8	72 PTS
SCORE BY PERIODS Liberty FEVER	1 17 17	2 19 23	3 12 14	4 14 18	FI	NAL 62 72										
Points in the Paint: Libert Second Chance Points: L Fast Break Points: Libert Technical Fouls – Individu Liberty (1): Powell 0:3 FEVER (1): Catching	iberty8, F y8, FEVE wal 39.1 1st	EVEF R8					Bigges Lead (Times	Chang	es: 8	erty 6,	FEVE	R 14				

2011 Eastern Conference Finals Game 1 – Indiana 82, Atlanta 74

INDIANAPOLIS (AP) -. Tamika Catchings finished her special day the right way.

After being announced as the league's most valuable player earlier Thursday, she had 12 points and 13 rebounds to help the Indiana Fever defeat the Atlanta Dream 82-74 in Game 1 of the Eastern Conference finals.

Catchings sealed the win with one of her signature late-game gems. She stole the ball from Atlanta's Angel McCoughtry, then drove more than half the length of the court, spun through contact and made a behind-the-head layup off the backboard that gave the Fever a 74-66 lead.

It was the kind of play that has earned Catchings a rare level of respect from her peers.

McCoughtry, second in the league in scoring during the regular season, was held to 11 points - about 10.5 below her average. She played just 17 minutes and was in foul trouble throughout. Atlanta had swept the regular-season series with the Fever 4-0, and McCoughtry averaged nearly 24 points in those games.

McCoughtry had words for the officials as the game ended, and Atlanta coach Marynell Meadors wasn't happy with them, either.

Lindsey Harding scored 17 points for Atlanta, but she shot 1 for 5 from the field in the final 10 minutes with Indiana's Shavonte Zellous guarding her.

Lyttle scored 14 points, Armintie Price had 13 and Erika DeSouza had eight points and 13 rebounds for the Dream.

Catchings' late-game heroics were possible, in part, because of Smith's performance. She made 5 of 7 3-pointers and had nine rebounds and four blocks. She didn't score more than 16 points in any regular-season game this year.

Indiana balanced Smith's outside shooting with an aggressive approach. The Fever made 23 of 27 free throws while Atlanta made just 9 of 17.

The score was tied at 57 at the end of the third quarter.

McCoughtry was called for a charge with 5:35 left, her fifth foul of the game and the third time Catchings drew a charge from her. Moments after McCoughtry went to the bench, Smith made another 3 to put the Fever ahead 68-62 midway through the fourth quarter.

WOMEN'S NATIONAL B		SLL A	(aaUUI)	HIIOF		ffs G	ame #1				ver it	JAL	0001	RER'S F		BOX
9/22/2011 Bankers Life Fi Officials: #31 Amy Bonner		hael F	rice, #9	Denis	se Broo	ks								e of G tenda		
Visitor: Atlanta Dream (0 NO PLAYER	(-1) MIN	FG	FGA	3P	зРА	FT	FTA	OR	DR	TOT	Α	PF	ST	то	BS	PTS
35 Angel McCoughtry 20 Sancho Lyttle 14 Erika de Souza 22 Armintie Price 10 Lindsay Harding	F 17:26 F 32:09 C37:02 G35:07 G 40:00	4 7 4 5 7	9 16 9 10 17	0 0 0 0	1 0 0 3	3 0 0 3 2	4 2 1 8 2	0 4 5 2 1	0 3 8 1 5	0 7 (3 3 6	2 2 4 7	6 0 3 3 4	3 3 2 2	5 3 0 1	0 0 2 1	11 14 8 13 17
3 Iziane Castro Marques 33 Allison Bales 9 Coco Miller 24 Sandora Irvin 5 Shalee Lehning 3 Courtney Paris	25:38 10:49 1:49 DNP- C DND-1 DNP-C	orn A	CL		3 1 0	0	2 0 0	0 1 0	2 6 0	2 7 0	0 0	1 0	0 0	1 3 0	0 0	300
TOTALS PERCENTAGES		31	76 40,8%	3	9 33,3%	9	17 2.9%	13	25 TM	38 REB: 9	17	21	13 TOT	14 TO: 1	4 4(12	74 PTS)
HOME: INDIANA FEVER NO PLAYER	(1-0) MIN	FG	FGA	3P	3PA	FT	FTA	OR	DR	TOT	Α	PF	ST	то	BS	PTS
24 Tamika Catchings 5 Tangela Smith 8 Tammy Sutton-Brown 23 Katie Douglas 13 Erin Phillips	F31.17 F35.56 C32.18 G33:33 G18:57	9 3 3 2	8 15 7 12 5	0 5 0 1 0	2 7 0 5	8 2 4 4 2	10 2 4 4 2	3 5 3 1	10 4 5 4 0	13 9 8 5	32231	3 1 3 1 0	2 1 0 1	3 2 4 2 5	1 4 2 0	12 25 10 11 6
50 Jessica Davenport 1 Shavonte Zellous 0 Shannon Bobbitt 43 Shyra Ely	11.46 20.49 15:24 DNP- 0	2 4	2 9 5	0 1	0 2 2	1 2 0	1 4 0	0 0	3	2 3	0 3	3 1	0 1	0 2 1	0 1 0	5 11 2
20 Briann January 32 Jeanette Pohlen	DND- TO DNP = 0	om Ri	ght ACL													
TOTALS PERCENTAGES		26	63 41.3%	7	19 36,8%	23	27 35,2%	12	29 TM	41 REB: 6	15	15	7 101	19 10: 21	8 0 (20	82 PTS)
SCORE BY PERIODS Dream FEVER	1 24 21	2 16 21	3 17 15	4 17 25	FIN	74 82										
Flagrant Fouls Dream (1): 4:24 4th C FEVER: NONE	astro Mar	gues-	FLGI													
Points in the Paint: Dream Second Chance Points: D Fast Break Points: Dream	ream 14,	FEVE					Bigges Lead C Times	Chang	es: 8	eam 5, I	EVE	R 9				

2011 Eastern Conference Finals Game 2 – Atlanta 94, Indiana 77

ATLANTA AP) –. Iziane Castro Marques stepped in for fellow Brazilian Erika de Souza and delivered a scoring outburst that extended Atlanta's season.

Castro Marques replaced de Souza in the starting lineup and scored a season-high 30 points as the Dream beat the Indiana Fever 94-77 in Game 2 on Sunday to even the Eastern Conference finals.

Indiana's Tamika Catchings, the WNBA MVP, hurt her right foot late in the game, leaving her status uncertain for Tuesday night's decisive Game 3 in Indianapolis.

Catchings had only eight points, seven below her average, before leaving with 4:54 remaining after she landed on Alison Bales' foot when attempting to defend Bales' shot. Catchings was in obvious distress on the court as she was surrounded by her teammates, who waved to the Atlanta bench for a doctor.

Angel McCoughtry had 27 points for Atlanta, which thrived with a small lineup made necessary when de Souza, the starting center, left to play for Brazil in an Olympics qualifying tournament in Colombia.

Jessica Davenport had 12 points and Tammy Sutton-Brown scored 11 for the Fever.

Castro Marques said she had the option to join de Souza on Brazil's national team.

Castro Marques had 13 points in the third quarter, filling the scoring void left by the loss of de Souza, who was averaging 12 points and 10.7 rebounds in the playoffs.

Douglas joked that it's not to late for Castro Marques to join de Souza.

Atlanta never trailed, but Indiana closed to 57-55 early in the second half. The Dream answered with a 12-2 run capped by McCoughtry's three-point play.

The Dream stretched the lead to 85-69, when Bales made a jump shot over Catchings, who took a few steps and then collapsed to the floor.

McCoughtry, held to 11 points while limited by foul trouble in the opening game, regrouped with 13 points in the first period. McCoughtry had four points in a 10-0 run late in the period to push the Dream's lead to 34-23.

WOMEN'S NATIONAL B 9/25/2011 Phillips Arena	ASKETB/	ALL A	SSOCI	ATION		offs G	ame #2			j	OFFIC	CIAL	COF	RER'S F	REP	
Officials: #13 Cameron In		Royo	Bulbeya	in, #55	Eric B	rewto	1							e of G Itenda		
Visitor: Indiana Fever (1 NO PLAYER	-1) MIN	FG	FGA	3P	ЗРА	FT	FTA	OR	DR	тот	A	PF	ST	то	BS	PTS
24 Tamika Catchings 5 Tangela Smith 8 Tammy Sutton-Brown 23 Katie Douglas 13 Erin Phillips	F33:22 F14:58 C22:32 G36:12 G21:29	2 2 5 8 2	10 3 11 15 7	2 1 0 5 0	3 2 0 6	2 0 1 4 0	2 0 3 4 0	6 0 2 2 0	3 2 2 3 0	9 2 4 5 0	1 1 3 6 4	3 5 0 3	2 0 1 2	3 2 3 3 1	0 0 3 0 0	8 5 11 25 4
50 Jessica Davenport 0 Shannon Bobbitt 1 Shavorite Zellous: 32 Jeanette Pohlen 43 Shyra Ely 20 Briann January	23:16 11:55 23:23 8:36 4:17 DND-Ti	6 1 2 1 0 om Bi	12 3 9 2 2 aht ACL	0 0 0	0 1 3 1 0	0 4 0 0	0 4 0 0	3 0 2 1	4 1 5 0 0	7 1 7 1	0 2 3 0 1	4 1 2 3 0	0 2 1 0 0	3 1 1 0	0 0 2 0 0	12 2 8 2 0
TOTALS PERCENTAGES		29	74 39.2%	8	17 17.1%	- 11	13 84.6%	17	20 TM	37 REB. 8	21	22	10T	17 10. 1	5 9 (18	77 PTS)
HOME: ATLANTA DREA NO PLAYER	M (1-1) MIN	FG	FGA	3P	ЗРА	FT	FTA	OR	DR	тот	A	PF	ST	то	BS	PTS
3 Iziane Castro Marque	s F37:57	13	22	2	5	2	4	2	3	- 5	3	3	1	3	-0	30
35 Angel MbCoughtry	F33:53	11	23	1	3	4	6	1	.3	4	4	1	4	1	0	27
14 Sancho Lyttle	C24.39	4	6	0	0	2	2	4	3	7	1	4	2	2	1	10
22 Armintie Price 10 Lindsay Harding	G26:47 G36:00	4	4	0	0 2	2	4	1	6	7	3	2 2	2	0	0	10
9 Coco Miller	14:12	2	4	1	2	0	Ď	1	4	2	4	1	1	0	0	
33 Allison Bales	22:17	1	2	ò	1	n	n	*	5	6	2	2	ů.	1	2	2
3 Courtney Paris	2:48	n	n	n	n	n	n	Ť	0	1	0	0	n	1	0	0
24 Sandora Irvin	1:27	0	0	0	0	0	0	0.	0	0	0	0	0	0	0	C
14 Erika de Souza 5 Shalee Lehning	NWT—E DND—1			nal Te	eam											
TÖTALS PERCENTAGES		39	71 54.9%	4	13 808%	12	22 54.5%	-11	25 TM	36 REB	21	15	10 TOT	11 TO:	4 11 (8	94 PTS)
SCORE BY PERIODS	1 25	2 26	3 14	4 12	FII	NAL 77										
DREAM Technical Fouls Fever (1): Dayenport DREAM (1): Bales 1.0		21	18	21		94										
Points in the Paint: Fever Second Chance Points: F							Bigges Lead (ver-, I	REA	M20				

Times Tied: 0

2011 Eastern Conference Finals Game 3 – Atlanta 83, Indiana 67

INDIANAPOLIS (AP) –.Angel McCoughtry scored 26 points, and the Atlanta Dream defeated the Fever 83-67 to win the Eastern Conference finals series 2-1 and advance to the championship round for the second straight year.

Iziane Castro Marques scored 23 points, Lindsey Harding scored 16 points and Sancho Lyttle added 10 points, 11 rebounds and five steals for the Dream.

Indiana fought valiantly, but couldn't win with a hobbled Tamika Catchings. The league's MVP was limited to 24 minutes because of plantar fascilitis in her right foot.

McCoughtry shot 19 free throws - eight more than Indiana's entire team.

Atlanta won without starting center Erika de Souza, who left to play for Brazil in ar Olympics qualifying tournament in Colombia.

Castro Marques, the Brazilian guard who took de Souza's place in the lineup, made & of 7 3-pointers in Game 2 when she scored a season-high 30 points to help even the series.

Katie Douglas had 16 points and nine rebounds and Tammy Sutton-Brown added 11 points and nine rebounds for top-seeded Indiana. Catchings had six points, five rebounds and four fouls as a reserve.

Indiana entered the series known for its defense, but Atlanta took control of the game by shutting Indiana down. The Fever shot 10 for 20 from the field in the first quarter, ther 11 for 36 in the middle two periods.

Atlanta led 39-35 at halftime and could have led by more. The Dream made just 7 o 14 free throws in the first half and nearly squandered a nine-point lead in the second quarter.

The Dream started the second half on a 7-0 run that forced two Fever timeouts Indiana got off few quality shots in that stretch, failing to score for the first 3:54 of the third quarter. Castro Marques hit back-to-back 3-pointers to put the Dream up 57-39 with 3:11 left in the third quarter. Atlanta led 61-47 at the end of the period. Atlanta opened the fourth quarter on a 7-2 run to extend its lead to 68-49, and the rout was on.

WOMEN'S NATIONAL B 9/27/2011 Bankers Life F		ALL A		A HOP		ffs G	ame #3				er i	ME	2001	RER'S	INAL	
Officials: #4 Sue Blauch,	#18 Kurt V	Valker	;#38 La	amont	Simpso	n								e of G ttenda		
Visitor: Atlanta Dream NO PLAYER	(2-1) MIN	FG	FGA	3P	3PA	FT	FTA	OR	DR	TOT	A	PF	ST	то	BS	PT
8 Iziane Castro Marqu 35 Angel McCoughtry 20 Sancho Lyttle 22 Armintie Price 10 Lindsey Harding	es F 35 44 F 32 46 C 31 10 G 25 14 G 39 00	7 7 5 2 5	15 10 16 6 13	5 1 0 0	7 1 0 1	4 11 0 1 5	6 19 0 2 6	0 4 4 3 1	1 4 7 1 4	1 8 11 4 5	1 1 0 5 6	0 3 2 5 3	1 4 5 0 4	0 4 1 1 1	0 2 2 0 0	2 2 1
33 Alison Bales 9 Coco Miller 24 Sandora Invin 3 Courtney Paris 14 Erika de Souza 5 Shalee Lehning	16:01 13:54 4:30 1:41 NWT - I DND -			0 0 1 0 onal T	0 1 0 eam	0 0 0	0 0 0	2 0 0 1	4 2 2 0	6 2 2 1	0 1 0 0	2 0 0 0	0 0	3 2 0 0	2 0 0 0	
TOTALS PERCENTAGES		27	66 40.9%	8	12 36.7%	21	33 33.6%	15	25 TMR	40 EB: 11	14	15	15 TOT	12 TO:	6 13 (6	PTS
HOME: INDIANA FEVEI NO PLAYER	R (1-2) MN	FG	FGA	3P	3PA	FT	FTA	OR	DR	тот	A	PF	ST	то	BS	PT
23 Katie Douglas 5 Tangela Smith 8 Tammy Sutton-Brow 1 Shavonte Zellous 13 Enn Phillips	F30:15 F27:04 n C23:06 G27:11 G28:33	6 3 5 3 2	18 10 9 7 6	2 0 0 1	6 3 0 2 1	2 0 1 1	4 0 1 2 2	5 1 5 1	4 4 4 2 4	9 5 9 3 5	0 2 2 1 3	4 3 2 5 2	0 0 0 0 1	4 2 4 1 4	0 0 2 0 0	
24 Tamika Catchings 50 Jessica Davenport 0 Shannon Bobbitt 32 Jeanette Pohlen 43 Shyra Ely 20 Briann January	24:13 16:54 11:27 8:12 3:05 DND =	2 3 1 0 3	6 7 4 2 3	0 0 0 0 1	2 0 1 0 1	2 0 0 0	2 0 0 0	2 0 1 0	3 2 0 2 0	5 4 0 3 0	3 0 2 1 0	4 2 3 0 0	3 1 0 1	1 1 0 0	1 0 1 0 0	
TOTALS PERCENTAGES	DND-	28	72 38.9%	4	16 25.0%	7	11 33.6%	18	25 TM	43 REB: 5	14	25	7 TOT	18 TO: 1	4 8 (18	PTS
SCORE BY PERIODS Dream FEVER	1 28 23	2 11 12	3 22 12	4 22 20	FIN	WAL 83 67										
Technical Fouls - Delay Dream: None FEVER (1) 8:42 1st	of Game															
Points in the Paint: Drea Second Chance Points:							Bigges Lead (eam 24,	FEV	ER 4				

Times Tied: 1

Fast Break Points: Dream 16, FEVER 7

Fast Break Points: Fever 11, DREAM 25

2012 Eastern Conference Semifinals Game 1 – Atlanta 75, Indiana 66

INDIANAPOLIS (AP) — The Atlanta Dream knew they wanted to get off to a fast start in their playoff opener against the Indiana Fever.

Lindsey Harding scored 23 points to help the Dream take a double-digit lead in the first quarter and they went on to a 75-66 win over the Fever in Game 1 of the Eastern Conference semifinals on Friday night.

Atlanta led 25-15 after one quarter and was up 13 heading to the fourth.

"We definitely wanted to punch first," Harding sald. "This is a team that usually has very good first and third quarters with running. We knew that we had to not just match it, but oversower (them).

WNBA scoring leader Angel McCoughtry added 16 points and nine rebounds for Atlanta, which beat Indiana in three games in the East finals a year ago. The Dream, who reached the WNBA Finals each of the last two years, opened the playoffs with a road win for the third straight year.

The Dream scored 44 points inside against the Fever, only the second time in franchise history Indiana has given up 40 in the paint. Atlanta also had 14 steals, one short of the playoff record by a Fever opponent - set by the Dream last year.

Katie Douglas scored 13 points and Tamika Catchings had 10 points and 11 rebounds - her 19th career playoff double-double - for the Fever Indiana led just once, at 2-0.

The Dream led by nine at the break as they scored 11 points off 11 Indiana tumovers in the first half. Atlanta also had a 26-16 rebounding edge in the first 20 minutes and finished with a 40-29 advantage.

Indiana went on a 13-0 run late in the fourth quarter to pull within three with 1:36 to go. However, the Dream responded with an 8-2 run that included a 3-pointer and three free throws by Harding a steal and layup by rookle Tiffany Hayes to seal the win.

The Fever was the top 3-point shooting team during the regular season at 40 percent but finished 3 for 13 against the Dream Catchings and Douglas shot a combined 6 for 23 from the field

Catchings received her record-fifth WNBA Defensive Player of the Year award before the game.

Starting guards Briann January and Shavonte Zellous returned to the Fever lineup after missing the last three games of the regular season due to concussion-like symptons. January was hit in the chest with an errant elbow from McCoughtry just before halftime. She returned at the 6:26 mark of the fourth quarter.

	cials: #21 Byron Jarrett,			(Simi	pson,	## D	eniss	Broom	us							e of G		
	PLAYER	1-0)	MIN	FG	FGA	3P	3PA	ET	FTA	OR	DR	TOT	A	PF	ST	TO	BS	PTS
-		F		6	19	0	2	0	1	3	6	9	2	3	5	2	0	
35	Angel McCoughtry	F		8	18	0	2	0	ū	6	3	9	2	3	2	2	2	
14	Frika de Souza	C		4	10	o	0	0	ū	2	1	3	1	5	0	0	0	
10	Lindsey Harding	G		8	14	1	5	6	7	0	A	-	7	1	-3	4	0	
22	Armintia Price	G		3	5	o	0	2	2	3	5	8	2	4	2	3	0	
15	Tiffany Hayes	100	13:02	1	4	0		0	0	0	3	3	2	0	2		1	2
13	Aneika Henry		16:38	3	3	ő	0	0	a	0	4	4	D	2	0	1	2	6
33	Cathrine Krnaysveid		3:34	0	0	ő	0	ő	0	0	0	0	0	2	ő	0	1	ő
12	Laurie Koehn		DNP - C				M	v	- 14	W			4/		w		1	-
11	Yelena Leuchenka		DNP - C															
8	Ketia Swanier		DNP - C															
-	TOTALS:	=	Dist	33	73	1	10	8	10	14	26	40	16	20	14	13	6	75
	PERCENTAGES				5.2%		0.0%	-	0.0%		IM RE	120	3-	-	22	TO: 1		
	ME: INDIANA FEVER (I	0-1)	MIN	FG	FGA	3P	ЗРА	FT	FTA	OR	DR	TOT	A	PF	57	TO	BS	PTS
	Tamika Catchings	F	200	2	11	0	2	6	7	2	9	11	3	1	2	2	0	10000
1	Shuvente Zellous	F		1	5	0	0	2	2	1.1	4	2	2	1	0	1	0	4
8	Tammy Sulton-Brown	C	14:44	2	3	0	0	0	2	0	2	2	-1	1	0	1	1	4
23	Katie Douglas	G	38:58	4	12	- 1	5	4	4	1	4	5	2	2	3	1	0	13
20	Briann January	G	23,59	5	11	0	4	0	0	0	2	2	3	6	2	1	0	10
2	Erlana Larkina		24:31	4	5	0	0	3	4	4	1	5	D	1	. 1	4	2	
32	Jeanette Pohlen		12:15	0	1	0	0	0	0	0	0	0	D	2	0	2	0	0
13	Erin Phillips		20:38	4		2	2	0	0	0	0	0	1	0	0	2	0	10
50	Jessica Davenport		12:20	2		0	0	0	0	1	1	2	n	0	0	2	1	- 4
11	Karima Christmas Sashe Goodlett		DNP - C															
FG	TOTALS:	_	DIAL	24	60	3	13	15	19	9	20	29	12	14	А	19	.4	86
	PERCENTAGES.				0.0%	- 2	3.1%		8.9%	-	M REE	. 75.		-		10: 19		
	PEROCHINOLOG			30	10,10	-07	3.170	10	7,0 74	11	11 17	7. 10			197	0. 10	· Lan	10)
SCC Drew		1 25	16 18			FINAL 75												
			16 18			66												
	grant Foulis Dream: NONE																	

2012 Eastern Conference Semifinals Game 2 – Indiana 103. Atlanta 88

ATLANTA (AP) – After losing the opener of the Eastern Conference semifinals at home against Atlanta, the Indiana Fever were determined to return the favor.

Tamika Catchings had 25 points and 13 rebounds, Briann January scored 24 points and the Fever beat the Dream 103-88 in Game 2 to even the series.

"I can't say enough about Catchings and January," Indiana coach Lin Dunn said. "They just willed this team to come back from the loss Friday night. Now we're even."

January scored 11 points in the third quarter to help Indiana extend a two-point halftime lead and Catchings had 18 in the fourth - one short of the WNBA record for a quarter.

The deciding Game 3 will be Tuesday in Indianapolis, where the Dream eliminated the Fever in Game 3 of the East finals a year ago. Indiana, which was 13-4 at home this season, won the previous four postseason games at home before losing the last two.

The Fever, who lost the series opener 73-66 in Indianapolis, outscored Atlanta 31-20 in the third quarter to pull away from a 47-45 lead at the break. Larkins, who got her first career start in the playoffs, had eight points in the quarter to back January.

The Dream scored 10 straight points to cut pull to 82-75 early in the fourth. However, Catchings hit back-to-back 3-pointers and then cut through the defense for a layup as the Fever regained control.

Catchings made five of six shots in the fourth quarter after making just one of her first 11 shots from the floor.

Erlana Larkins had 16 points, Shavonte Zellous added 15, Tammy Sutton-Brown 11 and Erin Phillips 10 as the Fever had six players in double figures for the first time this season. Indiana shot 53 percent from the field and had a 36-32 edge on the boards after being out-rebounded in the first game.

Angel McCoughtry scored 22 points to lead Atlanta. Lindsey Harding added 17 and Sancho Lyttle 15.

Catchings, who had missed her first seven shots, hit a 3 with 1.8 seconds left in second quarter to give Indiana the halftime lead.

After starting 1 for 8 and falling behind 14-6, Indiana made six straight shots. But Ketia Swanier banked in a 30-footer at the buzzer to give Atlanta a 24-22 lead at the end of the first quarter. McCoughtry and Lyttle each scored 11 points in the first half for the Dream, who shot 41 percent.

A total of 50 fouls were called in the game. The Fever finished 28 for 41 while the Dream were 25 for 28.

UILL	0/2012 Philips Arena, A cials: #4 Sue Blauch,	#49 K	evin Sp	arrock	, #8	Daryl	Hump	hrey							_			
An	ITOR: Indiana Fever (of G tenda		
	PLAYER	1-11	MIN	FG	FGA	3P	ЗРА.	FT	FTA	OR	DR	TOT	Ā	PF	ST	TO	BS	PTS
23	Katle Douglas	F	18:02	1	8	1		0	3	1	0	1.0	0	4	0	2	0	
24	Tamika Catchings	F	34:44	6	17	3	7	10	12	5	8	13	3	.3	3	4	0	2
2	Erlana Larkins	C	31:58	5	15	0	0	6	7	2	5	7	1	4	0	3	4	1
20	Briann January	G	39:05	10	17	4	1	3	3	Q	3	3	7	2	3	4	0	2
13	Erin Phillips	G	35:45	4	6	- 1	2	1	2	- 1	0	1	. 4	5	1	2	0	1
8	Tammy Sutton-Brown		13:18	3	4	Ó	0	5	8	1	4	5	1	2	. 1	0	0	1
1	Shavonte Zellous		27:09	5	B	1	2	3	6	3	3	6	3	4	1	5	া	1
11	Karima Christmas		DNP - C	oach'	s Dec	ision						35						
50	Jessica Davenport		DNP - C	oach'	s Dec	ision												
45	Sasha Goodlett		DNP - C	oach'	s Dec	ision												
32	Jeanetta Pohlen	- 1	DNP - C	oach'	s Dec	Islon				-	-	-						
	TOTALS:			34	64	7	16	28	41	13	23	36	16	24	9	17	2	10
	PERCENTAGES:			53	3.1%	43	3.8%	68	3.3%	T	A REE	3: 12			TOT	ro: 18	(24	PTS
35	Angel McCoughtry Sancho Lyttle Erika de Souza Armintie Price	FFGG	31:39 29:48 30:30 30:51	6 4 2	12 13 9	0 0	0 0	3 2 5	11 3 2 6	2 1 3 2	5 6 1	6 9 3	5 D 0	1552	2 1 3	3 3 2	1 0	1
10	Lindsey Harding	G	36:27	7	20	1	5	2	2	1	2	3	6	3	3	4	a	1
	Cathrine Kraayeveld		14:00	1	1	1		0	a	2	4	3	1	3	0	1	0	
33				- 1	2	1	2	0	ū	0	0	0	D	1	0	0	0	ji Q
	Ketia Swanier		3/33							2	0	2	D	5	1	1	0	
33 8 15	Ketia Swanier Tiffany Haves		3:33		4	1	2	2	- 2									
8 15	Tiffany Hayes		3:33 17:30 5:43	2	4	1	0	2 2	2 2	0	0	ō	D	1	0	1	0	1
8			17:30	0	-1	0					0						0	1
8 15 13	Tiffany Hayes Aneika Henry		17:30 5:43	2 0 coach	1 s Dec	0 ision					0						0	1
8 15 13	Tiffany Hayes Aneika Henry Laurie Koshn		17:30 5:43 DNP - 0	2 0 coach	1 s Dec	0 ision					19						2	86
8 15 13	Tiffany Hayes Aneika Henry Laurie Koehn Yelene Leuchanka		17:30 5:43 DNP - 0	2 0 coach light v	s Dec	0 Islon prain 5	0	25	2	13		32	D	26	0	18	2	8
8 15 13 12 11	Tiffany Hayes Aneika Hanry Laurie Koshn Yelena Leuchanka TOTALS: PERCENTAGES:		17:30 5:43 DNP - C DND - F	2 0 Coach Bight v 29	s Dec rist si 71	0 Islon prain 5	17	25	28	13	19	32	D	26	12	18	2	8
8 15 13 12 11	Tiffany Hayes Aneika Hanry Laurie Koshn Yelene Leuchanka TOTALS: PERCENTAGES: DRE BY PERIODS	1 22	17:30 5:43 DNP - 0	2 0 coach tight v 29	s Dec rist si 71	0 Islon prain 5	17	25	28	13	19	32	D	26	12	18	2	8
8 15 13 12 11	Tiffany Hayes Aneika Hanry Laurie Koshn Yelene Leuchanka TOTALS: PERCENTAGES: DRE BY PERIODS	1 22	17:30 5:43 DNP - C DND - F	2 0 Coach' Right v 29 40	s Dec rist s 71	o ision prain 5 25	17	25	28	13	19	32	D	26	12	18	2	8

2012 Eastern Conference Semifinals Game 3 – Indiana 75. Atlanta 64

INDIANAPOLIS – One of the last players to make the Indiana Fever roster in May has developed into one of the team's toughest and most reliable players in September and October.

Erlana Larkins, who wasn't part of a WNBA roster for two seasons before signing with Indiana in 2012, is known as "Larkins the lion" among her tearmrates. Tuesday night, she showed why, battling her way to 20 rebounds and 16 points as the Fever defeated visiting Atlanta, 75-64, and closed out the Dream in the third game of their best-of-three series in the Eastern Conference semifinals.

Indiana advanced to the conference finals for the fifth time in eight seasons

Larkins' 20 rebounds tied Indiana's playoff record, set by Tamika Catchings in a tripleovertime loss at Connecticut in 2006. It also tied for second-most in league postseason history behind the 23 grabbed by Detroit's Cheryl Ford in 2007.

"People can score 30 points a game. But getting 20 rebounds, that's better than anything, I think," Fever guard Erin Phillips said about Larkins. "It's relentlessness. It's sacrificing your body, your energy, your effort to go for the rebounds and get extra possessions for the team."

Fever Coach Lin Dunn moved Larkins into the starting lineup after a series-opening loss to Atlanta and the 6-foot-1 forward responded. She collected 16 points and seven rebounds in the second game at Atlanta. In Game 3, she moved into the limelight.

Larkins had the first double-double of her career by the second quarter.

Katie Douglas scored 24 to lead Indiana. Her big game at Bankers Life Fieldhouse came after struggling in the Fever's Game 2 victory at Atlanta, getting just three points on 1-of-6 shooting. In Game 3, Atlanta slightly altered its defense, yielding Douglas some open opportunities. She capitalized, hitting 9-of-19 shots from the field, including 3-of-6 from 3-point range.

Catchings and Briann January each contributed 16 points. January had seven points and an assist in the fourth quarter when the Fever applied the knockout punch. Catchings gamered four points and six rebounds in the quarter.

Using a 10-0 run, Indiana bolted to a 16-point bulge at 75-59 with 1:07 remaining.

A long 3-pointer by Atlanta's Angel McCoughtry tied the game at 39-all just before halftime. McCoughtry, the WNBA's leading scorer in the regular season, finished with 16 points. She hit only 1-of-9 shots in the second half and was whistled for a technical foul when she slapped the ball away from January during a stoppage in play.

dhou	use, Indi	anapo	olls, IN								OFF	CIAL	SCO			
		a Par	iloja,	#45	Tom M	BLINT										
1-2)	MIN	FG	FGA	3P	3PA	FT	FTA	OR	DR	TOT	A	PF	ST	TO	BS	PTS
F	31:37	7	21	2	4	0	0	0	2	2	3	4	3	1	2	16
F	36:27	5	15	0	2	0	0	3	3		0	3	2	0	1	10
C	35:38	4	10	0	0	0	0	2	5	7	0	4	1	1	2	
G	28:26	3	B	0	0	1	3	0	0		4	1	2	0	0	
G	37:34	8	20	1	2	0	0	5	2	7	3	D	2	3	1	17
	18:50	. 1	3	0	Ø	2	2	0	2	2	3	5	2	3	0	4
	7:55	0	0	0	0	ō	o	1 1	0		D	2	0	1	0	
	2:26	1	1	0	O	0	0	0	ő		0	0	0	0	0	
	1:07	0	0	0	0	0	0	0	0	0	0	0	0	0	0	
	DNP - C	coach'	s Dec	ision					-60							
	DND - C	Coach'	s Dec	islan												
		29	78	3	8	3	5	11	14	25	13	19	12	9	6	64
		3	7.2%	3	7.5%	6	0.0%	11	M RE	B: 10		- (1	TOT	ro: to	(11	PTS
2-1)	MIN		7 327 8			FT	ETA	OR		тот	A	PF	ST	то		PTS
-										44						
																1
G	34:50	6	11	0	2	4	4	0	2		5	4	2	3	+	16
100	2.3	- 27	00	1.3	11.7			100	100	- 2	7.7			100		
		100							4	3						
17					14		-		- 10		1					
		29	64	4	10	13	18	16	30	46	311	12	7	19	10	75
		45	5.3%	2	2.2%	7.	2.2%	T	M RE	B: 10			TOT	10: 22	2 (19)	PIS
1																
5:0	7 4th															
(4/15	5), FEVE	R 14	20/33	1		Le	ead Ch	range	A 4	ım/LE	EVE	R 16				
	dhow (44 1-2) FFC GG G	Ahouse, India, IIII Albania, III Albania, II Albania, III Albania, III Albania, III Albania, III Albania, II	dhouse, Indianapo, Ind	1-2) MIN FG FGA F 31:37 7 21 F 38:27 5 15 C 35:38 4 10 G 28:26 3 8 20 18:50 1 0 0 DNP - Coach's Dec DND - Coach's Dec	Ahouse, Indianapolis, IN , III43 Brenda Pantoja, #45 1 7-2) MIN FG FGA 3P F 31:37 7 2 1 2 F 38:27 5 15 0 C 35:38 4 10 0 G 28:26 3 8 0 G 37:34 8 20 1 18:50 1 3 0 2:26 1 1 0 DNP - Coach's Decision DND - Coach's Decision DND - Coach's Decision DND - Coach's Decision F 39:32 9 19 F 39:32 9 19 G 25:30 0 2 0 G 34:50 6 11 0 12:32 9 19 G 34:50 6 11 0 12:32 9 19 F 39:32 9 19 G 34:50 6 11 C 37:46 8 13 O 20:09 1 7 DNP - Coach's Decision DNP - Coach's Decision	### A Pantoja, ### A	### Annual Control of the Control of the Control of Con	### Annual Annua	### Annual Annua	### Shouse, Indianapolis, IN	### Additional Color Additional Color ### Additional Color Additional Color ### Add	Anouse, Indianapolis, IN , IN43 Brenda Pantoja, #45 Torn Mauser 1-2) MINN FG FGA 3P 3PA FT FTA OR DR TOT A F 31:37 7 21 2 4 0 0 0 0 2 2 3 3 F 36:27 5 15 0 2 0 0 3 3 6 0 0 35:38 4 10 0 0 0 0 2 2 5 7 0 6 26:26 3 8 0 0 1 3 0 0 0 4 6 37:34 8 20 1 2 0 0 5 2 7 3 18:50 1 3 0 0 0 0 5 2 7 3 18:50 1 3 0 0 0 0 0 0 5 2 7 3 18:50 1 3 0 0 0 0 0 0 1 0 1 0 1 0 2:26 1 1 0 0 0 0 0 0 0 0 0 0 0 1:07 0 0 0 0 0 0 0 0 0 0 0 0 0 0 0 0 0 0	Anouse, Indianapolis, IN , IN43 Brenda Panloja, #45 Tom Mauver 1-2) MIN FG FGA 3P 3PA FT FTA OR DR TOT A PF F 31:37 7 21 2 4 0 0 0 0 2 2 3 3 4 F 36:27 5 15 0 2 0 0 0 3 3 6 0 3 3 6 0 3 6 6 26:26 3 8 0 0 1 3 0 0 0 0 4 4 6 6 6 6 6 6 6 6 6 6 6 6 6 6	Anouse, Indianapolis, IN (1443 Brenda Pantoja, #45 Torn Mauer: Time At 3 Brenda Pantoja, #45 Torn Mauer: Time At 5 F 31:37 7 21 2 4 0 0 0 2 2 3 4 3 F 36:27 5 15 0 2 0 0 3 3 6 0 3 2 C 35:38 4 10 0 0 0 0 2 2 5 7 0 4 1 G 37:34 8 20 1 2 0 0 5 2 7 3 0 2 18:50 1 3 0 0 1 3 0 0 0 4 1 2 G 37:34 8 20 1 2 0 0 5 2 7 3 0 2 18:50 1 3 0 0 0 2 2 3 5 2 7:55 0 0 0 0 0 0 0 1 0 1 0 1 0 2 0 2:26 1 1 0 0 0 0 0 0 0 0 0 0 0 0 0 0 1:07 0 0 0 0 0 0 0 0 0 0 0 0 0 0 DND+ Coach's Decision DND+ Coach's Decision 29 78 3 8 3 5 11 14 25 13 19 12 37:26 37:36 8 13 0 0 0 0 0 0 0 0 0 0 0 0 DND+ Coach's Decision 29 78 3 8 3 5 11 14 25 13 19 12 37:26 37:56 60.0% TM REB: 10 TOTT F 39:32 9 19 3 6 3 3 1 0 0 TOTT F 39:32 9 19 3 6 3 3 1 0 0 0 0 3 0 0 0 0 0 0 0 0 0 0 0 0	## Annual Pantoja, ## 5 Tom Mauwr ## 5 House, Indianapolis, IN ## 3 Brenda Pantoja, ## 5 Tom Mauwr ## 5 31:37	Anouse, Indianapolis, IN In In In In In In In In In In In In In I

2012 Eastern Conference Finals Game 1 – Connecticut 76, Indiana 64

UNCASVILLE, Conn. (AP) – A pair of Olympians took control on both ends of the court in the second half to help the Connecticut Sun pull away from Indiana in the opene of the Eastern Conference finals.

Tina Charles scored 18 points, grabbed 15 rebounds and blocked four shots to lead Connecticut to the 76-64 win. Meanwhile, Asjha Jones played lock-down defense or Tamika Catchings, holding the Feyer's star to just two field goals and seven points.

Charles, the WNBA's MVP, had just four first-half points but came alive in the thirt quarter, scoring 10 points and grabbing six rebounds as the Sun broke open a 30-30 game.

She brought the crowd into the contest with an offensive rebound, putback and free throw to highlight a 14-2 run that gave the Sun control. Connecticut led 54-43 after three quarters and by as many as 16 in the fourth.

Kara Lawson had 16 points and Tan White added 13 for the Sun, who swept New York in the opening round and won for the eighth time in nine games

Katie Douglas, who spent five years with the Sun and her first seven years in the WNBA with the franchise that moved from Orlando to Connecticut, had 27 points to lead the Fever. She hit 11 of her 19 shots, including 5 of 10 from 3-point range.

"I like it here in Connecticut," she said. "I played here for five years, so I'm very comfortable with the rims, the floor, the lighting, you know everything that a shooter kind of needs."

But it was a struggle for Catchings. She had a blocked shot, a rebound, an assist and a 3-pointer in the game's opening minute, but had just one more field goal all night missing her next 11 shots.

Connecticut outrebounded Indiana 30-25 and had 15 second-chance points overcoming a strong start from Indiana. Douglas had 10 first-quarter points and the Feyer closed that quarter on a 9-0 run to take a 22-14 lead.

Charles began to assert herself on defense in the second. She had all four of he blocked shots as the Sun limited the Fever to just eight points, and held Douglas scoreless.

Erlana Larkins, who didn't break the starting lineup until two games before the playoffs had nine points and eight rebounds after averaging just over 14 points and just under 11 rebounds against Atlanta in the first round.

10/S Offic	5/2012 Mohegan Sun Al cials: #38 Lamont Simp	rena 2500	Uncas #4 Su	ville, C	ch, #	7 Clu	rke Ste	event	0									BOX
	ITOR: Indiana Fever (33.														a of G Itenda		
	PLAYER	D=1)	MIN	FG	FGA	3P	3PA	FT	FTA	OR	DR	TOT	A	PF	ST	TO	BS	PTS
24	Tamika Catchings	F	35:34	2	14	- 1	4	2	4	2	7	9	- 5	3	2	1	1	7
23	Kalle Douglas	F	34:49	11	19	5	10	0	0	1	L É	2	3	- 0	1	2	0	27
2	Erlana Larkina	C	32:35	4	8	0	0	- 1	2	3	5	8	2	5	0	2	0	
13	Erin Phillips	G	22:15	. 1	4	0	2	2	2	0	1	1	1	3	0	0	0	1 4
20	Briann January	G	36:25	. 2	7	1	1	2	2	1	0	1.	.2	2	2	0	0	20
1	Shavonte Zellous		15:19	1	6	Ó	2	Ó	Ó	- 4	ā	1	2	4	1	1	Ď	1
8	Tammy Sutton-Brown		11:51	3	Ä	ō	0	2	2	2	T	3	1	2	o	1.9	n	i
32	Jeanette Pohlen		11:12	0	4	ő	Ö	n	Ô	Ď	0	0	Ó	2	- 7		n	
11	Karima Christmas		DNP -		e Doc									-	- 2	1.3		
50	Jessica Davenport	- 6	DNP -															
	Sasha Goodlett		DNP -															
	TOTALS:			24	63	7	19	9	12	10	15	25	16	21	7	8	- 1	64
	PERCENTAGES:			3	8.1%	3	6.8%	7	5.0%	77	W RE	R- 11	1		TOT	TO: 10	1/12	PTS
	VS. 1 230 E.02 CAPE											30.90						
	ME: CONNECTICUTS	UN	(1-0) MIN	FO	FGA	3P	ЗРА	FT	FTA	OR	00	TOT	Á	PF	ST	то	00	PTS
32	Kalana Greene	F	9 33	1	2	0	1	0	0	0	2	2	0	1	0	1	1	2
15	Asiha Jones	F	30:18		14	0	ó	4	1	2	1	3	Ö	2	0	1		11
31	Tina Charles	ď	36:52		14	0	1	6	7	7		15	1	Ā	2	2	4	18
23	Alitson Hightower	Ğ	28:04		8	1	2	2	2	1	1	5	5	3	ő	2	D	16
20	Kara Lawson	G	31 18	4	7	2	3	6	6	0	3	3	1	1	1	2	0	16
В	Mistle Minus		12:50		4	0	0	0	0	0	2	2	0	2	0	0	D	
14	Tan White		29:51	3	5	3	4	4	4	0	2	2	0	1	ĭ	1	0	12
21	Renee Montgomery		22:34		5	Ĭ	2	0	0	0	- 7	1	7	Ö	ó	2	D	- 5
4	Danielle McCray		4:42	ō	0	0	ō	0	0	Ö	0	ó	0	2	0	1	0	0
5	Kelsey Griffin		DNP -								u	4		-				
30	Jessica Moore		DNP -															
-	TOTALS:		-	25	57	7	13	19	20	10	20	30	14	16	4	12	6	76
	PERCENTAGES:			4	3.9%	5	3.8%	9	5.0%	9	IN R	B: 9			TOT	ro; 1:	3 (16	PTS)
SCO	ORE BY PERIODS	1	2	3		FINA												
Fav		22	8 1			6												
SU	V .	4	16 2	2 2	1	7	6											
ec	hnical Fouls - Individual Fever (1): Douglas 1:5 SUN: NONE																	
Ote	in the Pt. Fever 22 (11 Chance Pts. Fever 5 ((31)	SUN 2	4 (12/	26)			B	ggest	Lead	Feve	r 6, S	UN 16	3				

2012 Eastern Conference Finals Game 2 – Indiana 78. Connecticut 76

INDIANAPOLIS (AP) — The Indiana Fever are heading back to Connecticut thanks to Shavonte Zellous' last-second basket. Zellous' jumper with 0.5 seconds remaining lifted the Fever over the Connecticut Sun 78-76 in Game 2 of the WNBA Eastern Conference Finals.

Katie Douglas scored 24 points, including seven of the Fever's last 11, and Tamika Catchings added 21. Kara Lawson led the Sun with 18 points, Asjna Jones added 17 points and 10 rebounds and reigning league MVP Tina Charles had 15 points and eight rebounds for the Sun.

The Sun's Allison Hightower tied the game on a baseline runner with 12.5 seconds left. She was fouled on the play, but missed the free throw.

Tamika Catchings rebounded the miss and threw a bullet outlet pass to Briann January who missed a layup. Zellous had started celebrating when January attempted the layup but gained possession of the loose ball when January – who never quit on the play – chased down the rebound, batting it inbounds while diving into the Connecticut bench. Zellous retrieved the carom before driving and making the 13-foot jumper.

"I was in the act of cheering when Briann had the layup so I thought it was going in," said Zellous, who finished with four points.

Connecticut led 57-56 entering the final quarter but Indiana used a 7-0 run to go up 63-57 with 7:49 remaining. The Sun answered back as Renee Montgomery hit back-to-back threes to tie the score at 63.

Trailing by one, Douglas stole the ball from Jones with a 1:07 remaining. She took it coast-to-coast and was fouled to give Indiana the lead 74-72 on a three-point play with 56.5 seconds remaining.

Charles snatched an offensive rebound, was fouled by Catchings and the secondyear-pro made both free throws to tie the game at 74. The Fever responded on a Catchings layup with 21.3 seconds left to set up Hightower's game-tying runner.

The Sun scored the first 11 points of the game and led 24-20 through the first quarter after shooting 56 percent from field.

Douglas gave Indiana its first lead of the game at 40-39 with 1:48 remaining in the half. The 11-year-pro then scored two of 15 first half points to give the Fever a 46-43 halftime advantage on a driving layup as time expired.

Indiana moved to 3-0 in elimination games in the 2012 postseason and 8-1 all-time at home in elimination games.

ASITOR: Connecticul NO PLAYER 32 Kalana Graene 15 Asjha Jones	Sun (1-														ool G tenda		
32 Kalana Greene 15 Asjha Jones		1) MIN	FG	EGA	30	3PA	FT	FTA	OR	DR	TOT	À	PE	ST	то	RS	PTS
15 Asjha Jones	E	20:58	2	4	0	0	1	4	0	3	3	1	4	0	1	1	5
	F	27:32	7	10	- 1	- 4	2	3	5	5	10	4	5	. 1		ò	17
1 Tina Charles	C	38:07	6	14	4	14	2	2	3	5	В	2	3	0	3	3	15
23 Allison Hightower	G	23:58	4	11	1	3	0	1	1	2	3	1	0	0	2	0	
0 Kara Lawson	G	35:37	6	10	3	5	3	.3	0	3	3	3	1	2	0	1	.10
1 Renee Montgomen	,	25:44	2	В	2	6	0	0	0	2	2	4	14	0	1	0	
B Mistie Mims		14:21	2	6	0	0	2	2	5	0	5	ō	1.0	ō	2	1	1
4 Tan White		13:43	0	2	0	2	0	ō	0	- 7	1	2	4	0	î	n	
5 Kelsey Griffin		DNP - C	oach'					3	- 2	1 4			10	- 5			1
4 Danielle McCray		DNP - C															
O Jessica Moore		DNP - C	oach'	s Dec	ision												
TOTALS:			29	65	В	18	10	12	14	21	35	17	16	3	14	.0	76
PERCENTAGES:			44	.6%	44	1.4%	8	3.3%	1	TM RE	B: 8		- 1	TOT	10: 15	(21)	PTS
23 Katie Douglas 24 Tamika Catchings 2 Ertans Larkins 13 Erin Phillips	FCG	37:28 38:47 28:19 21:47	7 3 3	19 16 8 7	2 0 2	6 4 0 3	5 3 0	6 4 0	1 6 2	3 5	11 3	0 0	1 3	3 0	2 0 0	2 1 0	2
O Brianti January	G	26:41	3	7	ő	1	0	0	1	2	3	2	4		Ť	ū	•
1 Shavonle Zellous		26:10	2	6	0	0	0	0	1	3	4	1	7	1	1	11	
O Jessica Cavenport		12:54	3	5	0	O	0	0	3	0	3	1	1	0	- 1	1	
32 Jeanette Pohlen		7:54	0	0	0	O	0	0	0	1	1	0	0	1	O	0	(
11 Karima Christmas 15 Sasha Goodlett		DNP - C															
8 Tammy Sutton-Bro	wn	DNP - C															
TOTALS:			30	68	5	14	13	16	14	16	30	6	14	9	7	5	78
PERCENTAGES:			4	1.1%	35	5.7%	8	1.3%	1	M RE	B: 6			TO	T TO:	8 (9)	PTS
SOORE BY PERIODS		2 3	. 4		FINAL												
Sun	24	19 14			76												
EVER	20	26 10	22		78	1											
echnical Fouls - Individ Sun: NONE FEVER (1): Larkins		nd															

2012 Eastern Conference Finals Game 3 – Indiana 87, Connecticut 71

INDIANAPOLIS (AP) – Indiana lost a star early in Game 3 of the Eastern Conference finals. The Fever never lost their confidence. Tamika Catchings scored 22 points and grabbed 13 rebounds to lead the Fever into the WNBA Finals for the second time in four seasons with an 87-71 win over the Connecticut Sun.

The Fever, who won their fourth game while facing elimination during the playoffs, routed the Sun even after leading scorer Katle Douglas went down with an ankle injury just 5 minutes into the game.

"When Katle went down, you could just see the fire in everybody's eyes," coach Lin Dunn said. "We just took it to a whole 'nother level. We could have folded up our little tent and gone home when one of our bigguns got hurt. But we didn't."

Douglas had been the team's leading scorer in the playoffs, and had 51 points in the first two games of this series. The bench picked up the slack with 32 points, led by Erin Philips who had 15. The Fever hit 10 3-pointers, including their first seven.

League MVP Tina Charles led the Sun with 18 points and 10 rebounds. Kara Lawson added 16 points.

The Fever were up 9-4 when Douglas missed a driving off-balance jumper in the lane, came down on the foot of the Sun's Tan White and rolled her left ankle. She was taken to a hospital for X-Rays.

But Indiana only expanded its lead. Phillips had 10 first-half points, and hit three of her four 3-point shots. Indiana led 18-10 after the first quarter, and used a 12-0 run to stretch that to 32-16.

The Fever shot 7 of 7 from behind the arc in the first half to set a league playoff record for 3-pointers made without a miss in one half. Meanwhile, the Sun missed all 10 of their 3-point attempts. They were 0 for 12 before Lawson hit a 3-pointer late in the third quarter and finished 4 of 18.

"it's not a real good sign when you're missing all of yours and they are hitting everything," Sun coach Mike Thibault said.

Indiana led 43-24 at halftime, and 68-48 after three quarters. Indiana shot 55 percent from the field and 10 of 16 from 3-point range.

Jeanette Pohlen, who hadn't scored a basket since Sept. 28 for Indiana, finished with 14 points and Briann January added 12.

The Fever had never won a road elimination game in the playoffs. They are trying to become the first team to overcome 1-0 deficits in the first two rounds of the WNBA playoffs to win a title. They were 0-6 in road game in five Eastern Conference finals coming into Thursday's game.

	cials: #42 Roy Gulbeys	10	55 Eric B	Brewlo	m. #	Den	iso Br	ooks.								of G		
	ITOR: Indiana Fever (PLAYER	2-1)	MIN	FG	FGA	3P	3PA	FT	FTA	OR	DR	тот	À	PF	ST	TO	BS	PT
24	Tamika Catchings	F	37:59	7	18	2	5.	6	6	1	12	13	A	3	2	2	2	2
23	Katle Douglas	F	5:13	1	2	0	0	0	0	0	1	1	0	0	0	0	0	
2	Erlana Larkins	C	29:22	2	5	0	0	0	0	3	7	10	3	2	0	2	0	
13	Erin Phillips	G	32:30	8	10	3	4	0	. 1	1	O	1	3	4	0	1	0	1
50	Briann January	G	33 58	5	11	0	1	2	9		1	2	4	2	0	5	0	1
1	Shavonte Zellous		29:35	5	8	1	4	0	0	1	2	3	1	4	3	0	0	- 1
0	Jessica Davenport		9:43	3	4	.0	0	0	0	0	0	0	0	1	1	1.1	1	
32	Jeanette Pohlen		18:44	5	5	4	4	0	0	0	0	0	2	0	-10	0	0	1
8	Tammy Sutton-Brown		2:56	0	1	0	- 1	1	2	0	0	0	0	0	0	0	0	
11	Karima Christmas		DNP - C															
45	Sasha Goodlett		DNP - C	auch'	s Dec	ision												
	TOTALS:			34	62	10	16	9	12	7	23	30	17	16	7	11	3	6
	PERCENTAGES:			54	.8%	6	2.5%	7	5.0%	- 3	MR	EB: 6		74	TOT	ro: 13	(16 F	OT:
10	PLAYER Kalana Greene	F	MIN 9:09	FG I	FGA A	SP 0	3PA	FT	FTA	OR	DR 2	TOT 2	A	PF	ST	TO	BS	PT
15	Asiha Jones	E	29:01	6	9	0	0	0	0	0	2	2	1	2	i	1	0	-1
31	Tina Charles	C	33:18	8	17	0	ő	2	4	5	5	10	0	â	140	3	0	14
	Allison Hightower	G	31:11	.4	а	0	- 1	2	2	2	2	4	3	2	- A	-0	õ	14
	Kara Lawson	Ğ	36:43	5	15	2	8	4	4	1	2	3	4	1	1	1	D	1
				2	5	0	3	D	0	0	0	0	0	2	4	1	D	
20			11 35					-	-	0	1	1	1	ō	- 04	1	0	11
14	Tan White		11:35	4	6	2	4	3	4					u				
14					6	2	0	3	0	1		3	- 7	2	o	1	0	
20 14 21 8	Tan White Renee Montgomery		27:11	4							2				100	1	0	
20 14 21 8	Tan White Renee Montgomery Mistle Mims Danielle McCray		27:11 11:21	4	1	0	0	0	0.	1	2	3	1.3	2	0			
14 21 8 4 5	Tan White Renee Montgomery Mistle Mims		27:11 11:21 4:11	0 0	1	0	0	0	0	1	2	3	0	2	0	1	1	
23 20 14 21 8 4 5	Tan White Renee Montgomery Mistle Mims Danielle McCray Kelsey Griffin		27:11 11:21 4:11 4:06	4000	1 1 3	0	0	0	0	0	2 0	3 2	0	0	0	1	0	7
14 21 8 4 5	Tan White Renee Montgomery Mistle Mims Danielle McCrey Kelsey Griffin Jessica Moore		27:11 11:21 4:11 4:06	4 0 0 0 0 0	3 0	0 0 0	0	0 0 0	0 0	1 0 1 0	2 0 0	3 2 1 0 28	0 1 0	1 15	0000	0 0	0 0	7
14 21 8 4 5 30	Tan White Renee Montgomery Mislie Mims Dernielke McCray Kelsey Griffin Jessica Moore TOTALS: PERCENTAGES: ORE BY PERIODS	ia.	27:11 11:21 4:11 4:06	4 0 0 0 0 0 28 40	1 1 3 0 69 0.6%	0 0 0	0 0 0 18 2.2%	0 0 0	0 0 0	1 0 1 0	2 0 0	3 2 1 0 28	0 1 0	1 15	0 0 0	0 0	0 0	7

2012 WNBA Finals Game 1 – Indiana 76, Minnesota 70

MINNEAPOLIS (AP) The Minnesota Lynx entered the WNBA Finals with a banner already hanging in Target Center and a loaded roster that had visions of becoming the league's next dynasty.

Erlana Larkins had 16 points and 15 rebounds and the Fever stunned defending champion Minnesota with a 76-70 victory over the Lynx in Game 1 on Sunday night.

"'We've made it to this point, what's there to fear?" Larkins said. "We know they're the defending champions and they're going to bring their 'A' game. ... So what, they're the defending champs? We're here to take one."

Tamika Catchings scored 20 points for the Fever, who played without leading scorer Katie Douglas because of a sprained left ankle. They scored 15 points off of 17 Minnesota turnovers and outscored the Lynx 38-24 in the paint to become just the second visiting team this season to win at Target Center Briann January added 11 points and six assists and Erin Phillips scored 13 for Indiana.

Seimone Augustus scored 23 points and Rebekkah Brunson added 10 points and 10 rebounds for the Lynx, who are looking to become the WNBA's first repeat champion in 10 years.

Maya Moore had 14 points and 10 boards but made just 4 of 14 shots and Lindsay Whalen managed 12 points on 4-for-12 shooting. Now they've lost homecourt and trail in a series for the first time since their title run started last year.

Indiana led by 10 in the second quarter and withstood a furious opening to the second half by the Lynx. Minnesota looked to be taking control with an 8-0 run midway through the third that gave them a 54-50 lead and put the Fever on their heels.

They were just as strong in the finals opener early, using superior ball movement to find wide open shots on the perimeter and cutters to the basket for easy layups. Indiana opened up a 10-point lead in the second quarter and some hard-nosed play had the Lynx flustered.

Catchings leveled guard Monica Wright with a screen and Augustus picked up a technical foul after Wright was called for a foul on the play.

"We are not here to just be in the finals," Catchings said, "We are here for a great opportunity, and both teams, we both want it bad. So every game is going to be just like this game. It's going to be tough, it's going to be hard-nosed."

The 6-foot-1, 205-pound center bullied her way around the paint all night, out-muscling the Lynx frontcourt for position and keeping possessions alive grit and hustle. Her putback with 3:20 to play gave the Fever a 72-62 lead, and now the Fever have the view from the driver's seat for the first time this postseason as they go for their first title.

OFFICIAL SCORER'S REPORT FINAL BOX NATIONAL BASKETBALL ASSOCIATION 10/14/2012 Target Center, Minneapolie, MN Officials: #18 Kurt Walker, #4 Sue Blauch, #45 Tem Mauer VISITOR: Indiana Fever (1-0) MIN FG FGA 3P 3PA FT FTA OR DR TOT A PF ST TO BS PTS NO PLAYER 10024 Shavonte Zellous Tamika Catchings Ertana Larkins 52045 26000 5001 1 3 1 6 8 12 6 12 5 14 15 021 16 1 1 3 1 2 0 Erin Phillips 33:30 Briann January 36:48 Jeanette Pohlen 17:26 1 1 0 00 1 0 0 3 3 1 1 0 7 Jessica Davenport 7:47 Karima Christma DNP - Coach's Decision Katile Douglas Sasha Goodlett Tammy Sutton-Brown NWT - Sprained Left Ankl DNP - Coach's Decision DNP - Coach's Decision 5 22 12 18 30 7 PERCENTAGES: 43.1% 22.7% 100.0% TM REB: 6 TOT TO: 10 (11 PTS) HOME: MINNESOTA LYNX (0-1) MIN FG FGA NO PLAYER 10 0 23 Maya Moore 32 Rebekkah Bruns 30:05 14 12 4 3 0 2 10 302 Taj McWilliams Franklin 35:22 32:45 Selmone Augustus 15 0 Lindsay Whalen Candice Wiggins Monica Wright 13:02 16:53 0 2 2 0 3 0000 1 0 0 0101 2101 2202 0102 0000 0000 0212 Amber Harris Devereaux Peters 2.26 7:29 Jassica Adali DNP - Co Erin Tho TOTALS: 25 64 5 18 15 21 15 23 38 15 14 3 14 6 70 PERCENTAGES: 39.1% 27.8% 71.4% TM REB: 12 TOT TO: 17 (15 PTS) SCORE BY PERIODS 18 20 20 LYNX Tecnnical Fouls - Individual Fever: NONE LYNX (1): Augustus 1:53 2nd Pts. in the Pt. Fever 38 (19/37), LYNX 24 (12/24) 2nd Chance Pts. Fever 19 (8/13), LYNX 18 (7/17) FB Pts. Fever 10 (5/7), LYNX 8 (3/6) er 10, LYNX 4

2012 WNBA Finals Game 2 – Minnesota 83, Indiana 71

MINNEAPOLIS (AP) These WNBA Finals are not for the feeble. Selmone Augustus and the Minnesota Lynx toughened up after a rare loss and a soft performance at home in the opener by wearing down the Indiana Fever.

Maya Moore pitched in 23 points and the defending champion Lynx forced the Fever into 24 turnovers, 15 after halftime. Tamika Catchings led the way as usual with 27 points and eight rebounds, but the Fever's defense faded after a dominant start that forced the Lynx to miss 11 of their first 14 shots.

They let the Lynx score 29 points in the third quarter and bring an already-loud crowd into the game even more. Catchings offered an alternate theory, though.

"Seimone Augustus went against us. That's what happened," she said.

Lynx reserve guard Monica Wright had five steals, and coach Cheryl Reeve said she changed the game with her defensive intensity. Inside, Rebekkah Brunson and Ta McWilliams-Franklin limited Erlana Larkins to three points on 1-for-6 shooting. She had 16 points and 15 rebounds in the opener. Dunn said she was disappointed in the effort.

The Lynx held a 24-3 edge in second-chance points and 17-2 in offensive rebounds.

But Augustus, named to the All-VVNBA first team earlier in the day for the first time in he well-decorated career, was the primary difference maker. She swished a 3-pointer with about 6 minutes left to give the Lynx a 71-57 lead, their biggest to that point after the sluggish beginning. Augustus, who missed six of her eight shots in the first half, flashed a big smile toward her teammates as they retreated on defense.

After Lindsay Whalen tied the game at 48 with a reverse layup, Moore picked up he third foul on the other end. Whalen's layup was blocked by Briann January when the Lynx got the ball back, and Reeve's game-long lobbying boiled over.

Screaming for a whistle after her miss, Whalen was slapped with a technical foul by official Michael Price, who quickly tacked one on for Reeve. Then the coach really lost it tearing her suit coat off and trying to escape assistant coach Jim Petersen's long arms as he held her back from further confronting the refs.

Catchings made both free throws to give the Fever a two-point lead, but the Lynx were fired up after that. Rebekkah Brunson soared for a rebound she tipped to Moore to retain possession. Moore pump faked then dribbled in for a layup that drew a foul and swished free throw for a 57-55 lead. Augustus added a 3-pointer near the end of the period for good measure.

Whalen had the look in her eyes that she wasn't going to let this one slip away, making a pull-up jumper early in the fourth quarter to stretch the lead to six and following that with a 3-pointer to put the Lynx up 66-57 with 7:21 left.

	FIONAL BASKETBALL 17/2012 Targel Center												OFF	ICIAL	sco		REI	
	cials: #39 Michael Pri				⁄an, ≢	43 Br	enda	Panto	yja -						Time	e of G	ams:	2:0
	DOD PURCHASIN	W. W.											4	Attend	ance:	13,47	8 (5	allou
	ITOR: Indiana Fever PLAYER	(3-1)		-	FGA	200	зРА	-		OR	-	TOT		PF	ST	TO	nn	****
9		- 0	MIN	_		_		FI	FTA		-		- ^			TO		PTS
1	Shavonte Zellous	E	35:42	5	9	1	3	5	5	0	1	1	2	5	0	6	0	1
24	Tamika Catchings	F	37:44	9	14	3	5	8	7	0	.0	8	2	3	2	7	0	2
2	Erlana Larkins	C	34:04	- 1	6	0	0	1	2	1		5	-1	2	4	4	1	
13	Erin Phillips	G	40:00	4	10	2	5	0	0	0	1		4	2	1	1	0	1
20	Briann January	G	39:39	5	10	+	4	1	2	4	-3	4	3	2	2	5	2	1
32	Jeanette Pohlen		1:55	3.	4.	1	7	0	0	D	α	0	0	0	ŏ	0	0	3
50	Jessica Davenport		8:12	0		0	0	0	0	0	1	1	0		0	1	1	
11	Karima Christmas		2:44	0	1	0	1	0	0	0	0	0	1	0	0	1	10	
23	Katie Douglas		NWT -	Sprain	ed Le	ft Ank	dev	17	100					771	14			
45	Sasha Goodlett		DNP -	Coach	s Dec	ision												
8	Tammy Sutton-Brown	n .	DNP - (Coach	s Dec	islon												
	TOTALS:			25	52	8	19	13	18	2	18	20	13	15	9	22	4	7
	PERCENTAGES:			4	3.1%	43	2.1%	8	1.3%	TI	W RE	B: 12			TOT:	TO: 2	1 (27	PTS
NO	ME: MINNESOTA LY PLAYER		MIN		FGA		ЗРА	FT	FTA	OR	1	тот	A	PF	ST	то	BS	PT
	Maya Moore	F	31:15	7	15	3	6	6	6	3	1	4	4	3	2	. 1	0	2
32	Rebekkah Brunnon	F	30:50	3	10	0	0	1	2	4	3	7	1	- 4	0	2	- 4	
5	Taj McWilliams- Franklin	C	31:26	4	8	0	0	0	0	3	1	4	4	8	3	2	1	1
	Seimone Augustus	G	37:25	- 41	23	3	7	2	2	2	4	6	2	D	3	2	0	2
13	Lindsay Whalen	G	29:02	6	9	2	2	0	0	3	2	5	4	3		4	0	1
11	Candice Wiggins		15:38	0	3	0	3	0	0	0	0	0	1	0	2	1	0	
14	Deversuux Peters		7:01	1.	2	0	0	0	0	2	3	5	0.	2	0	2	0	3
22	Monica Wright		15:23		3	0	D	0	2	0	1	1	1	4	.5	1	0	13
6	Amber Harris		2:00	0	1	0	0	0	-0	0	0	0	0.	0	0	0	0	
1	Jessica Adair		DNP - (
5	Erin Thorn		DNP - (Coach	s Dec	ision	h											
	TOTALS:			33	74	8	18	9	12	17	15	32	17	19	16	15	6	8
	PERCENTAGES:			4	4.6%	4	4.4%	7	5.0%	77	M RE	B: 10			TOT	ro: 10	6 (19	PTS
SC	ORE BY PERIODS	1	2	3 4	1.3	FINAL												
ev		18	15 2			7												
LY	IX.	11	20 2	9 23	3	83	3											
Tec	Fever (1): Dunn 9:08 LYNX (2): Whalen 3:1	4th	, Reeve	3:10	3rd													
2nd	in the Pt. Fever 32 (1 Chance Pts. Fever 3 Pts. Fever 14 (6/10), I	(1/5)	LYNX	36 (18	(41)			Le	ad Ch	Lead lange	5 9	r 12, I	YNX	16				

2012 WNBA Finals Game 3 – Indiana 76, Minnesota 59

INDIANAPOLIS (AP) Tamika Catchings added 17 points and Erlana Larkins had 10 points and 15 rebounds for the Fever, who took a 2-1 lead in the series and can win their first title at home Sunday night against the defending champs.

Indiana's play did the talking on Friday. The Fever's lead of 70-33 with 1:58 left in the third quarter was the largest lead by any team in WNBA Finals history. The extent of the blowout left Reeve seated with her hand on her chin for much of the second half.

Rebekkah Brunson, who scored 12 points, was the only Minnesota player to reach double figures.

Indiana led 21-16 at the end of the first quarter, and the Fever extended their lead to 28-18 in the second quarter, forcing the Lynx to call a timeout.

A no-look pass by Catchings directly led to a 3-pointer by Zellous that gave the Fever a 33-20 advantage. On Indiana's next possession, Catchings drove through traffic for a layup to push the lead to 15. The Fever held Minnesota scoreless for 3:40 during a 12-0 run to take a 40-20 edge.

Indiana led 45-27 at halftime. Minnesota shot 5-for-19 from the field in the second quarter. Those tough, contested shots the Lynx made in the first quarter didn't fall in the second. Indiana outrebounded Minnesota 20-15 in the first half, forced nine tumovers and committed just three.

"We started the offense by going at them on the defensive end," Zellous said, "We were able to get an attack. We were pushing up on them. We didn't let them do what they did to us on Game 2, and it made our job so much easier on offense."

The Fever didn't rest. Catchings' baseline jumper pushed Indiana's lead back to 20 early in the third quarter. Erin Phillips was fouled on a 3-pointer by Monica Wright, and she fell to the ground in front of Reeve, Phillips made all three free throws to make it 54-29.

Indiana continued to pour it on and led 70-38 at the end of the third quarter.

The Fever went on cruise control in the fourth quarter as Minnesota tried to make the score more respectable. Zellous finally made Indiana's first field goal of the fourth quarter with 2:21 remaining, and the Fever still had a 20-point lead at that point.

	ials: #38 Lamont Simp													A	ttend	Time	18,16		
	TOR: Minnesota Lynx PLAYER	(1:2	MI	V	FG.F	GA	3P	3PA	FT	FTA	OR	DR	TOT	A	PF.	ST	TO	BS	PTS
3	Maya Moore	F	24:5	9	3	В	2	5	0	0	1	0	1	0	3	0	4	t	8
	Rebekkah Brunson	F	27:1		4	9	0	O	4	A	3	6	9	0	1	1		0	12
	Taj McWilliams- Franklin	C	18:3		1	5	0	0	2	2	2	1	3	0	2	0	2	2	8
3	Seimone Augustus Lindsay Whalen	G	24:3		3	7	1	2	0	0	1	1	5	0	3	0	3	0	
4	Deversaux Peters		15:2	9	1	3	Ó	ā	2	3	Ô		4	Ó	2	3	0	3	
i.	Candica Wiggins		18:1		+	3	1	1	0	0	1	2	3	3	4	7	3	D	3
2	Monica Wright		23 5		2	В	o	14	3	4	0	2	2	1	6	0	1	Ö	7
;	Amber Hams		3:3		0	1	O	10	0	0	Ò	ō	0	0	0	Ö	0	0	Ċ
	Erin Thorn		11.0		3	4	4	2	1	1	o	1	1	0	0	Ö	3	1	. 8
	Jessica Adair		8:3		0	0	0	0	0	0	0	0	0	0	1	0	0	0	
Ĩ	TOTALS:				20	57	5	14	14	16	9	21	30	6	23	7	18	8	59
	PERCENTAGES:				35	1%	35	7%	87	5%	7	M RE	B 5			TOT	0 16	(24)	PTS
	ME: INDIANA FEVER (2-1)	MI	u	FG F	C4	3P	3PA	FT	FTA	OR	DR	TOT	À	PF	ST	то	pe	PTS
	Tamika Catchings	F	23:0	-	5	13	1	4	6	6	1	5	6	3	3	2	2	2	17
4	Shavonte Zellous	F	35:2		10	17	3	6	7	7	0	2	2	1	2	2	4	1	30
	Erlana Larkins	C	29:2		3	5	ő	0	A	Á	8	7	15		2	1	0	0	10
	Erin Phillips	G	31:4		4	11	1	2	4	5	2	2	4	2	2	-	1	0	13
0	Briann January	G			3	В	ò	2	ō	0	1	1	2	3	2	2	3	0	2
1	Karima Christmas		17:4		1	4	0	2	0	0	1	2	3	0	4	3	. 1	0	2
1	Tammy Sutton-Brown		1:5		0	2	0	0	0	0	0	1	1	0	1	0	1.5	0	0
0	Jessica Davenport		17:5		0	5	0	0	0	0	0	6	6	4	2	0	1	0	2
	Sasha Goodlett Katle Douglas		3:4			0	0	0	0	0	0	0	0	0	1	0	0	0	.0
2	Jeanette Pohlen		DND -		praine	d Lef	t Knee	1											
	TOTALS:				25	65	5	16	21	22	13	26	39	14	19	9	13	3	76
	PERCENTAGES:				38	.5%	31	.3%	95	.5%		M RE	8: 6			101	TO:	3 (8)	-15)
/TID		6		3 11 25	21		59 76												
	nnical Fouls Individual Lynx: NONE FEVER (1): Catchings		4th																
d d	in the Pt. Lynx 22 (11/ Chance Pts. Lynx 12 (Pts. Lynx 5 (1/2), FEVE	23),	FEVE	R	0 (15/ 14 (4/	(35) (3)			Le	ad Ch	Lead anger ied 3		4, FE	VER !	37				
EN	MO: IND - Sellout Is Fev MO: IND - 37pt mergin (MO: IND - Larkins' 15 re	70-3	33) the	lar	gest i	WN	BA F				Gm I								

2012 WNBA Finals Game 4 – Indiana 87, Minnesota 78

INDIANAPOLIS (AP) The Indiana Fever made it their mission to get Tamika Catchings a WNBA championship.

"When you come into this league, your goal and dream is to win a WNBA championship," said Catchings. "Twelve years later, it's so sweet right now."

Phillips had 18 points and eight rebounds, while Shavonte Zellous and Briann January each had 15 points

Indiana led 63-58 at the end of the third quarter. Minnesota cut Indiana's lead to 70-67 on a jumper by Maya Moore, but Phillips scored on a drive past Moore, got a defensive rebound, then found Zellous for a 3-pointer from the left comer to give the Fever a 75-67 lead with 4:58 remaining.

Indiana led by at least five points the rest of the way. A 3-pointer by January gave Indiana an 80-72 lead with 1:18 to play. Reeve was called for a technical with 57.6 seconds remaining, Catchings made the free throw and the Fever took an 81-74 lead. Zellous made two more free throws with 27.2 seconds to play, and Fever fans began celebrating.

Selmone Augustus, Minnesota's leading scorer in the playoffs, was held to eight points on 3-for-21 shooting. She shot 6-for-30 in the final two games of the series after the Fever switched January over to guard her.

Whalen scored 22 points and Moore added 16 points for the Lynx, who were vying to become the first team to win consecutive titles since Los Angeles in 2001 and 2002.

Moore picked up her third foul with 6:13 left in the second quarter. Reeve, who was fined for her jacket-tossing tantrum in Game 2, became animated again while disagreeing with the call. As the crowd erupted, Reeve waved hello and made the motion for a technical foul.

This time, Reeve's antics didn't help much as in Game 2, when her team pulled away from a tight contest for a convincing win. Minnesota tied the game three times in the second quarter, but the Fever closed with a 7-2 run, including a 3-pointer by Phillips, to take a 47-42 lead at halftime. Whalen scored 14 points in the first half to keep the Lynx in the game, often scoring on uncontested drives. Minnesota hung tough, despite Augustus shooting 2 for 13 in the first half.

"Coming into halftime, we said we have 20 minutes and we're not trying to go back to Minnesota to close this thing out," Zellous said.

Indiana started the second half on a 9-4 run, including two buckets by Catchings, to take a 56-46 lead.

	TIONAL BASKETBALL / 21/2012 Bankers Life Fig	-30	P-1-1-1-1-1-1-1-1-1-1-1-1-1-1-1-1-1-1-1	70	polis, I	IN							OFF	ICIAL	sco		INAL	
Offi	cials: #39 Michael Price	s, #4	Sue Bi				ulbey	A/L					-	Mend	Tim	e of G 15,2		
	TOR: Minnesota Lynx PLAYER	(1-2	MIN	FG	FGA	30	3PA	FT	FTA	OR	DB	TOT	A	PF	ST	TO	RS	PTS
23	Maya Moore	Ē	30:35	6	14	2	5	2	3	2	2	4	3	5	0	2	0	16
32	Rebekkah Brunson	F	31:13	4	9	ō	0	ő	1	3	3	6	1	5	o	ő	- 1	1
B	Taj McWilliams Franklin	C	31:34	3	9	0	Ö	0	ò	3	2	5	0	3	0	i	2	1
33	Seimone Augustus	G	32:52	3	21	0	4	2	2	0	7	7	0	0	19	2	0	1
13	Lindsay Whalen	G	34:25	9	12	0	2	4	4	1	- 5	6	8	2	0	3	0	2
14	Devereaux Peters		6:13	1	T.	0	0	0	0	Ů.	1	1	o	3	0	2	1	3
11	Candice Wiggins		2:14	- 1	1	1	1	0	0	0	0	0	0	0	0	0	0	9
22	Monica Wright		20:41	2	4	0	0	2	2	0	3	3	0	5	1	2	0	1
1	Jossica Adair		1,31	1	11	0	Q	0	0	2	0	2	0	0	0	0	0	3
5	Erin Thorn		8.42	2	3	1	1	0	0	11	0	7	0	7	0	0	0	- 3
В	Amber Harris	13	DNP - C	Coach	's Dec	dsion					_	_0			-	-		
	TOTALS:			32	75	4	13	10	12	12	23	35	12	24	2	12	4	71
	PERCENTAGES			4	2.7%	3	0.8%	8	3.3%	9	M R	B: 9			TOT	TO: 13	2 (15	PTS
1 24 2 13	Shavonte Zellous Tamika Catchings Erlana Larkins Erin Phillips	FFCG	35:57 38:42 32:27 36:11	5 7 1 8	18 16 4 12	2 0 3	5 0 6	9 3 3	9 4	0 6 3	4 7 5	4 13 8	8 1 2	5 3 2	1 0	1 0	3 0	1 2
20	Briann January	G	33;20	4	12	1	2	6	В	0	2	2	3	3	1	2	0	1
11	Karima Christmas		14:29	1	3	. 3	3	4	4	2	3	5	0	1	0	0	1	1 3
50	Jessica Davenport		8:27	1	2	0	0	0	0	. 1	2	3	0	2	0	3	1	. 0
B	Tammy Sutton-Brown		0:24	0	0	0	0	0	0	0	0	0	0	0	0	0	0	
23	Katie Douglas		0:03	0	0	0	0	0	0	0	0	0	0	0	0	0	0	
45	Sasha Goodlett		DNP - 0															
OZ.	TOTALS:	-	0110	25	67	8	23	29	31	14	25	39	14	17	3	8	7	87
	PERCENTAGES:				7.3%	3	4.8%		3.5%		MR	B: 8				TTO	9 (8	
	4.40			v 1													-	
Lvn			24 24 22 16	3 2	0	FINAI	8											
Tec	hnical Fouls - Individual Lynx (1): Reeve 0:57.6	Авь																
	FEVER (1): Phillips 3:4		t															

MEMO: Indiana Fever 2012 WNRA Champions

2013 Eastern Conference Semifinals Game 1 – Indiana 85, Chicago 72

ROSEMONT, III. (AP) The defending champion Indiana Fever had a losing record while struggling through an injury-plagued season, were without one of their best players, and their offense was among the worst in the WNBA.

Shavonte Zellous scored 20 points to lead the Fever in an 85-72 victory over the Chicago Sky in the opener of their Eastern Conference semifinal series. Briann January and Karima Christmas had 16 points each, Erlana Larkins added 12 points and 11 rebounds, and Tamika Catchings scored 11 points.

Indiana was in control for most of the night against the conference's top seed. The Fever led 50-37 at halftime and extended the advantange to 19 on Catchings' basket with 5:36 left in the third quarter. The Sky got no closer than 12 the rest of the way against a defense that allowed a league-low 70.5 points per game.

"When you come in somebody else's gym, it's important for you to get the hot start instead of letting them get the hot start and then you try to play catch-up," Zellous said.

The Fever were without injured star Katie Douglas, who is day to day with a different back injury than the one that limited her to just four games during the season, but playing short-handed in big games is pretty much the norm for Indiana.

The Fever had the league's lowest shooting percentage at 39.8, but made 51 percent of their shots. In the first half, Indiana shot 56.7 percent from the floor, including 66.7 percent on 3-pointers, and led by 13 at halftime.

For Chicago, it was a disappointing start to the franchise's first playoff appearance. In their eighth season, the Sky had a team-record 24 wins and led the East by seven games. However, they lost to Indiana for the fourth time in five meetings this year.

Elena Delle Donne scored 20 points to lead Chicago after receiving the league's Rookle of the Year award before the game. Epiphanny Prince had 19 points and Sylvia Fowles, selected as the Defensive Player of the Year, added 16 points and 10 rebounds.

None of that, however, helped Chicago earn its first playoff win.

"There were several defensive shortcomings," Chatman said. "When there's too many to remember you know it's been a tough night.

Delle Donne only scored four points after halftime, and said the Sky "weren't able to get into a flow." But much of that was because their defense struggled.

NATIONAL BASKETBALL ASSOCIATION OFFICIAL SCORER'S REPORT FINAL BOX 9/20/2013 Alistate Arena, Chicago, IL Officials: #21 Byron Jarrett, #34 Maj Forsberg, #42 Roy Gulbeyan Time of Game: 1:54 FG FGA 7 12 4 14 DR TOT 33:32 30:00 34:33 26:35 32:38 23434 2524 2 3 2 15:31 Layshia Clarendon Enn Phillips 2 000 011 Jasmine Hassell Jessica Devenport Katle Douglas Jeanette Pohlen 5:27 DND - Left Tible Stre DND - Lower Back DNP - Coach's Decision 7 25 32 23 20 3 12 1 85 TOTALS: 10 13 PERCENTAGES: 62.5% 84.6% TM REB: 6 TOT TO: 13 (15 PTS) HOME: CHICAGO SKY (0-1) MIN FG FGA 3P 3PA DR TOT NO PLAYER FT FTA OR Swin Cash Elens Delle Donne Sylvia Fowles Epiphanny Prince Courtney Vandersloot 28:10 33:43 34:35 2 0 4 11000 26653 10 13 14 28770 14300 34:50 Tamers Young Shay Murphy Allie Quigley Avory Warley Michelle Campbell 2031 18:07 1010 0 0 00-0000 0000 0001 2300 2201 3787 3001 1000 0000 5:10 9:27 5:25 DND - Knee 3 21 24 5 16 21 PERCENTAGES: 33.3% 87.5% TM REB: 9 41.4% SOORE BY PERIODS Fever SKY 25 15 22 Pts. in the Pt. Fever 32 (16/30), SKY 30 (15/33) 2nd Chance Pts. Fever 9 (4/8), SKY 6 (2/5) FB Pts. Fever 4 (2/2), SKY 2 (0/1)

Copyright (c) 2012 NBA Properties, INC. All Rights Reserved

2013 Eastern Conference Semifinals Game 2 – Indiana 79, Chicago 57

INDIANAPOLIS (AP) Even after winning the regular season series with Chicago, the defending WNBA-champion Indiana Fever weren't taking anything for granted in their first-round playoff series against the Sky.

That postseason experience paid off with the Fever rolling past rookie of the year Elena Delle Donne and the Sky 79-57 to complete a two-game sweep of the conference's top seed. It's the third consecutive postseason series win over a higher-seeded opponent to the Fever, including in last year's Eastern Conference and WNBA finals.

Dunn and the Fever knew they would have to rely on their defense against the Sky, who boast a formidable offensive trio in Delle Donne, Sylvia Fowles and Epiphanny Prince and Indiana forced the three into a combined 11-of-34 performance from the field

"We came into this series knowing Chicago had three good players, and we had to defend at a high level," Indiana's Shavonte Zellous said.

Fowles had 14 points and 14 rebounds, and Prince and Delle Donne each scored 10 fo Chicago, which was 17-of-57 from the field overall. The high-scoring Delle Donne had he points in the second half.

"I'm looking at some areas of play where we were absolutely dominated," Sky coach Pokey Chatman said, also mentioning rebounding. "It manifests itself in stagnating offensively."

Tamika Catchings had 18 points and 12 rebounds to lead the Fever - her 20th double double in 49 career playoff games. Catchings also moved into second on the league's all-time list for playoff rebounds. She is already the WNBA's leader in playoff free throws and steals and is third in scoring.

It was the first playoff series for the Sky franchise.

"They're going to be a team to deal with in the future," Dunn said,

Chicago missed it first six shots from the field and still jumped out to a 6-3 lead thanks to six free throws, but Catchings answered with a 6-0 run of her own that put Indiana ahead for good.

Erlana Larkins added 14 points and 11 rebounds for the Fever, and Zellous, the WNBA's most improved player, scored 10.

	cials: #13 Cameron Inc		MZN	1 200	у Ба	WATER	, 434	Lame	orn ai	nipaca							e of G		
	TOR: Chicago Sky (0 PLAYER	-2)	м	es .	FG	FGA	神	3PA	ET	FTA	OR	ne.	TOT	10	PF	BT	TO	ps.	स्य
8	Swin Cash	F	27:		0	2	0	2	5	6	0	3	3	1	3	2	2	a	
11	Elena Della Donna	E	29:		2	11	0	2	.6	6.	3	2	3	2	5	0	- 8	0	16
34	Sylvia Fowles	C	36		B	13	0	0.	2	4.	1.4	10	14	0	4	- 1	3	. 1	.7
10		G	32:		3	10	D	2	- 4	- 4	0	2	2	1	3	2	0	a	R
22	Courtney Vanderstool	G	28:	5	- 8	9	0	0	2	2	D	3	3	2	4		3	- 1	1
1	Tamera Young		149	13	1	3	0	0.	3	-4	.0	1.	- 1	0	2	- 4	0	0	1.0
1	Shay Murphy		10:5		1	2	1.3	1	0	2	U	1.1	1	O.	1	a	0	a	1,3
17	Avery Warley		43		0	2	0	0	0	0	2	1	3	α	.0	0	0	0	- 1
14	Allie Quigley Michelle Campbell		15:		0	5	0	0	0	0	D	O.	0	4	2	0	1	0	1
30	Carolyn Swords					nee L			v	U	u	W		u	M	u	ū	u	21
99	TOTALS:		B. 100	19	17	57	7	Ð	22	26	7	23	30	7	24	7	10	2	5
	PERCENTAGES:				25	M.B.E	1	2.5%	1	H.0.8	3	M RE	8:9			TOT	10:1	(16	PTS
	ME: INDIANA FEVER	(2-0)			ė.	0.70	-		1	-	36							-	
(Render	PLAYER	- 3	М		FG		JP.	3PA	FI	FTA	OR	DR		A	PF	ST	TO	-	PI
11	Karima Christmas Tamika Calchings	E	28:		3	12	0	2	- 2	2	- 0	10	12	2	3	2	3	- 1	- 13
24	Erlana Larlons	C	33:		6	12	0	0	2	2	4	7	11	0	4	0	- 1	2	1/
1	Shavonte Zellous	Ğ	28:		3	9	1	4	3	4	- 1	4	5	2	ä	a	n	ô	10
20	Briann January	G	25		Ĩ	3	ż	2	3	-4	o	2	2	4	1	- 1	2	0	1
5	Layshie Clarendon		375		A	1	1	1	0	0	10	1	1	1	2	1	2	a	1
13	Erin Phillips		181		.7	3	7	1		- 4	1	- 1	2	0	- 3	T	- 4	- a	
12	Jasmine Hassell		8:		0	1	0	0	0	0	D	1	- 1	a	3	ü	n	a	- 16
32 50	Jeanetto Pohlen Jessica Davenport		16/		2 Ta	6		metur	0	0	O		4	. 1	5	.0	- 1	0	7
	Katio Douglas							wor B											
	TOTALS:		-		27	59	5	16	20	25	6	30	38	11	22	- 6	11	4	7
	PERCENTAGES:				4	5.B%	3	1,3%	8	0.0%	1	IM HE	B 8			IOT	10	11 (9	PTS
SCC Sky	ORE BY PERIODS	14	13	16		4	FIN	NL 57											
FEV	ER .	22	25	20		2		79											
Pts. 2nd FB 4	in the Pt. Sky 24 (12/2 Chance Pts. Sky 0 (0/ Pts. Sky 3 (0/0), FEVE	7), F	EVER 3/40	6 (3/7)	32)			Le	ggest ad Ch nes T	ange	s 2	3, FEV	ER 2	8				
ME	VO: IND - Reaches Eas	st Fir	nis fo						asi B										
	VO: IND - Largest Halft VO: IND - Largest Victo								intory										
1110	THE THE LOCK THE		- Qui		~1		-17 Pr	7											
		-			m 2	017.6	D.V.O		100	nar-	u m	states C	asen	ind					

2013 Eastern Conference Finals Game 1 – Atlanta 84. Indiana 79

ATLANTA (AP) Dream guard Tiffany Hayes said her teammate Armintie Herrington often tells her to be aggressive when she drives to the basket.

Angel McCoughtry finished with 18 points for Atlanta. Herrington also had a playoff career high with 16 points. She also grabbed seven rebounds and had five assists for the Dream.

Erika de Souza scored in double figures for the third straight game with 10 points.

McCoughtry scored on a three-point play to give the Dream an 81-75 lead with 1:07 left.

Tamika Catchings' 3-pointer cut Atlanta's lead to 81-78 with 42.4 seconds left to play.

But the Fever missed an opportunity to tie the game when Shavonte Zellous missed a 3 with 18 seconds remaining.

McCoughtry got fouled after the rebound then made a free throw to seal the victory for Atlanta. She also had five rebounds, five assists and three steals.

Catchings led the Feyer with 21 points, while Erlana Larkins had a double-double with 15 points and 12 rebounds. Karima Christmas and Shayonte Zellous each had 15 points.

Catchings, who had seven defensive rebounds, became the league's career leader in defensive rebounds in the playoffs.

She has 350 to surpass Lisa Leslie's mark. She trails Leslie's playoff record of 471 total rebounds by just 11.

Catchings said they were hurt by the Dream's small lineup.

"They rely on steals and turnovers, which sparks their offense," Catchings said. "We didn't do a good enough Job moving the ball quickly. We didn't take the open shots and didn't drive the ball into the defense. But we'll be better come Sunday."

Trailing 56-53, the Dream went on a 9-0 run to close out the third quarter.

Hayes made a 3-pointer, McCoughtry had a running layup, Hayes scored on a layup and Alex Bentley made a jumper to close out the quarter strong for Atlanta.

Despite the Dream's third-quarter surge, they had a tough time pulling away from the Fever. Indiana stayed in the game with timely baskets from Catchings and a couple of 8pointers from Erin Phillips.

Hayes was the driving force offensively for the Dream. She shot 6 of 9 from the floor and three 3-pointers.

	TOR: Indiana Fever	(0-1)	1		5		1									- 75	tenda		-
	PLAYER		M			GA		3PA		FTA	OR	-	TOT	Α.	PF	ST	TO	BS	
11	Karima Christmas	F	35.0		6	16	0	2	3	4	3	3	6	-4	4	- 1	2	1	1
24	Tamika Catchings	F	34:5		6	12	2	3	7	10	0	7	7	2	1	2	4	0	2
2	Erlane Larkins	C	36:		6	9	0	0	3	3	5	6	12	3	17	0	4	4	1
1 05	Shavonie Zellous	G	25:2		5	8	0	3	4	4	0	2	2	1 2	3	0	0	0	1
eu.	Briann January	G	33.4	14	-		U	0.00	u	u	u		- 2	-	3		3	U	
5	Layshia Clarendon		12:2	24	1	3	0	1	1	2	0	0	0	- 4	2	0	2	0	
15	Erin Phillips		20:3		2	- 4	2	4	0	0	1	10	2	2	2	2	0	0	
12	Jasmine Hassell		1:		0	0	0	0	0	П	0	0	0	0	0	0	1	0	
32	Jeanette Pohlen		0;		0	0	0	0	D	a	0	0	0	0	1	0	0	0	
	Jessica Davenport			ractur															
23	Katie Douglas		DND			a law and		r Bac			177	-	-	-	-		-	-	
	TOTALS:				28	58	5	14	18	23	10	21	31	18	18	8	18	5	7
	PERCENTAGES:				46	.3%	35	5.7%	70	1.3%		MRE	B: 7			TOT	0:17	(23)	PIS
	ME: ATLANTA DREA	M (1-0																	
O	PLAYER	-	M			FGA		3PA		FTA	OR			A	PF	ST	TO	88	
2	Armintie Herrington	E	35:5		6	9	0	0	4	5	4	3	7	5	2	4	0	0	1
	Angel McCoughtry	F	35:3		6	14	0	1	6	1	0	5	5	5	4	3	4	1	1
	Erika de Souza	C	29.		5	9	0	0	0	0	1	5	8	0	3	3	2	2	1
15	Tiffany Hayes	G	35:6		8	14	3	6	4	5	0	3	3	3	6	1	1.1	0	2
5	Jasmino Thomas	G	29	0	3	6	0	1	1	2	7	0	1	3	3		3	0	
2	Alax Bentley		233		2	6	0	3.	2	2	0	Q	0	4	1	0	0	O	- 4
13	Ansika Henry		10:0		2	2	0	0	0	α	- 4	15	2	0	2	0	1	1	
54	Courtney Clements		0:		0	0	0	0	0	ū	0	0	0	0	0	Ō	0	0	
20	Sancho Lyttle		DND				WA 177			,									
	Ruth Riley		DNP				ision												
143	Lecos Willingham		DMP		32	60	ision 3	11	17	21	7	17	24	20	21	12	11	4	8
	PERCENTAGES:				770	3%	100	7.3%	110	.0%	- 70	TM RE		20	21	0.75	TO: 1	3.77	
	PENGENTAGES:			u	20	3%		244		.0%		IN PER				101	10:1	2 (0	12
CC	RE BY PERIODS	26	14	16	2	4	FIN	L P											
	AM	27	15	20	2			34											
-	nical Fouls - Individu		Sort																
					0 10	W/941			Die	innet	l and	Eman	A P	DEAL	17				
nd	Chance Pts. Fever 1	5 (7/1	O). DE	REAN	13	(6/7)			Le	ad Ch	ange	11		AC/AN	.,				
	19. Fever 5 (2/2), DF				.,,	1					led 1								
ts.	Fever: NONE DREAM (1): de Souz In the Pt. Fever 38 (Chance Pts. Fever 1	a 4;33 19/36) 15 (7/1	DRE O), DE	REAN	10 (2	(6/7)			Le	ed Ch	ange	\$ 11	r4, DI	REAM	17				

Copyright (c) 2013 NBA Properties, INC. All Rights Reserved

2013 Eastern Conference Finals Game 2 – Atlanta 67, Indiana 53

INDIANAPOLIS (AP) Angel McCoughtry is back for another shot at her first WNBA title.

McCoughtry powered Atlanta to its third Eastern Conference crown in four years, scoring 27 points in the Dream's 67-53 victory over the Indiana Fever. Atlanta swept the best-of-three series and will face Western Conference champion Minnesota, which swept Phoenix.

The short-handed Fever were trying to become the first franchise to Win consecutive titles since Los Angeles in 2001 and 2002. Tamika Catchings led Indiana with 24 points and six rebounds, but the Fever never got going offensively, shooting 28.1 percent. All-Star Shavonte Zellous was held to six points, nearly nine below her regular-season average.

McCoughtry willingly played a decoy role at times. Coach Fred Williams designed sets that had her run away from the ball. Those actions helped Atlanta dominate inside in Game 2 to the tune of 14 layups, 48 points in the paint and a 43-33 edge on the glass.

"Angel really sacrifices a lot to get our teammates open," Williams said. "When Angel cuts, that takes two (defenders) away. I'm going to slide somebody in there on the weak side. I compliment Angel for making that happen."

McCoughtry scored 11 points in the third quarter to help the Dream break open a game they led 34-33 at halftime. Riding suffocating defense, Atlanta cruised from there

Indiana started the year 1-7 before finishing 16-18, lost former All-Star Katie Douglas for most of the season and all of the playoffs to a lower back injury and ultimately fell victim to fatigue.

"We had to overcome an enormous amount," Dunn said. "For us to get this far was huge. This season to me was like a test of your character. We just want to reload our gun and have a few more bullets."

Atlanta center Erika de Souza added 12 points and eight rebounds, overcoming a right ankle injury sustained midway through the second quarter.

	clais: #36 Lamont Sir			oy G	iibayai	1, #44	Plet	Ida Pi	entoja							of G		
	TOR: Atlanta Dream PLAYER	n (2-0)	MIN	FG	FGA	30	3PA	FT	FTA	OR	DR	TOT	۸	PF	ST	TO	B6	PTS
22 35 14	Armintie Herrington Angel McCoughtry Erika de Sours Tiffany Hayes Jasmine Thomas	FFCGG	35:41 34:03 27:18 33:59	10	21 7	0 0 0	0 5 0 6	1 6 2 1 0	3 6 4 2 0	3 4 1	1 4 5	8 6 5	2 5 11 2 1	5 5 3 1	2 3 2 1 0	22213	02202	9 27 12 7
2 13 54 20	Alex Bentley Anaiks Henry Courtney Clements Sencho Lyttle		17:35 12:44 2:25 DND - DNP -	1 1 0 Left F	8 2 1 oot ys Dec	0 0 0	0 0	0 0	0 0	0	5 3 0	7 3 1	0	0	0000	0	2 1 0	4 2 0
-	TOTALS:			27	-	1	12	12	17	14	29	43	9	19	8	11	9	67
	PERCENTAGES:			3	15,6%	CR	3,3%	70	0,6%	4	M RE	B 9			TOT	TO: 1	1 (5)	PT5)
	ME: INDIANA FEVER	(0-2)	MIN	ro	FGA	3P	3PA	FT	FTA	OR	DR	тот		PF.	ST	то	ne.	PTS
11 24 2 1	Karima Christmas Tamika Catching Erlana Larkina Shavonte Zetoua Briann January	FFGGG	25:19 33:23 29:24 26:23	6 1 2	13 5 10	3000	1 6 0 2 2	0 9 0 2 2	0 0 2 2	4 2 2 2 2 2	2 4 5 4 3	6 6 7 6 6	2032	5 5 2 4	1 0 0	5 3 0 1	0 10	24 24 2
6 13 32 50 23 12			16:11 25:57 16:10 DND - DND -	on T Bulgir	o 7 ibin St 10 Disc	inLa			0 0	0	1	0 2	0	1	00	20	0	4 2
	TOTALS:			19		4	21	12	16	13	20	33	9	24		15		53
	PERCENTAGES:			- 2	26,1%	15	9.0%	8	1,3%	- 11	W REE	3. 12		W	TOT 1	10:10	(17)	218
Ove	ORE BY PERIODS am /ER	19	15 14	3 16 9	17	FIN	AL 97											
	hnical Fouls - Individual Dusam (1): Williams: FEVER (1): Catching in the Pt. Dresum 48 Chance Pts. Dresm 10 (5/6).	0:38.6 ps 0:15	1st 3.1 2nd 3.1 FEVE 14), FEVE 15), FEVE 16),	R 20 /ER 1	(10/26 0 (4/1	3,		1 n	ad Ct	Lead hange led !	s 16	m 14, 1	FEVE	er ii				
		c	opyrigi	(c):	2013 N	BA P	roper	ties I	NC A	All Rig	ghie f	lesmry	ed					

2014 Eastern Conference Semifinals Game 1 - Indiana 78, Washington 73

INDIANAPOLIS (AP) - After struggling for nearly three full quarters, Tamika Catchings came through when the Indiana Fever needed her most.

Catchings scored 14 of her 22 points in the fourth quarter, including several clutch baskets down the stretch, to lead the Fever to a 78-73 win over the Washington Mystics on Thursday night in Game 1 of the Fastern Conference semifinals.

Catchings, who endured a lengthy scoring drought from midway through the first quarter to midway through the third, also finished with 10 rebounds and seven steals.

"You have to bring more than just scoring. For me starting off the game slow, even though I wasn't hitting my shots, they were good shots," Catchings said. "Once I started getting more aggressive, we all started getting more aggressive."

Her clutch play late included a timely steal and several free throws that kept the Mystics at bay, preserving home-court advantage for the Fever in the best-of-three series. Game 2 is Saturday at Washington.

Behind runs of 10-0 and 9-0 in the second quarter, Washington erased a 10-point first quarter deficit to take a 36-30 halftime lead. The Mystics maintained their lead throughout the third quarter before Catchings regained her touch and the Fever turned up their intensity and urgency.

After watching the nip-and-tuck action for the first seven minutes of the final quarter, Catchings took over. In the final three minutes of the game, Catchings scored eight points, including two free throws that helped seal the game for the Fever.

Her seven steals matched a WNBA playoff regulation record. She went 14 for 14 from the foul line, the second-best perfect foul shooting performance in league playoff history.

Catchings needs 21 points to become the league's all-time playoff scoring leader. Her 10 boards helped her pass Lisa Leslie as the WNBA's career leading rebounder in the postseason.

"The thing that's so special about her is that she's so multidimensional," Fever coach Lin Dunn said. "She's doing something everywhere. She's a once-in-a-lifetime player and I'm privileged and honored that I've gotten to coach her."

Ivory Latta scored 17 points to lead the Mystics. Emma Meesseman had 17 points and six rebounds, and Monique Currie added 11 points.

"We've got to give ourselves a chance," Thibault said. "If we can win on Saturday at home, who knows what happens on Monday (in a potential Game 3)."

NATIONAL BASKETBALL ASSOCIATION OFFICIAL SCORER'S REPORT FINAL BOX 8/21/2014 Bankers Ufe Fieldhouse, Indianapolis, IN Officials: #45 Tom Mauer, #8 Daryl Humphrey, #9 Denise Brooks Time of Game: 2:08 Attendance: 5,578 VISITOR: Washington Mystics (0-1) NO PLAYER MIN NO PLAYER FG FGA OR DR TOT 25 Monique Currie 33 Emma Meessen 9 Kia Vaughn 8 Bria Hartley 12 Ivory Latta 24.51 10 00000 4 0 3 0 66830 17 2 5 22 31:15 26:50 24:47 34:37 0 0 2 11 020 00 2 0 0 15 21:05 16:07 11:43 20 14 Kara Lawson Tierra Ruffin-Pratt 0 1 0 0 0 000 2 0 20 05220 Tianna Hawkins 8:45 0 0 0 0 0 Kalana Greene 0:01 Tayler Hill Jelena Milo DNP - Coach's Deck DNP - Coach's Dec 27 63 6 18 13 15 6 26 32 15 24 7 16 TOTALS: PERCENTAGES: 86.7% TM REB: 6 TOT TO: 17 (18 PTS) HOME: INDIANA FEVER (1-0) MIN FG FGA NO PLAYER Marissa Coleman Tamika Catchings 25 24 21:48 28:39 0 14 7 0 2 0 3 4 3 15 51021 14 2 0 2 03510 10 22 32.52 34.26 33:05 COG Erlana Larkins Briann January Sydney Carter Karima Christmas Natasha Howard 4-35 0 0 0 020 0 0 5 3 3 4 0000 050 21:09 6:13 7:08 13 33 11 1 3 1 Lynetta Kizer 000 Maggie Lucas 5:41 3 00 2 0 00 0 0 Layshia Clarendon 424 0 DNP - Co TOTALS 26 67 3 12 23 29 12 24 36 10 17 12 10 4 78 25,0% PERCENTAGES: 38.8% 79.3% TM REB: 0 TOT TO: 10 (16 PTS) FINAL 73 78 SCORE BY PERIODS chnical Fouls - Individual Mystics (1): Latta 1:27 4th FEVER (1): Zellous 5:19 2nd t Lead Mystics 8, FEVER 10 MEMO; IND- Catchings becomes WNBA career playoff leader in rebounds MEMO: IND - Catchings 7 steals lies WNBA Playoff Record in a regulation game

2014 Eastern Conference Semifinals Game 2 - Indiana 81, Washington 76 (OT)

WASHINGTON (AP) - Tamika Catchings again did just about everything for the Indiana Fever, except for praising herself following a record-breaking night against the Washington Mystics.

Catchings had 26 points and 11 rebounds as the Fever beat the Washington Mystics 81-76 to sweep the best-of-three series and advance to the Eastern Conference finals.

Catchings' 3-pointer with 1:34 remaining in overtime put the Fever ahead for good, 75-74. With that basket, she surpassed Lisa Leslie as the WNBA's career leading scorer in the postseason.

In the 78-73 Game 1 win, Catchings had 22 points, 10 rebounds and seven steals. She also moved past Leslie to become the top career rebounder in the playoffs.

"It's a tribute to our organization and to the great players I've been able to play with along the way," the 13-year veteran said of her records.

As the unassuming talk continued, Indiana coach Lin Dunn interrupted her star player.

"Let me elaborate because she's too modest," Dunn said. "I think the records she's set so far in the playoffs indicate to me that you may be watching one of the greatest players to ever play our game."

Kara Lawson scored a season-best 20 points for the Mystics, who led 62-57 with 3:57 remaining in regulation. Including the regular season, Washington lost five of its final six games.

"It's never fun to lose in a playoff series especially when you have a chance to win," Mystics coach Mike Thibault said. "I guess I can say we got beat by a great Hall of Famer. (Tamika) was terrific."

Briann January scored 13 for Indiana. Her two free throws with 19.7 second remaining in regulation tied it 66-66. Marissa Coleman and Karima Christmas both added 10 points.

The Fever offset poor shooting from the field by making 22 of 26 foul shots. Catchings, now with 514 career playoff points, sank 9 of 10 including four in the final 21 seconds after making all 14 of her attempts in Game 1.

Indiana held Washington's leading scorer Ivory Latta without a 3-point basket for the first time this season. Latta scored 12 points on 2 of 13 shooting, including seven attempts from beyond the arc.

"I thought everything we did tonight (defensively) was focused on Ivory Latta," said Dunn, who previously announced she will retire following this season.

Indiana won all three games in Washington this season. The Fever also swept the Mystics in 2009. Washington last won a playoff series in 2002.

Tianna Hawkins scored nine of her 13 points in the fourth quarter for the youthful Mystics.

8/23	TIONAL BASKETBAL 3/2014 Verizon Cente	, Was	hington	DC				50						OFF	CIAL	SCO			POR BO
	cials: #13 Cameron I		#24 To	ony I	Jawk	ins,	#68	Eric E	rewi	on							of G		
	TOR: Indiana Fever	(2-0)	MIN	E	FG	Α.	3P	3PA	FT	FTA	OR	DB	TOT	A	PF	ST	TO	BS	PTS
M.	Temika Catchings	F	36:50			16	1	2	9	10	2	9	11	4	D	2	2	1	2
25	Marissa Coleman	F	28:34			10	2	6	0	0	9	3	4	0	3	1	1	0	
2	Erlana Larkins	C	41:04	10	4	9	D	1	1	4	6	5	11	3	3	3	1	0	. 1
1	Shavonte Zellous	G	33:40	11 6	3	12	0	3	2	2	0	- 1	- 1	0	5	1	0	0	-10
20	Briann January	G	37:52	13	2	7	2	3	7	7	0	2	2	7	2	1	2	1	1
98	Lavshia Clarendon		9:29		1	7	0	1	0	0	0	1	. 1	0	2	0	2	0	. 5
13	Karima Christmas		23:42		3	5	1	2	3	3	1	- 1	2	1	2	0	0	0	
8	Maggie Lucas		7:36	1	1	1	1	1	0	0	0	0	0	0	1	0	0	1	1 6
11	Lynetta Kizer		3:56	1 9	0	2	0	0	0	- 0	0	0	0	7	1	0	0	- 0	- 1
33	Natasha Howard		2:17		0	1	0	0	0	D	1	1	2	D	0	0	2	0	9.
34	Sydney Carter Krystal Thomas		DNP -				ilon	-											
	TOTALS:			2	6 7	70	7	19	22	26	-11	23	34	16	19	8	10	- 3	- 8
	PERCENTAGES:				37,1	%	3	6,8%	8	4.6%	T	M RE	B: 10		13	TOT	10:10	(13	PIS
NO	ME: WASHINGTON PLAYER		MIN	FC	FG			APE	FT	FTA	OR		тот	A	PF	ST	то	-	PT
25	Monique Currie	F	18:40		2	9	0	1	0	1 2	3	4	4	0	2	0	0	1	
33	Emma Meesseman Kia Vaughn	C	19:04		2	4	0	0	2	2	2	7	10	o	2	4	3	2	
12	Ivory Latta	G	39:38			13	0	7	B	В	ő	3	3	4	1	o	2	0	
8	Bria Hartley	G	16:04		i	2	0	0	0	0	1	2	3	5	5	0	o	0	
31	Stefanie Dolson		25:56	. 13	2	6	0	0	4	4	0	1	1	1	5	0	1	2	
20	Kara Lawson		30:38			12	4	7	2	2	0	6	6	4	2	0	3	0	
14	Tierra Ruffin-Pratt		5:03	13	0	0	0	0	0	0	0	2	2	0	1	0	1	0	
4	Tayler Hill		4:09	1.7	0	2	0	1	0	0	0	1	- 1	2	1	0	0	- 0	
21	Tianna Hawkins		16:35		6	9	1	1	0	0	2	2	4	- 4	6	0	0	0	
23	Kalana Greene Jelene Milovanovic		13:54 DNP - 6		í h's E	2 Decis	1 sion	1,0	1	2	0	.,	1	0	1	0	0	0	9
	TOTALS:			2	6	33	6	18	18	21	B	29	37	17	28	2	13	- 5	- 7
	PERCENTAGES:				41,3	%	3	3,3%	В	5.7%	1	MR	EB: 7			TOT	0: 17	(14	PTS
SCORE BY PERIODS		16		3	15	101	7	FINA	11										
	STICS hnical Fouls - Defens Fever, NONE MYSTICS (1): 1:26 3	0.500		end ond	13	10	,												
Flag	rant Fouls Fever (1): 4:48 3rd J MYSTICS: NONE	anuary	-FLG1																
Pts. 2nd	in the Pt. Fever 32 (Chance Pts. Fever 1 Pts. Fever 4 (2/5), M	16/34) 12 (5/1) VSTIC	MYST	CS	28 (1	4/25 (6/9))		Le	ggest ad Ch nes T	ange	s 11	re, M	YSTI	C\$ 5				

ALL-TIME PLAYOFFS GAME RECAPS

2014 Eastern Conference Finals Game 1 - Indiana 77, Chicago 70

INDIANAPOLIS (AP) - The Indiana Fever had to have thoughts of the Chicago's historic comeback win four days ago in Atlanta.

But, unlike Tuesday night, Indiana fended off the late-charging Sky and held on to beat Chicago 77-70 on Saturday night in the opener of the Eastern Conference finals.

Indiana took a 60-48 lead into the fourth quarter, but the Sky stormed back with a 14-3 run to open the final period.

"We need a basket," Shevonte Zellous said. "Whether it was someone penetrating or a two-point jump shot, we just needed a basket at a crucial time because Chicago had cut the lead to one."

It was a pair of 3-points that Zellous hit that give the Fever a 69-63 lead late in the fourth quarter. Indiana's separation on the scoreboard came when Chicago missed six straight shots following the fourth quarter surge. The Fever then made five trips to the free-throw line during the final 33 seconds, making 8 of 10 free throws.

Indiana shot nearly 43 percent from 3, while Chicago struggled making just 1 of 8.

"The difference in the game was we got 3-point shooting tonight," Fever coach Lin Dunn said. "I though (Briann) January and Zellous and Maggie Lucas stepped up in crunch time, hit some really big 3's for us."

January scored 19 points and Zellous added 18 for the Fever on a night when Tamika Catchings struggled to find a shooting rhythm for the Fever.

"It is not an individual sport, it is a team sport," Zellous said. "When (Catchings) was struggling, everybody played their part. The bench played really well tonight and that was one of our keys."

Catchings did finish with 10 points, six of which came from the free-throw line. Lucas led Indiana's reserves with eight points, including five straight on back-to-back possessions late in the third quarter.

Sylvia Fowles and Allie Quigley led Chicago's comeback effort with each scoring five points in the late game run. Fowles led the Sky with 20 points and 14 rebounds. Elena Delle Donne and Quigley added 14 apiece.

"I think we showed a lot of fight," Delle Donne said. "Indy was able to make some really clutch shots at the end."

Indiana trailed Chicago only in the first two minutes of the game.

	cials: #34 Maj Forsberg		- (10)		,		- 50										e of G		
	PLAYER	"	MIN	1. 1	G	FGA	3P	3PA	FT	FTA	OR	DR	TOT	A	PF	ST	TO	BS	PT
1	1010	F			2	.7	0	0	-1	2	1	5	8	0	5	0	4	1	
11	The state of the s	F	35 38		6	12	0	1	2	2	1	4	5	0	3	ŏ	2	2	1
34		C	35:34		6	12	0	0	8	10	8	8	14	0	4	0	3	3	2
22	Courtney Vandersloot	G	21:07		1	4	D	1	2	2	2	1	3	4	1	1	2	0	7
10	Epiphanny Prince	G	25:31		2	7	0	1	1	2	1	3	4	0	3	2	0	3	
14	Allie Quigley		27:12		3	9	1	5	7	8	0	11	1	2	4	0	- 1	3	3
21	Jamierra Faulkner		10:05		3	4	0	Ö	a	0	0	2	2	0	2	0	0	D	
51	Jessica Breland		6:56		0	0	0	0	.0	0	0	0	0	0	0	0	0	0	
45			4:26		1	3	0	0	a	0	0	1	1	0	1	0	0	o	
25			DNP -								-							4	
0			DNP -																
9	Markeisha Gatling		DNP -																
	TOTALS:			1	24	56	1	8	21	26	11	25	36	6	23	3	12	10	7
	PERCENTAGES:				42	.9%	1	2.5%	В	0.8%		MR	EB: 6			TOT	TO: 14	(23	PTS
NO 25	PLAYER Marissa Coleman	F	MIN 14:25		2	FGA 5	3P	3PA	FT 0	FTA	OR 1	DR 2	TOT 3	A 0	PF 2	ST 1	TO	BS	PT
24	Tamika Catchings	E	30:45		2	12	0	2	6	8	1	3	4	4	2	1	1	1	4
2	Erlana Larkins	C	20:04		1	4	0	0	2	2	3	5	8	2	5	0	o	0	12
î	Shavonte Zullous	G	29.34		7	14	3	6	1	2	3	3	6	2	2	o	ő	2	1
20	Briann January	G	33:56		5	15	3	6	6	7	1	4	5	3	3	1	2	ō	
13	Karima Christmas		28:58		2	7	0	2	2	2	4	0	4	3		0	1	0	
33	Natasha Howard		4:41		0	1	0	0	0	0	0	0	0	0	0	0	0	0	
8	Maggie Lucas		11:37		3	В	2	4	0	0	0	0	0	0	2	0	0	1	
11	Lynetta Kizer		9:18	1	1	2	0	0	1	2	0	0	0	2	2	1	0	0	
5	Layshia Clarendon		6:04		1	1	0	0	0	0	0	2	2	0	0	0	0	0	
34			10:38		1	2	0	0	0	1	1	2	3	0	3	0	0	0	
4	Sydney Carter		DNP-	Cos	ach'	s Dec	sion	No.											
	TOTALS:			1	25	71	9	21	18	24	14	21	35	16	22	4	4	4	7
	PERCENTAGES:				35	5.2%	42.9%		75.0%		TM REB: 12			TO		T TO: 8 (2 PTS			
	ORE BY PERIODS	1	2	3		4	FIN												
Sky		18	15	15	1			70											
	hnical Fouls - Defensive Sky (1): 4:57 1st																		

2014 Eastern Conference Finals Game 2 - Chicago 86, Indiana 84 (OT)

ROSEMONT, III. (AP) - Courtney Vandersloot and her Chicago Sky teammates would prefer to take the lead early on. Instead, they have been rallying from big deficits in the WNBA playoffs.

In their latest game, Sylvia Fowles scored 27 points to help the Sky overcome a 14-point deficit to outlast the Indiana Fever 86-84 in double-overtime on Monday, evening the best-of-3 Eastern Conference finals.

The Sky rallied from 14 points down in Game 1 before falling to the Fever 77-70. Chicago also beat Atlanta in the decisive Game 3 of the first round after trailing by 20 points.

Vandersloot had 18 points and Allie Quigley added 16 for the fourth-seeded Sky, who earned their first home playoff victory. Both of Chicago's victories in the first round against Atlanta came on the road.

All-Star Elena Delle Donne had just nine points on 4-for-11 shooting but her layup gave the Sky a four-point lead with 1:41 left in the second overtime. Chatman said Delle Donne dealt with tightness in her back.

Shavonte Zellous scored 20 points, Tamika Catchings had 16 and Erlana Larkins added 15 for the second-seeded Fever, the 2012 WNBA champions who are trying to reach the finals for the third time in six years.

"All they lack is playoff experience, and they're getting that now," Fever coach Lin Dunn said.

Though Fowles overcame early foul trouble and was dominant against a smaller team, back-court play proved the difference for Chicago. While the Fever's guards won the matchup in Game 1, the Sky's guards triumphed in Game 2.

Indiana's Briann January had eight points after scoring 19 in Game 1. For Chicago, Quigley and Vandersloot combined for 34 points on 11-for-25 shooting and 10 assists.

Fowles picked up her third foul with 6:34 left before halftime. With Fowles out, the Fever extended their lead from six to 14. She scored 21 points after halftime.

"She didn't melt on screens, she didn't disappear. She stayed aggressive," Chatman said. "We fed the monster. She was in beast mode in every aspect of it."

The Sky went on a 10-0 run to pull within one in the third. Delle Donne hit a three with 6:15 left in regulation for the Sky's first lead since the first quarter.

Delle Donne's jumper rattled in and out with under 4 seconds left in regulation, but Tamera Young rebounded and scored to tie it with 1 second left.

In the first overtime, Catchings' jumper tied it at 79 with 58.1 seconds left. Fowles was called for an offensive foul about 9 seconds later. After a miss by Catchings, she stole the ball, but January missed a jumper before the buzzer.

In the second overtime, January made two free throws with 12.2 remaining to cut the lead to one before Fowles hit a free throw for the final margin with 8.8 seconds left. Zellous missed a jumper before time expired.

0/1/2014 Allstate Arena, Ch Officiels: #11 Lauren Hollk			Camer	on Inou	ye,	#18 K	urt W	alkor								INAL	
															of G tenda		
/ISITOR: Indiana Fever (1	1-1)	MIN	FG	FGA	3P	3PA	FT	FTA	OR	DR	TOT	•	PF	ST	то	BS	PTS
25 Mariasa Coleman	F	21:04	1000	11.200	2	4	1	3	3	0	3	0	2	1	1	0	11
24 Tamika Catchings	F	45:22			D	3	2	2	6	8	14	3	2	3	3	1	16
2 Erlana Larkins	C	45:10			D	0	- 5	5	3	8	11	2	6	1	4	2	15
Shavonte Zellous	G	44:31			2	8	4	4	1	4	5	0	4	0	-1	0	20
20 Briann January	G	37:38	3	16	0	5	2	2	0	4	4	6	4	1	1	0	8
3 Natasha Howard		1:38	. 0	1	0	0	2	2	1	0	4	0	0	0	0	0	2
5 Layshia Clarendon		12:22	1	3	0	0	0	0	0	2	2	2	1	1	0	σ	2
3 Karima Christmas		32:04	4	9	2	3	0	0	6	2	6	1	3	0	0	1	10
1 Lynetta Kizer		3:54	0	1	0	0	0	- 0	0	- 1	14	0	- 1	0	0	. 0	. 0
B Maggie Lucas		5:22	0	1.1	0	0	0	0	0	0	0	0	1	0	0	0	0
34 Krystal Thomas		0:56	0	0	0	0	0	0	0	0	0	0	1	0	0	0	0
4 Sydney Carter		DNP -	Coad	's Deci	sion	1			- 7.	-	- "			100	- 17		10.00
TOTALS			31	87	8	23	16	18	20	29	49	14	25	7	10	- 4	64
PERCENTAGES:			2	5,6%	2	6.1%	8	8,9%	. 1	TM RE	B: 5			TOT	TO:	13 (6	PTS)
HOME: CHICAGO SKY (1-	1)																
NO PLAYER		MIN	O. N. 75	FGA	3P	SPA	FI	FTA	OR	DR	TOT	A	PF	ST	TO	BS	PTS
1 Tamera Young	F	45:18			0	0	3	4	2	7	9	1	4	0	0	- 0	9
1 Elena Delle Donne	F	38:31			1	1	0	0	0	3	3	2	11	0	2	3	- 9
34 Sylvia Fowles	C	41:48			0	0	3	5	3	4	7	0	6	3	4	3	27
O Epiphanny Prince	G	20:12			0	3	4	4	0	2	2	5	2	1	1	2	4
22 Courtney Vandersloot	G	41:15	5	12	0	3	В	8	1	2	3	5	6	1	1	- 1	18
1 Jessica Breland		13:30			0	0	0	0	0	5	5	3	1	0	0	1	2
4 Allie Quigley		35:40			3	- 4	1	2	1	4	5	5	1	2	2	3	16
11 Jamierra Faulkner		5:51			0	0	0	0	0	0	0	1.1	1	0	1	0	0
5 Sasha Goodlett		4:31			0	0	1	2	1	0	1	0	2	0	0	0	- 3
9 Markeisha Gatling		3:24			0	0	0	0	0	0	0	0	1	0	0	0	0
5 Gennifer Brandon				's Deci													
0 Courtney Clements	_	DNP -	Coacl	'a Deci	sion												_
TOTALS:			31	71	4	11	20	25	8	27	35	22	24	7	11	13	86
PERCENTAGES:				3.7%	3	6.4%	В	0,0%	T	M REI	14		-	TOT I	10: 12	2 (10	PTS)
CORE BY PERIODS	1	2	3	4 10	T 20	TC	FIN	AL									
	18	21	13		В	5		84									
KY.	16	15	17	23	8	7		86									
Pts. In the Pt. Fever 44 (22 and Chance Pts. Fever 18	(7/1	SKY 4 7), SKY 5/5)	6 (23	(38)			Le	ad Ch	Lead lange		14, 5	SKY 4					

ALL-TIME PLAYOFFS GAME RECAPS

2014 Eastern Conference Finals Game 3 - Chicago 75, Indiana 62

RDIANAPOLIS (AP) - With a trip to the WNBA Finals on the line, Allie Quigley came through when her Chicago Sky teammates needed her the most.

Quigley scored 24 points and hit several big shots to help lead the Sky to a 75-62 victory over the Indiana Fever on Wednesday night in Game 3 of the Eastern Conference finals.

She had 10 of her points in a key second quarter stretch that gave Chicago the lead for good. And with the Fever still hanging on late in the fourth quarter, Quigley drained a 3-pointer and hit free throws that led to a Sky celebration on Indiana's home court, ending the coaching career of Hall of Fame Fever coach Lin Dunn.

"It came down to hitting shots in the moment, relishing the moment," said Quigley, who was the WNBA sixth woman of the year. "I just wanted to be aggressive and if it was going to be my night to be the big player, I was ready for it."

Now the Sky, who made the playoffs for the first time ever last season before getting knocked out by Indiana in the first round, will face Phoenix in the Finals.

Chicago dropped the first game in Indiana before winning the last two. Quigley said the Sky's game plan was simple for the decisive game - contain Tamika Catchings and avoid falling behind early. They succeeded on both accounts, limiting Catchings to nine points and using a pressuring defense from the outset to prevent Indiana from finding an early offensive flow - or any flow.

Indiana struggled to put together solid offensive stretches outside the one that put the Fever ahead 17-16 on a Marissa Coleman 3-pointer with 7:06 left before halftime. That was the Fever's only lead of the night, and they held it for just 14 seconds.

Executing the game plan early set the tone for the Sky. But Chicago wasn't overly impressive outside keeping Catchings at bay and riding its defense to a victory.

The Sky simply took advantage of 11 Indiana turnovers that they turned into 14 points, and they also capitalized on timely mental errors from the Fever.

On the final play of the first half, Courtney Vandersloot scored with 1.3 second to go on a layup in transition off an Indiana giveaway. That pushed Chicago's advantage to 37-29 at the break.

Chicago was able to maintain its lead in the third quarter, despite not having Elena Delle Donne on the floor for most of the period. She began getting attention from the Sky trainer with 5:15 left in the first half, and a lingering back injury sidelined her to begin the second half.

Even with Delle Donne on the bench, Indiana's struggles continued. Trailing 39-33, Briann January committed a foul that lead to two Tamera Young free throws with 4:09 left in the third, stalling the momentum Indiana appeared to be gaining.

9/3/	IONAL BASKETBALL 2014 Bankers Life Field	dhous	se, India	пар									-16	Ser.	sco			BOX
	cials: #4 Sue Blauch, 1		Tom Ma	uer,	#55 Er	ic Bre	wton									of G		
	ITOR: Chicago Sky (2 PLAYER	-1)	MIN	F	FGA	30	3PA	FT	FTA	OR	DR	TOT	A	PF	ST	TO	BS	PTS
1	Tamera Young	F	31:25		3 8	0	0	2	3	1	2	3	2	2	2	1	1	
11	Elena Delle Donne	F	20:55		1 3	0	1	2	2	Ó	ō	o	- 7	ō	o	o	Ö	00
34	Sylvia Fowles	c	36:42		6 12	0	0	5	7	2	5	7	0	4	0	1	2	17
22	Courtney Vandersloot	G	33:51	113	2 5	0	.0	3	4	0	3	3	9	4	3	2	0	7
10	Epiphanny Prince	G	29:06		3 12	3	7	2	2	0	- 4	4	0	4	1	1	1	-11
14	Allie Quigley		25:46		7 9	4	8	8	6	0	1	1	2	1	0	2	0	24
51	Jessica Breland		16:06	T IN	2 4	0	0	0	0	2	3	5	1	2	0	1	2	
21	Jamierra Faulkner		2:51		0 1	0	1	0	0	0	0	0	0	0	0	0	0	
45	Sasha Goodlett		2:23		0 0	0	0	a	0	0	0	.0	0	1	0	0	0	
9	Markeisha Gatting		0:55		0 0	0	0	0	0	0	D	0	0	0	0	0	0	. 0
25	Gennifer Brandon Courtney Clements				h's Dec													
v	TOTALS:		DIAL -	2		7	15	20	24	5	18	23	15	18	6	8	6	75
				-	~ ~~	-		-		_	- 17		10	-			-	
	PERCENTAGES:				43.6%	9	6.7%	8	3.3%		MR	EB: 9			TOT	0:11	(ii)	PIS
	ME: INDIANA FEVER	(1-2)		- 0	Tage 1	-	223	-	and.	Lee	22	400	Y		SEL I	-		eu.
-	PLAYER	-	MIN		FGA		3PA	FT	FTA	OR		TOT	A	PF	ST	TO		PTS
25	Marissa Coleman	F	28:46		3 11	0	5	1	1	0	4	4	0	4	1	2	0	7
24	Tamika Catchings	F	27:58		2 9	0	1	5	6	2	5	7	3	2	0	2	0	. 9
1	Erlana Larkins Shavonte Zellous	G	37:18		4 6 6 13	2	5	1 2	2	6	5	11	1	4	1	1	0	16
20	Briann January	G	33:38		3 9	ő	2	3	3	1	2	3	3	1	2	4	2	16
		~				1.3	-	1.2		- 3	405	2.50	-3	-				
13	Karima Christmas		18:55		1 6	0	1	4	- 4	2	1	3	1	2	1	0	0	E
8	Maggie Lucas		5:24		0 0	0	0	0	0	0	1 2	4	0	3	0	0	0 2	
5	Lynetta Kizer Layshia Clarendon		6:16		0 2	0	0	0	0	0	0	0	0	0	0	1	0	
A	Sydney Carter				h's Dec		4					· ·		u		- 2		
33	Natasha Howard				h's Dec													
34					h's Dec													
	TOTALS			2	1 61	2	14	18	22	13	22	35	9	22	5	11	5	62
	PERCENTAGES:				34.4%	- 1	4.3%	8	1.8%	T	URE	B: 12			TOT	ro: 12	2 (14	PTS)
sec	ORE BY PERIODS		2	3	4	FIN	Δ1											
Sky		15	22	15	23		75											
FEV	'ER	11	18	16	17		62											
	hnical Fouls - Individua Sky: NONE FEVER (1): Dunn 1:39																	
Tec	hnical Fouls - Defensive Sky (1): 5:07 4th FEVER (1): 1:33 1st		ne Sec	ond														
2nd	Pts. in the Pt. Sky 26 (13/29), FEVER 26 (13/25) thd Chance Pts. Sky 4 (1/5), FEVER 11 (4/9) FB Pts. Sky 4 (2/3), FEVER 11 (3/3)							Le	ggest ad Ch	ange	5 2	14, FE	VER	1				

2015 FEVER PRESS CLIPPINGS



Indiana Business Journal September 12, 2015

Queen of Indy sports putting final touches on legacy

By Mike Lopresti

This was a long time ago. She was a little girl then, trying to find a way to stop the other kids from making fun of her hearing aids and speech impediment. She could not wish away the impairment in both ears. She was born with that. But she could find a way to be respected. She could do things that lots of other girls did—but do them better.

So Tamika Catchings was off to the soccer field, the softball diamond, the volleyball game. Even the baritone section of the band. And the basketball court. Places where the scoreboard or musical instrument didn't care how well you could hear—only how well you could play. Just look at the little girl now: all grown up, a WNBA giant on the cusp of retirement, and the rest of her life.

Tamika Catchings is the queen of Indianapolis sports by every measure. Longevity, accomplishment, renown. The Indiana Fever will soon begin their 11th consecutive late summer in the WNBA playoffs, and Catchings has played in all of them, as constant a sight downtown as Monument Circle.

Fifteen years a pro, and every last second spent with one team in one city. Not many franchises—no matter sport or gender—get a story a like that. The most senior Pacer at the moment is Paul George, starting his sixth season. When Catchings was drafted by the Fever in 2001, George was 10 years old.

She is the heart and soul of an organization. Few athletes can say that and truly really mean it.

"Her personality and the way she plays is what this franchise is really built on," Coach Stephanie White said. "When she's talking in the locker room, everyone listens because she doesn't just talk it, she walks it. Every single day."

At 36, Catchings is still leading the team in points, rebounds and steals. By the way, she's only two years younger than her coach. So this is a tale of how far work can take you. And perseverance.

"I can't imagine life," Catchings said, "without playing basketball."

Her love for the game? "It's never faded," she said. "But the body's gotten older. That's faded."

Nothing lasts forever, and this won't. The 2016 season is to be her last. The idea is to go out with her fourth Olympic gold medal, and another deep playoff run for the Fever, be it this year or next, or both.

"A championship run, how about that?," she said. "It would be a sweet ending to everything that we started."

She will leave with her name plastered all over the WNBA record book. No. 1 in career steals, No. 2 at the moment in points and rebounds, No. 7 in assists. All done as a transplanted Hoosier, who came from Tennessee as a four-time All-American in 2001, knowing only of Indiana, "They liked to play basketball on barns, and stuff like that."

That was OK with her. She is the daughter of NBA player Harvey Catchings. But she would learn that Indiana was something a bit more, and now you ask her what 15 years here have meant, and she has a list.

"Loyalty for one. And then just what this city has done for me and my family and my foundation. They literally wrapped their arms around me and embraced me."

There has not only been the WNBA legacy built in Indy, but the long overseas career in places such as Poland and Russia and Turkey and Korea. Not only the foundation work in her adopted hometown, but representing the U.S. State Department from Southeast Asia to the Middle East. Also, how many Hall of Fame athletes do you know with a master's degree?

If the masses of Indiana have not been paying attention to what she has done, maybe they should before it is too late. Treasures are so often not duly appreciated until they are gone.

The vision of her exit next summer is in her mind. A championship and gold medal won, she is standing, looking at the court that has been home for so long, with one final thought. "It has been a great ride."

And then what?

"I pray about that a lot," she said. "That I will figure out what I'm supposed to do next."

She doesn't want to coach. But there will still be her Catch the Stars Foundation, which helps empower children with programs that promote literacy, fitness and mentoring. There's her yearning for a front-office position in basketball.

And something else. She's engaged, with plans to marry next spring, which begs the question whether she is eager to start a family.

"Very. I've always dreamed about having kids. When I was young, I wanted to have five. Now that I'm older, we'll see what happens."

One day, she can tell those kids about all the years Mom spent in Indianapolis. All the points and rebounds and victories. But she'll want them to understand the records came from passion, and passion came from the fire of a little girl who wanted something different than the cards dealt.

"She was born with it," White said, "I saw her play in the seventh grade. We were playing in the same AAU tournament, and she had a lot less control over her emotions than she has now. I saw this girl throw the ball up in the stands because she was upset with herself for not making a play. She just has a passion that doesn't come along very often. It's a characteristic of her core values."

This time next year, there will be goodbyes to be said. Catchings has already decided how she wants Indiana—particularly the kids of Indiana—to remember her.

"I want them to see a little girl that had to fight a lot of adversity growing up, just like a lot of them have to, and never gave up. I think a lot of kids don't have that fire now. I want them to see a little girl that grew up with a dream, and nobody could tell her no. I'm going to fight until I get what I want, in a good way. And here I am."

AP

September 7, 2015

Indiana Fever thriving behind rookie coach Stephanie White

By Michael Marot

Tamika Catchings looks around Bankers Life Fieldhouse these days and sees a completely different world.

The 2011 league MVP is surrounded by new teammates, younger players and a familiar face playing an unfamiliar role. Yes, Stephanie White is calling the shots from the bench.

At times, the thought of playing for an ex-teammate makes Catchings chuckle, but the seamless transition White has made from WNBA player to broadcaster to assistant coach and now to successful head coach also has the 13-year veteran taking notes.

"It's fun to see her put her own twist on this team and the expectations she has," Catchings said. "I don't want to coach, but the steps she has taken to put herself in position to be successful, those are the things you take away from it and try to make your own."

White has surprised many by turning what was expected to be a rebuilding team into a playoff-bound team for a WNBA-record 11th consecutive season.

Sure, there were reasons to doubt White & Co.

Four key players opened the season battling injuries. Longtime stalwarts such as Catchings and point guard Briann January tried to get acclimated to playing with newcomers such as Shenise Johnson and Natalie Achonwa. The 36-year-old Catchings had to accept spending more time on the bench, and everyone had to buy into White's revamped up-tempo style.

Even during a rugged start, White stayed true to her principles. The woman who left high school as the highest-scoring girl in Indiana history and who left Purdue with a national championship stuck to her plan. Now, she's in contention for the coach of the year award, but not yet satisfied.

"I think we can get better, be more efficient at both ends of the floor," she said. "We've put together a stretch that's pretty good because of our sheer will. But there are areas we can be better in and we want to be better in."

White also realizes she's still growing as a coach.

She constantly seeks advice from her predecessor, Hall of Famer Lin Dunn, Pacers coach Frank Vogel or even outsiders. She often breaks down game tape to see where she can improve.

White brings a different perspective to the game. After four seasons as a college assistant, four years on the staff of the WNBA's Chicago Sky and five years as a broadcaster, she returned to her home state as one of Dunn's assistants in time to celebrate the Fever's 2012 championship run. So when Dunn announced she would retire at the end of last season, White was the obvious replacement and players — including a certain former teammate — quickly jumped on board.

"As a player, she was always like 'I'm tired of her (the coach) harping on me about this stuff.' Now, it's like 'I'm tired of telling you about this stuff," Catchings said, laughing. "But when you look at our team and a lot of teams that have coaching changes, drastic changes like we have, a lot of people didn't think we'd be very good. I think a lot of people dismissed her and dismissed us, as a team."

Opponents that dared to discount White and the Fever in May now realize they made a big mistake. Indiana turned around its season with a six-game winning streak in August, a span that included a franchise record four straight wins on the road.

Those in the locker room aren't surprised.

"She's a total player's coach. She wants everyone to be successful and she does a great job of holding us accountable," January said. "She understands because she's been on both sides of it and she wants to communicate."

Catchings is not about to disagree.

"I think she's the best coach in the league right now," Catchings said.

espnW.com September 2, 2015

Tamika Catchings, Fever headed back to postseason

By Mechelle Voepel

When Indiana left Tulsa on Sunday after its third loss in a row, you got the feeling that the Fever were seriously annoyed, but not in a self-destructive way. Indiana was intent on finishing some business that has become practically mandatory for a Fever team: making the postseason.

The mission was clear: A win against Connecticut on Tuesday would put Indiana in the playoffs for a WNBA-record 11th consecutive season. The Fever didn't want any suspense for this one -- and they didn't allow any.

After Indiana's 81-51 victory, the only player who has been part of every Fever playoff appearance (2002, and then 2005-present) put into perspective what 11 in a row means.

"It comes with everybody believing in the system," Tamika Catchings said, "and rising to the occasion. Getting through injuries, adjusting to a coaching change, and adding a few different players.

"It's really about getting the best out of everybody, no matter who's in the lineup. Just playing with the people who are available."

And it's also about the amazing consistency of Catchings. She has been the franchise's constant since she first took to the court in 2002, a year after being drafted with a knee injury that kept her out of what would have been her rookie season.

Catchings will say goodbye to her playing career after the 2016 season. But she's not going to slow down and just coast into retirement, like a boat cutting its motor entering a quiet cove.

Nope, Catch will be Catch right until the horn sounds on her final game. However, what she and coach Stephanie White have done this season is find ways to get the 36-year-old star more rest.

"We started that from the beginning of the season," Catchings said. "Especially early on, I was trying to get used to it, but sometimes sitting on the bench too much doesn't really work for my body, either. But we kind of figured out a way to make it work.

"A lot of it is off the court, too, just making sure I'm taking care of my body. Seeing the nutritionist to make sure I'm eating right. Sleeping more. Adding it all up, it makes a big difference."

After a few road games this year, Catchings has been able to take earlier flights home than the team does, letting her get more quality rest in her own bed. She hasn't changed the relentlessness with which she plays, but she's more aware of ways she can conserve energy.

Like most WNBA teams, the Fever have had injury issues to juggle, along with the ups and downs of playing in a compact league where every team has good players. It's hard to get on an extended roll. But the Fever did that, winning six in a row and nine of 10 going into last week, when Indiana had two games at home.

And then, just like that, the Fever's surge stalled. Momentum, a great friend to have around until it mysteriously disappears on you, left early at Bankers Life Fieldhouse when the Fever lost to the Sparks by two and the Dream by six.

Then at Tulsa, Indiana rallied from a 17-point deficit, only to lose by six again as the Shock punched their playoff ticket.

White, in her first season as head coach after taking over for the retired Lin Dunn, didn't overact to the losses, though.

"At this point in the year, everybody is playing with a sense of urgency. Everybody is desperate," White said. "It becomes less about effort, and more about execution-related aspects of the game. We've at times had slippage in both our offensive and defensive execution, and at this point in the year, those details are the difference between winning and losing games."

Tuesday back home in Indianapolis, the Fever didn't necessarily play a great game in Catchings' view, despite it being a blowout. But she's a harsh critic. The Fever did a lot right, shooting 47.7 percent from the field and making all 15 of their free throw attempts. Ten players scored for the Fever, led by Catchings with 13. Natalie Achonwa, a rookie of the year candidate, had 11.

Because of injuries and other absences, such as when Achonwa was helping Canada earn an Olympic berth, White has had to improvise with personnel. She has used nine different starting lineups this year. Right now, guard Briann January is day-to-day with soreness in her back and knee. Post player Erlana Larkins is hobbled with a leg injury, but is getting minutes.

Page 2 of 2

The heartbeat of the Fever, of course, remains Catchings. She has won just one league MVP award, but she has been a perpetual candidate for than honor. Catchings has led Indiana to the playoffs under four different coaches: Nell Fortner, Brian Winters, Dunn and White, who by the way, is just two years older than Catchings.

Or, to put it in another perspective, when Catchings was in her first WNBA playoffs, the youngest of her current teammates, Achonwa, was only 9 years old.

The Fever go back on the road again now, with games at Minnesota, Washington and Atlanta before the regular-season finale at home against New York. The Liberty also won Tuesday -- holding off Atlanta in overtime -- and are the East's top team with a 21-8 record. Indiana and Chicago are both at 18-12; White now has the most victories by any Fever coach in her/his first year in charge of the team.

There's still a lot of basketball to be played, but the Fever know they'll be competing -- yet again -- in the postseason.

"I still don't feel like we've touched our potential on how good we can be," Catchings said. "One thing that we continue to focus on is to finish strong. You think about wanting to put your team in the best playoff position possible, and I think because of how the East is so tight, every night is like a playoff-intensity game."

FeverBasketball.com September 1, 2015

Game Recap: Fever 81, Sun 51

By Tom Rietmann

With Tuesday night's dominating victory over Connecticut, the Indiana Fever collected a WNBA record that speaks volumes about their preparedness, toughness and longevity as one of the league's best franchises.

The Fever's 81-51 triumph over the Sun at Bankers Life Fieldhouse wrapped up an 11th consecutive playoff berth. No other team in WNBA history has enjoyed such a string of postseason appearances.

Tamika Catchings, the Fever's 36-year-old star, has been a part of all 11. She smiled afterward, calling it "a cool record" for her team. She said the franchise's "core values" have made it all possible.

"It's that tradition," said Catchings, whose club is 18-12 with four regular-season games left. "It's that expectation, the way we play offensively and defensively. It's a credit to everybody on the team."

Stephanie White, the Fever's first-year head coach, pointed to the role that team President and General Manager Kelly Krauskopf has played. Krauskopf has led the franchise since its inception in 1999. White also praised the indispensable contributions of Catchings.

"I think (the record) says a lot about what Kelly has done, bringing in players who made this franchise not only an attractive place to be but made it consistent," White noted. "And I think it says a lot about Tamika. Her personality and how she plays is what this franchise is really built on.

"I think it's incredibly difficult to maintain the consistency that this franchise has maintained, and those two are really cornerstones of it."

Catchings, with 13 points against the Sun, led four Fever players in double-figure scoring. Maggie Lucas and Natalie Achonwa each scored 11. Natasha Howard added 10, hitting double digits for only the second time this season.

"(Howard) really did a good job," White said about the Fever's second-year forward. "She didn't try to over-think things. She played, she hustled, she did a good job of executing in our coverages. I felt like her energy was very good."

Eleven Indiana players got into the game and 10 scored. Erlana Larkins was the only non-scorer, but she did her part with a game-high eight rebounds.

The Fever held Connecticut (13-18) to 15 first-half points, the second-fewest that Indiana has allowed in a half in franchise history. The Sun connected on only 20 percent of their first-quarter field goal tries (3-of-15) and 10.5 percent in the second quarter (2-of-19).

With 1:28 left in the third quarter, Achonwa hit a pair of free throws to provide Indiana with a 30-point lead. The winning margin of 30 points represented the Fever's biggest victory of the season and the eighth in franchise history by 30 or more.

The Fever are tied with Chicago for second place in the Eastern Conference -3.5 games behind leader New York. Indiana has three games on the road and one at home remaining, starting with Friday night's matchup at Minnesota.

The Fever want their team to be healthy and fresh for the playoffs, but they also know that work remains over the next $1\frac{1}{2}$ weeks. The victory Tuesday night completed a season-series sweep of Connecticut, but it came after three consecutive losses by Indiana.

"We want to be playing our best at playoff time, and we're not there," White said. "We're not close. We'll be smart with our minutes ... but at the same time, we have to find a rhythm. We have to learn to execute. We haven't executed our defensive coverage well the last five games."

FeverBasketball.com August 30, 2015

White's Year Echoes Larry Bird's First Coaching Season

By Mark Monteith

This all looks familiar, doesn't it? A rookie coach with no previous head coaching experience, one who had been a great high school and college player in Indiana, comes in and brightens the mood, utilizes the bench, hires experienced and capable assistant coaches, and relies on veteran leadership in the locker room.

What Stephanie White is doing with the Fever this season seems like a not-so-instant replay of what Larry Bird did with the Pacers 18 years ago, transforming a losing team to playoff hopeful. The formula is proven as long as the talent is sufficient, yet many coaches stray from it. They're too ego-driven to pick the brains of other coaches, too insecure to bring in experienced assistants who might be capable of replacing them as the head coach, and lack the personal qualities to communicate effectively with the players, management and media.

White has done all that, which is why the Fever are 17-11 heading into Sunday's game at Tulsa after overcoming a 3-6 start. The micro mood is one of frustration after dropping consecutive home games to losing teams, Los Angeles and Atlanta, but the macro picture is brighter. The Fever are coming off consecutive 16-18 seasons, so to reverse that trend with a rookie head coach, an aging icon in Tamika Catchings and an otherwise young roster that has lost 37 games to injury qualifies as a successful transition and a promising start to White's coaching career.

She's a legitimate Coach of the Year candidate, another similarity to Bird, who won the NBA's award in his first season with the Pacers in 1998. If White gets to 19 wins – a likelihood with six games left in the regular season – she'll tie for third in WNBA history for victories for a rookie head coach. Unlike the other candidates for the honor, she has no legitimate league MVP candidate. And, she's won victory away from setting a Fever record for wins by a rookie head coach.

For now, what counts is the sudden turnaround, and how she's managed it.

Bird, remember, took over a team that had finished four games below .500 in 1996-97 and won 56 games and reached the conference finals. He did it by injecting optimism into the collective mindset, digging deeper into the bench and bringing in veteran coaches Dick Harter and Rick Carlisle for assistance. White has achieved her about-face with help from assistants Gail Goestenkors, who was a nationally prominent head coach at Duke for 15 years, and Gary Kloppenburg, formerly the head coach of the WNBA's Tulsa franchise and an NBA assistant with Charlotte and Toronto.

She's also made liberal use of her bench. Catchings leads the Fever scoring with a 13.3 average. From the department of arcane (but meaningful) statistics comes this: No WNBA playoff team has ever averaged 75 or more points per game, as the Fever do, with a leading scorer with an average that low. In other words, they have balance and depth, something for which the coach gets at least partial credit.

Eleven Fever players have started games this season, and all 12 average at least 10 minutes per game.

"You never know whose night it's going to be and that's pretty cool," Catchings said following Friday's loss. "Just being able to share the ball, which we didn't do tonight, makes it fun."

Other indications of coaching include the fact the Fever lead the WNBA in three-point percentage while also leading in three-point defense, and also lead in forced turnovers. An improved defense, in fact, has been the driving force behind the improvement from a 3-6 start while everyone was getting acquainted.

A truly democratic society, of course, requires that everyone be treated the same. That means Catchings, one of the all-time greats of women's basketball, gets no privileges. She was yanked from the first game after the all-star break, at Connecticut, for missing a defensive rotation. That could be regarded as an unseemly thing to do to an icon, but in White's coaching world there are no one-percent elitists.

"Of course I got mad about it, but after the fact I regrouped and came back and finished the game strong," Catchings said, recalling the overtime victory in which she finished with 15 points, eight rebounds and five steals.

"She expects the same thing from every single person, from me to the 12th man on the bench. That says a lot, when you're taking me out of the game when I've messed up and the rest of the team can see it. That makes the trust level that much higher."

White smiles at the memory, too.

"In order to gain trust and respect from everybody, you have to be the same," she said. "And I think Tamika wants to be challenged, wants to be coached, and held to the same standard."

White's relationship with Catchings is an intriguing and crucial dynamic for the Fever. White (38) is just two years older, and they were teammates for two seasons with the Fever, in 2003 and '04. Catchings was the team's leading scorer and best player while White was a part-time starter averaging 6.9 and 4.1 points. Memories of those days could compromise White's coaching authority, but there's no evidence of that. Catchings remembers White as a heady coach-on-the-floor point guard and appreciates having a coach who played professionally. She also enjoys the absence of the generation gap she sometimes feels with teammates, who are as much as 13 years younger.

"I relate to her more than I relate to the team," Catchings said.

While White has to ignore Catchings' considerable career accomplishments on occasion, she does have to keep track of mileage. Catchings – who has announced plans to retire after next season – had played 15,305 minutes in the WNBA as of Saturday, more than 10 ½ days of nonstop basketball. She's at the stage where she feels good some nights and not so much on others, and the aches and pains are reflected by her statistics. She's had five games of 20 or more points, including a splendid performance on Friday when she contributed 24 points, seven rebounds, three assists, three steals and one turnover in 28 ½ minutes. But she's also had games of 0, 2,4 and 5 points.

White, therefore, has to walk the tightrope of keeping her best player on the floor often enough to give her team a chance to make the playoffs while keeping her fresh enough to have something left in playoff games. That eases the sting of taking her out when things aren't going well.

"My communication with her is that it's OK, because you're not 10 years younger," White said. "You're at a different part of your career. You're going to have lulls. We have to find ways to conserve her energy."

White shows unusual poise and confidence for a rookie head coach, as Bird did. That comes from her pedigree as an All-American in high school (Seeger) and college (Purdue), as well as her experience as a stripes-earning assistant on the college staffs at Ball State, Kansas State and Toledo and the WNBA staffs in Chicago and the Fever. In that regard she's most unlike Bird, who stepped into coaching with zero experience on the bench.

White's experience doesn't require her to delegate to her assistants as much as Bird did, but she still seeks the opinion of other coaches. Most prominently, she spent nearly a week with Brad Stevens in Boston's training camp last year, she talks regularly with the Pacers' staff, particularly head coach Frank Vogel and assistant Dan Burke, and she's made several trips to South Bend to learn from Muffet McGraw and her staff.

That partially explains White's calm sideline demeanor. It's her nature, but it's also the impression left by coaches such as Vogel and Stevens, who maintain control without histrionics. Her cool was on obvious display late in Friday's loss when consecutive passing errors led to Atlanta layups that dropped the Fever from a one-point lead to a three-point deficit with 3 ½ minutes left. White watched them unfold silently from the sideline, showing no reaction other than to call a timeout.

How does a rookie coach learn patience and understanding so quickly?

"Having kids has certainly helped that," she said, while her nearly four-year-old son Landon sat nearby eating popcorn. (She has three sons, Landon by birth and twins by adoption with her partner Michelle.)

"But it also comes from being a player. I felt I was a calm player. I was intense and raised my voice at certain moments, but I didn't get too crazy. Part of that is my personality and part is understanding your team.

"Players see that. The last thing you want to see when you know you've screwed up is your coach throwing her hands up in the air, because on top of their own disappointment they're disappointed for disappointing you. I don't want to be that person."

White's skull sessions with other coaches go well beyond demeanor, though. She gets into the nuances and niches of Xing and Oing, such as the angle a ballhandler should take when driving into the lane, defending the pick and roll. And she's been around long enough to give as well as she takes.

"She loves talking and exchanging ideas," said Burke, an 18-season Pacers assistant. "The times I've been with her, she's asking me questions and I've asked her questions. 'How do you do this, why do you do that?' She's very inquisitive. I enjoy talking basketball with her. I learn from her as well.

"She's a student of the game. A basketball junkie. A lifer."

While White can easily talk directly with the Pacers coaches, she converses with Stevens with an occasional text message, follow-ups to her observations during the Celtics' training camp last season.

"A lot of subtleties," she said. "I love the way he communicates. He and Frank communicate in a certain way. They get the

Page 3 of 3

most out of their players. I listen to the verbiage they're using, the tones they're using, how they're responding to certain situations – in practice more than games, because practice is where your team grows. What positions are they putting their players in to be successful, how are they adjusting their systems to the players they have, and how are they handling rotations and things that are happening within the game?

"I try to absorb all those subtleties rather than just what plays they're running, what defense they're in, how they're playing the pick and roll."

White's television work, which she plans to continue during the Fever off-seasons, enables her fact-finding missions. Her work as a studio analyst for Pacers games gives her all the more reason to attend practices, where she can observe as often as she likes. Her work with the Big Ten network puts her in touch with more coaches, and exposes her to more games.

She worked the sideline for a Purdue-Michigan men's game a few years ago, and was impressed with the plays both teams executed in the final few minutes. So she obtained a DVD of the game and studied it.

"I feel it makes me a better coach, just like being a coach makes me better at TV," she said.

The Fever have yet to wrap up a playoff spot, but the magic number for an 11th straight appearance is down to two. It's difficult to predict beyond that. Only two other WNBA teams, New York and Minnesota, have more wins (19), but three other teams have 16 or 17. The Fever's postseason fate will hinge on health – particularly that of Catchings, but also the likes of point guard Briann January, who sat out the second half of Friday's game and will miss Sunday's game at Tulsa – and the normal issues of fate and circumstance that guide teams lacking dominate talent.

Less than one season in, however, the coaching part of the equation appears to be covered.

FeverBasketball.com August 25, 2015

White's Steady Leadership Guides Fever into WNBA Spotlight

By Tom Rietmann

The youngest head coach in the WNBA is showing wisdom and maturity beyond her years.

Stephanie White, 38, took over the Indiana Fever this season with no previous experience as a head coach. She immediately installed a new, fast-paced offense. The upshot: Indiana is averaging 85 points in its last eight home games, all victories.

Need another example? Early this season, White watched her club struggle to a 3-6 getaway. She quickly identified defensive shortcomings and went to work on repairs. The result: Fever opponents have failed to reach 70 points in four of the past five games.

White grew as her team grew. She began to flourish on the bench as her team blossomed on the floor.

Now an Indiana club that relies on balanced scoring, hard-nosed defense and attention to detail is the talk of the WNBA. Nobody is hotter. The Fever (17-9) have won six straight games overall and 14 of 17 since that 3-6 start.

And White, who spent five seasons as a Fever player and eight years as a WNBA assistant, is expected to be a solid candidate for league Coach of the Year honors.

"If she's not, I think people are undervaluing what she's done here," said Kelly Krauskopf, the Fever's president and general manager. "I think what she has done is a phenomenal job for a first-year pro coach with a lot of high expectations."

If White goes on to win the media vote as the WNBA's top coach, she would become the first since Michael Cooper of the Los Angeles Sparks in 2000 to capture the award as a rookie with no previous head-coaching experience. In the NBA, current Pacers President Larry Bird won Coach of the Year in his first season (1997-98) on the Indiana bench after never having previously served as a head coach.

What White is accomplishing at Bankers Life Fieldhouse has, in some ways, made a highly difficult task look uncomplicated. Expectations are typically big for the Fever, who have advanced to the playoffs in a WNBA-record 10 straight seasons. White is pushing her team to success with a roster that shows only three players with double-figure scoring averages, led by Tamika Catchings at 13.0.

White, a television commentator in the offseason, easily and affably handles her media chores as a coach. She mixes nicely with fans around town. And she inspires her players with her knowledge and thorough preparation.

"She's the whole package," Krauskopf said. "This job was really made for her."

Fever guard Shenise Johnson echoes Krauskopf. Under White's guidance, Johnson, acquired from San Antonio before the season, ranks as a candidate for Most Improved Player in the league. Johnson has become a consistent scorer (11.3), rebounder (5.0) and playmaker (2.3 assists) as White and her staff find various ways to utilize the talented guard.

"Steph's wheels are always turning. She's just so smart," Johnson said. "That's something I really admire about her."

One of the first things White did was hand out notebooks to her players, in which they list five things they do well on the court each day. The notes are less about basketball skills and more about intangibles such as leadership and on-court communication.

"Intangible things win games," White said. "I want our team to value those intangibles."

White said she doesn't focus on the WNBA standings – where her Fever, by the way, are one game behind first-place New York in the Eastern Conference. Instead, she concerns herself with making sure Indiana's players demonstrate effort and energy. She stresses preparedness for all players, coaches and support staff.

"You look at our team on paper and maybe some people have overlooked us," White said. "But what we've done is cultivate a culture that values 12 players, that values 18 staff members, that values the little things we do every day to put ourselves in position to improve."

White sees a Fever squad that is "still in a growing phase." What she also sees, however, is a team managing to keep any stretches of inconsistent play to "short periods."

Ask White if she has improved as a head coach over the past three months and she responds quickly and emphatically: "No

question."

She points to her improved decision-making. She notes, too, that her play-calling abilities and recognition of lineup mismatches in games have improved.

Looking back, White said her emphasis on offensive changes early this season might have led to the defensive slip-ups that proved costly in the Fever's 2015 start. If a reset button was available on that strategy, the Indiana coach might push it.

"But that would probably be the only thing," said White, who prefers to learn from mistakes rather than be tormented by them. "If I didn't have the hiccups, if I didn't have the stumbling blocks, I might not be where I am right now.

"I have a long way to go, just like our team has a long way to go. ... It's a life-long learning process. I'm just continuing, like our team, to try to grow every day and try to get better every day."

espnW.com August 24, 2015

Fever are hottest team in the WNBA right now

By Mechelle Voepel

There is almost no surer way to cool down a team than to write about how on fire it is. That said, with apologies to the Indiana Fever, we must say they are scorching right now. They're on a six-game winning streak, and have won nine of their 10 games since the All-Star break in late July.

When you examine how the Fever are doing it, the answers are different from game to game. Sometimes it's been the players you expect to have big performances. Other times, it's been role players stepping forward right when they're needed. It's also been a mix of both.

The bottom line is that the Fever seem to have the right vibe now, and it has them knocking on the door of first place in the Eastern Conference.

After the Fever's 80-79 victory Sunday over visiting New York, the East race got even tighter. The Liberty remain in first at 18-8, with Indiana at 17-9 and Chicago at 17-11. The Fever have won eight straight home games, and have two more this week at Bankers Life Fieldhouse: Wednesday against Los Angeles, and Friday against Atlanta.

Fever coach Stephanie White described the victory over New York like this: "We had five players in double figures. We had tremendous balance. We did a really good job against a terrific rebounding team. We just found a way to win, and I was really proud of our team."

The Fever can very briefly catch their breath and be happy about what they've done since a 106-82 loss to Chicago on Aug. 4. Because it's been a very impressive run.

That loss on the road to the Sky perhaps was, strange as it sounds, a catalyst for the Fever. It was the most points and the highest shooting percentage (63.2) that Indiana had allowed all season. It was their fourth loss to Chicago in 2015, as the Sky swept the regular-season series with Indiana for the first time.

White said after that game, "When we play with a tough defensive mentality, we can be a very good team. But when we don't, we struggle."

Indiana had won three in a row before stumbling at Chicago, so it wasn't as if the Aug. 4 loss was a rock-bottom moment or anything. But it was a strong message to the Fever about how they needed to play to be successful. Indiana isn't going to have the exact same identity under White that it did under Lin Dunn, who retired after last season. But the Fever still have to defend at a certain level, and that's what they didn't do against the Sky.

They bounced back with an Aug. 7 victory over Atlanta in which they totally turned around the dynamic of their loss to Chicago. This time, it was Indiana that scored 106 points, while holding the Dream to 77. Then after winning 73-62 at Washington on Aug. 11, Indiana had a potentially very tricky road trip to the West Coast: Phoenix, Los Angeles and Seattle in six days' time.

But that brought three more victories, all by double digits, with the Fever scoring in the 70s in each game and letting their defense do the rest. Along the way were big moments by players like Lynetta Kizer (19 points vs. the Mercury), Briann January (16 points vs. the Sparks) and Shenise Johnson (16 points vs. Storm).

The Fever's top scorers throughout this season have been old reliable Tamika Catchings, who in her next-to-last year in the WNBA is averaging 13.0 PPG, and Marissa Coleman, who's found a home in Indy (11.4 PPG).

Johnson, acquired in a February trade with San Antonio, is having the best of her four seasons in the WNBA, averaging 11.3 points and 5.0 rebounds while shooting 47.4 percent from the field.

Natalie Achonwa, who had to sit out what would have been her first pro season in 2014 with a knee injury, is in the running with former Notre Dame teammate Jewell Loyd of Seattle for WNBA Rookie of the Year. The Fever were without Achonwa for three games from Aug. 7 to 16, as she was helping Team Canada win a berth in the 2016 Summer Olympics. For the season, Achonwa is averaging 8.4 points and shooting 53.6 percent from the field.

You get the sense that this is "classic Indiana" -- a kind of blue-collar team that's still built around future Hall of Famer Catchings -- and that's a formula that has worked over the long haul. The franchise is on a streak of 10 consecutive playoff appearances, and strongly in position to make it 11.

Page 2 of 2

Indiana has tried to give the 36-year-old Catchings as much rest as possible. She's averaging 26.2 minutes per game, similar to last year's 26.9. Prior to 2014, Catchings had averaged more than 30 minutes per game in all but one season: 27.8 in 2008, when she was dealing with an injury during an Olympic year.

After scoring six points on 2-of-11 shooting in that Aug. 4 loss to Chicago, Catchings has scored 14 or more points in five of the Fever's past six games. Even in her roughest offensive game during that stretch -- 2-of-11 for four points at Phoenix -- she still got nine rebounds, played 31 minutes, and was part of a key victory on the road. Catchings also moved into second place on the WNBA's career rebounding list in that Mercury game, passing Tina Thompson. Now with 3,096 rebounds, Catchings trails only Lisa Leslie's 3,307.

The Fever are still dealing with Erlana Larkins' left leg injury -- she hasn't played since Aug. 11 -- but the team's depth is showing up huge during this winning streak.

There are still eight games left, and we've seen things change drastically on a dime in the WNBA. But right now, the Fever are the league's hottest team, and they're doing it in the collective way that has been Indy's trademark.

Indiana Fever winning with less of Tamika Catchings



7:05 p.m. EDT August 22, 2015



(Photo: Jessica Hill/Associated Press)

By playing Tamika Catchings less, the Indiana Fever are trying to achieve more. So far, the strategy is working.

A resurgence by Catchings has coincided with a five-game winning streak by the Fever, who meet first-place New York (18-7) at 6 p.m. Sunday at Bankers Life Fieldhouse.

The Fever (16-9) are coming off the first 3-0 West Coast trip in the franchise's 16-year history. They won a fourth consecutive road game – also a franchise first – by beating the Seattle Storm 75-63 Friday night. With nine games left, the Fever have already equaled last year's victory total.

First-year coach Stephanie White attributed the streak to defensive execution and attentiveness to what she

called hustle plays.

"It's also what the identity of the franchise has been," White said in a telephone interview Saturday from Seattle-Tacoma International Airport. "It also helps to have Tamika. She embodies all of that."

Catchings scored 14 points at Seattle and is averaging 15.2 during the winning streak. By design, she is averaging a career-low 25.9 minutes per game.

The Fever have a deep team – they lead the WNBA in bench scoring with 28 points a game – and are distributing the offensive burden. White said Catchings no longer must put the team on her shoulders.

"She also has her teammates to help," White said. "That's how we're going to be successful."

The Fever trailed at halftime in each of their past two games but responded with third-quarter domination. They outscored the Los Angeles Sparks 24-6 in that quarter en route to a 79-68 victory Tuesday, and they outscored Seattle 30-9.

Catchings said the Fever increased defensive intensity in the second half. She said players have been holding each other accountable since the All-Star break.

"It's helped us as a team to know that we all hold each other accountable, but coach holds us accountable, too," she said in a statement distributed by the Storm

The Fever have the WNBA's best record (8-1) since the All-Star break. In that span, they lead the league in scoring (81.3) and in turnovers forced (18.1), and they are fourth in points allowed (72.7).

The Fever have been surging despite limited availability of two centers: Erlana Larkins, who has been sidelined by a leg injury, and rookie Natalie Achonwa, who has twice left the Fever to represent the Canadian national team. Lynetta Kizer has thrived as the starting center, including a 14-point game at Seattle.

The Eastern Conference has no clear favorite. Chicago (16-11), the defending champion, sits in fourth place.

The Fever could pull within one game of first by beating the Liberty, who are 1-2 against the Fever. The teams meet again Sept. 13 at Indianapolis in the final game of the regular season. White called Sunday "a gut-check game" for the Fever, who will be tired from travel. The Fever also have home games Wednesday against Los Angeles and Friday against Atlanta.

Call Star reporter David Woods at (317) 444-6195. Follow him on Twitter: @DavidWoods007.

Read or Share this story: http://indy.st/1Ec8qvD

FeverBasketball.com August 21, 2015

Third-quarter surge propels Indiana to historic win

The third quarter has become friendly to the Indiana Fever. And deadly to its opponents.

The Fever came back from a 6-point halftime deficit to throttle the Storm 30-9 in the third period en route to a 75-63 victory at Key Arena in Seattle. Indiana established a franchise record with its fourth consecutive road win, eclipsing 11 previous three-game streaks. The Fever won their fifth straight game overall, captured their eighth win in nine games, and their 13th in the past 16 since opening the season 3-6.

More importantly, Indiana kept pace in the Eastern Conference, maintaining sole possession of second place just two games behind front-running New York (18-7) whom the Fever play Sunday in Indianapolis.

It was the second time in three nights and two West Coast cities the Fever trailed at the intermission, only to take the lead after a dominant third quarter. At Los Angeles on Tuesday, the Fever turned a 14-point deficit into a 24-6 third-quarter run and an eventual 25-point turnaround that resulted in an 11-point win, just Indiana's third ever at Staples Center.

Friday's win marked just the Fever's fourth ever in Seattle, but the seventh time in eight meetings the Fever has beaten the Storm. Indiana swept the series for the second straight season and swept a three-game West Coast trip for the first time in its history.

Indiana opened its overwhelming third period with a 7-0 run capped by Briann January's 3-pointer that gave the Fever the lead at 44-43. Scoreless in the first half and returning to her home state, January finished with nine points and paced Indiana with seven points in the pivotal quarter, while Tamika Catchings and Lynetta Kizer both pitched in six.

Moments later, Indiana took the lead for good on Kizer's bucket for a 46-45 lead. Catchings made it a three-point margin and Shenise Johnson made it six with a 3-pointer at the 5:23 mark. Free throws by Catchings pushed the opening run to 16-2 as the Fever opened an 8-point margin. The third period onslaught received exclamation points from Shavonte Zellous and Jeanette Pohlen, each adding 3-pointers in the final minute as the Fever led 67-52 heading to the final frame.

The key to the game-changing surge after intermission? Rebounding and defense. The Storm had enjoyed 68 percent shooting and a 17-9 rebounding edge in the first half, but the Fever harassed the Storm into just 3-of-15 shooting (20 percent) and corralled 12 of 16 caroms.

"As the game progressed, I thought our depth wore [Seattle] down," said coach of the year candidate and Fever coach Stephanie White. "They read and space the floor so well that they got whatever they wanted in the first half. But we turned up the intensity and got some easy buckets, and that led to being more aggressive on offense, too."

"We attacked more and that got [Seattle] on their heels."

Johnson led all Indiana scorers with a game-high 16 points, while Catchings and Kizer each finished with 14. Seattle got 15 points from rookie Jewell Loyd, with Sue Bird, Alysha Clark and Ramu Tokashiki each adding nine.

The Fever return to Indianapolis where they hosts an Eastern Conference showdown with the Liberty on Sunday at Bankers Life Fieldhouse (6:00 p.m.).

Womenshoopsworld.com August 20, 2015

Catchings, fans preparing for her final exit

By Sue Favor

Fans had stopped to take pictures of Tamika Catchings as she was interviewed post-game in Los Angeles on Tuesday. The minute the Indiana Fever's most celebrated franchise player peeled off the earphones, fans yelled her name.

The love fest continued as Catchings walked to the locker room tunnel at Staples Center, where fans called her and reached their hands out for a shake or a high-five. She finally broke away to run inside, looking over her shoulder twice with a smile.

It's a scene that's being played out across the country this summer, as the 36-year-old multiple-record holder and ten-time All-Star announced in the spring that she would retire after the 2016 WNBA season. Fans are making sure to see Catchings as many times and as close up as they can before that time.

It's also a scenario that's sure to continue for another year, as some who have sought her have even mistakenly believed that this it is this season that is her last.

"Everybody's trying to get me to quit this year, but I've got one more time!" Catchings joked.

No doubt fans are anticipating the gaping hole that will be left in Catchings' absence. She is the last of a dying breed: an athlete who will retire from the same franchise that drafted her in 2001; one who plays with the same energy and intensity as she ever has, diving for loose balls when necessary; a complete player who fills up the stat sheet; one whose consistency, work ethic and leadership have made her the face of the Fever franchise, and a great ambassador for the league.

"It's the way you play every day. Not just the way you play on game day, or the way you play when you feel good," Indiana coach Stephanie White said of Catchings. "She practices like the plays, and always has. You have to pull her back. She's the ultimate competitor and the ultimate perfectionist. She holds herself to such a high standard, and everybody else follows. She leads by example."

"There's nobody like her – she's extremely unique. I'm going to be crying next year when she retires."

Catchings is also a leader on the stats sheet. This season she became both the league's second-highest leading scorer and the second-highest leading rebounder. She's the all-time steals and free throws leader, and ranks seventh all-time in assists. In 2011, Catchings was named the league's MVP. The following year, she lead the Fever to their first WNBA Championship.

"When your leader is your hardest worker, it really sets the tone," White said.

Catchings went to high school in Texas and then played for coach Pat Summitt at Tennessee, where she went from a shy young woman to a fully-formed athlete. She used the severe hearing loss she was born with as motivation, and she still doesn't back away from challenges.

Before this week's game against the Sparks, Catchings said she had originally been assigned to guard Los Angeles forward Nneka Ogwumike. Catchings wanted to guard Candace Parker, a fellow Tennessee alumni and a friend.

"I said, 'I want to guard Candace!" Catchings recounted.

She got her way, setting the stage for a one-on-one battle that fans always look forward to seeing. Catchings also helped ignite Indiana's second-half run that lead them to victory.

"For me it was being more aggressive down the stretch, looking up at the scoreboard and seeing if I could do more," she said of the game.

After next year, however, Catchings will be doing more in different arenas. She is still exploring what other career paths she might pursue in addition to expanding her Catch the Stars Foundation for youth, which she plans to grow from her hometown in Indianapolis.

"We'll see what happens next," Catchings said. "I've talked about being a (team) general manager, I've talked about my foundation and doing a lot of stuff with that. I definitely want to expand out of Indy. Chicago, Knoxville and Dallas – hopefully those three will hit really fast – within six to nine months. That's the plan."

Catchings is also engaged. She is keeping her fiancee out of the public eye, but said his first name is Parnell. They plan to wed sometime in 2016.

"I don't know when yet – I've got to get through the next year," Catchings said of the uncertain date. "But it'll be next year sometime."

"I've got a lot going on in my life right now."

Another thread in the tapestry of Catchings' uniqueness is that after ten years of playing overseas in the winter, she's stayed home the last four years, while many of her peers are increasingly opting for more money in other countries, including during WNBA season. For Catchings, it's been about looking ahead.

"You can only play basketball for so long, and then you have to figure out what you're going to do next," she said. "For the last four years I've chosen to stay back, and it's really been about: 'what do I want to start doing?' Dibbling and dabbling in a lot of different things to see if I like them."

For now, though, Catchings and the Fever are concentrating on making this year's playoffs. After a rough season start, they saw players come back from injury and overseas committments and began to surge – particularly after the All-Star break last month. Indiana is currently second in the Eastern Conference, where the top five teams are neck and neck. White said Catchings is flowing with her impending transition to retirement.

"Tamika has been amazing because she understands where she is in her career. She understands that while she's a huge piece, she's becoming a huge piece of the puzzle rather than 'the' piece," White said.

"I think it's taken some pressure off her, and others have stepped up to the challenge. Tamika's embraced that, and she's trusted them. In turn, they've really responded to that."

The Fever play the Storm Friday, on the last stop of a West coast road trip.

FeverBasketball.com August 19, 2015

25-point turnaround highlights Indiana comeback

In a wild turn of events, the Indiana Fever used a season-high 10 3-point field goals to fuel their biggest comeback of the season, upending Los Angeles 79-68 at Staples Center.

It marked only the third Indiana road win over L.A. in 16 seasons, but it was the Fever's third straight road win to match a franchise record – for the 11th time in club history and the second time this season. Indiana won its fourth straight game overall, capturing its seventh victory in eight games and its 12th in the past 15 after beginning the season 3-6 under first-year coach Stephanie White.

"A ton of credit goes to our players," said White whose club has helped position her as a leading candidate as the league's coach of the year. "They toughed it out. They scratched, they clawed. And whenever you have a player like Tamika Catchings, everybody else rallies and plays that way with her. That's just who she is."

Catchings, who paced the Fever with 20 points, staged a gutty head-to-head individual matchup with another former University of Tennessee star, Candace Parker. In the end, Catchings got more from her Fever teammates.

"Everybody played their role great," said Marissa Coleman who played with the Sparks for two seasons before signing a free agent deal with Indiana prior to the 2014 campaign. Coleman scored 14 points with three 3-pointers and a pair of steals. She added: "At the half, we knew we were playing too fast on defense and we had too many turnovers. When we play together on both ends of the floor, we're a hard team to beat."

The Fever were hard to beat, indeed.

Undeterred by its 14-point deficit, Indiana raced back into the game by outscoring L.A. 24-6 in the third. The Fever got six points from Coleman and five from Catchings in the period, while limiting the Sparks to 2-of-10 shooting in the quarter and taking advantage of nine L.A. turnovers.

White's locker room message at halftime? "I challenged them. I challenged them to be the team they can be," she said.

Shavonte Zellous erased the deficit with a 3-pointer for a 48-48 tie score with 1:19 in the period and, until Candace Parker's free throws with 1:03 left in the third, Los Angeles was on pace to match the lowest-scoring third quarter (4 points) in WNBA history.

A Coleman layup tied it against at 50, and her four-point play with 0.8 seconds left in the quarter may have been the most dramatic play of the game. The first-time All-Star buried a deep, fallaway 3-pointer that fell through the net after the buzzer sounded and after the Sparks' Marianna Tolo was whistled for a foul. Officials reviewed the last-second shot and ruled it good with time still left on the clock. Coleman sank the subsequent free throw to give Indiana a 4-point lead after entering the period down 44-30.

Coleman's big plays were matched only by the dual between former Volunteers, Catchings and Parker.

From the game's opening sequence when Catchings stripped Parker to produce the game's first basket, to the decisive fourth quarter in which big play after big play featured one of the two former Tennessee forwards, the Catchings-Parker matchup was a heavyweight subplot.

In the fourth quarter alone, the Lady Vols duo combined to shoot 6-of-10 from the floor, 11-of-12 at the line with seven rebounds and a pair of steals. Parker scored 12 of her 25 in the quarter, Catchings netted 11 of her 20.

Parker, in her eighth WNBA season compared to Catchings' 15, posted Catchings-esque numbers while approaching a quadruple-double. She finished with 10 rebounds, six assists and a Sparks-record eight steals.

Catchings, the WNBA's No. 2 career scorer and rebounder and its all-time leader in steals and free throws, finished with a stat line including seven rebounds, three assists and two steals. All seven of her free throws came in the fourth quarter.

"Down the stretch, teams rely on certain things. For me, I was able to attack," said the former MVP and 10-time All-Star Catchings. "I knew where we were on the scoreboard and I wanted to be aggressive."

Oddly, the matchup of U.S. Olympic teammates and UT alums almost didn't happen. In the Fever's morning shooting practice, Catchings was tagged with guarding Sparks forward Nneka Ogwumike whose 16.1 points per game rank fourth in the league, drawing Catchings to joke that she wanted to guard Parker.

Shortly before tipoff though, it was learned that Ogwumike would sit due to concussion symptoms. Catchings got her wish and spectators witnessed one of the best back-and-forth individual matchups the WNBA could offer.

Parker, though, also contributed seven turnovers, five in the second half, in what was a key stat that defined the game's tale of two halves. After 10 Indiana miscues led to 17 Sparks points in the first half, 13 L.A. turnovers produced 15 points for the comeback-minded Fever in the second half.

Los Angeles knotted the score at 54 on Temeka Johnson's jump shot 30 seconds into the final quarter, and the Sparks led 58-57 on a layup by Tolo. The Fever captured the lead for good, however, on Briann January's 17-foot jumper with 7:30 to play to spark a 6-0 run and give Indiana what was then its biggest lead.

Parker cut the lead to 3 on a driving layup and free throw that was matched by a nearly identical three-point effort by Catchings. A turnaround jumper by Parker made it 66-63, but the Sparks never got closer as Indiana controlled the glass with 11 of the game's last 13 rebounds while pulling away.

Indiana outrebounded the Sparks 14-8 in the fourth quarter and used seven second-chance points to seal the second win in three days during its West Coast road trip. Overall, the Fever finished with 19 offensive rebounds, the second-most in franchise history.

Kizer's offensive rebound with 3:44 remaining led to a layup by Shenise Johnson. After another Parker free throw, a Catchings layup staked Indiana to a six-point margin and spurred an end-of-game rally in which the Fever outgunned the Sparks 11-4 in the last three minutes.

The final result for Indiana was a second-half turnaround of 25 points, 49-24.

January matched a season-high with 14 points for a balanced Fever lineup in which all 10 players reached the scoring column. Kizer scored five points while adding a career-high 11 boards. Johnson had nine points and eight caroms.

Los Angeles got 12 points from Ana Dabovic, all in the first half, and Jantel Lavender had 10. L.A. shot 45 percent overall compared to just 38 percent for the Fever, but the difference came beyond the 3-point stripe where Indiana's 10-of-19 shooting dominated the Sparks' 1-of-13.

The WNBA's best defensive unit behind the arc (31 percent), Indiana limited Phoenix and Los Angeles to 1-of-26 shooting its past two games combined.

Before halftime, the Sparks made use of 11 straight second quarter points to seize control. L.A. opened a 29-22 lead with 7:20 left in the second. Indiana pulled within three, but five different Sparks players put together the 11-0 streak that kept Indiana scoreless for nearly five minutes.

Los Angeles enjoyed 53 percent shooting and took advantage of Fever mistakes in the first half. Indiana stayed in the game with its long-distance prowess, but shot just 3-of-11 from the floor in the second period as L.A. outscored the visitors 23-10.

Indiana concludes a four-game road swing at Seattle on Friday.

Womhoops.blogspot.com August 18, 2015

WNBA: Former Maryland Star Marissa Coleman Gains Confidence From Indiana Coach

By Rob Knox

Marissa Coleman is home in the heartland.

It's taken some time, tears and toughness, but Coleman has found a comfort zone that has the veteran Indiana Fever guard among the elite players in the league, a place she always believed she belonged. Her recent selection to the WNBA All-Star presented by Boost Mobile confirmed that status.

"From day one when I signed here, the conversations coach (Stephanie White) and I shared instilled immediate confidence in me," Coleman said last week before the Fever defeated the Mystics, 73-62 at the Verizon Center.

"She told me that you can be an All-Star in this league. I have confidence and we have confidence in you. That goes a long way. Being selected to the All-Star team meant a lot to me. Now, finally being removed from everything and being able to put it in perspective, it meant more to me than any individual award and honor I've ever received."

Coleman's swagger is soaring as the Fever are making a strong playoff push, having won 11 of their last 14 games heading into Tuesday's contest in Los Angeles. They are tied in the congested Eastern Conference standings with Washington for second place, two games behind New York. Both the Fever and Mystics have identical 14-9 records.

A native of Germantown (Md.), who helped Maryland win a national championship in 2006, Coleman was drafted second overall in 2009 by her hometown team, the Washington Mystics. On paper it was a match made in heaven. She was going to lead the Mystics to WNBA glory.

Unfortunately, Coleman never found her groove in D.C. despite scoring 16 points in her WNBA debut. She was traded to Los Angeles in 2011 where she was a role player and enjoyed a few memorable moments.

"I am a firm believer in everything happens for a reason and those years in D.C. and Los Angeles where I struggled were leading to this point," Coleman said. "They taught me a lot about myself, persevering, hard work and sticking with things.

As she spoke about her journey from first-round draft pick to All-Star, Coleman was relaxed as she sat on the courtside black leather chairs.

"It's been such a roller-coaster ride in this league for me," Coleman said. "If you would've asked me on draft day 2009, I would've been an all-star multiple times by now. There was some extreme frustration with myself and tears after games. To finally make an all-star in my seventh year is probably most special to me."

Despite those tough moments, Coleman never stopped believing.

She continued improving waiting for her opportunity to torture opposing defenses. She was used more as a spot-up shooter in Los Angeles, but in Indiana, Coleman is showcasing all facets of her beautiful game: The deadly jumper, explosive drives to the basket and tenacious rebounding.

"It was more disappointment and frustration than anything for me," Coleman said. "That was the most upsetting thing for me knowing that I was capable of playing at a high level and I wasn't reaching those personal expectations.

"Forget the expectations that everybody else had for myself. I always have higher expectations for myself than anybody can put on me. That was most disappointing knowing I was capable of so much more and I wasn't showing that."

All it took was the right fit and perfect coach. Now, Coleman is shining this season for the Fever. The durable Coleman is a versatile combo guard who can score, defend, push tempo and shoot the 3-pointer. She has bolstered the Indiana backcourt with size, strength, versatility and timely shooting.

After setting a new career-high with 9.1 points per game during the 2014 season, Coleman has been better this year, scoring

in double figures in 15 of Indiana's 23 games, including a career-high 25 points in the win over San Antonio. She ranks 20th in the WNBA in scoring (12.8 ppg) and 11th in three-point percentage, shooting 37.8 percent from deep.

"I knew I was going to have the chance to get to where I finally wanted to be in my career with the confidence that everybody in the organization had in me," Coleman said. "I had a solid year last year. Coming into the season, I knew that coach White had high expectations for me and was going to let me go out play my game and have fun.

"I don't think people realize that being surrounded in a situation where people have confidence in you how much that does for your game. You can just go out there and have fun and not worry about making mistakes, missing shots because you know matter what from top to bottom the people around you have your back and that does a lot for a player in any sport."

Indiana's season has mirrored Coleman's career. A slow start losing its first three games and dropping four of its first five games before turning things around. Coleman is now a key part of the Fever's relentless attack. Indiana has a steely toughness that has served it well this season.

The Fever has endured all types of travel inconveniences this season such as being stuck on a tarmac in a hot plane for almost two hours where players took off shirts in an effort to stay cool.

They were stranded in the Reagan National Airport for five hours. The latter forced a rare postponement of a game when the Fever couldn't catch an alternative flight that would have gotten them to Connecticut in time for that night's game.

"The travel has been horrendous," Coleman said with a laugh. "It's been tough and we talk about it amongst ourselves, but this group has handled it so well. Some teams would complain and we just made the best of delayed flights. Being stuck at the airport just gave us a chance to enjoy each other's company."

That closeness shows on the court as well. While Tamika Catchings is the undisputed leader of the Fever, everybody has made contributions during their recent hot stretch.

Briann January is one of the best defenders in the WNBA.

During their win over Phoenix on Sunday, Lynetta Kizer, another Terrapin standout, scored a career-high 19 points. Demonstrating their toughness, the Fever defeated the reigning champions on the road despite missing both centers and having starting guard Shenise Johnson receive four stitches.

Coleman and the Fever are pumped for the stretch run.

"It's going to be tough," Coleman said. "It makes for a fun rest of second half. We're going to grind it out and see how the standings shake out at the end of the regular season. We're just trying to be consistent and play together as a team. Then we'll see what happens during the playoffs."

Edmonton Journal August 7, 2015

Team Canada basketball star Natalie Achonwa juggles pro life, road to Rio

By John Mackinnon

As one of those 'back-and-forth' sports, basketball is inherently a transition game, as Team Canada star Nathalie Achonwa understands on many levels.

"Don't ask me the day of the week, they're all blending together," the 22-year-old centre said Thursday following the team's morning practice.

On Tuesday night, the Guelph, Ont., native was in Chicago playing for the WNBA's Indiana Fever (a 106-82 loss to the Sky).

On Wednesday, Achonwa flew to Edmonton to join the national women's team in its final preparations for the FIBA Americas Women's Championship, a qualifier for the 2016 Summer Olympics in Rio de Janeiro that goes from Aug. 9-16 at the Saville Centre.

Switching from one team to another is part of the gig for players in a variety Olympic team sports, one that Achonwa has worked to make as seamless as possible.

"It really speaks to Nat's intelligence," said Team Canada head coach Lisa Thomaidis. "She's been with us since she was 16.

"We've been playing sort of a similar style of game (the so-called Princeton offence), so she's very accustomed to that. She is very adept at being able to come in, pick up on any of the new subtleties we've been working on and she puts it into place. Not many players can do that, but she's certainly one of them."

The WNBA rookie toggled quickly from helping Canada win gold at the Pan American Games in Toronto to her pro duties with the Fever. Now she's toggled back.

"It's a process and every time I come and go, it's just about shortening the gap on how quickly I can get into reality, and get on this time zone, and get on the groove of this team," Achonwa said. "But everyone is working with me, in terms of making sure I'm on the right schedule, making sure I'm reminded of our plays.

"So they make it a lot easier for me."

And with good reason. Achonwa, who was selected ninth overall in the 2014 WNBA draft by Indiana, is a force inside for Canada, as she demonstrated at the Pan Am Games. In the gold-medal game, she poured in 13 second-half points to help Canada take control of that match against Team USA.

"She wants the ball in pressure situations," Thomaidis said. "There is no backing down, she's fearless.

"In 2012 (at the London Summer Olympics), that's where I think people really started to notice her. It was the biggest stage and she brought it. She wasn't backing down. You can certainly see that in big games."

Like a number of Canada's young, emerging players, Achonwa's game keeps evolving. In fact, Thomaidis challenges her players to 'reinvent themselves,' year over year, so Canada can compete with its international rivals. There's no other choice.

"I think I'm a totally different player now," Achonwa said, looking back to 2012. "Body wise, I was a little bit quicker, back in London.

"But in terms of the IQ and understanding the game, I look at the game a whole different way. Then I was the youngest player and it was more (a case of) taking in as much as I can and just bringing energy. Now I'm still focused on bringing energy, but I can pick my places and I can pick my timing a lot better, just by understanding the game and understanding the flow of the game."

Moving from the top female pro league in the world to Canada's national team is helping that evolution.

With the Fever, Achonwa has adopted female basketball legend Tamika Catchings as her mentor. The 36-year-old Catchings has won three Olympic gold medals and two world championships, for starters, so it's a wise choice.

"Maybe I'm a rookie on my WNBA team, but then I come here and I have things that I have learned from a 14-year vet that I can instil in a leadership role with Team Canada," Achonwa said. "I pick and choose different things I can learn from different players, like (Team Canada captain) Kim Gaucher.

"To me, Kim Gaucher is the Tamika Catchings of Canada basketball."

Catchings has said she will retire following the 2016 Olympics and Gaucher extended her career post-2012 to help Canada take a shot at qualifying for Rio and finding a way onto the podium there.

Achonwa is young and gifted enough that she could be a key player for Canada for another Olympic cycle or two after that, depending on how things go.

She knows what getting to the Olympics entails. She also knows what it is to miss a big international competition.

Achonwa suffered a torn anterior cruciate ligament (ACL) in her left knee in her final game at Notre Dame in 2014 and she missed the world championships that year in Turkey, where Canada finished fifth.

"I would have loved to have been there and be a part of the team. (But) to see them come in fifth, I was just as happy as if I was there," she said.

"I'm just happy that I get to join in (now), like I never took step back."

W.N.B.A. Star Tamika Catchings Nears End of One Career While Preparing for Another

By Howard Megdal

The list of people who can relate to what comes next for <u>Tamika Catchings</u>, the only player who has been a <u>W.N.B.A.</u> All-Star 10 times, is short.

So as Catchings prepared for a series of lasts — her final All-Star Game on Saturday, her final playoff push with the Indiana Fever this fall, her final Olympics next summer — she turned to another Indiana basketball icon.

"The only person I've really talked to about it is Larry Bird," Catchings said Friday, reflecting on her career. "Because I want to be a G.M. So I wanted to talk to him about the experience, because he got there. He talked about when you're finished playing, going directly into whatever your next venture is. He took some years off trying to figure out what he wanted to do next. But he said, 'I wish I would've started sooner.' But he also said he was glad he took some time to figure out what he wanted to do."

Catchings is leaving the court on her own terms. She is scoring at roughly the same efficiency, though taking fewer shots, conscious of easing the transition for the Fever to a team built around her fellow All-Star, Marissa Coleman, and the versatile forward Natalie Achonwa. Catchings has improved her defensive rebounding percentage to the highest level of her career, despite standing just 6 feet 1 inch in a league that has become bigger and faster since she made her debut with the Fever in 2002.

An insightful and occasionally amusing package of the sports journalism you need today, delivered to your inbox by New York Times reporters and editors. Coming soon.

Instead of continuing to chase goals she has already reached — she has three Olympic gold medals; she has been named the league's defensive player of the year a record five times; she has won a W.N.B.A. title; she has been named the league's most valuable player — Catchings has her eyes on personal goals. She met a man in Los Angeles last year, and he has relocated to Indianapolis. In April, he took her to Eagle's Nest, the rotating rooftop restaurant atop the Hyatt in Indianapolis, and then back to her place to watch a video of the couple's photos set to Catchings's favorite song, "What Took You So Long" by Tyrese.

At the end of the video was a marriage proposal. Catchings said yes, and they plan to marry in April.

"I think when you look back at your relationships in the past, a lot of my relationships were convenience relationships," said Catchings, whose father, <u>Harvey</u>, <u>was an N.B.A. center</u>. "I could go overseas, do what I wanted to do career-wise, but it's like there's an ex-boyfriend here, ex-boyfriend there. So definitely, everything happened at the right time."

In addition to exploring front-office positions, Catchings wants to expand her Catch the Stars Foundation, a charitable enterprise in Indianapolis. And she has set her sights on motherhood.

"I want to have a family," Catchings said. "And I want to be at home with my kids. That's the reason for me not wanting to play while I was pregnant.

"Not that they can't go with you; I've seen it — Candace, Helen Darling with triplets, we've had players in the league do it," she added, referring to Candace Parker.

Catchings continued: "But I'm older now. I've experienced everything there is to experience. So I could get another one of this, another one of that. But you only have one chance to be a mom, one chance to be there for your kids. And my mom, Juanda, was there. My dad played, and she was there with us all the time. Just having that relationship with her, knowing she was there no matter what, that's the relationship I want to have with my kids."

espnW.com July 25, 2015

All-Star Tamika Catchings preparing for life after hoops

By Mechelle Voepel

UNCASVILLE, Conn. -- A little girl is battling her jump rope -- she accidentally hit herself with it -- and appears close to meltdown mode. Uh oh, her shoulders are slumping, her eyes are watering, her face is scrunching up ...

Time for Indiana Fever forward Tamika Catchings, the WNBA standout so famed for her scoring, defense and rebounding, to come in with the assist.

It's Friday morning at the Mohegan Tribe Community Center just up the hill from the Mohegan Sun Arena that will host Saturday's WNBA All-Star game. Catchings is among the players taking part in a fitness clinic for kids. It's the kind of thing she has done countless times in her WNBA career.

As one attendant tries to encourage the upset little girl, Catchings comes over to whisper encouragement to her. Then Catchings begins jumping up and down herself, and the child starts to grin and joins her.

Nice job. You saved it, Catch.

"I really enjoy this," Catchings said. "Kids can get so frustrated when they can't do something. They look at us and think, 'Oh, she's perfect, she plays basketball,' and they don't realize we started just like them. It's great to be able to go back to the beginning. Hey, I was terrible at jumping rope when I was little."

It's hard to picture Catchings, who is in her record 10th All-Star game, being terrible at any athletic pursuit. This is a player who has won championships at every level, including the 1998 NCAA title at Tennessee, the 2012 WNBA title at Indiana and three Olympic gold medals for the United States.

Her career is now winding down, with the finish line in sight. Catchings turned 36 this week. She will compete through the end of the 2016 WNBA season and hopes to make a fourth Olympic team next year. The league doesn't have an official All-Star game in Olympic years, so this one is it for Catchings. She has spent her entire WNBA career with Indiana, and that's where she will say goodbye to playing. And then?

"It's going to be an adjustment. I've been playing basketball my whole life," said Catchings, the 2011 WNBA MVP. "I've gotten some advice about not just jumping into something really fast -- give yourself some time to assess things but also to reminisce a little about the things you've done.

"You win all these awards and things in your career, and people ask you how you feel. And you say, 'I don't know. I'm still playing.' You don't have time to think about it because you're going on to the next thing."

One of Catchings' most recent awards, though, is more about what she will be moving on to after she stops playing. Catchings won in the individual category in the inaugural Sports Humanitarian of the Year awards, sponsored by ESPN and PlayStation. The Chicago Bulls won the team award.

Catchings' Indianapolis-based charitable foundation, Catch the Stars, focuses on empowering youth through literacy, fitness and mentoring.

"I see myself continuing to work with my foundation and playing a bigger role in that," Catchings said of her outlook on 2017 and beyond. "I know what I don't want to do -- I don't want to coach. I love working with kids, but coaching doesn't really appeal to me.

"Broadcasting, maybe. I've talked about wanting to be a general manager and working in sports from a business standpoint. I read about this a lot. I like to see what other people have done. You read about the horror stories of athletes who finish playing and then lose all their money. But you also read the success stories."

Suffice it to say, if Catchings in her post-playing career is anything like she has been on the court, there will be no stopping her.

"Every program she has touched has been successful," said Chicago's Pokey Chatman, who will coach the Eastern Conference All-Stars. "I get goose bumps talking about her. That's how much respect I have.

"When I first saw her here, I said, 'Finally, I get to coach you and not have to coach against you.' Because she is a nightmare to face. She can play the 2, 3, 4 ... she's going to get the steal or rebound that kills you. And she will make everyone around her better."

Catchings is known as both a great player and great teammate, in part because she relates well to everyone -- veteran or rookie.

"I've always admired her from afar," said the Fever's Marissa Coleman, who is appearing in her first All-Star game. "When I got the opportunity to play in Indiana with her, I was really excited.

"You assume some things about people, but Catch really is what everybody thinks she is. She's a great teammate and a great basketball player. She approaches everything the same, whether it's a practice, shoot-around or a game."

During her career, Catchings has recovered from two of the most difficult injuries basketball players face: a torn ACL and Achilles' tendon. She transformed herself from more of a slasher as a scorer to having a successful face-up shot. She became a confident spokeswoman, for both the WNBA and women's sports in general. And she has always been open to helping other players reach their goals.

Minnesota's Maya Moore, the past season's WNBA MVP, recalls watching as an 8-year-old when Catchings and Tennessee won at the 1998 Final Four. The two faced off in the WNBA Finals in 2012, and they're teammates on the U.S. national team.

"Catch has been such a model player for anyone of any age," said Moore, who will start for the West All-Stars on Saturday. "I remember in high school, I felt connected to her because people said I played like her, as far as how hard I played on both ends. She's always been about playing basketball with a love you can see."

Catchings is still an effective player. She is averaging 12.8 points and 6.9 rebounds for the Fever, and her career numbers are 16.6 and 7.5. In her 11 playoff appearances with Indiana, her averages have been even a little better -- 16.9 and 9.1. But there's no way to fully measure her energy, which is a constant.

Seattle veteran guard Sue Bird, in her ninth All-Star game, is a year younger than Catchings. The two have played against each other since Bird was at UConn and Catchings at Tennessee, along with being U.S. teammates.

"It's definitely sentimental. This is my last All-Star. My playing career will be over next year, but hopefully the legacy I leave behind will keep going."

Tamika Catchings on life after hoops

What does Bird say is the hardest part of facing Catchings -- and the best part of playing alongside her?

"It's the same thing, either way -- it's that she never stops," Bird said. "She's a mismatch, no matter who you put on her. You can do a laundry list of what she can do on the court. But more than anything, above all, she *never* stops.

"I've played against her when the game should be over, and somehow she makes these incredible hustle plays to get her team back in it. And with USA Basketball, like anytime we do a rebounding drill or whatever, I'm like, 'Please, I hope Catch is on my team' because she's just going to make it happen."

The time will come, though, when Catchings will stop -- playing basketball, that is. She has put a date on it. She announced it. She is preparing for it.

"It's definitely sentimental. This is my last All-Star," Catchings said. "My playing career will be over next year, but hopefully the legacy I leave behind will keep going. And I'll keep going.

"I will say this: I think what I've been able to do as a player is still nothing compared to what I can do in a lot of other areas in the future. And I'm excited about that."

Toledo Blade July 23, 2015

Natasha Howard goes global to expand game

By Rachel Lenzi

Natasha Howard has to pause when she considers what is the best part about being a professional basketball player.

When she has an answer, she gives a definite response.

"I'm playing against the greatest basketball players in the world," Howard said.

In her second season with the WNBA's Indiana Fever, Howard has grown under the tutelage of teammate Tamika Catchings, and has faced Chicago Sky guard/forward Elena Delle Donne and Phoenix Mercury center Brittney Griner.

At the same time, Howard, a 6-foot-3 reserve forward and a 2010 Waite graduate, continues to face a challenge that every professional basketball player faces: preparing for and focusing on every game while juggling the routine of practices, reviewing scouting reports, and learning opposing personnel on a regular basis.

"My rookie season, it was about learning, developing, and learning the game, and that went so quick and so fast," said Howard, who has averaged 6.3 points and 3.1 rebounds in two seasons, including 4.5 points in 13 games this season. "Now, everything is more smooth. I have ups and downs, but that doesn't matter so much because I have great leaders and great teammates that help me. This year, I'm definitely better, but I'm still learning and picking up things, and I'm picking Tamika's brain. Still, everything's going smoothly."

Howard considers Catchings, a forward with the Fever, a 15-year WNBA veteran, and former league MVP, a mentor of sorts.

"Tamika has given me great advice," Howard said. "Stay focused, stay into it, play my game. She has always helped me stay focused."

Drafted in June of 2014 by the Fever, Howard completed her degree in social science from Florida State in December, following her first WNBA season. She went overseas to play professional basketball during the WNBA offseason, as it's become commonplace to do so in the sport, as many WNBA players pursue more playing time and a paycheck from overseas teams.

Howard, 23, admitted that when she chose to play overseas, she didn't know anybody. She didn't know a word of an unfamiliar language. It didn't stop her.

First, Howard went to Israel, where she joined former Toledo standout Naama Shafir with Elitzur Ramla, where she averaged 14.8 points and 7.9 rebounds. Then, she went to Turkey, where she helped Gelistirenler win the TKB2L championship.

Earlier this month, Howard was one of 12 American players selected to play in WKBL, a Korean women's basketball league.

"That helped me grow a lot, and helped me to experience other peoples' cultures and learning new things besides what we know in the U.S.," said Howard, who finished as Florida State's all-time leading rebounder (1,047), second in all-time scoring (1,811), and third in career blocks (186). "It felt really good to go overseas and see that people there respect Americans, and that they treat us with respect when we treat them with respect. I'd love to go back overseas."

Howard had six points and three rebounds coming off the bench for the Fever in Tuesday's 80-62 loss at San Antonio, Indiana's final game before the WNBA's All-Star break.

Instead of treating a week between games as a mini-vacation — some travel to a sunny spot in the Caribbean for few days, while others take time off to rest their bodies — Howard heads to Cincinnati to continue training for the remainder of the WNBA season and for her next international destination.

"I'm training with our development coach," Howard said. "I want to grow my game even more and help my team out."

FeverBasketball.com July 21, 2015

Marissa Coleman's First All-Star Season

By Daniel Massa

Indiana Fever forward Marissa Coleman has been named a reserve for Boost Mobile WNBA All-Star 2015 by the WNBA's 12 head coaches. The annual matchup featuring the Eastern Conference All-Stars against the Western Conference All-Stars will be nationally televised by ABC on Saturday, July 25 at 3:30 p.m. ET.

The league's coaches voted for six players from their own conference—two frontcourt, two backcourt, and one from either position—to round out the two rosters.

For Coleman, the second overall pick in the 2009 WNBA Draft by the Washington Mystics out of the University of Maryland—where she won a national championship in 2006—the honor is the culmination of several years of hard work with three different WNBA teams.

"It means more than I can probably express in words, honestly," said Coleman. "It's been such a bumpy road for me since I entered the league. Having such high expectations and not feeling like I was living up to them, all the internal struggles I had, to becoming an All-Star."

Coleman spent the first three years of her career with Washington, starting 28 games her third year after starting only once in her first two seasons. She averaged 8.6 points and 4.8 rebounds per game in that third season, showing consistent production as she got consistent playing time.

She was then traded to the Los Angeles Sparks in February of 2012, where she played for two seasons, making five combined starts in 68 games in an L.A. uniform. Her stats would suggest she never quite got comfortable in Los Angeles, as she averaged 3.1 points per game during the 2012 season while playing the fewest minutes per game (16.1) of her WNBA career

After a pretty similar 2013 campaign (4.6 points in 17.5 minutes per game), she signed with the Fever following that season, and 49 games (47 starts) into her Fever career has established herself as one of Indiana's most durable and versatile players on both ends of the floor.

Coleman: "I have to give so much credit to everyone within the Fever organization. My teammates, coaches, Kelly Krauskopf. Each person has helped me find my game again, helped me believe in myself again and find my confidence. Them believing in me and having the confidence in me has meant more than they know."

She had a particular thought on the influence of new head coach Stephanie White, "I have to especially thank Coach Steph—from day one, she's believed in me and expressed what type of potential I have. I can't stop smiling!"

Coleman has started all 15 games this season, leads the Fever with 13 points per game and is second on the team in minutes (26.8) behind point guard Briann January, the only other Fever player to start every game this season. She is also among the team's top five in several other statistical categories, including steals (2nd, 1.4), field goal percentage (3rd, .448), 3-point percentage (3rd, .396), rebounds (4th, 4.0) and assists (5th, 1.9). Her 3-point percentage is ninth in the league.

Having played in six different countries (Italy, Hungary, Spain, France, South Korea, and Turkey) during her overseas career, Coleman has gotten a wide breadth of experience. Her most recent overseas stint was the 2014-15 season with Edirne Spor in Turkey, where she averaged 16.7 points and 7.6 rebounds per game.

Still just 28 years old, Coleman has finally found individual and team consistency in the WNBA, and hopes this is the first of many All-Star appearances.

AP July 18, 2015

Fever-Sun WNBA Game Postponed Because of Airport Delays

By Doug Feinberg

Airport delays forced the postponement of Saturday night's WNBA game between the Indiana Fever and Connecticut Sun.

Indiana played in Washington on Friday night and was set to travel to Hartford, Connecticut, on Saturday morning. The Fever said the team's commercial flight was held on the tarmac for nearly two hours because of weather and mechanical problems before finally returning to the gate.

The Fever could not make it to Connecticut for the 7 p.m. EDT start, and the league agreed to the postponement. The WNBA and the teams are working on a makeup date.

"It was out of our control," Indiana Fever coach Stephanie White said by phone i Saturday. "The main priority is our players and their health. It would have been difficult to have them prepared and ready to play a game if we showed up right before tip after a long bus or train ride."

White said most of the players were sleeping and didn't realize they weren't in Connecticut until they were told to leave the plane. They had been on board more than two hours.

"It was a crazy travel day," Fever guard Briann January said. "You have a late game last night and for myself and my teammates it takes awhile to wind down and get your body calmed down again. We got up at 6 this morning to leave to head to airport. Everyone is exhausted. I was knocked out on the plane sitting there."

Indiana (8-7) lost to Washington 68-50 on Friday night. The Fever will now stay in Washington an extra day before flying out to San Antonio for Tuesday's game with the Stars.

"It's always nice when you can get a day or two of rest, but we have a bitter taste and it's nice to have a game the next day to try and work that out," White said. "It's six of one, half dozen of the other."

January laughed trying to recall if this had ever happened to her before.

"We were joking around about that, something that would happen in AAU ball, get on plane and go play," she said. "We're not as young as we used to be, and at this level you should be able to perform at your peak performance level."

With Saturday night's game postponed, Connecticut — 7-6 and losers of five straight — is taking the train to Washington for Sunday's game against the Mystics. Originally, the Sun were going to fly Sunday morning for that night's game.

The two teams may bump into each other Saturday night because they are staying at the same hotel in D.C.

"I'm sure we'll cross paths tonight and laugh about it," January said.

It's not the first time a WNBA game has been postponed. In 2008, Sacramento was supposed to play at Houston, but the game was postponed because of Hurricane Ike.

VigilantSports.com July 8, 2015

Fever puzzle coming together

By Scott Agness

The Indiana Fever needed a pick-me-up. They have had injuries, players out of the country, and new points of focus all contributing to them losing their first three games and four of five. They dropped to 3-6 before starting a win streak in Connecticut on the final day of June.

In the days leading up to that road game in Connecticut, leader and sure-thing Hall of Famer Tamika Catchings got creative. She's known for that, trying to find ways to inspire and motivate her teammates.

"They laugh at me because I'm always thinking of stuff," Catchings said with her typical off-court smile.

The team was still in search of its identity and what they could hang their hat on. So, on her way to the gym one day, she stopped off at a store bought a puzzle of 'Frozen,' the extremely popular Disney movie.

With the team together, talking about the great opportunity in front of them to be successful and how each player could contribute, Catchings handed out puzzle pieces.

"Alright, we're going to put this puzzle together," she told her teammates. "... And if everybody brings their pieces to the table ... if I hold my piece back and you guys do the puzzles, then it's not a finished product.

"It's just really focusing on everybody bringing their piece to the table. If you bring whatever you're really good at to the table, offensively and defensively, then we can make this puzzle — we can make it work. ... And we've been rolling since."

The Fever (6-6) made it three straight, their longest win streak of the season, during a matinee contest on Wednesday. The struggling Seattle Storm (3-10) were in town and were outplayed from the outset. (Poor Seattle, a West Coast team tipping at 9 a.m. PT. Unlucky scheduling.)

The Fever tallied 26 first-quarter points, never lost a quarter, and added to their momentum with a 88-65 win to get back to .500 for the first time in a year.

"I don't look at the standings or the records," said Catchings, who contributed 12 points, two assists, a rebound and a steal in just over 24 minutes. "I think, more so, just the confidence that we're able to build as a team. When we started off, we had a little low. Finally got our first when and it was like, 'Whew! Here he go,' and being able to build off of that."

And, the win came in front of 12,189 screaming fans — mostly campers — at Bankers Life Fieldhouse as the team held its annual kid's day. That's the 10th highest regular-season attendance figure in franchise history and the best since August, 2003.

The talk coming into the season, under the leadership of first-year head coach Stephanie White, was that the Fever would have a much different look on offense — looking to push the ball frequently. They did shoot it well, over 50 percent for the third straight game, but it was their energy and effort that was most impressive.

The Fever dictated things on the defensive end and scored 24 points off of 23 Storm turnovers. They pounded it in the paint, with a plus-24 advantage, and the bench accounted for 38 points.

"I can't speak enough about the contributions from our bench," said coach White. "We certainly knew that the way we wanted to play, we had to have depth and our bench came ready to play today and really just did a great job."

The Fever are now relativity healthy. (Somebody give trainer Todd Champlin a bonus!) Shavonte Zellous is still nursing a sore back and Maggie Lucas is bothered by a right hip injury, but Catchings, Erlana Larkins, and Jeanette Pohlen were all out on the court.

"I think what it has done is put pressure on players that may not have had that time, may not have had that pressure before," Catchings said of the lineup flux.

Lynetta Kizer has taken on a larger role with Larkins missing time — five games — because of a bruised right knee. She led all scorers with a season-high 17 points and six rebounds. Marissa Coleman reached double figures for the eighth time in 12 games with 15 points — including nine of the Fever's first 15.

"I think we're finally all getting comfortable with playing with each other, playing in the new system," Coleman offered. "We've had a lot of people in and out with injuries. It's been hard to get in a flow with each other and I think we're finally getting to that point."

2 of 2

Just as things are clicking and players are returning to the lineup, the Fever will be without WNBA Rookie of the Month, Natalie Achonwa, who will be in her native country of Canada as they host this year's Pan Am Games in Toronto, July 16-20.

"I think right now we're building our chemistry," said Zellous, who has been unavailable for the last seven games. "The few pieces that we have out, people coming back, I'll be back next week, but right now I think we're at a good point because we know what Steph wants. I think we're finding out about each other."

The puzzle is coming together for the Fever, who have two more games left of a four-game homestand. They host the San Antonio Silver Stars on Friday (7 p.m. ET), and then Tulsa on July 15th.

"With our versatility, with our quickness and our speed and our athleticism, we have great potential to be a lock-down defensive team," said White. "I think we really are just scratching the surface."

Indy Star July 6, 2015

A Fever coach saw Natalie Achonwa's promise in her pain

By Blake Schuster

During one of the worst moments in Natalie Achonwa's life, her future coach looked at her and saw promise.

This was back in 2014. Back when Achonwa led an undefeated Notre Dame women's basketball team deep into the NCAA Tournament. This was when the 36-0 Fighting Irish met star forward Brittney Griner and the Baylor Lady Bears in the Elite Eight in South Bend. This was late in the second half when Achonwa rolled off a ball screen, caught a pass and went to her left for a layup at the rim.

It was a simple play she'd practiced dozens of times that week. But when Achonwa landed on the court her left knee crumbled, the anterior cruciate ligament ripping apart.

"My knee just wasn't there," Achonwa says. "I didn't land on anybody. It was just really meant to be. There was nothing fancy about it."

Achonwa's pragmatism was just as present in the moments after her injury. Her teammates encouraged her to get off the floor. Calmly, Achonwa instructed them to instead get their trainer. She had pushed the Irish to this point. For any of Achonwa's teammates to see her act defeated just five minutes away from the Final Four could put the season to waste. In the first 35 minutes of the Elite Eight game, Achonwa had notched 19 points and 15 rebounds. For the final five she would serve as Notre Dame's biggest cheerleader. This much she understood as she lay underneath the basket, her collegiate career concluding in disaster, her pro prospects a toss-up and a hellacious rehabilitation ahead.

Maybe it was the culmination of so much hitting her at once, but when Achonwa was finally lifted up, she shook off her help and rather then walking straight to the locker room, took a few steps back onto the court to address her team.

"Win this (expletive)!" Achonwa shouted. "This is my court!"

Down the sideline, then-Indiana Fever assistant coach Stephanie White was announcing the game for ESPN. All season she'd been watching Achonwa, studying her and wondering what type of intangibles she possessed that could make her stand out in the WNBA.

The freak injury only a few weeks before the WNBA draft presented the answer.

"In the adverse situation," White says, "She showed her true character."

The Fever took Achonwa with the ninth overall pick in the draft.

**

The first-year head coach looks at her rookie as the Fever's next franchise player.

Achonwa is leading all WNBA rookies in scoring with 9.8 points per game and has oddly brought a veteran presence to the new, fast-paced system White has installed — akin to the type of offense Notre Dame runs. This from someone who is continuing to rehab her knee barely a year removed from tearing her ACL.

"She's surprised me with how much she's been able to go this year already," White says. "I didn't know if we were going to have her for 10 minutes a game, 15 minutes a game. I had no idea. She's still fighting off injury. I can't imagine what she's going to be like when she's 100 percent."

It's why White's not shy about calling Achonwa the future of the team.

Others around the organization think it's too soon to say such a thing. They wonder if it could be detrimental to Achonwa's development. Sure, she was a consensus top pick before her injury, but is it good to put that kind of pressure on such a young player?

Even Achonwa pays little heed to the expectations these days. Still, it's hard to shake completely. Especially when the path from major injury to WNBA stardom was constructed in Indianapolis in 2001.

Back then the Fever risked the third overall draft pick on a forward from the University of Tennessee who had just blown out her knee: Tamika Catchings.

It happened to Catchings on Jan. 15, 2001, in a Martin Luther King Jr. Day game against Mississippi State.

With fewer than three minutes to play, Catchings led a fast break up the right side of the court, weaved in and out of defenders and came to a jump stop underneath the rim for a layup. Her knee popped, the ACL severed. Season over. College career over.

"It's one of those things, you know?" Catchings said.

After a while, all of the stories start to sound the same, remarkable only in how mundane they've become. Women athletes are eight times more likely to tear their the anterior cruciate ligament than male athletes, according to a 2007 study. And once it happens it dominates your memory.

Achonwa says the Elite Eight match against Baylor is the only game she remembers vividly from her college career. Catchings can recall the Mississippi State game perfectly nearly a decade and a half later.

Like Achonwa, Catchings missed her entire first season with the Fever while rehabbing. The first time she got close to making a comeback was right after she was cleared to run. Catchings wanted to be around the team and decided to fly with them for the first time to Houston for a game against the now defunct Comets. While on the trip, Catchings hurt her knee again, requiring her to fly back to Indiana for a second surgery on her meniscus.

The blueprint used to take an injured college great and turn them into professional phenom is far from complicated. This what Catchings realized as her time in the WNBA began. She didn't need to learn new skills or reteach herself the game. Mostly, Catchings just had to refocus her mind.

"Being a star player, we put in so much work," Catchings says. "It's kind of the same thing. It's just a different way of putting work in than before. You're in a whole new situation because you're at the mercy of your body."

It's advice Catchings passes along to other injured players — especially younger ones. So when she encountered Natalie Achonwa before the 2014 draft, Catchings pulled her aside for a quick moment, likely helping out a future front court rival.

A few days later they became teammates.

**

The reality was the 2015 draft class didn't look too promising.

That's what prompted Fever General Manager Kelly Krauskopf to send guard Erin Phillips and a second-round pick to Phoenix for forward Lynetta Kizer and the ninth overall pick in 2014 draft back in March 2014. Indiana was looking to get younger, stronger and faster. Waiting another year wouldn't help the team do so.

Achonwa was high on the Fever's draft board before her injury. She stayed there after. Krauskopf wanted a power forward to help anchor the team and one with bum knees could still apply.

"We were bringing in young players we think we can build around," Krauskopf said.

The Fever filled that role with the fifth overall pick in the draft: Natasha Howard, their first pick of the day.

And then they waited.

At the draft in Bristol, Conn., Achonwa waited, too, wearing a bright red dress, her hair down and a black, clunky brace around her knee like a wart.

When the Fever grabbed her with the ninth overall pick — surprising Indiana with the fact that she was still on the board, and Achonwa that the team still wanted her — the newest member of the WNBA ripped off her brace, stashed it under her table and walked up to meet league president Laurel J. Richie.

Her injury would rob her of an entire season in the league. Her knee would not taint the moment she was permitted to enter it.

When the Fever selected an injured Catchings third overall in 2001, many around the league questioned the young franchise. When Indiana nabbed Achonwa in 2014 hardly anyone blinked.

"It worked out well with Tamika," Krauskopf said. "I thought the odds and concern were lower with Natalie."

To Achonwa, the gesture didn't seem so much a careful calculation as an act of good faith. A gamble she was dead-set on paying off.

The Fever wanted to video chat with Achonwa after they selected her. When Krauskopf, Stephanie White and then-coach Lin Dunn appeared on the screen, Achonwa expressed her appreciation and made a promise that she repeats to herself daily:

"It will all be worth it."

This is why Catchings' blueprint for a comeback is so crucial, one of those things you nod along to as it's being said but you don't pay attention to the meaning behind the words.

Achonwa began rehabbing and going through two-a-days with the Fever in February 2015. The excitement that powered her early on — joining a WNBA team, working out with a professional staff — dwindled as it became routine. After a month of the same workouts, things just didn't seem as shiny as they once had.

At the end of March, Achonwa began arriving at Bankers Life Fieldhouse at 6:30 in the morning to train, the season still two months away. It was as boring as the rest of her days until she walked in one day to see someone else working out, too: Tamika Catchings, entering her 13th season, training as if it were her first.

"That gave me that second flow of excitement," Achonwa says. "I got to see Tamika here every morning. It was reassuring. It's motivating."

By the time the season started, Achonwa was ready to take on a starting role. Maybe it's because no one expected it of her — least of all her opponents — but easy baskets just kept finding the forward. The ball would move around the perimeter until it reached an unguarded Achonwa below the rim. Yet once teams started to pay attention to her they still couldn't stop her. The footwork that made Achonwa a coveted college prospect was even faster now — and her knee wasn't even completely healed.

In her first four weeks in the league, Achonwa averaged 10.2 points, 4.6 rebounds and 21 minutes per game. She was named Rookie of the Month for June.

"She reminds me of Catch because of her maturity," Stephanie White says. "Catch came in mature beyond her years and not just on the basketball court. Natalie has that maturity standpoint."

Which is why the comparisons to what Catchings has done for the franchise don't stop coming, and why they make others nervous.

This is Tamika Catchings' team. No one is arguing that. On the court, she is everything a basketball player aspires to. Off the court she has endeared herself to Indianapolis the way few others have. She hosts clinics and camps and has given back through her Catch The Stars foundation, and has done all of it for more than a decade.

Natalie Achonwa has just arrived.

But Catchings is retiring after the 2016 season. Inevitably, someone will take her place. It may well be Achonwa.

Not that she is even considering it at the moment. Achonwa is way more concerned with winning Rookie of the Year. But there are others doing the thinking.

"When you think about a franchise player in every sense of the word, she is very similar to Tamika," White says.

Krauskopf agrees. "She has all the makings of being a core player, a franchise-type player. What we're seeing is what we knew."

"I'm kind of to that point where it's been what I've been talking about for a while," Catchings admits. "Who's going to be the next one to step into this role? We need that. We need a player like her that people already know who she is here."

Of course, there's always a "But." Catchings has gone through this before. This process of waiting for the next anointed one, of watching some kid enjoy a fabulous rookie season only to see the level of play drop off.

So Catchings and Krauskopf and White don't talk to Achonwa about this. None of them want her to play with that kind of pressure.

Instead they all look at the rookie and wonder. Is this going to be our next franchise player?

"It's too early to talk about now," Catchings says. "You never base things off the first year. You come in as a rookie and the energy is high and everything is going. You have a great year but then it's the next year, and the next year, and the next year."

And then the wonder creeps in again.

"She has it in her," Catchings says.

DavidElfinOnSports.com July 1, 2015

Ex-Terp Coleman Left Home To Rediscover Her Game

By David Elfin

A decade after she graduated from St. John's, Marissa Coleman's name is still spoken with reverence at the Northwest Washington high school where she was an All-American girls' basketball player.

Coleman started as a freshman on Maryland's 2006 national champions and became the first player in ACC history with 2,000 points, 1,000 rebounds, 400 assists, 200 steals and 100 blocked shots. Minutes before her final regular season home game in College Park, Coleman's jersey was retired and hoisted to the Comcast Center rafters.

And the Mystics thought so highly of the 6-foot-1 forward that they selected her second overall in the 2009 WNBA draft, allowing Coleman to continue her career at home.

However, Coleman started just one game during her first two seasons and averaged only 8.6 and 4.8 rebounds in her third as Washington crashed from playoff qualifier to 6-28 disaster. Traded to Los Angeles in 2012, Coleman remained out of sorts as a backup to MVP Candace Parker. She began to recover her form after signing with Indiana last season, but this year, she leads the Fever in minutes and is its second-leading scorer while ranking among the WNBA's leaders in points and three-point shooting.

"Since coming here, I've had the opportunity to get back to how I played in school, being aggressive, being a scorer," Coleman said ahead of the Mystics' visit to Indianapolis tomorrow. "It wasn't that hard for me to leave Washington even though I had just bought a house in Mitchelville the year before. I missed my family, but basketball-wise, I needed a change. It has worked out for the best. During my time in D.C., I don't think that I was really able to improve my game. A lot of times I was just standing in the corner to shoot threes. That had never really been my game. As the years went on, my confidence wasn't where it needed to be."

Fever coach Stephanie White said that there has been a marked change in Coleman's game and her demeanor this season.

"When Marissa came to Indiana, she had a tremendous opportunity to grow her game, to really get back to the way she played in college," White said. "She wasn't going to be put in a limited role. It was all on Marissa to take advantage of that opportunity and she's done it in every way. I've seen more confidence. I've seen more aggressiveness. I've seen more energy. She's been more vocal. She took last year to learn the system and [decide] what she wanted to be about at this level. She worked on everything we asked her to work on over the winter and she came back so different. She looks like she loves the game again. She has taken her game to another level. She worked on her ball handling. She's always been a really good three-point shooter, but now she's able to play inside and out, to post up, to play much better off the dribble. And she's a much better defender than she was last year. She's a leader on this team."

Which Coleman was at Maryland where she made lifelong friendships with such fellow WNBA veterans as Kristi Toliver, her teammate with the Sparks, and Crystal Langhorne, her teammate with the Mystics.

"We'll all be forever grateful for our time at Maryland," said Coleman, who earned a communications degree and plans to begin a Master's this fall. "Our friendships will be forever. We still talk to each other a couple of times a week. When I'm home before I go overseas [she has played in France, Spain, Italy, Hungary, South Korea and Turkey] or when I come back, I always make a point of going back to Maryland and talking to the players. We take pride in what we accomplished. We don't want to be Maryland's only championship team. We want to make sure that the players who follow us realize what the responsibility they inherited."

At 28, Coleman is also looking to take more responsibility off the court. She has teamed with the father of ex-Terps teammate Emery Wallace to buy a gourmet pizza franchise, the Mellow Mushroom, that's set to open in the Wallaces' hometown, Roanoke, Va., in February.

"Maryland will always be home although I only live there two months a year right now," Coleman said. "I'm thankful every day that I can wake up and can play this game that I love. I never take it for granted. I have friends who sit at desks all day hating their jobs or being forced to do something that they don't want to do. I get paid to play basketball."

FeverBasketball.com June 23, 2015

Confident Coleman Enjoys Strong Start With 2015 Fever

By Tom Rietmann

INDIANAPOLIS – Marissa Coleman began the 2015 WNBA season with a self-initiated challenge. Make the All-Star team, she told herself.

Eight games into the season, Coleman is pushing toward her goal.

She leads the Indiana Fever's fast-paced offense in field goals, scoring and minutes played. Coleman ranks 12th in the league in 3-point percentage (36.7) and 14th in points per game (13.6).

The 6-foot-1 forward embraced her aspirations and is performing with unmistakable confidence.

"From Day One, she's been totally different," Fever Coach Stephanie White said. "She's been more vocal, more confident, more empowered. She's more mature. She's becoming a leader. She believes in herself and her talent level."

Coleman, 28, has been a consistent bright spot in her second year with the Fever (3-5).

The University of Maryland product is turning in performances that many, including herself, envisioned when Washington made her the No. 2 overall selection in the 2009 WNBA draft. At Maryland, she became the first player in Atlantic Coast Conference history to record 2,000 points, 1,000 rebounds, 400 assists, 200 steals and 100 blocked shots.

However, during her first five WNBA seasons in Washington and Los Angeles, Coleman and her teams struggled to mesh. Some viewed her mainly as a spot-up shooter. Some, she said, "didn't really think you could do certain things and were putting you in this box."

Coleman craved something better. She wanted to play like she did in college – in full attack mode.

Coleman showed signs of her old self last year with the Fever, averaging a career-high 8.9 points, including 20 in a victory over Washington. Then she played in Turkey this past winter, averaging 16.7 points and 7.6 rebounds while taking additional positive strides as a ball-handler.

When she returned to Indiana in mid-May, noting the Fever's shifting offensive approach and her own growing self-image, she pictured what could become a breakout year.

"I feel like I'm on my way to that," Coleman said this week. "I'm excited. I'm feeling really good. It's easy to think this is going to be that season for me when I'm surrounded by people who, I know, have confidence in me. That goes a long way.

"A lot of the things that I'm getting back to doing now are things that I've been good at all my life."

She also continues to perform with a resilience that has enabled her to play in every one of her teams' regular-season games over the last five-plus WNBA seasons. For women like Coleman, who play year-around basketball here and overseas, that's uncommon reliability.

"Any coach, in any sport at any level, likes the tough players," Coleman said. "So, yeah, I've always prided myself on being one of the tougher players on whatever team I'm on."

With her aspirations of making the Eastern Conference All-Star team in mind, Coleman also is playing fearlessly within the Fever's free-flowing scheme. She goes into every game with an unequivocal zeal. She thoroughly enjoys her teammates.

"I always feel super blessed and lucky to be able to play this game," Coleman said. "But some of the fun was gone (before the Indiana move). It's not as fun when you know you can give so much more and you're not allowed to do that. This is definitely the most fun I've had playing in the WNBA, hands down."

More fun, increased confidence, elevated production – it's all part of Coleman's impressive start this year.

Indy Star June 19, 2015

Fever to extend partnership with Finish Line

By Blake Schuster

The Indiana Fever will announce an extension with marquee sponsor Finish Line before Saturday's home game against the Washington Mystics.

The terms of the deal have not been disclosed.

An agreement between the athletic retailer and Indiana's WNBA team was originally reached in October 2012 and went into effect for the 2013 season. At the time, Fever chief operating officer and general manager Kelly Krauskopf called the deal "one of the landmark moments in our franchise history" in an NBA press release.

As part of the 2012 agreement, the Finish Line logo was placed on all Fever jerseys and the company received in-game advertising as well as web links on FeverBasketball.com and BankersLifeFieldhouse.com

The announcement will be made by Fever coach Stephanie White, Krauskopf and Finish Line chairman and chief executive officer Glenn Lyon.

During Saturday's 7:00 p.m. game the Fever will also help announce the logo for the 2016 NCAA Women's Final Four taking place at Bankers Life Fieldhouse next April.

Indy Star June 15, 2015

Lauren Hill's mom: 'We didn't set out to raise a superhero'

By Blake Schuster

Before tipoff at Bankers Life Fieldhouse on Sunday, the family of Lauren Hill walked out to center court as a video tribute played on the jumbotron above.

The recording rattled off words that have come to define Lauren — the 19-year-old basketball player from Greendale who passed away from brain cancer in April.

The Fieldhouse crowd looked on as Fever coach Stephanie White recalled Lauren's impact on her, noting that Hill's strength and courage showed her how to see the bigger picture. The family then took a Fever jersey with Lauren's name and number "22" on it and placed it on Indiana's bench for their game against the Sky. They were finally let off the court after receiving long hugs from every Fever player who could get near them.

All of it occurred with a standing ovation as the backdrop. So it's easy to understand the thoughts that occupied members of the Hill family.

"We didn't set out to raise a superhero or anything," Lisa Hill, Lauren's mother, said. "We were just normal parents."

The Fever helped prove otherwise. For every layup scored by either team on Sunday the Fever donated \$300 to The Cure Starts Now Foundation in honor of Lauren. At the conclusion of Indiana's 98-72 loss, the Fever and Sky combined for 32 layups, good for \$9,600.

Throughout the arena scoreboards were lit up with Lauren's name and fans held up signs that read, "Lauren's Fight for a cure lives on." If nothing else, that was the message the Hill family came out to Indianapolis to send.

Lauren had dedicated the last bit of her life to raising cancer awareness. By the time she passed away she had become one of the disease's most recognizable faces.

"She left us this mission and we're now her voice." Lisa said. "Lauren would be so honored."

Just how widespread Lauren's voice became is still hard to fathom for Lisa, her husband Brent and their children, 14-year-old Erin and 17-year-old Nathan. Lisa said she doesn't think she'll ever be able to comprehend how many people Lauren touched with her story. Especially at events like Sunday's it still amazes the Hill's how often someone approaches them about their daughter.

"All the positive feedback from folks is very important and it means a lot," Brent said." It just solidifies the fact of how she touched people."

After the game, Lauren's fight with cancer was brought up again by White when discussing her team's performance against the Sky. White was upset that her team was feeling sorry for itself after getting off to a bad start and having to play without forwards Tamika Catchings (suspended) and Natasha Howard (left hand injury) as well as guard Shavonte Zellous (lower back injury).

White wanted her team to understand that no one in that locker room had a fair reason to complain — especially on Sunday.

"This is not real adversity," White said. "What Lauren Hill's family went through is real adversity. We've got to put in perspective: We play a game we love, we have a couple of teammates that go down, but it's a basketball game for God sakes. This is what we do. This is our job. We have to be ready to play day in and day out. We have to maintain perspective when we talk about handling adversity."

FeverBasketball.com June 11, 2015

Fever Assistant Goestenkors Headed for Hall of Fame

By Tom Rietmann

INDIANAPOLIS – Gail Goestenkors vividly remembers the turning point in her coaching career.

It was the 1999 NCAA regional final in Greensboro, North Carolina. Goestenkors' Duke Blue Devils met the University of Tennessee, which began the '99 tournament with hopes of winning a fourth consecutive national championship.

Duke made sure that didn't happen.

And the Blue Devils began a march of success under Goestenkors that impacts the program to this day.

"That was a big program-changer for us," Goestenkors, now an assistant coach with the Indiana Fever, said about Duke's 69-63 victory over Tennessee. "It was really one of those David-versus-Goliath situations. I think that kind of put us on the map where people started to take notice of who Duke was."

Folks noticed Duke, and they noticed Goestenkors. That particular Blue Devils team went on to play in the 1999 national title game, losing to Purdue. Goestenkors went on to build a 396-99 record with four Final Four appearances in 15 years at Duke and then a 102-64 mark in five years at Texas.

Goestenkors, 52, will be inducted into the Women's Basketball Hall of Fame on Saturday night in Knoxville, Tennessee.

Stephanie White, the Fever's head coach, views it as a much-deserved honor for her assistant. Ironically, it was White's performance as a player that pushed Purdue to its national final victory over Duke in 1999. And current Fever star Tamika Catchings was a standout on the Tennessee squad that Duke upset one week earlier.

What Goestenkors did at Duke, constructing a perennial national contender out of a women's program with little tradition, is Hall of Fame stuff, White said.

"It's really a testament not only to her ability to recruit great players but also to her ability to ... develop players individually and collectively. She's got a different energy and poise and toughness about her."

Saturday night, Goestenkors plans to remember her parents first in her induction speech.

"They were my first coaches as far as teaching me how to set goals and the work ethic it takes to attain your goals," Goestenkors said.

Goestenkors played collegiately at Saginaw Valley State University in Michigan. She walked on to the program and helped her team to a 114-13 record over four years. She scored 1,158 points and recorded 469 assists.

Marsha Reall, who was Saginaw Valley State's coach, will present her former player for Saturday night's induction.

"She gave me my start as a walk-on," Goestenkors said about Reall. "I owe a great deal to her. She saw something in me and nurtured my passion for the game."

Goestenkors found out last July that she would be a member of this year's Hall of Fame class. In another bit of irony, she learned of the honor on the same day she resigned as an assistant with the Los Angeles Sparks. Goestenkors resigned out of loyalty to Carol Ross, who had been fired as the Sparks head coach.

"It shows the ups and downs of the game of basketball and really sports in general," Goestenkors said. "(When the Hall of Fame called) I was like, 'Are you sure?' I was a little bit in disbelief."

Goestenkors paused, thought about her coaching career for a moment and smiled.

"I feel very fortunate, feel very blessed throughout my career for all the people I've met and the experiences I've had," she said.



2015 INDIANA FEVER

Seated, L to R: Layshia Clarendon, Video Coordinator Lindsay Davis, Equipment Manager Drew Stanich, Player Development Coach Carlos Knox, Head Coach Stephanie White, Assistant Coach Gary Kloppenburg, Assistant Coach Gail Goestenkors, Trainer Todd Champlin, Strength Coach/Performance Specialist Josh Jones, Briann January.

Standing, L to R: Maggie Lucas, Marissa Coleman, Tamika Catchings, Natasha Howard, Natalie Achonwa, Lynetta Kizer, Erlana Larkins, Shavonte Zellous, Shenise Johnson, Jeanette Pohlen.