

## **TABLE OF CONTENTS**

2014 Schedule	4
Seattle Storm Front Office	7
2014 Key Dates, KeyArena & Ticket Info	8
WNBA Cares	
Force 10 Hoops LLC	
2014 Storm Roster	
2013 In Review	
WNBA Info	
Team History	
WNBA Opponents	
Media Info	

## **2014 SEATTLE STORM ROSTER**

NUM	PLAYER	POS	HT	WT	DOB	FROM	YRS
10	Sue Bird	G	5-9	150	10/16/1980	Connecticut	12
32	Alysha Clark	F	5-10	167	7/07/1987	Middle Tennessee State	2
2	Temeka Johnson	G	5-3	142	9/06/1982	Louisiana State	9
1	Crystal Langhorne	F	6-2	185	10/27/86	Maryland	6
11	Jasmine Lister	G	5-4	135	5/12/92	Vanderbilt	R
20	Camille Little	F	6-2	180	1/18/1985	North Carolina	7
6	Jenna O'Hea	G	6-1	174	6/6/1987	Australia	3
13	Michelle Plouffe	F	6-4	175	9/15/1992	Utah	R
45	Noelle Quinn	G	6-0	175	1/03/1985	UCLA	7
8	Angel Robinson	F	6-5	193	4/20/1987	Georgia	R
40	Shekinna Stricklen	F-G	6-2	178	7/30/1990	Tennessee	2
30	Tanisha Wright	G	5-11	165	11/29/1983	Penn State	9

Head Coach: Brian Agler (7th Season, Wittenberg '80) Associate Head Coach: Jenny Boucek (4th Season, Virgina '96) Assistant Coach: Shaquala Williams (1st Season, Oregon '02) Manager of Basketball Operations: Preston Fawcett (1st Season, Arizona '13) Athletic Trainer: Tom Spencer (7th Season, Western Washington '90) Sports Performance Coach: Susan Borchardt (2nd Season, Stanford '05)

## **SEATTLE STORM QUICK FACTS**

Main Phone Number	
Ticket Office Number	
Fax Number	
Website	StormBasketball.com
2013 Record	
All-Time WNBA Record	
Arena	KeyArena
Capacity	
Conference	Western
Visiting Team Hotel	Sheraton, Downtown Seattle
Phone	
Ticket Prices*	\$59, \$49, \$34, \$28, \$19
Local Television	
*Prices subject to change	,

## **2014 Seattle Storm Spotters**



SUE BIRD #10



ALYSHA CLARK #32



TEMEKA JOHNSON CRYSTAL LANGHORNE #2



#1



Jasmine Lister #11



CAMILLE LITTLE #20



JENNA O'HEA #4



MICHELLE PLOUFFE #13



**NOELLE QUINN** #45



ANGEL ROBINSON #8

**BRIAN AGLER** 

HEAD COACH



KAREN BRYANT PRESIDENT & CEO

**PRONUNCIATIONS:** 

Temeka Johnson (Tuh-ME-kah) Shekinna Stricklen (Sha-KEY-nah) Jenny Boucek (Boo-Seck) Michelle Plouffe (PLOOF)



SHEKINNA STRICKLEN #40



JENNY BOUCEK ASSOCIATE HEAD COACH



SUSAN BORCHARDT SPORTS PERFORMANCE



TANISHA WRIGHT #30



SHAQUALA WILLIAMS ASSISTANT COACH



PRESTON FAWCETT **BASKETBALL OPERATIONS** 



TOM SPENCER ATHLETIC TRAINER



**KAYCE KIRIHARA** EQUIPMENT/VIDEO

## **2014 SCHEDULE**

### DATE

PRESE

Sunday,

#### REGUL

Friday, N Saturday Friday, N Saturday Tuesday, Friday, N

Sunday, Tuesday, Friday, J Tuesday, Wednes Friday, J Sunday, Thursday Sunday, Tuesday, Friday, J Sunday,

Thursday Saturday Wednes Friday, Ju Sunday, Tuesday, Tuesday, Thursday Saturday Tuesday, Thursday

Sunday, Thursday Sunday, Friday, August 15 Sunday, August 17

OPPONENT	OP	PO	NE	NT	
----------	----	----	----	----	--

	OPPONENT	TIME	TV
EASON			
, May 11	LOS ANGELES	1:00 p.m.	
LAR SEASON:			
May 16	LOS ANGELES	7:00 p.m.	Live Well
ay, May 17	at Phoenix	7:00 p.m.	
May 23	at Connecticut	4:00 p.m.	
ay, May 24	at Washington	4:00 p.m.	
y, May 27	at New York	4:00 p.m.	
May 30	at Atlanta	4:30 p.m.	
, June 1	TULSA	6:00 p.m.	KONG
y, June 3	at Phoenix	7:00 p.m.	
June 6	MINNESOTA	7:00 p.m.	Live Well
y, June 10	at Chicago	5:00 p.m.	
sday, June 11	at Indiana	4:00 p.m.	
June 13	at San Antonio	5:00 p.m.	
, June 15	at Tulsa	1:30 p.m.	
ay, June 19	SAN ANTONIO	7:00 p.m.	Live Well
, June 22	WASHINGTON	6:00 p.m.	KONG
y, June 24	at Los Angeles	12:30 p.m.	
June 27	MINNESOTA	7:00 p.m.	Live Well
, June 29	at Minnesota	4:00 p.m.	
ay, July 3	LOS ANGELES	7:00 p.m.	Live Well
ay, July 5	CHICAGO	7:00 p.m.	KONG
sday, July 9	at Phoenix	12:30 p.m.	
July 11	at San Antonio	5:00 p.m.	
, July 13	at Minnesota	12:00 p.m.	ESPN2
y, July 15	CONNECTICUT	12:00 p.m.	Live Well
y, July 22	PHOENIX	7:00 p.m.	ESPN2
ay, July 24	NEW YORK	7:00 p.m.	Live Well
ay, July 26	LOS ANGELES	1:00 p.m.	KONG
y, July 29	at Tulsa	5:00 p.m.	
ay, July 31	INDIANA	7:00 p.m.	Live Well
v, August 3	SAN ANTONIO	6:00 p.m.	KONG
ay, August 7	ATLANTA	7:00 p.m.	Live Well
, August 10	TULSA	6:00 p.m.	KONG
August 15	at Los Angeles	7:30 p.m.	
A		0.00	KONO

All Times Pacific.

All Non-ESPN Games Streamed Live on WNBA Live Access.

PHOENIX



6:00 p.m.

KONG

## **2014 MEDIA GUIDELINES**

### **CREDENTIALS**

Credentials must be visible at all times. All media with access to restricted areas will be required to produce photo ID and all bags with equipment are subject to inspection.

Seating at KeyArena's press table is restricted to accredited working media representatives. Non-working media will be seated in reserved seat areas when seats are available.

Single-game credentials must be requested no later than noon the day before the game and by Friday at noon for Sunday games. You may request credentials by writing on your company's letterhead and scanning or mailing it to the Seattle Storm Public Relations Department. Credentials are good for admittance to KeyArena through the credential entrance only, home and visiting locker rooms and the KeyArena Media Room.

Pre-arranged credentials may be picked up before the game at the media entrance. The media entrance opens two hours prior to tipoff.

#### MEDIA MEMBERS HOLDING SEATTLE STORM SEASON CREDENTIALS MUST NOTIFY THE STORM'S PUBLIC RELA-TIONS DEPARTMENT IF PLANNING TO COMVER A GAME IN ORDER TO RESERVE SEATING.

#### **AUTOGRAPHS**

Seeking autographs or souvenir items from players or coaches is STRICTLY PROHIBITED and subject to forfeiture of credential.

#### **MEDIA ENTRANCE**

The media entrance is located at the bottom of the ramp in the South Parking Lot of KeyArena. Only media members who hold Seattle Storm or WNBA media credentials will be admitted through this entrance.

#### **SEATTLE STORM MEDIA ROOM**

The Seattle Storm Media Room is located on the lower west concourse outside Aisle 15 of KeyArena. The Storm Public Relations Department must limit media room usage to members of the media only when valid Storm or WNBA media credentials are presented. It is impossible to accommodate family members, friends, guests or others.

#### THE PROFESSIONAL INTENT OF THE ROOM IS TO PROVIDE A MEETING AND WORK PLACE FOR THE MEDIA AND GAME PERSONNEL. ANY ABUSE OF THE MEDIA ROOM AND/OR MEDIA PRIVILEGES WILL CAUSE FORFEITURE OF CREDENTIALS.

#### WIRELESS INTERNET

Wireless internet is available in the media room and the lower bowl. Hardlines are also provided and are encouraged when working in the lower bowl. Please contact a member of the Storm Public Relations Department to gain access.

#### **PRESS ROW**

Your cooperation is asked in maintaining a working atmosphere at press row. No cheering or personal photos will be tolerated and may result in forfeiture of credential.

## CONTINUED 2014 MEDIA GUIDELINES

### **LOCKER ROOMS**

Both the Storm and the visitors' locker rooms will be open to the media for 30 minutes, beginning 90 minutes before tipoff and ending 60 minutes before tipoff.

Both locker rooms will be open for 30 minutes following the game. Cell phone usage by credentialed media is prohibited inside locker rooms.

### **PHOTOGRAPHY GUIDELINES**

Only those photographers on assignment will be allowed space on the floor and photo credentials must be visible at all times.

Photographers are allowed only within the designated photographers' area at each end of the court.

All photographers and camera operators must stay at least four feet behind the baseline at all times.

Photographers must remain seated and stationary at all times, except during quarter breaks and halftime.

Photographers are not allowed on the court at any time during the game.

No food or drink is allowed on the playing floor.

Photographers cannot photograph from vomitories or the escape lanes on either side of both baskets.

When placing tape on the court, photographers must receive authorization from a member of the Storm Public Relations Department.

### PHOTOGRAPHY IN THE LOCKER ROOM

No still photography is permitted in either team's locker room at any time.

### **TV CREWS**

Credential requests must be received by noon the day of the game. News crews are restricted to crowd interviews on KeyArena's main concourse only. Interviews are not allowed in the vomitories on any level of KeyArena. News crews are not allowed on the Suite Level of KeyArena unless accompanyed by a member of the Storm Public Relations Department. In order to enter a Suite, each news crew must have permission from the individual Suite holder to enter their respective Suite. Once permission is granted, the news crews must inform a member of the Storm Public Relations Department.

During game action, news crews myst shoot crowd reaction from designated areas. Check with the Storm Public Relations Department for locations. No interviews will be allowed within the seating bowl once game action begins.

### **INTERNATIONAL MEDIA**

All international media (affiliations distributed outside of the U.S.) requests are handled by the NBA International PR Department. Any international media member interested in covering a Seattle Storm regular season game must first submit a request in writing to the WNBA/NBA. Please do not contact the Storm individually.

All credential requests must be received at least three business days prior to the first games requested. Photo identification will be required when picking up confirmed credentials at the Storm Media Entrance. Requests may be FAXED to the attention of:

NBA International

FAX: (212) 407-8044

Additional information on international media policies may be obtained by contacting the NBA International PR Department at (212) 407-8000.

# **SEATTLE STORM FRONT OFFICE**

3421 Thorndyke Ave W . Seattle, WA 98119 Tel: 206.217.WNBA • Fax: 206.281.5817 • www.StormBasketball.com • @SeattleStorm

#### **ADMINISTRATION**

Chairperson, For	ce 10 Hoops	Dawn Trudeau
President & CEC	)	Karen Bryant
Vice President, H	luman Resources & Finance	Tricia McLean
Associate, Acco	unting & Human Resources	Meg Lobasso
<b>PUBLIC &amp; CON</b>	IMUNITY RELATIONS	

#### Senior Coordinator, Public Relations...... Kimberly Veale Assistant, Digital Communications .....Jourdan Rodrigue Web Producer ...... Jared Shurtliff

### **MARKETING & EVENTS**

Vice President, Marketing	Shannon Burley
Director, Research and Direct Marketing	
Senior Manager, Marketing	Kenny Dow
Senior Manager, Fan Development	Navreet Gill
Manager, Marketing and Promotions	
Marketing Assistant & Stage Manager	
Graphic Designer	

### **MARKETING PARTNERSHIPS**

Vice President, Marketing Partnerships	Brett Bibby
Manager, Marketing Partnerships	Shanon Johnson
Account Executive, Marketing Partnerships	Zach Katz-Springer

### **MERCHANDISE**

Senior Manager, Merchandise Operations	Heather Saldivar

### **TICKET SALES & SERVICE**

Vice President, Ticket Sales & Service	Kyle Waters
Account Executive, Season Ticket Sales	Lee Harris
Account Executive, Season Ticket Sales	Rebekah Hull
Account Executive, Season Ticket Sales	Meridian Mayer
Account Executive, Group Sales	Lorraine Chan
Account Executive, Group Sales	Shauna Charles
Account Executive, Group Sales	Johnny Mendez
Ticket Sales Associate	Kirk Bighaus
Ticket Sales Associate	Mitch Iverson
Ticket Sales Associate	Jaron Iwakami
Ticket Sales Associate	Wade Smith
Coordinator, Ticket Operations	Daniel Cox
Coordinator, Service and Expericene	Shervin Yazdidoost

201

4

INFO MEDIA

## 2014 KEY DATES

April 14 - 2014 WNBA Draft April 27 – Training Camp Begins May 15 - Final Roster Cut-Down May 16 – Regular Season Games Begin May 16-18 – WNBA TIPOFF Presented by Boost Mobile July 19 – Boost Mobile WNBA All-Star Game 2014 August 17 – Last Possible Date for Regular Season Games August 21 – Playoffs Begin September 6 – WNBA Finals Begin

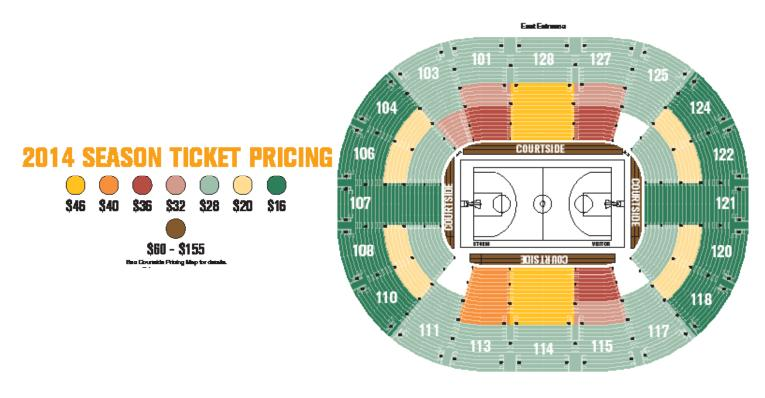
## **KEYARENA & TICKET INFO**

### **KeyArena**

KeyArena Ownership	Owned and operated by the City of Seattle
Opened	Construction began on June 16, 1994. Doors opened on Oct. 26, 1995.
First Storm Game	June 1, 2000 vs. the Houston Comets
Cost	City of Seattle: \$74.5 million, Land and Infrastructure: \$15 to \$25 million KeyArena is the first publicly
	financed arena supported by earned income from the building
Storm Capacity	9,686
Location	Sits on the campus of Seattle Center, a 74-acre entertainment complex located on the north side of downtown Seattle.
Dimensions	Square feet: 129,000. Length: 360' x 360'. Height: 135'
Address	KeyArena
	305 Harrison Street
	Seattle, WA 98109
Phone Number	206-684-7200
Royal Brougham Pavilion	The 2014 WNBA season marks the fifth year for the Seattle Storm in its new practice facility, Royal Brougham Pavilion at Seattle Pacific University (SPU).

On Dec. 7, 2009, the Storm announced it had signed an agreement to use the facility for five years. As part of the agreement, a new professional-length court was put in place in the lower level of the pavilion. The Storm is the primary user of the new court during the WNBA season. In the offseason, the court is used by SPU. The Storm and SPU also collaborate in putting on basketball clinics for kids and coaches.

Prior to the 2010 season, the Storm has used the Furtado Center as its practice facility for 10 years. The Center was purchased by the Bill and Melinda Gates Foundation and is now used for the foundation's headquarters.



# WNBA CARES

Through WNBA Cares, the WNBA is deeply committed to creating programs that improve the quality of life for all people with a special emphasis on programs that promote a healthy lifestyle and positive body image, increase breast and women's health awareness, support youth and family development, and focus on education.









**PHILANTHROPHY:** Donated more than \$11.5 million to charity, with more than \$3.5 million raised in the fight against breast cancer

**SERVICE:** More than 565,000 hours of hands-on service **LEGACY:** More than 45 places where kids and families can live, learn or play

**INSPIRATION:** 27 current and former WNBA coaches and players have traveled to 27 countries across five continents as sport ambassadors inspiring youth and promoting health and wellness through basketball.

### WNBA CARES WEEK

To promote the tip off of the season, the league and teams will partner with community and marketing partners to host community and fan engagement events that highlight our commitment to the community. WNBA Cares Week will take place from May 17 - 23.

## WNBA GREEN

The WNBA is committed to a long-term environmental plan through the implementation of sustainable business practices and procedures that decrease the league's carbon footprint and contribute to a clean, healthy environment. The WNBA Greening Initiative is an innovative program designed to reduce the environmental impact of the league's operations and events.

### **BREAST HEALTH AWARENESS**

The WNBA Breast Health Awareness program focuses on generating awareness and educating women about breast cancer in addition to raising funds for the initiative. This season WNBA Breast Health Awareness Week will take place from July 28 – August 3.

## WNBA FIT

The WNBA FIT platform is the league's comprehensive health and wellness program that encourages physical activity and healthy living for children and families through grassroots programs and events, and products related to health, fitness, nutrition and self-esteem. In cooperation with well-established health and wellness organizations, WNBA FIT informs, educates and engages children and families in healthy living practices.

## WNBA INSPIRING WOMEN

The Inspiring Woman platform celebrates women who demonstrate their ability to inspire others through their commit-

## WNBA CARES Community Assist Award

The WNBA Cares Community Assist Award presented by State Farm recognizes a WNBA player for their outstanding efforts in the community and for ongoing philanthropic work during each month of the 2014 WNBA season.



# FORCE 10 HOOPS LLC

The Seattle Storm's ownership group, Force 10 Hoops LLC, is comprised of three Seattle businesswomen and civic leaders, all season ticket holders, who stepped forward to purchase the Storm in January 2008 so that the team would remain in Seattle. Their actions were driven by their shared commitment to the importance of giving back to the community and to the philosophy that women and girls should have the chance to compete at every level.

The group's announcement of intent to purchase the Storm was made on Jan. 8, 2008, and the purchase was approved by the WNBA Board of Governors on Feb. 28, making the Storm one of six independently owned franchises in the WNBA. Force 10 derives its name from the point on the Beaufort wind scale at which bad weather officially becomes a storm.

Share your feedback with the Storm's ownership group at Force10Hoops@StormBasketball.com

### Dawn Trudeau



As the chairperson for Force 10 Hoops and the president of the Seattle Storm Foundation, Dawn Trudeau is committed to giving back to her local community in order to assure that women and girls have the opportunity to compete at any level, whether in the classroom, in business, education or athletics.

Trudeau has spent more than 20 years in the software industry, including 14 years at Microsoft, where she led divisions in Database and Development tools as well as Consumer Products. In thr next 15 years, she has helped emerging non-profits to develop the capacity to deliver their programs with maximum effectiveness.

Trudeau is a devoted member of numerous boards, including:

- Board of the Economic Opportunity Institute
- University of Washington Women's Center Advisory Board
- Board of Social Venture Partners International
- Microsoft Alumni Foundation Board

Trudeau focuses her energy on early learning and socio-economic justice programs that help provide equal opportunity for all people to develop economic security and personal success.

### Lisa Brummel

As the senior vice president for Human Resources at Microsoft and a member of Microsoft's senior management team, Lisa Brummel manages her time between the Storm, business and various charitable ventures. For 10 years prior to her current career, she served as corporate vice president of Microsoft's Home & Retail Division. As head of this billion-dollar division, she was responsible for overseeing worldwide development and business strategy for Microsoft's line of consumer hardware and software.

During her athletic career at Yale University, Brummel was named to the Ivy League Women's Hall of Fame for Softball, received MVP honors on the All-Ivy teams for both basketball and softball, and held numerous university records. She was drafted to the Dallas Diamonds in the fourth round of the 1981 Women's Professional Basketball League (WBL) draft. Brummel is an active philanthropist for organizations associated with Hopelink community services, the University of Washington Medical Center and Yale University.



### **Ginny Gilder**

An experienced entrepreneur, Ginny Gilder has started several business and non-profit ventures, includ-



ing Gilder Office for Growth, LLC, her family's investment office, which she heads as the CEO. She is also president of one of her family's philanthropic entities, which invests in projects throughout the world that seek to level the economic playing field and promote social justice. She established Washington Works, a local nonprofit dedicated to assisting welfare recipients obtain and retain livable-wage employment and served as the organization's first Executive Director. Gilder also has served on various non-profit boards, both locally and nationally, all focused on education or athletics.

Gilder earned four varsity letters as a rower at Yale University and was an All-Ivy Champion twice. During her freshman year, she helped usher in the post-Title IX era at Yale by participating in the now-famous Women's Crew Strip to protest the lack of equal facilities. Gilder represented the United States on four national rowing teams, including two Olympic teams. She was named to the U.S. team that boycotted the 1980 Moscow Olympic Games and in 1984 won a silver medal four years later at the Los Angeles Olympic Games. Gilder has since helped launch community rowing programs in Boston, Mass. and Derby, Conn. She received an NCAA Silver Anniversary Award for community service in 2004.

#### StormBasketball.com

# SEATTLE STORM EXECU-

## Karen Bryant Storm President & CEO

For more than 18 years, Karen Bryant has been involved with professional women's basketball.

Bryant got her start in professional sports when she was recruited by the American Basketball League to serve as the Seattle Reign's Director of Operations during the team's inaugural season in 1996. After the ABL folded, she was hired by the Ackerley family and the Seattle SuperSonics in 1999 to help bring a WNBA expansion team to Seattle. With Bryant's leadership and the support of the Sonics, Seattle was awarded a WNBA franchise and the Storm played its inaugural season in 2000.

After the Sonics departed for Oklahoma, Bryant was named President & CEO by the new ownership group – Force 10 Hoops. As President & CEO, she is responsible for overseeing business and basketball operations for the organization. Under her guidance, the Storm won the WNBA Championship in 2004 and 2010. Bryant's leadership has helped guide the Storm to be recognized as one of the league's premier independently owned franchises, on and off the court.



As a businesswoman in the sports world, Bryant's past as a notable basketball player laid the foundation for her success. From Edmonds, Bryant graduated from Woodway High School in 1986 and left high school with a girls basketball state championship and All-State honors. She concluded her playing career in 1991 as a member of the UW Husky women's basketball team who qualified for the NCAA Tournament and advanced to the Elite 8.

Bryant has been widely acknowledged as a professional sports visionary and community leader, and her abundance of awards and affiliations speak for themselves. These prestigious awards include:

- Puget Sound Business Journal recognized her as one of their Women of Influence (2005)
- Awarded the prestigious Health and Dignity Award by the Americans for UNFPA (2010)
- Bryant and the Storm owners were named Girl Scouts of America's Women of Distinction (2011)
- Bryant was a recipient of the Community Spirit of Seafair Award (2013)
- Bryant was inducted to the University of Washington Department of Communication Hall of Fame (2013)
- Named Sports Executive of the Year by the Seattle Sports Commission (2011)

Bryant is also committed to giving back to the community and lending her skills as an entrepreneur and passionate individual and has previously served on the boards of Boys and Girls Clubs of King County, Special Olympics Washington, Girls Scouts – Totem Council and King County Sexual Assault Resource Center.

Bryant announced on Jan. 3, 2014 that the 2014 Storm season would be her last with the franchise.

## SEATTLE STORM EXECUTIVE



### SHANNON BURLEY VICE PRESIDENT, MARKETING

For over 18 years, Shannon Burley has been involved in sports marketing. As the Vice President of Marketing with the Seattle Storm, Burley is responsible for overseeing all brand communication, social responsibility, database marketing, digital and social media, public relations and ticket sales.

Burley was the driving force behind a contract negotiation with BELO Corporation in May of 2013, resulting in the broadcast of every Storm home game on local television, making significant strides for the Storm and the WNBA.

In 2011, Burley oversaw a tickets sales department that experienced a 90% season ticket renewal and a 100% increase in new full season ticket holders compared to 2010. Prior to joining the Storm, Burley was the Director of Marketing and Advertising at Joe's Sports and Outdoor. A member of the Joe's corporate team from 2002 to 2009, Burley oversaw the company's marketing and advertising efforts in addition to regionally grow-

ing the Joe's business through sports and community relations.

Burley speaks annually to the Seattle University Masters of Sports Administration and Leadership Program, is a board member of Central Washington University's Center for Sports Business and sits on the Seattle Sports Commission's Sports Star of the Year Awards' committee. A collegiate soccer player, Burley graduated from Portland State in 2000 with a Bachelors of Science in communications studies. She went on to become the Assistant Athletic Director of Marketing, creating programs to enhance PSU's students athletes' collegiate experience off the field by integrating them in to the community. She built relationships with community partners and established role models for underserved youth throughout the city of Portland.

## TRICIA MCLEAN VICE PRESIDENT, FINANCE & HR

Tricia McLean is currently the VP of Finance & Human Resources for the Seattle Storm. Beginning with the Storm in 2008, her responsibilities include preparing financial reports for internal, state, federal and WNBA entities, overseeing payroll, forecasting and cash flow management, budget supervision and implementation, supervising accounting staff and creating and managing policies and procedures. During her tenure with the Storm, she has facilitated the team transition to an independent franchise and assisted in their viability as a sustainable and profitable company.

Tricia is a Seattle native and holds a Bachelor of Science in Finance & Accounting. She has over 20 years of management level accounting and finance experience. Prior to working with the Storm, Tricia worked for the Sonics organization.

Hobbies include volunteering at Holy Rosary School where her children attended, and where she served in many capacities, including President of School Commission.





### **KYLE WATERS VICE PRESIDENT, TICKET SALES & SERVICE**

Kyle Waters rejoined the Seattle Storm in January of 2014 as the vice president of ticket sales and service. Waters returns to the Storm after a previous seven-year stint, starting in June 2005 as a part-time sales associate and ending in February 2012 as the director of ticket sales & service.

Waters currently oversees all ticketing aspects of the Storm, including Season Ticket Holder benefits and retention, ticket sales promotions, group sales and ticket holder customer service.

Waters has an extensive background in tickets sales. Most recently, Waters was the general manager of ticket sales and service for Collegiate Consulting in the Purdue University Athletics Department. With Waters at the helm of the sales team in West Lafayette, Ind., the Purdue Football season ticket sales reached their highest mark since 2007, men's

basketball attendance ranked in the top 25 nationally and women's basketball attendance ranked in the top 10 nationally and No. 1 in the Big Ten Conference. Waters' team also set new season ticket records in volleyball and baseball.

Throughout his first stint with the Storm from 2005-12, Waters was consistently among the top sellers in the WNBA and was managing the sales team when they achieved the Storm's largest revenue mark since becoming an independent team in 2008.

A native of Pleasanton, Calif., Waters earned a B.S. in sports business with an economics minor, graduating with honors from the University of Oregon in 2005.

# **2014 STORM ROSTER**

1

#10 SUE BIRD

# HEAD COACH & GENERAL MANAGER BRIAN AGLER

The 2014 WNBA season marks Brian Agler's seventh campaign as the Seattle Storm head coach, and his tenth year as a head coach in the WNBA. The win on June 1, 2012 against the Tulsa Shock was the 212th of Brian Agler's career, moving him past Van Chancellor (211), former coach of the Houston Comets, to become the all-time winningest coach in women's professional basketball history. Agler won 78 games in the ABL and now has 172 WNBA wins (250 total), including 124 with the Storm. Agler was introduced as the Storm's head coach on Jan. 8, 2008 and is the third coach in Storm history. He also assumed the role of Director of Player Personnel.

In 2010 the Storm captured the league's championship title, its second, with an impressive regular season record of 28-6 and an undefeated playoff record of 7-0. Additionally, Coach Agler was recognized as the WNBA's Coach of the Year. Prior to joining the Storm is 2008, Agler was



the head coach and general manager of the expansion team Minnesota Lynx from 1999-2002, where he compiled a 42-54 (.438) record. Before being named the first coach of the expansion Lynx, Agler served as the head coach of the Columbus Quest of the ABL from 1996-1999, compiling an 82-22 record. He led the Quest to back-to-back ABL championships in 1997 and 1998 and was named the ABL Coach of the Year for the 1996-97 season.

Agler completed his third season as an assistant coach for the San Antonio Silver Stars in 2007. Prior to joining San Antonio, he served as assistant coach with the Phoenix Mercury and helped guide the team to a 17-17 record after the Mercury finished with an 8-26 record in 2003.

Agler spent 15 seasons coaching among the college ranks, including 13 seasons as a head coach. He posted an impressive collegiate record of 248-135 (.648 winning percentage). From 1993-96 he served as the head women's basketball coach at Kansas State. In 1988, Agler took over as the head women's coach at the University of Missouri-Kansas City. In five seasons at UMKC, Agler was 85-54 and took the Kangaroos from a 9-16 record in 1988-89 to four straight winning seasons with 17 or more victories. Under his direction, UMKC led the NCAA in scoring defense three consecutive seasons from 1990-93. In 1991, UMKC set an NCAA team record, allowing 51.8 points per game.

As the head women's basketball coach at Northeast Oklahoma A&M Junior College from 1984-88. Agler compiled a 124-42 record (.747 winning percentage). In 1985-86, NEO A&M was ranked second nationally and posted a 30-2 record.

Agler attended Wittenberg University in Springfield, Ohio, where he starred on the basketball team for four seasons. He led the Tigers to their only NCAA Division III Championship in basketball as a freshman. He started all 112 games during his college career, leaving the school as the all-time assist leader (481). Agler helped lead his team to a 91-21 record during his four years with the Tigers, and was named most valuable player in the Ohio Athletic Conference and first-team All-America as a senior. In 1995, he was inducted into the Wittenberg Hall of Honor.

In 1980, Agler graduated with a degree in special education and physical education. He received his master's degree in education from Pittsburg State University (Pittsburg, Kansas) in 1985. Agler and his wife Robin, have one son, Bryce, and one daughter, Taylor.

WNBA Head Coaching Record ABL Head Coaching Record												
Season	Team	Record	Pct.	Playoffs	Pct.	Season Tea	am	Record	Pct.	Playoffs	Pct.	
1999	MIN	15-17	.469	DNQ		1996-97 CC	ЭL	31-9	.775	5-2	.714	
2000	MIN	15-17	.469	DNQ		1997-98 CC	ЭL	36-8	.818	5-2	.714	
2001	MIN	12-20	.375	DNQ		1998-99 CC	ЭL	11-3	.786	N/A	(ABL fol	ded in
2002	MIN	6-13	.316								Dec. '98	3)
2008	SEA	22-12	.647	1-2	.333	ABL TOTAL	S	78-20	.796	10-4	.714	
2009	SEA	20-14	.588	1-2	.333							
2010	SEA	28-6	.824	7-0	1.000	Collegiate H	lead (	Coaching	Record			
2011	SEA	21-13	.636	1-2	.333	Season	Tea	m			Record	Pct.
2012	SEA	16-18	.471	1-2	.333	1988-89	MIS	SOURI-K	ANSAS	CITY	9-16	.360
2013	SEA	17-17	.500	0-2	.000	1989-90	MIS	SOURI-K	ANSAS	CITY	17-11	.607
WNBA	TOTALS	172-142	7.539	11-8	.579	1990-91	MIS	SOURI-K	ANSAS	CITY	18-10	.643
						1991-92	MIS	SOURI-K	ANSAS	CITY	24-7	.774
						1992-93	MIS	SOURI-K	ANSAS	CITY	17-10	.630
						1993-94	KAN	SAS ST	ATE		13-14	.481
						1994-95	KAN	SAS STA	ATE		14-13	.519
						1995-96	KAN	SAS STA	ATE		11-12	.478
						COLLEGIATE	E TOTA	LS			123-93	.569

REVIEW

201

ω

INFO MEDIA

## ASSOCIATE HEAD COACH JENNY BOUCEK

Jenny Boucek, in her fourth season for the Storm under the leadership of Brian Agler, rejoined the defending WNBA champions in 2010 as the Director of Player Development and Scouting.

Boucek served as an assistant coach for the Storm under Anne Donovan during the 2003, 2004 and 2005 seasons and was an integral part of the 2004 WNBA championship team. Additionally, Boucek served as the head coach for the now defunct Sacramento Monarchs and compiled a record of 40-41 during her two-plus seasons (2007-2009) with the organization. With her title in Sacramento, Boucek became the first person in WNBA history to be a player, assistant coach and head coach in the league.





After beginning her WNBA coaching career began in 1999 as an assistant with the Washington Mystics, Boucek spent three seasons as an assistant with the Miami Sol. She played professional basketball for two years before joining the coaching ranks. In 1997, the WNBA's inaugural season, Boucek was a member of the Cleveland Rockers.

Boucek also played in Iceland in 1998 and was voted the country's best player after averaging 23 points, seven rebounds and six assists. She returned to Cleveland for the 1998 season but was forced to retire due to a career-ending back injury.

A four-year starter at the University of Virginia (1992-96), Boucek helped lead the Cavaliers to four regular-season ACC Championships and three NCAA Elite Eight appearances. She was a two-time GTE Academic All-America team member and two-time ACC selection. Boucek twice earned team Defensive Player of the Year honors and finished her career at Virginia as a member of the 1,000-point club. She also competed in the U.S. Olympic Festival in 1993.



## ASSISTANT COACH Shaquala Williams

Williams enters her first season on the sideline for Seattle. She joins the professional coaching ranks after brief stings playing for WNBA teams in Los Angeles and Seattle from 2003-2005, and in Meblotap, Poland and Burhaniye, Turkey from 2005-06.

Williams comes to the Storm after spending two years as an assistant coach for Seattle University's women's basketball team, who was the WAC Champions in 2013-14. At Seattle U, Williams was primarily in charge of the Redhawks' skill development of guards and wings, scouting opponents, recruiting, and coordinating the team's camps.

Before coming to the Storm, Williams served as the assistant women's basketball coach at Sacramento State University. While there, her duties included overseeing skill development for point and


shooting guards, coordinating recruitment strategies, and providing oversight for student-athlete academic development. Prior to Sacramento State, she also was the Director of Skill Development and Coaching for the Team Players Youth Basketball Program in Portland, Ore., as well as the Sports and Fitness Director at Westside Athletic Club in Nashville, Tenn.

At the collegiate level, Williams was a four-year varsity basketball letter winner and three-time All-Pac-10 honoree at the University of Oregon, as well as being named Pac-10 Freshman of the Year (1999) and Pac-10 Player of the Year (2000). In 2001, she had the opportunity to compete in the USA Basketball World University Games in Beijing, China. Outside of athletics, she excelled academically and in leadership, attending the 2001 Pac-10 Conference Leadership Conferences in San Francisco, Calif. and the 2001 NCAA National Leadership Conference in Orlando, Fla. She also received the 2000 Higden Award for excellence in athletics, academics, and citizenship and was a two-time Oregon Scholar Athlete Award recipient (2000, 2002).

## MANAGER OF Basketball operations **Preston Fawcett**

Preston Fawcett enters his first season as the manager of basketball operations with the Seattle Storm. He comes to the WNBA after working as a Phase II Logger at Synergy Sports Inc. His duties included break down of NBA and college basketball games using the "synergy string" formulation, allowing coaches to easily break down film.

Fawcett graduated in the Spring of 2013 from the University of Arizona, earning his BA in broadcast journalism. While in Tuscon, Fawcett served as a student manager for the University of Arizona Men's Basketball program for two years. He was responsible for game and practice set-up, stats, travel and film breakdown.



As a native of Kirkland, Wash., Fawcett enjoys reading and golf in his spare time.



## EQUIPMENT MANAGER & VIDEO COORDINATOR KAYCE KIRIHARA

Kayce Kirihara is in her fourth season as the equipment manager and video coordinator for the Seattle Storm. After eight seasons as a Storm ball kid, she was elevated to the position midway through the 2011 season.

Her duties include managing the Storm players' gear, managing and scheduling the team's ball kids, editing Storm game tapes, helping with the scouting of Storm opponents and assisting the coaching staff with additional video production.

A native of Seattle, Kirihara attended Franklin High School where she played basketball and volleyball. She attended the University of Hawaii-Hilo on a basketball scholarship and graduated with a degree in communications.


## TEAM ATHLETIC TRAINER TOM SPENCER

Tom Spencer, in his seventh season as the head athletic trainer for the Seattle Storm, graduated from Central Washington University in 1990 with a degree in individualized studies: Sports Medicine and Adaptive Physical Education.

Spencer worked for the Milwaukee Brewers for one summer as the Head Athletic Trainer for the Peoria Brewers of the Arizona summer league in 1988. From 1989-1999, Spencer worked for the Cincinnati Reds as a Head Minor League Athletic Trainer at many different levels from Rookie ball to Double A. Most recently, Spencer went back to school to become a Physical Therapist Assistant in 2002 and since then he has been working for Peak Sports and Spine Physical Therapy. Spencer opened an office in the Lake city area in August of 2006.

Spencer was born and raised in the Seattle area. He, his wife Margaret and his two daughters Marisa (17) and Mariel (15), live in the greater Seattle area. In Tom's spare time he likes to watch and coach his daughters' sports.





## TEAM PHYSICIAN JORDAN CHUN

Virginia Mason Medical Center's Sports Medicine Clinic is proud to be the health care provider for the Seattle Storm. Dr. Chun is the head team physician. Dr. Chun's medical pursuits include musculoskeletal issues and exercise and fitness. He also has an interest in illness and injuries due to exercise, such as concussion and heat illness, and chronic disease management, such as diabetes and asthma, in active lifestyles. Dr. Chun enjoys all sports, regular exercise, surfing, traveling and spending time with family and friends.

Dr. Chun is certified by the American Board of Family Medicine and has a Certificate of Added Qualification in Sports Medicine. He joined Virginia Mason in 2009. Virginia Mason's Sports Medicine Clinic is located in downtown Seattle.

## STRENGTH AND CONDITIONING COACH SUSAN BORCHARDT

Susan Borchardt enters her second season with the Seattle Storm as the strength and conditioning coach.

Prior to Seattle, Borchardt was at Stanford University from 2011-12 as the team's intercollegiate athletic development specialist. She was responsible for all aspects of the players' performance enhancement.

Borchardt served as assistant coach and strength and conditioning specialist for CB Baloncesto Granada's Liga EBA team based in Granada, Spain, from 2006-09. She directed player skill development work with the club's EBA players while also working individually with select ACB players.She interned with the National Strength and Conditioning Association's (NSCA) World Headquarters in Colorado Springs, Colo., helping develop appropriate summer workout plans for elite-level athletes.

Borchardt played for the Cardinal from 2000-05, helping lead the team to four NCAA Tournament appearances and a pair of regional final berths (2004-05). She was twice named All-Pac-10 honorable mention (2004-05) and thrice earned Pac-10 All-Academic recognition. She was named honorable mention in 2003, to the Second Team in 2004 and to the First Team in 2005.

During her five years at Stanford (she redshirted the 2001-02 season due to injury), Borchardt played in 101 games, starting 94. She scored 815 points (8.1 ppg), passed out 233 assists, made 144 three-pointers, and boasted shooting percentages of 46.2% from the field, 39.9% from behind the arc and 84.9% from the free-throw line during her Cardinal career.

Borchardt would go on to play professionally for the Minnesota Lynx during the 2005 WNBA season. A native of Richfield, Minn., Borchardt earned her bachelor's degree in psychology in 2005. She would go on to earn her master's degree in exercise science from California University of Pennsylvania in 2010.

Borchardt holds several certifications, including the Certified Strength and Conditioning Specialist (NSCA-CSCS), Performance Enhancement Specialist (NASM-PES) and Specialist in Performance Nutrition (ISSA-SPN).

Borchardt and her husband, Curtis, a former Stanford men's basketball standout and member of the NBA's Utah Jazz from 2003-05, have three children: Finley, Flory and Avery.




## **2014 SEATTLE STORM ROSTER**

NUM	PLAYER	POS	HT	WT	DOB	FROM	YRS
10	Sue Bird	G	5-9	150	10/16/1980	Connecticut	12
32	Alysha Clark	F	5-10	167	7/07/1987	Middle Tennessee State	2
2	Temeka Johnson	G	5-3	142	9/06/1982	Louisiana State	9
1	Crystal Langhorne	F	6-2	185	10/27/86	Maryland	6
11	Jasmine Lister	G	5-4	135	5/12/92	Vanderbilt	R
20	Camille Little	F	6-2	180	1/18/1985	North Carolina	7
4	Jenna O'Hea	G	6-1	174	6/6/1987	Australia	3
13	Michelle Plouffe	F	6-4	175	9/15/92	Utah	R
45	Noelle Quinn	G	6-0	175	1/03/1985	UCLA	7
8	Angel Robinson	F	6-5	193	4/20/1987	Georgia	R
40	Shekinna Stricklen	F-G	6-2	178	7/30/1990	Tennessee	2
30	Tanisha Wright	G	5-11	165	11/29/1983	Penn State	9

Head Coach: Brian Agler (7th Season, Wittenberg '80) Associate Head Coach: Jenny Boucek (4th Season, Virgina '96) Assistant Coach: Shaquala Williams (1st Season, Oregon '02) Manager of Basketball Operations: Preston Fawcett (1st Season, Arizona '13) Athletic Trainer: Tom Spencer (7th Season, Central Washington '90) Sports Performance Coach: Susan Borchardt (2nd Season, Stanford '05)



# #10 SUE BIRD



Position: Guard Height: 5-9 Weight: 150 WNBA Seasons: 12 From: Connecticut '02 Birthdate: 10/16/80 Birthplace: Syosset, N.Y. Acquired: Selected by Seattle with the No. 1 pick of the 2002 WNBA Draft Twitter: @S10Bird

#### Career Highlights:

- Two-time WNBA Champion (2004, 2010)
- Seven-time WNBA All-Star (2002, 2003, 2005, 2006, 2007, 2009, 2011) ... No All-Star game in 2004, 2008 or 2010)
- Four-time WNBA All-First Team (2002, 2003, 2004, 2005)
- Three-time WNBA All-Second team (2008, 2010, 2011)
- Three-time Olympic gold medalist (2004, 2008, 2012)
- Named one of the 15 greatest players in WNBA history during the league's 15th anniversary celebration in 2011
- WNBA All-Decade Team (2006)
- Enters the 2012 season as No. 2 on WNBA All-Time Career Assist List (1,791)
- No. 1 overall pick in 2002 WNBA Draft (Seattle)
- 2002 Sportswomen of the Year
- Sixth player to win an NCAA Championship, a WNBA Championship, and an Olympic gold medal.
- Also won a national high-school championship at Christ the King High School, a Euroleague title, and Russian Superleague title.
- Two-time WNBA assist leader (2005, 2009)
- Became the third player in WNBA history to reach 3,000 career points and 1,000 assists.
- Two-time NCAA Champion at UConn (2000, 2002)

#### CAREER REGULAR SEASON AVERAGES

UNICE			OLAO													
YEAR	TEAM	G	GS	MPG	FG%	<b>3P%</b>	FT%	OFF	DEF	RPG	APG	SPG	BPG	ТО	PF	PPG
2002	SEA	32	32	35.0	0.403	0.401	0.911	0.5	2.1	2.6	6.0	1.7	0.1	3.41	1.50	14.4
2003	SEA	34	34	33.4	0.421	0.350	0.884	0.6	2.7	3.3	6.5	1.4	0.0	3.24	1.38	12.4
2004	SEA	34	34	33.4	0.463	0.438	0.859	0.6	2.5	3.1	5.4	1.5	0.2	2.56	1.41	12.9
2005	SEA	30	30	34.0	0.442	0.437	0.855	0.7	1.7	2.4	5.9	1.0	0.2	2.90	1.53	12.1
2006	SEA	34	34	31.3	0.411	0.366	0.868	0.7	2.3	3.0	4.8	1.8	0.1	2.59	1.76	11.4
2007	SEA	29	29	31.7	0.428	0.338	0.846	0.3	1.7	2.0	4.9	1.5	0.3	2.31	1.59	10.4
2008	SEA	33	33	33.7	0.441	0.343	0.871	0.4	2.1	2.5	5.1	1.2	0.1	2.67	1.85	14.1
2009	SEA	31	31	35.5	0.408	0.360	0.854	0.4	2.1	2.5	5.8	1.5	0.1	2.61	1.61	12.8
2010	SEA	33	33	30.5	0.434	0.399	0.857	0.2	2.5	2.7	5.8	1.5	0.2	1.82	1.36	11.1
2011	SEA	34	34	33.0	0.449	0.428	0.875	0.4	2.5	2.9	4.9	1.4	0.2	2.35	1.26	14.7
2012	SEA	29	29	31.0	0.459	0.384	0.783	0.2	2.7	2.9	5.3	0.9	0.1	2.24	1.10	12.2
2013	SEA	DND	- Sat o	out entire	season d	ue to injury	/									
Career		353	353	33.0	0.432	0.386	0.867	0.5	2.3	2.7	5.5	1.4	0.1	2.61	1.49	12.6
All-Star		5	5	20.2	0.500	0.429	0.714	1.4	2.6	4.0	5.0	0.8	0.2	1.40	0.20	10.4
CAREE	R REGL	JLAR	SEAS	ON TOT	ALS											
YEAR	TEAM	G	GS	MIN	FGM-A	3PM-A	FTM-A	OFF	DEF	REB	AST	STL	BLK	TO	PF	PTS
2002	SFA	30	30	1 1 9 1	151-37	5 57-149	102-11	2	17	66	83	101	55	3	109	18

2002	SEA	32	32	1,121	151-37	5 57-142	102-11	2	17	66	83	191	55	3	109	48
2003	SEA	34	34	1,136	155-36	8 49-140	61-69	22	91	113	221	48	1	110	47	420
2004	SEA	34	34	1,136	151-32	6 64-146	73-85	22	84	106	184	51	5	87	48	439
2005	SEA	30	30	1,020	130-29	4 45-103	59-69	21	51	72	176	29	6	87	46	364
2006	SEA	34	34	1,076	137-33	3 56-153	59-68	24	78	102	162	61	5	88	60	389
2007	SEA	29	29	919	118-27	6 45-133	22-26	8	49	57	143	43	8	67	46	303
2008	SEA	33	33	1,111	172-39	0 47-137	74-85	14	70	84	169	39	3	88	61	465
2009	SEA	31	31	1,101	154-37	7 54-150	35-41	12	66	78	179	47	3	81	50	397
2010	SEA	33	33	1,005	135-31	1 59-148	36-42	7	81	88	190	50	5	60	45	365
2011	SEA	34	34	1,123	183-40	8 71-166	63-72	14	85	99	165	48	6	80	43	500
2012	SEA	29	29	898	133-29	0 53-138	36-46	6	77	83	155	26	3	65	32	355
2013	SEA	DND	) - Sat (	out entire	season du	ue to injury	/									
Career		353	353	11,645	1,619-3,74	48	600-1,55	6 620-7	15 <b>167</b>	798	965	1,935	497	48	922	526
4,458																
All-Star		5	5	102	19-38	9-21	5-7	7	13	20	25	4	1	7	1	52

461

# CONTINUED #10 SUE BIRD

#### Career Highs:

Points: 33 vs. Portland 8/9/2002 Field Goals Made: 11 vs. Los Angeles 7/5/2003 Field Goals Attempted: 23 vs. Atlanta 8/29/2009 Three Point Field Goals Made: 7 vs. Los Angeles 7/22/2009 Three Point Field Goals Attempted: 14 vs. Los Angeles 7/22/2009 Free Throws Made: 11 2 times Free Throws Attempted: 11 2 times Offensive Rebounds: 5 vs. Phoenix 6/2/2006 Defensive Rebounds: 8 @ Indiana 6/11/2006 Total Rebounds: 8 6 times Assists: 14 vs. Minnesota 7/1/2006 Steals: 7 vs. Los Angeles 5/21/2006 Blocks: 2 3 times Minutes Played: 50 @ Phoenix 7/14/2010

#### WNBA Career:

Selected by the Storm as the first overall pick in the 2002 WNBA Draft...Named to four consecutive All-WNBA First Teams from 2002-05...Voted as a starter at the WNBA All-Star Game in 2002, 2003, 2005, 2006, 2007, 2009 and 2011...Member of the 2004 and 2010 WNBA champion Storm... Member of the gold-medal-winning 2004 and 2008 U.S. Olympic Women's Senior National Basketball Teams...Named to the 10-member WNBA All-Decade Team in 2006...Ranks as the Storm's all-time leader in assists...Scored a career-high 33 points vs. Portland on 8/9/02...Set a WNBA record with seven point-assist double-doubles during the 2003 season...Dished out a WNBA Playoffs record 14 assists in the Storm's Game 3 victory over Sacramento in the Western Conference Finals in 2004...Has twice led the league in assists in 2005 and 2009...Scored her 4,000th career point at the free throw line at home against San Antonio (Aug. 23) to become the 16th player in WNBA history to reach 4,000 points and the first ever with 4,000 points and 1,500 assists.

#### 2013 WNBA Season:

Sat out entire season recovering from knee surgery.

#### 2012 WNBA Season:

Scored a game high 27 points June 1 in the Storm's first win of the season against Tulsa...Had a nine assists against the Lynx on May 27...No. 2 in the WNBA in assists per game (5.3)...Has 17 double digit scoring games...Dished out a season high 10 assists at Chicago...Led all scorers with 21 against Tulsa (6/15) and again versus Minnesota (6/17), dropping 20 points in back-to-back games for the first time since 2009...Scored a game high 25 points at Washington (6/26)...On Sue Bird Bobble Head Night (7/8), the Storm point guard filled it up with a season high 31 points... Recorded the Storm's second double-double of the season Aug. 26 versus New York, dishing out 10 assists and scoring 18 points...After the Olympic Break, scored in double figures in seven of 11 games...Led the team in ppg (12.2), apg (5.3) and mpg (31.0).

#### 2011 WNBA Season:

Recorded her 19th career double-double in the season opener with 13 points and 10 assists...named Western Conference Player of the Week for games played July 5-10...fourth career award...scored a game-high 21 points on 7-of-9 from the field along with five assists in the team's 78-61 loss at Indiana, July 5... fourth time Bird has been named Western Conference Player of the Week, dating back to the 2005 season... Named a starter in the 2011 All-Star game, Bird's seventh appearance as a starter... Scored a season-high 29 points on July 29 at Tulsa including a perfect 10-for-10 from the free throw line ... added to her career highlight reel when she hit the game-winning three-pointer with 0.4 seconds on the clock at home against Connecticut, Aug. 5...Bird scored her 4,000 th career point Aug. 23 vs. San Antonio at the free throw line with 19.4 seconds left in the first quarter...16th player in WNBA history to reach 4,000 points and the first ever with 4,000 points and 1,500 assists...hit the game-winning free throws with 1.6 seconds left at home against L.A., Aug. 28 ... added a season-high seven rebounds and also had five steals in that game, the most by a Storm player this season.

#### 2010 WNBA Season:

Led the league in assists per turnover...Became the second player in WNBA history to reach 1,500 career-assist milestone on June 20...Started for the USA Basketball team in the 2010 WNBA vs. USA Basketball: The Stars at the Sun...Finished eighth in MVP voting...Finished 10th in Kim Perrot Sportsmanship Award voting...Scored a season-high 22 points on June 5 at Los Angeles and June 18 at New York...Finished the season ranked second in assists per game... Posted 3 point/assist double-doubles...Started all 33 games played... 2010 Averages: 11.1 ppg, 2.7 rpg, 5.8 apg, 1.5 spg, and 30.5 mpg in 33 games.

#### 2009 WNBA Season:

Chosen by Storm Fans to the Storm All-Decade Team as part of the Seattle Storm's 10th Anniversary...Won the 2009 WNBA Peak Performer Award for leading the league in assists...Voted as a starter to the WNBA All-Star Game for the sixth time in her career...Named WNBA Western Conference Player of the Week twice (Aug. 24-30 and July 20-26)...Reached the 3,000 career-point milestone at Sacramento on Friday, July 17, 2009...Finished the season ranked first in minutes per game (35.5)... Started in all 31 games played...Missed the last three games of the regular season due to a sore neck.

#### 2008 WNBA Season:

Finished third in WNBA MVP voting...Named to All-WNBA Second Team, her first All-WNBA honors since the 2005 season...Finished the season ranked second in the WNBA in total assists (169) and third in assists per game (5.1 apg)...Finished first on team in points (465) and assists (169)... Posted her only double-double of the season with 12 points and 11 assists vs. Minnesota on 7/5... Helped Storm finish 8-5 over the last 13 games to clinch second place in the Western Conference without Lauren Jackson.

# CONTINUED #10 SUE BIRD

#### 2007 WNBA Season:

Finished the season ranked third in the WNBA in assists (4.9 apg) and tied for 12th in steals (1.48)... Underwent successful arthroscopic surgery on her left knee on July 6 and missed five games (July 6-17), with the Storm going 2-3 over that span...Named to her fifth WNBA All-Star Team but did not play due to injury... Scored a season-high 25 points on 10-of-15 shooting (5-of-7 from three) at Minnesota on June 22...Grabbed her 500th career rebound at Los Angeles on June 24...Recorded her 1,000th career assist vs. New York on July 1, becoming the youngest player in league history to reach the milestone... Made her 300th career three-pointer at Connecticut on July 20.

#### 2006 WNBA Season:

Finished the season ranked third in the WNBA in assists, seventh in steals (1.79 spg) and eighth in free-throw percentage (.868)...Swiped a careerhigh and franchise-record seven steals in the season opener vs. Los Angeles on May 21...Grabbed a career-high five offensive rebounds vs. Phoenix on June 2...Swiped her 200th career steal at Connecticut on June 9...Named to the WNBA's All-Decade Team on June 13...Handed out a career-high and franchise-record 14 assists vs. Minnesota on July 1...Made her fourth WNBA All-Star appearance on July 12, tallying nine points and handing out three assists in 19 minutes of action...Tallied her 2,000th career point at Minnesota on Aug. 1...Set a WNBA record for three-pointers in a half with six in the opening 20 minutes at Detroit on Aug. 8.

#### 2005 WNBA Season:

Named to her third WNBA All-Star Team and her fourth consecutive All-WNBA First Team...Missed four games with fractured right nasal and orbital bones suffered on June 7 at Connecticut...Led the WNBA in assists per game (5.9) for the first time in her career...Ranked fourth in three-point percentage (.437), fourth in assist-to-turnover ratio (2.02) and sixth in free-throw percentage (.855)...Dished out her 700th career assist vs. Detroit on July 23...Hit her 200th career three-pointer vs. Los Angeles on July 31.

#### 2004 WNBA Season:

Named All-WNBA first team for her third straight season...Finished second in the WNBA in assists, fourth in three-point field-goal percentage (.438) and tied for sixth in free-throw percentage (.859)...Scored her 1,000th career point vs. Houston on June 22...Started her 100th consecutive game for the Storm in the season finale on Sept. 18...Converted the game-winning layup with two seconds left in overtime against Washington on July 17... Broke nose in playoffs... 2004 Averages 12.9 ppg, 3.1 rpg, 5.4 apg, 1.50 spg and 33.4 mpg in 34 games.

#### 2003 WNBA Season:

Started all 34 games; has started 66 consecutive games since being drafted first overall in the 2002 WNBA Draft...Named All-WNBA first team for the second straight seasons...Voted as a starter by fans for the Western Conference Team at the fifth annual WNBA All-Star Game and scored 11 points and grabbed four rebounds...Ranked second in the WNBA in assists with 6.5 apg...Ranked fifth in the WNBA in free throw percentage with a mark of .884 (61-69)...Led the Storm in minutes played, assists, three-point field goals, free throw percentage and steals... Scored a season-high 27 points at Los Angeles on July 5...Grabbed a career-high eight rebounds vs. Houston on July 5...Handed out a career-high-tying 12 assists at Los Angeles on June 19 and at Cleveland on June 27...Recorded a WNBA-record seven double-doubles in points and assists...Handed out 10 or more assists in eight games this season, tying for the second-highest total in WNBA history...Became the fifth player in WNBA history to score 20 or more points and hand out 10 or more assists in a game with 21 points and 10 assists vs. Washington on July 3...Became the third player in WNBA history to amass more than 200 assists in a season (221), joining Ticha Penicheiro and Teresa Weatherspoon.

#### 2002 WNBA Season:

Was the only Storm player to start all 32 games...Already ranks as the Storm's all-time assists leader (191)...Was named All-WNBA First Team, joining Indiana's Tamika Catchings as the first rookies in league history to attain that distinction...Was the runner-up to Catchings for the 2002 WNBA Rookie of the Year award...Named as a starter for the Western Conference at the WNBA All-Star Game in Washington after leading all guards in fan voting... Handed out a WNBA-All-Star-record eight assists to help lead the West to an 81-76 victory over the East...Led the Storm in minutes, three-point field goals, assists and steals...Led the team in scoring in 10 games... Scored a season-high and franchise-record 33 points vs. Portland on Aug. 9...Handed out a career-high and franchised-record 12 assists at Cleveland on July 5...Recorded three double-doubles (16 points and 12 assists at Cleveland on 7/5, 10 points and 11 assists at Orlando on 7/25 and 17 points and 10 assists at Los Angeles on 8/1)...Ranked 16th in the WNBA in scoring (14.4 ppg), second in assists (6.0 apg), eighth in steals (1.7 spg), first in free-throw percentage (.911), ninth in three-point percentage (.401) and eighth in minutes per game (35.0 mpg)...Among rookies, ranked third in points per game, first in assists per game, second in three-point percentage, ninth in field-goal percentage (.403), first in free-throw percentage, second in steals per game and second in minutes per game.

#### College:

A member of the NCAA Division I Champion Connecticut Huskies in 2000 and 2002...Selected as a two-time All-American...Recipient of the Wade Trophy in 2002 and named the 2002 Associated Press and Naismith Player of the Year...Won the 2002 Honda Award for Women's Basketball...Received the first-annual Senior CLASS Award presented to the nation's most outstanding senior basketball player...Selected three times as winner of the Conseco/Nancy Lieberman-Cline National Point Guard of the Year Award...Ranks as UConn's all-time leader in three-point field-goal percentage (.459) and free-throw percentage (.892)...Became one of only two players at UConn to amass more than 1,000 points, 500 assists and 200 steals in her career (Jennifer Rizzotti)...Named as a 2002 Kodak All-American, 2002 Associated Press First Team All-American and 2002 NCAA Final Four All-Tournament Team selection...Selected as Big East Player of the Year, First Team All-Big East and Big East All-Tournament in 2002...Started in all 39 games in the 2001-02 season and registered the UConn school record for most assists in a season (231)...Led the nation in free-throw percentage (.942) in 2001-02.

#### Personal:

Born Suzanne Brigit Bird...Earned a degree in communication science at Connecticut...Wears number 10 on her jersey because she and her sister Jennifer were both born in October (the 10th month)...Considers her greatest collegiate basketball memory to be hitting the game-winning shot in the Big East Championship her junior year in college...Named the Best Female College Athlete of the Year at the 10th Annual ESPY Awards on 7/10/02... Chosen as Team Sportswoman of the Year by The Women's Sports Foundation on 10/21/02...Selected as the Female Sports Star of the Year by

# #32 ALYSHA CLARK



Position: Forward Height: 5-10 Weight: 167 WNBA Seasons: 2 From: Middle Tennessee State '10 Birthdate: 7/7/87 Birthplace: Denver, CO Acquired: Signed with the Storm as a free agent on 3/9/12 Twitter: @Alysha Clark

77

210

#### **Career Highlights:**

- Led NCAA in scoring and set a school record with 27.5 points per game as a senior.
- Spent first two seasons at Belmont University.
- Named Player of the Year during all four years of college; twice in Atlantic Sun and twice in Sun Belt. She's believed to be the first NCAA basketball player, men's or women's, to earn player of the year accolades from two different conferences.
- Also became the first A-Sun player to win Freshman of the Year and Player of the Year in the same season.

77-159 25-61 31-42 45

Scored 48 points and hit the game-winning shot in the Sun Belt Championship game as a senior.

CAR	CAREER REGULAR SEASON AVERAGES															
YEA	R TEAM	G	GS	MPG	FG%	<b>3P%</b>	FT%	OFF	DEF	RPG	APG	SPG	BPG	ТО	PF	PPG
2012	SEA	23	0	10.3	0.547	0.450	0.706	0.6	1.5	2.0	0.3	0.2	0.0	0.83	1.17	3.4
2013	SEA	33	0	15.3	0.453	0.390	0.760	1.0	1.5	2.5	0.4	0.4	0.2	1.06	1.52	4.0
Caree	er	56	0	13.3	0.484	0.410	0.738	0.8	1.5	2.3	0.3	0.3	0.1	0.96	1.38	3.8
CAR	EER REGI	JLAR	SEAS	ON TOT	ALS											
YEA	R TEAM	G	GS	MIN	FGM-A	3PM-A	FTM-A	OFF	DEF	REB	AST	STL	BLK	ТО	PF	PTS
2012	SEA	23	0	238	29-53	9-20	12-17	13	34	47	7	5	1	19	27	79
2013	SEA	33	0	505	48-106	16-41	19-25	32	50	82	12	14	5	35	50	131

84

129

19

19

6

54

#### **Career Highs**

Career

Points: 11 vs. Tulsa 9/14/2013 Field Goals Made: 4 3 Times Field Goals Attempted: 9 vs. Tulsa 7/17/2013 Three Point Field Goals Made: 3 vs. Minnesota 9/10/13 Three Point Field Goals Attempted: 5 2 Times Free Throws Made: 3 3 Times Free Throws Attempted: 5 @ Tulsa 6/22/13 Offensive Rebounds: 3 2 Times Defensive Rebounds: 6 @ Phoenix 7/13/2012 Total Rebounds: 8 @ Phoenix 7/13/2012 Assists: 2 3 Times Steals: 1 6 Times Blocks: 1 @ Phoenix 7/13/2012 Minutes Played: 27 @ Phoenix 9/23/2012

743

56 0

#### WNBA Career:

Drafted by the San Antonio Silver Stars in the second round (17th overall) of the 2010 WNBA Draft...Waived by the Silver Stars on May 14, 2010... Signed by the San Antonio Silver Stars as a free agent on May 16, 2011...Waived by the Silver Stars on June 2, 2011...Signed by the Seattle Storm as a free agent on March 9, 2012.

#### 2013 WNBA Season:

Finished the 2013 season ranked No. 4 in the WNBA in three-point field goals per 40 minutes (2.2); No. 7 in defensive rebounds per 40 minutes (10.9) and No. 13 in efficiency ranking per 40 minutes (19.6) ... Set career highs in four new categories, including: points with 11 vs. Tulsa on Sept. 14, 2013; field goals attempted with 9 vs. Tulsa on July 17, 2013; three-point field goals made with 3 vs. Minnesota on Sept. 10, 2013 and free throws attempted, 5 vs. Tulsa on 6/22/13 ... Played a season-high 26 minutes, one shy of her career high, in the team's 86-59 loss on July 17, 2013 vs. Tulsa...Logged nine

# CONTINUED #32 ALYSHA CLARK

games of 20+ minutes played.

#### 2012 WNBA Season:

Checked into her first WNBA game at home against Tulsa, June 1... Recorded a career high nine points and eight rebounds at Phoenix, July 13.

#### **Overseas:**

Spent 2010-11 playing for Hapoel Rishon LeZion in Israel ... Joined Ramat Hasharon, also in Israel, for 2011-12 season ... Named Domestic Player of the Year by Eurobasket.com and All-Israeli First Team after averaging 14.0 points and 7.4 rebounds per game.

#### Assistant Coaching Career:

Spent the 2013-13 WNBA offseason as a women's basketball assistant coach on Rick Insell's staff at Middle Tennessee State.

#### College:

Transferred from Belmont to Middle Tennessee State after her sophomore season...Named Player of the Year during all four years of college - twice in Atlantic Sun and twice in Sun Belt. She's believed to be the first NCAA basketball player, men's or women's, to earn player of the year accolades from two different conferences...Also became the first A-Sun player to win Freshman of the Year and Player of the Year in the same season...Led NCAA in scoring and set a school record with 27.5 points per game as a senior...Scored 48 points and hit the game-winning shot in the Sun Belt Championship game as a senior.

#### Personal:

Born Alysha Angelica Clark on July 7, 1987, in Denver, Colo....Daughter of Kenneth and Jan Clark...Has five siblings, Tonya, Kenneth Jr., Corey (29), Ajia and Arlisha...Majored in electronic media journalism.



# #15 LAUREN JACKSON



Position: Forward/Center Height: 6-5 Weight: 187 WNBA Seasons: 12 From: Australia Birthdate: 5/11/81 Birthplace: Albury, Australia Acquired: Selected by Seattle in the first round (first pick overall) of the 2001 WNBA Draft Twitter: @Laurenej15

#### Career Highlights:

- Two-time WNBA Champion (2004, 2010) and 2010 WNBA Finals MVP
- Three-time Olympic silver medalist with Australian National Team (2000, 2004, 2008). Averaged 15.9 ppg and 8.4 rpg in 2000.
- Olympic bronze medalist (2012)
- Seven-time WNBA All-Star (2001, 2002, 2003, 2005, 2006, 2007, 2011)
- Seven-time All-WNBA First Team (2003, 2004, 2005, 2006, 2007, 2009, 2010)
- Three-time WNBA MVP (2003, 2007, 2010)
- 2007 WNBA Defensive Player of the Year
- Named one of the 15 greatest players in WNBA history during the league's 15th anniversary celebration in 2011
- WNBA All-Decade Team (2006) (Youngest player in WNBA voted to the WNBA's All-Decade Team in 2006)
- Three-time EuroLeague Women's Champion (2008, 2009, 2012 (Ros Casares Valenicia))
- No. 1 overall pick at age of 19, 2001 (Seattle)
- Best WNBA Player ESPY (2004, 2005, 2008)
- Youngest player in WNBA history to score 3,000, 4,000, 5,000 and 6,000 career points
- FIBA World Champion with Australia Opals (2006)
- Ranks in WNBA's all-time top five in points, rebounds and blocks.
- Storm's all-time leader in games, minutes, points, field goals, free throws, rebounds and blocks.

#### CAREER REGULAR SEASON AVERAGES

UANEL			OLAO													
YEAR	TEAM	G	GS	MPG	FG%	<b>3P%</b>	FT%	OFF	DEF	RPG	APG	SPG	BPG	ТО	PF	PPG
2001	SEA	29	29	34.5	0.367	0.310	0.727	2.0	4.7	6.7	1.5	1.9	2.2	1.83	3.34	15.2
2002	SEA	28	28	31.5	0.403	0.350	0.756	2.4	4.4	6.8	1.5	1.1	2.9	1.68	3.39	17.2
2003	SEA	33	33	33.6	0.483	0.317	0.825	2.5	6.8	9.3	1.9	1.2	1.9	2.09	3.21	21.2
2004	SEA	31	31	34.5	0.478	0.452	0.811	2.1	4.6	6.7	1.6	1.0	2.0	2.16	3.00	20.5
2005	SEA	34	34	34.6	0.458	0.288	0.834	2.8	6.4	9.2	1.7	1.1	2.0	1.74	2.94	17.6
2006	SEA	30	30	28.3	0.535	0.377	0.899	2.3	5.3	7.7	1.6	0.8	1.7	1.33	3.00	19.5
2007	SEA	31	31	32.9	0.519	0.402	0.883	2.6	7.1	9.7	1.3	1.0	2.0	1.81	3.00	23.8
2008	SEA	21	21	33.0	0.452	0.295	0.934	1.9	5.1	7.0	1.2	1.5	1.6	1.90	3.19	20.2
2009	SEA	26	26	32.4	0.463	0.430	0.797	1.8	5.2	7.0	0.8	1.5	1.7	1.65	3.73	19.2
2010	SEA	32	32	31.0	0.462	0.346	0.910	2.8	5.5	8.3	1.2	0.9	1.2	1.44	2.84	20.5
2011	SEA	13	13	24.8	0.396	0.311	0.884	0.8	4.1	4.9	0.3	1.0	0.8	1.31	2.54	12.2
2012	SEA	9	9	18.6	0.425	0.207	0.720	0.8	4.8	5.6	0.2	0.4	0.8	1.33	2.22	10.2
2013	NWT															
Career		317	317	32.0	0.460	0.351	0.842	2.2	5.5	7.7	1.4	1.1	1.8	1.73	3.10	18.9
All-Star		7	5	17.6	0.466	0.519	0.857	1.3	2.9	4.1	0.6	1.9	0.9	0.86	1.71	10.6

#### CAREER REGULAR SEASON TOTALS

YEAR	TEAM	G	GS	MIN	FGM-A	3PM-A	FTM-A	OFF	DEF	REB	AST	STL	BLK	то	PF	PTS	
2001	SEA	29	29	1,001	149-406	6 40-129	104-14	3	57	136	193	44	54	64	53	97	442
2002	SEA	28	28	882	186-462	2 42-120	68-90	66	124	190	41	30	81	47	95	482	
2003	SEA	33	33	1,109	254-526	39-123	151-18	3	82	225	307	62	38	64	69	106	698
2004	SEA	31	31	1,070	220-460	) 52-115	142-17	5	64	143	207	51	31	62	67	93	634
2005	SEA	34	34	1,176	206-450	34-118	151-18	1	96	217	313	57	36	67	59	100	597
2006	SEA	30	30	855	193-361	29-77	170-18	9	70	160	230	48	24	51	40	90	585
2007	SEA	31	31	1,020	258-497	7 49-122	174-19	7	80	220	300	40	31	63	56	93	739
2008	SEA	21	21	694	149-330	) 28-95	99-106	39	108	147	26	31	33	40	67	425	
2009	SEA	26	26	843	168-363	3 49-114	114-14	3	48	134	182	22	38	45	43	97	499
2010	SEA	32	32	993	220-476	6 54-156	162-17	8	89	175	264	38	30	38	46	91	656
2011	SEA	13	13	322	53-134	14-45	38-43	11	53	64	4	13	11	17	33	158	
2012	SEA	9	9	167	34-80	6-29	18-25	7	43	50	2	4	7	12	20	92	
2013	NWT																
Career		317	317	10,131	2,090-4,54	5	436-1,243	3 1,391-1	,653	709	1,738	2,447	435	360	586	549	982
6,007																	
All-Star		7	5	123	27-58	14-27	6-7	9	20	29	4	13	6	6	12	74	

# CONTINUED #15 LAUREN JACKSON

#### **Career Highs**

Points: 47 @ Washington 7/24/2007 Field Goals Made: 18 @ Washington 7/24/2007 Field Goals Attempted: 29 vs. Washington 7/3/2001 Three Point Field Goals Made: 5 3 times Three Point Field Goals Attempted: 13 vs. Los Angeles 5/21/2005 Free Throws Made: 15 vs. Los Angeles 8/17/2007 Free Throws Attempted: 16 2 times Offensive Rebounds: 8 2 times Defensive Rebounds: 15 vs. Charlotte 7/31/2003 Total Rebounds: 20 vs. Charlotte 7/31/2003 Assists: 5 4 times Steals: 6 vs. Minnesota 6/19/2009 Blocks: 8 vs. Utah 8/11/2002 Minutes Played: 55 vs. Washington 7/3/2001

#### WNBA Career:

Selected as the first overall pick by the Storm in the 2001 WNBA Draft...Seven-time WNBA All-Star (2001, 2002, 2003, 2005, 2006, 2007 and 2009)...2003, 2007 and 2010 WNBA MVP...2007 WNBA Defensive Player of the Year...Seven-time All-WNBA First Team (2003, 2004, 2005, 2006, 2007, 2009 and 2010)...2001 WNBA Rookie of the Year Runner-up...Member of the 2004 and 2010 WNBA champion Storm...Shares WNBA record for most points in a game (47 at Washington on July 24, 2007) and minutes played in a game (55 vs. Washington on July 3, 2001 – 4OT).

#### 2013 WNBA Season:

Was not on the Storm roster due to suspended contract to allow Jackson to rehab a hamstring injury for the duration of the season.

#### 2012 WNBA Season:

Missed the first half of the season while training with the Australia with the Australian Women's National Basketball Team for the 2012 Olympics in London...Returned to the Storm after the Olympic break... Scored four points in 24 minutes of action in her first appearance of the 2012 WNBA season... Became the fourth woman in WNBA history to score 6,000 points with her layup in the second quarter against San Antonio (9/21/12).

#### 2011 WNBA Season:

Injured June 21 at Tulsa (strained left hip labrum)...expected to miss 8-12 weeks while recovering from surgery that took place June 30 at the Steadman Clinic in Vail, Colo...missed 20 games before returning to action at home, Aug. 20 versus New York...started the game and scored a game-high 20 points in 21 minutes of action...added a season-high seven boards as well...fouled out in that same game, for the first time since the 2009 season.

#### 2010 WNBA Season:

Picked up three Player of the Month and five Player of the Week honors in 2010...That ran her P.O.T.W. total throughout her career to 19, a league record...Second time in her career she's won five of those honors (2007)...Named to the WNBA all-defensive second team...Named both the league and Finals top player...She's the fourth player to acquire both nods in a single season...Voted onto the WNBA team in the 2010 WNBA vs. USA Basketball: The Stars at the Sun but did not play due to injury...Scored a season-high 33 points on July 27 vs. Phoenix...Finished the season ranked 4th in scoring average...Finished the season ranked 7th in rebounds per game...Finished the season ranked 4th in free throw percentage...Finished the season ranked 5th in blocks per game... Streak of seven straight games with 20-plus points snapped on July 25 vs Tulsa...Started in all 32 games played.

#### 2009 WNBA Season:

Chosen by Storm Fans to the Storm All-Decade Team as part of the Seattle Storm's 10th Anniversary...Voted as a starter to the WNBA All-Star Game for the fourth time in her career...Named WNBA Western Conference Player of the Week for the week of June 15-21...Reached the 5,000 career-point milestone Saturday, Aug. 15 in Atlanta, becoming the fourth player in the WNBA to reach the 5,000 career-points milestone...Jackson played in a total of 259 games and was 28 years, 96 days old; the youngest WNBA player to reach 5,000 points in the shortest amount of time... Started in all 26 games played...Missed the last six games of the regular season due to a stress fracture in her back.

#### 2008 WNBA Season:

Named to the All-WNBA second team...Finished second in the WNBA in free throw percentage (0.934)...Missed five games to train with Australian National Team, then missed last eight games of regular season due to having arthroscopic surgery on her right ankle after the Olympics...Finished 10th in WNBA MVP voting...Scored 20-plus points nine times and 30-plus points three times...Finished first on team in scoring (20.2 ppg), rebounds (7.0 rpg) and blocks per game (1.57)...Recorded her only double-double of the season with 20 points and 14 rebounds vs. Phoenix on June 11...Scored season-high 34 points on 15-for-22 shooting vs. Minnesota on July 5.

#### 2007 WNBA Season:

Led the league and posted career highs in scoring (23.8 ppg), rebounding (9.7 rpg) and double-doubles (17)...Named WNBA MVP for the second time in her career and earned WNBA Defensive Player of the Year honors for the first time...Ranked second in the WNBA in blocks (2.03 bpg), third in field-goal percentage (.519), fifth in free-throw percentage (.883) and 13th in three-point percentage (.402)...Scored 30-plus points a WNBA-record nine times...Named Western Conference Player of the Week a WNBA-record five times...Missed three games during the season, one due to illness (June 7) and two for personal reasons (Aug. 7-9), with the Storm going 0-3 in those games...Grabbed the 1,500th rebound of her career at Indiana on June 13...Hit the 250th three-pointer of her career vs. Houston on June 15...Made her sixth All-Star Game appearance on July 15, tallying 14 points

# CONTINUED #15 LAUREN JACKSON

and five rebounds while shooting 4-of-7 from behind the arc...Matched the WNBA record with a career-high 47 points at Washington on July 24... Scored her 4,000th career point vs. Indiana on July 27, becoming the fastest (209 games) and youngest (26 years old) player in league history to reach the milestone...Blocked seven shots vs. Sacramento on July 31, the high game in the league this season...Played just 14 minutes at Sacramento on Aug. 3 after suffering a groin strain in the first half, ending her streak of consecutive games scoring in double figures at 30.

#### 2006 WNBA Season:

Posted career-highs in field-goal percentage (.535, second in WNBA) and free-throw percentage (.899, fourth in WNBA)...Finished first in the league in efficiency rating (23.7), third in blocks (1.70 bpg), fourth in scoring (19.4 ppg), fifth in rebounding (7.6 rpg) and fifth in double-doubles (eight)...Led the Storm in total points, rebounds and blocks...Scored a career-high and franchise-record 35 points at Phoenix on May 25...Scored 19 points vs. Chicago on June 7 to move past the 3,000-point mark for her career, becoming the youngest player (25 years, 27 days old) and the fastest player (162 career games) in league history to reach the milestone...Named to the WNBA's All-Decade Team on June 13...Named Player of the Week for the seventh time in her career on July 5 after averaging 20.5 ppg and 11.0 rpg while shooting 77.8 percent from the field in games on June 27 and July 1...Made her fifth WNBA All-Star appearance on July 12, scoring seven points to go along with four rebounds and a game-high four steals...Scored the game winning basket with 10.2 seconds remaining in the Storm's playoff-clinching win at Detroit on 8/8.

#### 2005 WNBA Season:

Runner up WNBA MVP 2005 Averaged 17.6 ppg, 9.2 rpg, 1.7 apg, 1.1 spg and 1.97 bpg in 34.6 mpg...Named to her fourth WNBA All-Star Team... Named to the All-WNBA First Team for the third consecutive year...Started all 34 games (one of just four Storm players to appear in every game)... Led the WNBA in efficiency at 21.68...Finished second in the league in scoring, second in rebounding, fourth in blocks and fifth in minutes...Co-led the WNBA with 12 double-doubles...Named WNBA Player of the Week on 6/6...Scored a season-high 31 points in a win over Sacramento on 7/3... Grabbed her 1,000th career rebound on 6/22 vs. Connecticut...Hit her 1,000th career field goal on 8/20 at Sacramento, becoming the youngest player in WNBA history to reach the milestone...Received the ESPY Award for "Best WNBA Player of 2004" on 7/17.

#### 2004 WNBA Season:

Runner up WNBA MVP Averaged 20.5 ppg, 6.6 rpg, 1.7 apg, 1.0 spg and 2.07 bpg in 34.5 mpg...Named to the All-WNBA First Team for her second straight year...Led the WNBA in scoring for the second consecutive year...Led the Storm in points, rebounds, three-point field-goal percentage and blocks...Finished 10th in the league in rebounding, third in blocks, third in three-point field-goal percentage (.491), seventh in field-goal percentage (.452) and tied for third in minutes...Scored in double-figures in all 31 games played to extend her streak to 84 consecutive games, the second-longest streak in WNBA history (92 - Cynthia Cooper)...Named WNBA Player of the Week two times (7/19 and 7/26)...Scored her 2,000th career point at Sacramento on 7/15 to become the youngest WNBA player ever to attain the milestone and the second-fastest to the feat at 109 games (90 - Cynthia Cooper)...Scored 20 or more points in a half in three games, including a team-record 23 points vs. Sacramento on 7/3...Missed three games (9/1-4) while on the injured list with a right mid-foot sprain (the Storm went 0-3 during her time on the injured list)...Received the ESPY Award for "Best WNBA Player of 2003" on 7/14.

#### 2003 WNBA Season:

2003 MVP and led the WNBA in scoring at 21.2 points per game. Averaged 21.2 ppg, 9.3 rpg, 1.9 apg, 1.15 spg, 1.94 bpg and 33.6 mpg in 33 games...Named 2003 WNBA MVP, becoming the first international player and youngest ever to garner the league's highest honor...Selected to the All-WNBA First Team for the first time...Led the WNBA in scoring and finished fourth in rebounding, sixth in field-goal percentage (.483), third in blocks and 10th in minutes...Recorded the fifth 20-20 game in WNBA history on 7/31 vs. Charlotte, scoring 23 points and grabbing a career-high and team-record 20 rebounds...Became the youngest player in WNBA history to reach the 1,000-point mark for career scoring vs. Phoenix on 6/7...Selected to her third straight WNBA All-Star Game (first time as a starter)...Named WNBA Player of the Week a league-record-tying three times (6/9, 7/28 and 8/11)...Made a WNBA-record 17 field goals vs. Los Angeles on 8/6...Made a franchise-record and WNBA-season-high 14 free throws vs. San Antonio on 8/12... Recorded 13 double-doubles, including a WNBA-record-tying seven consecutive games with double-doubles (7/25-8/12).

#### 2002 WNBA Season:

Averaged 17.2 ppg, 6.8 rpg, 2.9 bpg, 1.1 spg, 1.5 apg and 31.5 mpg in 28 games...Selected as a reserve for the Western Conference squad at the WNBA All-Star Game for the second straight season...Ranked third in the WNBA in blocks, fourth in scoring and tied for 12th in rebounding...Scored in double-figures in 27 games, including 20 consecutive games to end the regular season (6/26-8/13)...Blocked a career-high and franchise-record eight shots (third-most in WNBA history) vs. Utah on 8/11...Missed four games due to a sprained right ankle (5/30-6/6). 2002 PLAYOFFS: Started both 2002 First Round playoff games against Los Angeles...Averaged 11.5 points, 5.0 rebounds, 1.5 assists, 3.0 blocks and 34.0 minutes...Led team with 19 points in Game 1 loss to Los Angeles on 8/15.

#### 2001 WNBA Season:

Averaged 15.2 ppg, 6.7 rpg, 1.5 apg, 1.86 spg, 2.21 bpg and 34.5 mpg in 29 games...Led all WNBA rookies in scoring, rebounding, steals, blocks and minutes...Named as a reserve on the Western Conference team at the 2001 WNBA All-Star Game in Orlando where she scored 11 points, grabbed three rebounds, handed out one assist and recorded three steals...Finished second behind Portland's Jackie Stiles for the 2001 WNBA Rookie of the Year Award...Selected as a nominee for the 2001 Female Athlete of the Year Award at the 67th Annual Seattle Post-Intelligencer Sports Stars Banquet... Scored a season-high 26 points at L.A. on 8/4...Missed three games due to injury (mild concussion on 6/28 and a sore right shoulder on 8/11 and 8/14)

#### WNBA Career History:

Selected as the first overall pick by the Storm in the 2001 WNBA Draft...Seven-time WNBA All-Star (2001, 2002, 2003, 2005, 2006, 2007, 2009)...2003, 2007 and 2010 WNBA MVP...2007 WNBA Defensive Player of the Year...Seven-time All-WNBA First Team (2003, 2004, 2005, 2006, 2007, 2009, and 2010)...Member of the 2004 and 2010 WNBA champion Storm...Shares WNBA record for most points in a game (47 at Washington on 7/24/07) and minutes played in a game (55 vs. Washington on 7/3/01 – 4OT).

# CONTINUED #15 LAUREN JACKSON

#### Other Experience:

Has made more than 60 international appearances with Australia's national team, the Opals...In 1997, became the youngest member, at age 16, ever to be selected to the Australian women's national basketball team...At 17, became the youngest Australian woman to compete at a major international competition when she averaged 10.9 points and helped her team capture the bronze medal at the 1998 World Championships...Received widespread praise from the international basketball community and became an ambassador for Australian women's basketball as a result of her performance during the 2000 Sydney Olympics, when she recorded 127 points, 23 blocked shots, 12 steals and 67 rebounds...Leading scorer and rebounder on Australia's 2000 silver medal-winning Olympic basketball team...Scored 20 points and grabbed 13 rebounds in the 76-54 loss to the U.S in the gold-medal game...A member of the Australian team that won the silver medal in 2004 in the Athens Olympics...Helped the Opals to a silver-medal finish in the 2008 Beijing Olympics...Led Australia to the 2006 FIBA World Championship...A member of the silver medal-winning Gems team at the Junior World Championships in 1997.

#### Personal:

Full name is Lauren Elizabeth Jackson...Nicknames are "Loz," "Jacko" and "LJ"...Began playing basketball at age 4...Her father Gary and her mother Maree each played for Australia's national teams (Gary in 1975 and Maree from 1974 to 1982)...Won a gold medal with the Australian National Team at the 2006 FIBA World Championships in Brazil and silver medals at the 2004 Olympics in Athens, 2002 FIBA World Championships in China the 2000 Olympics in Sydney...Wears jersey number 15 in honor of her mother (Maree also wore 15 in her playing days)...Has been featured in various national and international sports publications...While at home in Australia, says she enjoys surfing and spending time at the beach...Listens to music such as Beck, Tim Freedman, The Whitlams (an Australian band), Nine Inch Nails and Guns 'N Roses...Lists her favorite Australian foods as Vegemite spread and

# **#2 TEMEKA JOHNSON**



Position: Guard Height: 5-3 Weight: 142 WNBA Seasons: 9 From: LSU Birthdate: 9/6/82 Birthplace: New Orleans, La. Acquired: Signed with the Storm on 2/7/13 Twitter: @QuickDeuce

#### **Career Highlights:**

- WNBA champion (2009)
- 2005 WNBA Rookie of the Year
- Averaging 9.4 points, 4.7 assists, and 3.4 rebounds in two seasons with the Mercury, the best two-year span of her career
- In 2009, her first season with the Mercury recorded career highs in scoring (9.6 ppg) and rebounding (3.5 rpg) (prev. 9.3 ppg and 3.1 rpg, both set in 2005) while shooting a career-high 41.4 percent from three-point range (6th-WNBA)
- Acquired by Phoenix from Los Angeles in a sign-and-trade deal in exchange for a 2010 first-round draft pick on March 26, 2009
- Was acquired by Los Angeles from Washington along with Murriel Page and fifth overall pick in the 2006 draft for Nikki Teasley and eighth overall pick in the 2006 draft on March 1, 2006
- Originally selected by the Washington Mystics with the sixth overall pick in the first round of the 2005 WNBA Draft

#### CAREER REGULAR SEASON AVERAGES

			0													
YEAR	TEAM	G	GS	MPG	FG%	<b>3P%</b>	FT%	OFF	DEF	RPG	APG	SPG	BPG	ТО	PF	PPG
2005	WAS	34	34	28.6	0.458	0.302	0.788	0.4	2.7	3.1	5.2	1.3	0.0	2.59	2.91	9.3
2006	LAS	32	30	25.2	0.402	0.115	0.800	0.5	2.6	3.0	5.0	1.5	0.0	2.19	1.78	8.0
2007	LAS	11	11	18.7	0.330	0.333	0.688	0.4	2.3	2.6	2.7	0.7	0.1	2.82	1.55	6.4
2008	LAS	23	8	17.1	0.347	0.000	0.722	0.5	1.3	1.9	3.1	1.0	0.1	1.61	1.65	4.2
2009	PHO	34	34	26.5	0.445	0.414	0.840	0.2	3.3	3.5	4.6	0.8	0.1	2.24	2.32	9.6
2010	PHO	34	34	27.3	0.411	0.309	0.796	0.6	2.6	3.2	4.7	0.9	0.2	2.03	2.47	9.2
2011	PHO	30	30	23.9	0.435	0.385	0.864	0.3	1.7	2.0	4.4	0.8	0.2	1.90	1.77	6.4
2012	TUL	29	28	28.7	0.416	0.531	0.840	0.6	2.6	3.2	4.7	1.2	0.0	2.72	2.41	12.2
2013	SEA	32	32	27.4	0.429	0.368	0.875	0.4	2.2	2.6	4.0	0.9	0.1	2.66	2.12	10.2
Career		259	241	25.6	0.419	0.361	0.816	0.4	2.4	2.8	4.4	1.0	0.1	2.29	2.18	8.7

#### CAREER REGULAR SEASON TOTALS

YEAR	TEAM	G	GS	MIN	FGM-A	3PM-A	FTM-A	OFF	DEF	REB	AST	STL	BLK	ТО	PF	PTS
2005	WAS	34	34	973	125-273	13-43	52-66	13	91	104	177	44	1	88	99	315
2006	LAS	32	30	815	102-254	3-26	48-60	15	82	97	161	47	1	70	57	255
2007	LAS	11	11	206	29-88	1-3	11-16	4	25	29	30	8	1	31	17	70
2008	LAS	23	8	393	35-101	0-10	26-36	12	31	43	71	24	2	37	38	96
2009	PHO	34	34	901	125-281	36-87	42-50	8	112	120	157	29	4	76	79	328
2010	PHO	34	34	928	122-297	30-97	39-49	19	89	108	160	32	7	69	84	313
2011	PHO	30	30	717	74-170	25-65	19-22	9	51	60	132	24	5	57	53	192
2012	TUL	29	28	833	128-308	34-64	63-75	18	75	93	135	34	1	79	70	353
2013	SEA	32	32	877	114-266	21-57	77-88	13	69	82	127	28	3	85	68	326
Career 565 2,24	48	259	241	6,643	854-2,03	38	163-45	2	377-4	62	111	625	736	1,150	270	25

592

#### **Career Highs**

Points: 26 vs. New York 9/20/2012 Field Goals Made: 10 3 Times Field Goals Attempted: 19 vs. New York 6/28/2013 Three Point Field Goals Made: 4 2 Times Three Point Field Goals Attempted: 7 vs. Los Angeles 9/13/2009 Free Throws Made: 8 4 Times Free Throws Attempted: 9 2 Times Offensive Rebounds: 3 5 Times Defensive Rebounds: 3 5 Times Total Rebounds: 9 @ Phoenix 6/3/2012 Assists: 12 2 Times Steals: 4 5 Times Blocks: 2 2 Times Minutes Played: 38 3 Times

# CONTINUED #2 TEMEKA JOHNSON

#### WNBA Career

Sixth overall draft pick out of LSU in the 2005 WNBA Draft...Has earned a WNBA championship with the Phoenix Mercury in 2009 and was named Rookie of the Year in her first season, with the Washington Mystics...Spent the 2012 season with Tulsa and started 28 of 29 games for the Shock.

#### 2013 WNBA Season:

Was acquired by the Storm on Feb. 7, 2013 ... Set a season-high with 23 points at Phoenix on Aug. 23 ... Reached double-figures in scoring 17 times this season ... Handed out a season-high 10 assists on July 7, 2013 at Washington ... Started and played in 32 games, missing the other two for injury

#### 2012 WNBA Season:

Scored a team high 21 points in the season opener against San Antonio, May 19 ... Scored a season high 26 points in win against New York Sept. 20, going 10-12 from the field... Reached double figures in points 18 times on the season... 2012 Averages: 12.2 ppg, 3.2 rpg, 4.7 apg, 1.2 spg, 28.7 mpg in 29 games played

#### 2011 WNBA Regular Season

#### 2010 WNBA Regular Season

Started all 34 games for the second-straight season and third time in her career (2005)...Averaged 4.7 assists per game, most since 2006 and eighth most in the WNBA...Recorded three double-doubles, one more than her previous five years combined...Tallied a career-high 12 assists June 29 at Atlanta...Ranked seventh in the league with a 2.3 assist/turnover ratio...Scored a career-high 23 points on 10-of-16 shooting (.625) August 13 at Indiana...Scored in double figures 15 times...Re-signed with the Mercury on April 16.

#### 2009 WNBA Regular Season

WNBA champion (2009)...Was one of four players to start all 34 games...Recorded career highs in scoring (9.6 ppg) and rebounding (3.5 rpg) (prev. 9.3 ppg and 3.1 rpg, both set in 2005)...Averaged 4.6 assists per game (T-5th-WNBA)...Shot a career-high 41.4 percent from three-point range (6th-WNBA)...Shot 44.5 percent from the field (29th-WNBA), the best she's shot since 2005 (.458)...Dished 5+ assists a team-high 17 times...Acquired from L.A. in a sign-and-trade deal in exchange for a 2010 first-round draft pick on March 26, 2009.

#### 2008 WNBA Regular Season

In her third season in Los Angeles, appeared in 23 games for the Sparks, starting eight of them...Posted averages of 4.2 points, 1.9 rebounds and 3.1 assists in 17.1 minutes per game...Posted 11 points on 5-11 shooting in 31 minutes (all season highs) at Connecticut on July 24, 2008...Dished five-plus assists six times...Posted playoff averages of 8.0 points, 2.3 rebounds and 3.5 assists in 19.2 minutes per game.

#### 2007 WNBA Regular Season

Missed 23 games, mostly due to injury, but started all 11 games she appeared in...Averaged 6.4 points, 2.6 rebounds and 2.7 assists in 18.7 minutes per game...Recorded a season-high 13 points vs. Washington on August 9, 2007

#### 2006 WNBA Regular Season

Was acquired from Washington along with Murriel Page and fifth overall pick in the 2006 draft for Nikki Teasley and eighth overall pick in the 2006 draft on March 1, 2006...Ranked second in the WNBA in assists (5.0 apg), third in total assists (161) and 13th in total steals (47)...In sophomore season, averaged 8.0 points, 3.0 rebounds and 5.0 assists in 25.3 minutes...Started 30 of the 32 games in which she appeared...Shot a career-high 80.0 percent from the free throw line (48-60)...Tied career-high assists with 11 and scored 4 points in 36 minutes at Seattle on May 21, 2006...Scored a season-high 19 points, dished out 6 assists and grabbed 6 rebounds in 34 minutes vs. Detroit on June 7, 2006

#### 2005 WNBA Regular Season

2005 WNBA Rookie of the Year...Was selected by the Washington Mystics with the sixth overall pick in the first round of the 2005 WNBA Draft... Ranked second in WNBA in assist average (5.2 apg)...Started all 34 games as a rookie for the Washington Mystics...Recorded career-highs in scoring (9.3 ppg), rebounding (3.1 rpg), assists (5.2 apg), field goal percentage (.458) and minutes (28.6 mpg)...Recorded her first career double-double with 13 points and a team-high 11 assists vs. New York on June 1, 2005...Posted a career-high 21 points vs. Indiana on June 18, 2005

#### International/National Team

Spent 2009-10 offseason playing for USO Mondeville in Mondeville, France...Spent 2008-09 offseason playing for Bnot Hasharon in Israel...Spent 2005-06 offseason playing for Lotos Gdynia in Poland...Competed for USA in the World Championship for Young Women in 2003...Acquired by the Tulsa Shock from the Phoenix Mercury in exchange for Andrea Riley - January 12, 2012...Re-signed with the Mercury on April 16, 2010...Acquired by Phoenix from Los Angeles in a sign-and-trade deal in exchange for a 2010 first-round draft pick on March 26, 2009...Selected by Washington in first round (sixth overall) of the WNBA Draft, April 16, 2005...Traded by Washington with Murriel Page to Los Angeles for G Nikki Teasley, March 1, 2006.

#### College:

Attended LSU...Was an All-American Second Team and USBWA All-American her senior year...Voted to AP All-American Honorable Mention in 2004, 2003 and 2002)...Named to the All-SEC First Team her junior and senior years...Was the SEC Tournament MVP in 2003 and was named to the SEC All-Tournament Team in 2003 and 2002...Broke LSU's career assist record, single-season record and tied her own single-game assist mark in the 2003-04 season.

#### Personal:

Full name is Temeka Rochelle Johnson...Goes by "Meek"...Born Sept. 6, 1982 in New Orleans...Daughter of Veronica Johnson...Raised by her grandmother, Jewel Johnson...Has three siblings; Valencia, Earl and Latifah ...Owns a house in Baton Rouge, La. and has a horse, Dreamer, and a dog, Max... Founded and runs the charitable organization, Heaven Opens People's Eyes (HOPE), which provides an outlet for those in need...Initiated the Jewel Johnson Education Scholarship for those looking to pursue a career in education...Honored by Kenner, La., with Temeka Johnson Day, which was April

# **#1 CRYSTAL LANGHORNE**



Position: Forward Height: 6-2 Weight: 185 WNBA Seasons: 6 From: Maryland Birthdate: 10/27/86 Birthplace: Queens, NY. Acquired: Traded to Seattle for Tianna Hawkins and 2014 first-round pick (Bria Hartley) Twitter: @crystalanghorne

74

65

55

408

458

#### Career Highlights:

Effective, productive, consistent and durable post player

Has missed only 6 total games in her entire WNBA career, joining the league in 2008

2009 WNBA Most Improved Player

Three-time WNBA All-Star in 2010, 2011, 2013

Averaged a career high 18.2 points per game in 2013

•Led the team in scoring 19 games in 2013, posting 18 10+ point games in 2013

#### CAREER REGULAR SEASON AVERAGES

OANEL			OLAO		INAGES											
YEAR	TEAM	G	GS	MPG	FG%	3P%	FT%	OFF	DEF	RPG	APG	SPG	BPG	TO	PF	PPG
2008	WAS	34	6	15.6	0.624	0.000	0.549	1.6	2.4	4.0	0.4	0.4	0.2	1.06	1.59	4.8
2009	WAS	34	22	29.8	0.574	0.000	0.689	3.0	4.9	7.9	0.9	1.0	0.4	2.24	2.18	12.0
2010	WAS	34	34	34.1	0.589	0.167	0.772	2.9	6.8	9.7	1.1	0.9	0.2	2.65	2.18	16.3
2011	WAS	31	31	34.3	0.534	0.125	0.711	3.1	4.5	7.6	1.6	1.3	0.5	3.29	2.32	18.2
2012	WAS	31	31	32.2	0.562	0.125	0.641	2.4	3.8	6.3	1.4	1.5	0.1	2.42	2.10	14.7
2013	WAS	34	34	28.6	0.515	0.125	0.651	2.4	4.8	7.2	1.3	0.9	0.3	2.32	1.91	12.0
Career		198	158	29.0	0.558	0.125	0.687	2.5	4.6	7.1	1.1	1.0	0.3	2.31	2.04	12.9
CAREE	ER REGI	JLAR	SEAS	ON TOT	ALS											
YEAR	TEAM	G	GS	MIN	FGM-A	3PM-A	FTM-A	OFF	DEF	REB	AST	STL	BLK	TO	PF	PTS
2008	WAS	34	6	529	68-109	0-0	28-51	53	83	136	15	15	6	36	54	164
2009	WAS	34	22	1,013	163-284	0-2	82-119	101	167	268	29	34	13	76	74	408
2010	WAS	34	34	1.158	221-375		1-6	112-1	15	98	232	330	39	30	7	90
			0-	1,100	221 070	,	1-0	112-1	40	90	202	000	00	00	/	
555		01	04	1,100	221 070	,	1-0	112-1	40	90	202	330	00	00	,	00
	WAS	31	31	1,063	227-425		108-15		96	139	235	51	39	15	, 102	72
555				1												

69-106 81 164

474-690

245

504

45

904

31

10

1,408 221

79

195

**Career Highs** 

WAS

2,554

2013

Career

404

30

Points: 31 vs. Phoenix 6/27/2010 Field Goals Made: 13 2 Times Field Goals Attempted: 24 vs. Phoenix 8/28/2011 Three Point Field Goals Made: 1 4 Times Three Point Field Goals Attempted: 1 32 Times Free Throws Made:9 2 Times Free Throws Attempted: 13 2 Times Offensive Rebounds: 8 @ New York 8/6/2013 Defensive Rebounds: 12 vs. Minnesota 8/13/2010 Total Rebounds: 16 2 Times Assists: 5 3 Times Steals: 5 vs. Los Angeles 6/24/2010 Blocks: 2 4 Times Minutes Played: 45 vs. Los Angeles 8/23/2011

34 34

973

198 158 5,735 1,038-1,859 4-32

169-328 1-8

# CONTINUED #1 CRYSTAL LANGHORNE

#### WNBA Career:

Selected in the first round (6th overall) of the 2008 WNBA Draft by the Washington Mystics, April 9, 2008...

#### 2013 WNBA Season:

Started in all 34 games for the Mystics...averaging 12.0 points per game...grabbing 7.2 rebounds per game (tenth in the league)...shooting .515 from the field (ranked ninth in the league)...averaging 28.6 minutes per game...named a reserve on the 2013 WNBA All-Star Team...scored 20+ points in four games...scored 10+ points in 17 games...

#### 2012 WNBA Season:

Played in 31 games with the Washington Mystics, started in all 31...Averaged 32.2 minutes per game...Scored 14.7 points per game on average ...Averaged 6.3 rebounds per game ...Shot 56% from the field ...Scored 456 points total in 2012

#### 2011 WNBA Regular Season

Started in 31 games...sat out three games due to back pains...ranked fourth in the league in points, averaging a career high 18.2 points per game...led the team in scoring in 19 games, posting 18 10+ points, 10 20+ points and one 30+ point games...finished sixth in the league in rebounds per game (7.6)...led the team in rebounds in 15 games...posted seven 10+ rebound games...posted seven double-doubles this season...ranked first on the team and sixth in the league in total points (563)...ranked third in the league in field goal percentage (.534)...ranked second in the league in minutes per game (34.3)...ranked eighth in the league in total minutes played (1063)...played a career high 45 minutes in an overtime game vs. Los Angeles (8/23)... ranked third in field goals made (227)...was named to the All-Star team as a reserve...

#### 2010 WNBA Regular Season

Started in all 34 games...ranked second in the league in double-doubles (15)...had four consecutive double-doubles (6/24-6/29)...won Eastern Conference Player of the Month honors for the month of June...won Player of the Week honors for games played during the week of June 21...posted a career high five steals in a win over Los Angeles (6/24)...made the first three-pointer of her professional career with 32.9 seconds left in the game against Los Angeles (6/24)...scored a career high 31 points, shooting 13-for-18 from the field (also a career high) in a win over Phoenix on 6/27...tied a career high 16 rebounds in a win over Connecticut (5/30)...scored her 1,000th career point in a win over Atlanta (8/3)...ranked fifth in the league in rebounds per game (9.7)...ranked second in field goal percentage (.589)...ranked second in both minutes per game (34.1) and total minutes played (1158)...ranked third in the league in total rebounds (330)...ranked 10th in points per game (16.3)...scored double digits in 30 games...was in the running for Most Valuable Player of the Year award

#### 2009 WNBA Regular Season

Was named the WNBA's Most Improved Player...led team and ranked third in the league in rebounds per game (7.9)...ranked third in the league in double-doubles (9.0)...ranked second in the league in total rebounds (268.0)...scored a career-high 23 points against the Chicago Sky (9/4/2009)... pulled down a career-high 16 rebounds against the Connecticut Sun (8/14/2009)...played a career-high 41 minutes against the Connecticut Sun (8/14/2009)...scored double double double double double double in 24 games

#### 2008 WNBA Regular Season

Played in every game...started in six of those games...ranked second in the league in field goal percentage (.624)...averaged 15.6 minutes per game... recorded 4.8 points per game and 4.0 rebounds...scored 10 plus points four times...led the team in rebounding twice...scored a career high 17 points against the Seattle Storm (7/6/08) and grabbed a career high 12 rebounds against the Connecticut Sun (9/13/08)...had two double doubles


#### College:

Associated Press and USBWA All-American for the third-consecutive year and second time selected WBCA All-American ... 2008 ACC Player of the Year, Maryland's first since 1989 ... one of only 10 players all-time in league history to be named first team all-conference three times ... Maryland's only four-time All-ACC Tournament pick, garnering a place on the second team for the second-straight year ... first team Senior CLASS All-American ... earned All-American honors by Sports Illustrated, ESPN.com, CBSsportsline.com and Full Court Press ... was named ACC Player of the Week a school-record three times ... second in the league with 15 double-doubles ... received preseason All-American nods from the AP, ESPN.com, Lindy's, Women's Basketball Magazine, CBSsportsline.com, Sporting News, Athlon's and Sports Illustrated ... among ESPN.com's top five centers in the country ... ESPN The Magazine/CoSIDA Academic All-District 2 and second team All-American ... the ACC's Scholar Athlete for women's basketball, All-ACC Academic team and recipient of the Weaver-James-Corrigan Honorary Award, which is given to the student-athlete who plans to continue to play at the Olympic or professional level.

#### Personal:

Full name is Crystal Allison Langhorne...daughter of Juel and Cryhten Langhorne...has an older sister Camille, and two brothers, Cryhten and Chris... oldest brother Cryhten was a four-year letterwinner in basketball at UMES, while Chris lettered at Texas State University

# #11 JASMINE LISTER



Position: Guard Height: 5-4 Weight: 135 WNBA Seasons: R From: Vanderbilt Birthdate: 5/12/92 Birthplace: Corona, Calif. Acquired: Signed a training camp contract with the Storm in April, 2014 Twitter:@JasLister11

#### Career Highlights:

- Named WBCA All-American Honorable Mention.
- Named to postseason All-SEC Second Team by conference's coaches.
- Named WBCA Region 3 All-American nominee.
- Preseason All-SEC selection by the media and coaches.
- Named Player of the Week by espnW, SEC and USBWA for week of Jan. 6-12.
- Became program's all-time leader in minutes played during the game against Missouri on Jan. 30.
- Started every game in her career -- 129 games.

#### CAREER REGULAR SEASON AVERAGES

YEAR TEAM G GS MPG FG% 3P% FT% OFF DEF RPG APG SPG BPG TO PF PPG 2014

#### CAREER REGULAR SEASON TOTALS

YEAR TEAM G GS MIN FGM-A 3PM-A FTM-A OFF DEF REB AST STL BLK TO PF PTS 2014

#### College:

- Named WBCA All-American Honorable Mention.
- Named Player of the Week by espnW, SEC and USBWA for week of Jan. 6-12.
- Became program's all-time leader in minutes played during the game against Missouri on Jan. 30.
- Started every game in her career -- 129 games.

#### Personal:

Has two sisters (Cinnamon and Kayla) and one brother (Jordan). Twin sister Cinnamon plays basketball at Cal State Northridge. Chose Vanderbilt over Nebraska, Oregon, Boise State, Long Beach State and Oregon State. Began playing basketball at age 7. Aspires to go to medical school

# **#20 CAMILLE LITTLE**



Position: Forward Height: 6-2 Weight: 180 WNBA Seasons: 7 From: North Carolina '07 Birthdate: 1/18/85 Birthplace: Winston-Salem, N.C Acquired: Via trade with the Atlanta Dream on June 22, 2008 in exchange for second-round pick in 2009 WNBA Draft. Twitter: @CamilleLittle

#### **Career Highlights:**

• WNBA champion (2010)

• First played under Storm Head Coach Brian Agler her rookie season in San Antonio

• WNBA All-Rookie Team (2007)

#### CAREER REGULAR SEASON AVERAGES

TEAM	G	GS	MPG	FG%	<b>3P</b> %	FT%	OFF	DEF	RPG	APG	SPG	BPG	ТО	PF	PPG
SAN	34	7	20.9	0.412	0.273	0.525	1.7	2.8	4.5	0.7	0.9	0.3	1.18	2.06	3.9
SEA	19	13	23.3	0.532	0.333	0.667	1.5	2.8	4.4	1.4	1.0	0.3	2.21	2.74	9.7
ATL	13	2	17.0	0.420	0.400	0.593	1.4	1.7	3.1	0.7	0.8	0.5	1.38	2.62	4.8
SEA	34	34	30.7	0.471	0.259	0.683	2.2	4.3	6.5	1.0	1.2	0.4	1.97	3.47	10.0
SEA	34	34	24.6	0.500	0.348	0.711	2.1	3.1	5.2	1.4	1.6	0.6	1.76	3.12	10.1
SEA	33	33	26.9	0.464	0.227	0.663	1.4	3.8	5.2	1.6	1.4	0.7	2.27	3.33	9.6
SEA	34	34	27.9	0.474	0.333	0.739	1.5	3.6	5.1	1.9	0.7	0.5	2.74	2.74	11.3
SEA	34	34	30.3	0.437	0.283	0.803	1.9	2.8	4.7	1.4	1.2	0.3	2.38	2.62	10.9
	235	191	26.0	0.468	0.299	0.707	1.8	3.3	5.0	1.3	1.1	0.4	2.03	2.86	9.1
	SAN SEA ATL SEA SEA SEA SEA	SAN         34           SEA         19           ATL         13           SEA         34           SEA         34	SAN         34         7           SEA         19         13           ATL         13         2           SEA         34         34           SEA         34         34           SEA         34         34           SEA         34         33           SEA         34         34           SEA         34         34           SEA         34         34           SEA         34         34           SEA         34         34	SAN         34         7         20.9           SEA         19         13         23.3           ATL         13         2         17.0           SEA         34         34         30.7           SEA         34         34         24.6           SEA         33         33         26.9           SEA         34         34         27.9           SEA         34         34         30.3	SAN         34         7         20.9         0.412           SEA         19         13         23.3         0.532           ATL         13         2         17.0         0.420           SEA         34         34         30.7         0.471           SEA         34         34         24.6         0.500           SEA         33         33         26.9         0.464           SEA         34         34         27.9         0.474           SEA         34         34         30.3         0.437	SAN         34         7         20.9         0.412         0.273           SEA         19         13         23.3         0.532         0.333           ATL         13         2         17.0         0.420         0.400           SEA         34         34         30.7         0.471         0.259           SEA         34         34         26.6         0.500         0.348           SEA         33         33         26.9         0.464         0.227           SEA         34         34         27.9         0.474         0.333           SEA         34         34         20.3         0.420         0.2400	SAN         34         7         20.9         0.412         0.273         0.525           SEA         19         13         23.3         0.532         0.333         0.667           ATL         13         2         17.0         0.420         0.400         0.593           SEA         34         34         30.7         0.471         0.259         0.683           SEA         34         34         24.6         0.500         0.348         0.711           SEA         34         34         26.9         0.464         0.227         0.663           SEA         34         34         27.9         0.474         0.333         0.739           SEA         34         34         20.3         0.437         0.283         0.803	SAN         34         7         20.9         0.412         0.273         0.525         1.7           SEA         19         13         23.3         0.532         0.333         0.667         1.5           ATL         13         2         17.0         0.420         0.400         0.593         1.4           SEA         34         34         30.7         0.471         0.259         0.683         2.2           SEA         34         34         24.6         0.500         0.348         0.711         2.1           SEA         34         34         24.6         0.500         0.348         0.711         2.1           SEA         33         33         26.9         0.464         0.227         0.663         1.4           SEA         34         34         27.9         0.474         0.333         0.739         1.5           SEA         34         34         30.3         0.437         0.283         0.803         1.9	SAN         34         7         20.9         0.412         0.273         0.525         1.7         2.8           SEA         19         13         23.3         0.532         0.333         0.667         1.5         2.8           ATL         13         2         17.0         0.420         0.400         0.593         1.4         1.7           SEA         34         34         30.7         0.471         0.259         0.683         2.2         4.3           SEA         34         34         26.6         0.500         0.348         0.711         2.1         3.1           SEA         34         34         26.9         0.464         0.227         0.663         1.4         3.8           SEA         34         34         27.9         0.474         0.333         0.739         1.5         3.6           SEA         34         34         30.3         0.437         0.283         0.803         1.9         2.8	SAN         34         7         20.9         0.412         0.273         0.525         1.7         2.8         4.5           SEA         19         13         23.3         0.532         0.333         0.667         1.5         2.8         4.4           ATL         13         2         17.0         0.420         0.400         0.593         1.4         1.7         3.1           SEA         34         34         30.7         0.471         0.259         0.683         2.2         4.3         6.5           SEA         34         34         24.6         0.500         0.348         0.711         2.1         3.1         5.2           SEA         34         34         24.6         0.500         0.348         0.711         2.1         3.1         5.2           SEA         33         33         26.9         0.464         0.227         0.663         1.4         3.8         5.2           SEA         34         34         27.9         0.474         0.333         0.739         1.5         3.6         5.1           SEA         34         34         30.3         0.437         0.283         0.803         1	SAN         34         7         20.9         0.412         0.273         0.525         1.7         2.8         4.5         0.7           SEA         19         13         23.3         0.532         0.333         0.667         1.5         2.8         4.4         1.4           ATL         13         2         17.0         0.420         0.400         0.593         1.4         1.7         3.1         0.7           SEA         34         34         30.7         0.471         0.259         0.683         2.2         4.3         6.5         1.0           SEA         34         34         24.6         0.500         0.348         0.711         2.1         3.1         5.2         1.4           SEA         33         33         26.9         0.464         0.227         0.663         1.4         3.8         5.2         1.6           SEA         34         34         27.9         0.474         0.333         0.739         1.5         3.6         5.1         1.9           SEA         34         34         30.3         0.437         0.283         0.803         1.9         2.8         4.7         1.4 <th>SAN         34         7         20.9         0.412         0.273         0.525         1.7         2.8         4.5         0.7         0.9           SEA         19         13         23.3         0.532         0.333         0.667         1.5         2.8         4.4         1.4         1.0           ATL         13         2         17.0         0.420         0.400         0.593         1.4         1.7         3.1         0.7         0.8           SEA         34         34         30.7         0.471         0.259         0.683         2.2         4.3         6.5         1.0         1.2           SEA         34         34         24.6         0.500         0.348         0.711         2.1         3.1         5.2         1.4         1.6           SEA         34         34         24.6         0.500         0.348         0.711         2.1         3.1         5.2         1.4         1.6           SEA         33         33         26.9         0.464         0.227         0.663         1.4         3.8         5.2         1.6         1.4           SEA         34         34         27.9         0.474</th> <th>SAN         34         7         20.9         0.412         0.273         0.525         1.7         2.8         4.5         0.7         0.9         0.3           SEA         19         13         23.3         0.532         0.333         0.667         1.5         2.8         4.4         1.4         1.0         0.3           ATL         13         2         17.0         0.420         0.400         0.593         1.4         1.7         3.1         0.7         0.8         0.5           SEA         34         34         30.7         0.471         0.259         0.683         2.2         4.3         6.5         1.0         1.2         0.4           SEA         34         34         24.6         0.500         0.348         0.711         2.1         3.1         5.2         1.4         1.6         0.6           SEA         33         33         26.9         0.464         0.227         0.663         1.4         3.8         5.2         1.6         1.4         0.7           SEA         34         34         27.9         0.474         0.333         0.739         1.5         3.6         5.1         1.9         0.7<th>SAN         34         7         20.9         0.412         0.273         0.525         1.7         2.8         4.5         0.7         0.9         0.3         1.18           SEA         19         13         23.3         0.532         0.333         0.667         1.5         2.8         4.4         1.4         1.0         0.3         2.21           ATL         13         2         17.0         0.420         0.400         0.593         1.4         1.7         3.1         0.7         0.8         0.5         1.38           SEA         34         34         30.7         0.471         0.259         0.683         2.2         4.3         6.5         1.0         1.2         0.4         1.97           SEA         34         34         24.6         0.500         0.348         0.711         2.1         3.1         5.2         1.4         1.6         0.6         1.76           SEA         34         34         24.6         0.500         0.348         0.711         2.1         3.1         5.2         1.4         1.6         0.6         1.76           SEA         33         33         26.9         0.464         0.227</th><th>SAN         34         7         20.9         0.412         0.273         0.525         1.7         2.8         4.5         0.7         0.9         0.3         1.18         2.06           SEA         19         13         23.3         0.532         0.333         0.667         1.5         2.8         4.4         1.4         1.0         0.3         2.21         2.74           ATL         13         2         17.0         0.420         0.400         0.593         1.4         1.7         3.1         0.7         0.8         0.5         1.38         2.62           SEA         34         34         30.7         0.471         0.259         0.683         2.2         4.3         6.5         1.0         1.2         0.4         1.97         3.47           SEA         34         34         24.6         0.500         0.348         0.711         2.1         3.1         5.2         1.4         1.6         0.6         1.76         3.12           SEA         33         33         26.9         0.464         0.227         0.663         1.4         3.8         5.2         1.6         1.4         0.7         2.27         3.33</th></th>	SAN         34         7         20.9         0.412         0.273         0.525         1.7         2.8         4.5         0.7         0.9           SEA         19         13         23.3         0.532         0.333         0.667         1.5         2.8         4.4         1.4         1.0           ATL         13         2         17.0         0.420         0.400         0.593         1.4         1.7         3.1         0.7         0.8           SEA         34         34         30.7         0.471         0.259         0.683         2.2         4.3         6.5         1.0         1.2           SEA         34         34         24.6         0.500         0.348         0.711         2.1         3.1         5.2         1.4         1.6           SEA         34         34         24.6         0.500         0.348         0.711         2.1         3.1         5.2         1.4         1.6           SEA         33         33         26.9         0.464         0.227         0.663         1.4         3.8         5.2         1.6         1.4           SEA         34         34         27.9         0.474	SAN         34         7         20.9         0.412         0.273         0.525         1.7         2.8         4.5         0.7         0.9         0.3           SEA         19         13         23.3         0.532         0.333         0.667         1.5         2.8         4.4         1.4         1.0         0.3           ATL         13         2         17.0         0.420         0.400         0.593         1.4         1.7         3.1         0.7         0.8         0.5           SEA         34         34         30.7         0.471         0.259         0.683         2.2         4.3         6.5         1.0         1.2         0.4           SEA         34         34         24.6         0.500         0.348         0.711         2.1         3.1         5.2         1.4         1.6         0.6           SEA         33         33         26.9         0.464         0.227         0.663         1.4         3.8         5.2         1.6         1.4         0.7           SEA         34         34         27.9         0.474         0.333         0.739         1.5         3.6         5.1         1.9         0.7 <th>SAN         34         7         20.9         0.412         0.273         0.525         1.7         2.8         4.5         0.7         0.9         0.3         1.18           SEA         19         13         23.3         0.532         0.333         0.667         1.5         2.8         4.4         1.4         1.0         0.3         2.21           ATL         13         2         17.0         0.420         0.400         0.593         1.4         1.7         3.1         0.7         0.8         0.5         1.38           SEA         34         34         30.7         0.471         0.259         0.683         2.2         4.3         6.5         1.0         1.2         0.4         1.97           SEA         34         34         24.6         0.500         0.348         0.711         2.1         3.1         5.2         1.4         1.6         0.6         1.76           SEA         34         34         24.6         0.500         0.348         0.711         2.1         3.1         5.2         1.4         1.6         0.6         1.76           SEA         33         33         26.9         0.464         0.227</th> <th>SAN         34         7         20.9         0.412         0.273         0.525         1.7         2.8         4.5         0.7         0.9         0.3         1.18         2.06           SEA         19         13         23.3         0.532         0.333         0.667         1.5         2.8         4.4         1.4         1.0         0.3         2.21         2.74           ATL         13         2         17.0         0.420         0.400         0.593         1.4         1.7         3.1         0.7         0.8         0.5         1.38         2.62           SEA         34         34         30.7         0.471         0.259         0.683         2.2         4.3         6.5         1.0         1.2         0.4         1.97         3.47           SEA         34         34         24.6         0.500         0.348         0.711         2.1         3.1         5.2         1.4         1.6         0.6         1.76         3.12           SEA         33         33         26.9         0.464         0.227         0.663         1.4         3.8         5.2         1.6         1.4         0.7         2.27         3.33</th>	SAN         34         7         20.9         0.412         0.273         0.525         1.7         2.8         4.5         0.7         0.9         0.3         1.18           SEA         19         13         23.3         0.532         0.333         0.667         1.5         2.8         4.4         1.4         1.0         0.3         2.21           ATL         13         2         17.0         0.420         0.400         0.593         1.4         1.7         3.1         0.7         0.8         0.5         1.38           SEA         34         34         30.7         0.471         0.259         0.683         2.2         4.3         6.5         1.0         1.2         0.4         1.97           SEA         34         34         24.6         0.500         0.348         0.711         2.1         3.1         5.2         1.4         1.6         0.6         1.76           SEA         34         34         24.6         0.500         0.348         0.711         2.1         3.1         5.2         1.4         1.6         0.6         1.76           SEA         33         33         26.9         0.464         0.227	SAN         34         7         20.9         0.412         0.273         0.525         1.7         2.8         4.5         0.7         0.9         0.3         1.18         2.06           SEA         19         13         23.3         0.532         0.333         0.667         1.5         2.8         4.4         1.4         1.0         0.3         2.21         2.74           ATL         13         2         17.0         0.420         0.400         0.593         1.4         1.7         3.1         0.7         0.8         0.5         1.38         2.62           SEA         34         34         30.7         0.471         0.259         0.683         2.2         4.3         6.5         1.0         1.2         0.4         1.97         3.47           SEA         34         34         24.6         0.500         0.348         0.711         2.1         3.1         5.2         1.4         1.6         0.6         1.76         3.12           SEA         33         33         26.9         0.464         0.227         0.663         1.4         3.8         5.2         1.6         1.4         0.7         2.27         3.33

#### CAREER REGULAR SEASON TOTALS

YEAR	TEAM	G	GS	MIN	FGM-A	3PM-A	FTM-A	OFF	DEF	REB	AST	STL	BLK	ТО	PF	PTS	
2007	SAN	34	7	711	54-131	3-11	21-40	57	95	152	23	30	11	40	70	132	
2008	SEA	19	13	442	75-141	5-15	30-45	29	54	83	27	18	6	42	52	185	
2008	ATL	13	2	221	21-50	4-10	16-27	18	22	40	9	10	7	18	34	62	
2009	SEA	34	34	1,044	124-263	7-27	86-126	75	147	222	35	39	13	67	118	341	
2010	SEA	34	34	838	128-256	8-23	81-114	72	104	176	48	55	21	60	106	345	
2011	SEA	33	33	887	129-278	5-22	55-83	46	125	171	54	45	22	75	110	318	
2012	SEA	34	34	947	130-274	11-33	113-15	3	52	123	175	63	24	17	93	93	384
2013	SEA	34	34	1,030	121-277	13-46	114-14	2	65	96	161	47	42	9	81	89	369
Career		235	191	6,120	782-1,6	70	56-187	516-7	'30	414	766	1,180	306	263	106	476	672
2,136																	

#### **Career Highs**

Points: 28 @ Tulsa 9/8/2012 Field Goals Made: 12 @ Tulsa 9/8/2012 Field Goals Attempted: 17 @ Tulsa 9/8/2012 Three Point Field Goals Made: 3 vs. Washington 6/18/2013 Three Point Field Goals Attempted: 5 vs. Washington 6/18/2013 Free Throws Made: 10 2 Times Free Throws Attempted: 12 2 Times Offensive Rebounds: 6 3 Times Defensive Rebounds: 11 vs. Atlanta 8/29/2009 Total Rebounds: 15 vs. Atlanta 8/29/2009 Assists: 7 vs. Tulsa 9/6/2012 Steals: 5 vs. Los Angeles 6/11/2010 Blocks: 4 @ Washington 7/3/2011 Minutes Played: 51 vs. Los Angeles 7/22/2009

# CONTINUED #20 CAMILLE LITTLE

#### WNBA Career:

Selected in the second round (17th overall) in the 2007 WNBA Draft... Traded to Seattle on June 22, 2008...Finished the 2006 season ranked sixth in steals per game...Reached 1,000 career points on Aug. 7 vs. Tulsa ... Grabbed her 1,000th career rebound on Sept. 16 against Connecticut ... Scored her 2,000th career point on Aug. 6, 2013 at Phoenix.

#### 2013 WNBA Season:

Scored a season-high 23 points at San Antonio on June 21, 2013 ... Set new career-highs on June 18, 2013 vs. Washington in three-point field goals made, (3) and attempted, (5) ... Was one of three Storm players to start all 34 regular season games (Tina Thompson, Tanisha Wright) ... Scored her 2,000th career point on Aug. 6, 2013 at Phoenix ... Recorded three double-doubles ... Ended the season with 114 (114-142) made free throws, the most she's ever connected on in a season.

#### 2012 WNBA Season:

Recorded her 200th steal and 200th assist at Los Angeles, May 22... Registered her 1500th career point in the contest... Topped her career high of 27 by one with a 28 point, nine rebound performance at Tulsa (9/8/12)... Grabbed her 1,000th career rebound on Sept. 16 against Connecticut... Storm leader in double digit point games with 19... Led Storm in rebounds on 11 occasions... Second on the team in scoring with 11.3 ppg...Started all 34 games.

#### 2011 WNBA Season:

Scored 18 points in the Storm's season opener June 4 vs. Phoenix...started but played just under 4 minutes in loss at Minnesota... Aug. 5...posted a season-high in points with 19 at home vs. Tulsa, 8/11...Led the Storm in points (17), rebounds (5), and assists (5) in the last regular-season game vs. Chicago on 9/11.

#### 2010 WNBA Season:

Averaged 10.1 ppg, 5.2 rpg, 1.4 apg and 24.6 mpg in 34 games...Scored a season-high 22 points on August 21 vs. Los Angeles...Finished the season ranked 10th in free throw percentage... Finished the season ranked 6th in steals per game.....Scored 10-plus points 20 times...Pulled down 10-plus rebounds 1 time...Reached 1,000 career points on August 7 vs. Tulsa...Started in all 34 games played.

#### 2009 WNBA Season:

Finished the season tied for eighth in the WNBA in total rebounds (222)...Led the team in scoring four times...Led the team in rebounds 14 times... Scored 10-plus points 17 times, including a season-high 20 points Aug 4 vs. Phoenix...Pulled down 10-plus rebounds five times...Recorded three double-doubles (points and rebounds)...Grabbed a career-high 15 rebounds vs. Atlanta Aug. 29...Played a career-high 51 minutes July 22 vs. Los Angeles...Only Storm player to start in all 34 games.

#### 2008 WNBA Season:

Averaged 12.2 ppg, 5.6 rpg in 13 starts for the Storm after being traded from Atlanta on June 22...In less than a full season in Seattle, Little established herself as one of the Storm's all-time biggest acquisitions...stepped into the starting lineup when Lauren Jackson missed the final 13 games of the season...As a starter, averaged 12.2 points and 5.6 rebounds on 52.9 percent shooting, helping the Storm survive without Jackson.

#### 2007 WNBA Season:

Averaged 3.0 ppg, 4.5 rpg, and 20.9 mpg in her rookie season with the Silver Stars...Shot 41.2% from the field...Little first played under Storm Head Coach Brian Agler when he was an assistant in San Antonio during her rookie season, which resulted in her being named to the WNBA's All-Rookie Team.

Selected by the San Antonio Silver Stars in the second round (17th overall) in the 2007 WNBA Draft ... Traded to the Atlanta Dream with the rights to Chioma Nnamaka and a 2009 first-round pick in exchange for Ann Wauters, Morenike Atunrase and a 2009 second-round pick ... Traded to the Seattle Storm for a 2009 second-round pick on June 22, 2008.

#### College:

A four-time all-ACC selection, tallied more than 1,700 points, 800 rebounds, 250 assists and 250 steals during her collegiate career...As a senior, averaged 13.7 points and 5.9 rebounds per game along with totaling 99 steals to help guide the Tar Heels to the Final Four...Ranked among the top 20 all-time at UNC in scoring...Named an honorable mention All-American by the Associated Press following her junior year...Averaged 11.7 points and 5.5 rebound as a junior...As a sophomore, averaged 13.3 points and 8.0 rebounds in the ACC tournament...Named the 2004 ACC Rookie of the Year... Was the only freshman selected as a finalist for Kodak All-America honors...Became the first Tar Heel to be named first team All-ACC as a freshman... Started every game as a freshman, except Senior Day.

#### Personal:

Full name is Marissa Camille Little...Parents are Robert and Elaine Little...Has a sister, Brandi...Father played for the Harlem Globetrotters...Named Associated Press North Carolina Player of the Year as a high school senior...Two-time North Carolina Gatorade Player of the Year as a prep athlete... Led her high school to a state championship with a 30-0 record in 2001...Member of the National Honor Society...Voted Prom Queen as a high school senior...Majored in communication studies.

# #4 JENNA O'HEA



Position: Guard/Forward Height: 6-1 Weight: 174 WNBA Seasons: 3 From: Australia Birthdate: 6/6/87 Birthplace: Tratalgon, Victoria, Australia Acquired: Via trade with the Los Angeles Sparks on April 1, 2014 in exchange for a 2015 WNBA Draft second round draft pick. Twitter: @JennaOHea

672

#### **Career Highlights:**

Ranks #17 in the WNBA in Three-Point Field Goals Made

Ranks #15 in the WNBA in Three-Point Field Goals Per 40 Minutes

Had a Career high 11 rebounds vs. San Antonio in July 18, 2011

Had a Career high 15 points @ Minnesota in September 4, 2012

#### CAREER REGULAR SEASON AVERAGES

YEAR	TEAM	G	GS	MPG	FG%	<b>3P</b> %	FT%	OFF	DEF	RPG	APG	SPG	BPG	то	PF	PPG
2011	LAS	31	5	16.4	0.434	0.444	0.786	0.5	1.0	1.5	1.3	0.4	0.2	0.84	1.48	4.8
2012	LAS	8	0	18.0	0.520	0.500	0.714	1.0	1.5	2.5	2.0	0.4	0.1	0.75	1.75	4.8
2013	LAS	29	0	13.7	0.438	0.500	0.667	0.4	1.3	1.7	1.1	0.3	0.2	0.59	1.31	3.0
Career		68	5	15.4	0.446	0.470	0.740	0.5	1.2	1.7	1.3	0.4	0.2	0.72	1.44	4.0

#### CAREER REGULAR SEASON TOTALS

YEAR	TEAM	G	GS	MIN	FGM-A	3PM-A	FTM-A	OFF	DEF	REB	AST	STL	BLK	то	PF	PTS
2011	LAS	31	5	507	49-113	28-63	22-28	15	32	47	40	12	5	26	46	148
2012	LAS	8	0	144	13-25	7-14	5-7	8	12	20	16	3	1	6	14	38
2013	LAS	29	0	398	28-64	20-40	10-15	12	38	50	31	10	6	17	38	86
Career		235	191	6,120	782-1,67	70	56-187	516-7	30	414	766	1,180	306	263	106	476
2,136																

#### **Career Highs**

Points: 15 @ Minnesota 9/4/2012 Field Goals Made: 5 2 TImes Field Goals Attempted: 8 3 Times Three Point Field Goals Made: 4 2 Times Three Point Field Goals Attempted: 5 4 Times Free Throws Made: 3 @ Minnesota 8/20/2011 Free Throws Attempted: 5 @ Minnesota 8/20/2011 Offensive Rebounds: 3 2 Times Defensive Rebounds: 8 vs. San Antonio 7/18/2011 Total Rebounds: 11 vs. San Antonio 7/18/2011 Assists: 5 2 TImes Steals: 3 vs. San Antonio 9/6/2011 Blocks: 2 @ San Antonio 7/12/2011 Minutes Played: 30 vs. Phoenix 9/15/2013

# CONTINUED #6 JENNA O'HEA

#### WNBA Career:

Selected in the second round (17th overall) in the 2007 WNBA Draft... Traded to Seattle on June 22, 2008...Finished the 2006 season ranked sixth in steals per game...Reached 1,000 career points on Aug. 7 vs. Tulsa ... Grabbed her 1,000th career rebound on Sept. 16 against Connecticut ... Scored her 2,000th career point on Aug. 6, 2013 at Phoenix.

#### 2013 WNBA Season:

Played in 29 games with the LA Sparks in 2013...Came off bench to average 13.7 minutes per game...Shot 43% from the field ...Shot 50% from the three-point line

#### 2012 WNBA Season:

Played 8 games...Averaged 4.8 points, 2.5 rebounds and 2.0 assists...Scored a career-high 15 points vs. Minnesota on Sept. 4...Missed the first 25 games of the season to train and play for the Australia National Team...Played all four postseason games with the Sparks...Averaged 2.3 points, 1.3 assists, 1.8 rebounds and 17.8 minutes.

#### 2011 WNBA Season:

Averaged 4.8 points, 1.5 rebounds and 1.3 assists in 31 games as a rookie...Ranked second in the WNBA in three-point field goal percentage at .444... Four double-digit scoring efforts, including career-high 14 points on July 28 at Atlanta, shooting 5-of-7 from long-range...First career double-double was 12-point, 11-rebound effort in July 17 win at San Antonio...Made five consecutive starts beginning Aug. 18 vs. Indiana.

#### Club:

In 2010-11, O'Hea averaged 12.1 points, 4.0 rebounds and 5.1 assists over 15 games in her second season with the Bulleen Melbourne Boomers, helping the club win the first WNBL title in its 26-year history...Earned her back-to-back selections to the WNBL's All-Star Five (2010-11 and 2009-10), which is analogous to the All-WNBA First Team...In 2009-10, ranked amongst the league's top ten players in assists (3rd-4.7), free throw percentage (3rd -83.6%), defensive rebounds (10th-4.6)... Also in 2009, she played with French club Arras...In 2004, O'Hea was named WNBL Betty Watson Rookie of the Year while playing with the Australian Institute of Sport.

#### Australian National Team:

Made her debut with the Senior National Team in 2009 and was named to the Opals' 2010 FIBA World Championship squad...Over nine tournament games in Spain she averaged 5.9 points, 2.8 rebounds and 1.4 assists en route to Australia's fifth-place finish...Scored six points in 22 minutes in a group stage loss to the United States on Sept. 29, 2010...In a pre-World Championships exhibition win over the Americans 12 days earlier she poured in a game-high 24 points...Led the Australian U-20 Sapphires in scoring at the 2007 World Championship, averaging 16.5 points per game which was also fourth best in the tournament.

#### Personal:

Born on June 6, 1987 in Traralgon, Victoria, Australia...Grew up in Melbourne...The daughter of John and Marie O'Hea has two brothers, Matthew and Luke...Enjoys shopping and going to the beach, as well as rooting on the Carlton Blues of Australian Rules Football.

# **#13 MICHELLE PLOUFFE**



Position: Forward Height: 6-4 Weight: 175 WNBA Seasons: R From: Utah Birthdate: 9/15/92 Birthplace: Edmonton, Alberta, Canada. Acquired: selected by Seattle in the second round (19th overall) of the2014 WNBA Draft Twitter: @plouffey 15

#### **Career Highlights:**

- Pac-12 All-Conference pick by both coaches and media
- Pac-12 All-Defensive Team selection by coaches
- MWC Freshman of the Year
- Three-time All-Pac-12 selection
- Second in school history with 2,100 career points

#### CAREER REGULAR SEASON AVERAGES

YEAR	TEAM G	GS	MPG	FG%	<b>3P%</b>	FT%	OFF	DEF	RPG	APG	SPG	BPG	ТО	PF	PPG
2014															

#### CAREER REGULAR SEASON TOTALS

YEAR TEAM G GS MIN FGM-A 3PM-A FTM-A OFF DEF REB AST STL BLK TO PF PTS 2014

#### College:

Three-time All-Pac-12 selection ... 2014 Pac-12 All-Defensive Team ... espnW National Player of the Week on Dec. 16 ... Pac-12 Player of the Week on Dec. 16 ... Naismith Award Early Season Watch List selection ... Sporting News Preseason All-American Third Team ... NCAA Senior CLASS Award nominee ... Associated Press honorable mention All-American in 2012 and 2013 ... 2,100 career points and a school-record 1,155 rebounds ... one of three Utes to accumulate over 2,000 points and 1,000 rebounds over their respective careers at Utah ... second in school history with 2,100 career points and is the fourth player in school history to join the 2,000-point club ... also second in school history in career blocks (149), tied for second (8.8 with Amber McEwen from 1994-96) in rebounding average and fourth in scoring average (15.8). She owns the school record in field goals attempted (1,863) ... stands sixth in school history with 276 offensive rebounds and was eighth in school history with 488 career 3-point field goal attempts.

#### Personal:

Daughter of Laurie and Daryl Plouffe ... four siblings ... twin sister Katherine plays basketball at Marquette ... older sister Andrea played basketball at the University of Washington ... born Sept. 15, 1992 ... majoring in communications.

# #45 NOELLE QUINN



Position: Guard Height: 6-0 Weight: 175 WNBA Seasons: 7 From: UCLA '07 Birthdate: 1/3/85 Birthplace: Los Angeles, Calif. Acquired: Signed with the Storm on 2/7/13 Twitter: @IAmSoLA45

#### Career Highlights:

- Averaged career highs in points (10.2), rebounds (4.0) and minutes (32.5) in 2010
- Played in 34 games in 2009

Recorded a season high eight assists vs. Atlanta July 9, 2008

- Grabbed a career high 14 assist vs. San Antonio on Aug. 19, 2007
- Signed with the Seattle Storm in February, 2013

#### CAREER REGULAR SEASON AVERAGES

YEA	R TEAM	G	GS	MPG	FG%	<b>3P%</b>	FT%	OFF	DEF	RPG	APG	SPG	BPG	ΤΟ	PF	PPG
2007	MIN	34	19	19.7	0.298	0.184	0.625	0.5	2.1	2.6	4.4	0.9	0.4	1.97	1.18	2.8
2008	MIN	32	25	16.7	0.398	0.313	0.667	0.4	1.8	2.2	2.5	0.7	0.1	1.44	1.03	3.6
2009	LAS	34	9	27.3	0.471	0.312	0.811	1.0	2.6	3.6	3.5	1.2	0.3	1.50	1.74	8.4
2010	LAS	34	34	32.5	0.443	0.402	0.776	0.8	3.2	4.0	2.8	1.0	0.3	1.38	1.62	10.2
2011	LAS	33	23	20.6	0.390	0.397	0.818	0.3	1.5	1.8	2.0	0.6	0.1	0.73	0.79	5.1
2012	WAS	30	18	22.2	0.396	0.403	0.731	0.6	2.3	2.9	1.8	0.7	0.2	0.97	1.07	6.5
2013	SEA	34	15	25.6	0.354	0.232	0.842	0.6	4.2	4.9	1.6	0.8	0.2	1.24	1.15	5.4
Caree	er	231	143	23.6	0.405	0.336	0.766	0.6	2.5	3.1	2.7	0.8	0.2	1.32	1.23	6.0

#### CAREER REGULAR SEASON TOTALS

YEAR	TEAM	G	GS	MIN	FGM-A 3PM	-A FTM-/	A OFF	DEF	REB	AST	STL	BLK	ТО	PF	PTS	
2007	MIN	34	19	670	37-124 7-38	15-24	18	71	89	148	29	13	67	40	96	
2008	MIN	32	25	533	47-118 10-3	2 12-18	12	57	69	81	21	2	46	33	116	
2009	LAS	34	9	929	115-244 24-7	7 30-37	33	89	122	118	40	11	51	59	284	
2010	LAS	34	34	1,104	137-309 35-8	7 38-49	26	109	135	96	35	11	47	55	347	
2011	LAS	33	23	681	64-164 23-5	8 18-22	11	48	59	65	21	2	24	26	169	
2012	WAS	30	18	666	72-182 31-7	7 19-26	18	70	88	54	22	6	29	32	194	
2013	SEA	34	15	870	70-198 13-5	6 32-38	21	144	165	56	28	8	42	39	185	
Career		231	143	5,453	542-1,339	143-4	25	164-2	214	139	588	727	618	196	53	
284 1,39	91															

306

#### **Career Highs**

Points: 24 vs. New York 6/29/2010 Field Goals Made: 9 vs. New York 6/29/2010 Field Goals Attempted: 17 vs. Phoenix 7/1/2012 Three Point Field Goals Made: 5 vs. Phoenix 8/12/2011 Three Point Field Goals Attempted: 7 vs. Phoenix 8/12/2011 Free Throws Made: 6 2 Times Free Throws Attempted: 8 vs. Seattle 8/7/2007 Offensive Rebounds: 5 @ Phoenix 6/19/2009 Defensive Rebounds: 11 vs. San Antonio 8/11/2013 Total Rebounds: 11 vs. San Antonio 8/11/2013 Assists: 14 vs. San Antonio 8/19/2007 Steals: 5 2 Times Blocks: 3 @ Los Angeles 8/12/2007 Minutes Played: 42 vs. Seattle 8/6/2009

38

# CONTINUED #45 NOELLE QUINN

#### WNBA Career:

Averaged a career high 10.2 ppg in 2010...Scored a career high 24 points against New York on June 29, 2010...Dished a career high 14 assists vs. San Antonio in 2007.

#### 2013 WNBA Season:

Started 15 games for Seattle and played in all 34 regular season contests ... Averaged a career-high 4.9 rebounds per game ... Grabbed a game-high and career-high 11 rebounds vs. San Antonio on Aug. 11, 2013 ... Scored a season-high 14 points at San Antonio on Aug. 25, 2013.

#### 2012 WNBA Season:

Scored a season high 18 points against Phoenix on July 1...scored in double digits nine times...Played in 30 games and started 18...2012 Averages: 6.9 ppg, 2.9 rpg, 1.8 apg, 22.2 mpg in 30 games played.

#### 2011 WNBA Season:

Played for Russian powerhouse Spartak MR Vidnoe this offseason...Averaged 6.1 points, 2.9 rebounds and 1.8 assists in domestic play and 5.9 points, 3.8 boards and 2.0 assists in the EuroLeague...Finished runners-up in both competitions

#### 2010 WNBA Season:

Averaged career highs in points (10.2), rebounds (4.0) and minutes (32.5)...Ranked fifth in the WNBA in total minutes (1104.0) and ninth in three-point field-goal percentage (40.2%)...Scored a career-high 24 points vs. New York on June 29.

#### 2009 WNBA Season:

Averaged 8.4 points, 3.6 rebounds, 3.5 assists in 27.3 minutes per game...Played in 34 games, starting in nine of them.

#### 2008 WNBA Season:

Averaged 3.6 points, 2.2 rebounds, 2.5 assists in 16.7 minutes per game...Recorded a season high eight assists vs. Atlanta July 9...Started 25 games for the Lynx

#### 2007 WNBA Season:

Missed part of rookie season with injury...Grabbed a career high 14 assist vs. San Antonio on Aug. 19...Averaged 2.8 points, 2.6 rebounds, 4.4 assists in 19.7 minutes per game.

#### College:

Was one of 12 finalists for the State Farm Wade Trophy as a senior...Named to the WBCA/Kodak All-Region 8 team...Earned First-Team All-Pac-10 recognition for the third time in her career...Named honorable mention All-America (AP)...Named honorable mention WBCA/Kodak All-America team...... Earned honorable mention AP All-America status in 2005-06 Was honorable mention All-Pac-10 selection...Invited to the USA Basketball World University Games Trials...Selected Pac-10 Freshman of the Year and first-team All-Pac-10 in 2003-04.

#### Personal:

Full name is Noelle Monique Quinn...Born on Jan. 3, 1985 in Los Angeles...Parents are Eugene Jackson and Golden Quinn...Mother has been a Sparks



# **#8 ANGEL ROBINSON**



Position: Forward Height: 6-5 Weight: 193 WNBA Seasons: R From: Georgia Birthdate: 4/20/87 Birthplace: Marietta, Ga. Acquired: Signed with Storm the 2014 offseason Twitter: @angelrobinson33

#### Career Highlights:

Named Freshman All-SEC

- Led the SEC in rebounding in 2008-09 while averaging 9.3 rpg

Is No. 4 in blocked shots and No. 5 in rebounds on Georgia's career leaders ledgers.

#### CAREER REGULAR SEASON AVERAGES

YEAR	TEAM G	GS	MPG	FG%	<b>3P</b> %	FT%	OFF	DEF	RPG	APG	SPG	BPG	то	PF	PPG
2014	SEA														

#### CAREER REGULAR SEASON TOTALS

YEAR TEAM G GS MIN FGM-A 3PM-A FTM-A OFF DEF REB AST STL BLK TO PF PTS 2014 SEA

#### College:

After receiving her bachelor's degree in Child and Family Development in August 2009, enrolled in graduate school to pursue a master's in Adult Education during the 2009-10 academic year. Became the Lady Bulldogs' 31st 1,000-point scorer during their win over Georgia Tech on Dec. 6, 2009, and completed her career at No. 25 among Georgia's career scoring leaders. Also finished her playing days in Athens at No. 4 in blocked shots and No. 5 in rebounds on Georgia's career leaders ledgers.

#### Personal:

Born April 20, 1987, Angel is the daughter of Charlie and Evelyn Mobley. Major: Child and Family Development. Spent her fifth season in Athens working on a master's degree in Adult Education. Recipient of the Turner Family Women's Basketball Scholarship for 2006-07. Recipient of the Victoria P. Farmer Women's Basketball Scholarship for 2007-08. Recipient of the Val Porter Family Women's Basketball Scholarship for 2008-09

# #40 SHEKINNA STRICKLEN



Position: Forward/ Guard Height: 6-2 Weight: 178 WNBA Seasons: 2 From: Tennessee '12 Birthdate: 7/30/90 Birthplace: Conway, Ark. Acquired: Selected by Seattle in the first round (second-pick overall) of the 2012 WNBA Draft Twitter: @Strick40

#### **Career Highlights:**

Started games at point guard, wing and post positions during Tennessee career

- Named USWBA Freshman of the Year in 2008-09
- Chosen SEC Player of the Year by coaches as a junior
- Storm's highest draft pick (No. 2 overall) since 2002 and also tied for highest drafted player from an Arkansas high school in any major pro sport
- Two-time Gatorade Arkansas Player of the Year
- Announced in June 2013 that she would be donating \$25 per three-pointer made in 2013 to the Pat Summitt Foundation

#### CAREER REGULAR SEASON AVERAGES

····																
YEAR	TEAM	G	GS	MPG	FG%	<b>3P%</b>	FT%	OFF	DEF	RPG	APG	SPG	BPG	ТО	PF	PPG
2012	SEA	34	3	23.1	0.395	0.316	0.692	0.8	3.5	4.3	1.2	0.7	0.2	1.03	2.06	8.0
2013	SEA	34	21	23.4	0.411	0.344	0.641	0.8	2.0	2.8	0.8	0.7	0.4	1.18	1.59	10.0
Career		68	24	23.3	0.404	0.332	0.670	0.8	2.8	3.6	1.0	0.7	0.3	1.10	1.82	9.0
CAREE	R REGU	JLAR	SEAS	ON TOT	ALS											
CAREE YEAR	R REGU	JLAR G	SEAS GS	ON TOT	-	3PM-A	FTM-A	OFF	DEF	REB	AST	STL	BLK	то	PF	PTS
-		-			FGM-A	<b>3PM-A</b> 3 37-117		<b>OFF</b> 28	<b>DEF</b> 119	<b>REB</b> 147	<b>AST</b> 40	<b>STL</b> 24	<b>BLK</b> 8	<b>TO</b> 35	<b>PF</b> 70	<b>PTS</b> 273
YEAR	TEAM	G	GS	MIN	<b>FGM-A</b> 100-253											
<b>YEAR</b> 2012	<b>TEAM</b> SEA	<b>G</b> 34	<b>GS</b> 3	<b>MIN</b> 784	FGM-A 100-253 131-319	3 37-117 9 54-157	36-52 25-39	28	119	147	40	24	8	35	70	273

#### **Career Highs**

Points: 26 @ Tulsa 9/12/2013 Field Goals Made: 10 2 Times Field Goals Attempted: 17 @ Minnesota 8/4/2013 Three Point Field Goals Made: 6 @ Tulsa 9/12/2013 Three Point Field Goals Attempted: 11 @ Washington 7/6/2013 Free Throws Made: 4 2 Times Free Throws Attempted: 6 vs. Atlanta 7/14/2013 Offensive Rebounds: 4 3 Times Defensive Rebounds: 8 3 Times Total Rebounds: 11 @ Phoenix 7/13/2012 Assists: 3 6 Times Blocks: 3 vs. San Antonio 8/9/2013 Minutes Played: 37 @ Indiana 9/12/2012

#### WNBA Career:

Appeared in all 34 contests in the 2012 season...Scored five points in her Storm debut...Drafted No. 2 overall in the 2012 WNBA Draft... Averaged 8.1 ppg, the most by any Storm rookie since Sue Bird in 2002.

#### 2013 WNBA Season

Took over a starting role midway through the season, starting in the final 21 games while playing in all 34 regular season matchups ... Averaged a careerhigh 10.0 ppg ... Scored her 500th career point vs. Chicago on 8/15/13 with a 16-point performance ... Scored a career-high 26 points at Tulsa on Sept. 12, 2013 ... Connected on a career-high six three-point field goals at Tulsa on Sept. 12, 2013 ... Scored double-digit points 16 times ... Announced in June 2013 that she would be donating \$25 per three-pointer made in 2013 to the Pat Summitt Foundation ... Set career highs in points, field goals attempted, (17 at Minnesota, 8/4/13), three point field goals made, (6 at Tulsa, 9/12/13), free throws attempted, (6 vs. Atlanta, 7/14/13) and blocks, (3 vs. San Antonio, 8/9/13).

# CONTINUED #40 SHEKINNA STRICK-

#### 2012 WNBA Season

No. 6 on the WNBA rookie scoring leaders list (8.1 ppg)... Had her best game to date (7/11 vs. Atlanta), scoring a team/career high 16 points and a career high nine rebounds... Recorded her first career double- double and the first for the Storm on the season with 15 points and 11 rebounds...Scored in double figures three out of four consecutive home games in August (8/23-8/30)...Appeared in all 34 contests on the season...Averaged 8.1 ppg, the most by any Storm rookie since Sue Bird in 2002.

#### College:

Wooden Award and Wade Trophy finalist and All-SEC First Team pick in 2011-12 ... SEC's No. 2 scorer and top 10 finisher in rebounds and 3-point FG percentage ... Named the SEC Player of the Year by the league's coaches and to the All-SEC First Team by the coaches and AP as a junior...Captured State Farm All-America honors, becoming the 20th Lady Vol to earn the prestigious award all-time...Named a USBWA All-American and a Third Team All-American by the Associated Press...Nabbed SEC Tournament MVP honors after averaging 16.0 ppg and 5.0 rpg at Bridgestone Arena in Nashville... Named Associated Press Second Team All-SEC as a sophomore...Named Second Team All-SEC by the league coaches...Named Honorable Mention All-American by Associated Press...Named Freshman of the Year by the U.S. Basketball Writers Association...Selected to All-SEC Second Team and was a unanimous selection to the SEC All-Freshman Team by the league's coaches ... Scored career-high 27 points at Stanford on Dec. 20, 2011.

#### Personal:

Majored in sociology and criminal justice...A member of the Beta Club and Student Council in high school...Lists former WNBA and Tennessee star Chamique Holdsclaw as the player after whom she models herself...Wants to be a coach someday.

# **#30 TANISHA WRIGHT**



Position: Guard Height: 5-11 Weight: 165 WNBA Seasons: 9 From: Penn State '05 Birthdate: 11/29/83 Birthplace: West Mifflin, Pa. Acquired: Selected by Seattle in the first round (12th pick overall) of the 2005 WNBA Draft.

#### Career Highlights:

• Started every game in 2009 and 2010 and earned WNBA All-Defensive First Team honors in 2009, 2010, 2011 and 2013

- Four-Time WNBA All-Defensive Team
- WNBA champion (2010)
- Started 192 of 301 games in the WNBA
- Topped the 250 games-played plateau with the Storm July 1, 2012 at Connecticut
- Reached 200 steals in her WNBA career vs. San Antonio on July 21, 2011
- Shot 58.8% from the field in 2005
- Played her 300th career game on Sept. 14 vs. Tulsa
- Is the only player in the WNBA to have competed in 32 games for nine consecutive seasons for the same team (Seattle)
- Three-time Big Ten Defensive Player of the Year
- Averaged a Big Ten-leading 19.3 points per game her senior year
- First Team USBWA ALL-American (2005)

#### **CAREER REGULAR SEASON AVERAGES**

YEAR	TEAM	G	GS	MPG	FG%	<b>3P%</b>	FT%	OFF	DEF	RPG	APG	SPG	BPG	ТО	PF	PPG
2005	SEA	34	8	15.5	0.462	0.000	0.667	0.6	1.1	1.7	1.6	0.5	0.1	1.18	1.76	3.6
2006	SEA	33	0	15.4	0.353	0.143	0.844	0.6	1.2	1.8	1.2	0.3	0.1	1.58	1.61	3.8
2007	SEA	34	5	16.1	0.400	0.273	0.846	0.5	0.8	1.3	2.0	0.9	0.1	1.62	1.65	4.1
2008	SEA	34	14	23.8	0.432	0.167	0.787	0.9	2.5	3.4	2.5	0.9	0.2	2.29	2.76	7.9
2009	SEA	33	33	32.5	0.463	0.267	0.906	1.3	2.2	3.5	3.9	1.5	0.3	2.58	3.61	12.2
2010	SEA	34	34	29.1	0.410	0.411	0.844	0.8	2.5	3.3	4.5	1.2	0.3	2.09	3.24	10.1
2011	SEA	33	32	28.9	0.492	0.367	0.897	0.8	2.5	3.2	2.9	1.2	0.0	2.73	2.94	10.1
2012	SEA	32	32	29.8	0.373	0.192	0.859	0.7	2.3	3.0	4.4	1.2	0.1	2.66	2.75	7.9
2013	SEA	34	34	30.9	0.440	0.283	0.855	0.9	2.9	3.7	4.1	1.1	0.2	2.88	2.65	11.9
Career		301	192	24.6	0.431	0.286	0.850	0.8	2.0	2.8	3.0	1.0	0.2	2.17	2.55	7.8

#### CAREER REGULAR SEASON TOTALS

YEAR	TEAM	G	GS	MIN	FGM-A 3PM-A	FTM-A	OFF	DEF	REB	AST	STL	BLK	то	PF	PTS
2005	SEA	34	8	528	49-106 0-1	24-36	20	37	57	53	18	3	40	60	122
2006	SEA	33	0	518	42-119 2-14	38-45	19	41	60	41	11	2	52	53	124
2007	SEA	34	5	547	50-125 6-22	33-39	17	26	43	69	31	2	55	56	139
2008	SEA	34	14	808	108-250 4-24	48-61	32	84	116	84	31	8	78	94	268
2009	SEA	33	33	1,072	150-324 8-30	96-106	44	73	117	129	50	10	85	119	404
2010	SEA	34	34	988	107-261 23-56	76-90	27	85	112	154	41	9	71	110	313
2011	SEA	33	32	953	118-240 18-49	78-87	25	81	106	97	40	1	90	97	332
2012	SEA	32	32	953	88-236 10-52	67-78	23	74	97	140	38	4	85	88	253
2013	SEA	34	34	1,050	146-332 13-46	100-117	,	29	98	127	138	38	7	98	90
Career 2,360		301	192	7,417	858-1,99384-294	560-659	)	236	599	835	905	298	46	654	767

405

# CONTINUED #30 TANISHA WRIGHT

#### Career Highs

Points: 25 2 Times Field Goals Made: 10 vs. Atlanta 8/29/2009 Field Goals Attempted: 22 vs. Phoenix 9/10/2009 Three Point Field Goals Made: 3 2 Times Three Point Field Goals Attempted: 6 @ San Antonio 6/9/2012 Free Throws Made: 8 3 Times Free Throws Attempted: 10 3 Times Offensive Rebounds: 5 vs. Los Angeles 6/26/2009 Defensive Rebounds: 7 @ Phoenix 5/22/2010 Total Rebounds: 9 @ Phoenix 5/22/2010 Assists: 12 vs. San Antonio 6/29/2010 Steals: 5 2 Times Blocks: 3 vs. Sacramento 7/9/2009 Minutes Played: 46 @ Phoenix 7/14/2010

#### WNBA Career:

Topped the 250 games-played plateau with the Storm July 1, 2012 at Connecticut and her 300th career game on Sept. 14, 2013 vs. Tulsa... Reached 200 steals in her WNBA career vs. San Antonio on July 21, 2011...Collected her 500th career rebound on August 17, 2010 vs. Minnesota...Shot 58.8% from the field in 2005 ... Scored her 2,000th career point June 14, 2013 vs. Atlanta.

#### 2013 WNBA Season:

Named to the WNBA All-Defensive First Team for the fourth time in her career ... Scored her 2,000th career point June 14, 2013 vs. Atlanta ... Recorded a double-double with 11 points and 10 assists on Aug. 31 at Minnesota ... Scored a season-high 22 points vs. Minnesota on Sept. 7, 2013 – three points shy of her career-high (25) ... Scored double-digits a team-high 21 times ... One of three Storm players to start all 34 regular season games (Tina Thompson, Camille Little) ... Played her 300th career game on Sept. 14 vs. Tulsa

#### 2012 WNBA Season:

Dished out a season high six assists in a loss at San Antonio, June 9... Scored her 1,750th career point against San Antonio (6/9/12) on a lay-up late in the fourth quarter...On June 17, contributed to snapping Minnesota's record setting 10-game win streak with eight assists and 12 points... Topped the 250 games played plateau with the Storm July 1 at Connecticut... Topped her season high of 20 points with 21 points in a defeat versus the Sparks August 18...Dished out a season high eight assists at home against Connecticut (9/16)...Led the team in assists on 16 occasions...No. 9 in the WNBA in apg (4.4) and second on the team in apg...2012 Averages: 7.9 ppg, 3.0 rpg, 4.4 apg, 1.2 spg, 29.8 mpg in 32 games played.

#### 2011 WNBA Season:

Reached 200 steals in her WNBA career vs. San Antonio on July 21...broke out with 17 points on 6-of-11 shooting at Washington, added 5 boards and 5-of-6 from the line...Scored a season-high 21 on July 9th vs. Los Angeles...Ranks fourth in the WNBA in free throw percentage (0.897)...one of four starters in double figures when she scored 18 vs. Connecticut, her ninth game in double digits.

#### 2010 WNBA Season:

Averaged 9.2 ppg, 3.3 rpg, 4.5 apg and 29.1 mpg in 34 games...Named to the WNBA All-Defensive First Team...Scored a season-high 20 points on July 14 at Phoenix... Recorded a career-high 12 assists, her second straight doubledouble, and her third straight double-figure assists game on June 29 vs. San Antonio...Hit the game-winning 3-pointer on July 17 at Minnesota...Collected her 500th career rebound on August 17 vs. Minnesota...Started in all 34 games played...2010 Playoffs: Averaged 9.6 ppg, 2.6 rpg, 2.9 apg and 28.7 mpg in seven games.

#### 2009 WNBA Season:

Averaged 12.2 PPG, 3.5 RPG, 3.9 APG, 1.52 SPG and 32.5 MPG in 33 games... finished the season ranked third in free throw percentage (.906) Led the team in scoring six times...Led the team in rebounds three times...Led the team in assists 11 times...Scored 20-plus points five times ...Handed out five-plus assists 10 times...Started in all 33 games played.

#### 2008 WNBA Season:

Appeared in all 34 games and was in the starting lineup 14 times...Averaged 7.9 ppg, 3.4 rpg, 2.5 apg and 23.8 mpg...Tallied 10-plus points 14 times... Scored 17 points on 6-for-11 shooting vs. Minnesota on 9/6...Led team in assists four times...Second on the team in assists per game (2.5) and total assists (84).

#### 2007 WNBA Season:

Averaged 4.1 ppg, 1.3 rpg, 2.0 apg and 16.1 mpg...One of four Storm players to appear in all 34 games...Posted career highs in scoring (4.1 ppg), assists (2.0 apg) and free-throw percentage (.846)...Started five games in place of the injured Sue Bird (7/6-17) and averaged 9.0 ppg and 4.8 apg as a starter... and surpassed 20 points once...Led the team in scoring once and in assists four times...Recorded her 100th career assist vs. San Antonio on 6/2...Scored the 100th field goal of her career vs. Chicago on 6/26...Scored a career-high 23 points in a career-high 38 minutes at San Antonio on 7/7

#### 2006 WNBA Season:

Averaged 3.8 ppg, 1.8 rpg, 1.2 apg and 15.4 mpg in 33 games...Scored in double figures once and led the team in assists three times...Handed out a

# CONTINUED #30 TANISHA WRIGHT

season-high four assists vs. San Antonio on 6/23, at Phoenix on 7/25 and at Minnesota on 8/1...Hit the first three-pointer of her WNBA career at Los Angeles on 6/28...Grabbed her 100th career rebound vs. Sacramento on 7/18...Scored a season-high 11 points vs. Sacramento on 7/18

#### 2005 WNBA Season:

Averaged 3.6 ppg, 1.7 rpg, 1.6 apg and 15.5 mpg in 34 games...shot 58.8% from the field and averaged 7.8 points in August...One of just four Seattle players to appear in every game...Started eight games, averaging 6.9 ppg, 3.3 rpg and 3.0 apg in 27.8 mpg...Tallied at least five assists three times and led the Storm in assists four times...Scored a career-high 17 vs. Phoenix on 8/27...Reached the 100-point mark for her career at San Antonio on 8/23.

#### College:

2004-05: Selected three times as the Big Ten Defensive Player of the Year (2003, 2004 and 2005)...Led the Big Ten in scoring with 19.3 points per game...Named a first-team USBWA All-American, an Associated Press third-team All-American and a Kodak All-American honorable mention selection...2003-04: Won unprecedented back-to-back Big Ten Defensive Player of the Year Awards...Also named First-Team All-Big Ten by both the coaches and the media...Recognized by the AP as Honorable Mention All-America...Tallied a season-high 24 points (10-of-17 from the field), six rebounds, three assists, two steals and a block at Iowa...Tied a career high with 28 points vs. Virginia Tech...

Selected by the Seattle Storm in the first round (12th pick overall) of the 2005 WNBA Draft, April 16, 2005.

#### Personal:

In college, majored in elementary education with a minor in sociology...Enjoys watching "Law & Order SVU" as well as Will Smith movies...Has a superstition of wearing two pairs of socks during games...Lists winning the Big Ten Championship in consecutive seasons as her best basketball memories... Enjoys shopping in her spare time, especially for sneakers...Used to drive a 2002 Dodge Stratus named Ole' Betty...Played in Israel during the 2011

# 2013 IN REVIEW

REB 6

BLK

STL

FLS 2 TOT


SPORTS

#40 SHEKINNA STRICKLEN

bask

3

# 2013 **IN REVIEW 2013 TEAM PHOTO**



Back row (L-R): Equipment Manager Kayce Kirihara, Strength & Conditioning Coach Susan Borchardt, Athletic Trainer Tom Spencer, Assistant Coach Nancy Darsch, Tianna Hawkins, Ashley Robinson, Nakia Sanford, Tina Thompson, Camille Little, Head Coach Brian Agler, Assistant Coach Jenny Boucek, Manager of Basketball Operations Derek Liebert. Front row (L-R): Tanisha Wright, Sue Bird, Alysha Clark, Noelle Quinn, Temeka Johnson, Shekinna Stricklen

#### **2013 RECORD BREAKDOWN**

	RECORD	HOME	ROAD	ΟΤ
All Games	17-17	9-8	8-9	1-0
Western	11-11	5-6	6-5	0-0
Eastern	6-6	4-2	2-4	1-0
BY MONTH	RECORD	HOME	ROAD	<u> </u>
May	0-1	0-0	0-1	0-0
June	4-5	2-2	2-3	1-0
July	3-4	1-2	2-2	0-0
August	8-5	5-2	3-3	0-0
September	2-2	1-3	1-0	0-0
	70+	<70		
Offense	15_2	2-1/		

Offense	15-3	2-1
Defense	8-11	9-6

#### **OVERALL STREAKS**

Longest Win: 3 Longest Loss: 3 Last win: 9/14/13 vs. Tulsa, 85-73 Last loss: 9/10/13 vs. Minnesota, 73-60

HOME STREAKS Longest Win: 3 Longest Loss: 2

# ROAD STREAKS Longest Win: 2 Longest Loss: 2

2014 STORM ROSTER

2013 REVIEW

INFO **WNBA** 

HISTORY TEAM

2013 TEAM E PLAYER	BOX SCC		FG-A	РСТ	3FG-A	ЗРСТ	FT-A	РСТ	OR	DR	REB	AST	PF	DQ	STL	то	BLK	PTS	AVG
Thompson	34 34	976	154-376	.410	60-162	.370	111-127	.874	40	158	198	39	79		18	50	22	479	14.1
Wright	34 34		146-332	.440	13-46	.283	100-117	.855	29	98	127	138	90	1	38	98	7	405	11.9
Little	34 34		121-277	.437	13-46	.283	114-142	.803	65	96	161	47	89	ō	42	81	9	369	10.9
Johnson	32 32	877	114-266	.429	21-57	.368	77-88	.875	13	69	82	127	68	1	28	85	3	326	10.2
Stricklen	34 21	797	131-319	.411	54-157	.344	25-39	.641	28	68	96	28	54	ō	25	40	13	341	10.0
Quinn	34 15		70-198	.354	13-56	.232	32-38	.842	21	144	165	56	39	ŏ	28	42	8	185	5.4
Clark	33 0	505	48-106	.453	16-41	.390	19-25	.760	32	50	82	12	50	0	14	35	5	131	4.0
Hawkins	33 0	321	48-91	.527	5-21	.238	11-13	.846	17	35	52	6	59	2	9	22	4	112	3.4
Sanford	15 0	153	8-27	.296	0-0		9-16	.563	12	18	30	8	28	0	1	12	4	25	1.7
Robinson	21 0	200	13-29	.448	0-0		6-10	.600	11	18	29	7	32	0	1	23	8	32	1.5
Bravard	6 0	27	1-3	.333	1-2	.500	0-0		3	2	5	0	12	0	1	3	1	3	0.5
Hassell	4 0	9	1-2	.500	0-0		0-0		0	0	0	1	1	0	0	0	0	2	0.5
Tinkle	60	11	0-3	.000	0-2	.000	0-0		1	2	3	0	1	0	0	0	0	0	0.0
STORM	34 -	6825	855-2029	.421	196-590	.332	504-615	.820	272	758	1030	469	602	4	205	534	84	2410	0 70.9
	24	CODE	010 2100	425	140.40	200	F10 C40	001	200		1072	<b>F</b> 22	<b>F</b> 02	1	202	440	120	2404	
OPPONENTS	34 -	6825	916-2106	.435	140-467	.300	519-648	.801	296	777	1073	533	593	T	283	449	139	2491	l 73.3

		<u>S</u>	INGLE	GAM	E HIG	<u>HS</u>				<u>AVER</u>	AGE P	ER GAI	ME	
PLAYER	MIN	REB	AST	STL	то	BLK	PTS	MIN	REB	AST	STL	то	BLK	PTS
Thompson	38	13	4	3	4	3	30	28.7	5.8	1.1	0.5	1.7	0.6	14.1
Wright	38	8	10	4	7	2	22	30.9	3.7	4.1	1.1	2.8	0.2	11.9
Little	38	10	5	4	5	3	23	30.3	4.7	1.4	1.2	2.3	0.3	10.9
Johnson	34	5	10	3	6	1	34	27.4	2.6	4.0	0.9	2.6	0.1	10.2
Stricklen	33	7	3	3	3	3	26	23.4	2.8	0.8	0.7	1.1	0.4	10.0
Quinn	38	11	5	3	5	2	14	25.6	4.9	1.6	0.8	1.2	0.2	5.4
Clark	26	6	2	2	3	1	11	15.3	2.5	0.4	0.4	1.0	0.4	4.0
Hawkins	24	6	2	2	3	1	17	9.7	1.6	0.2	0.3	0.6	0.1	3.4
Robinson	18	5	2	1	3	2	6	9.5	1.4	0.3	0.0	1.1	0.4	1.5
Tinkle	4	2	0	0	0	0	0	1.8	0.5	0.0	0.0	0.0	0.0	0.0
STORM	225	48	23	10	26	6	96	200.7	30.3	13.8	6.03	15.7	2.47	70.9
OPPONENTS	225	46	29	14	22	9	102	200.7	31.6	15.7	8.32	13.2	4.09	73.3

#### 2013 GAME BY GAME RESULTS

DATE	OPPONENT	RE	SULT	ном	e road	TOTAL	Top Scorer	Top Rebounder	Top Assists	Atten.
MAY										
26	at Los Angeles	L	69-102	0-0	0-1	0-1	Little-13	6 Tied with 3	2 Tied with 5	10,090
JUNE	DUOENUV		75 70	1.0	0.1		M/	Theresearch	lahu ang C	0.000
2 7	PHOENIX TULSA	W L	75-72 58-67	1-0 1-1	0-1 0-1	1-1 1-2	Wright-20 Thompson-17	Thompson-6 Thompson-5 Little-5	Johnson-6 3 Tied with 2	9,686 6,879
14 16 18 21 22 28 30	at Atlanta at Connecticut WASHINGTON at San Antonio at Tulsa NEW YORK at Indiana	L W W L L L	59-68 78-66 96-86 91-86 70-92 62-67 63-71	1-1 1-1 2-1 2-1 2-1 2-2 2-2	0-2 1-2 2-2 2-3 2-3 2-4	1-3 2-3 3-3 4-3 4-4 4-5 4-6	2 Tied with 11 Thompson-17 Thompson-30 Little-23 Hawkins-17 Johnson-22 Stricklen-11	Thompson-7 Little-9 Thompson-8 Little-10 3 Tied with 5 3 Tied with 5 Little-8	Wright-6 Johnson-6 Wright-6 Johnson-7 Johnson-3 5 Tied with 1 Wright-3 Johnson-3	4,960 6,550 4,579 7,009 4,327 7,687 6,355
<u>JULY</u> 2										
2 6	at Chicago at Washington	W	69-60 59-62	2-2 2-2	3-4 3-5	5-6 5-7	Little-16 Johnson-16 Stricklen-20	Thompson-11 Little-6	Wright-5 Johnson-5 Johnson-10	5,808 6,174
9	at New York	L	57-66	2-2	3-6	5-8	Thompson-13	Thompson-7	Johnson-5	5.766
14 17	ATLANTA TULSA	W L	73-65 59-86	3-2 3-3	3-6 3-6	6-8 6-9	Wright-21 Little-11	Little-10 Little-6 Clark-6	Johnson-5 Wright-5	6,479 9,686
20 25	LOS ANGELES at Los Angeles	L W	64-65 73-66	3-4 3-4	3-6 4-6	6-10 7-10	Little-22 Thompson-23	Thompson-7 Thompson-8 Quinn-8	Johnson-5 Johnson-4	6,357 12,651
<u>AUGUS</u>	Т									
1	PHOENIX	W	88-79	4-4	4-6	8-10	Thompson-16 Johnson-16	Thompson-7	Wright-7 Johnson-7	6,457
4	at Minnesota	L	72-90	4-4	4-7	8-11	Stricklen-24	Wright-6 Quinn-6	Wright-6	9,032
6	at Phoenix	W	80-65	4-4	5-7	9-11	Thompson-19 Wright-19	Thompson-8	Thompson-4	6,877
9	SAN ANTONIO	L	56-77	4-5	5-7	9-12	Stricklen-16	Quinn-5 Clark-5	5 Tied with 2	5,978
11	SAN ANTONIO	W	69-63	5-5	5-7	10-12	Thompson-17	Thompson-11 Quinn-11	Johnson-6	6,249
15 17	CHICAGO INDIANA	L	66-79 77-70	5-6 6-6	5-7 5-7	10-13 11-13	Wright-20 Thompson-23	Wright-5 Thompson-7	Johnson-6 Wright-8	6,829 6.889
20	LOS ANGELES	W	77-57	7-6	5-7	12-13	Johnson-18	Thompson-10	Wright-9	6,738
23	at Phoenix	W	81-73	7-6	6-7	13-13	Johnson-23	Stricklen-7 Thompson-7	Little-3 Johnson-3	8,026
25	at San Antonio	L	64-70	7-6	6-8	13-14	Quinn-14	Little-Ġ	Wright-7	6,828
27 29	at San Antonio CONNECTICUT	W W	72-71 78-65	7-6 8-6	7-8 7-8	14-14 15-14	Thompson-27 Thompson-18 Little-18	Thompson-13 Thompson-9	Wright-7 Johnson-9	6,097 5,567
31	at Minnesota	L	74-97	8-6	7-9	15-15	Thompson-18	Clark-5	Wright-10	9,123
<u>SEPTEN</u>	/IBER			-						
7 10	MINNESOTA MINNESOTA	L	60-75 60-73	8-7 8-8	7-9 7-9	15-16 15-17	Wright-22 Wright-14	Wright-8 Quinn-8	Wright-3 Wright-5	8,147 5,486
12	at Tulsa	W	76-67	8-8	8-9	16-17	Stricklen-26	Thompson-10	Wright-6	6,513
14	TULSA	W	85-73	9-8	8-9	17-17	Thompson-22	Quinn-10	Wright-8	8,978
	<u>RN CONFERENCE SEN</u>			0.0		0.4				0.000
20	at Minnesota	L	64-80	0-0	0-1	0-1	Johnson-14	Thompson-8	Wright-4 Johnson-4	8,832
22	MINNESOTA	L	55-58	0-1	0-1	0-2	Wright-16	Thompson-9 Clark-9	3 Tied with 2	3,457

#### 2013 STORM AND OPPONENT GAME-BY-GAME STATISTICS

<b>DATE</b> May 26	OPPONENT Storm at LA	<b>FG</b> 28 36	<b>FGA</b> 69 58	<b>PCT</b> .406 .621	<b>3</b> P 3 6	<b>3PA</b> 27 8	<b>PCT</b> .176 .750	<b>FT</b> 10 24	<b>FTA</b> 15 34	<b>PCT</b> .667 .706	<b>OR</b> 7 5	15 21	<b>TOT</b> 22 26	<b>AST</b> 16 26	<b>PF</b> 28 15	<b>ST</b> 2 8	<b>TO</b> 12 8	<b>BS</b> 3 7	<b>1ST</b> 20 28	<b>2ND</b> 21 25	<b>3RD</b> 12 31	<b>4TH</b> 16 18	от	<b>FINAL</b> 69 102
June 2	Phoenix at Storm	32 27	65 63	.492 .429	1 8	4 19	.250 .421	7 13	10 17	.700 .765	7 8	22 24	29 32	13 12	21 16	3 2	12 14	3 1	22 16	16 19	18 25	16 25		72 75
June 7	Tulsa at Storm	23 24	54 62	.426 .387	4 0	14 17	.286 .000	17 10	20 14	.850 .714	7 8	29 18	36 26	13 9	13 17	7 5	13 10	4 1	18 17	16 12	14 16	19 13		67 58
June 14	Storm at Atlanta	21 28	62 67	.339 .418	7 2	19 9	.368 .222	10 10	12 15	.833 .667	7 7	28 30	35 37	13 16	16 10	9 12	18 14	5 8	19 16	16 22	4 17	20 13		59 68
June 16	Storm at Connecticut	32 25		.500 .410	6 2	13 10	.462 .200	8 14	13 16	.615 .875	11 8	24 19	35 27	14 12	15 16	5 9	13 10	2 4	18 19	22 14	19 18	19 15		78 66
June 18	Washington at Storm	31 32		.492 .492	2 9	7 23	.286 .391	22 23	26 24	.846 .958	9 8	19 18	28 26	18 14	26 21	7 6	15 12	3 3	23 22	17 25	20 17	18 14	8 18	86 96
June 21	Storm at San Antonio	31 33	59 65	.525 .508	6 5	9 14	.667 .357	23 15	25 19	.920 .789	6 8	24 20	30 28	18 21	19 16	5 4	10 9	0 5	18 13	21 24	24 24	28 25		91 86
June 22	Storm at Tulsa	25 31		.403 .500	5 10	19 23	.789 .435	12 20	22 27	.789 .741	12 10	22 24	34 34	10 15	23 19	7 5	14 9	1 0	12 23	18 18	19 30	21 21		70 92
June 28	New York at Storm	26 23	60 68	.433 .338	4 1	11 18	.364 .056	11 15	16 19	.688 .789	14 7	32 19	46 26	15 5	19 18	5 10	21 7	5 0	18 20	12 10	18 15	19 17		67 62
June 30	Storm at Indiana	22 23		.423 .404	3 7	9 13	.333 .538	16 18	17 18	.941 .100		18 22	22 34	11 12	20 20	10 6	17 20	3 4	14 17	16 12	20 21	13 21		63 17
July 2	Storm at Chicago	23 20		.365 .299	7 4	19 22	.368 .182	16 16	17 18	.941 .889		25 27	36 41	13 10	14 17	8 8	11 12	4 6	7 21	27 10	20 14	15 15		69 60
July 6	Storm at Washington	20 18	54 55	.370 .327	8 3	26 13	.308 .231	11 23	14 29	.786 .793	8 10	22 21	30 31	16 12	25 16	6 13	23 17	0 1	7 21	14 14	20 14	18 13		59 62
July 9	Storm at New York	21 25	62 62	.339 .403	7 3	20 12	.350 .250	8 13	10 16	.800 .813	10 11	21 27	31 38	12 11	19 15	7 7	18 17	1 4	7 24	12 12	24 13	14 17		57 66
July 14	Atlanta at Storm	27 28	69 54	.391 .519	4 3	17 8	.235 .375	7 14	9 20	.778 .700	10 6	19 27	29 33	9 8	21 12	10 5	10 15	4 2	20 12	17 20	13 15	15 26		65 73
July 17	Tulsa at Storm	31 20	54 57	.574 .351	8 6	13 22	.615 .273	16 13	20 17	.800 .765	4 9	26 17	30 26	18 14	13 19	9 8	17 19	2 2	19 11	26 15	17 21	24 12		86 59
July 20	Los Angeles at Storm	27 23	59 56	.458 .411	1 3	10 13	.100 .231	10 15	12 17	.833 .882	6 5	24 23	20 28	18 14	16 16	12 9	17 17	5 3	15 21	16 18	21 14	13 11		65 64
July 25	Storm at Los Angeles	25 19	58 61	.431 .311	6 3	20 7	.300 .429	17 25	20 29	.850 .862	8 10	29 18	37 28	13 12	19 21	4 9	17 10	1 3	24 12	17 15	12 21	20 18		73 66
Aug. 1	Phoenix at Storm	30 30	69 68	.435 .441	3 11	16 26	.188 .423	16 17	19 20	.842 .850	5 6	28 26	33 32	19 23	22 17	8 2	10 11	6 3	17 13	27 28	16 28	19 19		79 88
Aug. 4	Storm at Minnesota		63 73	.413 .507	8 2	27 7	.296 .286	12 14	16 19	.750 .737		21 23	32 33	17 26	18 15	4 10	18 9	2 7	10 24	22 22	18 29	22 15		72 90
Aug. 6	Storm at Phoenix	27 22		.397 .400	6 3	18 15	.333 .200	20 18	24 25	.833 .720	12 7	25 23	38 30	12 18	20 18	6 7	11 15	2 7	21 18	10 12	30 17	19 18		80 65
Aug. 9	San Antonio at Storm	30 21	60 54	.500 .389	6 8	19 23	.316 .348	11 6	13 8	.846 .750	4 5	24 21	28 26	14 12	9 11	14 5	10 29	4 5	24 16	23 13	19 11	11 16		77 56
Aug. 11	San Antonio at Storm	23 26		.338 .382		26 13	.231 .231		14 18	.786 .778	9 15	23 33	32 48	14 16	16 14	7 6	10 11	9 6	17 20	9 21	19 15	18 13		63 69
Aug. 15	Chicago at Storm	32 28	64 58	.500 .483	3 6	9 15	.333 .400	12 4	17 5	.706 .800	8 6	19 16	27 22	15 16	10 17			3 6	14 18	15 21	18 21	32 6		79 66
Aug. 17	Indiana at Storm	21 24		.375 .480		22 11	.227 .455	23 24	31 26	.742 .923		17 17	27 24	15 12	21 21	7 3	5 11	3 1	16 25	23 15	18 19	13 18		70 77
Aug. 20	Los Angeles at Storm	23 28	61 57	.377 .491	1 6	5 13	.200 .462		13 24	.769 .625	7 8	21 28	28 36	11 15	22 13	9 8	15 16	6 0	21 23	16 28	16 12	4 14		57 77

#### 2013 STORM AND OPPONENT GAME-BY-GAME STATISTICS

DATEOPPONENTAug. 23Storm at Phoenix	<b>FG FGA</b> 25 59 24 51	.424 .471	<b>3P 3P/</b> 6 12 5 11	• PCT .500 .455	25	<b>FTA</b> 29 25	PCT .862 .800	<b>OF</b> 8 4	20 23	<b>TOT</b> 28 27	<b>AST</b> 7 20	<b>PF</b> 22 26	<b>ST</b> 3 4	<b>TO</b> 13 16	<b>BS</b> 3 2	<b>1ST</b> 21 21	<b>2ND</b> 23 13	<b>3RD</b> 19 19	<b>4TH</b> 18 20	ОТ	<b>FINAL</b> 81 73
Aug. 25 Storm at San Antonio	19 53 25 62	.358 .403	6 16 5 20	.375 .250		23 21	.870 .714	8 14	20 25	28 39	14 18	22 17	9 9	15 14	2 3	10 19	14 15	18 16	22 20		64 70
Aug. 27 Storm at San Antonio	27 57 24 61	.474 .393	8 16 5 24	.500 .208		15 24	.667 .750		22 15	33 25	20 15	20 18	8 11	17 10	4 6	15 16	16 15	19 18	22 22		72 71
Aug. 29 Connecticut at Storm	23 61 23 47	.377 .489	1 10 6 13	.100 .462		22 33	.818 .788	6 5	19 26	25 31	8 15	22 15	9 7	12 18	1 2	12 22	11 18	26 18	16 20		65 78
Aug. 31 Storm at Minnesota	26 61 41 71	.426 .577	8 24 6 10	.333 .600		16 10	.875 .900	6 10	19 22	25 32	22 19	15 14	5 8	14 7	4 4	26 31	16 22	16 27	16 17		74 97
Sept. 7 Minnesota at Storm	31 67 21 59	.463 .356	3 9 2 16	.333 .125		11 19	.909 .842	10 8	30 21	40 29	19 7	20 16	7 5	11 11	2 2	21 14	19 19	18 10	17 17		75 60
Sept. 10 Minnesota at Storm	26 59 23 58	.441 .397	3 8 4 15	.375 .267		21 12	.857 .833	12 4	24 16	36 20	14 15	13 13	12 7	15 16	3 2	17 14	23 14	20 12	13 20		73 60
Sept. 12 Storm at Tulsa	27 62 25 64	.435 .391	8 21 8 24	.381 .333		15 10	.933 .900	7 9	27 23	34 32	15 15	14 15	5 7	11 11	4 3	17 22	19 10	13 16	27 19		76 67
Sept. 14 Tulsa at Storm	24 65 29 57	.369 .509	6 25 7 20	.240 .350		19 22	1.000 .909	9 9	18 26	27 35	12 18	21 17	8 7	15 15	1 4	10 21	18 23	18 20	27 21		73 85



2013 STATIST									_		_				_		_		
PLAYER Thompson Wright Little Johnson Stricklen Quinn Clark Sanford Hawkins Robinson Bravard Hassell	G-GS 17-17 17-17 17-17 16-16 17-12 17-6 16-0 16-0 16-0 12-0 2-0 2-0	MIN 532 541 556 458 377 460 212 69 117 96 2 2	FG-FGA 96-212 83-166 75-166 62-138 64-137 37-98 20-40 5-15 15-32 7-15 0-0 0-0	PCT .453 .500 .452 .449 .467 .378 .500 .333 .469 .467 	3FG-FG/ 40-88 8-23 8-23 13-29 30-67 4-24 6-13 0-0 2-7 0-0 0-0 0-0 0-0	APCT .455 .348 .348 .448 .448 .467 .462  .286  	FT-FTA           79-88           61-71           64-82           47-53           12-21           19-23           5-6           6-10           6-8           0-0           0-0           0-0           0-0	PCT .898 .859 .780 .887 .571 .826 .833 .600 .750  	OFF 29 12 44 6 14 9 14 6 5 7 1 0	DEF 104 52 49 36 41 85 23 9 15 7 0 0	TOT 133 64 93 42 55 94 37 15 20 14 1 0	AST 21 72 27 73 8 31 5 3 1 4 0 0	PF-DQ 42-0 48-1 49-0 33-0 25-0 21-0 22-0 13-0 20-0 12-0 2-0 1-0	STL 5 14 23 15 12 10 6 0 5 0 0 0 0	TO 26 49 39 42 20 18 12 5 5 10 0 0	BLK 9 4 7 3 6 4 2 2 1 4 0 0	PTS 311 235 222 184 170 97 51 16 38 14 0 0	AVG 18.3 13.8 13.1 11.5 10.0 5.7 3.2 2.7 2.4 1.2 0.0 0.0	HI 30 21 23 23 26 12 11 6 13 4 0 0
Tinkle	3-0	3	0-0		0-0		0-0		0	0	0	Ō	1-0	0	0	0	0	0.0	0
	17	3425	464-1019		111-274		299-362	.826	147	421	568	245	289-1	90	247	42	1338	78.7	96
OPPONENTS	17	3425	426-1062	.401	64-259	.247	268-329	.815	142	354	496	242	339-1	127	207	73	1184	69.6	86
2013 STATISTI PLAYER Stricklen Wright Thompson Johnson Little Quinn Clark Hawkins Robinson Hassell Sanford Bravard Tinkle	ICS IN LC         G-GS           17-9         17-17           16-16         17-17           17-9         17-0           17-0         9-0           2-0         9-0           2-0         3-0	MIN           420           508           443           420           474           410           292           204           104           6           84           25           9	FG-FGA 67-182 63-166 58-164 52-128 46-111 33-100 28-66 33-59 6-14 1-2 3-12 1-3 0-3	PCT .368 .354 .406 .414 .330 .424 .559 .429 .500 .250 .333 .000	3FG-FG/ 24-90 5-23 20-74 8-28 5-23 9-32 10-28 3-14 0-0 0-0 0-0 1-2 0-2	APCT .267 .217 .280 .217 .281 .357 .214  .500 .000	FT-FTA 13-18 39-46 32-39 30-35 50-60 13-15 14-19 5-5 6-10 0-0 3-6 0-0 0-0	PCT .722 .848 .821 .833 .867 .737 1.000 .600  .500 	OFF 14 17 11 7 21 12 18 12 4 0 6 2 1	DEF 27 46 54 33 47 59 27 20 11 0 9 2 2 2	TOT 41 63 65 40 68 71 45 32 15 0 15 4 3	AST 20 66 18 54 20 25 7 5 3 1 5 0 0	PF-DQ 29-0 42-0 37-0 35-1 40-0 18-0 28-0 39-2 20-0 0-0 15-0 10-0 0-0	STL 13 24 13 19 18 8 4 1 0 1 1 0	TO 20 49 24 43 42 24 23 17 13 0 7 3 0	BLK 7 3 13 0 2 4 3 3 4 0 2 1 0	PTS 171 170 168 142 147 88 80 74 18 2 9 3 0	AVG 10.1 10.0 9.9 8.9 8.6 5.2 4.7 4.4 2.0 1.0 1.0 0.8 0.0	HI 24 22 18 22 22 14 10 17 6 2 3 3 0
TEAM	17	3400	391-1010	.387	85-316	.269	205-253	.810	125	337	462	224	313-3	115	287	42	1072	63.1	74
OPPONENTS	17	3400	490-1044	.469	76-208	.365	251-319	.787	154	423	577	291	254-0	156	242	66	1307	76.9	102
2013 STATISTI PLAYER Thompson Wright Little Johnson Stricklen Quinn Hawkins Clark Sanford Robinson Hassell Tinkle TEAM	CS AT He G-GS 17-17 17-17 17-17 16-16 17-13 17-5 16-0 17-0 6-0 13-0 2-0 4-0 17	OME (9-8 MIN 485 544 531 447 382 436 146 253 71 116 6 6 3425	<ul> <li>FG-FGA</li> <li>80-180</li> <li>81-174</li> <li>58-139</li> <li>57-138</li> <li>56-147</li> <li>32-94</li> <li>27-44</li> <li>26-56</li> <li>6-12</li> <li>6-12</li> <li>6-14</li> <li>1-2</li> <li>0-1</li> <li>430-1001</li> </ul>	PCT .444 .466 .417 .413 .340 .614 .464 .500 .429 .500 .000 430	3FG-FGA 28-76 6-21 9-29 8-26 23-75 4-26 4-11 6-21 0-0 0-0 0-0 0-0 0-0 88-285	.368 .286 .310 .308 .307 .154 .364 .286  	FT-FTA 39-46 59-67 64-80 34-39 12-18 23-29 6-8 8-10 7-12 3-6 0-0 0-0 255-315	PCT .848 .881 .800 .872 .667 .793 .750 .800 .583 .500   .810	OFF 20 14 33 6 10 11 4 16 5 4 0 1 124	DEF 79 50 40 35 32 78 13 27 10 11 0 1 376	TOT 99 64 73 41 42 89 17 43 15 15 0 2 500	AST 21 70 15 62 14 28 3 5 3 5 0 0 226	PF-DQ 35-0 40-0 43-0 38-0 30-0 18-0 22-1 19-0 13-0 14-0 0-0 1-0 273-1	STL 7 14 26 19 8 15 3 8 1 1 0 0 0	TO 27 49 41 38 26 7 15 4 14 0 0 257	BLK 12 4 5 1 6 3 2 2 5 0 0 43	C PTS 227 227 189 156 147 91 64 64 66 19 15 2 0 1203	AVG 13.4 13.4 11.1 9.8 8.6 5.4 4.0 3.9 3.2 1.2 1.0 0.0 3 70.8	HI 30 22 22 22 16 9 13 11 6 4 2 0 96
OPPONENTS		3425	460-1054		61-225	.271	238-293	.812	137	394	531	245	305-1	146	229	64	1219		86
2013 STATISTI PLAYER Thompson Stricklen Johnson Little Wright Quinn Clark Hawkins Robinson Sanford Bravard Hassell Tinkle	G-GS 17-17 17-8 16-16 17-17 17-17 17-10 16-0 17-0 8-0 9-0 6-0 2-0 2-0	MIN 490 415 430 499 505 435 251 175 84 81 27 3 5	FG-FGA           74-196           75-172           57-128           63-138           65-158           38-104           22-50           21-47           7-15           2-15           1-3           0-0           0-2	PCT .378 .436 .445 .457 .411 .365 .440 .447 .133 .333  .000	3FG-FG/ 32-86 31-82 13-31 4-17 7-25 9-30 10-20 1-10 0-0 0-0 1-2 0-0 0-2	.372 .378 .419 .235 .280 .300 .500 .100  .500 	FT-FTA 72-81 13-21 43-49 50-62 41-50 9-9 11-15 5-5 3-4 2-4 0-0 0-0 0-0 0-0	PCT .889 .619 .878 .806 .820 1.000 .733 1.000 .750 .500 	20 18 7 32 15 10 16 13 7 7 3 0 0	DEF 79 36 34 56 48 66 23 22 7 8 2 0 1	TOT 99 54 41 88 63 76 39 35 14 15 5 0 1	AST 18 14 65 32 68 28 7 3 2 5 0 1 0	PF-DQ 44-0 24-0 30-1 46-0 50-1 21-0 31-0 37-1 18-0 15-0 12-0 1-0 0-0	STL 11 17 9 16 24 13 6 0 0 1 0 0	TO 23 22 47 40 49 16 20 15 9 8 3 0 0	BLK 10 7 2 4 3 5 3 1 3 2 1 0 0	PTS 252 194 170 180 178 65 48 17 65 3 0 0	AVG 14.8 11.4 10.6 10.5 5.5 4.1 2.8 2.1 0.7 0.5 0.0 0.0 0.0	HI 27 26 23 23 19 14 10 17 6 2 3 0 0
TEAM OPPONENTS	17 17	3400 3400	425-1028 456-1052		108-305 79-242		249-300 281-355	.830 .792	148 159	382 383	530 542	243 288	329-3 288-0	103 137	277 220	41 75	1207 1272		91 102

# WNBA INFO

lifelock

boost

dein

**#2 TEMEKA JOHNSON** 

# WNBA TIMELINE



#### April 24, 1996

Women's basketball announces "We Got Next" as the NBA Board of Governors approves the concept of a WNBA.

#### August 7, 1996

Val Ackerman is named first president of the WNBA.

#### October 23, 1996

Houston Comets forward Sheryl Swoopes becomes the first player signed by the WNBA.

#### October 30, 1996

WNBA announces eight teams to compete in the inaugural season – Charlotte, Cleveland, Houston, Los Angeles, New York, Phoenix, Sacramento and Utah.

#### January 22, 1997

The league's first 16 players are allocated to teams, an elite group comprised of Olympians and collegiate stars.

#### April 19, 1997

WNBA and Spalding introduce the league's official orange-and-oatmeal game ball during WNBA Pre-Draft Camp at Disney's Wide World of Sports complex in Orlando.

#### April 28, 1997

Tina Thompson is the first No. 1 draft pick, selected by the Houston Comets in the inaugural WNBA Draft.

#### June 21, 1997

The New York Liberty and the Los Angeles Sparks tip-off the first WNBA game at the Great Western Forum in Los Angeles. Sparks guard Penny Toler scores the league's first basket at 19:01. New York wins 67-57.

#### June 23, 1997

Utah Starzz becomes first team to pass the 100-point mark in a 102-89 victory over the Los Angeles Sparks.

#### July 2, 1997

New York Liberty center Rebecca Lobo wins her 100th consecutive personal victory when the Liberty defeat the Houston Comets 70-67. Winning streak comprises Lobo's 35-0 senior season at the University of Connecticut, 60-0 as member of U.S. Olympic Team and 5-0 as a member of the Liberty. The streak ends at 102.

#### August 30, 1997

The Houston Comets become the first WNBA Champions, employing the unstoppable Cynthia Cooper and a

suffocating defense for a 65-51 victory over the New York Liberty at The Summit.

#### October 1, 1997

The WNBA announces that franchises in Detroit and Washington will join the fold as expansion teams for the 1998 season.

#### April 22, 1998

The league announces the addition of expansion teams in Orlando and Minnesota for the 1999 season, bringing the total number of teams to 12.

#### June 19, 1998

Los Angeles Sparks center Lisa Leslie sets a WNBA record by pulling down 21 rebounds in the Sparks' victory over the New York Liberty.

GENE

20

ω

#### June 21, 1998

Lisa Leslie notches her seventh-straight double-double, setting a WNBA record.

#### July 18, 1998

Houston's Cynthia Cooper becomes the first player to reach 1,000 points during Comets' 75-44 rout of the Sacramento Monarchs.

#### July 29, 1998

Sacramento Monarchs guard Ticha Penicheiro dishes out 16 assists in a 75-67 loss vs. the Cleveland Rockers to set a WNBA record.

#### August 29, 1998

In Game 2 of the WNBA Finals, the Houston Comets, trailing the Phoenix Mercury 1-0 in the best-of-three series, erases a 12-point deficit in the final 7:24 to force overtime. Houston wins the series and claims its second of four titles.

#### April 29, 1999

The WNBA and WNBPA reaches final accord as the league's first Collective Bargaining Agreement is signed.

#### June 7, 1999

WNBA announces the addition of four expansion teams for the 2000 season – Indiana, Miami, Portland and Seattle. The WNBA family now includes 16 teams.

#### June 29, 1999

The Sacramento Monarchs and the Minnesota Lynx combine for a WNBA-record 21 three-pointers (10 by Sacramento, 11 by Minnesota) in the Monarchs' 86-72 victory over the Lynx.

#### July 14, 1999

Whitney Houston sings the National Anthem in front of an electrified crowd on hand at Madison Square Garden to witness the Inaugural WNBA All-Star Game. The West defeats the East 79-61 and Lisa Leslie is named MVP.

#### July 27, 1999

Sheryl Swoopes records the WNBA's first triple-double with 15 points, 14 rebounds and 10 assists in an 85-46 win over Detroit at the Compaq Center.

#### September 4, 1999

New York Liberty guard Teresa Weatherspoon nails a shot from beyond the midcourt line with 2.4 seconds remaining to give the Liberty a 68-67 victory over the Houston Comets in Game 2 of the WNBA Finals. The shot sends the series to a decisive Game 3, which the Comets win to claim their third straight WNBA title.

#### June 7, 2000

Cleveland Rockers forward Eva Nemcova ends her record-streak of 66 consecutive free throws with a miss against Orlando. Nemcova did not miss from the foul line from June 14, 1999 to June 5, 2000.

#### July 17, 2000

The West defeats the East 73-61 at the 2000 WNBA All-Star Game, hosted by the Phoenix Mercury at America West Arena. Houston's Tina Thompson captures MVP honors.

#### August 25, 2000

Cleveland Rockers guard Suzie McConnell Serio is named the recipient of the first Kim Perrot Sportsmanship Award presented by American General, named in honor of Houston's Kim Perrot, who died of cancer in 1999.

#### August 26, 2000

Cynthia Cooper turns in a clutch performance to earn her fourth WNBA Finals MVP as the Houston Comets claim fourth straight title by defeating the New York Liberty. In Game 1 at Madison Square Garden, Cooper converts a crucial three-point play with 25.4 seconds remaining to push the Comets' lead to five. In Game 2, she scores six of her 25 points in overtime and nine of Houston's final 18 points. It marks Cooper's last appearance in the WNBA Finals. She retires as the WNBA's all-time scoring leader.

#### June 2, 2001

Houston's Van Chancellor becomes first WNBA coach to record 100 victories as the Comets defeat the Detroit Shock 74-73.

#### June 7, 2001

Utah Starzz center Margo Dydek records the WNBA's second tripledouble, setting a league record for blocked shots in the process as her 12 points, 11 rebounds and 10 blocks leads Utah to an 82-79 win over Orlando.

#### July 3, 2001

Washington and Seattle battle through quadruple overtime – the longest game in WNBA history – before the Mystics edge the Storm 72-69.

#### July 7, 2001

Minnesota Lynx guard Katie Smith sets the WNBA single-game scoring record with a 46-point performance, including six three-pointers, in a 100-95 overtime loss to Los Angeles.

#### July 14, 2001

The West wins the 2001 WNBA All-Star Game in Orlando, defeating the East 80-72. Lisa Leslie earns her second All-Star MVP award.

#### July 30, 2001

Lisa Leslie scores her 2,538th point to become the WNBA's career scoring leader, surpassing Cynthia Cooper.

#### August 10, 2001

Katie Smith scores 22 points in Minnesota's 65-51 win over Seattle to break the WNBA single-season scoring record of 686 points set by Cynthia Cooper in 1999.

#### August 11, 2001

Los Angeles becomes the first team to go undefeated at home for an entire season, finishing 16-0 at the STAPLES Center.

#### August 27, 2001

The Charlotte Sting, after dropping the opener of the Eastern Conference Finals at home, go into Madison Square Garden and take both games against the Liberty to derail New York's hopes of making a third consecutive trip to the WNBA Finals. Charlotte advances to the Finals after a 1-10 season start.

#### September 1, 2001

The Los Angeles Sparks claim their first WNBA Championship to give the city of Los Angeles a sweep of professional basketball titles in 2001. Lisa Leslie becomes the first WNBA player to capture all three MVP awards in the same season, joining NBA greats Shaquille O'Neal, Michael Jordan and Willis Reed as the only pro hoopsters to accomplish this feat.

Sparks coach Michael Cooper becomes the first person to claim NBA and WNBA titles, having won five championships as a player with the Lakers.

#### September 1, 2001

The WNBA welcomes its 10 millionth fan prior to Game 2 of the WNBA Finals at the STAPLES Center.

#### November 13, 2001

The Seattle Storm win the first pick in the 2002 WNBA Draft in the inaugural WNBA Draft Lottery.

#### June 4, 2002

Katie Smith becomes the WNBA's all-time career leader for threepointers (233), surpassing Cynthia Cooper (232).

#### June 5, 2002

Teresa Weatherspoon becomes the first WNBA player to record 1,000 assists during the Liberty's 60-59 victory over the Detroit Shock at Madison Square Garden.

#### June 8, 2002

The Orlando Miracle and the Cleveland Rockers square off for the longest game in WNBA history. The Miracle claims a 103-99 victory in the 2:57 contest that spans three overtime periods.

#### June 22, 2002

Utah Starzz forward Natalie Williams records the first 20/20 performance in WNBA history when she scores 22 points and grabs 20 rebounds in Utah's 77-61 win over the Sacramento Monarchs at ARCO Arena.

#### July 15, 2002

The West earns its fourth straight victory in the 2002 WNBA All-Star Game in Washington, D.C., edging the East 81-76. Lisa Leslie takes All-Star MVP honors for the second straight year and third time in her career.

#### July 22, 2002

Lisa Leslie becomes the first WNBA player to record 3,000 points during the Sparks' 92-84 victory over Orlando at the STAPLES Center. Leslie records 24 points and 21 rebounds (tying the league record she set on 6/19/98) in the victory.

#### July 30, 2002

Lisa Leslie becomes the first WNBA player to dunk in a game when she throws down a one-handed breakaway layup with 4:44 remaining in the first half in Los Angeles' 82-73 loss to Miami at the STAPLES Center.

#### August 9, 2002

Margo Dydek becomes the first WNBA player to record 500 career blocks.

#### August 15, 2002

Washington Mystics forward Chamique Holdsclaw becomes the first player to lead the league in both scoring (19.9 ppg) and rebounding (11.6 rpg) in a single season.

#### August 29, 2002

Los Angeles Sparks rookie guard Nikki Teasley nails the gamewinning shot in the waning seconds of Game 2 of the WNBA Finals to give the Sparks their second consecutive WNBA Championship, defeating the New York Liberty.

Lisa Leslie earns WNBA Finals MVP honors for the second straight year.

#### October 8, 2002

The NBA Board of Governors votes to restructure the WNBA to allow individual team ownership, to allow teams to be owned by non-NBA owners and to be located in non-NBA markets.

#### October 21, 2002

The WNBA announces that the Miracle will be relocated from Orlando to a city to be designated by the WNBA.

#### November 27, 2002

The Miami Heat organization elects not to assume ownership of the Sol.

#### December 5, 2002

The WNBA announces that the Utah Starzz will relocate to San Antonio for the 2003 season.

#### December 30, 2002

The Portland Trailblazers organization elects not to assume ownership of the Fire.

#### January 10, 2003

San Antonio announces "Silver Stars" as its official team name.

#### January 28, 2003

The Connecticut Sun join the WNBA for 2003, as the Mohegan Tribe of Indians become the first non-NBA owner in league history. The Orlando Miracle become the Connecticut Sun.

#### April 24, 2003

The WNBA holds the second annual Draft Lottery and a Dispersal Draft to disseminate players from the Miami Sol and Portland Fire. The Cleveland Rockers win the lottery, while the Detroit Shock make Ruth Riley, formerly of the Sol, the first selection in the Dispersal Draft.

#### April 25, 2003

At 3 a.m., the WNBA and the WNBAPA sign the league's second Collective Bargaining Agreement. The agreement is for four years, with a league option for a fifth, and gives WNBA players the first free agency rights in the history of women's professional team sports.

#### April 25, 2003

The league holds the 2003 WNBA Draft, and Cleveland takes Mississippi State's LaToya Thomas as the first overall pick.

#### May 23, 2003

Chamique Holdsclaw breaks the WNBA record for rebounds in a game grabbing 24 in the Washington Mystics season-opening win over the Charlotte Sting. She also added 22 points and become the first WNBA player to record two 20-point, 20-rebound performances in a career.

#### June 7, 2003

Seattle Storm center Lauren Jackson becomes the youngest player in WNBA history to reach the 1,000 point milestone at age 22.

#### June 10, 2003

Minnesota's Katie Smith becomes the first WNBA player to record 300 three-point field goals in her career.

#### July 12, 2003

The West captures its fifth straight WNBA All-Star victory at New York's Madison Square Garden by defeating the East All-Stars 84-75, while Los Angeles's Nikki Teasley earns MVP honors.

#### August 25, 2003

Nikki Teasley finishes the year averaging 11.5 points, 6.3 assists, and 5.1 rebounds becoming the first player in WNBA history to average more than ten points, five assists, and five rebounds in a season.

#### September 14, 2003

Seattle's Lauren Jackson becomes the first international player to win the WNBA's Most Valuable Player award.

#### September 16, 2003

The Detroit Shock win their first WNBA title against the Los Angeles Sparks in front of a sell-out crowd and record attendance of 22,076.

Detroit's Ruth Riley records a career high 27 points in Game Three and earns the series MVP.

#### September 23, 2003

Rebecca Lobo, one of three original WNBA players, (together with Sheryl Swoopes and Lisa Leslie) signed by the league, retires after a seven-year career.

#### December 3, 2003

The Phoenix Mercury win the first pick in the WNBA Draft in the 2004 WNBA Draft Lottery.

#### December 17, 2003

The Board of Governors announces three rules changes. The threepoint line moves from 19' 9" to 20' 61/4", and the lane is widened from 12' to the NBA width of 16'. The 30-second shot clock resets to 20 seconds (as opposed to 30 seconds under the previous rule) when a defensive foul or other defensive violation occurs with less than 20 seconds remaining on the shot clock.

#### January 6, 2004

The WNBA holds a Dispersal Draft to disseminate the players from the Cleveland Rockers. The Phoenix Mercury select forward Penny Taylor with the first overall selection.

#### April 17, 2004

The league holds the 2004 WNBA Draft, and Phoenix takes the University of Connecticut's Diana Taurasi as the #1 overall pick.

#### June 17, 2004

Ticha Penicheiro passes Teresa Weatherspoon to take over the number one spot in career assists.

#### July 29, 2004

Lisa Leslie scores her 4,000th career point and becomes the first WNBA player to reach the milestone.

#### August 2-31, 2004

The WNBA stops play to give players the opportunity to compete in the 2004 Olympic Games in Athens, Greece.

#### August 5, 2004

USA Basketball defeats the WNBA All-Stars 74-58 as the two teams face-off in the historic game at Radio City Music Hall in New York City. The game was a send off for the US Women's National Team as they prepared to compete in the 2004 Olympic Games in Athens.

#### September 10, 2004

Lisa Leslie records the WNBA's third triple-double, tying Margo Dydek's record for blocked shots in the process as her 29 points, 15 rebounds and 10 blocked shots leads Los Angeles to an 81-63 victory over the Detroit Shock.

#### October 12, 2004

The Seattle Storm win their first WNBA title against the Connecticut Sun before a sell-out crowd of 17,072. For the first time in WNBA history, all three games of the WNBA Finals were sell-outs.

Seattle guard Betty Lennox averaged 22.3 points for the three games on her way to earning the series MVP.

#### December 1, 2004

The Charlotte Sting beat the odds to win the first pick in the 2005 WNBA Draft in the fourth annual WNBA Draft Lottery. Charlotte had only a 9.7 percent chance of capturing the first pick.

#### February 8, 2005

NBA Commissioner David Stern announces that the WNBA will be expanding to Chicago for the 2006 season. The Chicago Sky becomes the second WNBA team to be owned and run by an entity outside of the NBA. In 2003, the Connecticut Sun became the first independently owned and operated WNBA team.

#### February 15, 2005

Donna Orender is appointed by David Stern as the second president of the WNBA.

#### April 16, 2005

The league holds the 2005 WNBA Draft, and Charlotte takes the University of Minnesota center Janel McCarville as the #1 overall pick.

#### May 24, 2005

Sheila Johnson, co-founder of Black Entertainment Television, becomes the WNBA's first African-American female owner when she joined Ted Leonsis' Lincoln Holdings LLC, which in turn purchased the Washington Mystics from Washington Wizards' owner Abe Pollin.

#### July 13, 2005

Katie Smith becomes the first woman in U.S. basketball history to score 5,000 points in her professional career (WNBA and ABL).

#### August 18, 2005

Anne Donovan becomes the first female WNBA coach – and fourth overall in the league – to win 100 games.

#### September 18, 2005

Sheryl Swoopes becomes the first three-time WNBA Most Valuable Player in league history.

#### September 20, 2005

The Sacramento Monarchs clinch the 2005 WNBA Championship, bringing the city of Sacramento their first basketball title.

#### October 24, 2005

The Minnesota Lynx beat the odds to win the first pick in the 2006 WNBA Draft in the fifth annual WNBA Draft Lottery. Minnesota had only a 16.7 percent chance of capturing the first pick.

#### February 1, 2006

The WNBA announces the 2006 WNBA Draft and Pre-Draft Camp will be held in Boston, site of the NCAA Women's Final Four. The WNBA events will conclude a week-long celebration of women's basketball emanating from Boston.

#### April 5, 2006

The league holds the 2006 WNBA Draft, and Minnesota takes the Louisiana State University's Seimone Augustus as the #1 overall pick.

#### June 13, 2006

The WNBA All-Decade Team is selected by fans, a panel of national and WNBA-market media and the league's current players and coaches. The team is comprised of the 10 best and most influential players from its first 10 years of play. Players named were: Sue Bird, Tamika Catchings, Cynthia Cooper, Yolanda Griffith, Lauren Jackson, Lisa Leslie, Katie Smith, Dawn Staley, Sheryl Swoopes and Tina Thompson. Van Chancellor, who led the Houston Comets to consecutive WNBA championships in the league's first four seasons, was named the WNBA's Coach of Decade.

#### June 23, 2006

In a game against the San Antonio, Los Angeles Sparks center Lisa Leslie scores the 5,000th point in her WNBA career and becomes the first player in WNBA history to reach that milestone.

#### July 12, 2006

The 2006 WNBA All-Star Game takes place at New York City's Madison Square Garden. Four rookies – Seimone Augustus, Cappie Pondexter, Sophia Young and Candice Dupree – are named All-Stars. The East squad, led by All-Star MVP Katie Douglas of the Connecticut Sun, earns its first–ever victory with a 98-82 decision. Off the court, the inaugural All-Star Salute: Celebrating Inspiration Luncheon is a key highlight of the festivities as former Secretary of State Madeleine Albright is the keynote speaker.

#### August 10, 2006

Diana Taurasi scores a WNBA single-game record 47 points in a triple-overtime game against Houston. Taurasi would also finish the 2006 season with new WNBA records for most points in a single-season (860) and highest scoring average in a single season (25.3).

#### August 30, 2006

As part of the League's 10th Anniversary season, the WNBA Greatest Moment presented by AOL.com is unveiled during Game 1 of the 2006 WNBA Finals. Fans, who were able to log on to www.aol.com/ wnba, voted Teresa Weatherspoon's half-court, buzzer-beater – a shot that propelled the New York Liberty to victory in Game 2 of the 1999 WNBA Finals and on to a deciding Game 3 against the Houston Comets – as their favorite moment in the WNBA's 10-year history.

#### September 3, 2006

Lisa Leslie of the Los Angeles Sparks is named MVP for the third time in her career after having also earned the honor in 2001 and 2004. Leslie joined the Houston Comets' Sheryl Swoopes as the only players in WNBA history to capture MVP honors three times.

#### September 9, 2006

The 2006 WNBA Finals see the Detroit Shock earn their second league championship when they topped the Sacramento Monarchs in the first WNBA Finals match up ever to reach a fifth and deciding game. The historic game featured a sellout crowd of 19,671 at Joe Louis Arena in Detroit, the second highest Finals crowd in WNBA history. Detroit's Deanna Nolan is named Finals MVP.

#### October 26, 2006

The Phoenix Mercury wins the sixth annual Draft Lottery and earns the top pick in the 2007 WNBA Draft. It marks the first time that the team whose odds of winning the top pick were mathematically the smallest actually came away with the #1 pick.

#### November 7, 2006

The WNBA announces the creation of the Dawn Staley Community Leadership Award. The award will be presented to the player who best exemplifies the characteristics of a leader in the community and will reflect Staley's contagious leadership, spirit, charitable efforts and love for the game.

#### December 7, 2006

The WNBA Board of Governors approves the sale of the Los Angeles Sparks to an investment group led by Katherine E. Goodman and Carla J. Christofferson.

#### December 13, 2006

The Charlotte Bobcats Organization announces that it will no longer operate the Charlotte Sting.

#### January 8, 2007

The WNBA holds a Dispersal Draft to disseminate the players from the Charlotte Sting. The Chicago Sky select guard Monique Currie with the first overall selection.

#### January 30, 2007

Rule changes are announced for the 2007 season and include the following: the backcourt rule requires offensive teams to bring the ball across the mid-court line within eight seconds rather than 10 seconds; the timeout rule requires that officials grant requests for a timeout (full or 20-second) by a player in the game or the head coach; and the teams will now be able to designate 11 active players and up to two inactive players on playoff rosters, with the ability to activate any inactive players on a game-by-game basis.

#### January 31, 2007

The WNBA Board of Governors approves the sale of the Houston Comets to Hilton Koch/Hilton Acquisitions, LLC.

#### February 16, 2007

Electronic Arts announces that six WNBA players are featured in a new videogame NBA STREET Homecourt. Sue Bird, Tamika Catchings, Lauren Jackson, Lisa Leslie, Sheryl Swoopes and Diana Taurasi are the first female professional athletes to ever be featured and go head-to-head with their male counterparts in a videogame.

#### March 31, 2007

Former University of Texas Head Coach Jody Conradt becomes the inaugural recipient of the WNBA Inspiring Coach Award.

#### April 4, 2007

The 2007 WNBA Draft presented by adidas takes place in Cleveland, marking the second straight year that the draft was held immediately following the NCAA Women's Division I Championship Game and conducted in the same city as the Final Four. The Phoenix Mercury make Lindsey Harding the top overall pick before trading her to the Minnesota Lynx in exchange for Tangela Smith. The fast-paced draft earned a place in league history when Jessica Davenport, the second overall pick, was subsequently traded from San Antonio to New York in exchange for all-star guard Becky Hammon and a future selection. It marked the first time in WNBA history that the top two picks were traded on Draft Day.

#### July 15, 2007

The 2007 WNBA All-Star Game, the league's eighth such contest, is played in front of a sellout audience on July 15 at the Verizon Center in Washington, D.C. A crowd of 19,487 fans witnessed the East defeat the West, 103-99, as Cheryl Ford of the Detroit Shock clinched the MVP honors. A key highlight of the All-Star festivities in 2007 was the second annual All-Star Salute: Inspiring Women Luncheon, featuring keynote speaker and Secretary of State Dr. Condoleezza Rice.

#### July 15, 2007

Signaling a major milestone in its second decade, the WNBA reaches an eight-year agreement with ESPN to have ABC, ESPN and ESPN2 televise games through the 2016 season. The agreement was announced in conjunction with the 2007 WNBA All-Star Game by Donna Orender, WNBA President, and John Skipper, ESPN Executive Vice President, Content. The agreement extends the WNBA's relationship with ESPN, which began with the league's inaugural season in 1997, to 20 seasons.

#### July 24, 2007

Seattle's Lauren Jackson scores 47 points in a 97-96 overtime loss to the Washington Mystics, tying Diana Taurasi for the WNBA record for most points in a single game.

#### July 27, 2007

Lauren Jackson scores her 4,000th career point during a 89-75 win over the Indiana Fever, becoming the youngest and fastest player in league history to reach the milestone. Jackson reaches the milestone in 209 games.

#### September 5, 2007

Lauren Jackson is named MVP of the league for the second time in her career after having also earned the honor in 2003. Jackson led the WNBA in scoring, rebounding and double-doubles and was also named the WNBA's Player of the Week on five occasions. Jackson joined Lisa Leslie, Sheryl Swoopes and Cynthia Cooper as the only players in WNBA history to capture multiple MVP honors.

#### September 16, 2007

The 2007 WNBA Finals see the Phoenix Mercury win their first-ever championship behind the play of Diana Taurasi, Penny Taylor and Cappie Pondexter, who was named Finals MVP. The Mercury capped the most exciting WNBA season ever by defeating the defending champion Detroit Shock in five games. It marked the first time that a the WNBA Championship has been won on the road, and Mercury head coach Paul Westhead became the first head coach to win both a WNBA title and an NBA title (1980, Los Angeles Lakers). Total attendance for the 2007 WNBA Finals between the Phoenix Mercury and the Detroit Shock was 74,178, establishing a new all-time WNBA Finals record. In addition, Game 5's crowd of 22,076 at The Palace of Auburn Hills tied the all-time, single-game attendance record for the WNBA Finals (also set on Sept. 16 2003 of the 2003 WNBA Finals, Los Angeles at Detroit).

#### October 17, 2007

WNBA President Donna Orender announces that the City of Atlanta was awarded a WNBA expansion team for the 2008 season. The new team will be owned and operated by Atlanta businessman J. Ronald Terwilliger.

#### October 23, 2007

The Los Angeles Sparks win the seventh annual Draft Lottery and earned the top pick in the 2008 WNBA Draft. The Sparks won the lottery for the first time in franchise history, after tying the Minnesota Lynx for fewest wins in 2007.

#### January 23, 2008

The Atlanta expansion franchise unveils their team name, logo and colors. The Atlanta Dream's color scheme will consist of sky blue and red.

#### January 28, 2008

The WNBA and the WNBAPA sign the league's third collective bargaining agreement covering six seasons, commencing with the 2008 season and continuing through 2013.

#### January 29, 2008

Rule changes are announced for the 2008 season and include the following: the inbounding rule will permit a player to pass the ball anywhere (frontcourt or backcourt) on the court during the final minute of the fourth period and the final minute of any overtime period; players not occupying lane spaces shall now remain behind the three-point line (above the free-throw line extended) during free-throws; and instant-replay rules will now require automatic video reviews by the officiating crew in the case of flagrant fouls that result in ejections and other player altercations.

#### February 6, 2008

The WNBA holds an Expansion Draft to build the inaugural roster of the Atlanta Dream. The Dream selected one player from each team, including Betty Lennox, Katie Feenstra, Erika DeSouza and Kristin Haynie. The Dream also orchestrated trades for Iziane Castro Marques and Ivory Latta.

#### February 28, 2008

Force 10 Hoops, L.L.C., the entity owned by Seattle businesswomen and civic leaders Anne Levinson, Ginny Gilder, Lisa Brummel and Dawn Trudeau, purchases the Seattle Storm. Seven WNBA teams now fall under the independent ownership model: the Atlanta Dream, Chicago Sky, Connecticut Sun, Houston Comets, Los Angeles Sparks, Seattle Storm and Washington Mystics.

#### April 4, 2008

North Carolina State Head Coach Kay Yow is honored with the WNBA's Inspiring Coach Award during the Women's Final Four activities in Tampa, Florida.

#### April 9, 2008

The 2008 WNBA Draft presented by adidas takes place in Tampa, marking the third year that the draft was held immediately following the NCAA Women's Division I Championship Game and conducted in the same city as the Final Four. Candace Parker, Sylvia Fowles and Candice Wiggins were selected as the top three overall picks.

#### May 17, 2008

Candace Parker of the Los Angeles Sparks nearly posts a triple-double in her pro debut on vs. Phoenix. She had 34 points, 12 rebounds and 8 assists. Her 34 points broke the record for a rookie in a debut game.

#### May 29, 2008

On May 29 in a double-overtime loss at Indiana, Candace Parker becomes the first player in WNBA history to record a 5x5, which is total of five or more in five different categories. Parker had 16 points, 16 rebounds, six blocks, five assists and five steals.

#### June 6, 2008

Tina Thompson of the Houston Comets becomes just the second player in WNBA history to reach the 5,000 point milestone, joining Lisa Leslie.

#### June 22& 24, 2008

Candace Parker dunks in back-to-back games, joining Lisa Leslie as the only players to have dunked in a WNBA game.

#### June 28, 2008

Lisa Leslie of the Los Angeles Sparks becomes the first WNBA player to record 3,000 career rebounds.

#### July 30, 2008

Robin Roberts, co-anchor of ABC News' Good Morning America, is honored as the recipient of the 2008 WNBA Inspiration Award. Roberts is the keynote speaker at the WNBA Inspiring Women Luncheon in San Francisco, an event that also honored the U.S. Olympic Women's Basketball Team and served as a final send-off to the Beijing for the Olympic Games.

#### July 28-Aug. 27, 2008

The WNBA stops play to give players the opportunity to compete in the 2008 Olympic Games in Beijing, China. The U.S. Olympic Women's Basketball Team defeated Australia in the gold medal game, while Russia defeated China for the bronze. The United States has now won four consecutive Olympic gold medals.

#### August 31, 2008

Katie Smith of the Detroit Shock reaches the 5,000 career point milestone, joining Lisa Leslie and Tina Thompson.

#### September 5, 2008

Ticha Penicheiro of the Sacramento Monarchs becomes the first player in WNBA history to record 2,000 career assists.

#### October 3, 2008

Los Angeles Sparks forward Candace Parker is named the Hanns-G 'Go Beyond' Rookie of the Year as well as the WNBA Most Valuable Player presented by T-Mobile. It marks the first time a rookie won both awards in the same year. The top overall pick in the 2008 WNBA Draft, Parker capped a season in which she also earned All-WNBA First Team honors, two Hanns-G 'Go Beyond' Rookie of the Month Awards (May and July), one Player of the Week Award (Aug. 31) and the Peak Performer Rebounding Award.

#### October 5, 2008

The 2008 WNBA Finals see the Detroit Shock sweep the San Antonio Silver Stars in three games. The Shock earned their third championship in six years. Detroit's Katie Smith was named Finals MVP.

#### December 2, 2008

The League announces that the Houston Comets, an original member of the WNBA, would suspend operations.

#### December 9, 2008

The WNBA holds a Dispersal Draft of the Houston Comets players. Teams drafted in inverse order of their regular-season finish in 2008. The Atlanta Dream selected Sancho Lyttle with the first pick, the Washington Mystics chose Matee Ajavon with the second selection and the Chicago Sky took Mistie Williams with the third pick.

#### December 9, 2008

The Atlanta Dream win the eighth annual WNBA Draft Lottery and earned the top pick in the 2009 WNBA Draft. The winning team had 420 chances out of 1,000 to receive the first overall selection. The lottery went exactly according to odds for the first time in WNBA history.

#### February 5, 2009

The WNBA Board of Governors votes to allow the expanded use of instant replay by game officials. The two modifications will allow referees to use instant replay 1.) to determine at any point during a game whether a field goal was correctly scored as a two- or threepoint field goal, and, for the purposes of awarding the correct number of free throws, whether a shooter was fouled while taking a two- or three-point attempt and 2.) when the game clock malfunctions during a play concluding with no time remaining on the clock (0:00) at the end of any quarter or overtime period.

#### April 7, 2009

University of Tennessee head coach Pat Summit is named the recipient of the WNBA's Inspiring Coach Award.

#### April 9, 2009

The 2009 WNBA Draft presented by adidas takes place at the NBA Entertainment studios in Secaucus, NJ. Angel McCoughtry, Marissa Coleman and Kristi Toliver were selected as the top three overall picks.

#### May 13, 2009

WNBA LiveAccess, a new feature on WNBA.com that provides fans with free access to more than 200 live game Webcasts, is launched and allows fans around the world to access live game Webcasts on individual team Web sites.

#### June 1, 2009

The Phoenix Mercury announces a groundbreaking marquee partnership with LifeLock to launch the first-ever branded jersey in WNBA or NBA history. The LifeLock name will appear on the front of Phoenix Mercury player jerseys and on warm-up suits through the 2011 season.

#### June 5, 2009

The Los Angeles Sparks reach an agreement with the Farmer's Insurance Group of Companies to become the second team to secure a marquee partnership and wear branded jerseys. The Farmer's Insurance Group of Companies name and logo will appear on player jerseys.

#### June 14, 2009

Tamika Raymond is named the recipient of the 2009 Dawn Staley Community Leadership Award.

#### July 17, 2009

Sue Bird of the Seattle Storm reaches the 3,000-point plateau, becoming just the third player in league history to score 3,000 points and hand out 1,000 career assists. (Shannon Johnson and Vickie Johnson)

#### July 29, 2009

Cokie Roberts, political commentator for ABC News, senior news analyst for NPR News, and bestselling author, is honored as the recipient of the 2009 WNBA Inspiration Award. Roberts served as the keynote speaker at the WNBA Inspiring Women Luncheon in Chicago.

#### August 10, 2009

Lisa Leslie of the Los Angeles Sparks becomes the first player in WNBA history to record 6,000 career points.

#### August 15, 2009

Lauren Jackson of the Seattle Storm scores her 5,000th point against the Atlanta Dream, becoming the youngest and fastest player in league history to reach the milestone. Jackson joins Lisa Leslie, Tina Thompson and Katie Smith as the WNBA's 5,000 point scorers.

#### September 5, 2009

Diana Taurasi of the Phoenix Mercury scores her 4,000th point, eclipsing Lauren Jackson as the youngest and fastest player in league history to reach the milestone. Taurasi accomplishes the feat in 197 games.

#### September 26, 2009

Lisa Leslie tallies 22 points and 9 rebounds in the final game of her WNBA career as the Los Angeles Sparks are defeated by the Phoenix Mercury in the Western Conference Finals. Leslie had previously announced that 2009 would be her final season, and retires as the all-time WNBA leader in points (6,263) and rebounds (3,307).

#### September 29, 2009

The Mercury's Diana Taurasi wins the WNBA Most Valuable Player Award presented by Kia Motors, marking the first MVP honor of her professional career. Taurasi tallied 20.4 points per game and recorded 20+ points in 20 games in 2009.

#### October 9, 2009

The Phoenix Mercury defeats the Indiana Fever to clinch the WNBA Championship for the second time in three years. Finals MVP Diana Taurasi, Cappie Pondexter and Penny Taylor led the Mercury and held off a late rally by the tenacious Indiana Fever for a 94-86 victory in the deciding Game 5. The 2009 WNBA Finals also featured three sellouts plus the highest total attendance figure (82,018) in WNBA Finals history. Overall, average attendance for the 2009 WNBA Playoffs increased 18.5% over 2008 (9,979 vs. 8,420).

#### October 20, 2009

The Detroit Shock relocates to Tulsa, Oklahoma under the ownership of Bill Cameron, David Box and Tulsa Pro Hoops, LLC. Nolan Richardson is named the team's general manager and head coach. October 29, 2009

Kathy Betty becomes managing partner of the Atlanta Dream after the investment group Dream Too, LLC purchases the team from Terwilliger.

#### November 5, 2009

The Minnesota Lynx win the ninth annual WNBA Draft Lottery and earned the top pick in the 2010 WNBA Draft. Minnesota had 428 chances out of 1,000 to receive the first overall selection by virtue of owning New York's combinations (261) in addition to its own (167).

#### November 20, 2009

The Maloof Family announces that they will no longer operate the Sacramento Monarchs.

#### December 4, 2009

The WNBA Competition Committee and Board of Governors approves the expanded use of instant replay by game officials in the following situations: 1.) To determine at any point during the game whether a 24-second shot clock violation occurred prior to the release of a successful field goal attempt or prior to a foul being committed and 2.) To determine during the last minute of regulation play and the last minute of any overtime period which player last touched the ball prior to it going out-of-bounds or whether the ball was last touched simultaneously by two opponents.

#### December 14, 2009

The WNBA holds a Dispersal Draft of the Sacramento Monarchs players. The New York Liberty selected Nicole Powell with the first pick while the Minnesota Lynx chose Rebekkah Brunson second and the Connecticut Sun took DeMya Walker with the third selection. The Chicago Sky selected Courtney Paris and the San Antonio Silver Stars took Laura Harper to round out the top five picks. Teams drafted in inverse order of their regular-season finish in 2009.

#### January 23, 2010

The Tulsa franchise, with new ownership that brought the team from its former home in Detroit, announces it will keep the name "Shock," and unveils a new logo and color scheme featuring black, red and gold.

#### April 8, 2010

The 2010 WNBA Draft presented by adidas takes place at the NBA Entertainment studios in Secaucus, NJ. Tina Charles, Monica Wright, Kelsey Griffin, Epiphanny Prince and Jayne Appel, respectively, were the top five selections.

#### May 15, 2010

The newly relocated Shock – complete with new ownership, a new head coach in Nolan Richardson, new colors and a new logo – tip-off their first game in Tulsa, Oklahoma.

#### August 8, 2010

Tina Thompson surpasses Lisa Leslie's WNBA career scoring mark of 6,263, making her the highest scoring player in league history.

#### August 13, 2010

Phoenix's Tangela Smith plays in her 411th career game, breaking Vickie Johnson's previous record for most career games played.

#### August 15, 2010

In a game against Indiana, rookie Tina Charles of the Connecticut Sun sets WNBA single-season records for most double-doubles and total rebounds in a single season.

#### September 7, 2010

Atlanta's Angel McCoughtry scores a WNBA Playoffs record 42 points in Game Two of the Eastern Conference Finals, a 105-93 victory over the New York Liberty. In that same game, New York's Cappie Pondexter tallies 36 points. Their combined total of 78 points set a WNBA record for most total points by two players in the same post-season game.

#### September 16, 2010

The Seattle Storm won the 2010 WNBA championship by defeating the Atlanta Dream 87-84 in Game 3 of the WNBA Finals in Atlanta's Philips Arena. The Storm swept the Dream 3-0 in the best-of-five series and Seattle center Lauren Jackson, the league's regular season MVP, was named MVP of The Finals. It is the Storm's second championship and first since 2004.

#### December 3, 2010

Donna Orender steps down as WNBA President to launch her own marketing, media and strategy company.

#### February 28, 2011

As part of WNBA Live - Manchester 2011 – a new, multiyear partnership between the Manchester (Eng.) City Council and the NBA, WNBA and USA Basketball – it is announced that the Atlanta Dream will participate in the first WNBA game played in Europe. The game is set for May 29, 2011 vs. Standard Life Team GB (Great Britain's national team) at Manchester Evening News Arena. The partnership will promote women in sport and encourage participation in team sports.

#### March 3, 2011

At a press conference at the AT&T Center in San Antonio, the WNBA announces that the Silver Stars will host the 2011 All-Star Game for the first time in franchise history. The contest, set for Saturday, July 23, is to be the second WNBA All-Star Game played in a Western Conference venue and the first since the 2000 game was held in Phoenix.

#### March 8, 2011

In honor of Women's History Month and International Women's Day, the WNBA officially announced plans to celebrate its 15th season. Among those would be the selection of the Top 15 Players and the Top 15 Moments in league history. Key among other planned celebrations would be a nationally televised game (ESPN2) in which the New York Liberty would visit the Los Angeles Sparks on June 21, fifteen years to the date of the league's inaugural game in 1997 featuring those same two teams.

#### March 28, 2011

Sheryl Swoopes, 40, returns to the WNBA, signing to play with the Tulsa Shock after a two-year hiatus. An inaugural member of the WNBA and a member of the league's All-Decade Team selected in 2006, Swoopes resume includes four WNBA championships as a member of the Houston Comets (1997-2000), three league MVP awards (2000, '02, '05) and three Defensive Player of the Year honors (2000, '02, '03).

#### April 7, 2011

The Washington Mystics sign a marquee partnership with Inova Health System, becoming the fifth WNBA team to have such a partnership. Players will wear Inova Hospital System's name and logo on the front of their home and away jerseys during the 2011 WNBA season.

#### April 7, 2011

The WNBA and partner adidas unveiled new uniforms for all 12 teams featuring Revolution 30 technology and women's basketball specific TECHFIT base layers.

#### April 11, 2011

The WNBA becomes the first professional sports league to conduct its annual Draft at ESPN headquarters in Bristol, Conn. The Minnesota Lynx made Maya Moore the top overall selection of the 2011 WNBA Draft presented by adidas. Australian native Elizabeth Cambage, selected second by the Tulsa Shock, and Courtney Vandersloot, tapped third by the Chicago Sky, rounded out the top three picks.

#### April 21, 2011

Laurel J. Richie, a veteran of more than three decades in consumer marketing, corporate branding, public relations and corporate management, is appointed President of the WNBA, NBA Commissioner David Stern announced. Laurel leaves her post as Senior Vice President and Chief Marketing Officer for Girl Scouts of the USA to join the WNBA.

#### June 21, 2011

The Los Angeles Sparks host the New York Liberty at STAPLES Center in the WNBA's 15th Anniversary Game, played 15 years to the day of the league's inaugural matchup between the same two teams in LA. The Sparks win, 96-91.

#### July 23, 2011

In honor of the WNBA's 15th season, the league unveiled its "Top 15 Players of All Time" during a halftime ceremony live on ABC at the 2011 WNBA All-Star Game presented by adidas. With consideration given to on-court performance and ability, leadership, sportsmanship, and community service, as well as to contributions to team success and women's basketball, voting was conducted by fans, select national and WNBA-market media, and by current players and coaches. The players named were: Sue Bird, Tamika Catchings, Cynthia Cooper, Yolanda Griffith, Becky Hammon, Lauren Jackson, Lisa Leslie, Ticha Penicheiro, Cappie Pondexter, Katie Smith, Dawn Staley, Sheryl Swoopes, Diana Taurasi, Tina Thompson, and Teresa Weatherspoon.

#### August 9, 2011

In a road game at the Phoenix Mercury, Minnesota Lynx all-stars Lindsay Whalen and Seimone Augustus become the 35th and 36th players to to surpass the 3,000-point mark for their respective careers, but the first pair of teammates to eclipse the mark in the same game. In the process, Augustus also tied the Mercury's Diana Taurasi as the fastest player in WNBA history to reach 3,000 (151 games).

#### August 22, 2011

The WNBA and Boost Mobile, an industry leader in no-contract wireless service, announced a landmark multiyear marketing partnership that made Boost Mobile the first league-wide marquee partner of the WNBA. As part of the deal, the Boost Mobile brand logo was subsequently featured on the front of the game jerseys of 10 of the WNBA's 12 teams. It marked the first time the WNBA had a league partner with jersey branding for multiple teams throughout the season other than adidas, the league's official outfitter.

#### October 2, 2011

Despite falling to the host Minnesota Lynx in Game 1 of the WNBA Finals, Atlanta Dream forward Angel McCoughtry set Finals records for points in a quarter (19 in the third), points in a half (27 in the second), and consecutive points (14 from late in the first half into the third quarter).

#### October 5, 2011

The Atlanta Dream's Angel McCoughtry surpasses the WNBA Finals record (set by her in 2010) for most points in a single game with 38 in a loss to the host Minnesota Lynx.

#### October 7, 2011

In a celebration of its 15th season, the WNBA and partner Boost Mobile unveiled the Top 15 Moments in league history as voted by fans. The top moment was Teresa Weatherspoon's half-court shot at the buzzer to win Game 2 of the 1999 WNBA Finals for the New York Liberty and send that series to a decisive third game. Ranking second was the WNBA's first ever game (NY Liberty at LA Sparks, June 21, 1997); third was Sparks' center Lisa Leslie throwing down the first dunk in WNBA history in the first half of a game vs. the Miami Sol.

#### October 7, 2011

The Minnesota Lynx captured their first WNBA title with a 73-67 win over the Atlanta Dream. Lynx guard/forward Seimone Augustus was named Finals MVP after leading the Lynx to a sweep in the best-offive series. Augustus posted 22 points and seven assists in Game 1 and had a franchise-playoff record 36 points in Game 2, including 15 in the fourth guarter.

#### April 16, 2012

The 2008 WNBA Draft presented by Boost Mobile took place at ESPN headquarters in Bristol, CT, marking the second straight year that the draft was held on the campus of the league's broadcast partner. Stanford's Nnemkadi Ogwumike (Sparks), Tennessee's Shekinna Stricklen (Storm), Notre Dame's Devereaux Peters (Lynx), Tennessee's Glory Johnson (Shock), and Miami's Shenise Johnson (Silver Stars) were the top five picks.

#### June 3, 2012

Angel McCoughtry of the Atlanta Dream sets the WNBA's singlegame mark for most successful free throws without a miss, going 17-for-17 vs. Chicago.

#### June 15, 2012

With a win over Phoenix on June 15, the defending champion Minnesota Lynx set a WNBA record for the best start to a season, going 10-0 out of the gate before being upended by Seattle.

#### June 16, 2012

Already the WNBA's career steals leader, Tamika Catchings also took over the top spot in league history for career free throws made when she hit six of eight from the charity stripe against Chicago.

#### June 17, 2012

Connecticut's Tina Charles, with 23 points and 22 rebounds at Atlanta, became the first player in WNBA history to log three 20-20 games in a career.

#### July 14-Aug. 15, 2012

The WNBA temporarily stops play to give players the opportunity to compete in the 2012 Olympic Games in London. The U.S. Olympic Women's Basketball Team – comprised of 12 WNBA players – defeated France in the gold medal game. The win gave the United States women their fifth consecutive Olympic gold medal and, dating back to the bronze medal game in 1992, stretched the team's winning streak to 41 games.

#### Sept. 18, 2012

Already the WNBA's all-time leading scorer, Tina Thompson (Seattle) became the first player in the history of the league to surpass 7,000 career points with her jump shot at the 9:03 mark of the second quarter of the Storm's victory over visiting Chicago at KeyArena. The milestone capped a season in which Thompson also became the first WNBA player to top 15,000 minutes played and 2,450 field goals made.

#### Aug. 28, 2012

A put-back basket against San Antonio by Minnesota Lynx center McWilliams-Franklin, moved the 14-year veteran and six-time All-Star into first place on the WNBA's career list for offensive rebounds, surpassing the 1,049 of Yolanda Griffith.

#### Sept. 22, 2012

Temeka Johnson of the Tulsa Shock finished the regular season with the league's best single-season mark in history for three-point FG percentage (.531, 34 of 64). On the same day, Ticha Penicheiro of the Chicago Sky plays the final game of her career and, with two assists, increases her WNBA career record to 2,599.

#### Sept. 26, 2012

The WNBA Draft Lottery (to determine the order of selection of the 2013 WNBA Draft) was held for the first time at ESPN's studios in Bristol, Conn., live during the 6 p.m. ET edition of SportsCenter. The Phoenix Mercury ultimately won the top pick, followed in succession by the Chicago Sky, Tulsa Shock, and Washington Mystics.

#### Oct. 21, 2012

Indiana defeated the defending champion Minnesota Lynx 3-gamesto-1, giving the Fever its first WNBA championship in franchise history. Following Game 4, an 87-78 home win at Indianapolis' Bankers Life Fieldhouse, Indiana forward Tamika Catchings was named MVP of the WNBA Finals presented by Boost Mobile. Catchings, a threetime Olympic gold medalist and the league's 2011 MVP, averaged 22.3 points, 6 rebounds, and 2 steals during the Finals.

#### Dec. 13, 2012

Following the league's Board of Governor's Meeting, the WNBA announces it will implement new rules regarding flopping and defensive three-seconds, while also extending the three-point line from 20 feet, 6 1/4 inches to 22 feet, 1 3/4 inches, consistent with the distance inherent in all FIBA competitions. The rules will go into effect beginning with the 2013 season.

#### March 28, 2013

The WNBA and ESPN announce an extension of their partnership for another six years, paving the way for WNBA games to be televised on ABC, ESPN, and ESPN2 through 2022. The announcement, made by John Skipper, President of ESPN, Inc. and Co-Chairman of the Disney Media Networks, and Laurel J. Richie, WNBA President, extends the WNBA's television relationship with ESPN to 26 years. With the deal, up to 30 live games will be televised on ABC, ESPN or ESPN2 each season, including exclusive telecasts of the WNBA Finals presented by Boost Mobile.

#### March 28, 2013

On the same day as the WNBA and ESPN announce an extension of their partnership, the league also introduced a new brand identity. The refreshed identity reflects how far the level of play has come in 16 years as stronger, more agile players have made the game more competitive. The cornerstone of the new WNBA visual identity is a more modern "Logowoman" -- the player silhouette within the logo -- that better embodies the athleticism and diversity of current WNBA players while leveraging the distinctive orange-and-oatmeal color scheme of the league's iconic game ball.

#### April 15, 2013

For the first time in the WNBA's 17 seasons, the league's Draft is televised live in primetime. The 2013 WNBA Draft presented by State Farm takes place for the third straight year at ESPN headquarters in Bristol, Conn., this time airing live at 8 p.m. ET on ESPN2. One of the most anticipated draft classes in league history is led by the "3 to See" -- Brittney Griner of Baylor, Elena Delle Donne of Delaware, and Notre Dame's Skylar Diggins. The Phoenix Mercury select Griner with the No. 1 overall pick; the Chicago Sky then take Delle Donne with the No. 2 selection, and the Tulsa Shock claim Diggins third.

#### May 27, 2013

While the WNBA's 17th season officially tipped off on May 24, it was a May 27 Memorial Day TV doubleheader on ESPN2 that introduced the "3 to See" – Phoenix center Brittney Griner, Chicago guard/forward Elena Delle Donne, and Tulsa guard Skylar Diggins – to WNBA fans. Griner, Delle Donne, and Diggins, the first, second, and third overall draft picks in the 2013 Draft, were the featured players as Tulsa first hosted the Washington Mystics and Phoenix then hosted Chicago.

#### May 27, 2013

Brittney Griner, the No. 1 overall pick in the 2013 Draft, registered two dunks in her very first game, becoming the first WNBA player ever to dunk multiple times in the same game.

#### June 8, 2013

The WNBA becomes the first U.S. professional basketball league to implement "Ref Cam" as part of a game telecast. A wireless, HD, mini point of view camera positioned at eye-level on game official Lamont Simpson, "Ref Cam" allowed viewers to virtually be on the court during the live ABC broadcast when Indiana hosted Phoenix.

#### July 6, 2013

Mike Thibault moved ahead of Van Chancellor to become the head coach with the most regular-season victories in WNBA history. Thibault reached the milestone with the Washington Mystics' 62-59 win over the Seattle Storm. The win was Thibault's 212th regular-season victory as a WNBA head coach.

#### July 27, 2013

The Los Angeles Sparks' Candace Parker was crowned MVP of the 2013 Boost Mobile WNBA All-Star Game after setting an All-Star Game record with 23 points, topping the mark of 22 set by Swin Cash in 2009. Parker shot 10-for-13 from the field and chipped in 11 rebounds. Leading into the All-Star Game, the Chicago Sky's Elena Delle Donne became the first rookie ever to lead all vote-getters for the event.

#### August 18, 2013

Chicago's Sylvia Fowles became the first player in league history to post two 20-20 games in the same season. Fowles, who scored 20 points and added 21 rebounds vs. Connecticut on this date, had previously posted 24 points and 22 rebounds vs. Connecticut on May 31.

#### September 8, 2013

Second-year guard Riquna Williams sets a WNBA single-game scoring record with 51 points in the Tulsa Shock's win at San Antonio. The 51-point effort surpassed the previous mark of 47 set by Phoenix's Diana Taurasi in 2006 and Seattle's Lauren Jackson in 2007.

#### September 15, 2013

Guard Katie Smith, a veteran of 15 WNBA seasons and a seven-time WNBA All-Star, finishes her illustrious career ranked No. 1 in league history in three-point shots made (906); second in total points (6,452, trailing only Tina Thompson) and minutes played (15,725); fourth in free throws made (1,440); and fifth in field goals made (2,053).

#### September 27, 2013

Forward Tina Thompson, the only player to play in each of the WNBA's first 17 seasons, plays her final game as Seattle is eliminated from the playoffs by Minnesota in the Western Conference Semifinals. The nine-time WNBA All-Star selection ended her career ranked as the league's all-time leader in points (7,488), field goals made (2,630), and minutes played (16,088); second in free throws made (1,480) and total rebounds (3,070); and fourth in three-point field goals made (748).

#### October 10, 2013

After advancing to the WNBA Finals for the third consecutive season, the Western Conference champion Minnesota Lynx toppled the Atlanta Dream 3-games-to-0, giving Minnesota its second WNBA title in franchise history and its second crown in a three-year span. Following an 86-77 Game 3 victory at Gwinnett Arena in suburban Atlanta, Lynx forward Maya Moore, the runner-up for the regularseason MVP award, was named the MVP of the Finals. The Georgia native averaged 20 points, 6 rebounds, and over 2 assists during the Finals series.

#### December 10, 2013

The 13th annual WNBA Draft Lottery (to determine the order of selection of the 2014 WNBA Draft presented by State Farm) was conducted in a televised event live on ESPN during SportsCenter for the second straight year. The Connecticut Sun, which had 442 chances out of 1,000 to receive the first overall selection, the most of any of the four teams in the lottery mix, ultimately won the top pick,

followed in succession by the Tulsa Shock, San Antonio Silver Stars, and New York Liberty.

#### January 14, 2013

The WNBA's San Antonio franchise officially changes its nickname from Silver Stars to Stars.

#### February 5, 2013

The WNBA and NBA Board of Governors unanimously approved the purchase of the Los Angeles Sparks by an investment group led by Earvin "Magic" Johnson and controlling owner of the Los Angeles Dodgers, Mark R. Walter. The investment group includes Dodger coowners Todd L. Boehly, Robert L. Patton and Stan Kasten.

#### March 7, 2013

The Women's National Basketball Association (WNBA) and the Women's National Basketball Players Association (WNBPA) entered into a new eight-year collective bargaining agreement, commencing with the 2014 season and continuing through 2021. The new collective bargaining agreement includes an additional 12th roster spot, salary cap increases and reduced revenue sharing thresholds, making it more likely that the players will share in league revenue growth. In addition, a new "Time Off Bonus" " (up to \$50,000 per team) can



## CONTINUED WNBA INFO YEAR BY YEAR LEADERS - REGULAR SEASON

#### **SCORING**

Seaso	on Av	g.
1997	22.2	Cynthia Cooper, Houston
1998	22.7	Cynthia Cooper, Houston
1999	22.1	Cynthia Cooper, Houston
		Sheryl Swoopes, Houston
2001		Katie Smith, Minnesota
		Chamique Holdsclaw, Washington
		Lauren Jackson, Seattle
2004		Lauren Jackson, Seattle
2005		Sheryl Swoopes, Houston
2006		Diana Taurasi, Phoenix
2007		Lauren Jackson, Seattle
2008		Diana Taurasi, Phoenix
2009		Diana Taurasi, Phoenix
2010		Diana Taurasi, Phoenix
		Diana Taurasi, Phoenix
2012		Angel McCoughtry, Atlanta
2013	21.5	Angel McCoughtry, Atlanta

#### FIELD-GOAL PERCENTAGE Season Pct.

	Haixia Zheng, Los Angeles
.547	Isabelle Fijalkowski, Čleveland
.574	Murriel Page, Washington
.590	Murriel Page, Washington
.602	Latasha Byears, Los Angeles
.629	Alisa Burras, Portland
.668	Tamika Williams, Minnesota
.540	Tamika Williams, Minnesota
.551	Michelle Snow, Houston
.537	Erin Buescher, Sacramento
.546	Janel McCarville, New York
.570	Le'coe Willingham, Phoenix
.599	Sylvia Fowles, Chicago
.664	Candice Dupree, Phoenix
.591	Sylvia Fowles, Chicago
.638	Sylvia Fowles, Chicago
.586	Sylvia Fowles, Chicago
	.547 .574 .590 .602 .629 .668 .540 .551 .537 .546 .570 .599 .664 .591 .638

#### **FREE-THROW PERCENTAGE**

Seaso	on Pc	t.
1997	.898	Bridget Pettis, Phoenix
1998	.923	Sandy Brondello, Detroit
1999	.984	Eva Nemcova, Cleveland
2000	.930	Jennifer Azzi, Utah
2001	.930	Elena Baranova, Miami
2002	.911	Sue Bird, Seattle
2003	.951	Becky Hammon, New York
2004	.899	Katie Smith, Minnesota
2005	.901	Becky Hammon, New York
2006	.960	Becky Hammon, New York
2007	.964	Nicole Powell, Sacramento
2008	.937	Becky Hammon, San Antonio
2009	.979	Nicole Powell, Sacramento
2010	.960	Becky Hammon, San Antonio
2011	.909	DeWanna Bonner, Phoenix
2012	.935	Kara Lawson, Connecticut
2013	.929	Elena Delle Donne, Chicago

#### THREE-POINT FIELD-GOAL PERCENTAGE Season Pct.

#### MINUTES

Seaso	on Min	IS
1997	1,051	Chantel Tremitiere, Sacramento
1998	1,080	Ticha Penicheiro, Sacramento
1999	1,147	Shannon Johnson, Orlando
2000		Katie Smith, Minnesota
2001		Katie Smith, Minnesota
2002		Tamika Catchings, Indiana
2003		Tamika Catchings, Indiana
2004		Anna DeForge, Phoenix
2005		Sheryl Swoopes, Houston
2006		Katie Smith, Detroit
2007		Tina Thompson, Houston
2008		Katie Smith, Detroit
2009		Lindsey Harding, Washington
2010	1,167	Cappie Pondexter, New York
2011	1,175	Sylvia Fowles, Chicago

- 2012 1,162 Cappie Pondexter, New York
- 2013 1,119 DeWanna Bonner, Phoenix

#### REBOUNDING

- Season Avg. 1997 9.5 Lisa Leslie, Los Angeles 1998 10.2 Lisa Leslie, Los Angeles 1999 11.3 Yolanda Griffith, Sacramento 2000 11.6 Natalie Williams, Utah 2001 11.2 Yolanda Griffith, Sacramento 2001 11.2 Yolanda Grimth, Sacramento 2002 11.6 Chamique Holdsclaw, Washington 2003 10.9 Chamique Holdsclaw, Washington 2004 9.9 Lisa Leslie, Los Angeles 2005 9.8 Cheryl Ford, Detroit 2006 11.3 Cheryl Ford, Detroit 2007 9.7 Lauren Jackson, Seattle 2008 9.5 Candroe Parker Los Angeles 2008 9.5 Candace Parker, Los Angeles 2009 9.8 Candace Parker, Los Angeles 2010 11.7 Tina Charles, Connecticut 2011 11.0 Tina Charles, Connecticut
- 2012 10.5 Tina Charles, Connecticut
- 2013 11.5 Sylvia Fowles, Chicago

#### ASSISTS

Season Avg.

- 1997 6.1 Teresa Weathersooon, New Yo 1998 7.5 Ticha Penicheiro, Sacramento Teresa Weathersooon, New York
- 1999 7.1 Ticha Penicheiro, Sacramento
- 2000 7.9 Ticha Penicheiro, Sacramento
- 2001 7.5 Ticha Penicheiro, Sacramento 2002 8.0 Ticha Penicheiro, Sacramento
- Ticha Penicheiro, Sacramento Nikki Teasley, Los Angeles 2003 6.7
- 2004 6.1
- 2005 5.9 Sue Bird, Seattle 5.4
- 2006 5.0 2007
- Nikki Teasley, Washington Becky Hammon, San Antonio Lindsay Whalen, Connecticut 2008 5.4
- Sue Bird, Seattle 2009 5.8

- 2009 5.8 Sue Bird, Seattle
  2010 6.9 Ticha Penicheiro, Los Angeles
  2011 5.9 Lindsay Whalen, Minnesota
  2012 5.4 Lindsay Whalen, Minnesota
  2013 6.7 Danielle Robinson, San Antonio

#### PERSONAL FOULS

- PERSUNAL FOOLS Season PF 1997 129 Isabelle Fijalkowski, Cleveland 1998 126 Margo Dydek, Utah 1999 136 Lisa Leslie, Los Angeles 2000 134 Lisa Leslie, Los Angeles

- 2001 132
- Lisa Leslie, Los Angeles Olympia Scott-Richardson, Indiana Natalie Williams, Indiana 127 2002
- 2003 138
- 2004 130 Lisa Leslie, Los Angeles
- 2005 143 Cheryl Ford, Detroit
- 2006 121 Michelle Snow, Houston 2007 141
- Nakia Sanford, Washington Nakia Sanford, Washington 2008 138
- 2009 119 Tanisha Wright, Seattle
- 2010 120 Monique Currie, Washington
- 2011 113 Diana Taurasi, Phoenix
- 2012 103 Glory Johnson, Tulsa
- 2013 103 Diana Taurasi, Phoenix


# STEALS Season Avg. 1997 3.04 Teresa Weatherspoon, New York 1998 3.33 Teresa Weatherspoon, New York 1999 2.52 Yolanda Griffith, Sacramento 2000 2.81 Sheryl Swoopes, Houston 2001 2.56 Debbie Black, Miami 2002 2.94 Tamika Catchings, Indiana 2003 2.48 Sheryl Swoopes, Houston 2004 2.21 Yolanda Griffith, Sacramento 2005 2.65 Tamika Catchings, Indiana 2006 2.94 Tamika Catchings, Indiana 2006 2.94 Tamika Catchings, Indiana 2006 2.94 Tamika Catchings, Indiana 2007 3.14 Tamika Catchings, Indiana 2008 2.32 Alexis Hornbuckle, Detroit 2009 2.91 Tamika Catchings, Indiana 2010 2.26 Tamika Catchings, Indiana 2011 2.36 Sancho Lyttle, Atlanta 2012 2.50 Angel McCoughtry, Atlanta 2013 2.83 Tamika Catchings, Indiana

#### **BLOCKED SHOTS**

Seaso	on Av	g.
1997	2.25	Elena Baranova, Utah
1998	3.80	Margo Dydek, Utah
1999	2.41	Margo Dydek, Utah
2000	3.00	Margo Dydek, Utah
2001	3.53	
2002	3.57	Margo Dydek, Utah
2003	2.94	Margo Dydek, San Antonio
2004	2.88	Lisa Leslie, Los Angeles
2005		Maria Stepanova, Phoenix
2006	2.50	
2007	2.06	
2008	2.94	Lisa Leslie, Los Angeles
2009	2.12	
2010	2.59	Sylvia Fowles, Chicago
2011	2.00	Sylvia Fowles, Chicago
2012		Candace Parker, Los Angeles
2013	3.00	Brittney Griner, Phoenix

#### DISQUALIFICATIONS

Seaso	on E	Q
1997	7	Isabelle Fijalkowski, Cleveland
1998	4	Latasha Byears, Sacramento
1999	6	Tonya Edwards, Minnesota
2000	7	Lisa Leslie, Los Angeles
2001	4	Latasha Byears, Los Angeles
	_	Natalie Williams, Utah
2002	7	Lisa Leslie, Los Angeles
2003	4	Kayte Christensen, Phoenix
	_	Kamila Vodichkova, Seattle
2004	5	Lisa Leslie, Los Angeles
	~	Kamila Vodichkova, Seattle
2005	6	Janell Burse, Seattle
2000		Cheryl Ford, Detroit
2006	4	Alana Beard, Washington
2007	~	Lisa Leslie, Los Angeles
2007	6	Kathrin Ress, Minnesota
2008	5	Candice Wiggins, Minnesota
2009	5 5 2 2	Tanisha Wright, Seattle
2010	5	Tangela Smith, Phoenix
2011	2	Five players tied
2012	2	Maya Moore, Minnesota
	Ta	Kristi Toliver, Los Angeles
2012		mera Young, Chicago
2013	3	Brittney Griner, Phoenix



## CONTINUED WNBA INFO YEAR BY YEAR LEADERS - REGULAR SEASON

<b>TEAM</b> Atlanta Chicago Connecticut	WINNING STREAK G 6 12 5	DATE May 15-30, 2010 May 30-June 13, 2012 Jul. 16-Aug. 9, 2006 June 10-20, 2007 Jul. 5-18, 2008 Aug. 25-Sept. 1, 2009	LOSING G 17 13 *7	STREAK DATE May 17-July 3, 2008 May 23-Jun. 25, 2006 Jul. 21-Aug. 4, 2000
Houston Indiana Los Angeles Minnesota	15 11 18 11	Jun. 27-Jul. 30, 1998 Jun. 9-July 17, 2009 Jun. 26-Aug. 11, 2001 Jul. 10-Sept. 9, 2012 Jul. 7-Aug. 6, 2013	10 10 7 10	May 19-June 16, 2007 Jun. 18-Jul. 8, 2000 June 29-July 17, 2007 Jul. 1-25, 2007
New York Phoenix Sacramento	10 7 7	Jul. 27-Aug. 19, 2010 Aug. 1-13, 2006 Jul. 24-Aug. 7, 2005 Jul. 6-22, 2006 Jul. 10-26, 2008	11 10 9	Jun. 27-Jul. 24, 2006 Jul. 1-Aug. 25, 2012 Jul. 16-Aug. 4, 1997
San Antonio	12	Jun. 24-Aug. 21, 2012 Aug. 2-26, 2005	9	Jul. 18-Sept. 4, 2004
Seattle Tulsa	13 #8	June 18-July 30, 2010 Jun. 5-27, 2003	8 20 6	Jun. 15-Jul. 3, 2000 June 21-Aug. 25, 2011 Jun. 23-Jul. 13, 2013
Washington	6	Aug. 2-14, 1991 Jun. 4-18, 2002 Aug. 10-22, 2010	6 3	Aug. 21-Sept. 22, 2012

+Club located in Utah. \*Club located in Orlando. #Club located in Detroit.

# **WNBA TEAM STANDINGS - CHAMPIONSHIP SERIES**

Year Dates	Winner (coach)	Lo
1997 August 30	Houston (Van Chancellor)	N
1998 Aug. 27-Sep. 1	Houston (Van Chancellor)	Pł
1999 Sep. 2-5	Houston (Van Chancellor)	N
2000 Aug. 24-26	Houston (Van Chancellor)	N
2001 Aug. 30-Sep. 1	Los Angeles (Michael Cooper)	Cł
2002 Aug. 29-31	Los Angeles (Michael Cooper)	N
2003 Sept. 12-16	Detroit (Bill Laimbeer)	Lc
2004 Oct. 8-12	Seattle (Anne Donovan)	Co
2005 Sept. 14-20	Sacramento (John Whisenant)	Сс
2006 Aug. 30-Sep. 9	Detroit (Bill Laimbeer)	Sa
2007 Sept. 5-16	Phoenix (Paul Westhead)	De
2008 Oct. 1-5	Detroit (Bill Laimbeer)	Sa
2009 Sep. 29-Oct. 9	Phoenix (Corey Gaines)	In
2010 Sep. 12-16	Seattle (Brian Agler)	At
2011 Oct. 2-7	Minnesota (Cheryl Reeve)	At
2012 Oct. 14-21	Indiana (Lin Dunn)	Μ
2013 Oct. 6-10	Minnesota (Cheryl Reeve)	In

Loser (coach)	Games
New York (Nancy Darsch)	1-0
Phoenix (Cheryl Miller)	2-1
New York (Richie Adubato)	2-1
New York (Richie Adubato0	2-0
Charlotte (Anne Donovan)	2-0
New York (Richie Adubato)	2-0
Los Angeles (Michael Cooper)	2-1
Connecticut (Mike Thibault)	3-1
Connecticut (Mike Thibault)	3-2
Sacramento (John Whisenant)	3-2
Detroit (Bill Laimbeer)	3-0
San Antonio (Dan Hughes)	3-2
Indiana (Lin Dunn)	3-0
Atlanta (Marynell Meadors)	3-0
Atlanta (Marynell Meadors)	3-0
Minnesota (Cheryl Reeve)	3-1
Indiana (Fred Williams)	3-0

## CONTINUED WNBA INFO SINGLE GAME BESTS - REGULAR SEASON

DOINTS	50	CT.	отс
POINTS	<b>FG</b> 17	FT	PTS
Riquna Williams, Tulsa at San Antonio, September 8, 2013	17 ***17	9 5	51 47
Diana Taurasi, Phoenix at Houston, August 10, 2006	*18	5 9	47 47
Lauren Jackson, Seattle at Washington, July 24, 2007	*11	9 23	47 46
Katie Smith, Minnesota at Los Angeles, July 8, 2001		23 9	40 44
Cynthia Cooper, Houston at Sacramento, July 25, 1997	14 *15		
Deanna Nolan, Detroit vs. Minnesota, June 20, 2008	-	10 5	44
Betty Lennox, Atlanta at Connecticut, June 27, 2008	*17		44
Diana Taurasi, Phoenix vs. Seattle, July 14, 2010	***16	8	44
Cynthia Cooper, Houston vs. Utah, August 16, 1999	11	17	42
Lisa Leslie, Los Angeles vs. San Antonio, June 25, 2006	16	7	41
Diana Taurasi, Phoenix at Houston, July 27, 2006	14	8	41
Katie Smith, Minnesota at Detroit, June 17, 2001	13	19	40
Candace Parker, Los Angeles vs. Houson, July 9, 2008	*15	9	40
Cappie Pondexter, New York vs. Indiana, July 18, 2010	*14	7	40
Cynthia Cooper, Houston at Charlotte, August 11, 1997	15	4	39
Jia Perkins, Chicago at Sacramento, June 29, 2007	**17	0	39
Seimone Augustus, Minnesota at Sacramento, July 29, 2997	16	4	39
Diana Taurasi, Phoenix vs. San Antonio, June 18, 2010	11	12	39
Danielle Adams, San Antonio vs. Atlanta, September 15, 2013	13	10	39
DeLisha Milton-Jones, Los Angeles at Phoenix, July 17, 2008	13	7	38
Becky Hammon, San Antonio at Sacramento, July 30, 2009	*13	8	38
DeWanna Bonner, Phoenix at San Antonio, July 3, 2012	11	13	38
Tina Thompson, Houston vs. Phoenix, August 10, 2006	***13	9	37
Diana Taurasi, Phoenix vs. Houston, May 25, 2007	11	9	37
Diana Taurasi, Phoenix at Seattle, June 11, 2008	13	4	37
Angel McCoughtry, Atlanta at Tulsa, July 26, 2011	11	15	37
Becky Hammon, San Antonio at Los Angeles, September 6, 2011	14	5	37
Jennifer Gillom, Phoenix at Cleveland, August 10, 1998	**13	9	36
Cynthia Cooper, Houston vs. Los Angeles, June 22, 1999	11	13	36
Katie Smith, Minnesota at Phoenix, August 1, 2001	11	16	36
Diana Taurasi, Phoenix at New York, July 9, 2006	*12	5	36
Deanna Nolan, Detroit at Connecticut, July 24, 2007	16	2	36
Lauren Jackson, Seattle at Detroit, August 18, 2009	14	4	36
Seimone Augustus, Minnesota vs. Phoenix, July 24, 2010	**14	3	36
Angel McCoughtry, Atlanta at Connecticut, July 31, 2011	14	7	36
Diana Taurasi, Phoenix at Seattle, September 9, 2011	10	10	36
Danielle Robinson, San Antonio at Tulsa, September 11, 2011	*14	8	36

FIELD GOALS		FGA
Lauren Jackson, Seattle at Washington, July 24, 2007	*18	28
Lauren Jackson, Seattle vs. Los Angeles, August 6, 2003	17	23
Diana Taurasi, Phoenix at Houston, August 10, 2006	***17	33
Jia Perkins, Chicago at Sacramento, June 29, 2007	**17	24
Betty Lennox, Atlanta at Connecticut, June 27, 2008	*17	32
Riquna Williams, Tulsa at San Antonio, September 8, 2013	17	28
Lisa Leslie, Los Angeles vs. San Antonio, June 25, 2006	16	23
Deanna Nolan, Detroit at Connecticut, July 24, 2007	16	23
Seimone Augustus, Minnesota at Sacramento, July 29, 2007	16	25
Diana Taurasi, Phoenix vs. Seattle, July 14, 2010	***16	33
Cynthia Cooper, Houston at Charlotte, August 11, 1997	15	19
Sheryl Swoopes, Houston at Seattle, August 9, 2005	15	24
Deanna Nolan, Detroit vs. Minnesota, June 20, 2008	*15	22
Lauren Jackson, Seattle vs. Minnesota, July 5, 2008	15	22
Candace Parker, Los Angeles vs. Houston, July 9, 2008	*15	22
Maya Moore, Minnesota vs. Indiana, August 24, 2013	15	21
Cynthia Cooper, Houston at Sacramento, July 25, 1997	14	21
Wendy Palmer, Utah vs. Chicago, July 8, 1998	14	20
Latasha Byears, Sacramento at Phoenix, July 20, 1998	14	20
Linda Burgess, Sacramento vs. Utah, August 15, 1998	14	20
Tangela Smith, Sacramento vs. Utah, August 14, 1999	14	23
Wendy Palmer, Detroit at Seattle, June 28, 2000	14	21
Lisa Leslie, Los Angeles vs. Seattle, August 1, 2002	14	17
Sheryl Swoopes, Houston vs. Seattle, June 18, 2004	14	25
Diana Taurasi, Phoenix at Houston, July 27, 2006	14	28
Lisa Leslie, Los Angeles at Seattle, July 30, 2006	14	24
Lauren Jackson, Seattle at Los Angeles, June 24, 2007	14	22
Janel McCarville, New York at Houston, September 2, 2008	*14	20
Lauren Jackson, Seattle at Detroit, August 18, 2009	14	24
Cappie Pondexter, New York at Chicago, June 8, 2010	14	18
Cappie Pondexter, New York vs. Indiana, July 18, 2010	*14	21
Seimone Augustus, Minnesota vs. Phoenix, July 24, 2010	**14	23
Sylvia Fowles, Chicago at Phoenix, August 1, 2010	14	23
Tina Thompson, Los Angeles vs. Phoenix, August 17, 2010	14	22
Angel McCoughtry, Atlanta at Connecticut, July 31, 2011	14	27
Becky Hammon, San Antonio at Los Angeles, September 6, 2011	14	19
Danielle Robinson, San Antonio at Tulsa, September 11, 2011	*14	19
Candice Dupree, Phoenix at Tulsa, May 22, 2012	14	21
Candace Parker, Los Angeles vs. Tulsa, June 20, 2012	14	21
Sophia Young, San Antonio at Phoenix, September 1, 2012	14	20
Angel McCoughtry, Atlanta at Connecticut, June 23, 2013	14	33
Candace Parker, Los Angeles at Tulsa, July 11, 2013	14	20
FREE THROWS	FT	FTA
Cynthia Cooper, Houston vs. Sacramento, July 3, 1998	22	24
Tina Charles, Connecticut vs. Phoenix, June 29, 2013	19	24
Katie Smith, Minnesota at Los Angeles, July 8, 2001	*18	19
Cynthia Cooper, Houston vs. Utah, August 16, 1999	17	18
Tina Thompson, Houston vs. Sacramento, June 11, 2007	17	18
Diana Taunaci, Dhaaniy ya Haustan Santamban 7, 2009	17	10

Tina Thompson, Houston vs. Sacramento, June 11, 2007 Diana Taurasi, Phoenix vs. Houston, September 7, 2008 Shavonte Zellous, Detroit at Atlanta, June 26, 2009 Tamika Catchings, Indiana vs. New York, August 13, 2011 Angel McCoughtry, Atlanta vs. Chicago, June 2, 2012 Katie Smith, Minnesota at Utah, July 28, 2001 Swin Cash, Detroit vs. Miami, June 28, 2002 Lisa Leslie, Los Angeles vs. Utah, August 4, 2002 Tamika Catchings, Indiana vs. Phoenix, May 24, 2005 Nakia Sanford, Washington at Houston, June 22, 2007 Lauren Jackson, Seattle vs. Los Angeles, August 17, 2007 Cappie Pondexter, Phoenix vs. Detroit, June 14, 2008 Katie Douglas, Indiana vs. Washington, July 28, 2009 Angel McCoughtry, Atlanta at Tulsa, July 26, 2011 Diana Taurasi, Phoenix at Los Angeles, July 18, 2013

17 18

17 19

17 19 \*17 17

\*15 21

15 19

15 17 15 18

15 16

15 19

15 17

15 16 15 17

\*16 18

REBOUNDS	REB
Chamique Holdsclaw, Washington at Charlotte, May 23, 2003	24
Michelle Snow, Houston at Minnesota, August 4, 2006	*23
Tina Charles, Connecticut vs. Phoenix, June 25, 2010	23
Tina Charles, Connecticut vs. Los Angeles, June 28, 2011 Cheryl Ford, Detroit at San Antonio, May 22, 2004	23 22
Tina Charles, Connecticut at Atlanta, June 17, 2012	22
Sylvia Fowles, Chicago vs. Connecticut, May 31, 2013	22
Lisa Leslie, Los Angeles vs. New York, June 19, 1998	21
Cindy Brown, Detroit at Utah, August 10, 1998	21
Chamique Holdsclaw, Washington at Sacramento, June 25, 2002	**21
Lisa Leslie, Los Angeles vs. Orlando, July 22, 2002 Cheryl Ford, Detroit at Connecticut, June 22, 2003	21 *21
Sylvia Fowles, Chicago at New York, July 11, 2010	21
Tina Charles, Connecticut at Minnesota, August 3, 2010	*21
Sylvia Fowles, Chicago vs. Tulsa, June 8, 2012	*21
Sylvia Fowles, Chicago vs. Connecticut, August 18, 2013	21
Yolanda Griffith, Sacramento at Washington, June 5, 2001	20
Natalie Williams, Utah at Sacramento, June 22, 2002	20
Lauren Jackson, Seattle vs. Charlotte, July 31, 2003 Lisa Leslie, Los Angeles at Charlotte, June 20, 2004	20 **20
Candice Dupree, Chicago vs. Indiana, August 7, 2007	**20
Sancho Lyttle, Atlanta at Indiana, June 19, 2010	20
Tina Charles, Connecticut at Atlanta, July 7, 2010	*20
Erika de Souza, Atlanta at Minnesota, July 14, 2010	20
Nneka Ogwumike, Los Angeles at Indiana, July 12, 2012	20
Rebekkah Brunson, Minnesota vs. San Antonio, August 28, 2012 Candace Parker, Los Angeles at San Antonio, June 1, 2013	*20 20
Candace Farker, Los Angeles at San Antonio, Sune 1, 2015	20
ASSISTS	AST
Ticha Penicheiro, Sacramento at Cleveland, July 29, 1998	16
Ticha Penicheiro, Sacramento vs. Los Angeles, August 3, 2002	16
Ticha Penicheiro, Sacramento at Cleveland, July 15, 2003	15
Cappie Pondexter, Phoenix vs. Sacramento, July 15, 2009 Ticha Penicheiro, Los Angeles vs. Chicago, August 4, 2010	15 15
Penny Toler, Los Angeles vs. Utah, August 14, 1998	14
Ticha Penicheiro, Sacramento vs. Minnesota, June 22, 1999	14
Ticha Penicheiro, Sacramento vs. Detroit, July 1, 2000	14
Ticha Penicheiro, Sacramento vs. Minnesota, August 7, 2001	14
Jennifer Rizzotti, Cleveland vs. New York, June 21, 2002	14
Ticha Penicheiro, Sacramento vs. Phoenix, May 30, 2003 Sue Bird, Seattle vs. Minnesota, July 1, 2006	14 14
Noelle Quinn, Minnesota vs. San Antonio, August 19, 2007	14
Ivory Latta, Tulsa vs. Los Angeles, August 30, 2012	14
Lindsey Harding, Los Angeles at Washington, August 4, 2013	14
Lindsay Whalen, Minnesota vs. Los Angeles, September 4, 2013	14
STEALS	STL
Ticha Penicheiro, Sacramento vs. San Antonio, July 10, 2003	10
Michelle Griffiths, Phoenix at Utah, July 27, 1998	9
Tamika Catchings, Indiana vs. Minnesota, July 26, 2002	9
Janice Lawrence Braxton, Cleveland vs. Los Angeles, July 3, 1997	8
Michele Timms, Phoenix at Utah, July 3, 1997	8
Teresa Weatherspoon, New York vs. Charlotte, July 10, 1997 Cynthia Cooper, Houston at Charlotte, August 11, 1997	8 8
Michele Timms, Phoenix vs. Utah, August 17, 1997	*8
Yolanda Griffith, Sacramento vs. Washington, July 29, 1999	8
Chamique Holdsclaw, Washington vs. Indiana, July 20, 2000	8
Rita Williams, Indiana at Miami, August 10, 2001	*8
Semeka Randall, San Antonio vs. Charlotte, September 17, 2004	8
Tamika Catchings, Indiana vs. Connecticut, July 13, 2005 Shannon Johnson, San Antonio at Los Angeles, July 3, 2006	8 8
Hamchetou Maiga-Ba, Houston vs. Washington, June 18, 2008	8

Jia Perkins, Chicago vs. Washington, June 27, 2009

8

Margo Dydek, Utah vs. Orlando, June 7, 2001 Lisa Leslie, Los Angeles vs. Detroit, September 9, 2004 Margo Dydek, Utah vs. Cleveland, August 6, 1998 Margo Dydek, San Antonio vs. Minnesota, May 26, 2004 Margo Dydek, Connecticut vs. San Antonio, June 4, 2005 Candace Parker, Los Angeles vs. Tulsa, June 20, 2012 Margo Dydek, Utah at Detroit, July 17, 1998 Margo Dydek, Utah vs. Sacramento, August 12, 1998 Margo Dydek, Utah vs. Sacramento, July 14, 2001 Lauren Jackson, Seattle vs. Utah, August 11, 2002 Michelle Snow, Houston at San Antonio, June 20, 2003 Lisa Leslie, Los Angeles vs. Sacramento, August 28, 2008 Lisa Leslie, Los Angeles vs. Minnesota, September 1, 2008 Tina Charles, Connecticut vs. Washington, August 8, 2010 Alison Bales, Atlanta vs. Chicago, July 16, 2011 Sylvia Fowles, Chicago at Atlanta, July 16, 2011 Margo Dydek, Utah at Phoenix, August 8, 1998 Margo Dydek, Utah vs. Phoenix, August 13, 1999 Margo Dydek, Utah vs. Minnesota, June 1, 2000 Margo Dydek, Utah vs. Orlando, June 13, 2000 Margo Dydek, Utah vs. Charlotte, June 15, 2000 Lisa Leslie, Los Angeles at Utah, August 13, 2001 Margo Dydek, Utah at Sacramento, July 12, 2001 Lisa Leslie, Los Angeles vs. New York, May 25, 2002 Margo Dydek, Utah vs. Detroit, July 8, 2002 Margo Dydek, Utah at Detroit, July 23, 2002 Margo Dydek, San Antonio at Minnesota, July 16, 2003 Margo Dydek, San Antonio vs. Houston, August 1, 2003 Lisa Leslie, Los Angeles at Charlotte, June 20, 2004 Lisa Leslie, Los Angeles vs. Minnesota, June 18, 2005 Margo Dydek, Connecticut vs. Detroit, June 30, 2006 Lauren Jackson, Seattle vs. Sacramento, July 31, 2007

BLK

10 10

9

9 9 9

8

8 8

8

8

8

8

8

8 8

7 7

7

7 7 \*7

> 7 7

7 7

7

7

7

7

7

\*\*7

## CONTINUED WNBA INFO LIFETIME REGULR SEASON RECORDS

	s Played, Lifetime Player	Гeam	G
1)	Thompson, Tina	SEA	496
2)		NYL	482
3)	Smith, Tangela	SAN	463
4)	Milton-Jones, DeLisha	NYL	460
5)		CHI	454
6)		MIN	440
7)		SAN	
8)	Hammon, Becky Johnson, Vickie	SAN	418
9)	Johnson, Vickie	SAN	
	Snow, Michelle	WAS	
11)		WAS	393
12)	Sutton-Brown, Tammy Riley, Ruth		388
14)	Cash, Swin	CHI	
14)		WAS	380
15)	Douglas, Katie	IND	
17)	Catchings Tamika	IND	
18)	Catchings, Tamika Miller, Kelly	NYL	
19)	leslie lisa	LAS	
20)		IND	
Rank	Thompson, Tina	<b>Feam</b> SEA	
Rank 1) 2)	<b>Player</b> Thompson, Tina Smith, Katie	SEA NYL	470 439
Rank 1) 2) 3)	Player Thompson, Tina Smith, Katie McWilliams-Franklin, Taj	SEA NYL MIN	470 439 436
Rank 1) 2) 3) 4)	Player Thompson, Tina Smith, Katie McWilliams-Franklin, Taj Milton-Jones, DeLisha	SEA NYL MIN NYL	470 439 436 432
Rank 1) 2) 3) 4) 5)	Player Thompson, Tina Smith, Katie McWilliams-Franklin, Taj Milton-Jones, DeLisha Penicheiro, Ticha	SEA NYL MIN NYL CHI	470 439 436 432 423
Rank 1) 2) 3) 4) 5) 6)	Player Thompson, Tina Smith, Katie McWilliams-Franklin, Taj Milton-Jones, DeLisha Penicheiro, Ticha Johnson, Vickie	SEA NYL MIN NYL CHI SAN	470 439 436 432 423 408
Rank 1) 2) 3) 4) 5) 6) 7)	Player Thompson, Tina Smith, Katie McWilliams-Franklin, Taj Milton-Jones, DeLisha Penicheiro, Ticha Johnson, Vickie Smith, Tangela	SEA NYL MIN NYL CHI SAN SAN	470 439 436 432 423 408 400
Rank 1) 2) 3) 4) 5) 6) 7) 8)	Player Thompson, Tina Smith, Katie McWilliams-Franklin, Taj Milton-Jones, DeLisha Penicheiro, Ticha Johnson, Vickie Smith, Tangela Cash, Swin	SEA NYL MIN NYL CHI SAN SAN CHI	470 439 436 432 423 408 400 376
Rank 1) 2) 3) 4) 5) 6) 7) 8) 9)	Player Thompson, Tina Smith, Katie McWilliams-Franklin, Taj Milton-Jones, DeLisha Penicheiro, Ticha Johnson, Vickie Smith, Tangela Cash, Swin Catchings, Tamika	SEA NYL MIN NYL CHI SAN SAN CHI IND	470 439 436 432 423 408 400 376 368
Rank 1) 2) 3) 4) 5) 6) 7) 8) 9) 10)	Player Thompson, Tina Smith, Katie McWilliams-Franklin, Taj Milton-Jones, DeLisha Penicheiro, Ticha Johnson, Vickie Smith, Tangela Cash, Swin Catchings, Tamika Sutton-Brown, Tammy	SEA NYL MIN NYL CHI SAN SAN CHI IND IND	470 439 436 432 423 408 400 376 368 363
Rank 1) 2) 3) 4) 5) 6) 7) 8) 9) 10) 11)	Player Thompson, Tina Smith, Katie McWilliams-Franklin, Taj Milton-Jones, DeLisha Penicheiro, Ticha Johnson, Vickie Smith, Tangela Cash, Swin Catchings, Tamika Sutton-Brown, Tammy Leslie, Lisa	SEA NYL MIN NYL CHI SAN SAN CHI IND IND LAS	470 439 436 432 423 408 400 376 368 363 361
Rank 1) 2) 3) 4) 5) 6) 7) 8) 9) 10) 11) 12)	Player Thompson, Tina Smith, Katie McWilliams-Franklin, Taj Milton-Jones, DeLisha Penicheiro, Ticha Johnson, Vickie Smith, Tangela Cash, Swin Catchings, Tamika Sutton-Brown, Tammy Leslie, Lisa Douglas, Katie	SEA NYL MIN NYL CHI SAN SAN CHI IND LAS IND	470 439 436 432 423 408 400 376 368 363 361 355
Rank 1) 2) 3) 4) 5) 6) 7) 8) 9) 10) 11) 12) 13)	Player Thompson, Tina Smith, Katie McWilliams-Franklin, Taj Milton-Jones, DeLisha Penicheiro, Ticha Johnson, Vickie Smith, Tangela Cash, Swin Catchings, Tamika Sutton-Brown, Tammy Leslie, Lisa Douglas, Katie Bird, Sue	SEA NYL MIN CHI SAN CHI IND LAS IND SEA	470 439 436 422 423 408 400 376 368 363 361 355 353
Rank 1) 2) 3) 4) 5) 6) 7) 8) 9) 10) 11) 12) 13) 14)	Player Thompson, Tina Smith, Katie McWilliams-Franklin, Taj Milton-Jones, DeLisha Penicheiro, Ticha Johnson, Vickie Smith, Tangela Cash, Swin Catchings, Tamika Sutton-Brown, Tammy Leslie, Lisa Douglas, Katie Bird, Sue Whalen, Lindsay	SEA NYL MIN CHI SAN CHI IND LAS IND SEA MIN	470 439 436 432 423 408 400 376 368 363 361 355 353 330
Rank 1) 2) 3) 4) 5) 6) 7) 8) 9) 10) 11) 12) 13) 14) 15)	Player Thompson, Tina Smith, Katie McWilliams-Franklin, Taj Milton-Jones, DeLisha Penicheiro, Ticha Johnson, Vickie Smith, Tangela Cash, Swin Catchings, Tamika Sutton-Brown, Tammy Leslie, Lisa Douglas, Katie Bird, Sue Whalen, Lindsay Jackson, Lauren	SEA NYL MIN CHI SAN CHI IND LAS IND SEA	470 439 436 432 423 408 400 376 368 363 361 355 353 330 317
Rank 1) 2) 3) 4) 5) 6) 7) 8) 9) 10) 11) 12) 13) 14) 15) 16)	Player Thompson, Tina Smith, Katie McWilliams-Franklin, Taj Milton-Jones, DeLisha Penicheiro, Ticha Johnson, Vickie Smith, Tangela Cash, Swin Catchings, Tamika Sutton-Brown, Tammy Leslie, Lisa Douglas, Katie Bird, Sue Whalen, Lindsay	SEA NYL MIN CHI SAN CHI IND LAS IND SEA MIN SEA	470 439 436 432 423 408 400 376 368 363 361 355 353 330 317
Rank 1) 2) 3) 4) 5) 6) 7) 8) 9) 10) 11) 12) 13) 14) 15) 16) 16) 16)	Player Thompson, Tina Smith, Katie McWilliams-Franklin, Taj Milton-Jones, DeLisha Penicheiro, Ticha Johnson, Vickie Smith, Tangela Cash, Swin Catchings, Tamika Sutton-Brown, Tammy Leslie, Lisa Douglas, Katie Bird, Sue Whalen, Lindsay Jackson, Lauren Griffith, Yolanda Snow, Michelle Swoopes, Sheryl	SEA NYL MIN CHI SAN CHI IND IND LAS IND SEA MIN SEA IND	470 439 436 432 423 408 400 376 368 363 361 355 353 330 317 306 306
Rank 1) 2) 3) 4) 5) 6) 7) 8) 9) 10) 11) 12) 13) 14) 15) 16) 16) 16) 18) 19)	Player Thompson, Tina Smith, Katie McWilliams-Franklin, Taj Milton-Jones, DeLisha Penicheiro, Ticha Johnson, Vickie Smith, Tangela Cash, Swin Catchings, Tamika Sutton-Brown, Tammy Leslie, Lisa Douglas, Katie Bird, Sue Whalen, Lindsay Jackson, Lauren Griffith, Yolanda Snow, Michelle Swoopes, Sheryl Melvin, Chasity	SEA NYL MIN NYL CHI SAN SAN CHI IND IND SEA MIN SEA IND WAS TUL WAS	470 439 436 432 423 408 400 376 368 363 361 355 353 330 317 306 306 305 302
Rank 1) 2) 3) 4) 5) 6) 7) 8) 9) 10) 11) 12) 13) 14) 15) 16) 16) 16) 18) 19)	Player Thompson, Tina Smith, Katie McWilliams-Franklin, Taj Milton-Jones, DeLisha Penicheiro, Ticha Johnson, Vickie Smith, Tangela Cash, Swin Catchings, Tamika Sutton-Brown, Tammy Leslie, Lisa Douglas, Katie Bird, Sue Whalen, Lindsay Jackson, Lauren Griffith, Yolanda Snow, Michelle Swoopes, Sheryl Melvin, Chasity Dydek, Margo	SEA NYL MIN CHI SAN CHI IND LAS IND SEA MIN SEA IND WAS TUL	470 439 436 432 423 408 400 376 368 363 361 355 353 330 317 306 306 305 302 301

Points Per Game, Lifetime									
		- Feam	G	FG		FT	PTS	PPG	
1)	Cooper, Cynthia	HOU	124	802		758	2601	21.0	
2)	Taurasi, Diana	PHO	301	2000		1437	6186	20.6	
3)	McCoughtry, Angel	ATL	158	1064		842	3088	19.5	
-	Pondexter, Cappie	NYL	261	1768		1089	5005	19.2	
5)	Jackson, Lauren	SEA	317	2090		1391	6007	18.9	
6)	Augustus, Seimone	MIN	224	1673		631	4188	18.7	
7)	Delle Donne, Elena	CHI	30	172		157	543	18.1	
8)	Parker, Candace	LAS	149	995		532	2587	17.4	
9)	Charles, Tina	CON	130	928		386	2243	17.3	
10)	Leslie, Lisa	LAS	363	2332		1477	6263	17.3	
11)	Holdsclaw, Chamique		279	1825		991	4716	16.9	
12)	Catchings, Tamika	IND	377	2024		1709	6296	16.7	
13)	Moore, Maya	MIN	102	596		240	1635	16.0	
14)	Fowles, Sylvia	CHI	166	1026		607	2660	16.0	
15)	Young, Sophia	SAN	233	1393		817	3630	15.6	
16)	Dupree, Candice	PHO	248	1512		738	3788	15.3	
17)	Thompson, Tina		496	2630		1480	7488	15.1	
18)	Swoopes, Sheryl	TUL	324	1828		949	4875	15.0	
-	Beard, Alana	LAS	258	1367		712	3702	14.3	
20)	Ogwumike, Nneka	LAS	67	370		214	957	14.3	
21)	Sales, Nykesha	CON	278	1481		641	3955	14.2	
-	Prince, Epiphanny	CHI	125	584		372	1734	13.9	
23)	Bonner, DeWanna	PHO	166	751		617	2281	13.7	
	Griffith, Yolanda	IND	311	1503		1232	4238	13.6	
25)	Nolan, Deanna	TUL	293	1476		679	3971	13.6	
26)	Douglas, Katie	IND	380	1792		895	5142	13.5	
	Reed, Brandy	PHO	87	465		212	1175	13.5	
28)	Gillom, Jennifer	LAS	216	1049		643	2896	13.4	
29)	Smith, Katie	NYL	482	2053		1440	6452	13.4	
30)	Hammon, Becky	SAN	418	1824		1147	5577	13.3	
50)	Hammon, Becky	JAN	410	1024	г <u>-</u>	1141	5577	10.0	
	unds Per Game, Lifeti	ime							
	5	「eam	G	OREB	ORPO			REB	RPG
1)	Charles, Tina	CON	130	476	3.7	934	7.2	1410	10.8
2)	Fowles, Sylvia	CHI	166	465	2.8			1629	9.8
3)	Ford, Cheryl	NYL	196	639	3.3	1268		1907	9.7
4)	Parker, Candace	LAS	149	311	2.1		7.3	1393	9.3
5)	Leslie, Lisa	LAS	363	882	2.4	2425		3307	9.1
6)	Williams, Natalie	IND	221	733	3.3	1099	5.0	1832	8.3
7)	Griffith, Yolanda	IND	311	1049	3.4	1395	4.5	2444	7.9
8)	Johnson, Glory	TUL	63	190	3.0	300	4.8	490	7.8
9)	Jackson, Lauren	SEA	317	709	2.2	1738	5.5	2447	7.7
10)	Holdsclaw, Chamique		279	612	2.2	1514		2126	7.6
11)	Ogwumike, Nneka	LAS	67	193	2.9	312	4.7	505	7.5
12)	Catchings, Tamika	IND	377	805	2.1	2033	5.4	2838	7.5
13)	Brown, Cindy	SAN	60	119	2.0	328	5.5	447	7.5
14)	Brunson, Rebekkah	MIN	320	891	2.8	1489	4.7	2380	7.4
15)	de Souza, Erika	ATL	204	520	2.5	962	4.7	1482	7.3
16)	Dupree, Candice	PHO	248	512	2.1	1270	5.1	1782	7.2
17)	Langhorne, Crystal	WAS	198	504	2.5	904	4.6	1408	7.1
18)	McWilliams-Franklin, Taj	MIN	440	1062	2.4	1951	4.4	3013	6.8
19)	Dydek, Margo	LAS	323	365	1.1	1778	5.5	2143	6.6
20)	Anosike, Nicky	LAS	139	316	2.3	606	4.4	922	6.6

Assie	sts Per Game, Lifeti	mo											
		Team	G	AST	APG		Free-	Throw Percentage, L	ifet	ime			
1)	Penicheiro, Ticha		454	2599	5.7				Team	G	FT	FTA	FT%
2)	Bird, Sue	SEA	353	1935	5.5			Delle Donne, Elena		30	157	169	.929
3)	Weatherspoon, Teresa	LAS		1338	5.3		2)	Spencer, Sidney	PHO		67	73	.918
4)	Whalen, Lindsay	MIN	331	1722	5.2		-	Frese, Stacy	SAN	21	33	36	.917
5)	Staley, Dawn	HOU	263	1337	5.1			White, Erica	IND	36	70	78	.897
	Cooper, Cynthia	HOU	124	602	4.9		5)	Nemcova, Eva		111	227	253	.897
7)	Robinson, Danielle		93	446	4.8		6)	Hammon, Becky	SAN	418	1147	1283	.894
8)	McConnell Serio, Suzie		78	373	4.8		7)	Quick, LaQuanda	SAN	48	25	28	.893
9)	Timms, Michele	PHO	116	551	4.8		7)	Sampson, Charisse	SEA	21	25	28	.893
10)	Teasley, Nikki	TUL	207	982	4.7		9)	Powell, Nicole	TUL	334	433	490	.884
	Vandersloot, Courtney	CHI	101	468	4.6		10)	Lawson, Kara	CON	327	499	565	.883
12)	Azzi, Jennifer		141	638	4.5		11)	Thorn, Erin	IND	283	166	188	.883
13)	Johnson, Temeka	SEA	259	1150	4.4			Tornikidou, Elena	TUL	75	150	170	.882
14)	Harding, Lindsey	LAS	213	930	4.4		13)	Toliver, Kristi	LAS	161	320	366	.874
15)	Pondexter, Cappie	NYL	261	1117	4.3		14)	Bibrzycka, Agnieszk	aSAN	56	69	79	.873
16)	Taurasi, Diana	PHO	301	1263	4.2		15)	Prahalis, Samantha	NYL	39	61	70	.871
17)	Johnson, Shannon	SEA	352	1424	4.0		16)	Cooper, Cynthia	HOU	124	758	870	.871
	Toler, Penny	LAS	88	352	4.0		17)	Carey, Jamie	CON		20	23	.870
	Perrot, Kim	HOU	58	230	4.0			Taylor, Penny		297	925	1066	.868
20)	Lehning, Shalee	ATL	85	327	3.8			Bird, Sue		353	620	715	.867
			_				20)	Arcain, Janeth	HOU	254	580	669	.867
	d-Goal Percentage, L		-	50	564	FCN	c. 1						
капк	Player	Team	G	FG	FGA	FG%		s Per Game, Lifetim		C	STI	SDC	
1)	Zhang Ulaivia	1 4 5	24	120	210	610			Team	G	STL	SPG	
1)	Zheng, Haixia		34	130	210	.619	-	Perrot, Kim	HOU	58 377	153 930	2.64	
2)	Smith, Brooke	PHO	47 22	40	66 60	.606 .594	2)	Catchings, Tamika McCoughtry, Angel	ATL			2.47 2.28	
3)	Mulitauaopele, Naomi	SAN	166	41 1026	69 1743	.594	3)	5 5 5		324	361 657	2.28	
4)	Fowles, Sylvia	CHI CHI	75	1020	186	. 570	4) 5)	Swoopes, Sheryl Anosike, Nicky	TUL	139	270	1.94	
5)	Swords, Carolyn Burras, Alisa	SEA		363	644	.564	5) 6)			186	353	1.94	
6) 7)	Langhorne, Crystal	WAS	198	1038	1859	.558	7)	Prince, Epiphanny		125	232	1.86	
	Griner, Brittney	PHO	27	139	250	.556	8)	Weatherspoon, Teres			465	1.83	
9)	Ogwumike, Nneka	LAS	67	370	672	.551	9)	Beard, Alana		258	470	1.82	
10)	Raymond, Tamika	CON	219	548	998	.549	10)			278	490	1.76	
	Vesela, Jana	SEA	29	35	64	.547	-	Webb, Umeki	MIA	71	122	1.72	
12)	Appel, Jayne	SAN	121	197	366	.538	-	Young, Sophia	SAN		398	1.71	
13)	de Souza, Erika	ATL	204	913	1701	.537	13)		IND		529	1.70	
	Wauters, Ann	SEA		847	1581	.536	14)			454	764	1.68	
	Cambage, Elizabeth		53	240	451	.532	15)			155	256	1.65	
	Trice, Trena	NYL	38	58	109	.532	16)	Perkins, Jia		300	495	1.65	
17)	Ngoyisa, Bernadette		94	201	380	.529	17)	Johnson, Glory	TUL	63	103	1.63	
18)	Fijalkowski, Isabelle		56	271	513	.528	18)	Black, Debbie		193	315	1.63	
	Hawkins, Tianna	SEA	33	48	91	.527	-	Timms, Michele		116	188	1.62	
	Machanguana, Clarisse	CON	118	196	372	.527		Lyttle, Sancho		248	393	1.58	
	e-Point Field-Goal P												
	5	Team	G	FG3	FG3A	FG3%		s Per Game, Lifetim		-			
	Aguilar, Elisa	SAN	28	11	21	.524			Team	G	BLK	BPG	
	Travis, Tiffany	CHA	32	12	25	.480		Griner, Brittney	PHO	27	81	3.00	
3)	O'Hea, Jenna	LAS	68	55	117	.470	2)	Dydek, Margo	LAS		877	2.72	
4)	Azzi, Jennifer Delle Donne, Elena	SAN	141	158	345	.458	3)	Leslie, Lisa Darkar, Candaca		363	822	2.26	
5)		CHI	30 81	42 70	96 162	.438 .432	4) 5)	Parker, Candace	LAS CHI		310 335	2.08	
6) 7)	Pohlen, Jeanette			105	162 244	.432	5)	Fowles, Sylvia Jackson, Lauren	SEA		586	2.02	
7) 8)	Koehn, Laurie Yamasaki, Lindsey	ATL NYL	143 39	105	31	.419	6) 7)	Delle Donne, Elena	CHI	30	54	1.85 1.80	
9)	Joens, Cathy	CHI	45	46	110	.419	8)	Stepanova, Maria		114	184	1.61	
10)	Spencer, Sidney	PHO	144	122	292	.418	9)	Bullett, Vicky	WAS		288	1.55	
-	McCrimmon, Nicky	LAS	125	30	72	.417	10)	Baranova, Elena	NYL	209	320	1.53	
12)	Maltsi, Evanthia	CON	26	32	77	.416	11)		CON		192	1.48	
13)	Rasmussen, Kristen	MIN	276	59	142	.410	12)	Cambage, Elizabeth	TUL	53	77	1.48	
14)	Brondello, Sandy		155	114	278	.410	13)	Sutton-Brown, Tammy		388	555	1.43	
	onactio, Junuy			25	61	.410	14)	Riley, Ruth	ATL	387	505	1.30	
	Clark, Alvsha	SFA	חר		~ -		-						
15)	Clark, Alysha Zolman, Shanna	SEA TUL	56 117		488	.408	15)	de Souza. Frika	AII	204	261	1.28	
15) 16)	Zolman, Shanna	TUL	117	199	488 160	.408 .406	15) 16)	de Souza, Erika Bales. Alison	ATL ATL	204 116	261 148	1.28 1.28	
15) 16) 17)	Zolman, Shanna Stiles, Jackie	TUL POR	117 53		488 160 606	.406	15) 16) 17)	Bales, Alison	ATL		148	1.28	
15) 16) 17)	Zolman, Shanna Stiles, Jackie Toliver, Kristi	TUL POR	117	199 65	160		16)		ATL SAN	116			
15) 16) 17) 18) 19)	Zolman, Shanna Stiles, Jackie	TUL POR LAS	117 53 161	199 65 246	160 606	.406 .406	16) 17)	Bales, Alison Smith, Tangela	ATL SAN	116 463	148 557	1.28 1.20	
15) 16) 17) 18) 19)	Zolman, Shanna Stiles, Jackie Toliver, Kristi Carey, Jamie	TUL POR LAS CON	117 53 161 105	199 65 246 84	160 606 207	.406 .406 .406	16) 17) 18)	Bales, Alison Smith, Tangela Hayden, Vanessa dos Santos, Cintia	ATL SAN LAS CON	116 463 148	148 557 177	1.28 1.20 1.20	

Minu	tes Per Game, Lifeti	me					Field	d Goal Attempts, Lif	fetime				
		Team	G	MIN	м	PG		Player	Team	G	FG	FGA	FG%
	Cooper, Cynthia		124	436		5.2	1)	Thompson, Tina		496	2630	6300	.417
2)		SAN	141	488		4.7	2)	Smith, Katie	NYL	482	2053	5085	.404
3)	Pondexter, Cappie	NYL	261	861	73	3.0	3)	Leslie, Lisa	LAS	363	2332	4961	.470
4)	Bird, Sue	SEA	353	116	35 3	3.0	4)	Catchings, Tamika	IND	377	2024	4878	.415
5)	Holdsclaw, Chamique	e SAN		916		2.9	5)	Smith, Tangela	SAN	463	2059	4869	.423
6)	Swoopes, Sheryl	TUL	324	105		2.7	6)	Milton-Jones, DeLisha		460	2019	4565	.442
7)	3		377	123		2.7	7)	Taurasi, Diana		301	2000	4548	.440
8)	Smith, Katie		482	157		2.6	8)	Jackson, Lauren		317	2090	4545	.460
9)	Charles, Tina		130	423		2.6	9)	Douglas, Katie	IND	380	1792	4269	.420
10)	Staley, Dawn		263	853		2.5	10)	Swoopes, Sheryl		324	1828	4196	.436
11)	Thompson, Tina		496	160		2.4	11)	Hammon, Becky	SAN	418	1824	4152	.439
	Young, Sophia		233	750		2.2		Pondexter, Cappie		261	1768	4125	.429
	Leslie, Lisa	LAS	363 186	116		2.0	13)	Holdsclaw, Chamique		279	1825	4116	.443
14) 15)	Bullett, Vicky Jackson, Lauren		317	595 101		2.0 1.9	14) 15)	McWilliams-Franklin, Taj Cash, Swin		440 382	1985 1626	4060 3949	.489 .412
-	Taurasi, Diana	PHO	301	961		1.9	16)	Johnson, Vickie		410	1625	3769	.412
17)	·		248	790		1.9	17)	Bird, Sue		353	1619	3748	.432
18)	Parker, Candace	LAS	149	471		1.7	18)	Jones, Asjha		337	1612	3575	.451
19)	Sales, Nykesha	CON	278	876		1.5	19)	Nolan, Deanna		293	1476	3546	.416
	Delle Donne, Elena		30	941		1.4	20)	Sales, Nykesha		278	1481	3539	.418
/	20110 20110, 21014	0.1.2	50	0.1	5		/	54.65, Nyhesha			2.02	0000	
	tes Played, Lifetime							e-Point Field Goals	Made,	Lif			
	2	Team	G	MIN		PG		Player	Team	G	FG3	FG3A	FG3%
-	Thompson, Tina		496	160		2.4	1)	Smith, Katie		482	906	2466	.367
2)	Smith, Katie		482	157		2.6	2)	Hammon, Becky		418	782	2073	.377
3)	Milton-Jones, DeLis			138		0.2	3)	Taurasi, Diana	PHO	301	749	2033	.368
4)				135		0.8	4)	Thompson, Tina		496	748	2019	.370
5)	Penicheiro, Ticha		454	127		8.2	5)	Douglas, Katie	IND		663	1801	.368
6)	Smith, Tangela	SAN	463	127		7.5	6)	Bird, Sue		353	600	1556	.386
7)	Johnson, Vickie		410	124		0.3	7)	Powell, Nicole		334	567	1484	.382
8)	Catchings, Tamika	IND	377	123		2.7	8)	Catchings, Tamika		377 327	539	1506	.358
9) 10)	Cash, Swin		382	118		1.1	9)	Lawson, Kara			529	1331	.397
10) 11)	Hammon, Becky Bird, Sue	SAN	418 353	117 116		8.1 3.0	10) 11)	Jackson, Lauren	SEA	317 245	436 426	1243 1138	.351 .374
12)	Leslie, Lisa		363	116		2.0	12)	Robinson, Crystal Mabika, Mwadi	HOU	339	415	1271	.327
13)		IND	380	115		0.5	-	Christon, Shameka	SAN	274	406	1174	.346
14)			324	105		2.7		Pondexter, Cappie		261	380	1067	.356
-	Melvin, Chasity		393	104		6.6	15)	Feaster, Allison	IND	284	372	1082	.344
16)	Johnson, Shannon		352	103		9.5	16)	Lennox, Betty	TUL	320	372	1110	.335
17)	Jackson, Lauren		317	101		1.9	17)	Sales, Nykesha		278	352	990	.356
18)	Whalen, Lindsay	MIN	331	976		9.5	18)	Kraayeveld, Cathri			344	907	.379
19)	Taurasi, Diana	PHO	301	961		1.9	19)	Nolan, Deanna	TUL		340	973	.349
20)	Sutton-Brown, Tammy	/ IND	388	956	6 2	4.7	19)	Taylor, Penny	PHO	297	340	888	.383
	d Goals Made, Lifeti		C	50	ГСА	FC%		e-Point Field Goal A					
	<b>Player</b> Thompson, Tina	Team SFA	<b>G</b> 496	<b>FG</b> 2630	<b>FGA</b> 6300	FG% .417	Karik	Player	Team	G	FG3	FG	BA FG3%
2)	Leslie, Lisa	LAS	363	2332	4961	.470	1)	Smith, Katie	NYI	482	906	2466	.367
3)	Jackson, Lauren		317	2090	4545	.460	2)	Hammon, Becky	SAN	418	782	2073	.377
4)	Smith, Tangela	SAN		2059	4869	.423	3)	Taurasi, Diana		301	749	2033	.368
5)	Smith, Katie	NYL	482	2053	5085	.404	4)	Thompson, Tina	SEA	496	748	2019	.370
6)	Catchings, Tamika	IND	377	2024	4878	.415	5)	Douglas, Katie	IND	380	663	1801	.368
7)	Milton-Jones, DeLisha	NYL	460	2019	4565	.442	6)	Bird, Sue	SEA	353	600	1556	.386
8)	Taurasi, Diana	PHO	301	2000	4548	.440	7)	Catchings, Tamika		377	539	1506	.358
9)	McWilliams-Franklin, Taj	MIN	440	1985	4060	.489	8)	Powell, Nicole		334	567	1484	.382
10)	Swoopes, Sheryl	TUL	324	1828	4196	.436	9)	Lawson, Kara	CON	327	529	1331	.397
11)	<i>,</i> , , , ,			1825	4116	.443	10)	Mabika, Mwadi		339	415	1271	.327
12)	Hammon, Becky	SAN	418	1824	4152	.439	11)	Jackson, Lauren		317	436	1243	.351
13)			380	1792	4269	.420	12)	Christon, Shameka		274	406	1174	.346
14)	Pondexter, Cappie		261	1768	4125	.429	13)	Robinson, Crystal		245	426	1138	.374
15)		MIN	224	1673	3457	.484	14)	Lennox, Betty	TUL	320	372	1110	.335
	Cash, Swin		382	1626	3949	.412	15)	,		284	372	1082	.344
17)	Johnson, Vickie Bird, Sue		410 353	1625 1619	3769 3748	.431 .432	16) 17)	Pondexter, Cappie Sales, Nykesha		261 278	380 352	1067 990	.356 .356
18) 19)	Jones, Asjha	CON	333	1619	3748	.432	17) 18)	Bolton, Ruthie		278	352 314	990 984	.356
20)	Dupree, Candice	PHO	248	1512	3061	.491	19)	Nolan, Deanna		293	340	984 973	.349
20)	Supree, candree	1110	270		JUUT	9-	20)	Hodges, Roneeka		263	333		
												51-	

Free	Throws, Lifetime								
		eam	G	FT	FTA	FT%			
1)	Catchings, Tamika	IND	377	1709	2038	.839			
2)	Thompson, Tina	SEA	496	1480	1779	.832			
	Leslie, Lisa	LAS	363	1477	2125	.695			
-	Smith, Katie	NYL	482	1440	1677	.859			
	Taurasi, Diana	PHO	301	1437	1683	.854			
6)	Jackson, Lauren		317	1391	1653	.842			
	Cash, Swin		382	1290	1691	.763			
	Griffith, Yolanda		311	1232	1728	.713			
-	Hammon, Becky	SAN		1147	1283	.894			
	Whalen, Lindsay		331	1093	1353	.808			
	Pondexter, Cappie	NYL	261	1089	1282	.849			
-	Milton-Jones, DeLisha		460	1069	1349	.792			
	Sutton-Brown, Tammy		388	1018	1454	.700			
	Johnson, Shannon	SEA		1017	1332	.764			
-	Holdsclaw, Chamique		279	991	1248	.794			
	McWilliams-Franklin, Taj		440	974	1321	.737			
			324	949	1151	.825			
	Melvin, Chasity		393	944	1392	.678			
-	Taylor, Penny		297	925	1066	.868			
20)	Penicheiro, Ticha	CHI	454	915	1252	.731			
	Throw Attempts, Life	etime							
Rank	Player 1	eam	G	FT	FTA	F	Г%		
1)	Leslie, Lisa	LAS	363	1477	2125	.695			
2)	Catchings, Tamika	IND	377	1709	2038	.839			
	Thompson, Tina	SEA	496	1480	1779	.832			
	Griffith, Yolanda	IND	311	1232	1728	.713			
	Cash, Swin		382	1290	1691	.763			
	Taurasi, Diana		301	1437	1683	.854			
7)	Smith, Katie	NYL	482	1440	1677	.859			
	Jackson, Lauren		317	1391	1653	.842			
-	Sutton-Brown, Tammy		388	1018	1454	.700			
	Melvin, Chasity		393	944	1392	.678			
	· ·		331	1093	1353	.808			
	Milton-Jones, DeLisha		460	1069	1349	.792			
	Johnson, Shannon		352	1017	1332	.764			
-	McWilliams-Franklin, Taj	MIN		974	1321	.734			
	Canty, Dominique		380	910	1307	.696			
	Hammon, Becky	SAN		1147	1283	.894			
	Pondexter, Cappie	NYL	261	1089	1282	.849			
-	Penicheiro, Ticha	CHI	454	915	1252	.731			
-	Holdsclaw, Chamique		279	991	1248	.794			
20)	Swoopes, Sheryl	TUL	324	949	1151	.825			
Offer	sive Rebounds, Lifet	ime							
		eam	G	OREB	ORPG	DREB	DRPG	REB	RPG
	McWilliams-Franklin, Taj	MIN	440	1062	2.4	1951	4.4	3013	6.8
2)	Griffith, Yolanda	IND	311	1049	3.4	1395	4.5	2444	7.9
		MIN	320	891	2.8	1489	4.7	2380	7.4
4)	Melvin, Chasity	WAS	393	890	2.3	1228	3.1	2118	5.4
5)	Thompson, Tina	SEA	496	885	1.8	2185	4.4	3070	6.2
	Leslie, Ĺisa	LAS	363	882	2.4	2425	6.7	3307	9.1
7)	Catchings, Tamika	IND	377	805	2.1	2033	5.4	2838	7.5
	Milton-Jones, DeLis			747	1.6	1745	3.8	2492	5.4
9)	Williams, Natalie	IND	221	733	3.3	1099	5.0	1832	8.3
10)	Jackson, Lauren	SEA	317	709	2.2	1738	5.5	2447	7.7
11)	Snow, Michelle	WAS	400	708	1.8	1771	4.4	2479	6.2
-	Sutton-Brown, Tammy		388	708	1.8	1302	3.4	2010	5.2
	Cash, Swin	CHI	382	702	1.8	1572	4.1	2274	6.0
14)	Smith, Tangela	SAN	463	658	1.4	1677	3.6	2335	5.0
-	Ford, Cheryl	NYL	196	639	3.3	1268	6.5	1907	9.7
	Holdsclaw, Chamique		279	612	2.2	1514	5.4	2126	7.6
17)	Jones, Asjha	CON	337	607	1.8	1064	3.2	1671	5.0
-	Page, Murriel		354	566	1.6	1037	2.9	1603	4.5
-	Walker, DeMya	NYL	335	538	1.6	661	2.0	1199	3.6
20)	Sanford, Nakia	SEA	323	536	1.7	883	2.7	1419	4.4
/	,					'			-

	sive Rebounds Per Ga	-							
		<b>Feam</b>	G	OREB	ORPG	DREB	DRPG		RPG
1) 2)	Charles, Tina Griffith, Yolanda	CON IND	130 311	476 1049	3.7 3.4	934 1395	7.2 4.5	1410 2444	10.8 7.9
2) 3)	Williams, Natalie	IND	221	733	3.3	1099	4.5 5.0	1832	7.9 8.3
4)	Ford, Cheryl	NYL	196	639	3.3	1268	6.5	1907	9.7
5)	Johnson, Glory	TUL	63	190	3.0	300	4.8	490	7.8
6)	Ogwumike, Nneka	LAS	67	193	2.9	312	4.7	505	7.5
7)	Fowles, Sylvia	CHI	166	465	2.8	1164	7.0	1629	9.8
8)	Brunson, Rebekkah	MIN	320	891	2.8	1489	4.7	2380	7.4
9)	de Souza, Erika	ATL	204	520	2.5	962	4.7	1482	7.3
10)	Langhorne, Crystal	WAS	198	504	2.5	904	4.6	1408	7.1
11) 12)	Leslie, Lisa	LAS MIN	363	882 1062	2.4	2425	6.7 4.4	3307	9.1 6.8
13)	McWilliams-Franklin, Taj Anosike, Nicky	LAS	440 139	1062 316	2.4	1951 606	4.4	3013 922	0.0 6.6
14)	Guyton, Wanda	TUL	37	84	2.3	78	2.1	162	4.4
15)	Melvin, Chasity	WAS	393	890	2.3	1228	3.1	2118	5.4
16)	Jackson, Lauren	SEA	317	709	2.2	1738	5.5	2447	7.7
17)	Goodson, Adrienne	CHA	221	493	2.2	633	2.9	1126	5.1
18)	Raymond, Tamika	CON	219	483	2.2	644	2.9	1127	5.1
19)	Holdsclaw, Chamique		279	612	2.2	1514	5.4	2126	7.6
20)	Fijalkowski, Isabelle	CLE	56	121	2.2	227	4.1	348	6.2
	sive Rebounds, Lifet								
		[eam	G	OREB	ORPG	DREB	DRPG	REB	RPG
1)	Leslie, Lisa Thomason Tina	LAS	363	882	2.4 1.8	2425	6.7	3307	9.1
2) 3)	Thompson, Tina Catchings, Tamika	SEA IND	496 377	885 805	2.1	2185 2033	4.4 5.4	3070 2838	6.2 7.5
4)	McWilliams-Franklin. Tai	MIN	440	1062	2.4	1951	4.4	3013	6.8
5)	Dydek, Margo	LAS	323	365	1.1	1778	5.5	2143	6.6
6)	Snow, Michelle	WAS	400	708	1.8	1771	4.4	2479	6.2
7)	Milton-Jones, DeLisha	NYL	460	747	1.6	1745	3.8	2492	5.4
8)	Jackson, Lauren	SEA	317	709	2.2	1738	5.5	2447	7.7
9)	Smith, Tangela	SAN	463	658	1.4	1677	3.6	2335	5.0
10)	Cash, Swin	CHI	382	702	1.8	1572	4.1	2274	6.0
11) 12)	Holdsclaw, Chamique Brunson, Rebekkah	MIN	279 320	612 891	2.2 2.8	1514 1489	5.4 4.7	2126 2380	7.6 7.4
13)	Griffith, Yolanda	IND	311	1049	3.4	1395	4.5	2444	7.9
14)	Sutton-Brown, Tammy		388	708	1.8	1302	3.4	2010	5.2
15)	Palmer, Wendy	SEA	311	534	1.7	1291	4.2	1825	5.9
16)	Penicheiro, Ticha	CHI	454	203	0.4	1287	2.8	1490	3.3
17)	Dupree, Candice	PHO	248	512	2.1	1270	5.1	1782	7.2
18)	Ford, Cheryl	NYL	196	639	3.3	1268	6.5	1907	9.7
19)	Swoopes, Sheryl	TUL	324	344	1.1	1252	3.9	1596	4.9
20)	Melvin, Chasity	WAS	393	890	2.3	1228	3.1	2118	5.4
Defen	sive Rebounds Per Ga	ame.	Lifeti	me					
	Player 1	<b>Feam</b>	G	OREB	ORPG	DREB	DRPG	REB	RPG
1)	Parker, Candace	LAS	149	311	2.1	1082	7.3	1393	9.3
2)	Charles, Tina	CON		476	3.7	934	7.2	1410	10.8
3)	Fowles, Sylvia	CHI	166	465	2.8	1164	7.0	1629	9.8
4)	Leslie, Lisa		363 196	882	2.4	2425	6.7 6.5	3307	9.1
5) 6)	Ford, Cheryl Dydek, Margo	NYL LAS	323	639 365	3.3 1.1	1268 1778	5.5	1907 2143	9.7 6.6
7)	Jackson, Lauren	SEA	317	709	2.2	1738	5.5	2447	7.7
8)	Brown, Cindy	SAN	60	119	2.0	328	5.5	447	7.5
9)	Holdsclaw, Chamique		279	612	2.2	1514	5.4	2126	7.6
10)	Catchings, Tamika	IND	377	805	2.1	2033	5.4	2838	7.5
11)	Dupree, Candice	PHO	248	512	2.1	1270	5.1	1782	7.2
12)	Williams, Natalie	IND		733	3.3	1099	5.0	1832	8.3
13)	Griner, Brittney	PHO	27	37	1.4	134	5.0	171	6.3
14) 15)	Baranova, Elena	NYL	209 63	299	1.4	1037	5.0 4.8	1336	6.4 7.8
15) 16)	Johnson, Glory de Souza, Erika	TUL ATL	204	190 520	3.0 2.5	300 962	4.8	490 1482	7.8
17)	Ogwumike, Nneka	LAS	67	193	2.9	312	4.7	505	7.5
18)	Brunson, Rebekkah	MIN	320	891	2.8	1489	4.7	2380	7.4
19)	Bonner, DeWanna	PHO	166	289	1.7	769	4.6	1058	6.4
20)	Langhorne, Crystal	WAS	198	504	2.5	904	4.6	1408	7.1

Tota	Rebounds, Lifetime								Bloc	ks, Life	time					
Rank	Player	Team			ORPG DRE	B DRPG				Player			Team	G	BLK	BPG
	Leslie, Lisa	LAS		882		5 6.7	330		1)	· · · ·			LAS	323	877	2.72
2) 3)	Thompson, Tina McWilliams-Franklin, Taj		496	885 1062		5 4.4 1 4.4	307 301		2) 3)	Leslie Jackson	-		LAS SEA	363 317	822 586	2.26 1.85
4)	Catchings, Tamika	IND		805		3 5.4	283		4)	Smith,			SAN	463	557	1.20
5)			460	747		5 3.8	249		5)	Sutton	-			388	555	1.43
6)	Snow, Michelle	WAS		708		1 4.4	247		6)	Riley,	Ruth		ATL	387	505	1.30
7)	Jackson, Lauren		317		2.2 173		244		7)	McWilliam				440	443	1.01
8) 9)	Griffith, Yolanda Brunson, Rebekkah	IND MIN		1049 891		5 4.5 9 4.7	244 238		8) 9)	Snow, M Thompso			WAS SEA	400 496	403 372	1.01 0.75
10)			463		1.4 167		233		10)	Catchi				377	338	0.90
11)			382			2 4.1	227		11)	Fowles			CHI	166	335	2.02
	Dydek, Margo	LAS	323		1.1 177		214		12)	Milton-		-		460	328	0.71
	Holdsclaw, Chamique		279			4 5.4	212		13)	Griffit	· ·			311	323	1.04
14) 15)	Melvin, Chasity Sutton-Brown, Tammy	WAS		890 708		8 3.1 2 3.4	211 201		14) 15)	Baranov Parker			NYL LAS	209 149	320 310	1.53 2.08
	Ford, Cheryl		196			8 6.5	190		16)	Bullet			WAS	186	288	1.55
	Williams, Natalie	IND	221	733	3.3 109		183		17)	de Souz			ATL	204	261	1.28
	Palmer, Wendy		311			1 4.2	182		17)	Tauras		ana	PHO	301	261	0.87
19)	Dupree, Candice Jones, Asjha		248 337			0 5.1 4 3.2	178 167		19) 20)	Cash, S Melvin		-i+v	CHI WAS	382 393	236 232	0.62 0.59
20)	Jones, Asjna	CON	557	007	1.0 100	- J.2	107	1 5.0	20)	Mervin	, chas	SILY	WAS	292	232	0.59
	sts, Lifetime Player	Team	G	AST	APG		Point	s, Lif	etime							
1)	Penicheiro, Ticha	CHI		2599				Player			Team	G	FG	FT	PTS	PPG
2)		SEA	353	1935			1)	Thomps	son, T	ina	SEA	496	2630	1480	7488	15.1
3)	Whalen, Lindsay	MIN	331	1722			2)	Smith,	,		NYL	482	2053	1440	6452	13.4
4) 5)	Hammon, Becky Johnson, Shannon	SAN SEA	418 352	1573 1424			3)			Tamika	IND	377	2024	1709	6296	16.7
6)	Weatherspoon, Teresa	LAS	254	1338			4)	Leslie			LAS	363	2332	1477	6263	17.3
7)	Staley, Dawn	HOU	263	1337			5) 6)	Tauras Jackso			PHO SEA	301 317	2000 2090	1437 1391	6186 6007	20.6 18.9
8)	Catchings, Tamika	IND	377	1325			7)	Hammor			SAN	418	1824	1147	5577	13.3
9) 10)	Taurasi, Diana	PHO	301 482	1263 1258			8)			, DeLisha	NYL	460	2019	1069	5415	11.8
10) 11)	Smith, Katie Johnson, Vickie	NYL SAN	402	1205			9)	Doug]a		_	IND	380	1792	895	5142	13.5
12)	Johnson, Temeka	SEA	259	1150			10) 11)	Smith,	-	<b>Jela</b> nklin, Taj	SAN MIN	463 440	2059 1985	695 974	5048 5013	10.9 11.4
13)	Pondexter, Cappie	NYL	261	1117			12)			Cappie	NYL	261	1768	1089	5005	19.2
	Canty, Dominique	WAS	380	1051			13)	Swoope			TUL	324	1828	949	4875	15.0
15) 16)		CHI	324 382	1037 1010			14)			Chamiqu		279	1825	991	4716	16.9
17)	Douglas, Katie	IND	380	1010			15)	Cash,			CHI	382	1626	1290 620	4708	12.3
18)	Teasley, Nikki		207	982	4.7		16) 17)	Bird, Johnsc		ckie	SEA SAN	353 410	1619 1625	696	4458 4243	12.6 10.3
19)	-	IND	360	961	2.7		18)			olanda	IND	311	1503	1232	4238	13.6
20)	Harding, Lindsey		213	930	4.4			August	us, S	Seimone	MIN		1673	631	4188	18.7
20)	Nolan, Deanna	TUL	293	930	3.2		20)	Whaler	ı, Lir	ndsay	MIN	331	1403	1093	4056	12.6
Stea	s, Lifetime									over, Li	ifetim	ıe				
	-	Team	G	STL	SPG			Player			Team	G	AST	TL	A/T0	
-	Catchings, Tamika	IND	377	930	2.47		1) 2)	Cleary Black,			PHO CON	28 193	86 612	17 233	5.06 2.63	
2) 3)	Penicheiro, Ticha Swoopes, Sheryl		454 324	764 657	1.68 2.03		3)			Danielle		93	446	178	2.51	
4)			460	603	1.31		4)	Bentle			ATL	34	95	39	2.44	
5)	Douglas, Katie	IND	380	593	1.56		5)			eilani	NYL		572	246	2.33	
6)	McWilliams-Franklin, Taj	MIN	440	580	1.32		6) 7)	Lehnir Whaler			ATL MIN	85 331	327 1722	142 751	2.30 2.29	
7) 8)			426 311	573 529	1.35 1.70		8)			Ticha		454	2599	1134	2.29	
9)			353	497	1.41		9)	Azzi,				141	638	281	2.27	
10)		SAN	300	495	1.65		10)					131	228	102	2.24	
11)	Johnson, Shannon	SEA		494	1.40		11)			on, Tere			1338	603	2.22	
12)			363	492	1.36		12) 13)	Clines Bird,		Stacy	TUL SEA	54 353	80 1935	37 922	2.16 2.10	
13) 14)			278 418	490 475	$1.76 \\ 1.14$		14)	Staley		n	HOU		1337	643	2.08	
15)			258	470	1.82		15)	Figgs,	Ukar	'i	HOU	151	472	232	2.03	
16)	Weatherspoon, Teresa	LAS	254	465	1.83		16)	Quinn,				231	618	306	2.02	
17)	Smith, Tangela		463	456	0.98		17) 18)	Teasle Derevj			TUL PHO	207 128	982 173	493 87	$1.99 \\ 1.99$	
18) 19)	Thompson, Tina Sam, Sheri		496 328	453 438	0.91 1.34			Harrow			LAS		450	227	1.99	
20)	Smith, Katie		482	408	0.85			Carey,			CON		116	59	1.97	
20)	Whalen, Lindsay		331	408	1.23											

Stool	s Per Turnover, Life	atime				
		Feam	G	STL	т0	S/T0
1)	Cleary, Michelle	PHO	28	36	17	2.12
-	Black, Debbie	CON		315	233	1.35
-	Christmas, Karima	IND		104	233 81	1.28
	Perkins, Jia	SAN		495	409	1.20
5)	Anosike, Nicky	LAS		270	234	1.15
6)	Williams, Toccara		26	35	31	1.13
	Bevilaqua, Tully		426	573	515	1.11
8)	Ford, Kisha		124	111	100	1.11
	Prince, Epiphanny		125	232	212	1.09
10)	Bales, Alison	ATL	116	63	59	1.07
Turne	overs, Lifetime					
		<b>Feam</b>	G	TOPG	то	
1)	-		496	2.45	1217	
2)	Leslie, Lisa	LAS		3.29	1193	
3)	Hammon, Becky		418	2.80	1171	
				2.80		
4)	Milton-Jones, DeLisha				1137	
5)	Penicheiro, Ticha		454	2.50	1134	
	Cash, Swin		382	2.66	1015	
7)	Johnson, Shannon		352		939	
8)	Smith, Katie		482	1.94	935	
	Bird, Sue		353	2.61	922	
10)	Catchings, Tamika	IND	377	2.44	918	
Turno	overs Per Game, Life					
Rank		Feam	G	т0	TOPG	
1)	Cooper, Cynthia	HOU	124	421	3.40	
	Leslie, Lisa		363	1193	3.29	
3)	McCoughtry, Angel	ATL	158	513	3.25	
4)	McConnell Serio, Suzie	CLE	78	227	2.91	
5)	Taurasi, Diana	PHO	301	866	2.88	
6)	Diggins, Skylar	TUL	32	92	2.88	
7)	Holdsclaw, Chamique			790	2.83	
	Vandersloot, Courtn			285	2.82	
9)		ĹAS		248	2.82	
10)	Hammon, Becky	SAN	418	1171	2.80	
	ts Per 40 Minutes, L					
		<b>Feam</b>		PXM	PTS	MIN
1)	McCoughtry, Angel		158	27.7	3088 6186	4454
2)		PHO				
	Cambage, Elizabeth			24.4		1159
4)	Williams, Riquna	TUL	60	23.9	767	1283
5)	Augustus, Seimone	MIN	224		4188	7017
6)	Cooper, Cynthia	HOU	124	23.8	2601	4363
7)	Jackson, Lauren	SEA	317	23.7	6007	10128
8)	Pondexter, Cappie	NYL	261	23.2	5005	8617
9)	Delle Donne, Elena	CHI	30	23.1	543	941
10)	Adams, Danielle	SAN	91	22.8	1176	2065
11)	Parker, Candace	LAS	149	21.9	2587	4717
12)	Moore, Maya	MIN	102	21.6	1635	3030
13)	Leslie, Lisa	LAS	363	21.5	6263	11634
14)	Reed, Brandy	PHO	87	21.4	1175	2199
15)	Ogwumike, Nneka	LAS	67	21.3	957	1798
16)	Charles, Tina	CON	130	21.2	2243	4237
17)	Fowles, Sylvia	CHI	166	20.6	2660	5163
18)	Holdsclaw, Chamique		279	20.6	4716	9168
19)	Prince, Epiphanny	CHI	125	20.6	1734	3375
20)	Catchings, Tamika	IND	377	20.5	6296	12314
		2.10	5.1		0200	

Rebou	unds Per 40 Minutes,	Life	time			
Rank	Player	Team	G	RXM	REB	MIN
1)	Lewis, Takeisha	SEA	14	16.8	24	57
2)	Ford, Cheryl	NYL	196	13.7	1907	5571
3)	Charles, Tina	CON	130	13.3	1410	4237
4)	Paris, Courtney	TUL	111	13.0	402	1242
5)	Warley, Avery	CHI	50	12.8	228	713
6)	Appel, Jayne	SAN	121	12.7	685	2151
7)	Fowles, Sylvia	CHI	166	12.6	1629	5163
8)	Mattera, Katie	CHI	150	12.2	708	2315
9)	de Souza, Erika	ATL	204	12.2	1482	4852
10)	Brunson, Rebekkah	MIN	320	12.1	2380	7850
11)	Mills, Tausha	TUL	99	12.0	261	867
12)	Parker, Candace	LAS	149	11.8	1393	4717
13)	Gardner, Andrea	WAS	52	11.8	111	376
14)	Stansbury, Tiffany	LAS	39	11.6	137	473
15)	Lyttle, Sancho	ATL	248	11.5	1588	5528
16)	Braxton, Kara	NYL	293	11.5	1388	4845
17)	Leslie, Lisa	LAS	363	11.4	3307	11634
18)	Amachree, Mactabene	e WAS	12	11.3	15	53
19)	Thomas, Krystal	PHO	78	11.3	385	1368
20)	Irvin, Sandora	ATL	111	11.2	222	790
Assis	sts Per 40 Minutes,	Lifet	ime			
D 1					ACT	

Rank	Player	Team	G	AXM	AST	MIN
1) 2) 3) 4) 5) 6) 7) 8)	Penicheiro, Ticha Consuegra, Cara Lehning, Shalee Weatherspoon, Tere Moore, Lindsey McConnell Serio, S Whalen, Lindsay Vandersloot, Court	MIN uzieCL MIN	23 E78 331	8.1 8.0 7.7 7.5 7.4 7.1 7.1 7.0	2599 10 327 1338 24 373 1722 468	12797 50 1700 7134 130 2098 9764 2668
9)	Grant, Erin	HOU	17	7.0	37	211
10) 11) 12) 13) 14)	Johnson, Temeka Robinson, Danielle Clinesmith, Stacy Zoll-Norman, Sharn Timms, Michele	SAN TUL	259 93 54 25 116	6.9 6.9 6.7 6.7	1150 446 80 36 551	6638 2582 465 214 3288

Assists Per 40 Minutes, Lifetime Cont.

Field Goal Attempts Per 40 Minutes, Lifetime, WNBA, Players (Regular Season)

Pank	Player	-	Toom	G	AXM	AST	Playe	ers (Regular Season)					
MIN	-		Team	u	AAM	AST	Rank MIN	Player		Team	G	FGAXM	I FGA
15)	Paige, Yolanda	IND	13	6.7	13	78	1)	Williams, Lenae	IND	27	22.82	101	177
16)	Bird, Sue	SEA	353	6.7	1935	11635	2)	McCoughtry, Angel	ATL	158	22.32	2485	4454
17)	Teasley, Nikki	TUL	207	6.6	982	5908	3)	Williams, Riquna	TUL	60	21.42	687	1283
18)	Anderson, Keisha	CHA	55	6.6	94	567	4)	Palie, Sabrina	TUL	11	20.20	25	50
19)	Veal, Kristen	PHO	52	6.5	166	1019	5)	Augustus, Seimone	MIN	224	19.71	3457	7017
20)	Aycock, Angela	MIN	12	6.5	7	43	6)	Pondexter, Cappie	NYL	261	19.15	4125	8617
							7)	Charles, Tina	CON	130	19.00	2012	4237
Fiel	d Goals Per 40 Minut	es, L	ifeti	me, (R	egular	Season)	8)	Taurasi, Diana	PHO	301	18.92	4548	9615
Rank	Player	Team	G	FGXM	FG	MIN	9)	Shields, Ashley	TUL	36	18.56	167	360
1)	McCoughtry, Angel		158	9.55		4454	10) 259	Davis-Wrightsil, Cl	laris	saPH0	14	18.53	120
2)	Augustus, Seimone	MIN	224	9.54	1673	7017			CAN	01	10 20	0.40	2005
3)	Charles, Tina	CON	130	8.76	928	4237	11)	Adams, Danielle	SAN	91	18.38		2065
4)	Reed, Brandy	PHO	87	8.46	465	2199	12)	Davis, Brandi	LAS	14	18.21	53	116
5)	Parker, Candace	LAS	149	8.44	995	4717	13)	Holdsclaw, Chamique	e SAN	279	17.96	4116	9168
6)	Taurasi, Diana	PHO	301	8.32	2000	9615	14) 10128	Jackson, Lauren <sup>8</sup>	SEA	317	17.95	4545	
7)	Cambage, Elizabeth	TUL	53	8.29	240	1159	15)	Lennox, Betty	TUL	320	17.61	3470	7880
8)	Jackson, Lauren	SEA	317	8.25	2090	10128	16)	Reed, Brandy	PHO	87	17.57	966	2199
9)	Ogwumike, Nneka	LAS	67	8.23	370	1798	17)	Houston, Charde	PHO	189	17.34	1569	3620
10)	Pondexter, Cappie	NYL	261	8.21	1768	8617	18)	Zolman, Shanna	TUL	117	17.30	827	1912
11)	Davis-Wrightsil, Clarissa	PHO	14	8.03	52	259	19)	Prince, Epiphanny	CHI	125	17.24	1455	3375
12)	Leslie, Lisa	LAS	363	8.02	2332	11634							
13)	Holdsclaw, Chamique	e SAN	279	7.96	1825	9168							
14)	Griner, Brittney	PHO	27	7.96	139	699							
15)	Williams, Riquna	TUL	60	7.95	255	1283							
16)	Fowles, Sylvia	CHI	166	7.95	1026	5163							
17)	Adams, Danielle	SAN	91	7.94	410	2065							
18)	Zheng, Haixia	LAS	34	7.94	130	655							
19)	Moore, Maya	MIN	102	7.87	596	3030							
20)	Braxton, Kara	NYL	293	7.71	934	4845							

Three-Pointers Per 40 Minutes, Lifetime, WNBA, Players (Regular Season)

Rank	Player	Team	G	FG3X	M FG3	(Reg	ular Season)	, -		,		.,
MIN						Rank MIN	Player		Team	G	FTXM	FT
1)	Koehn, Laurie	ATL 143	5.64	105	745	1)	Cambage, Elizabeth	тш	53	7.80	226	1159
2)	Zolman, Shanna	TUL 117	4.16	199	1912	2)	McCoughtry, Angel		158	7.56	842	4454
3)	Joens, Cathy	CHI 45	3.38	46	544	-						
4)	Aguilar, Elisa	SAN 28	3.12	11	141	3)	Kelly, Crystal	SAN	93	7.45	216	1160
5)	Alexander, Erin	SAN 20	3.12	11	141	4)	Lewis, Takeisha	SEA	14	7.02	10	57
6)	Raymond, Stephanie	CHI 20	3.12	14	180	5)	Cooper, Cynthia	HOU	124	6.95	758	4363
7)	Taurasi, Diana	PHO 301	3.12	749	9615	6)	Cassidy, Jamie	MIA	22	6.86	30	175
8)	Willis, Lisa	SAC 84	3.11	79	1016	7)	Delle Donne, Elena	CHI	30	6.68	157	941
9)	Luz, Helen	WAS 84	3.05	86	1128	8)	Shields, Ashley	TUL	36	6.56	59	360
10)	Mazzante, Kelly	ATL 200	3.03	218	2881	9)	Bibby, Jessica	NYL	17	6.38	11	69
10)	Mazzance, Kerry	ATL 200	5.05	210	2001	10)	White, Erica	IND	36	6.31	70	444
11)	Chaconas, Keri	WAS 30	3.02	30	397	11)	Taurasi, Diana	PHO	301	5.98	1437	9615
12)	Levandusky, Nicole	LAS 13	2.99	5	67	12)	Frese, Stacy	SAN	21	5.95	33	222
13)	Price, Franthea	SAC 26	2.96	28	379	13)	Currie, Monique	WAS	241	5.77	873	6050
14)	Williams, Tara	POR 38	2.95	19	258	14)	Johnson, Glory	TUL	63	5.67	260	1833
15)	Williams, Lenae	IND 27	2.94	13	177	15)	Catchings, Tamika	IND	377	5.55	1709	
16)	Hodges, Roneeka	TUL 263	2.83	333	4711	12314						
17)	Snell, Belinda	SEA 133	2.80	108	1545	16)	Griffith, Yolanda	IND	311	5.50	1232	8957
18)	Sykes, April	LAS 30	2.78	18	259	17) 10128	Jackson, Lauren 8	SEA	317	5.49	1391	
19)	Gearlds, Katie	SEA 87	2.75	79	1149	18)	Williams, Riquna	TUL	60	5.42	174	1283

Free Throws Per 40 Minutes, Lifetime, WNBA, Players

Free Throw Attempts Per 40 Minutes, Lifetime, WNBA, Players (Regular Season)

Offensive Rebounds Per 40 Minutes, Lifetime, WNBA, Players (Regular Season)

Rank MIN	Player		Team	G	FTAXM	1 FTA	Rank MIN	Player		Team	G	ORXM	OREB
1)	Lewis, Takeisha	SEA	14	12.63	18	57	1)	Graham, Margo	WAS	10	6.5	8	49
2)	N'Garsanet, Christe	elleN'	YL15	10.90	25	92	2)	Phillips, Ta'Shia	NYL	15	6.1	11	72
3)	Cambage, Elizabeth	TUL	53	9.94	288	1159	3)	Gardner, Andrea	WAS	52	5.5	52	376
4)	Cassidy, Jamie	MIA	22	9.83	43	175	4)	Kausaite, Aneta	TUL	10	5.5	8	58
5)	McCoughtry, Angel	ATL	158	9.55	1063	4454	5)	Paris, Courtney	TUL	111	5.5	171	1242
6)	Shields, Ashley	TUL	36	9.00	81	360	6)	Mills, Tausha	TUL	99	5.4	116	867
7)	Kelly, Crystal	SAN	93	9.00	261	1160	7)	Warley, Avery	CHI	50	5.1	91	713
-							8)	Lewis, Takeisha	SEA	14	4.9	7	57
8)	Coleman, Courtney	CON	20	8.51	30	141	9)	N'Garsanet, Christe	elleN	YL15	4.8	11	92
9)	Johnson, Glory	TUL	63	7.99	366	1833	10)	Ndongue, Emmiline	LAS	16	4.8	12	100
10)	Cooper, Cynthia	HOU	124	7.98	870	4363	11)	Harper, Laura	SAC	67	4.8	122	1020
11)	Berthieu, Lucienne	HOU	43	7.75	68	351	12)	Stansbury, Tiffany	LAS	39	4.7	56	473
12)	Griffith, Yolanda	IND	311	7.72	1728	8957	13)	White, DeTrina	NYL	44	4.7	60	510
13) 7.64	Santos de Oliveira, 147 770	Ale	ssandr	a	SEA	42	14)	Griffith, Yolanda	IND	311	4.7	1049	8957
14)	Sarenac, Rankica	PHO	20	7.61	27	142	15)	Alexander, Kayla	SAN	33	4.6	43	371
15)	Bibby, Jessica	NYL	17	7.54	13	69	16) 4.6	Santos de Oliveira, 89 770	Ale	ssandr	a	SEA	42
16)	Sobral, Leila	WAS	14	7.32	13	71	17)	Adair, Jessica	MIN	51	4.6	58	502
17)	Leslie, Lisa	LAS	363	7.31	2125	11634	18)	Ford, Cheryl	NYL	196	4.6	639	5571
18)	Harper, Laura	SAC	67	7.25	185	1020	19)	Brunson, Rebekkah	MIN	320	4.5	891	7850
			D. C.	i n		D 40 M							

Defensive Rebounds Per 40 Minutes, Lifetime, WNBA, Players (Regular Season)

Rank	Player	٦	Гeam	G	DRXM	DREB	MIN
1)	Lewis, Takeisha	SEA	14	11.9	17	57	
2)	Parker, Candace	LAS	149	9.2	1082	4717	
3)	Ford, Cheryl	NYL	196	9.1	1268	5571	
4)	Appel, Jayne	SAN	121	9.1	487	2151	
5)	Dydek, Margo	LAS	323	9.0	1778	7871	
6)	Fowles, Sylvia	CHI	166	9.0	1164	5163	
7)	Charles, Tina	CON	130	8.8	934	4237	
8)	Leslie, Lisa	LAS	363	8.3	2425	11634	
9)	Brown, Cindy	SAN	60	8.1	328	1611	

Defensive Rebounds Per 40 Minutes, Lifetime, WNBA, Players Blocks Per 40 Minutes, Lifetime, WNBA, Players (Regular Season) (Regular Season) Cont

7871

1942 2078

1900

1145

1159

1517

4717

5163

(Regı	ular Season) Cont.							(Regi	ular Season)					
Rank	Player		Team	G	DRXM	DREB	MIN	Rank MIN	Player		Team	G	BXM	BLK
10)	Lyttle, Sancho	ATL	248	8.1	1123	5528		1)	Mokango, Chanel	LAS	21	5.58	10	72
11)	Mattera, Katie	CHI	150	8.1	470	2315		2)	Griner, Brittney	PHO	27	4.64	81	699
12)	de Souza, Erika	ATL	204	7.9	962	4852		3)	Dydek, Margo	LAS	323	4.46	877	7871
13)	Sauer, Paige	CLE	15	7.8	15	77		4)	Pringle-Sanders, La	аТоуа	WAS	66	3.75	71
14)	Warley, Avery	CHI	50	7.7	137	713		758	-	-				
15)	Griner, Brittney	PHO	27	7.7	134	699		5)	Hayden, Vanessa	LAS	148	3.65	177	1942
16)	Brunson, Rebekkah	MIN	320	7.6	1489	7850		6)	Stepanova, Maria	PHO	114	3.54	184	2078
17)	Amachree, Mactabene	WAS	12	7.5	10	53		7)	Ndongue, Emmiline	LAS	16	3.19	8	100
18)	Cambage, Elizabeth	TUL	53	7.5	218	1159		8)	Rycraw, Eugenia	LAS	20	3.19	18	226
19)	Snow, Michelle	WAS	400	7.5	1771	9466		9)	Bales, Alison	ATL	116	3.12	148	1900
Steal	ls Per 40 Minutes, L	ifeti	ime. W	NRA. PI	avers	(Requ	lar	10)	Goring, Gillian	WAS	21	3.07	12	156
Seaso		ince	inc, in		uyer 5	(negu	inan	11)	Breland, Jessica	IND	43	2.95	38	515
Rank	Player		Team	G	SXM	STL	MIN	12)	Brown, La'Shawn	WAS	22	2.94	20	272
1)	Hamzo∨a, Romana	CON	15	4.65	5	43		13)	dos Santos, Cintia	CON	68	2.83	81	114
2)	Yasen, Corissa	SAC	19	3.83	18	188		14)	Leslie, Lisa	LAS	363	2.83	822	
3)	Amachree, Mactabene	WAS	12	3.77	5	53		11634		SAC	22	2 70	c	96
4)	Perrot, Kim	HOU	58	3.65	153	1678		15)	Graves, Denique	SAC	22	2.79	6	86
5)	Williams, Toccara	SEA	26	3.36	35	417		16)	Cambage, Elizabeth	TUL	53	2.66	77	1159
6)	McCoughtry, Angel	ATL	158	3.24	361	4454		17)	Black, Chante	SAN	97	2.64	100	1517
7)	Valdemoro, Amaya	HOU	55	3.21	26	324		18)	Parker, Candace		149	2.63	310	4717
8)	Consuegra, Cara	SAN	15	3.20	4	50		19)	Fowles, Sylvia	CHI	166	2.60	335	5163
9)	Booker, Karen	HOU	27	3.10	25	323								
10)	Catchings, Tamika	IND	377	3.02	930	12314	ļ							
11)	Levandusky, Nicole	LAS	13	2.99	5	67								
12)	Baker, Sherill	TUL	75	2.97	92	1241								
13)	James, Jasmine	PHO	16	2.95	14	190								
14)	Dunlap, Victoria	SEA	31	2.92	18	247								
15)	Paschal, Tia	CHA	20	2.91	8	110								
16)	Anosike, Nicky	LAS	139	2.90	270	3724								

17)

18)

19)

Jackson, Tia

Black, Debbie

Lyttle, Sancho

PHO

CON 193

ATL 248

26

2.88

2.86

2.84

23

315

393

320

4399

5528

Turnovers Per 40 Minutes, Lifetime, Players (Regular Season)

Rank TOXM	Player	I	[eam	G	т0
1)	Consuegra, Cara	SAN	15	11	8.80
2)	Palie, Sabrina	TUL	11	10	8.08
3)	Colson, Sydney	NYL	16	17	7.92
4)	Boucek, Jenny	CLE	10	22	7.86
5)	Amachree, Mactabene	WAS	12	10	7.55
6)	Sanchez, Isabel	TUL	10	11	7.10
7)	Lara, Krystyna	SAN	25	36	7.06
8)	Bibby, Jessica	NYL	17	12	6.96
9)	Graham, Margo	WAS	10	8	6.53
10)	Kostaki, Anastasia	HOU	32	42	6.42
11)	Terry, Kasha	ATL	41	62	6.09
12)	Booker, Karen	HOU	27	49	6.07
13)	Ujhelyi, Petra	TUL	14	10	5.88
14)	Lieberman, Nancy	TUL	26	41	5.69
15)	Shields, Ashley	TUL	36	51	5.67
16)	Cheek, Joy	WAS	10	7	5.59
17)	Aycock, Angela	MIN	12	6	5.58
18)	Brown, Lesley	MIA	13	6	5.58
19)	Graves, Denique	SAC	22	12	5.58

## CONTINUED WNBA INFO TEAM STANDINGS - ALL TIME

OVERALL PCT		W	L
Houston Comets* Los Angeles Sparks Connecticut Sun Seattle Storm Sacramento Monarchs* Indiana Fever New York Liberty Miami Sol* Phoenix Mercury Cleveland Rockers* Minnesota Lynx Atlanta Dream San Antonio Silver Stars Tulsa Shock Charlotte Sting* Chicago Sky Washington Mystics Portland Fire*	241 342 276 250 224 248 290 48 275 108 245 97 252 239 143 113 208 37	218 226 220 200 222 270 48 285 112 257 107 308 293 179 159	.611 .550 .532 .528 .518 .500 .491 .491 .491 .491 .491 .450 .449 .444 .415 .391
Totals	3636	3636	
HOME PCT		W	L
Houston Comets* Los Angeles Sparks Seattle Storm Connecticut Sun Sacramento Monarchs* Indiana Fever New York Liberty Phoenix Mercury Cleveland Rockers* Minnesota Lynx Miami Sol* Atlanta Dream Charlotte Sting* San Antonio Silver Stars Tulsa Shock Chicago Sky Washington Mystics Portland Fire*	143 201 160 167 141 153 177 170 66 147 28 58 91 151 142 67 126 21	52 79 75 84 71 82 103 110 44 104 20 44 70 129 124 69 140 27	.718 .681 .665 .651 .632 .607 .600 .586 .583 .569 .565 .539 .534 .493
ROAD		W	L PCT
Los Angeles Sparks Houston Comets* Connecticut Sun Miami Sol* Indiana Fever New York Liberty Sacramento Monarchs* Minnesota Lynx Seattle Storm Atlanta Dream Cleveland Rockers* Phoenix Mercury Tulsa Shock San Antonio Silver Stars Chicago Sky Portland Fire* Charlotte Sting* Washington Mystics	141 98 109 20 95 113 83 98 90 39 42 105 97 101 46 16 52 82	139 97 142 28 140 167 129 153 145 63 68 175 169 179 90 32 109 184	.503 .434 .417 .404 .392 .390 .383 .382 .382 .375 .365 .361 .338 .333 .323
Totals	1427	2209	. 392

\*Defunct

## CONTINUED WNBA INFO COACHING RECORDS - ALL TIME

#### MOST WINS

СОАСН	W	L PCT
Mike Thibault	223	151 .596
Van Chancellor	211	111 .655
Dan Hughes	206	216 .488
Anne Donovan	177	174 .504
Brian Agler	172	147 .539
Michael Cooper	167	85 .663
Lin Dunn	152	148 .507
Bill Laimbeer	148	115 .563
Richie Adubato	134	116 .536
John Whisenant	119	88 .575
Marynell Meadors	111	119 .483
Cheryl Reeve	93	43 .684
Corey Gaines	92	101 .477
Pat Coyle	81	90.474
Brian Winters	78	58 .574

#### MOST GAMES

СОАСН	G
Dan Hughes	422
Mike Thibault	374
Anne Donovan	351
Van Chancellor	322
Brian Agler	319
Lin Dunn	300
Bill Laimbeer	263
Michael Cooper	252
Richie Adubato	250
Marynell Meadors	230
John Whisenant	207
Corey Gaines	193
Pat Coyle	171
Trudi Lacey	160
Brian Winters	136
Cheryl Reeve	136

#### BEST WINNING PERCENTAGE (Minimum: 100 games)

СОАСН	РСТ	W	L
Cheryl Reeve	.684	93	43
Michael Cooper	.663	167	85
Van Chancellor	.655	211	111
Mike Thibault	.596	223	151
John Whisenant	.575	119	88
Cheryl Miller	.574	70	52
Brian Winters	.574	78	58
Bill Laimbeer	.563	148	115
Brian Agler	.539	172	147
Richie Adubato	.536	134	116
Fred Williams	.513	60	57
Pokey Chatman	.510	52	50
Nancy Darsch	.509	56	54
Lin Dunn	.507	152	148
Anne Donovan	.504	177	174

#### SEASONS

#### Most Seasons

Seasons	Player	Year/Team
17,	Tina Thompson, Houston,	1997-2008; Los Angeles, 2009-11; Seattle, 2012-13
15,	Ticha Penicheiro,	Sacramento,1998-2009; Los Angeles, 2010-11; Chicago, 2012,
	Tangela Smith,	Sacramento, 1998-2004; Charlotte, 2005-06; Phoenix, 2007-10; Indi-
ana, 2011;	San Antonio, 2012,	
	Becky Hammon	New York, 1999-2006; San Antonio, 2007-2013,
	DeLisha Milton-Jones,	Los Angeles, 1999-2004; Washington, 2005-07; Los Angeles, 2008-
2012; San	Antonio, 2013; New York, 2013,	
	Katie Smith, Minnesota,	1999-2005; Detroit, 2005-2009; Washington, 2010; Seattle,
2011-12; N	ew York, 2013	
14, By man	У	

#### GAMES

#### Most games, career

Games	Player	Year/Team
496,	Tina Thompson, Houston,	1997-2008; Los Angeles, 2009-11; Seattle, 2012-13
482,	Katie Smith	Minnesota, 1999-2005; Detroit, 2005-09; Washington, 2010; Seattle,
2011-12;	New York, 2013	
463,	Tangela Smith	Sacramento, 1998-2004; Charlotte, 2005-06; Phoenix, 2007-10; Indi-
ana, 2011	; San Antonio, 2012	

#### Most consecutive games, career

Games	Player	Year/Team
263,	5,	June 10, 1999-August 12, 2006
261,	Andrea Stinson	Charlotte-Detroit, June 22, 1997-June 12, 2005
254,	Teresa Weatherspoon	New York, Los Angeles, June 21, 1997-September 19, 2004

#### Most games, season

Games	Player	Year/Team
36,	Katie Smith	Minnesota-Detroit, 2005
35,	Plenette Pierson	Phoenix-Detroit, 2005
	Kara Braxton	Tulsa-Phoenix, 2010
24		

34, By many

#### MINUTES

#### Most seasons leading league, minutes

Seasons	Player	Team/Year
3,	Katie Smith	Minnesota, 2000-01; Detroit, 2008
2,	Tamika Catchings	Indiana, 2002-03
	Cappie Pondexter	New York, 2010, 2012

1, By Many

#### ASSISTS

Most seasons leading league 7, Ticha Penicheiro, Sacramento, 1998-2003; Los Angeles, 2010 3, Lindsay Whalen, Connecticut, 2008; Minnesota, 2011-12

Most minut	ces, career	
Minutes	Player Te	eam/Year
16,088,	Tina Thompson	Houston, 1997-2008; Los Angeles, 2009-11; Seattle, 2012-13
15,725,	Katie Smith	Minnesota, 1999-2005; Detroit, 2005-09; Washington, 2010; Seattle,
2011-12;	New York, 2013	
13,892,	DeLisha Milton-Jones	Los Angeles, 1999-2004; Washington, 2005-07; Los Angeles, 2008-
2012; San	Antonio, 2013; New York, 20	013

Highest average, minutes per game,	career(Minimum 100	0 games)
Average Min.	Player Team	/Year
35.2,	Cynthia Cooper	Houston, 1997-00, 2003 (4,363/124)
34.7,	Jennifer Azzi	Detroit, 1999; Utah, 2000-02; San Antonio, 2003
(4,889/141)		
33.0,	Cappie Pondexter	Phoenix, 2006-09; New York, 2010-13 (8,617/261)

#### Most minutes, season

Minutes	Player	Team/Year	
1,234,	Katie Smi	ith Minnesota, 2001	L
	Tina Thompson	Houston, 2007	
1,225,	Sheryl Swoop	pes Houston, 2005	
1,213,	Deanna No	lan Detroit, 2005	

#### Highest average, minutes per game, season

Average Mi	nPlayer Team/	'Year
38.6,	Katie Smith	Minnesota, 2001 (1,234/32)
37.7,	Jennifer Azzi	Utah, 2001 (1,205/32)
37.5,	Chantel Tremitiere	Sacramento, 1997 (1,051/28)

#### Most minutes, game

Minutes	Player	Game
55,	Vicky Bullett	Washington at Seattle, July 3, 2001 (4 ot)
	Lauren Jackson	Seattle vs. Washington, July 3, 2001 (4 ot)
	Sheryl Swoopes	Houston vs. Phoenix, August 10, 2006 (3 ot)
54,	Chamique Holdscl	aw Washington at Seattle, July 3, 2001 (4 ot)
	Audrey Sauret	Washington at Seattle, July 3, 2001 (4 ot)
53,	Chasity Melvin	Cleveland at Orlando, June 8, 2002 (3 ot)

#### COMPLETE GAMES

Most complete games, season			
Games	Player	Season	
13,	Jennifer Azzi	Utah, 2001	
10,	Tamika Catchings	Indiana, 2002	
9,	DeLisha Milton	Los Angeles, 2003	

#### SCORING

#### Most seasons leading league

Seasons	Player	Years
5,	Diana Taurasi	Phoenix, 2006, 2008-11
3,	Cynthia Cooper	Houston, 1997-99
	Lauren Jackson	Seattle, 2003-04, 2007
2,	Sheryl Swoopes	Houston, 2000, 2005
	Angel McCoughtry	Atlanta, 2012-13

#### Most points, lifetime

Points	Player	Team/Year
7,488,	Tina Thompson	Houston, 1997-2008; Los Angeles, 2009-11; Seattle, 2012-13
6,452,	Katie Smith	Minnesota, 1999-2005; Detroit, 2005-09; Washington, 2010;
Seattle,	2011-12; New York, 2013	
6,296,	Tamika Catchings	Indiana, 2002-2013

#### Highest average, points per game, career(Minimum 100 games)

Pts/Game	Player	Team		
21.0,	Cynthia Cooper		Houston,	1997-2000, 2003 (2,601/124)
20.6,	Diana Taurasi		Phoenix,	2004-13 (6,186/301)
19.5,	Angel McCoughtry		Atlanta,	2009-2013 (3,088/158)

Most points, season				
Points	Playe	r Year		
860,	Diana Taurasi	Phoenix, 2006		
820,	Diana Taurasi	Phoenix, 2008		
769,	Seimone Augustus	Minnesota, 2007		

#### Highest average, points per game, season

Points	Player		Year
25.3,	Diana Taurasi		Phoenix, 2006 (860/34)
24.1,	Diana Taurasi		Phoenix, 2008 (820/34)
23.8,	Lauren Jackson	S	eattle, 2007 (739/31)

Scoring Cont.

Most point Points 51, 47, 46,	Playe	<b>r Game</b> Tulsa at San Antonio, September 8, 2013 Phoenix at Houston, August 10, 2006 (3 ot) Seattle at Washington, July 24, 2007 (ot) Minnesota at Los Angeles, July 8, 2001 (ot)
Games 3, 2,	, 40 or more poin Player Diana Taurasi, Cynthia Cooper Katie Smith ew York, 2013	<b>ts, career</b> <b>Team</b> Phoenix, 2004-13 Houston 1997-2000, 2003 Minnesota,1999-2005; Detroit, 2005-09; Washington, 2010; Seattle,
Most games Games 37, 27, 21,	, 30 or more poin Player Diana Taurasi Lauren Jackson Angel McCoughtry	Team Phoenix, 2004-13 Seattle, 2001-12
Most conse Games 3, , , 2,	<b>cutive games, 30</b> <b>Player</b> Cynthia Cooper Epiphanny Prince Angel McCoughtry By many	Team Houston, July 18-25, 1997 Chicago, June 1-8, 2012
Most games Games 170, 139, 129,	, 20 or more poin Player Diana Taurasi Lauren Jackson Cappie Pondexter	Team Phoenix, 2004-13 Seattle, 2001-12
	<b>cutive games, 20</b> <b>Player</b> Diana Taurasi Cynthia Cooper Diana Taurasi	
Most conse Games 92, 88, 84,	<b>cutive games, 10</b> <b>Player</b> Cynthia Cooper Seimone Augustus Lauren Jackson	or more points Team Houston, June 21, 1997-June 1, 2000 Minnesota, June 18, 2006-September 7, 2008 Seattle, June 26, 2002-September 18, 2004

Scoring Cont.

Most points, one half			
Points	Playe	r Game	
35,	Riquna Williams	Tulsa at San Antonio, September 8, 2013	
31,	Cynthia Cooper	Houston at Sacramento, July 25, 1997	
30,	Lisa Leslie	Los Angeles vs. San Antonio, June 25, 2006	

#### Most points, one quarter

Points	Playe	r Game
22,	Diana Taurasi	Phoenix vs. Los Angeles, July 14, 2006
20,	Deanna Nolan	Detroit vs. Minnesota, June 20, 2008
	Matee Ajavon	Washington at New York, August 6, 2010
	Diana Taurasi	Phoenix at Seattle, September 9, 2011
	Riquna Williams	Tulsa at San Antonio, September 8, 2013
19,	By many	

## Most points, overtime period Points Player

Points	Playe	r Game	
12,	Mwadi Mabika	Los Angeles	vs. San Antonio, July 2, 2004
	Sheryl Swoopes	Houston vs.	Indiana, May 29, 2005
	Deanna Nolan	Detroit vs.	New York, June 3, 2005
	Becky Hammon	San Antonio	vs. Detroit, August 29, 2009
11,	Shannon Johnson	Orlando vs.	Cleveland, June 8, 2002\
	Tan White	Indiana vs.	Los Angeles, May 29, 2008
	Diana Taurasi	Phoenix at	Minnesota, July 24, 2010

#### FIELD GOAL PERCENTAGE

Most seasons leading league				
Seasons	Player	Year		
4,	Sylvia Fowles	Chicago, 2009, 2011-13		
2,	Murriel Page Tamika Williams.	Washington, 1999-00 Minnesota, 2003-04		
1,	By many			

Highest field goal percentage, career (Minimum 400 field goals)

Percentage	Player Team (	field goals)
.589,	Sylvia Fowles	Chicago, 2008-2013 (1,026/1,743)
.558,	Crystal Langhorne	Washington, 2008-2013 (1,038/1,859)
.549,	Tamika Raymond	Minnesota, 2002-07; Connecticut, 2008 (548/998)

#### Highest field goal percentage, season (qualifiers) Percentage Player Team

rercentage	i layei	1 Cull
.668,	Tamika Williams	Minnesota, 2003 (129/193)
.664,	Candice Dupree	Phoenix, 2010 (231/348)
.638,	Sylvia Fowles	Chicago, 2012 (157/246)

FIELD GOAL PERCENTAGE Cont.

#### Highest field goal percentage, game (Minimum 10 field goals made)

1.000,	Seimone Augustus Crystal Langhorne Sheryl Swoopes	Washington vs. Phoenix, June 27, 2013 (12/13)
	goals, none missed,	5
Field goals		ame
11,	Seimone Augustus	Minnesota at Los Angeles, June 8, 2007
9,		uston vs. Indiana, May 29, 2005 (2 ot) n Antonio vs. Sacramento, September 13, 2008
		oenix vs. Tulsa, June 12, 2010
	Jessica Davenport	
8,	By Many	
	goal attempts, none	
Field goals	-	ame
13,		oenix vs. Minnesota, June 19, 2013
12,		uston at Phoenix, July 19, 1999
		oenix at Washington, June 13, 2007 s Angeles vs. San Antonio, July 18, 2011
11,	Kamila Vodichkova	Seattle vs. Portland, August 9, 2002
,	Slobodanka Tuvic	
	Elena Baranova Ne	w York vs. Detroit, August 1, 2003
		arlotte at New York, June 27, 2006
	Briann January In	diana vs. Chicago, June 4, 2011

## FIELD GOALS Most seasons leading league

Seasons	Player	leam/Year
4,	Sheryl Swoopes	Houston, 1999-2000, 2002, 2005
2,	Lisa Leslie	Los Angeles, 2001, 2004
	Diana Taurasi	Phoenix, 2006, 2008
	Cappie Pondexter	Phoenix, 2009; New York, 2010
1,	By many	

#### Most field goals, career

Field goa	lsPlayer Team/\	Year
2,630,	Tina Thompson	Houston, 1997-2008; Los Angeles, 2009-11; Seattle, 2012-13
2,332,	Lisa Leslie	Los Angeles, 1997-2006, 2008-09
2,090,	Lauren Jackson	Seattle, 2001-12

#### Most field goals, season

Field goal	sPlayer	Team/Year	
298,	Diana Taurasi	Phoenix, 2006	
296,	Seimone Augustus	Minnesota,	2007
283,	Seimone Augustus	Minnesota,	2006

FIELD GOAL Cont.

## Most consecutive field goals made

	Must consecutive i letu goars made			
Field goalsPlayer		Player	Team/Years	
	15,	Taj McWilliams-Franklin	Washington, June 11-13, 2008	
	14,	Tammy Sutton-Brown	Charlotte, June 1-8, 2002	
		Candice Dupree	Phoenix, June 10-12, 2010	
	13,	Tina Thompson	Houston, June 23-25, 2002	
		Tamika Whitmore	New York, June 30-July 8, 2002	
		Erin Buescher	Sacramento, May 29-July 24, 2005	
		Charde Houston	Minnesota, June 6-7, 2009	

#### Most field goals, game

Field goal	sPlayer	Game
18,	Lauren Jackson	Seattle at Washington, July 24, 2007 (ot)
17,	Lauren Jackson	Seattle vs. Los Angeles, August 6, 2003
	Diana Taurasi	Phoenix at Houston, August 10, 2006 (3 ot)
	Jia Perkins	Chicago at Sacramento, June 29, 2007 (2 ot)
	Betty Lennox	Atlanta at Connecticut, June 27, 2008 (ot)
	Riquna Williams	Tulsa at San Antonio, September 8, 2013
16,	Lisa Leslie	Los Angeles vs. San Antonio, June 25, 2006
	Deanna Nolan	Detroit at Connecticut, July 24, 2007
	Seimone Augustus	Minnesota at Sacramento, July 29, 2007
	Diana Taurasi	Phoenix vs. Seattle, July 14, 2010 (3 ot)

## Most field goals, one half Field goalsPlayer Game

Field goalsPlayer		sPlayer	Game
	11,	Linda Burgess	Sacramento vs. Utah, August 15, 1998
		Lauren Jackson	Seattle vs. Los Angeles, August 6, 2003
		Sheryl Swoopes	Houston at Seattle, August 9, 2005
		Lisa Leslie	Los Angeles vs. San Antonio, June 25, 2006
		Becky Hammon	San Antonio at Los Angeles, September 6, 2011
		Riquna Williams	Tulsa at San Antonio, September 8, 2013
	10,	By many	

#### Most field goals, one quarter

Field goalsPlayer		Game
9,	Sylvia Fowles	Chicago at Phoenix, August 1, 2010
8,	Betty Lennox	Atlanta vs. Minnesota, June 3, 2008
	Deanna Nolan	Detroit at Washington, July 18, 2008
7,	By many	

#### FIELD GOAL ATTEMPTS -Most seasons leading league

Seasons	Player	Year			
3,	Sheryl Swoopes	Houston,	1999,	2002,	2005
	Diana Taurasi	Phoenix,	2004,	2006,	2008
	Angel McCoughtry	Atlanta	, 2010	-11, 20	13
1,	By many				

FIELD GOAL Cont.

#### Most field goal attempts, career

	d goal attempts, career	
<b>Field goa</b> 6,300,		Houston, 1997-2008; Los Angeles, 2009-11; Seattle, 2012-13
5,085,	Tina Thompson Katie Smith	Minnesota, 1999-2005; Detroit, 2005-09; Washington, 2010; Seat-
	-12; New York, 2013	Milliesota, 1999-2009, Detroit, 2009-09, Washington, 2010, Seat-
4,961,	Lisa Leslie,	Los Angeles,1997-2006, 2008-09
.,,	,	200 / mgc.co, 2000, 2000 00
Most field	d goal attempts, season	
Field goal	lsPlayer Team/	Year
660,		ix, 2006
620,	Seimone Augustus	Minnesota, 2006
603,	Angel McCoughtry	Atlanta, 2010
Most field	d accil attampts acmo	
Field goal	d goal attempts, game IsPlavers	
33,		ix at Houston, August 10, 2006 (3 ot)
,		ix vs. Seattle, July 14, 2010 (3 ot)
	Angel McCoughtry	Atlanta at Connecticut, June 23, 2013
32,	5 5 5	ta at Connecticut, June 27, 2008 (ot)
31,	Wendy Palmer Utah	vs. Los Angeles, August 16, 1997
		·
	d goal attempts, one hal	Ť
Field goal 20,		vs Los Apgolos August 16 1007
19,		vs. Los Angeles, August 16, 1997 on at Los Angeles, August 20, 1999
19,	Chamigue Holdsclaw	Washington vs. Los Angeles, June 26, 2000
18,	•	cticut vs. Los Angeles, June 13, 2013
- /	Angel McCoughtry	Atlanta at Connecticut, June 23, 2013
	d goal attempts, one qua	rter
Field goal	-	The second
12,	Sylvia Fowles Chica Angel McCoughtry	go at Phoenix, August 1, 2010 Atlanta at Connecticut, July 31, 2011
	Angel McCoughtry	Atlanta at Connecticut, June 23, 2013
11,	5 5 5	le at Phoenix, May 25, 2006
±±,		otte at Minnesota, July 27, 2006
		ngton at Houston, June 22, 2007
	Iziane Castro Marques	Atlanta vs. Los Angeles, May 25, 2008
	Diana Taurasi Phoen	ix at Los Angeles, June 6, 2008
	Lauren Jackson Seatt	le vs. Minnesota, July 5, 2008
	Taj McWilliams-Frankli	
		ntonio vs. Connecticut, July 17, 2009
	Iziane Castro Marques	Atlanta vs. Tulsa, June 23, 2010
		le at Minnesota, July 17, 2010
		cticut vs. Atlanta, August 21, 2011
	-	ntonio vs. Indiana, September 7, 2012
10,	Angel McCoughtry By many	Atlanta vs. Chicago, August 24, 2013
±0,	by many	

FIELD GOAL Cont.

THREE-POINT FIELD-GOAL PERCENTAGE -Most seasons leading league	
Seasons Player Team/Year	
2, Eva Nemcova Cleveland, 1997-98	
Jennifer Azzi Detroit, 1999; Utah, 2001	
1, By many	
Highest three-point field goal percentage, career (Minimum 100 three-point field goals)	
Percentage Player Team/Year	
.458, Jennifer Azzi Detroit, 1999; Utah, 2000-03 (158/345)	
.430, Laurie Koehn Washington, 2005-08; Atlanta, 2012 (105/244)	
.418, Sidney Spencer Los Angeles, 2007-08; New York, 2009-11; Phoenix, 2011 (122/292)	
Highest three-point field goal percentage, season (qualifiers)	
Percentage Player Team/Year	
.531, Temeka Johnson Tulsa, 2012 (34/64)	
.517, Jennifer Azzi Detroit, 1999 (30/58)	
.514, Jennifer Azzi Utah, 2001 (38/74)	
Most three-point field goals, none missed, game	
Field goalsPlayer Game	
6, Tamika Catchings Indiana at Orlando, July 3, 2002 (ot)	
Maya Moore Minnesota at Phoenix, August 9, 2011	
Kristi Toliver Los Angeles vs. Minnesota, July 5, 2012	
5, By many	
Most three-point field goal attempts, none made, game	
Attempts Player Game	
9, Maya Moore Minnesota vs. Phoenix, July 13, 2011	
8, Tina Thompson Houston at Utah, June 30, 1998 (2 ot)	
Crystal Robinson New York vs. Detroit, June 21, 2000	
Crystal Robinson New York vs. Cleveland, August 4, 2001	
Betty Lennox Seattle at Los Angeles, June 1, 2004	
Crystal Robinson New York vs. Detroit, May 22, 2005	
Tina Thompson Houston at Detroit, June 17, 2006 Stacey Dales Chicago at Phoenix, June 7, 2007	
Candice Wiggins Minnesota at Phoenix, September 3, 2008	
Cathrine Kraayeveld New York vs. Connecticut, June 7, 2009	
7, By many	
THREE-POINT FIELD GOALS-Most seasons leading league	
Seasons Player Team/Year	
6, Diana Taurasi Phoenix, 2006-11	
3, Katie Smith Minnesota, 2000-01, 2003	

2, Cynthia Cooper Houston, 1997-98

FIELD GOAL Cont.

#### Most three-point field goals, career

Field goal	s Player	Team/Year
906,	Katie Smith	Minnesota, 1999-2005; Detroit, 2005-09; Washington, 2010; Seattle, 2011-12; New
York, 2013		
782,	Becky Hammon	New York, 1999-2006; San Antonio, 2007-13
749,	Diana Taurasi	Phoenix, 2004-13

#### Most three-point field goals, season

Field	goalsPlayer	Team/Year
121,	Diana Taurasi	Phoenix, 2006
95,	Diana Taurasi	Phoenix, 2007
89,	Diana Taurasi	Phoenix, 2008

#### Most three-point field goals, game

Field goal	s Player	Game
8,	Diana Taurasi	Phoenix at Houston, August 10, 2006 (3 ot)
	Diana Taurasi	Phoenix at Tulsa, May 25, 2010
	Riquna Williams	Tulsa at San Antonio, September 8, 2013
7,	By many	

#### Most consecutive three-point field goals made

Field goalsPlayer		Month/Year			
10,	Alex Bentley	Atlanta,	June	14-28,	2013
9,	Diana Taurasi	Phoenix,	June	13-16,	2006
8,	Many tied				

## Most consecutive games, three-point field goals made Games Player Month/Year

	James	Player	Month/Year
!	55,	Diana Taurasi	Phoenix, July 22, 2007-June 25, 2009
4	40,	Diana Taurasi	Phoenix, June 30, 2006-July 17, 2007
1	35	Shameka Christon	New York, August 29, 2008-September 4, 2009

## Most three-point field goals made, one half

Field goalsPlayer		Game
6,	Sue Bird	Seattle at Detroit, August 8, 2006
	Diana Taurasi	Phoenix at Tulsa, May 25, 2010
	Diana Taurasi	Phoenix at Seattle, September 9, 2011
	Candice Wiggins	Tulsa vs. New York, September 1, 2013
	Riquna Williams	Tulsa at San Antonio, September 8, 2013
5,	By many	

#### Most three-point field goals made, one quarter

Field goalsPlayer		Game
5,	Diana Taurasi	Phoenix at Tulsa, May 25, 2010
	Maya Moore	Minnesota vs. Indiana, September 17, 2012
	Riquna Williams	Tulsa at San Antonio, September 8, 2013
4,	By many	

FIELD GOAL Cont.

## THREE-POINT FIELD GOAL ATTEMPTS-Most seasons leading league

Seasons	Player	Year
8,	Diana Taurasi	Phoenix, 2004-08, 2010-11, 2013
2,	Katie Smith	Minnesota, 2000-01
1,	By many	

#### Most three-point field goal attempts, career

Attempts	Player Team,	Year
2,466,	Katie Smith	Minnesota, 1999-2005; Detroit, 2005-09; Washington, 2010; Seattle, 2011-
13		
2,073,	Becky Hammon	New York, 1999-2006; San Antonio, 2007-13
2,033,	Diana Taurasi	Phoenix, 2004-13

#### Most three-point field goal attempts, season

Attempts	Player	Team/Year
305,	Diana Taurasi	Phoenix, 2006
259,	Diana Taurasi	Phoenix, 2007
247,	Diana Taurasi	Phoenix, 2008

#### Most three-point field goal attempts, game Attempts Player Game

	point intera gour	accompto, game
Attempts	Player	Game
16,	Diana Taurasi	Phoenix at Houston, August 10, 2006 (3 ot)
15,		lifield Sacramento at Cleveland, July 10, 1997
	Diana Taurasi	Phoenix vs. Washington, July 2, 2006
	Diana Taurasi	Phoenix vs. Sacramento, August 13, 2006
	Diana Taurasi	Phoenix at Sacramento, August 17, 2007
	Shanna Crossley	San Antonio at Minnesota, August 19, 2007
14,	Ruthie Bolton-Ho	lifield Sacramento vs. Utah, July 2, 1997 (ot)
	Crystal Robinson	New York at Los Angeles, July 24, 1999 (ot)
	Betty Lennox	Atlanta at New York, September 5, 2008
	Sue Bird	Seattle vs. Los Angeles, July 22, 2009 (3 ot)
	Becky Hammon	San Antonio at Minnesota, August 15, 2010
	Diana Taurasi	Phoenix vs. Minnesota, July 21, 2013
	Riquna Williams	Tulsa at San Antonio, September 8, 2013

Most three-point field goal attempts, one half		
Attempts	Player	Game
12,	Shanna Crossley	San Antonio at Minnesota, August 19, 2007
11,	Belinda Snell	Phoenix vs. Houston, June 24, 2007
10,	Cynthia Cooper	Houston vs. Cleveland, July 29, 1997
	Diana Taurasi	Phoenix at San Antonio, August 2, 2007
	Renee Montgomery	Connecticut vs. Los Angeles, July 24, 2010

FIELD GOAL Cont.

#### Most three-point field goal attempts, one quarter

Attempts	Player	Game
9,	Amber Jacobs	Minnesota vs. Phoenix, July 3, 2007
8,	Shanna Crossley	San Antonio vs. Phoenix, August 2, 2007
	Shekinna Strickl	en Seattle at Washington, July 6, 2013
7,	Shanna Crossley	San Antonio vs. Connecticut, May 23, 2007
	Stephanie Raymon	d Chicago vs. Washington, June 23, 2007
	Shanna Crossley	San Antonio at Minnesota, August 19, 2007
	Jia Perkins	Chicago at Detroit, July 16, 2008
	Becky Hammon	San Antonio vs. Connecticut, July 17, 2009
	Sue Bird	Seattle vs. Minnesota, June 9, 2011
	Danielle Adams	San Antonio at New York, July 1, 2011
	Riquna Williams	Tulsa at San Antonio, September 8, 2013

Free Throw

#### FREE THROW PERCENTAGE-Most seasons leading league

Seasons	Player	Team/Year
5,	Becky Hammon	New York, 2003, 2005-06; San Antonio, 2008, 2010
2,	Nicole Powell	Sacramento, 2007, 2009
1,	By many	

#### Highest free-throw percentage, career (Minimum 200 free throws)

.897,	Eva Nemcova	Cleveland, 1997-2002 (227/253)
.894,	Becky Hammon	New York, 1999-2006; San Antonio, 2007-13 (1,147/1,283)
.884,	Nicole Powell	Charlotte, 2004; Sacramento, 2005-09; New York, 2010-12; Tulsa, 2013
(433/490)		

#### Highest free-throw percentage, season (qualifiers) Percentage Player Team/Year

Percentage	Player I	eam/Year
.984,	Eva Nemcova	Cleveland, 1999 (62/63)
.979,	Nicole Powell	Sacramento, 2009 (94/96)
.964,	Nicole Powell	Sacramento, 2007 (80/83)

#### Most free throws made, none missed, game

Free Throw	s Player	Game
17,	Angel McCoughtry	Atlanta vs. Chicago, June 2, 2012 (ot)
14,	Lisa Leslie	Los Angeles vs. Minnesota, July 15, 2000
	Tamika Catchings	Indiana at Washington, July 21, 2009
	Diana Taurasi	Phoenix at Minnesota, July 24, 2010 (2 ot)
	Kristi Toliver	Los Angeles vs. Tulsa, June 20, 2012
13,	By Many	

Free Throw

Most free Attempts 8, 7, 6,	throw attempts, n Player Cheryl Ford Nakia Sanford Wendy Palmer Tangela Smith Swin Cash Tari Phillips Cheryl Ford Nakia Sanford	one made, game Game Detroit at Charlotte, August 6, 2005 (2 ot) Washington vs. Atlanta, June 20, 2008 Utah at Los Angeles, June 28, 1999 Sacramento vs. Utah, August 14, 1999 Detroit at San Antonio, June 7, 2003 New York vs. Seattle, June 15, 2004 Detroit at Seattle, September 8, 2004 Washington vs. Detroit, September 6, 2008
FREE THROW Seasons 3, 2,	<b>IS MADE-Most seaso</b> <b>Player</b> Cynthia Cooper Swin Cash Diana Taurasi Angel McCoughtry By many	Team/Year Houston, 1997-99 Detroit, 2002, 2004 Phoenix, 2008, 2010
	throws made, care	Team/Year           s         Indiana, 2002-13           n         Houston, 1997-2008; Los Angeles, 2009-11; Seattle, 2012-13
Free throw 246, 223, 215,	Katie Smith Angel McCoughtry Diana Taurasi cutive free throw	Team/Year Minnesota, 2001 Atlanta, 2011 Phoenix, 2008
Most free Free throw 22, 19, 18,	<b>throws made, game</b> ws <b>Player</b> Cynthia Cooper Tina Charles Katie Smith	<b>Game</b> Houston vs. Sacramento, July 3, 1998 Connecticut vs. Phoenix, June 29, 201 Minnesota at Los Angeles, July 8, 2001 (ot)

#### Free Throw

#### Most free throws made, one half

Free throw	sPlayer	Game	
15,	Diana Taurasi	Phoenix vs.	Houston, September 7, 2008
14,	Tina Thompson	Houston vs.	Sacramento, June 11, 2007
13,	By many		

#### Most free throws made, one quarter

Free	throws P1	laver	Game

12, Penny Taylor Phoenix vs. San Antonio, August 20, 2011
11, Shavonte Zellous Detroit at Atlanta, June 26, 2009
Cappie Pondexter New York at Chicago, June 17, 2011
Sylvia Fowles Chicago at Seattle, September 11, 2011
10, Tina Thompson Houston vs. Sacramento, June 11, 2007
, Nakia Sanford Washington at Houston, June 22, 2007
DeWanna Bonner Phoenix at Washington, June 27, 2013

#### FREE THROW ATTEMPTS-Most seasons leading league Seasons Player Team/Year

Seasons	Flayer	really rear
3,	Angel McCoughtry	Atlanta, 2010-11, 2013
2,	Cynthia Cooper	Houston, 1997-98
	Swin Cash,	Detroit, 2002, 2004
1,	By many	

#### Most free throw attempts, career

Attempts	Player Te	eam/Year
2,125,	Lisa Leslie	Los Angeles, 1997-2006, 2008-09
2,038,	Tamika Catchings	Indiana, 2002-13
1,779,	Tina Thompson	Houston, 1997-2008; Los Angeles, 2009-11; Seattle, 2012-13

#### Most free throw attempts, season

Attempts	Player	Team/Year	
287,	Angel McCoug	htry, Atlanta,	2011
275,	Katie Smith	Minnesota, 2001	
247,	Diana Tauras	i Phoenix, 2008	

#### Most free throw attempts, game

Attempts	Player	Game
24,	Cynthia Cooper	Houston vs. Sacramento, July 3, 1998
	Tina Charles	Connecticut vs. Phoenix, June 29, 2013
21,	Swin Cash	Detroit vs. Miami, June 28, 2002 (ot)
19,	Yolanda Griffith	Sacramento vs. Phoenix, June 12, 1999
	Katie Smith	Minnesota at Los Angeles, July 8, 2001 (ot)

#### Free Throw

# Most free<br/>Attemptsthrow attempts, game cont.19Lisa Leslie<br/>Plenette Pierson<br/>Shavonte Zellous<br/>Angel McCoughtry<br/>Tamika CatchingsLos Angeles vs. Utah, August 4, 2002<br/>Phoenix vs. Los Angeles, August 8, 2003<br/>Detroit at Washington, August 27, 2005<br/>Detroit at Atlanta, June 26, 2009<br/>Angust 26, 2011<br/>Indiana vs. New York, August 13, 2011

#### Most free throw attempts, one half

Attempts	Player	Game
16,	Lisa Leslie	Los Angeles at New York, June 25, 2000
	Kayte Christense	n Phoenix vs. San Antonio, August 22, 2003
	Iziane Castro Ma	rques Atlanta vs. Los Angeles, June 27, 2010
15,	Diana Taurasi	Phoenix vs. Houston, September 7, 2008
14,	By many	

#### Most free throw attempts, one quarter

Attempts	Player Ga	me
13,	Shavonte Zellous	Detroit at Atlanta, June 26, 2009
12,	Iziane Castro Marque	es Atlanta vs. Los Angeles, June 27, 2010
	Cappie Pondexter	New York at Chicago, June 17, 2011
	Penny Toler Pho	oenix vs. San Antonio, August 20, 2011
11,	Shavonte Zellous	Detroit at Washington, August 11, 2009
	Sylvia Fowles Chi	cago at Seattle, September 11, 2011

#### Rebounds

Most seaso	ns leading league	
Seasons	Player	Team/Year
3,	Lisa Leslie	Los Angeles, 1997-98, 2004
	Tina Charles	Connecticut, 2010-12
2,	Yolanda Griffith	Sacramento, 1999, 2001
	Chamique Holdscl	aw Washington, 2002-03
	Cheryl Ford	Detroit, 2005-06
	Candace Parker	Los Angeles, 2008-09
1,	By many	

#### Most rebounds, career

Rebounds	Player	am/Year	
3,307,	Lisa Leslie	Los Angeles, 1997-2006, 2008-09	
3,070,	Tina Thompson	Houston, 1997-2008; Los Angeles, 2009-11; Seattle, 2012-13	
3,013,	Taj McWilliams-Fr	klin Orlando, 1999-2002; Connecticut, 2003-06; Los Angeles, 2007; W	lash-
ington, 2	008; Detroit, 2008-	; New York, 2010; Minnesota, 2011-12	

#### Rebounds

#### Highest average, rebounds per game, career (Minimum 100 games)

 Average
 Player
 Team/Year

 10.8,
 Tina Charles
 Connecticut, 2010-13 (1,410/130)

 9.8,
 Sylvia Fowles
 Chicago, 2008-13 (1,629/166)

 9.7,
 Cheryl Ford
 Detroit, 2003-09 (1,907/196)

Most	rebou	nds,	season	
Rebou	unds	Play	yer	

Rebounds	Player	Team/Year
398,	Tina Charles	Connecticut, 2010
374,	Tina Charles	Connecticut, 2011
369,	Sylvia Fowles	Chicago, 2013

#### Highest average, rebounds per game, season (qualifiers)

Average	Player Team/	Year
11.7,	Tina Charles	Connecticut, 2010 (398/34)
11.60-	Chamique Holdsclaw	Washington, 2002 (232/20)
11.59-	Natalie Williams	Utah, 2000 (336/29)

Most	rebou	nds,	game
Rebou	unds	Play	ver

Game

24,	Chamique Holdscl	aw Washington at Charlotte, May 23, 2003
23,	Michelle Snow	Houston at Minnesota, August 4, 2006 (ot)
	Tina Charles	Connecticut vs. Phoenix, June 25, 2010
	Tina Charles	Connecticut vs. Los Angeles, June 28, 2011
22,	Cheryl Ford	Detroit at San Antonio, May 22, 2004
	Tina Charles	Connecticut at Atlanta, June 17, 2012
	Sylvia Fowles	Chicago vs. Connecticut, May 31, 2013

#### Most games, 10+ rebounds, career

Games	Player	Team/Year
162,	Lisa Leslie	Los Angeles, 1997-2006, 2008-09
99,	Cheryl Ford	Detroit, 2003-09
93,	Tamika Catchings	indiana, 2002-13

Most consecutive games, 10+ rebounds

Games	Player	Team/Year
12,	Candace Parker	Los Angeles, August 30, 2009-June 4, 2010
10,	Sylvia Fowles	Chicago, September 10, 2011-June 13, 2012
9,	Cheryl Ford	Detroit, August 13, 2003-June 6, 2004
	Tina Charles	Connecticut, July 14-August 11, 2013

#### Rebounds

Most rebounds, one half			
Rebounds	Player	Game	
16,	Janell Burse,	Seattle vs. Phoenix, May 23, 2007	
	Tina Charles,	Connecticut vs. Los Angeles, June 28, 2011	
14,	Lisa Leslie,	Los Angeles vs. New York, June 19, 1998	
	Latasha Byears,	Los Angeles vs. Houston, August 11, 2001	
	Michelle Snow,	Houston at Minnesota, August 4, 2006	
	Sancho Lyttle,	Houston vs. Minnesota, July 17, 2008	
	Tina Charles,	Connecticut at New York, June 27, 2010	
	Nneka Ogwumike,	Los Angeles at Indiana, July 12, 2012	
	Sylvia Fowles,	Chicago vs. Connecticut, August 18, 2013	
13,	By Many		

#### Most rebounds, one quarter

Rebounds	Player	Game
11,	Erika DeSouza,	Atlanta vs. Detroit, May 23, 2008
10,	Janell Burse,	Seattle vs. Phoenix, May 23, 2007
	Tiffany Jackson,	Tulsa vs. Chicago, July 28, 2011
	Sylvia Fowles,	Chicago vs. Connecticut, May 31, 2013
9,	By many	

#### OFFENSIVE REBOUNDS - Most seasons leading league

Seasons	Player	Team/Year
4,	Yolanda Griffith	, Sacramento, 1999-01, 2004
3,	Tina Charles,	Connecticut, 2010-12
2,	Latasha Byears,	Sacramento, 1997-98
	Natalie Williams	, Utah, 2002; Indiana, 2003
	Cheryl Ford,	Detroit, 2005-06

## Most offensive rebounds, career

Rebounds	Player Team	n/Year
1,062,	Taj McWilliams-Franklin,	Orlando, 1999-2002; Connecticut, 2003-06; Los Angeles, 2007;
Washington	, 2008; Detroit, 2008-09; New	York, 2010; Minnesota, 2011-12
1,049,	Yolanda Griffith,	Sacramento, 1999-2007; Seattle, 2008; Indiana, 2009
891,	Rebekkah Brunson,	Sacramento, 2004-09; Minnesota, 2010-13

#### Highest average, offensive rebounds per game, career (Minimum 100 games)

Average	Player	Team/Year
3.7,	Tina Charles,	Connecticut, 2010-13 (476/130)
3.4,	Yolanda Griffith	, Sacramento, 1999-2007; Seattle, 2008; Indiana, 2009 (1,049/311)
3.3,	Natalie Williams	, Utah, 1999-2002; Indiana, 2003-05 (733/221)

#### Most offensive rebounds, season

Rebounds	Player	Team/Ye	ear	
162,	Yolanda	Griffith,	Sacramento,	2001
148,	Yolanda	Griffith,	Sacramento,	2000
141,	Yolanda	Griffith,	Sacramento,	1999

#### Rebounds

#### Most offensive rebounds, game Rehounds **Player** Game 12. Cheryl Ford, Detroit at San Antonio, May 22, 2004 Sancho Lyttle, Atlanta vs. Seattle, August 10, 2010 Nneka Ogwumike, Los Angeles at Indiana, July 12, 2012 Glory Johnson, Tulsa vs. Phoenix, June 16, 2013 (ot) 11, Yolanda Griffith, Sacramento vs. Los Angeles, June 26, 1999 Yolanda Griffith, Sacramento vs. Houston, August 6, 2000 10, By many Most offensive rebounds, one half Rebounds **Player** Game 10, Sancho Lyttle, Atlanta vs. Seattle, August 10, 2010 9, Chasity Melvin, Chicago vs. Phoenix, June 26, 2008 Nneka Ogwumike, Los Angeles at Indiana, July 12, 2012 8, Tausha Mills, Washington at Sacramento, July 8, 2000 Tamika Williams, Minnesota at Phoenix, June 23, 2002 Cheryl Ford, Detroit at San Antonio, May 22, 2004 Tina Charles, Connecticut vs. Los Angeles, June 13, 2012 Glory Johnson, Tulsa vs. Phoenix, June 16, 2013 Most offensive rebounds, one quarter Rebounds Player Game Glory Johnson, Tulsa vs. Phoenix, June 16, 2013 7, Deanna Jackson, Chicago at Indiana, June 21, 2006 6, Taj McWilliams-Franklin, Connecticut at Indiana, August 9, 2006 Sophia Young, San Antonio vs. Houston, July 27, 2007 Erika DeSouza, Atlanta vs. Detroit, May 23, 2008 Sancho Lyttle, Atlanta vs. Seattle, August 10, 2010 Tiffany Jackson, Tulsa vs. Chicago, July 28, 2011 Rebekha Brunson, Minnesota vs. Atlanta, September 7, 2012 5, By many

#### DEFENSIVE REBOUNDS - Most seasons leading league

Seasons	Player	leam/year
5,	Lisa Leslie,	Los Angeles, 1997, 2000, 2002, 2004, 2006
2,	Lauren Jackson,	Seattle, 2005, 2007
	Tina Charles,	Connecticut, 2010-11
	Candace Parker,	Los Angeles, 2008, 2012
1,	By many	

#### Most defensive rebounds, career

Kebounds	Player	leam/Year
2,425,	Lisa Leslie,	Los Angeles, 1997-2006, 2008-09
2,185,	Tina Thompson,	Houston, 1997-2008; Los Angeles, 2009-11; Seattle, 2012-13
2,033,	Tamika Catchings,	Indiana, 2002-13

#### Rebounds

Highest average, defensive rebounds per game, career (Minimum 100 games)AveragePlayerTeam/Year7.3,Candace Parker,Los Angeles, 2008-13 (1,082/149)7.2,Tina Charles,Connecticut, 2010-13 (934/130)7.0,Sylvia Fowles,Chicago, 2008-13 (1,164/166)

#### Most defensive rebounds, season

Rebounds	Player	Team/Year
276,	Lisa Leslie,	Los Angeles, 2004
269,	Tina Charles,	Connecticut, 2010
264,	Sylvia Fowles,	Chicago, 2010

#### Most defensive rebounds, game

Rebounds	Player	Game
18,	Cindy Brown,	Detroit at Utah, August 10, 1998
17,	Chamique Holdscl	aw, Washington at Charlotte, May 23, 2003
	Cheryl Ford,	Detroit at Connecticut, June 22, 2003 (ot)
	Elena Baranova,	New York at Connecticut, August 20, 2005
	Tina Charles,	Connecticut at Atlanta, July 7, 2010 (ot)
	Sylvia Fowles,	Chicago at New York, July 11, 2010
	Candace Parker,	Los Angeles at San Antonio, June 1, 2013
16,	By many	

#### Most defensive rebounds, one half

Rebounds	Player	Game
12,	Sylvia Fowles,	Chicago vs. Indiana, July 6, 2010
11,	Tari Phillips,	New York at Houston, July 26, 2003
	Janell Burse,	Seattle vs. Phoenix, May 23, 2007
	Tina Charles,	Connecticut vs. Los Angeles, June 28, 2011
10,	By many	

#### Most defensive rebounds, one quarter

Rebounds	Player	Game
9,	Lisa Leslie,	Los Angeles at Charlotte, May 23, 2006
	Sylvia Fowles,	Chicago vs. Indiana, July 6, 2010
8,	Tina Charles,	Connecticut at Atlanta, July 7, 2010
	Jayne Appel,	San Antonio vs. Phoenix, June 1, 2012
	Erika de Souza,	Atlanta at New York, September 6, 2013
7,	By many	

Nikki Teasley, Los Angeles, 2004; Washington, 2006
 Sue Bird, Seattle, 2005, 2009

#### Most assists, career

- 2,599, Ticha Penicheiro, Sacramento, 1998-2009; Los Angeles, 2010-11; Chicago, 2012 1,935, Sue Bird, Seattle, 2002-12
- 1,722, Lindsay Whalen, Connecticut, 2004-09; Minnesota, 2010-13

#### Highest average, assists per game, career (Minimum 100 games)

- 5.7 Ticha Penicheiro, Sacramento, 1998-2009; Los Angeles, 2010-11; Chicago 2012 (2,599/454) 5.5 Sue Bird, Seattle, 2002-12 (1,935/353)
- 5.3 Teresa Weatherspoon, New York, 1997-2003; Los Angeles, 2004 (1,338/254)

#### Most assists, season

- 236 Ticha Penicheiro, Sacramento, 2000229 Ticha Penicheiro, Sacramento, 2003
- 226 Ticha Penicheiro, Sacramento, 1999

#### Highest average, assists per game, season (qualifiers)

- 8.0 Ticha Penicheiro, Sacramento, 2002 (192/24)
- 7.9 Ticha Penicheiro, Sacramento, 2000 (236/30)
- 7.5 Ticha Penicheiro, Sacramento, 2001 (172/23)

#### Most assists, game

- 16 Ticha Penicheiro, Sacramento at Cleveland, July 29, 1998 Ticha Penicheiro, Sacramento vs. Los Angeles, August 3, 2002
- 15 Ticha Penicheiro, Sacramento at Cleveland, July 15, 2003 Cappie Pondexter, Phoenix vs. Sacramento, July 15, 2009 Ticha Penicheiro, Los Angeles vs. Chicago, August 4, 2010
- 14 By many

#### Most games, 10+ assists, career

- Ticha Penicheiro, Sacramento, 1998-2009; Los Angeles, 2010-11; Chicago, 2012
- 29 Sue Bird, Seattle, 2002-12
- 18 Teresa Weatherspoon, New York, 1997-2003; Los Angeles, 2004

#### Most assists, one half

- 11 Ticha Penicheiro, Sacramento at Cleveland, July 29, 1998 Ticha Penicheiro, Sacramento at Utah, June 26, 2000 Ticha Penicheiro, Sacramento vs. Los Angeles, August 3, 2002
- 10 Ticha Penicheiro, Sacramento at Charlotte, July 27, 1998 Michele Timms, Phoenix at Sacramento, June 12, 1999 Dawn Staley, Charlotte vs. Washington, July 26, 2000 Ticha Penicheiro, Los Angeles at Phoenix, June 4, 2010

Ivory Latta, Tulsa vs. Los Angeles, August 30, 2012

#### Most assists, one quarter

8 Lindsay Whalen, Minnesota vs. Connecticut, August 3, 2010 7 Shannon Johnson, San Antonio at Los Angeles, July 3, 2006 Nikki Teasley, Washington at San Antonio, July 21, 2006 Sue Bird, Seattle at Chicago, June 12, 2007 Loree Moore, New York at Washington, July 18, 2009 Ticha Penicheiro, Sacramento at Los Angeles, August 14, 2009 Ticha Penicheiro, Sacramento at Atlanta, August 25, 2009 Temeka Johnson, Phoenix at Atlanta, June 29, 2010 Lindsey Harding, Atlanta at Connecticut, August 21, 2011 Ivory Latta, Tulsa vs. Los Angeles, August 30, 2012 Angel McCoughtry, Atlanta vs. New York, June 7, 2013 6 By many

PERSONAL FOULS

## Most seasons leading league4Lisa Leslie, Los Angeles, 1999-01, 2004

- 2 Nakia Sanford, Washington, 2007-08
- Diana Taurasi, Phoenix, 2011, 2013

1 By many

Most personal fouls, career 1,503 DeLisha Milton-Jones, Los Angeles, 1999-2004; Washington, 2005-07; Los Angeles, 2008-12; San Antonio, 2013; New York, 2013 1,397 Lisa Leslie, Los Angeles, 1997-2006, 2008-09 Tangela Smith, Sacramento, 1998-2004; Charlotte, 2005-06; Phoenix, 2007-10; Indiana, 2011; San Antonio, 2012 1,271 Tina Thompson, Houston, 1997-2008; Los Angeles, 2009-11; Seattle, 2012-13

#### Most personal fouls, season

- 143 Cheryl Ford, Detroit, 2005
- 141 Nakia Sanford, Washington, 2007
- 139 Janell Burse, Seattle, 2005

#### Most personal fouls, game

6 By many

Most personal fouls, one half 6 By many

#### Most personal fouls, one quarter

5 By many

Most recent: Tianna Hawkins, Seattle vs. Tulsa, July 17, 2013

#### DISQUALIFICATIONS

#### Most seasons leading league

- 4 Lisa Leslie, Los Angeles, 2000, 2002, 2004, 2006
- 2 Latasha Byears, Sacramento, 1998; Los Angeles, 2001 Kamila Vodichkova, Seattle, 2003-04 Tangela Smith, Phoenix, 2010; Indiana, 2011
- 1 By many

#### Most disqualifications, career

Lisa Leslie, Los Angeles, 1997-2006, 2008-09
Tangela Smith, Sacramento, 1998-2004; Charlotte, 2005-06; Phoenix, 2007-10; Indiana, 2011; San Antonio, 2012
DeLisha Milton-Jones, Los Angeles, 1999-2004; Washington, 2005-07; Los Angeles, 2008-12; San Antonio, 2013; New York, 2013

tonio, 2013; New York, 2013

#### Highest percentage, games disqualified, career

#### (Minimum 100 games)

11.6 Lisa Leslie, Los Angeles, 1997-2006, 2008-09 (42/363) 9.5 Natalie Williams, Utah, 1999-2002; Indiana, 2003-05 (21/221) 7.9 Latasha Byears, Sacramento, 1997-00; Los Angeles, 2001-03; Washington, 2006; Houston, 2007-08 (20/252) Lowest percentage, games disqualified, career

(Minimum 100 games) 0.00, by many

#### Most consecutive games without disgualification, career

- 418 Becky Hammon, New York-San Antonio, June 10, 1999-July 6, 2013 (current)
- 410 Tully Bevilaqua, Portland-Seattle-Indiana-San Antonio, June 13, 2000-September 23, 2012
- 344 Tina Thompson, Houston-Los Angeles, August 12, 1997-September 13, 2009

#### Most disqualifications, season

- 7 Isabelle Fijalkowski, Cleveland, 1997 Lisa Leslie, Los Angeles, 2000 Lisa Leslie, Los Angeles, 2002
  6 Tonya Edwards, Minnesota, 1999 Janell Burse, Seattle, 2005 Cheryl Ford, Detroit, 2005 Kathrin Ress, Minnesota, 2007
- 5 By many

#### Fewest minutes, disqualified, game

- Sharon Manning, Miami at Detroit, July 26, 2000Rushia Brown, Cleveland vs. Utah, July 24, 1999
- 8 Asjha Jones, Washington at Portland, June 28, 2002 LaTonya Johnson, Utah vs. Los Angeles, August 9, 2002
  - Vanessa Hayden, Minnesota vs. Los Angeles, May 31, 2006

#### STEALS

#### Most seasons leading league

- 7 Tamika Catchings, Indiana, 2002, 2005-07, 2009-10, 2013
- 2 Teresa Weatherspoon, New York, 1997-98 Yolanda Griffith, Sacramento, 1999, 2004 Sheryl Swoopes, Houston, 2000, 2003
- 1 By many

#### Most steals, career

- 930 Tamika Catchings, Indiana, 2002-13
- 764 Ticha Penicheiro, Sacramento, 1998-2009; Los Angeles, 2010-11; Chicago, 2012
- 657 Sheryl Swoopes, Houston, 1997-2000, 2002-07; Seattle, 2008; Tulsa, 2011

#### Highest average, steals per game, career

#### (Minimum 100 games)

- 2.47 Tamika Catchings, Indiana, 2002-13 (930/377)
- 2.28 Angel McCoughtry, Atlanta, 2009-13 (361/158)
- 2.03 Sheryl Swoopes, Houston, 1997-2000, 2002-07; Seattle, 2008; Tulsa, 2011 (657/324)

#### Most steals, season

- 100 Teresa Weatherspoon, New York, 1998
- 99 Tamika Catchings, Indiana, 2009
- 94 Tamika Catchings, Indiana, 2002

Tamika Catchings, Indiana, 2006

#### Highest average, steals per game, season (qualifiers)

- 3.33 Teresa Weatherspoon, New York, 1998 (100/30)
- 3.14 Tamika Catchings, Indiana, 2007 (66/21)
- 3.04 Teresa Weatherspoon, New York, 1997 (85/28)

#### Most steals, game

- Ticha Penicheiro, Sacramento vs. San Antonio, July 10, 2003 10 9 Michelle Griffiths, Phoenix at Utah, July 27, 1998
- Tamika Catchings, Indiana vs. Minnesota, July 26, 2002 8 By Many

#### Most steals, one half

- Cynthia Cooper, Houston at Charlotte, August 11, 1997 7 Michelle Brogan, Phoenix at Utah, July 27, 1998 Tamika Catchings, Indiana vs. Houston, June 6, 2007 Edwige Lawson-Wade, San Antonio vs. Tulsa, June 11, 2010 6 By many

#### Most steals, one guarter

Tully Bevilaqua, Indiana vs. San Antonio, August 5, 2006 Tamika Catchings, Indiana vs. Houston, June 6, 2007 Loree Moore, New York at Los Angeles, June 29, 2007 Diana Taurasi, Phoenix at Detroit, July 8, 2007 Monique Currie, Washington at Minnesota, July 20, 2007 Tully Bevilaqua, Indiana vs. Washington, September 6, 2009 Edwige Lawson-Wade, San Antonio vs. Tulsa, June 11, 2010

Chamique Holdsclaw, San Antonio vs. Tulsa, July 16, 2010 Kerri Gardin, Washington at Atlanta, June 9, 2011 Tamika Catchings, Indiana vs. Washington, July 9, 2011

#### By many 4

#### **BLOCKED SHOTS**

#### Most seasons leading league

Margo Dydek, Utah, 1998-2002; San Antonio, 2003; Connecticut, 8 2006-07

- Lisa Leslie, Los Angeles, 2004, 2008 2 Sylvia Fowles, Chicago, 2010-11 Candace Parker, Los Angeles, 2009, 2012
- Elena Baranova, Utah, 1997 1 Maria Stepanova, Phoenix, 2005 Brittney Griner, Phoenix, 2013

#### Most blocked shots, career

877 Margo Dydek, Utah, 1998-2002; San Antonio, 2003-04; Connecticut, 2005-07; Los Angeles, 2008 822 Lisa Leslie, Los Angeles, 1997-2006, 2008-09

586 Lauren Jackson, Seattle, 2001-12

#### Highest average, blocked shots per game, career

(Minimum: 100 games) Margo Dydek, Utah, 1998-2002; San Antonio, 2003-04; Connecticut, 2005-07; Los Ange-2.72 les, 2008 (877/323) 2.26 Lisa Leslie, Los Angeles, 1997-2006, 2008-09 (822/363) 2.08 Candace Parker, Los Angeles, 2008-13 (310/149)

#### Most blocked shots, season

114 Margo Dydek, Utah, 1998 113 Margo Dydek, Utah, 2001 Margo Dydek, Utah, 2002 107

Highest average, blocked shots per game, season (qualifiers) 3.80 Margo Dydek, Utah, 1998 (114/30) 3.57 Margo Dydek, Utah, 2002 (107/30) 3.53 Margo Dydek, Utah, 2001 (113/32)

#### Most blocked shots, game

 Margo Dydek, Utah vs. Orlando, June 7, 2001 Lisa Leslie, Los Angeles vs. Detroit, September 9, 2004
 Margo Dydek, Utah vs. Cleveland, August 6, 1998 Margo Dydek, San Antonio vs. Minnesota, May 26, 2004 Margo Dydek, Connecticut vs. San Antonio, June 4, 2005 Candace Parker, Los Angeles vs. Tulsa, June 20, 2012

8 By many

#### Most blocked shots, one half

7 Lisa Leslie, Los Angeles vs. Detroit, September 9, 2004 Margo Dydek, Connecticut vs. San Antonio, June 4, 2005

6 By many

#### Most blocked shots, one quarter

- Alison Bales, Atlanta vs. Chicago, July 16, 2011
   Porsha Phillips, San Antonio vs. Atlanta, June 11, 2011
- Brittney Griner, Phoenix vs. Tulsa, August 11, 2013
- 4 By many

#### TURNOVERS

#### Most turnovers, career

1,217 Tina Thompson, Houston, 1997-2008; Los Angeles, 2009-11; Seattle, 2012-13

1,193 Lisa Leslie, Los Angeles, 1997-2006, 2008-09

1,171 Becky Hammon, New York, 1999-2006; San Antonio, 2007-13

#### Most turnovers, season

- 135 Ticha Penicheiro, Sacramento, 1999
- 134 Angel McCoughtry, Atlanta, 2013
- 126 Lisa Leslie, Los Angeles, 2006

#### Most turnovers, game

- 14 Kristi Toliver, Los Angeles vs. Tulsa, May 29, 2012
- 11 Michelle Edwards, Cleveland vs. Sacramento, August 2, 1997 Chamique Holdsclaw, Washington vs. Utah, July 8, 1999 Betty Lennox, Minnesota at Houston, August 9, 2000 Diana Taurasi, Phoenix vs. New York, July 3, 2010 Crystal Langhorne, Washington vs. Tulsa, June 26, 2011
- 10 Nikki McCray, Washington vs. New York, July 5, 1998 (ot) Becky Hammon, New York at Los Angeles, June 29, 2004 (ot) DeMya Walker, Sacramento at Phoenix, August 13, 2006 Tiffany Jackson, Tulsa at Atlanta, September 4, 2011

#### TRIBLE-DOUBLES

#### Triple-Doubles, Game

Sheryl Swoopes, Houston vs. Detroit, July 27, 1999 Margo Dydek, Utah vs. Orlando, June 7, 2001 Lisa Leslie, Los Angeles vs. Detroit, September 9, 2004

Deanna Nolan, Detroit vs. Connecticut, May 21, 2005

#### DOUBLE-DOUBLES

#### Most Double-Doubles, Career

157 Lisa Leslie, Los Angeles, 1997-2009

- 89 Tamika Catchings, Indiana, 2002-2013\
- 81 Yolanda Griffith, Sacramento, 1999-2007; Seattle, 2008; Indiana, 2009

Most Double-Doubles, Season

## CONTINUED WNBA INFO TEAM RECORDS - ALL TIME

#### TEAM OFFENSE

#### SCORING

#### Highest average, points per game, season

93.9	Phoenix,	2010	(3,192/34)
92.8	Phoenix,	2009	(3,156/34)
89.0	Phoenix,	2007	(3,025/34)
	Phoenix,	2011	(3,025/34)

### Lowest average, points per game, season

56.9 Seattle, 2000 (1,822/32)
57.2 Miami, 2000 (1,831/32)
60.0 Seattle, 2001 (1,921/32)

#### Most points, game

- 127 Phoenix at Minnesota, July 24, 2010 (2 ot)
- 124 Minnesota vs. Phoenix, July 24, 2010 (2 ot)
- 123 Phoenix at Tulsa, July 22, 2010

#### Fewest points, game

- 34 Washington at Cleveland, May 31, 2001
- 35 Miami vs. Cleveland, June 24, 2001
- 36 Seattle vs. Cleveland, June 14, 2001

Washington vs. Miami, August 8, 2001

#### Most points, both teams, game

251 Phoenix (127) at Minnesota (124), July 24, 2010 (2 ot) 221 Phoenix (111) at Houston (110), August 10, 2006 (3 ot) 220 Phoenix (111) vs. Connecticut (109), July 6, 2007 (2 ot) Regulation game: 217 Phoenix (112) at Minnesota (105), July 13, 2011

#### Fewest points, both teams, game

78 Washington (36) vs. Miami (42), August 8,
2001
83 Indiana (37) at Charlotte (46), June 26,
2004
86 Seattle (38) at Charlotte (48), July 7, 2001

#### Largest margin of victory, game

46 Seattle (111) vs. Tulsa (65), August 7, 2010 45 Houston (110) at Washington (65), August 17, 1998 43 New York (88) vs. Washington (45), August 13,

1998 Minnesota (114) vs. Los Angeles (71), May 31,

2006

#### Most points, first half

- 69 Phoenix vs. Minnesota, July 29, 2010
- 67 Phoenix at Tulsa, July 22, 2010
- 65 Atlanta at Phoenix, May 28, 2010

#### Fewest points, first half

- 8 Detroit at Houston, July 6, 2002
- 11 Minnesota vs. Houston, June 30, 2001
- 12 Miami vs. Cleveland, June 24, 2001 Charlotte at Cleveland, July 21, 2001

#### Most points, both teams, first half

119 Phoenix (69) vs. Minnesota (50), July 29, 2010

114 Minnesota (64) vs. Sacramento (50), August

- 28, 2009
- 111 Phoenix (58) at Tulsa (53), May 25, 2010 Atlanta (65) at Phoenix (46), May 28, 2010

#### Fewest points, both teams, first half

26 Detroit (8) at Houston (18), July 6, 2002 31 Miami (15) vs. Charlotte (16), August 14, 2001 33 Washington (16) vs. Los Angeles (17), August 14, 1999 Miami (12) vs. Cleveland (21), June 24, 2001 Minnesota (11) vs. Houston (22), June 30, 2001

#### Largest lead at halftime

34 Connecticut vs. New York, June 15, 2012 (led 61-27; won 97-55) 33 Seattle vs. Tulsa, August 7, 2010 (led 60-27; won 111-65) 32 Phoenix vs. Tulsa, July 10, 2011 (led 60-28; won 102-63)

Largest deficit at halftime overcome to win game 22 Washington at Los Angeles, July 17, 2011(trailed 47-25; won 89-85 in OT) 21 Minnesota vs. Atlanta, September 7, 2012 (trailed 31-52; won 97-93 in 2 OT) 19 Detroit at Indiana, June 9, 2004 (trailed 51-32; won 83-79) Detroit at Chicago, September 12, 2009

(trailed 41-22; won 80-69)

#### Most points, second half

- 72 Detroit vs. Phoenix, July 8, 2007
- 70 Minnesota at Phoenix, September 3, 2008
- 66 Detroit vs. Indiana, June 18, 2000

BY HALF

Fewest points, second half

- 9 Seattle vs. Cleveland, June 14, 2001
- 12 Indiana at Charlotte, May 28, 2004
- 14 Seattle at Phoenix, August 15, 2003

#### Most points, both teams, second half

- Minnesota (70) at Phoenix (63), September 3, 133 2008
- 123 Washington (65) at Phoenix (58), July 1, 2010
- Phoenix (60) vs. Washington (60), June 20, 2007 120

Phoenix (64) at Minnesota (56), July 13, 2011

#### Fewest points, both teams, second half

- 35 Washington (16) vs. Miami (19), August 8, 2001 Utah (17) vs. Houston (20), June 30, 1998 37 Miami (18) vs. Cleveland (19), July 7, 2000 Washington (15) at Seattle (22), July 3, 2001 Miami (18) at Cleveland (19), July 25, 2001
- 39 Charlotte (18) at Washington (21), July 29,
- 2001
- Charlotte (18) vs. New York (21), August 24, 2003

#### **BY QUARTER**

#### Most Points, First Quarter

- Seattle vs. Phoenix, August 4, 2007 40
- Phoenix vs. Tulsa, July 10, 2011 36
- Connecticut at Los Angeles, July 7, 2007 35 Connecticut at Phoenix, August 29, 2009 Phoenix at Tulsa, May 25, 2010 Atlanta vs. Connecticut, July 7, 2010 Phoenix vs. Minnesota, July 29, 2010 New York at Washington, June 8, 2012

San Antonio vs. Minnesota, July 1, 2012

#### Fewest Points, First Quarter

- Los Angeles at Connecticut, August 3, 2006 5 Los Angeles at Detroit, June 8, 2009 Seattle at Minnesota, September 5, 2009
- 6 By Many

#### Most Points, Both Teams, First Quarter

- 64 Phoenix (35) vs. Minnesota (29), July 29, 2010 63 Minnesota (33) vs. Sacramento (30), August 28,
- 2009

Connecticut (35) at Phoenix (28), August 29, 2009

61 San Antonio (31) at Phoenix (30), June 18, 2010 Atlanta (35) vs. Connecticut (26), July 7, 2010 Most Points, Third Quarter Los Angeles (31) vs. Phoenix (30), June 10,

2011

#### Fewest Points, Both Teams, First Quarter

17 Los Angeles (4) at Connecticut (13), August 3, 2006

Indiana (8) at Washington (9), July 21, 2013 19 Sacramento (9) at Seattle (10), July 18, 2006 20 Chicago (9) at New York (11), August 19, 2007

Indiana (7) at New York (13), June 26, 2009

#### Most Points, Second Quarter

- 39 Chicago at Phoenix, May 27, 2013 36 Phoenix at Tulsa, July 22, 2010 Minnesota vs. Connecticut, August 3, 2010 Minnesota vs. Phoenix, May 20, 2012
- 35 Minnesota vs. Chicago, June 6, 2009 Indiana vs. Tulsa, July 8, 2010 Los Angeles vs. Minnesota, July 2, 2013

#### Fewest Points, Second Quarter

- Seattle at Indiana, June 13, 2007 4 Tulsa vs. Washington, July 3, 2010 Tulsa at Phoenix, August 11, 2013
- San Antonio vs. Indiana, May 23, 2006 5 Detroit vs. Charlotte, June 25, 2006 Indiana at Los Angeles, July 7, 2006 Chicago at Detroit, August 10, 2006 San Antonio at Indiana, August 9, 2011
- 6 By many

#### Most Points, Both Teams, Second Quarter

Chicago (39) at Phoenix (23), May 27, 2013 62

61 Minnesota (36) vs. Connecticut (25), August 3, 2010

59 Minnesota (35) vs. Chicago (24), June 6, 2009 Minnesota (36) vs. Phoenix (23), May 20, 2012

#### Fewest Points, Both Teams, Second Quarter

Indiana (6) vs. Washington (9), July 31, 2007 15 Minnesota (7) vs. San Antonio (8), August 4, 2011

- 16 Sacramento (7) vs. New York (9), June 26,
- 2007 Los Angeles (8) vs. Seattle (8), July 10,
- 2007

17 San Antonio (5) vs. Indiana (12), May 23, 2006

- Charlotte (8) at Los Angeles (9), July 8, 2006
  - Indiana (8) vs. Houston (9), July 16, 2006 Minnesota (8) vs. San Antonio (9), August 19,

#### 2007

- Detroit vs. Phoenix, July 8, 2007 40
- 38 Phoenix vs. Atlanta, July 19, 2008 37 Minnesota vs. Seattle, August 7, 2007
  - Seattle vs. Phoenix, June 6, 2010 San Antonio at Phoenix, June 17, 2011

Phoenix vs. Los Angeles, July 5, 2011

#### Fewest Points, Third Quarter

- 4 Seattle at Atlanta, June 14, 2013 Connecticut at San Antonio, July 20, 2013
- 5 New York vs. Indiana, August 8, 2006 Sacramento vs. Los Angeles, June 14, 2008 New York vs. Minnesota, September 4, 2011
- 6 By Many

#### Most Points, Both Teams, Third Quarter

- 69 Phoenix (35) at San Antonio (34), May 31,
  2007
  66 Phoenix (38) vs. Atlanta (28), July 19, 2008
  64 Minnesota (33) at Phoenix (31), September 3,
- 2008

#### Fewest Points, Both Teams, Third Quarter

- 16 Minnesota (6) vs. Chicago (10), July 1, 2008 17 Connecticut (4) at San Antonio (13), July
- 20, 2013
- 20 Seattle (10) vs. Minnesota (10), August 14, 2007
- Indiana (8) vs. Washington (12), May 17, 2008 Washington (10) vs. New York (10), August 12, 2011
- New York (5) vs. Minnesota (15), September 4, 2011

#### Most Points, Fourth Quarter

- 39 Phoenix at Minnesota, July 13, 2011
- 38 New York at Los Angeles, July 1, 2008 Chicago vs. Connecticut, August 18, 2013
- Minnesota at Phoenix, September 3, 2008
   Phoenix at Chicago, August 18, 2009

Washington at New York, August 6, 2010

#### Fewest Points, Fourth Quarter

- 1 Chicago at New York, August 4, 2011
- 4 Washington vs. Sacramento, May 22, 2007 Indiana at Atlanta, May 16, 2010 Los Angeles at Seattle, August 20, 2013
- 5 Phoenix vs. San Antonio, August 19, 2012 New York at Los Angeles, August 25, 2012 Minnesota at Atlanta, August 20, 2013

#### Most Points, Both Teams, Fourth Quarter

- 71 Washington (36) at Connecticut (35), June 3, 2012
- 70 Minnesota (36) at Atlanta (34), June 3, 2008 Phoenix (36) vs. Washington (34), July 1, 2010
- 69 Minnesota (37) at Phoenix (32), September 3, 2008

Los Angeles (35) at Tulsa (34), August 2,

2013

Fewest Points, Both Teams, Fourth Quarter

- 17 Indiana (4) at Atlanta (13), May 16, 2010 Minnesota (6) at Washington (11), August 13, 2010
- Chicago (1) at New York (16), August 4, 2011
- 18 Chicago (6) vs. Indiana (12), August 7, 2007
- Connecticut (8) at Indiana (10), August 28, 2008
- Connecticut (9) vs. Seattle (9), August 13, 2009
- Los Angeles (4) at Seattle (14), August 20,
- 19 Many times

#### OVERTIME

2013

#### Most points, overtime period

- 21 New York vs. Los Angeles, June 3, 2006 San Antonio vs. Detroit, August 29, 2009 Chicago vs. Tulsa, June 8, 2012
- 20 Connecticut vs. Atlanta, June 27, 2008
- 19 Los Angeles vs. Minnesota, July 8, 2001 Washington vs. New York, August 23, 2005 Houston vs. Indiana, May 29, 2005

#### Fewest points, overtime period

- 0 Miami at Cleveland, July 25, 2001 Houston at Minnesota, June 30, 2004 Los Angeles vs. Washington, June 26, 2008 Minnesota vs. Los Angeles, July 27, 2008 Detroit at Utah, July 6, 1999 Connecticut at Indiana, July 30, 2009
- 2 By many

#### Most points, both teams, overtime period

- 35 Chicago (21) vs. Tulsa (14), June 8, 2012
- 33 Los Angeles (19) vs. Minnesota (14), July 8, 2001
- 32 New York (21) vs. Los Angeles (11), June 3,
- 2006
- New York (16) vs. Indiana (16), June 26, 2008

Connecticut (20) vs. Atlanta (12), June 27,

2008

#### Fewest points, both teams, overtime period

3 Los Angeles (0) vs. Washington (3), June 26, 2008

- 4, Seattle (2) vs. Washington (2), July 3, 2001 Miami (0) at Cleveland (4), July 25, 2001
- 7, Indiana (2) vs. Seattle (5), June 4, 2001 San Antonio (3) vs. Los Angeles (4), August
- 21, 2009

#### Largest margin of victory, overtime period

13, Washington (82) vs. New York (69), August 23, 2005

San Antonio (98) vs. Los Angeles (85), June 16, 2012

12, San Antonio (100) vs. Detroit (88), August

29, 2009

Minnesota (96) vs. San Antonio (84), August

- 28, 2012
- 11 Miami (74) at Charlotte (63), June 3, 2000 Detroit (82) vs. New York (71), September 14, 2004
- Phoenix (115) vs. Sacramento (104), June 13, 2009
- Seattle (98) vs. Los Angeles (87), July 22, 2009

Phoenix (101) at Seattle (90), August 4,

2009

### FIELD GOAL PERCENTAGE

### Highest field-goal percentage, season

- .475 Los Angeles, 2013 (1,078/2,271)
- .474 Minnesota, 2013 (1,109/2,341)
- .473 Phoenix, 2010 (1,151/2,432)

#### Lowest field-goal percentage, season

.365 Miami, 2000 (647/1,774) .371 Minnesota, 2001 (671/1,810)

.373 Phoenix, 1997 (660/1,768)

#### Highest field-goal percentage, game

.695 Minnesota at Tulsa, July 10, 2012 (41/59) .655 Los Angeles vs. Houston, June 15, 2005 (36/55)

.654 Houston at Washington, July 26, 2005 (34/52)

#### Lowest field-goal percentage, game

.182 Miami vs. Cleveland, June 24, 2001 (10/55) .188 Indiana at Charlotte, June 26, 2004 (9/48) .196 Washington vs. Miami, August 8, 2001 (10/51)

#### Highest field-goal percentage, both teams, game

.585 Minnesota (.695) at Tulsa (.484), July 10, 2012 (72/123) .576 Cleveland (.611) vs. Detroit (.547), June 16, 2000 (68/118) .573 Houston (.654) at Washington (.490), July 26, 2005 (59/103)

#### Lowest field-goal percentage, both teams, game

.245 Washington (.196) vs. Miami (.294), August 8, 2001 (25/102) .252 Minnesota (.200) vs. Houston (.300), July 23, 2001 (29/115) .266 Indiana (.188) at Charlotte (.348), June 26, 2004 (25/94)

#### Highest field-goal percentage, one quarter

1.000 Houston at Detroit, May 17, 2008 (7/7) (2) .929 Minnesota at Indiana, June 7, 2009 (13/14) .923 Chicago at Indiana, June 16, 2012 (12/13)

#### FIELD GOALS

#### Most field goals per game, season

- 33.9 Phoenix, 2010 (1,151/34)
- 33.2 Phoenix, 2009 (1,128/34)
- 32.6 Minnesota, 2013 (1,109/34)

#### Fewest field goals per game, season

- 20.2 Miami, 2000 (647/32)
- 20.8 Seattle, 2000 (667/32)
- 21.0 Minnesota, 2001 (671/32)
- Most field goals, game
- 47 Phoenix at Minnesota, July 24, 2010 (2 ot) Phoenix vs. Minnesota, July 29, 2010
- 46 Phoenix at Tulsa, July 22, 2010
- 45 Phoenix vs. Atlanta, July 19, 2008

Atlanta at Sacramento, September 4, 2009

#### Fewest field goals, game

- 9 Indiana at Charlotte, June 26, 2004
- 10 Miami vs. Seattle, July 10, 2000 Miami vs. Cleveland, June 24, 2001 Washington vs. Miami, August 8, 2001
- 11 Minnesota vs. Houston, July 23, 2001

#### Most field goals, both teams, game

89 Phoenix (47) at Minnesota (42), July 24, 2010
(2 ot)
82 Phoenix (47) vs. Minnesota (35), July 29,

2010

Atlanta (46) at Sacramento (35), September 4,

2009 Phoenix (41) vs. Seattle (40), July 14, 2010

(3 ot)

Minnesota (42) vs. Phoenix (39), July 13,

2011

#### Fewest field goals, both teams, game

23 Miami (10) vs. Seattle (13), July 10, 2000 25 Washington (10) vs. Miami (15), August 8, 2001

Indiana (9) at Charlotte (16), June 26, 2004 29 Minnesota (11) vs. Houston (18), July 23,

#### 2001

#### Most field goals, one half

30 Phoenix vs. Minnesota, July 29, 2010

- 27 Atlanta at Phoenix, May 28, 2010
- 26 Atlanta at Los Angeles, May 30, 2010

San Antonio at Indiana, July 5, 2012

#### Most field goals, one quarter

- 17 Chicago at Phoenix, May 27, 2013
- 16 Seattle vs. Phoenix, August 4, 2007 15 Phoenix vs. Atlanta, July 19, 2008 Atlanta at Phoenix, May 28, 2010 Phoenix vs. Minnesota, July 29, 2010 Atlanta at Connecticut, July 30, 2010 Chicago vs. Phoenix, August 10, 2010

Phoenix vs. Tulsa, July 10, 2011

#### FIELD GOAL ATTEMPTS

#### Most field-goal attempts per game, season

- 73.1 Phoenix, 2008 (2,485/34) 72.2 Phoenix, 2009 (2,454/34)
- 72.0 Atlanta, 2010 (2,449/34)

#### Fewest field-goal attempts per game, season

- 51.3 Charlotte, 2004 (1,744/34) 53.9 San Antonio, 2005 (1,833/34) 54.4 Seattle, 2000 (1,740/32)
  - New York, 2002 (1,740/32)

#### Most field-goal attempts, game

- 103 Phoenix vs. Atlanta, July 7, 2012 (2 ot) 100 Seattle at Phoenix, July 14, 2010 (3 ot)
- 98 Phoenix vs. Seattle, July 14, 2010 (3 ot) Regulation game:
- 97 Phoenix vs. Atlanta, July 19, 2008

#### Fewest field-goal attempts, game

- 36 Portland vs. Miami, August 1, 2000 Minnesota at Miami, May 28, 2002
- 39 Washington at Cleveland, June 3, 2000 New York vs. Miami, June 2, 2002
- 40 Minnesota vs. Portland, July 10, 2002

#### Most field-goal attempts, both teams, game

- 198 Seattle (100) at Phoenix (98), July 14, 2010 (3 ot)
- 192 Phoenix (103) vs. Atlanta (89), July 7, 2012 (2
- ot)
- 188 Houston (94) vs. Phoenix (94), August 10, 2006 (3 ot) Regulation Game
- 175 Phoenix (97) vs. Atlanta (78), July 19, 2008

## Fewest field-goal attempts, both teams, game

- 84 Miami (41) vs. Seattle (43), July 10, 2000
- 89 New York (39) at Miami (50), June 2, 2002
  90 Portland (36) vs. Miami (54), August 1, 2000
  Seattle (42) at Charlotte (48), July 7, 2001
  Charlotte (44) vs. Phoenix (46), May 26, 2005

Indiana (45) vs. Washington (45), August 18, 2005

#### Most field-goal attempts, one half

- 51 Phoenix vs. Atlanta, July 19, 2008
- 50 Atlanta at Connecticut, July 30, 2010
- 49 Sacramento at Los Angeles, August 22,

1997

#### Most field-goal attempts, one quarter

- 30 Atlanta at Phoenix, May 28, 2010 Seattle vs. Tulsa, August 7, 2010
- 29 Phoenix vs. Atlanta, July 19, 2008 Los Angeles at Phoenix, May 26, 2012
- 28 Washington vs. Phoenix, June 25, 2009 Phoenix vs. Atlanta, September 5, 2009

#### THREE-POINT FIELD-GOAL PERCENTAGE

#### Highest three-point field-goal percentage,

#### season

.409 New York, 2010 (233/570) . .4004 Charlotte, 2002 (211/527) .4000 Minnesota, 2012 (226/565)

Indiana, 2012 (270/675)

#### Lowest three-point field-goal percentage,

#### season

- .260 Sacramento, 1998 (72/277)
- .261 Atlanta, 2011 (74/284)
- .264 Washington, 1998 (114/432)

#### Most three-point field goals, none missed,

- game
- 9 New York at Phoenix, June 21, 2001
- 3 Cleveland vs. Sacramento, August 2,
- 1997

Houston vs. Seattle, June 28, 2005

Houston at Minnesota, July 8, 2007 Los Angeles vs. Minnesota, September

12, 2013

2 Utah vs. Charlotte, June 8, 2002

#### Most three-point field goal attempts, none

#### made, game

- 17 New York at Phoenix, July 7, 1997 Seattle vs. Tulsa, June 7, 2013 Atlanta at Tulsa, July 21, 2013
- 16 Washington at New York, August 13, 1998 Washington vs. Miami, August 8, 2001
- 15 Minnesota at San Antonio, May 26, 2004 Indiana vs. Detroit, July 15, 2005

#### THREE-POINT FIELD GOALS

#### Most three-point field goals per game, season

- 8.3 Phoenix, 2007 (283/34)
- 8.0 Tulsa, 2012 (271/34)

7.9 Indiana, 2012 (270/34)

Fewest three-point field goals per game, season

1.8 Detroit, 2004 (62/34) Houston, 2005 (62/34) 2.18 Atlanta, 2011 (74/34) 2.24 Detroit, 2005 (76/34)

#### Most three-point field goals, game

- Connecticut at Phoenix, July 6, 2007 (2 ot) 16 Minnesota vs. Sacramento, August 28, 2009 Phoenix at Tulsa, May 25, 2010
- 15 Washington vs. Los Angeles, May 26, 2005 Minnesota vs. Los Angeles, May 31, 2006 Chicago vs. Phoenix, July 27, 2007 Phoenix at Sacramento, August 17, 2007 Los Angeles at Connecticut, July 24, 2010 Phoenix vs. Minnesota, September 11, 2011 Indiana vs. Connecticut, June 21, 2012
- 14 Bv manv

#### Fewest three-point field goals, game

0 by many

#### Most three-point field goals, both teams, game

27 Seattle (14) vs. Tulsa (13), September 6, 2012

- Phoenix (14) vs. Minnesota (11), July 22, 2007 25
- San Antonio (13) vs. Minnesota (12), September 23, 2012
- New York (12) at Phoenix (12), July 9, 2006 (ot) 24 Phoenix (15) at Sacramento (9), August 17, 2007 Connecticut (16) at Phoenix (8), July 6, 2007 (2 ot)

Chicago (15) vs. Phoenix (9), July 27, 2007

New York (13) vs. San Antonio (11), July 8, 2012

#### Fewest three-point field goals, both teams, game

- Washington vs. Miami, August 8, 2001 0 Detroit vs. Houston, July 6, 2004
- Cleveland (0) vs. New York (1), July 14, 1997 1 Sacramento (0) vs. Phoenix (1), July 21, 1997 Utah (0) at Phoenix (1), May 30, 2001

Miami (0) vs. Detroit (1), June 12, 2001 (ot) Miami (0) vs. Cleveland (1), June 24, 2001 Utah (0) vs. Seattle (1), June 25, 2001 Cleveland (0) at Indiana (1), August 23, 2003 Charlotte (0) at Connecticut (1), August 18, 2005

- Los Angeles (0) vs. Sacramento (1), June 27, 2007
- 2 by many

#### Most three-point field goals, one half

- 11 Phoenix at Tulsa, May 25, 2010 Phoenix vs. Minnesota, September 11, 2011
- 10 Washington vs. Los Angeles, May 26, 2005 New York vs. Phoenix, July 9, 2006 Minnesota vs. Los Angeles, May 31, 2006 Connecticut at Phoenix, June 18, 2008 Connecticut vs. Sacramento, May 24, 2008 Connecticut at Los Angeles, August 30, 2009 Tulsa vs. Los Angeles, August 30, 2012

9 By many

- Most three-point field goals, one quarter
  9 Phoenix vs. Minnesota, September 11, 2011 Minnesota vs. Los Angeles, May 31, 2006 7 Phoenix vs. Houston, May 25, 2007 Minnesota vs. Detroit, August 16, 2007 Phoenix at Tulsa, May 25, 2010
  - New York at Tulsa, June 25, 2010 Tulsa at Seattle, September 6, 2012
- 6 By many

#### THREE-POINT FIELD GOAL ATTEMPTS

Most three-point field goal attempts per game, season

- 23.6 Phoenix, 2007 (802/34)
- 21.7 San Antonio, 2009 (739/34)
- 21.2 Phoenix, 2006 (722/34)

#### Fewest three-point field goal attempts per game,

#### season

- 6.0 Houston, 2005 (205/34)
- 6.1 Detroit, 2004 (209/34)
- Cleveland, 1997 (177/28) 6.3

#### Most three-point field goal attempts, game

- 36 New York vs. Los Angeles, June 3, 2006 (ot)
  - Phoenix at Detroit, July 8, 2007 Phoenix at Tulsa, May 25, 2010
- 35 Phoenix vs. Los Angeles, August 11, 2007 34 Phoenix vs. Minnesota, June 10, 2010
- Seattle at Minnesota, May 27, 2012

Tulsa vs. Phoenix, June 16, 2013

#### Fewest three-point field goal attempts, game

Los Angeles at New York, August 5, 1997 1 New York vs. Detroit, July 6, 1998 Sacramento at Washington, July 26, 1998 Utah at Detroit, August 7, 2001 San Antonio vs. Seattle, June 19, 2004

> Detroit at Charlotte, September 4, 2004 Charlotte vs. Phoenix, May 26, 2005

Houston vs. Phoenix, June 4, 2005 Los Angeles at Connecticut, August 6, 2013

2 By many

#### Most three-point field goal attempts, both

#### teams, game

Phoenix (36) at Detroit (22), July 8, 2007 58 57 Chicago (31) at Tulsa (26), August 24, 2012 (ot)

- Los Angeles (30) at San Antonio (27), June 16, 2012
- Tulsa (34) vs. Phoenix (23), June 16, 2013 (ot)

Connecticut (31) at Phoenix (25), July 6, 2007 56 (2 ot) Phoenix (28) vs. Seattle (28), July 14, 2010 (3 ot)

## Fewest three-point field goal attempts, both teams, game

7	Houston (2	) at	: Charlot	:te (5	i), Ju	ıly 17, 2	005
8	Miami (2)	vs.	Detroit	(6),	June	12, 2001	(ot)
9	Cleveland	(3)	vs. New	York	(6),	July 14,	1997

#### Most three-point field goal attempts, one half

- Washington vs. Utah, July 19, 1998 23
- New York vs. Los Angeles, June 3, 2006
- Connecticut at Phoenix, June 18, 2008 22

#### Most three-point field goal attempts, one quarter

- 16 New York vs. Los Angeles, June 3, 2006
- Tulsa at Seattle, September 6, 2012 15
- Phoenix vs. Houston, May 25, 2007 13

Phoenix vs. Los Angeles, August 11, 2007 Connecticut at Phoenix, June 18, 2008 Minnesota at Sacramento, September 13, 2009

San Antonio at New York, July 1, 2011

#### FREE THROW PERCENTAGE

#### Highest free-throw percentage, season

- .855 Phoenix, 2009 (643/752)
- .851 Phoenix, 2011 (662/778)
- .848 Phoenix, 2010 (638/752)

#### Lowest free-throw percentage, season

- .645 Washington, 1998 (400/620)
- .658 Detroit, 2005 (509/774)
- .660 Washington, 2008 (435/659)

#### Most free throws made, no misses, game

- Portland vs. Los Angeles, July 28, 2001 27, Los Angeles vs. Phoenix, July 24, 2003
- Los Angeles vs. Detroit, June 11, 2008 24, Atlanta at New York, July 19, 2009
- 23. Los Angeles vs. Tulsa, May 29, 2012

#### Lowest free-throw percentage, game

.000,	Washington	at Detroi	t, Augus	st 2!	5, 200	)3
(0/1)						
.167,	Phoenix vs.	Houston,	August	14,	2001	(1/6)

Minnesota at Portland, July 14, 2000 (1/5) .200,

#### Highest free-throw percentage, both teams, game

1.000, Cleveland (1.000) vs. Orlando (1.000), June 22, 1999 (15/15)

- Cleveland (1.000) vs. Washington (1.000), May 31, 2001 (11/11)
  - San Antonio (1.000) vs. Indiana (1.000), June 1,

2004 (22/22) .979. New York (1.000) at Washington (.966), August 6, 2011 (46/47) .971. Indiana (1.000) vs. Seattle (.941), June 30, 2013 (34/35)

Lowest free-throw percentage, both teams, game Chicago (.286) vs. New York (.667), .400. July 6, 2012 (12/30) Utah (.389) vs. Los Angeles (.500), .423, August 13, 2001 (ot) (11/26) .435. Minnesota (.200) at Portland (.500), July 14, 2000 (10/23)

#### FREE THROWS MADE

#### Most free throws made per game, season

Utah, 2002 (643/32) 20.1.

- 19.6, Washington, 2007 (668/34)
- 19.5, Phoenix, 2011 (662/34)

#### Fewest free throws made per game, season

- 10.1, New York, 2012 (344/34)
- 10.4, Washington, 2001 (333/32)
- New York, 2001 (336/32) 10.5,

#### Most free throws made, game

Utah vs. Los Angeles. June 23. 1997 42. Washington at Minnesota, July 20, 2007 (ot)

Phoenix vs. Chicago, July 1, 2011

- Los Angeles vs. Washington, August 3, 1998 40. Detroit vs. Indiana, June 18, 2000 Detroit vs. San Antonio, July 1, 2003
- 39, Sacramento vs. Phoenix, July 12, 2008

#### Fewest free throws made, game

- Washington vs. Charlotte, July 7, 2003 0,
- Washington at Detroit, August 25, 2003 Minnesota at Portland, July 14, 2000 Miami at Seattle, July 30, 2000 1, Phoenix vs. Houston, August 14, 2001 Indiana at Houston, July 8, 2003 Sacramento at Seattle, August 25, 2003 Charlotte at New York, September 2, 2004 Houston vs. Seattle, July 6, 2007 Seattle at Los Angeles, September 14, 2008 New York at San Antonio, September 18,

## 2012

2, By many

#### Most free throws made, both teams, game

67. Sacramento (39) vs. Phoenix (28), July 12, 2008

65. Chicago (35) at Atlanta (30), July 3, 2010 63, Detroit (34) vs. Minnesota (29), June 20, 2008 (ot)

#### Fewest free throws made, both teams, game

- 7, Indiana (1) at Houston (6), July 8, 2003 Los Angeles (3) at Chicago (4), June 9, 2006
   8, Washington (0) vs. Charlotte (8), July 7, 2003
   9, New York (3) vs. Cleveland (6), August 8,
- 2000 Sacramento (4) at Washington (5), June 26,
- 2005
- Seattle (1) at Los Angeles (8), September 14, 2008
- Connecticut (4) at New York (5), August 16, 2012

San Antonio (3) at New York (6), June 23, 2013 (ot)

- Most free throws made, one half
- 34, Washington at Minnesota, July 20, 2007
- 30, Los Angeles vs. Washington, August 3, 1998

#### Most free throws made, one quarter

- 21, Washington at Minnesota, July 20, 2007
- 20, San Antonio at Atlanta, June 26, 2011
- 19, Detroit at Atlanta, June 26, 2009

Connecticut vs. Washington, June 3, 2012

#### FREE THROW ATTEMPTS

#### Most free throw attempts per game, season

- 26.5, Sacramento, 1999 (847/32)
- 26.4, Utah, 2002 (844/32)
- 25.9, Detroit, 2003 (882/34)

#### Fewest free throw attempts per game, season

- 13.4,New York, 2012 (455/34)14.66-Miami, 2001 (469/32)
- 14.69- Minnesota, 1999 (470/32)

#### Most free throw attempts, game

- 56, Utah vs. Los Angeles, June 23, 1997
- 55, Miami vs. Seattle, July 10, 2000 Washington at Minnesota, July 20, 2007 (ot)
- 54, Detroit vs. Indiana, June 18, 2000

#### Fewest free throw attempts, game

- 0, Washington vs. Charlotte, July 7, 2003
- Miami at Seattle, July 30, 2000 Washington at Detroit, August 25, 2003
- 2, By many

#### Most free throw attempts, both teams, game

88, Detroit (54) vs. Indiana (34), June 18, 2000
87, Phoenix (47) vs. San Antonio (40), August 22,
2003

83, Minnesota (42) at Detroit (41), June 20, 2008

(ot)

## Fewest free throw attempts, both teams, game

- 9, Washington (0) vs. Charlotte (9), July 7, 2003
- 10, New York (4) vs. Cleveland (6), August 8, 2000
- 11, Cleveland (4) vs. Washington (7), May 31, 2001
  Indiana (2) at Houston (9), July 8, 2003
  Connecticut (5) at New York (6), August 16,
- 2012

#### Most free throw attempts, one half

43, Washington at Minnesota, July 20, 2007 39, Los Angeles vs. Washington, August 3, 1998

Miami vs. Seattle, July 10, 2000

#### Most free throw attempts, one quarter

- 25, Washington at Minnesota, July 20, 2007
- 24, Detroit at Atlanta, June 26, 2009
- 23, Phoenix vs. Connecticut, June 16, 2006

#### REBOUNDS

#### Most rebounds per game, season

38.8,	Atlanta,	2010	(1, 319/34)
38.6,	Detroit,	2007	(1,311/34)
37.8,	Detroit,	2006	(1,286/34)

#### Fewest rebounds per game, season

24.8, Seattle, 2000 (793/32)

- 25.6, Charlotte, 2004 (872/34)
- 26.9, Phoenix, 2004 (916/34)

#### Most rebounds, game

- 63, Phoenix vs. Atlanta, July 7, 2012 (2 ot)
- 62, Tulsa vs. Connecticut, July 19, 2013
- 57, Seattle at Phoenix, July 14, 2010 (3 ot) Seattle vs. Tulsa, August 7, 2010 New York vs. Connecticut, June 14, 2013

#### Fewest rebounds, game

- 13, Miami at Orlando, August 11, 2001
- 14, New York at Charlotte, July 30, 1999 Detroit vs. Utah, August 7, 2001
- 15, Seattle at Sacramento, August 9, 2000 Charlotte at Los Angeles, June 9, 2004 Indiana at Detroit, August 25, 2005

#### Most rebounds, both teams, game

102, Phoenix (63) vs. Atlanta (39), July 7, 2012 (2

ot) 101, Tulsa (62) vs. Connecticut (39), July 19, 2013

100, Atlanta (51) vs. Connecticut (49), July 7, 2010

(ot)

Fewest rebounds, both teams, game

- New York (14) at Charlotte (26), July 30,1999 40,
- Miami (13) at Orlando (28), August 11, 2001 41, Houston (19) vs. Indiana (22), July 8, 2003 Charlotte (15) at Los Angeles, (26), June 9,
- 2004
- Miami (20) at Phoenix (22), July 4, 2001 42, Detroit (18) at Cleveland (24), August 8, 2001 Phoenix (19) vs. Sacramento (23), July 27, 2002 Washington (20) vs. Indiana (22), July 24, 2003

#### Most rebounds, one half

33. Los Angeles vs. Houston, July 16, 1997 San Antonio vs. Phoenix, August 12, 2006 Indiana at Chicago, May 26, 2006 Los Angeles at Chicago, May 22, 2007 New York vs. Connecticut, June 14, 2013

Tulsa vs. Connecticut, July 19, 2013 Los Angeles at Phoenix, July 10, 2012

- 32, Connecticut vs. Los Angeles, May 24, 2003 31.
- Minnesota vs. Phoenix, September 12, 2008

#### Most rebounds, one quarter

- 24, Los Angeles at Chicago, May 22, 2007
- 21,
- Detroit at Washington, July 28, 2007 Chicago vs. Minnesota, June 3, 2007 19. Connecticut at Phoenix, July 6, 2007 Connecticut at Phoenix, June 20, 2010 Phoenix vs. Tulsa, June 3, 2012

Los Angeles at Phoenix, July 10, 2012

#### OFFENSIVE REBOUNDS

- Most offensive rebounds per game, season

   13.3,
   Sacramento, 2007 (452/34)

   12.9,
   Sacramento, 1999 (412/32)
- 12.8, Atlanta, 2010 (436/34)

#### Fewest offensive rebounds per game, season

- 6.7, Seattle, 2012 (228/34)
- 7.09 San Antonio, 2011 (241/34)
- 7.12 New York, 2005 (242/34)

#### Most offensive rebounds, game

- Sacramento at Washington, May 22, 2007 25, Chicago vs. Phoenix, June 26, 2008 Phoenix vs. Atlanta, July 7, 2012 (2 ot) Tulsa vs. Connecticut, July 19, 2013
- Washington at Indiana, September 6, 2009 24.
- Connecticut at Minnesota, August 3, 2010 (ot) 23, Cleveland vs. Los Angeles, August 7, 1997 (2
- ot) Seattle vs. Phoenix, June 11, 2008 Seattle vs. Tulsa, August 7, 2010 Phoenix vs. Los Angeles, July 10, 2012 Los Angeles at Indiana, July 12, 2012

#### Fewest offensive rebounds, game

- 0, Houston vs. Phoenix, July 27, 2006
- 1, By many

#### Most offensive rebounds, both teams, game

- 45. Phoenix (23) vs. Los Angeles (22), July 10, 2012
- Tulsa (25) vs. Connecticut (14), July 19, 2013 39,
- 38, Chicago (25) vs. Phoenix (13), June 26, 2008

#### Fewest offensive rebounds, both teams, game

- New York (2) at Minnesota (3), July 6, 2001 5. Houston (0) vs. Phoenix (5), July 27, 2006 Phoenix (2) at San Antonio (3), August 17, 2013 6.
  - Los Angeles (3) vs. San Antonio (3), July 1,
- 2010
- 7, Houston (2) vs. Indiana (5), July 8, 2003 Washington (3) vs. Houston (4), July 26, 2005 Los Angeles (2) at Tulsa (5), August 21, 2011

#### Most offensive rebounds, one half

- Chicago vs. Phoenix, June 26, 2008 20
- 17 Washington at Indiana, September 6, 2009
- Atlanta vs. Seattle, August 10, 2010 16 Phoenix at Cleveland, July 31, 1997 Seattle at Utah, June 15, 2002 Phoenix at Seattle, August 27, 2005 Atlanta vs. Chicago, July 3, 2010 Atlanta at Indiana, September 11, 2011 Los Angeles at Indiana, July 12, 2012

#### Most offensive rebounds, one quarter

- New York vs. Phoenix, September 10, 2013 13
- Los Angeles at Chicago, May 22, 2007 12
- 11 Phoenix at Los Angeles, June 13, 2006 Chicago vs. Phoenix, June 26, 2008 Washington at Indiana, September 6, 2009

#### DEFENSIVE REBOUNDS

#### Most defensive rebounds per game, season

- 27.4 Detroit, 2007 (931/34)
- 27.3 Phoenix, 2013 (928/34)
- 27.2 Connecticut, 2006 (926/34)

#### Fewest defensive rebounds per game, season

- 16.8 Seattle, 2000 (537/32) 17.906 Miami, 2002 (573/32)
- 17.912 Charlotte, 2005 (609/34)

#### Most defensive rebounds, game

- 42 Detroit vs. Phoenix, July 8, 2007
- 40 Utah vs. Detroit, July 6, 1999 (2 ot) San Antonio vs. Minnesota, June 16, 2006 Atlanta vs. Connecticut, July 7, 2010 (ot) Phoenix at San Antonio, June 25, 2013

39 San Antonio vs. Connecticut, June 1, 2003 Seattle at Phoenix, July 14, 2010 (3 ot) Minnesota at New York, August 27, 2013

#### Fewest defensive rebounds, game

- 6 Houston at Los Angeles, June 15, 2005
- 8 Washington at New York, August 13, 1998
- Miami vs. Minnesota, May 28, 2002
- 9 Charlotte vs. San Antonio, June 23, 2005 Indiana vs. Washington, May 15, 2010

#### Most defensive rebounds, both teams, game

- 77 Atlanta (40) vs. Connecticut (37), July 7, 2010 (ot)
- 72 Seattle (39) at Phoenix (33), July 14, 2010 (3 ot)
- Los Angeles (37) at San Antonio (35), June 24, 2011 (ot)
- New York (37) at Washington (35), September 15, 2013
- 71 Phoenix (38) vs. Atlanta (33), July 7, 2012 (2 ot)

#### Fewest defensive rebounds, both teams, game

- 23 Seattle (11) at Cleveland (12), July 5, 2002 Charlotte (9) vs. San Antonio (14), June 23, 2005
- 24 Connecticut (11) vs. New York (13), September
- 17, 2004
- 25 New York (11) at Indiana (14), July 19, 2002
  - Cleveland (11) at Charlotte (14), June 25, 2003

#### Most defensive rebounds, one half

- 24 San Antonio vs. Minnesota, June 16, 2006 Phoenix at San Antonio, June 25, 2013
- 23 Detroit vs. Phoenix, July 8, 2007 Phoenix at Connecticut, July 28, 2009 Indiana vs. Tulsa, July 8, 2010
- 22 By many

#### Most defensive rebounds, one quarter

- 15 Phoenix at San Antonio, June 25, 2013 14 San Antonio vs. Minnesota, June 16, 2006 Detroit at Connecticut, June 10, 2007 Phoenix at Minnesota, September 12, 2008 Connecticut at New York, June 7, 2009 Phoenix at New York, July 26, 2009 Indiana at Minnesota, August 13, 2009 Phoenix vs. Atlanta, May 28, 2010 Seattle vs. New York, July 6, 2010 Phoenix at Los Angeles, August 17, 2010 Minnesota at Atlanta, August 25, 2012
- 13 By many

#### ASSISTS

## Most assists per game, season

- 20.8 Minnesota, 2012 (706/34) 20.5 Minnesota, 2013 (698/34)
- 2015 (050/34)

20.2 Phoenix, 2010 (686/34)

#### Fewest assists per game, season

- 12.2 Seattle, 2000 (390/32)
- 12.5 Charlotte, 2004 (426/34)
- 12.6 San Antonio, 2003 (428/34)

#### Most assists, game

- 32 New York at Phoenix, June 21, 2001 Atlanta at Sacramento, September 4, 2009
- 31 Charlotte at Washington, August 19, 1998
- Cleveland vs. Detroit, June 16, 2000
- 30 By many

#### Fewest assists, game

- 3 Cleveland at Detroit, July 28, 2001 Minnesota at Seattle, August 8, 2003 Tulsa vs. Washington, July 3, 2010
  4 Houston at Phoenix, June 24, 1998
- 4 Houston at Phoenix, June 24, 1998 Sacramento vs. Connecticut, June 24, 2005 Minnesota at New York, July 30, 2006
- 5 By many

#### Most assists, both teams, game

- 57 Cleveland (31) vs. Detroit (26), June 16, 2000
- 55 Atlanta (28) vs. Connecticut (27), July 7, 2010
- (ot)
- 53 Cleveland (28) vs. Washington (25), August 15, 1998
- Los Angeles (27) vs. San Antonio (26), June 25, 2006
- Phoenix (27) at Sacramento (26), July 11, 2009 Atlanta (32) at Sacramento (21), September 4, 2009
- Phoenix (30) at Minnesota (23), July 13, 2011 Phoenix (29) at Los Angeles (24), August 12,
- 2011 (ot)

#### Fewest assists, both teams, game

- 10 Charlotte (5) vs. Indiana (5), June 26, 2004
- 11 Seattle (5) at Miami (6), July 10, 2000 New York (5) vs. Indiana (6), August 8, 2006
- 12 Portland (5) at Houston (7), June 24, 2001

#### Most assists, one half

- 20 Minnesota vs. San Antonio, August 19, 2007
- 19 Minnesota vs. Los Angeles, May 31, 2006 Phoenix at San Antonio, August 12, 2006 Seattle vs. Chicago, July 30, 2010 Los Angeles at Tulsa, August 14, 2010 Minnesota vs. Phoenix, June 6, 2013

#### Most assists, one quarter

- 13 Phoenix at San Antonio, August 12, 2006 San Antonio vs. Chicago, July 3, 2009 Tulsa vs. Los Angeles, August 30, 2012
- 12 Los Angeles vs. Phoenix, June 13, 2006

Houston vs. Phoenix, July 27, 2006 Minnesota vs. Connecticut, August 3, 2010 Phoenix vs. Tulsa, July 10, 2011

#### PERSONAL FOULS

### Most personal fouls per game, season

23.8 Portland, 2000 (761/32) 23.41-Atlanta, 2008 (796/34) 23.35

Phoenix, 2008 (794/34)

#### Fewest personal fouls per game, season

14.4 Houston, 2003 (490/34) 14.6 Houston, 2002 (467/32)

15.6 Connecticut, 2006 (530/34)

#### Most personal fouls, game

- 39 Indiana at Detroit, June 18, 2000
- Washington at Sacramento, August 5, 2006 (2 ot)
  Los Angeles at Utah, June 23, 1997
  Washington at Los Angeles, August 3, 1998
  San Antonio at Phoenix, August 22, 2003
  Minnesota at Detroit, June 20, 2008 (ot)
  Washington at Minnesota, July 7, 2009 (ot)
  Phoenix at Minnesota, August 1, 2009

#### Fewest personal fouls, game

- 5 New York vs. Charlotte, September 2, 2004 Indiana vs. New York, August 27, 2005
- 6 Seattle vs. Miami, July 30, 2000 7 Houston vs. Minnesota, June 15, 2002 Houston vs. Seattle, May 22, 2003 Detroit vs. Washington, August 25, 2003 Connecticut vs. Chicago, August 26, 2012

San Antonio vs. Seattle, September 14, 2012

#### Most personal fouls, both teams, game

- 70 Indiana (39) at Detroit (31), June 18, 2000 Minnesota (36) at Detroit (34), June 20, 2008 (ot)
- 66 Orlando (34) vs. Cleveland (32), June 8, 2002 (3 ot)
- 64 Phoenix (35) at Sacramento (29), June 12, 1999 Minnesota (34) at Utah (30), July 28, 2001 (ot) San Antonio (36) at Phoenix (28), August 22,

```
2003
```

#### Fewest personal fouls, both teams, game

- 19 Los Angeles (9) vs. San Antonio (10), September 6, 2011
- 20 Orlando (8) vs. Washington (12), August 15, 1999
- San Antonio (9) at Connecticut (11), July 22, 2006
- Chicago (10) vs. New York (10), July 22, 2009 Connecticut (7) vs. Chicago (13), August 26, 2012
- San Antonio (9) at Minnesota (11), August 2, 2013

San Antonio (9) at Seattle (11), August 9, 2013

21 Many times

#### Most personal fouls, one half

- 25 Indiana at Detroit, June 18, 2000 Portland at Miami, July 19, 2000 Phoenix at Minnesota, August 1, 2009
- 24 Detroit vs. Sacramento, July 4, 1999 Miami vs. Minnesota, June 10, 2000

#### Most personal fouls, one quarter

- 14 Atlanta vs. Detroit, June 26, 2009 Phoenix vs. Minnesota, August 1, 2009 New York at Indiana, June 5, 2010 Phoenix vs. San Antonio, June 17, 2011 Atlanta vs. San Antonio, June 26, 2011
- 13 By many

#### DISQUALIFICATIONS

#### Most disqualifications per game, season

- 0.56 Los Angeles, 2002 (18/32)
- 0.50 Sacramento, 1997 (14/28)
- 0.44 Washington, 2006 (15/34)

#### Fewest disqualifications per game, season

- 0.00 Charlotte, 1997 (0/28) San Antonio, 2010 (0/34)
- 0.03 18 teams tied

#### Most disqualifications, game

Washington at Sacramento, August 5, 2006 (2ot) Washington at Los Angeles, August 3, 1998 Phoenix at Sacramento, June 12, 1999 Charlotte vs. Miami, June 3, 2000 (ot) Los Angeles at Seattle, June 13, 2000 (ot) Portland at Minnesota, July 23, 2000 Indiana at New York, September 16, 2004 (ot) Phoenix vs. Indiana, August 14, 2005 Los Angeles at New York, June 3, 2006 (ot) Minnesota vs. Washington, July 20, 2007 (ot) Minnesota at Detroit, June 20, 2008

Los Angeles at San Antonio, June 16, 2012 (ot)

2 by many

#### Most disqualifications, both teams, game

- 5 Phoenix (3) at Sacramento (2), June 12, 1999 Minnesota (3) at Detroit (2), June 20, 2008 (ot) 4 Detroit (2) vs. Washington (2),
- July 10, 1999 (2 ot)
- Los Angeles(3) at Seattle (1), June 13, 2000 (ot)
- Orlando (2) vs. Cleveland (2), June 8, 2002 (3
- ot) Los Angeles (3) at New York (1), June 3, 2006
  - Washington (4) at Sacramento (0), August 5, 2006

(ot)

(2 ot) Minnesota (3) vs. Washington (1), July 20, 2007 (ot) Minnesota (2) vs. Phoenix (2), July 24, 2010 (2 ot)

3 by many

#### STEALS

Most steals per game, season 12.3 Phoenix, 1997 (343/28) 11.11- Houston, 1997 (311/28) 11.07-Houston, 1998 (332/30)

#### Fewest steals per game, season

5.5 San Antonio, 2003 (187/34) 5.68 Minnesota, 2006 (193/34)

5.74 San Antonio, 2005 (195/34)

#### Most steals, game

22 San Antonio vs. Tulsa, June 11, 2010 Houston vs. Washington, June 29, 1998 21 Indiana vs. San Antonio, August 5, 2006 Washington at Minnesota, July 20, 2007 (ot) Atlanta at Seattle, August 29, 2009 (2 ot) 20 Los Angeles at Cleveland, July 3, 1997

Phoenix vs. Utah, August 17, 1997 (ot) Detroit vs. Indiana, June 18, 2000 Indiana vs. Detroit, July 6, 2003

#### Fewest steals, game

Minnesota at Charlotte, July 21, 1999 0 Indiana at New York, June 2, 2001 Charlotte at Miami, August 14, 2001 San Antonio vs. Connecticut, June 1, 2003 Detroit vs. Indiana, August 11, 2007 Minnesota vs. Chicago, September 14, 2013

1 By many

#### Most steals, both teams, game

- 37 San Antonio (22) vs. Tulsa (15), June 11, 2010 Los Angeles (20) at Cleveland (14), July 3, 34
- 1997
- New York (18) at Phoenix (14), July 7, 1997 32 Sacramento (19) at San Antonio (13), September
- 4. 2004 Atlanta (17) vs. Washington (15), June 9, 2011
- (ot)

#### Fewest steals, both teams, game

- Minnesota (0) at Charlotte (2), July 21, 1999 2 Indiana (0) at New York (2), June 2, 2001 Seattle (1) vs. Connecticut (1), June 22, 2005 3
- Chicago (1) vs. Minnesota (2), June 3, 2007
- 4 Charlotte (0) at Miami (4), August 14, 2001

Most steals, one half

15 San Antonio vs. Tulsa, June 11, 2010 14

New York at Phoenix, July 7, 1997

Washington at Minnesota, July 20, 2007

#### Most steals, one quarter

- 11, Washington at Minnesota, July 20, 2007
- 9. Indiana vs. San Antonio, August 5, 2006 New York vs. Los Angeles, July 31, 2007 Tulsa at Minnesota, May 23, 2010

San Antonio vs. Tulsa, June 11, 2010

#### **BLOCKED SHOTS**

#### Most blocked shots per game, season

- 6.6, Chicago, 2013 (225/34)
- 6.4, Los Angeles, 2008 (216/34)
- 5.7, Utah, 1998 (170/30)

#### Fewest blocked shots per game, season

- 2.0, Minnesota, 2000 (63/32)
- 2.1, Sacramento, 1997 (60/28)
- 2.2, Washington, 2005 (76/34)

#### Most blocked shots, game

- Indiana vs. Los Angeles, May 29, 2008 (2 ot) 15. Los Angeles vs. Sacramento, August 28, 2008
- 14. Indiana at Minnesota, June 6, 2010 San Antonio vs. Atlanta, June 11, 2011
- Los Angeles at Phoenix, July 11, 2001 13. Chicago vs. New York, July 20, 2013 Phoenix vs. Tulsa, August 11, 2013

#### Fewest blocked shots, game

by many: Last: 0. Connecticut vs. Minnesota, August 22, 2013

#### Most blocked shots, both teams, game

27, Indiana (15) vs. Los Angeles (12), May 29, 2008 (2 ot)

- Los Angeles (13) at Phoenix (8), July 11, 2001 21. Tulsa (12) at Minnesota (9), May 23, 2010 Atlanta (11) vs. Chicago (10), July 16, 2011
- 18, Many times

#### Fewest blocked shots, both teams, game

0. Houston vs. Cleveland, August 21, 1997 Minnesota vs. Cleveland, May 31, 2000 Miami vs. Portland, June 29, 2001 (ot) Portland vs. Houston, June 23, 2002 Portland vs. Houston, July 19, 2002 Houston vs. Connecticut, May 30, 2003 Washington vs. Phoenix, June 21, 2005 Chicago vs. Houston, July 14, 2006 Indiana vs. Detroit, July 20, 2007 Connecticut vs. Phoenix, June 29, 2008 Minnesota vs. Washington, August 30, 2011 1, By many

#### Most blocked shots, one half

12, Phoenix vs. Tulsa, August 11, 2013 10, Los Angeles at Phoenix, July 11, 2001 Phoenix vs. Seattle, July 6, 2005 Charlotte vs. Sacramento, July 1, 2006 Los Angeles vs. Sacramento, August 28, 2008 Chicago vs. New York, July 20, 2013

#### Most blocked shots, one quarter

- 7, Chicago at Washington, July 23, 2009 Chicago at Phoenix, July 1, 2011 Atlanta vs. Chicago, July 16, 2011 Phoenix vs. Tulsa, August 11, 2013
- 6, By many

#### TURNOVERS

- Most turnovers per game, season 20.8 Washington, 1998 (625/30) 20.1 Sacramento, 1997 (562/28)
- 19.1 New York, 1997 (536/28)

#### Fewest turnovers per game, season

12.1 Minnesota, 2013 (412/34) 12.47 Washington, 2004 (424/34) 12.50 Houston, 2005 (425/34)

#### Most turnovers, game

- 33, Utah at New York, July 17, 1997 Utah at Phoenix, August 17, 1997 (ot) Washington at Houston, June 29, 1998
  32. Minnesota vs. Washington, July 20, 2007 (ot)
- 32, Minnesota vs. Washington, July 20, 2007 (ot) Washington vs. Tulsa, May 26, 2012
- 30, New York vs. Phoenix, August 11, 1998 (ot) Cleveland at New York, June 10, 1999 Utah at Los Angeles, June 28, 1999 New York at Washington, May 23, 2006 San Antonio at Houston, June 26, 2007

#### Fewest turnovers, game

- 4, Orlando vs. Washington, August 15, 1999 Connecticut at Detroit, July 21, 2004 New York vs. Connecticut, July 7, 2005 Chicago vs. San Antonio, July 14, 2010 Los Angeles at Chicago, July 16, 2010
  5, Houston vs. Washington, June 27, 2001
- Miami vs. Indiana, June 30, 2002 Indiana vs. Utah, July 10, 2002 Connecticut at San Antonio, June 1, 2003 Seattle at Charlotte, June 30, 2003 Connecticut at Detroit, August 2, 2009 Tulsa vs. Minnesota, June 14, 2013 Chicago vs. New York, June 26, 2013 Tulsa vs. Phoenix, August 20, 2013 Chicago at Minnesota, September 14, 2013
- 6, By many

#### Most turnovers, both teams, game

- 56, Houston (28) vs. New York (28), June 26, 1997
- (ot)
- 55, Sacramento (29) vs. Washington (26), August 12,
- 2007 (ot)
- 53, New York (30) vs. Phoenix (23), August 11, 1998 (ot) Regulation game:
- 52, Indiana (29) vs. Washington (23), June 3, 2007

#### Fewest turnovers, both teams, game

- 12, Houston (5) vs. Washington (7), June 27, 2001
- 13, Minnesota (6) vs. Seattle (7), August 7, 2007
- 14, Houston (6) at Los Angeles (8), August 11, 2001 New York (7) vs. San Antonio (7), June 21, 2005 Connecticut (6) at Seattle (8), June 22, 2005

#### Most turnovers, one half

20, Cleveland at New York, June 10, 1999 Minnesota vs. Washington, July 20, 2007

#### Most turnovers, one quarter

- 14 Los Angeles at New York, July 31, 2007
- 13 Minnesota vs. Washington, July 20, 2007 Connecticut vs. Indiana, July 19, 2009

#### TEAM DEFENSE

#### POINTS

#### Fewest points allowed per game, season

- 55.9 Cleveland, 2001 (1,788/32)
- 59.1 Houston, 2002 (1,892/32)
- 59.3 Miami, 2001 (1,898/32)

#### Most points allowed per game, season

- 93.8 Phoenix, 2010 (3,188/34)
- 89.8 Tulsa, 2010 (3,053/34)
- 89.1 Phoenix, 2009 (3,031/34)

#### FIELD GOAL PERCENTAGE

#### Lowest opponents' field-goal percentage, season

- .375 Houston, 2002 (705/1,880)
- .381 Cleveland, 2001 (664/1,745)
- .384 Los Angeles, 2008 (888/2,310)

Highest opponents' field-goal percentage, season .484 Tulsa, 2011 (1,046/2,159) .477 Tulsa, 2012 (1,047/2,197) .470 Tulsa, 2010 (1,092/2,324)

#### TURNOVERS

Most opponents' turnovers per game, season 21.4 Phoenix, 1997 (599/28) 20.4 New York, 1997 (570/28) 19.4 Phoenix, 1998 (581/30)

## Fewest opponents' turnovers per game, season

11.7 Phoenix, 2013 (399/34) 12.06 New York, 2013 (410/34) 12.09 New York, 2005 (411/34)

#### TEAM MISCELLANEOUS

#### GAME WON AND LOST

#### Highest winning percentage, season

- .900 Houston, 1998 (27-3) .875 Los Angeles, 2000 (28-4)
- Los Angeles, 2001 (28-4)
- .844 Houston, 2000 (27-5)

#### Lowest winning percentage, season

- .088 Tulsa, 2011 (3-31) .100 Washington, 1998 (3-27)
- .118 Atlanta, 2008 (4-30)

#### Most consecutive games won

- Los Angeles, June 26-August 11, 2001 18
- Houston, June 27-July 30, 1998 15
- 13 Seattle, June 18-July 30, 2010

Minnesota, September 4, 2011-June 15, 2012

#### Most consecutive games won, one season

- Los Angeles, June 26-August 11, 2001 18
- 15 Houston, June 27-July 30, 1998
- 13 Seattle, June 18-July 30, 2010

#### Most consecutive games won, start of season

- Minnesota, May 20-June 15, 2012 10 Los Angeles, May 28-June 19, 2001 9
- Los Angeles, May 24-June 14, 2003 7 New York, June 21-July 5, 1997

Houston, June 10-25, 1999

Detroit, May 19-June 15, 2007

#### Most consecutive games won, end of season

- 7 Charlotte, July 31-August 14, 2001
- Phoenix, August 1-13, 2006 6 Washington, August 10-22, 2010
- 5
- Houston, August 1-9, 2000 Los Angeles, August 14-25, 2003 Phoenix, August 7-19, 2007 San Antonio, September 5-13, 2008

### Detroit, September 5-14, 2008

#### Most consecutive game lost

- 20 Tulsa, June 21-August 25, 2011
- 17 Atlanta, May 17-July 3, 2008
- Tulsa, August 30, 2011-June 15, 2012 15

#### Most consecutive game lost, one season

- Tulsa, June 21-August 25, 2011 20
- Atlanta, May 17-July 3, 2008 17 13
- Detroit, May 30-June 28, 2002 Chicago, May 23-June 25, 2006
  - Washington, August 21-September 22, 2012

#### Most consecutive game lost, start of season

- 17 Atlanta, May 17-July 3, 2008
- 13 Detroit, May 30-June 28, 2002
- 10 Houston, May 19-June 16, 2007

#### Most consecutive game lost, end of season

- 13 Washington, August 21-September 22, 2012
- 10 Portland, July 27-August 14, 2001
- 9 San Antonio, August 2-26, 2005 Washington, July 27-September 14, 2008

#### Highest winning percentage, home games, season

- Los Angeles, 2001 (16-0) 1.000
- Seattle, 2010 (17-0) .941 Seattle, 2008 (16-1)
- Los Angeles, 2012 (16-1)
- Minnesota, 2012 (16-1) .938 Houston, 1999 (15-1) Los Angeles, 2000 (15-1)

#### Lowest winning percentage, home games, season

- .059 Atlanta, 2008 (1-16)
- .118 Tulsa, 2011 (2-15)
- .176 Washington, 2003 (3-14) Chicago, 2006 (3-14) Phoenix, 2012 (3-14)

#### Most consecutive home games won

- Los Angeles, July 14, 2000-June 27, 2002 28
- 19 Los Angeles, July 5, 2012–July 17, 2013
- 18 Seattle, May 16, 2010-June 4, 2011
  - Minnesota, July 12, 2012-August 4, 2013

### Most consecutive home games won, start of season

17 Seattle, May 16-August 21, 2010 (entire season) 16 Los Angeles, June 5-August 11, 2001 (entire season)

Cleveland, May 31-July 25, 2001 12

#### Most consecutive home games won, end of season Seattle, May 16-August 21, 2010 (entire season) 17 16 Los Angeles, June 5-August 11, 2001 (entire season)

12 Houston, July 1-August 18, 1999

#### Most consecutive home games lost

- Tulsa, June 21-August 23, 2011 11
- Cleveland, June 30, 2002-May 27, 2003 10 San Antonio, August 2, 2005-June 10, 2006 Atlanta, May 23-July 3, 2008 9
- Charlotte, August 20, 1999-July 1, 2000 Tulsa, June 19-July 30, 2010

#### Most consecutive home games lost, start of season

- Atlanta, May 23-July 3, 2008 10
- 8 Charlotte, June 3-July 1, 2000
- 7 Chicago, May 23-June 23, 2006

#### Most consecutive home games lost, end of season

- Cleveland, June 30-August 13, 2002 9 6 Washington, July 20-August 9, 2002 San Antonio, August 2-26, 2005 Atlanta, July 22-September 8, 2008 Washington, July 23-September 14, 2008 Washington, August 24-September 21, 2012 New York, August 10-September 10, 2013 Portland, July 28-August 14, 2001
- 5 Atlanta, August 3-22, 2010 Phoenix, September 12-23, 2012

#### Highest winning percentage, road games, season

- .867 Houston, 1998 (13-2)
- .813 Houston, 2000 (13-3)
- Los Angeles, 2000 (13-3) Los Angeles, 2002 (13-3) .765 Los Angeles, 2003 (13-4) Minnesota, 2011 (13-4)
- Connecticut, 2012 (13-4)

#### Lowest winning percentage, road games, season

- .000 Washington, 1998 (0-15) .059 Charlotte, 2005 (1-16) Tulsa, 2011 (1-16) Washington, 2012 (1-16)
- .063 Phoenix, 2002 (1-15)

#### Most consecutive road games won

- Los Angeles, June 17-August 8, 2000 12
- 11 Los Angeles, July 20, 2002-June 14, 2003
- Minnesota, August 18, 2011-June 15, 2012 10

#### Most consecutive road games won, start of season

- Los Angeles, May 24-June 14, 2003 6 Detroit, June 2-22, 2007
- 5 New York, June 21-July 5, 1997 Houston, June 10-30, 1999 Los Angeles, May 28-June 16, 2001 San Antonio, May 21-June 17, 2006
- Minnesota, May 22-June 15, 2012
- 4 By many

## CONTINUED WNBA INFO **MISCELLANEOUS STATS**

#### **ALL-TIME SEASON OPENERS**

Date	Opponent	Result	Attendance	Date	Opponent	Result	Attendar
May 31, 2000	at Sacramento	L, 76-60	9,013	June 1, 2000	Houston	L, 77-47	10, 840
May 31, 2001	Phoenix	W, 83-70	7,567	May 31, 2001	Phoenix	W, 83-70	7, 567
May 30, 2002	New York	L, 78-61		May 30, 2002	New York	L, 78-61	
May 22, 2003	at Houston	L, 75-64		May 30, 2003	Los Angeles	L, 77-74 (OT)	
May 16, 2004	Minnesota	W, 88-85	6,624	May 16, 2004	Minnesota	W, 88-85	6, 624
May 21, 2005	Los Angeles	L, 68-50	11,076	May 21, 2005	Los Angeles	L, 68-50	11,076
May 21, 2006	Los Angeles	W, 90-67	9,686	May 21, 2006	Los Angeles	W, 90-67	9,686
May 19, 2007	Houston	W, 82-69	9,686	May 19, 2007	Houston	W, 82-69	9,686
May 17, 2008	Chicago	W, 67-61	12,079	May 17, 2008	Chicago	W, 67-61	12,079
June 6, 2009	at Sacramento	W, 71-61	14,824	June 7, 2009	Sacramento	W, 80-70	9,686
May 16, 2010	Los Angeles	W, 81-67	9,686	May 16, 2010	Los Angeles	W, 81-67	9,686
June 4, 2011	Phoenix	W, 78-71	11,548	June 4, 2011	Phoenix	W, 78-71	11,548
May 18, 2012	Los Angeles	L, 72-66	9,686	May 18, 2012	Los Angeles	L, 72-66	9,686
May 26, 2013	at Los Angeles	L, 102-69	10,090	June 2, 2013	Phoenix	W, 75-72	9,686

#### ALL-TIME OPENING NIGHT STARTING LINEUPS

#### Date Opponent Result Lineup May 31, 2000 at Sacramento L. 76-60 Henning, Campbell, Hibbert, Vodichkova, Q. Barnes May 31, 2001 Phoenix W, 83-70 Randall, Henning, Steding, Jackson, Edwards May 30, 2002 New York L, 78-61 Bird, Randall, A. Barnes, McCulley, Edwards May 22, 2003 at Houston L, 75-64 Bird, Brondello, A. Barnes, Jackson, Burras May 16, 2004 Minnesota W, 88-85 Bird, Lennox, Sam, Jackson, Vodichkova Bird, Lennox, Jackson, Stevenson, Burse May 21, 2005 Los Angeles L, 68-50 May 21, 2006 W, 90-67 Los Angeles Bird, Lennox, Castro Marques, Jackson, Palmer May 19, 2007 Houston W, 82-69 Bird, Lennox, Castro Marques, Jackson, Burse Chicago May 17, 2008 W, 67-61 Bird, Swoopes, Cash, Jackson, Griffith June 6, 2009 at Sacramento W, 71-61 Bird, S. Johnson, Cash, Little, Jackson May 16, 2010 Los Angeles Bird, Wright, Cash, Little, Jackson W. 81-67 June 4, 2011 Phoenix W, 78-71 Bird, Wright, Cash, Little, Jackson May 18, 2012 Los Angeles L, 72-66 Bird, Wright, Thompson, Little, Wauters May 26, 2013 at Los Angeles L, 102-69 T. Johnson, Wright, Quinn, Thompson, Little

### **MOST 10-POINT GAMES IN A SEASON**

33 in 2003 Lauren Jackson 31 in 2010 Lauren Jackson 31 in 2004 Lauren Jackson 30 in 2010 Swin Cash 30 in 2007 Lauren Jackson 30 in 2005 Lauren Jackson 28 in 2006 Betty Lennox 27 in 2011 Sue Bird 26 in 2006 Lauren Jackson 25 in 2008 Sue Bird 25 in 2002 Sue Bird 25 in 2002 Lauren Jackson 25 in 2001 Lauren Jackson

#### **MOST 20-POINT GAMES IN A SEASON**

20 in 2007 Lauren Jackson 19 in 2003 Lauren Jackson 17 in 2004 Lauren Jackson 16 in 2010 Lauren Jackson 15 in 2006 Lauren Jackson 13 in 2009 Lauren Jackson 13 in 2005 Lauren Jackson 9 in 2011 Sue Bird 9 in 2008 Lauren Jackson 9 in 2002 Lauren Jackson

#### **MOST 10-POINT GAMES IN A CAREER**

288 Lauren Jackson 236 Sue Bird 103 Camille Little 101 Tanisha Wright 96 Swin Cash 91 Betty Lennox 58 Janell Burse 58 Kamila Vodichkova 43 Iziane Castro Marques 38 Tina Thompson

### **MOST 20-POINT GAMES IN A CAREER**

139 Lauren Jackson 53 Sue Bird 14 Betty Lennox 14 Tanisha Wright 10 Swin Cash 9 Iziane Castro Marques 8 Camille Little 8 Tina Thompson 6 Janell Burse 3 Edna Campbell 3 Jamie Redd 3 Shekinna Stricklen 3 Kamila Vodichkova

#### ALL-TIME HOME OPENERS

Opponent	Result	Attendance
Houston	L, 77-47	10, 840
Phoenix	W, 83-70	7, 567
New York	L, 78-61	
Los Angeles	L, 77-74 (OT)	
Minnesota	W, 88-85	6, 624
Los Angeles	L, 68-50	11,076
Los Angeles	W, 90-67	9,686
Houston	W, 82-69	9,686
Chicago	W, 67-61	12,079
Sacramento	W, 80-70	9,686
Los Angeles	W, 81-67	9,686
Phoenix	W, 78-71	11,548
Los Angeles	L, 72-66	9,686
Dhooniy	W/ 7E 70	0 696

## CONTINUED WNBA MISCELLANEOUS STATS

### MOST DOUBLE-DOUBLE GAMES IN A SEASON

17 in 2007 Lauren Jackson 13 in 2003 Lauren Jackson 12 in 2005 Lauren Jackson 9 in 2010 Lauren Jackson 8 in 2006 Lauren Jackson 7 in 2003 Sue Bird 5 in 2013 Tina Thompson 5 in 2009 Swin Cash 5 in 2006 Janell Burse 5 in 2002 Lauren Jackson

### MOST DOUBLE-DOUBLE GAMES IN A CAREER:

76 Lauren Jackson 20 Sue Bird 11 Janell Burse 10 Swin Cash 8 Camille Little 5 Tina Thompson 5 Kamila Vodichkova 3 Betty Lennox 3 Tanisha Wright

#### MOST CONSECUTIVE SEATTLE STORM GAMES PLAYED:

Games	Date started-to completed	Missed Game
119	07/03/2000-05/28/2004	(miss 06/03/2004) Simone Edwards
117	07/09/2006-09/10/2009	(miss 05/16/2010) Tanisha Wright
106	05/30/2002-06/07/2005	(miss 06/22/2005) Sue Bird
99	06/29/2008-07/14/2011	(miss 07/19/2011) Camille Little
89	07/19/2011:Present	(current) Camille Little

#### MOST CONSECUTIVE SEATTLE STORM GAMES STARTED:

GAMES	DATE STARTED-TO COMPLETED	MISSED GAME
106	05/30/2002-06/07/2005	(miss 06/22/2005) Sue Bird
93	07/18/2008-07/14/2011	(miss 07/19/2011) Camille Little
89	07/19/2011-Present	(current) Camille Little
74	06/22/2005-07/03/2007	(miss 07/20/2007) Sue Bird
69	08/27/2005-08/17/2007	(current) Betty Lennox

## CONTINUED **WNBA** MISCELLANEOUS STATS

### CONSECUTIVE GAMES PLAYED WITH A DOUBLE-DOUBLE

Games	Streak Started-Completed	Game Snapped
7	07/25/2003-08/12/2003	Lauren Jackson (snapped 08/15/2003)
5	07/17/2007-07/27/2007	Lauren Jackson (snapped 07/29/2007)
3	07/06/2010-07/17/2010	Swin Cash (snapped 07/20/2010)
3	07/28/2009-08/04/2009	Swin Cash (snapped 08/06/2009)
3	08/18/2005-08/23/2005	Lauren Jackson (snapped 08/25/2005)
3	08/17/2003-08/20/2003	Lauren Jackson (snapped 08/23/2003)
3	07/06/2007-07/10/2007	Lauren Jackson (snapped 07/11/2007)
3	06/22/2007-06/26/2007	Lauren Jackson (snapped 06/28/2007)

### CONSECUTIVE GAMES PLAYED WITH AT LEAST 20 POINTS:

STREAK STARTED-COMPLETED	GAME SNAPPED
06/06/2000 - 06/26/2000	Lauran Jackson (snanned OC /28 /2000)
	Lauren Jackson (snapped 06/28/2009)
06/25/2010 : 07/20/2010	Lauren Jackson (snapped 07/25/2010)
07/17/2003 : 07/31/2003	Lauren Jackson (snapped 08/02/2003)
07/22/2007 : 07/31/2007	Lauren Jackson (snapped 08/03/2007)
07/27/2008 : 09/02/2008	Sue Bird (snapped 09/04/2008)
07/01/2004 : 07/08/2004	Lauren Jackson (snapped 07/10/2004)
07/30/2006 : 08/05/2006	Lauren Jackson (snapped 08/08/2006)
05/25/2006 : 06/04/2006	Lauren Jackson (snapped 06/07/2006)
09/12/2004 : 09/18/2004	Lauren Jackson (snapped 05/21/2005)
	06/06/2009 : 06/26/2009 06/25/2010 : 07/20/2010 07/17/2003 : 07/31/2003 07/22/2007 : 07/31/2007 07/27/2008 : 09/02/2008 07/01/2004 : 07/08/2004 07/30/2006 : 08/05/2006 05/25/2006 : 06/04/2006

## CONSECUTIVE GAMES PLAYED WITH AT LEAST 10 POINTS:

### GAMES STREAK STARTED-COMPLETED

84	06/26/2002 : 09/18/2004
45	07/09/2009-08/17/2010
31	07/30/2006-07/31/2007
23	06/03/2008-06/26/2009
19	06/30/2005-08/25/2005

### GAME SNAPPED

Lauren Jackson (snapped 05/21/2005) Lauren Jackson (snapped 08/20/2010) Lauren Jackson (snapped 08/03/2007) Lauren Jackson (snapped 06/28/2009) Lauren Jackson (snapped 08/27/2005)

## CONTINUED WNBA INFO MISCELLANEOUS STATS

#### 20 POINT AND 10 REBOUND GAMES

Date	Opponent	Point, Rebound & Player
07/03/2001	SEA vs WAS (4OT)	24 P, 12 R: Lauren Jackson
07/18/2001	SEA at MIN	21 P, 10 R: Lauren Jackson
06/18/2002	SEA vs LA	23 P, 10 R: Lauren Jackson
07/27/2002	SEA at WAS	25 P, 10 R: Lauren Jackson
08/09/2002	SEA vs POR	23 P, 13 R: Lauren Jackson
06/03/2003	SEA vs SAC	22 P, 13 R: Lauren Jackson
06/07/2003	SEA vs PHO	27 P, 14 R: Lauren Jackson
06/17/2003	SEA at PHO	23 P, 10 R: Lauren Jackson
07/25/2003	SEA vs PHO	26 P, 10 R: Lauren Jackson
07/26/2003	SEA at SAC	23 P, 10 R: Lauren Jackson
07/31/2003	SEA vs CHA	23 P, 20 R: Lauren Jackson
08/06/2003	SEA vs LA	34 P, 13 R: Lauren Jackson
08/12/2003	SEA vs SA	32 P, 18 R: Lauren Jackson
08/17/2003	SEA vs DET	23 P, 13 R: Lauren Jackson
08/20/2003	SEA at SA (OT)	22 P, 14 R: Lauren Jackson
05/28/2004	SEA at PHO	20 P, 11 R: Lauren Jackson
07/03/2004	SEA vs SAC	32 P, 12 R: Lauren Jackson
06/04/2005	SEA vs IND	24 P, 15 R: Lauren Jackson
06/22/2005	SEA vs CT	23 P, 17 R: Lauren Jackson
07/03/2005	SEA vs SAC	31 P, 13 R: Lauren Jackson
06/09/2006	SEA at CT	23 P, 14 R: Janell Burse
06/15/2006	SEA at CHI	27 P, 10 R: Lauren Jackson
06/21/2006	SEA vs PHO	28 P, 14 R: Lauren Jackson
07/01/2006	SEA vs MIN	25 P, 10 R: Lauren Jackson
07/16/2006	SEA vs CT	20 P, 11 R: Lauren Jackson
08/05/2006	SEA vs CHA	20 P, 11 R: Lauren Jackson
08/05/2006	SEA vs CHA	23 P, 12 R: Janell Burse
05/19/2007	SEA vs HOU	23 P, 10 R: Lauren Jackson
06/02/2007	SEA vs SA	20 P, 14 R: Lauren Jackson
06/24/2007	SEA at LA	35 P, 10 R: Lauren Jackson
06/26/2007	SEA vs CHI	33 P, 12 R: Lauren Jackson
07/06/2007	SEA at HOU	28 P, 13 R: Lauren Jackson
07/17/2007	SEA at PHO	33 P, 11 R: Lauren Jackson
07/22/2007	SEA at NY	23 P, 17 R: Lauren Jackson
07/24/2007	SEA at WAS (OT)	47 P, 14 R: Lauren Jackson
07/27/2007	SEA vs IND	27 P, 10 R: Lauren Jackson
08/04/2007	SEA vs PHO	23 P, 12 R: Lauren Jackson
08/17/2007	SEA vs LA	32 P, 15 R: Lauren Jackson
06/11/2008	SEA vs PHO	20 P, 14 R: Lauren Jackson
06/12/2009	SEA at MIN	22 P, 11 R: Lauren Jackson
08/01/2009	SEA vs SA (OT)	23 P, 13 R: Lauren Jackson
05/16/2010	SEA vs LA	23 P, 10 R: Lauren Jackson
06/01/2010	SEA vs ATL	32 P, 10 R: Lauren Jackson
06/18/2010	SEA at NY	20 P, 12 R: Lauren Jackson
06/29/2010	SEA vs SA	31 P, 15 R: Lauren Jackson
07/06/2010	SEA vs NY	20 P, 11 R: Swin Cash
07/14/2010	SEA at PHO (3OT)	31 P, 18 R: Lauren Jackson
07/27/2010	SEA vs PHO	33 P, 11 R: Lauren Jackson
06/21/2013	SEA at SA	23 P, 10 R: Camille Little
08/27/2013	SEA at SA	27 P, 13 R: Tina Thompson
09/12/2013	SEA at TUL	20 P, 10 R: Tina Thompson

## CONTINUED WNBA INFO MISCELLANEOUS STATS

#### **OVERTIME GAMES PLAYED**

DATE	OPPONENT	RESULT
06/13/2000	vs.LA	W, 69-59 (OT)
08/06/2000	vs.POR	W, 66-58 (OT)
08/08/2000	vs.LA	L, 52-60 (OT)
06/04/2001	@IND	W, 74-71 (OT)
07/03/2001	vs.WAS	L, 69-72 (4OT)
07/24/2001	vs.DET	W, 74-69 (OT)
06/04/2002	vs.MIN	W, 78-68 (OT)
07/07/2002	@MIA	L, 65-61 (OT)
05/30/2003	vs.LA	L, 74-77 (OT)
08/20/2003	@SA	L, 78-70 (OT)
07/17/2004	vs.WAS	W, 85-83 (OT)
06/15/2005	vs.MIN	L, 86-81 (OT)
07/24/2007	@WAS	L, 97-96 (OT)
07/22/2009	vs.LA	W, 98-87 (3OT)
08/01/2009	vs.SA	W, 85-82 (OT)
08/01/2009	vs.pho	L, 90-101 (OT)
08/06/2009	@LA	L, 79-75 (OT)
08/29/2009	vs.ATL	W, 91-84 (2OT)
09/10/2009	vs.PHO	L, 84-92 (OT)
05/22/2010	@PHO	W, 95-89 (OT)
07/14/2010	@PHO	W, 111-107 (3OT)
07/01/2012	@CT	W, 89-83 (OT)
06/18/2013	vs.WAS	W, 96-86 (OT)

#### **GAMES STORM SCORED 100+ POINTS**

DATE	OPPONENT	SCORE
05/23/2007 08/04/2007 07/14/2010 08/07/2010	vs.PHO vs.PHO @PHO vs.TUL	W, 100-87 W, 111-101 W, 111-107 (30T) W, 111-65
09/06/2012	vs.TUL	W, 101-74

### **GAMES STORM ALLOWED 100+ POINTS**

DATE	OPPONENT	SCORE
08/04/2007	vs.PHO	W, 111-107
08/04/2009	vs.PHO	L, 90-101 (OT)
07/14/2010	@PHO	W, 111-107 (3OT)
05/26/2013	@LA	L, 69-102



# TEAM HISTORY

87

A

#32 ALYSHA CLARK

## **TEAM AND COACHING RECORDS**

#### ANNUAL WIN/LOSS RECORD СОАСН \**\/\_I** VEND

YEAR	СОАСН	W-L	PCT.	HOME	ROAD	PF	PA	PLAYOF	FS	FINISH
2000	Lin Dunn	6-26	.188	4-12	2-14	1822	2171			Eighth, West
2001	Lin Dunn	10-22	.313	5-11	5-11	1921	2048			Eighth, West
2002	Lin Dunn	17-15	.531	10-6	7-9	2188	2103	0-2	0.000	Fourth, West (Conf. Semis)
2003	Anne Donovan	18-16	.529	13-4	5-12	2388	2274			Fifth, West
2004	Anne Donovan	20-14	.529	13-4	7-10	2437	2264	6-2	.750	WNBA Champions
2005	Anne Donovan	20-14	.588	14-3	6-11	2498	2407	1-2	.333	Second, West (Conf. Semis)
2006	Anne Donovan	18-16	.529	8-9	10-7	2644	2575	1-2	.333	Fourth, West (Conf. Semis)
2007	Anne Donovan	17-17	.500	12-5	5-12	2734	2647	0-2	.000	Fourth, West (Conf. Semis)
2008	Brian Agler	22-12	.647	16-1	6-11	2493	2406	1-2	.333	Second, West (Conf. Semis)
2009	Brian Agler	20-14	.588	13-4	7-10	2544	2476	1-2	.333	Second, West (Conf. Semis)
2010	Brian Agler	28-6	.824	17-0	11-6	2781	2512	7-0	1.00	WNBA Champions
2011	Brian Agler	21-13	.618	15-2	6-11	2436	2375	1-2	.333	Second, West (Conf. Semis)
2012	Brian Agler	16-18	.471	10-7	6-11	2422	2436	1-2	.333	Fourth, West (Conf. Semis)
2013	Brian Agler	17-17	.500	9-8	8-9	2410	2491	0-2	.000	Fourth, West (Conf. Semis)
TOTALS		250-220	.531	159-75	91-142	33718	33185	19-20	.487	

### Brian Agler WNBA Head Coaching Record

Season	Team	Record	Pct.	Playoffs	Pct.
1999	MIN	15-17	.469	DNQ	
2000	MIN	15-17	.469	DNQ	
2001	MIN	12-20	.375	DNQ	
2002	MIN	6-13	.316		
2008	SEA	22-12	.647	1-2	.333
2009	SEA	20-14	.588	1-2	.333
2010	SEA	28-6	.824	7-0	1.000
2011	SEA	21-13	.636	1-2	.333
2012	SEA	16-18	.471	1-2	.333
2013	SEA	17-17	.500	0-2	.000
WNBA 1	OTALS	172-147	7.539	11-8	.579

### HEAD COACHING RECORDS

			OVERALL		PLAYOF	FS
COACH	YEARS	SEASONS	W-L	PCT.	W-L	PCT.
Lin Dunn	2000-02	3	33-63	.343	0-2	0.000
Anne Donovan	2003-07	5	93-77	.547	8-8	.500
Brian Agler	2008-Pres.	6	124-80	.607	11-10	.523

#### ASSOICATE HEAD COACHES

Jenny Boucek 2014-Pres.

## ASSISTANT COACHES

Missy Bequette	2000
Jenny Boucek	2003-05; 2010-2013.
Nancy Darsch	2008-2013
Carrie Graf	2002
Kay James	2001
Jessie Kenlaw	2003-06
Gary Kloppenburg	2000-02
Shellie Patterson	2007
Heidi VanDerveer	2006-07
Shaquala Williams	2014-Pres.

# 2014 **STORM ROSTER**

2013 REVIEW

INFO **WNBA** 

STORY

**OPPONENTS** 

INFO MEDIA



#### ANNUAL TEAM STATISTICS OFFENSE YEAR G FG-A

YEAR	G	FG-A	PCT.	3FG-A	PCT.	FT-A	PCT.	OR	DR	TR	AVG	Α	PF-D	ST	то	BS	PTS	AVG
2000	32	667-1740	.383	109-364	.299	379-561	.676	256	537	793	24.7	390	648-4	255	525	93	1822	56.9
2000	32	689-1821	.378	128-412	.255	415-606	.685	306	585	891	27.8	412	605-6	273	431	127	1921	60.0
2001	32	794-1948	.408	182-506	.360	418-543	.770	362	633	995	31.1	514	623-5	282	477	151	2188	68.4
2002	34	890-2045	.435	166-500	.332	442-567	.780	342	732	1074	31.6	548	644-8	232	465	138	2388	70.2
2003	34	873-2025	.431	167-439	.380	524-676	.775	350	709	1059	31.1	552	665-8	302	499	131	2437	70.2
2004	34	906-2066	.439	142-429	.331	544-688	.791	323	776	1099	32.3	520	657-10		516	158	2498	73.5
2005	34	961-2124	.452	160-475	.337	562-712	.789	327	821	1148	33.8	514	682-5	232	570	127	2644	77.8
2007	34	964-2210	.436	224-639	.351	582-715	.814	344	820	1164	34.2	533	620-1	242	533	151	2734	80.4
2008	34	899-2112	.426	143-453	.316	552-728	.758	340	822	1162	34.2	530	684-4	269	526	140	2493	73.3
2009	34	909-2116	.430	171-486	.352	555-707	.785	316	788	1104	32.5	536	710-10		555	150	2544	74.8
2010	34	992-2228	.445	246-667	.369	551-695	.793	394	840	1234	36.3	636	704-4	281	524	128	2781	81.8
2011	34	892-2036	.438	213-599	.356	439-549	.800	269	807	1076	31.6	545	643-5	253	547	117	2436	71.6
2012	34	870-2006	.434	238-679	.351	444-591	.751	228	855	1083	31.9	577	602-2	205	578	101	2422	71.2
2013	34	855-2029	.421	196-590	.332	504-615	.820	272	758	1030	30.3	469	602-4	205	534	84	2410	70.9
	_																	
DEFENSE		FC 4	DCT	250 4	DOT	<b>FT A</b>	DOT	0.0	-	TD	AV/C			сŦ	то	DC.	DTC	AV/C
<b>YEAR</b> 2000	<b>G</b> 32	<b>FG-A</b> 778- 1721	PCT. .452	<b>3FG-A</b> 117-334	<b>РСТ.</b> .350	<b>FT-A</b> 498-654	<b>РСТ.</b> .761	<b>OR</b> 288	<b>DR</b> 721	<b>TR</b> 1009	<b>AVG</b> 31.5	<b>A</b> 506	<b>PF-D</b> 618-9	<b>ST</b> 284	<b>TO</b> 529	<b>BS</b> 123	<b>PTS</b> 2171	<b>AVG</b> 67.8
2000	32 32	753-1721	.432	125-325	.385	498-654	.746	200	756	1009	32.9	492	588-3	204	529 519	125	2048	64.0
2001	32	783-1750	.430	102-342	.298	435-587	.740	307	662	969	30.3	492	563-5	254	531	127	2048	65.7
2002	34	844-2039	.431	102-342	.298	441-591	.741	352	689	1041	30.5	466	570-9	245	459	104	2103	66.9
2003	34	851-1989	.414	139-391	.352	423-592	.740	303	679	982	28.9	507	678 4	252	527	137	2264	66.6
2004	34	892-2163	.412	133-419	.317	490-646	.759	334	686	1020	30.0	568	691 5	267	438	154	2407	70.8
									000	1010	50.0	500		207	150	±0 i		
2006	34	940-2218	.424		.339		.751	321	710	1031	30.3	520	684 8	297	486	116	2575	75.7
2006 2007	34 34	940-2218 987-2321	.424 .425	164-484	.339 .369	531-707	.751 .816	321 333	710 761	1031 1094	30.3 32.2	520 591	684 8 642 6	297 272	486 495	116 112	2575 2647	75.7 77.9
2006 2007 2008	34 34 34	940-2218 987-2321 861-2164	.424 .425 .398	164-484 195-528	.339 .369 .319		.751 .816 .753	321 333 332	710 761 760	1031 1094 1092	30.3 32.2 32.1	520 591 498	684 8 642 6 674 7	297 272 263	486 495 515	116 112 115		75.7 77.9 70.8
2007	34	987-2321	.425	164-484	.369	531-707 478-586	.816	333	761	1094	32.2	591	642 6	272	495	112	2647	77.9
2007 2008	34 34	987-2321 861-2164	.425 .398	164-484 195-528 172-539	.369 .319	531-707 478-586 512-680	.816 .753	333 332	761 760	1094 1092	32.2 32.1	591 498	642 6 674 7	272 263	495 515	112 115	2647 2406	77.9 70.8
2007 2008 2009	34 34 34	987-2321 861-2164 882-2150	.425 .398 .410	164-484 195-528 172-539 202-585	.369 .319 .345	531-707 478-586 512-680 510-671	.816 .753 .760	333 332 332	761 760 746	1094 1092 1078	32.2 32.1 31.7	591 498 517	642 6 674 7 672 7	272 263 275	495 515 555	112 115 131	2647 2406 2476	77.9 70.8 72.8
2007 2008 2009 2010	34 34 34 34	987-2321 861-2164 882-2150 888-2152	.425 .398 .410 .413	164-484 195-528 172-539 202-585 186-556	.369 .319 .345 .335	531-707 478-586 512-680 510-671 550-702	.816 .753 .760 .783	333 332 332 308	761 760 746 705	1094 1092 1078 1013	32.2 32.1 31.7 29.8	591 498 517 484	642 6 674 7 672 7 624 6	272 263 275 241	495 515 555 515	112 115 131 121	2647 2406 2476 2512	77.9 70.8 72.8 73.9
2007 2008 2009 2010 2011	34 34 34 34 34	987-2321 861-2164 882-2150 888-2152 885-2116	.425 .398 .410 .413 .418	164-484 195-528 172-539 202-585 186-556 168-468	.369 .319 .345 .335 .359	531-707 478-586 512-680 510-671 550-702 437-572	.816 .753 .760 .783 .764	333 332 332 308 291	761 760 746 705 722	1094 1092 1078 1013 1013	32.2 32.1 31.7 29.8 29.8	591 498 517 484 509	642 6 674 7 672 7 624 6 545 1	272 263 275 241 269	495 515 555 515 482	112 115 131 121 127	2647 2406 2476 2512 2375	77.9 70.8 72.8 73.9 69.9

#### ALL-TIME REGULAR SEASON SERIES

#### **VS. WESTERN CONFERENCE**

VS. WESTERN CO	INFEREINC	MARG	SINS	SEA PTS		OPP PTS				
Team	2013	Overall	Home	Road	HI	LO	HI	LO	HI	LO
Tulsa	2-3	22-14	11-7	11-7	46	27	111	56	97	57
Los Angeles	2-2	26-27	17-10	9-17	36	33	99	48	102	47
Minnesota	0-4	25-25	17-8	8-17	28	25	96	51	97	55
Phoenix	4-0	36-17	20-6	16-11	41	33	111	49	107	45
San Antonio	3-2	28-24	18-9	10-15	40	27	93	53	92	47

All-Time vs. West: 1	11-11	137-107	83-40	54-67
----------------------	-------	---------	-------	-------

#### **VS. EASTERN CONFERENCE**

V3. LASTERN CONTERENCE						SINS	SEA PTS		OPP PTS	
Team	2013	Overall	Home	Road	HI	LO	HI	LO	HI	LO
Atlanta	1-1	6-6	4-2	2-4	18	29	91	53	92	65
Chicago	1-1	10-6	6-2	4-4	20	16	94	57	86	60
Indiana	1-1	14-12	11-2	3-10	27	28	89	45	90	51
New York	0-2	14-11	9-4	5-7	37	23	92	53	84	53
Connecticut	2-0	12-13	8-4	4-9	13	20	95	53	92	60
Washington	1-1	14-11	10-3	4-8	23	32	96	52	97	49

All-Time vs. East: 6-6 70-59 48-17 22-42

#### **VS. DEFUNCT TEAMS**

					MARGINS		SEA PTS		OPP PTS	
Team	2013	Overall	Home	Road	HI	LO	HI	LO	HI	LO
Charlotte	0-0	9-3	6-0	3-3	32	14	87	38	86	48
Cleveland	0-0	2-4	0-2	2-2	12	22	73	36	65	58
Houston	0-0	12-19	10-5	2-14	17	30	84	47	89	49
Miami	0-0	0-4	0-2	0-2		17	61	42	70	59
Portland	0-0	4-5	2-3	2-2	10	15	83	43	74	47
Sacramento	0-0	16-19	11-6	5-13	26	33	86	46	87	53

## CONTINUED **TEAM HISTORY** ANNUAL STATISTICS LEADERS

#### ANNUAL STATISTICAL LEADERS POINTS **3-PT FG PERCENTAGE** ASSISTS YEAR PLAYER (MIN 20 3PA) YEAR PLAYER AST AVG. AVG. TP 3FG-A YEAR PLAYER PCT 2013 Tanisha Wright 138 4.1 479 2013 14.1 Tina Thompson 6.9 2013 Tina Thompson .370 60-162 2012 Sue Bird 155 2012 Camille Little 384 11.3 5.9 2012 Ann Wauters .450 9-20 2011 Sue Bird 165 2011 Sue Bird 500 14.7 2011 Sue Bird 7.6 Sue Bird 71-166 2010 190 2010 Lauren Jackson 656 20.5 .428 2010 Le'Coe Willingham.452 14-31 2009 Sue Bird 179 6.5 2009 Lauren Jackson 499 19.2 Lauren Jackson 49-114 2008 169 2008 Sue Bird 465 14.12009 .430 Sue Bird 6.1 2008 Sue Bird 343 47-137 2007 Sue Bird Lauren Jackson 143 6.2 2007 739 23.8 49-122 2007 Lauren Jackson .402 2006 Sue Bird 162 6.1 2006 Lauren Jackson 585 19.5 6.9 6.5 2006 Iziane Castro Marques 2005 385 25-65 Sue Bird 2005 Lauren Jackson 597 17.6 176 45-103 2004 184 2005 Sue Bird .437 Sue Bird 2004 Lauren Jackson 634 20.5 2004 Lauren Jackson 52-115 7.8 452 2003 Sue Bird 221 2003 Lauren Jackson 698 21.2 21-48 191 93 2002 Lauren Jackson 482 17.2 2003 Sandy Brondello .438 2002 Sue Bird 6.8 2001 Lauren Jackson 442 15.2 2002 Sue Bird .401 57-142 2001 Sonja Henning 4.1 16-35 Katy Steding 79 3.2 2000 Edna Campbell 222 13.9 2001 457 2000 Sonja Henning 2000 Charisse Sampson .391 9-23 **BLOCKED SHOTS** POINTS PER GAME **FT PERCENTAGE** YEAR PLAYER AVG. YEAR PLAYER TP AVG. BKS 479 14.1 (MIN 45 FTA) 2013 Tina Thompson 22 0.6 2013 Tina Thompson YEAR PLAYER 22 2012 Sue Bird 355 12.2 PCT FT-A 2012 Tina Thompson 0.7 2011 Sue Bird 500 14.7 2013 Temeka Johnson .875 77-88 2011 Ashley Robinson 33 0.9 20.5 2012 Tanisha Wright .859 67-83 2010 Lauren Jackson 38 1.2 2010 Lauren Jackson 656 2011 Tanisha Wright .897 78-87 2009 Lauren Jackson 45 1.7 2009 Lauren Jackson 499 19.2 20.2 2010 Lauren Jackson .910 162-178 2008 Lauren Jackson 33 1.5 2008 Lauren Jackson 425 2007 Lauren Jackson 739 23.8 2009 **Tanisha Wright** .906 96-106 2007 Lauren Jackson 63 2.0 19.5 2008 Lauren Jackson .934 99-106 2006 51 1.7 2006 Lauren Jackson 585 Lauren Jackson 2007 Betty Lennox .909 110-121 2005 Lauren Jackson 67 2.0 2005 Lauren Jackson 597 17.6 2006 .899 170-189 2004 2004 Lauren Jackson 634 20.5 Lauren Jackson Lauren Jackson 62 2.0 21.2 698 2005 Betty Lennox .874 76-87 2003 Lauren Jackson 64 1.9 2003 Lauren Jackson Sue Bird 2002 482 17.2 2004 .859 73-85 2002 Lauren Jackson 81 2.9 Lauren Jackson 2.2 15.2 13.9 2003 Sue Bird .884 61-69 2001 Lauren Jackson 64 Lauren Jackson 2001 442 Sue Bird 102-112 2000 Quacy Barnes 1.1 2002 .911 33 2000 Edna Campbell 222 104-143 2001 Lauren Jackson .727 FG PERCENTAGE 2000 .769 60-78 STEALS Kamila Vodichkova YEAR PLAYER STL AVG. (MIN 45 FTA) **REBOUNDS PER GAME** YEAR PLAYER PCT FG-FGA 2013 Camille Little 42 1.2 48-91 YEAR PLAYER REB AVG. 2012 Tanisha Wright 38 2.0 **Tianna Hawkins** 2013 .527 2013 Tina Thompson 198 5.8 2011 48 1.4 Ann Wauters .519 95-183 Sue Bird 2012 2012 Ann Wauters 146 5.8 Camille Little .484 59-122 2010 55 1.6 2011 Ashley Robinson 6.9 1.52 Swin Cash Tanisha Wright 50 2010 Camille Little .500 128-256 2011 234 2009 Lauren Jackson 8.3 2008 Yolanda Griffith 43 264 2010 1.4 2009 Janell Burse .510 74-145 Sheryl Swoopes 43 2009 182 7.0 1.4 2008 Camille Little .532 75-141 Lauren Jackson 2007 1.5 1.8 2008 43 2007 Lauren Jackson .519 258-497 Lauren Jackson 147 7.0 9.7 Sue Bird 2007 300 2006 Sue Bird 61 2006 Lauren Jackson .535 193-361 Lauren Jackson 2006 230 77 2005 Lauren Jackson 2005 Janell Burse .523 127-243 Lauren Jackson 36 1.1 53 2004 Lauren Jackson .478 220-460 2005 Lauren Jackson 313 9.2 2004 Sheri Sam 2.1 2004 6.7 2003 48 1.7 2003 Lauren Jackson .438 254-526 Lauren Jackson 207 Sue Bird 307 2002 Seimone Edwards .532 84-158 2003 Lauren Jackson 9.3 2002 Sue Bird 55 2.0 Semeka Randall .479 91-190 2002 Lauren Jackson 190 6.8 6.7 2001 Lauren Jackson 54 2.2 2.5 2001 2000 Charisse Sampson .457 21-46 2001 Lauren Jackson 193 2000 Sonja Henning 61 2000 Kamila Vodichkova 97 4.2

## CONTINUED TEAM HISTORY **STORM & OPPONENT HIGHS/LOWS**

#### SEATTLE FRANCHISE HIGHS

#### **REGULAR SEASON GAMES**

Minutes	300,07/03/2001 WAS @ SEA
Field Goals	40, 07/14/2010 SEA @ PHO (Twice)
Field Goal Attempts	100, 07/14/2010, SEA @ PHO
Three-Point Field Goals	14, 09/06/2012, TUL @ SEA (3 Times)
	34, 05/27/2012, SEA @ MIN
	33, 09/06/2008, MIN @ SEA
	43, 09/06/2008, MIN @ SEA
	23, 08/07/2010, TIL @ SEA (2 Times)
	39, 07/14/2010, SEA @ PHO
	57, 08/07/2010, TUL @ SEA (2 Times)
	29, 09/06/2012, TUL @ SEA
	17, 05/22/2010, SEA @ PHO (2 Times)
	29, 08/07/2011, SEA @ ATL
	12, 08/11/2012, UTA @ SEA
Points	111, 08/07/2010, TUL @ SEA (3 Times)

#### SEATTLE FRANCHISE OPPONENT LOWS

<b>REGULAR SEASON GAMES</b> Minutes
Three-Point Field Goals0, 06/17/2013, TUL @ SEA, (4 Times)
Three-Point Attempts
Free Throws1, 09/14/2008, SEA @ LA
Free Throw Attempts
Offensive Rebounds
Defensive Rebounds
Total Rebounds
Assists
Steals1, 09/18/2012, CHI @ SEA (4 Times)
Turnovers5, 06/30/2003, SEA @ CHA
Blocks
Points

#### SEATTLE FRANCHISE OPPONENT HIGHS

#### **REGULAR SEASON GAMES**

ILLUULAN JLAJUN UA	
Minutes	300,07/03/2001 WAS @ SEA
Field Goals	41,08/31/2013 SEA @ MIN (Twice)
Field Goal Attempts	98,07/14/2010 SEA @ PHO`
Three-Point Field Goals	s13,09/06/2012 TUL @ SEA (Twice)
Three-Point Attempts .	
Free Throws	
Free Throw Attempts	55,07/10/2000 SEA @ MIA
Offensive Rebounds	
Defensive Rebounds	
Total Rebounds	50,07/03/2001 WAS @ SEA
Assists	29,08/31/2013 SEA @ MIN (Twice)
	21,08/29/2009 ATL @ SEA
Turnovers	27,07/22/2009 LA @ SEA
	12,06/17/2011 IND @ SEA (Twice)
Points	107,07/14/2010 SEA @ PHO

#### SEATTLE FRANCHISE OPPONENT LOWS

#### **REGULAR SEASON GAMES**

Minutes
Field Goals10,07/10/2000 SEA @ MIA
Field Goal Attempts41,07/10/2000 SEA @ MIA
Three-Point Field Goals13, 09/06/2012, TUL @ SEA (Twice)
Three-Point Attempts1,06/19/2004 SEA @ SA
Free Throws 1,07/06/2007 SEA @ HOU (3 times)
Free Throw Attempts1,07/30/2000 MIA @ SEA
Offensive Rebounds1,06/30/2005 SEA @ SA (Twice)
Defensive Rebounds10,09/04/2008 SEA @ CHI (Twice)
Total Rebounds
Assists
Steals
Turnovers
BlocksÓ, 06/22/2013, TUL @ SEA (19 Times)
Points

## CONTINUED **TEAM HISTORY** MARGINS OF VICTORY

Longest Overtime Games (more than one OT) (chronological)           07/03/01         SEA         69 vs WAS         72 (4OT)         KeyArena           07/22/09         SEA         98 vs LA         87 (3OT)         KeyArena           08/29/09         SEA         91 vs ATL         84 (2OT)         KeyArena           07/14/10         SEA         111 at PHO 107 (3OT)         US Airways Center
Wins         by at least 30 points (chronological)           41         07/19/02         SEA         89 vs PHO 48         KeyArena           40         06/22/03         SEA         93 vs SA 53         KeyArena           36         08/06/03         SEA         92 vs LA 56         KeyArena           32         08/01/04         SEA         87 vs CHA 55         KeyArena           30         06/23/06         SEA         91 vs SA 57         KeyArena           37         07/22/06         SEA         91 at NY 54         Madison Square Garden           31         07/01/07         SEA         82 at LA 47         STAPLES Center           46         08/07/10         SEA         11 vs TUL 65         KeyArena
Losses by at least 30 points (chronological)           30         06/01/00         SEA 47 vs HOU 77         KeyArena           33         06/07/00         SEA 49 at PHO 82         America West Arena           30         07/06/00         SEA 50 at HOU 80         Compaq Center           33         08/09/00         SEA 46 at SAC 79         ARCO Arena           32         07/20/08         SEA 57 at WAS 89         Verizon Center           33         05/26/13         SEA 69 at LA 102         STAPLES Center
Largest Lead at any point in the game (minimum 35) (chronological)           41         07/19/02         SEA 89 vs PHO 48         KeyArena           40         06/22/03         SEA 93 vs SA 53         KeyArena           36         08/06/03         SEA 92 vs LA 56         KeyArena           36         08/01/04         SEA 87 vs CHA 55         KeyArena           38         07/22/06         SEA 91 at NY 54         Madison Square Garden           37         07/10/07         SEA 82 at LA 47         STAPLES Center           35         05/30/10         SEA 84 at SA 56         AT&T Center           41         06/06/10         SEA 97 vs PHO 74         KeyArena           52         08/07/10         SEA 111 vs TUL 65         KeyArena
Largest Deficit at any point in the game (minimum 30) (chronological) $32$ $06/01/00$ SEA 47 vs HOU 77KeyArena $33$ $06/07/00$ SEA 49 at PHO 82America West Arena $32$ $07/06/00$ SEA 50 at HOU 80Compaq Center $37$ $08/09/00$ SEA 46 at SAC 79ARCO Arena $31$ $07/09/06$ SEA 62 vs IND 74KeyArena $32$ $07/20/08$ SEA 57 at WAS 89Verizon Center $31$ $06/28/09$ SEA 55 at LA 82STAPLES Center $32$ $08/13/10$ SEA 68 at CT 88Mohegan Sun Arena $30$ $06/09/11$ SEA 67 at MIN 92Target Center $32$ $07/29/11$ SEA 69 at LA 102STAPLES Center $34$ $07/17/13$ SEA 59 vs TUL 86KeyArena $31$ $08/04/13$ SEA 72 at MIN 90Target Center $31$ $08/09/13$ SEA 56 vs SA 77KeyArena
(Final Margin / Team's Largest Lead / Opponent's Largest Lead)         10       12       11 06/04/2002 SEA       78 vs MIN 68 (OT) KeyArena         19       22       13 09/08/2004 SEA       86 vs DET 67       KeyArena         15       19       13 09/15/2004 SEA       73 vs PHO 58       KeyArena         10       12       14 05/27/2005 SEA       79 vs HOU 69       KeyArena         13       14       11 06/15/2006 SEA       74 at CHI 61       UIC Pavilion         13       13       22 05/19/2007 SEA       82 vs HOU 69       KeyArena         12       12       06/12/2007 SEA       82 vs HOU 69       KeyArena         12       12       06/12/2007 SEA       82 vs HOU 69       KeyArena         12       12       06/12/2007 SEA       82 vs HOU 69       KeyArena         12       12       05/20/2008 SEA       74 vs SAC 62       KeyArena         12       12       03 05/20/2008 SEA       96 vs MIN 71       KeyArena         12       13       06/27/2010 SEA       83 at TUL 72       BOK Center         10       10       12 08/10/2010 SEA       80 at ATL 70       Philips Arena
Games won by at least 10 points after trailing by at least 10 points (chronological)(Final Margin / Team's Largest Lead / Opponent's Largest Lead)141814181814/08/15/2003 SEA18131805/21/2005 SEA2007/17/2007 SEA19132007/17/2007 SEA10132007/17/2007 SEA10132007/17/2007 SEA10132007/17/2007 SEA2007/17/2007 SEA

 (Final Margin / Jeam's Largest Lead / Opponent's Largest Lead)

 14
 18
 14 08/15/2003 SEA 50 at PHO 64
 America West Arena

 18
 13
 18 05/21/2005 SEA 50 vs LA 68
 KeyArena

 10
 13
 20 07/17/2007 SEA 79 at PHO 89
 US Airways Center

 10
 10
 12 06/04/2008 SEA 67 at DET 77
 The Palace of Auburn Hills

 13
 16
 13 08/15/2013 SEA 66 vs CHI 79
 KeyArena

StormBasketball.com

## CONTINUED TEAM HISTORY **FRANCHISE WINNING / LOSING STREAKS**

All Games / Winning Streaks (Can Span Seasons)	Pood Comes / Winning Streaks (Con Span Seasons)
13 06/18/2010:07/30/2010	Road Games / Winning Streaks (Can Span Seasons)
	6 06/18/2010:07/20/2010
7 06/29/2008:07/18/2008	5 07/22/2006:08/08/2006
6 06/03/2004:06/19/2004	
6 07/15/2005:07/31/2005	4 06/05/2004:06/19/2004
6 08/11/2007:05/22/2008	2 06/04/2001:06/09/2001
6 08/18/2009:09/01/2009	
0 00/10/2005	2 06/22/2001:06/25/2001
	2 06/02/2002:06/14/2002 2 06/17/2003:06/19/2003
All Games / Winning Streaks (Single Season)	2 06/17/2003:06/19/2003
13 06/18/2010:07/30/2010	
7 06/29/2008:07/18/2008	2 09/13/2004:06/02/2005 2 08/23/2005:05/25/2006
	2 08/23/2005:05/25/2006
6 06/03/2004:06/19/2004	2 06/14/2006:06/15/2006
6 07/15/2005:07/31/2005	
6 08/18/2009:09/01/2009	2 07/08/2008:07/18/2008
0 08/18/2009.09/01/2009	2 07/08/2008:07/18/2008 2 09/02/2008:09/04/2008
	2 08/18/2009:09/01/2009
All Games / Losing Streaks (Can Span Seasons)	
8 06/15/2000:07/03/2000	2 09/12/2009:05/22/2010
	2 05/30/2010:06/05/2010
7 07/07/2001:07/21/2001	2 09/02/2011:09/03/2011
6 07/06/2000:07/19/2000	
5 08/12/2003:08/20/2003	2 06/15/2012:06/26/2012
	2 07/13/2012:09/08/2012
	2 06/16/2013:06/21/2013
4 07/25/2000:07/30/2000	
4 07/27/2001:08/04/2001	2 08/06/2013:08/23/2013
4 08/10/2001:05/30/2002	Road Games / Winning Streaks (Single Season)
4 08/13/2002:05/30/2003	
4 06/24/2005:06/30/2005	6 06/18/2010:07/20/2010
	5 07/22/2006:08/08/2006
4 06/03/2012:06/13/2012	4 07/25/2002:08/01/2002
4 09/11/2012:09/16/2012	
All Games / Losing Streaks (Single Season)	2 06/04/2001:06/09/2001
	2 06/22/2001:06/25/2001
8 06/15/2000:07/03/2000	
7 07/07/2001:07/21/2001	2 06/02/2002:06/14/2002
6 07/06/2000:07/19/2000	2 06/17/2003:06/19/2003
	2 06/14/2006:06/15/2006
5 08/12/2003:08/20/2003	
4 05/31/2000:06/07/2000	2 07/08/2008:07/18/2008
4 07/25/2000:07/30/2000	2 09/02/2008:09/04/2008
	2 08/18/2009:09/01/2009
4 07/27/2001:08/04/2001	
4 06/24/2005:06/30/2005	2 05/30/2010:06/05/2010
4 06/03/2012:06/13/2012	2 09/02/2011:09/03/2011 2 06/15/2012:06/26/2012
	2 06/15/2012:06/26/2012
4 09/11/2012:09/16/2012	
	2 07/13/2012:09/08/2012
Home Games / Winning Streaks (Can Span Seasons)	2 06/16/2013:06/21/2013
18 05/16/2010:06/04/2011	2 08/06/2013:08/23/2013
15 06/20/2008:07/09/2009	Dond Comes / Losing Churches (Com Curry Comercia)
10 07/15/2005:05/21/2006	Road Games / Losing Streaks (Can Span Seasons)
10 08/04/2007:06/11/2008	
	10 07/06/2000:06/03/2001
8 06/22/2003:08/08/2003	9 07/18/2003:06/01/2004
8 06/17/2011:08/11/2011	
	8 07/07/2001:08/11/2001
Home Comes ( Minning Streeks (Single Seeson)	6 05/24/2008:06/24/2008
Home Games / Winning Streaks (Single Season)	6 05/22/2012:06/13/2012
17 05/16/2010:08/21/2010	0 03/22/2012.00/13/2012
10 06/20/2008:09/12/2008	
9 07/15/2005:08/27/2005	
	Road Games / Losing Streaks (Single Season)
8 06/22/2003:08/08/2003	9 07/06/2000:08/09/2000
8 06/17/2011:08/11/2011	
0 00/17/2011.00/11/2011	8 07/07/2001:08/11/2001
	7 07/18/2003:08/20/2003
Home Comes / Losing Streaks (Con Spon Second)	6 05/24/2008:06/24/2008
Home Games / Losing Streaks (Can Span Seasons)	
7 06/15/2000:07/19/2000	6 05/22/2012:06/13/2012
4 06/30/2001:07/20/2001	
4 07/16/2006:07/30/2006	
3 08/10/2001:05/30/2002	
3 06/09/2002:06/18/2002	
3 08/18/2012:08/23/2012	
Home Games / Losing Streaks (Single Season)	

## Games / Losing Streaks (Single Season) 06/15/2000:07/19/2000 06/30/2001:07/20/2001 07/16/2006:07/30/2006 06/09/2002:06/18/2002 08/18/2012:08/23/2012 7 4 3 3

## CONTINUED TEAM HISTORY FRANCHISE RECORDS

#### Most Home Wins, Season

#### **Best Home Percentage, Season**

1.000, 2010 .941, 2008 .882, 2011 .823, 2005

#### Worst Home Percentage, Season

.250, 2000 .312, 2001 .470, 2006 .529, 2013 .588, 2012

#### Most Road Wins, Season

11 in 2010, 2008 10 in 2006 8 in 2013 7 in 2009, 2004

#### **Best Road Percentage, Season** .647, 2010

.588, 2006 .470, 2013 .437, 2002

#### Worst Road Percentage, Season

.125, 2000 .294, 2003, 2007 .312, 2001 .352, 2005, 2008, 2011, 2012

## Best Month by Percentage .540, September .538, August

## Worst Month by Percentage

.524, July .529, May .533, June

#### Most Overtime Games. Season 6,2009

**Fewest Overtime Games, Season** 0, 2006, 2008, 2011

**Most Overtime Wins, Season** 3,2009

Most Overtime Losses, Season 0, 2003, 2005, 2006, 2007, 2008, 2011

#### Most Overtime Periods, Game 4, 07/03/01, SEA 69, WAS

Highest Average PPG, Season 81.8 (2781) in 2010 80.4 (2734) in 2007 77.8 (2644) in 2006 74.8 (2544) in 2009 73.5 (2498) in 2005

### Lowest Average PPG, Season

56.9 (1822) in 2000 60.0 (1921) in 2001 68.4 (2188) in 2002 70.2 (2388) in 2003

### **Most Points Scored, Season**

2781 in 2010 2734 in 2007 2644 in 2006

#### Most points scored in a game

111, 8/4/2007, SEA vs. PHO 111, 7/14/2010, SEA at PHO (3 OT) 111, 8/7/2010, SEA vs. TUL 101, 9/6/2012, SEA vs. TUL 100, 5/23/2007, SEA vs. PHO 99, 7/9/2011, SEA vs. LA 98, 7/22/2009, SEA vs. LA (3 OT) 97, 6/2/2006, SEA vs. PHO 97, 8/17/2007, SEA vs. LA 97, 6/6/2010, SEA vs. PHO

Most points scored, first half 61, 08/04/2007 SEA 111 vs PHO 101 60, 08/07/2010 SEA 111 vs TUL 65 55, 05/23/2007 SEA 100 vs PHO 87 55, 06/19/2009 SEA 90 vs MIN 62 55, 07/30/2010 SEA 80 vs CHI 60 54, 05/25/2006 SEA 94 at PHO 81 53, 06/02/2006 SEA 97 vs PHO 87 53, 08/08/2006 SEA 97 vs PHO 87 53, 08/08/2006 SEA 81 at DET 79 53, 06/15/2012 SEA 86 at TUL 73 53 09/06/2012 SEA 101 vs TUL 74 53, 09/06/2012 SEA 101 vs TUL 74

Most points scored, second half 61, 09/06/2008 SEA 96 vs MIN 88 61, 07/09/2011 SEA 99 vs LA 80 60, 08/17/2007 SEA 97 vs LA 77 56, 08/06/2003 SEA 92 vs LA 56 55, 05/25/2010 SEA 82 vs WAS 76 55, 06/18/2010 SEA 92 at NY 84 54 07/25/2006 SEA 91 at PHO 85 54, 07/25/2006 SEA 91 at PHO 85 53, 05/22/2004 SEA 93 vs LA 67 53, 05/27/2005 SEA 79 vs HOU 69 53, 06/27/2010 SEA 83 at TUL 72 53, 07/27/2010 SEA 91 vs PHO 85

Most points scored, quarter 40, 08/04/2007 SEA 111 vs PHO 101 (1st) 37, 06/06/2010 SEA 97 vs PHO 74 (3rd) 36, 05/25/2010 SEA 82 vs WAS 76 (4th) 35, 05/20/2008 SEA 74 vs SAC 62 (4th) 35, 06/09/2011 SEA 74 vs MIN 81 (4th) 34, 06/21/2009 SEA 93 at PHO 84 (1st) 33, 09/06/2008 SEA 96 vs MIN 88 (3rd) 33, 06/29/2010 SEA 86 vs SA 72 (3rd)

## Most points scored, OT 18, 6/18/2013, SEA vs. WAS (1st OT period) 16, 7/22/2009, SEA vs. LA (3rd OT period)

**Fewest Points Scored, Season** 

1822 in 2000 1921 in 2001 2188 in 2002

**Fewest Points Scored, Game** 36, 6/14/2001, SEA vs. CLE 38, 7/7/2001, SEA at CHA 42, 7/10/2000, SEA at MIA 43, 6/19/2001, SEA at POR 45, 7/14/2000, SEA at IND 46, 8/9/2000, SEA at SAC 47, 6/1/2000, SEA vs. HOU 47, 8/19/2003, SEA at HOU 48, 9/14/2008, SEA at LA 48, 9/12/2012, SEA at IND

#### Fewest Points Scored, First Half

17, 07/10/2000 SEA 42 at MIA 59 17, 07/07/2001 SEA 38 at CHA 48 18, 09/14/2008 SEA 48 at LA 65 19, 07/06/2000 SEA 50 at HOU 80 19, 07/14/2000 SEA 45 at IND 64 19, 08/13/2002 SEA 51 at SAC 59 19, 07/09/2013 SEA 57 at NY 66

**Fewest Points Scored, Second Half** 9, 06/14/2001 SEA 36 vs CLE 58 14, 08/15/2003 SEA 50 at PHO 64 17, 06/07/2000 SEA 49 at PHO 82 17, 06/19/2001 SEA 43 at POR 58 17, 07/20/2007 SEA 58 at CT 76 18, 07/09/2002 SEA 59 at HOU 67 19, 08/19/2003 SEA 47 at HOU 52 21, 07/07/2001 SEA 38 at CHA 48 21, 08/13/2011 SEA 63 vs ATL 92

Fewest Points Scored, Quarter 4, 06/13/2007 SEA 62 at IND 90 (2nd) 4, 06/14/2013 SEA 59 at ATL 68 (3rd) 5, 09/05/2009 SEA 68 at MIN 76 (1st) 6, 06/03/2008 SEA 63 at NY 77 (1st) 6, 09/14/2008 SEA 48 at LA 65 (1st) 6, 08/15/2013 SEA 66 vs CHI 79 (4th) 7, 06/17/2010 SEA 65 at IND 72 (2nd) 7, 07/02/2013 SEA 69 at CHI 60 (1st) 7, 07/06/2013 SEA 59 at WAS 62 (1st) 7, 07/09/2013 SEA 57 at NY 66 (1st)

#### **Fewest Points Scored, OT**

2, 8/22/2000, SEA vs. LA 2, 7/3/2001, SEA vs. WAS

#### Most FG Made, Season

## Most FG Made, Game

40, 7/14/2010, SEA at PHO (3 OT) 40, 8/7/2010, SEA vs. TUL 39, 7/22/2006, SEA at NY 38, 7/5/2008, SEA vs. MIN 37, 8/6/2003, SEA vs. LA 37, 5/25/2006, SEA at PHO 37, 5/23/2000, SEA at WAS (OT) 37, 7/24/2007, SEA at WAS (OT) 37, 8/4/2007, SEA vs. PHO 37, 8/29/2009, SEA vs. ATL (2 OT) 37, 5/22/2010, SEA at PHO (OT) 37, 9/6/2012, SEA vs. TUL

### Fewest FG Made, Season

667 in 2000 689 in 2001 794 in 2002

#### Fewest FG Made, Game

Fewest FG Made, Game 13, 7/10/2000, SEA at MIA 13,7/27/2001, SEA vs. PHO 14, 6/14/2001, SEA vs. CLE 14, 6/19/2001, SEA at POR 14, 7/7/2001, SEA at CHA 15, 6/10/2000, SEA at CLE 15, 6/30/2000, SEA vs. MIN 16, 6/7/2000, SEA vs. SAC 16, 7/14/2000, SEA vs. SAC

#### Most FG Attempted, Season

2228 in 2010 2210 in 2007 2124 in 2006 2116 in 2009 2112 in 2008

Most FG Attempted, Game 100, 7/14/2010, SEA at PHO (3 OT) 94, 5/22/2010, SEA at PHO (OT) 90, 7/22/2009, SEA vs. WAS (4 OT) 90, 7/22/2009, SEA vs. AtA (3 OT) 83, 8/29/2009, SEA vs. AtA (2 OT) 81, 8/7/2010, SEA vs. TUL 79, 7/24/2007, SEA at WAS (OT) 78, 8/14/2001, SEA vs. SAC 78, 5/22/2008, SEA at PHO 77, 6/30/2005, SEA at SA 77, 8/4/2007, SEA vs. PHO

#### Fewest FG Attempted, Season

1740 in 2000 1821 in 2001 1948 in 2002 2006 in 2012

#### Fewest FG Attempted, Game

42, 7/7/2001, SEA at CHÁ 43, 6/10/2000, SEA at CLE 43, 7/10/2000, SEA at MIA 43, 7/21/2000, SEA vs. MIN 43, 7/21/2000, SEA vs. MIN 43, 7/15/2004, SEA at SAC 44, 6/30/2000, SEA vs. MIN 46, 6/15/2000, SEA vs. SAC 46, 7/14/2000, SEA at IND 46, 6/5/2004, SEA at SAC 47, 6/19/2001, SEA at POR 47, 8/20/2013, SEA at CT 47, 8/29/2013, SEA vs. CT

#### Highest FG Percentage, Season

.452 in 2006 .445 in 2010 .439 in 2005 .438 in 2011

His mi 2011 Highest FG Percentage, Game .597 (37 for 62) = 9/6/2012, SEA vs. TUL .587 (27 for 46) = 6/5/2004, SEA at SAC .582 (32 for 55) = 9/8/2012, SEA at TUL .576 (38 for 66) = 7/5/2008, SEA vs. MIN .574 (39 for 68) = 7/22/2006, SEA at NY .569 (33 for 58) = 6/14/2002, SEA at PHO .565 (35 for 62) = 6/12/2009, SEA at MIN .563 (27 for 48) = 6/24/2012, SEA vs. WAS .556 (30 for 54) = 7/6/2010, SEA vs. CHI Lowert EG Decontage

#### Lowest FG Percentage, Season

.378 in 2001 .383 in 2000 .408 in 2002

#### Lowest FG Percentage, Game

Lowest FG Percentage, Game .237 (18 for 76) = 5/21/2005, SEA vs. LA .241 (13 for 54) = 7/27/2001, SEA vs. PHO .276 (16 for 58) = 6/7/2000, SEA at PHO .280 (14 for 50) = 6/14/2001, SEA vs. CLE .284 (19 for 67) = 6/15/2002, SEA at UTA .288 (21 for 73) = 6/1/2004, SEA at LA .290 (18 for 63) = 8/10/2004, SEA at LA 290 (18 for 62) = 8/10/2001, SEA vs. MIN .295 (18 for 61) = 7/11/2001, SEA at NY .295 (18 for 61) = 9/4/2004, SEA at PHO .297 (22 for 74) = 8/9/2007, SEA at DET

## Most 3-point FG Made, Season 246 in 2010

238 in 2012 224 in 2007 196 in 2013

Most 3-point FG Made, Game 14, 7/22/2009, SEA vs. LA (3 OT) 14, 5/27/2012, SEA at MIN 14, 9/6/2012, SEA vs. TUL 13, 7/11/2002, SEA vs. TUL 13, 8/4/2007, SEA vs. PHO 13, 9/9/2011, SEA vs. PHO 12, 8/5/2011, SEA vs. CT 12, 6/15/2012, SEA at TUI 12, 6/15/2012, SEA at TUL

## Fewest 3-point FG Made, Season 109 in 2000

128 in 2001 142 in 2005

### Fewest 3- FG Made, Game

0, 7/14/2000, SEA at IND 0, 6/12/2005, SEA at CHA 0, 6/1/2008, SEA vs. HOU 0, 6/7/2013, SEA vs. TUL

## Most 3-point FG Attempted, Season 679 in 2012

667 in 2010 639 in 2007 599 in 2011

#### Most 3- FG Attempted, Game

34, 5/27/2012, SEA at MIN 32, 5/21/2005, SEA vs. LA 32, 7/22/2009, SEA vs. LA (3 OT) 30, 6/9/2012, SEA at SA 28, 7/14/2010, SEA at PHO (3 OT)

#### Fewest 3-point FG Attempted, Season

364 in 2000 412 in 2001 429 in 2005 439 in 2004

#### Fewest 3-FG Attempted, Game

3, 9/12/2004, SEA at CT 5, 9/2/2008, SEA at ATL 6, 7/14/2000, SEA at IND 6, 7/14/2001, SEA at IND 6, 7/15/2001, SEA at POR 6, 7/15/2004, SEA at SAC 6, 6/4/2005, SEA at SAC 6, 6/8/2005, SEA at DET 6, 6/12/2005, SEA at CHA

#### Highest 3-point FG Percentage, Season

.380 in 2002 .369 in 2010 .360 in 2002 .356 in 2011

**Highest 3-FG Percentage, Game** .750 (6 for 8) = 7/23/2003, SEA vs. NY .700 (7 for 10) = 7/25/2003, SEA vs. PHO .700 (14 for 20) = 9/6/2012, SEA vs. TUL .692 (9 for 13) = 7/21/2000, SEA vs. MIN .667 (10 for 15) = 6/25/2010, SEA vs. IND .667 (8 for 12) = 7/6/2010, SEA vs. NY .667 (6 for 9) = 6/21/2013, SEA at SA

#### Lowest 3-point FG Percentage, Season

.299 in 2000 .311 in 2001 .316 in 2008

Lowest 3- FG Percentage, Game .167 (4 for 24) = 5/22/2010, SEA at PHO (OT) .182 (4 for 22) = 7/20/2007, SEA at CT .182 (4 for 22) = 6/6/2012, SEA at MIN .182 (4 for 22) = 6/30/2012, SEA at MY .188 (6 for 32) = 5/21/2005, SEA vs. LA .200 (4 for 20) = 6/20/2010, SEA vs. SA .200 (4 for 20) = 6/17/2011, SEA vs. IND .200 (4 for 20) = 6/19/2011, SEA at LA .200 (4 for 20) = 6/19/2011, SEA at LA

#### Most FT Made, Season

582 in 2007 562 in 2006 555 in 2009 552 in 2008 551 in 2010

Most FT Made, Game 33, 9/6/2008, SEA vs. MIN 32, 8/3/2006, SEA vs. WAS 31, 6/4/2005, SEA vs. IND 30, 8/5/2006, SEA vs. CHA 30, 6/19/2009, SEA vs. MIN 30, 8/1/2009, SEA vs. SA (OT) 30, 5/16/2010, SEA vs. LA 30, 6/26/2012, SEA at WAS

#### Fewest FT Made, Season

379 in 2000 415 in 2001 418 in 2002 439 in 2011

#### Fewest FT Made. Game

Fewest FT Made, Game 1, 9/14/2008, SEA at LA 2, 7/6/2005, SEA at PHO 2, 7/5/2011, SEA at IND 3, 8/6/2005, SEA at ND 4, 6/26/2002, SEA at PHO 4, 7/9/2002, SEA at HOU 4, 8/19/2003, SEA at HOU 4, 9/12/2012, SEA at IND 4, 9/16/2012, SEA vs. CHI 4, 8/15/2013, SEA vs. CHI

#### Most FT Attempted, Season

728 in 2008 715 in 2007 712 in 2006 707 in 2009

Most FT Attepted, Game 43, 9/6/2008, SEA vs. MIN 39, 6/26/2012, SEA at WAS 38, 8/3/2006, SEA vs. WAS 38, 6/1/2008, SEA vs. HOU 38, 6/19/2009, SEA vs. MIN 37, 6/4/2005, SEA vs. IND 37, 7/31/2005, SEA vs. LA 37, 8/1/2009, SEA vs. LA

#### Fewest FT Attempted, Season

379 in 2000 543 in 2002 549 in 2011 567 in 2003

#### Fewest FT Attempted, Game

2, 7/6/2005, SEA at PHO 2, 9/14/2008, SEA at LA 4, 8/6/2005, SEA at NY 4, 7/5/2011, SEA at IND 5, 9/16/2012, SEA vs. CT 5, 8/15/2013, SEA vs. CHI

#### **Highest FT Percentage, Season**

.820 in 2013 .814 in 2007 .800 in 2011 .793 in 2010

Highest FT Percentage, Game 1.000 (8 for 8) = 7/12/2002, SEA vs. CLE 1.000 (6 for 6) = 7/23/2002, SEA at HOU 1.000 (21 for 21) = 7/1/2006, SEA vs. MIN 1.000 (16 for 16) = 8/1/2006, SEA at MIN 1.000 (13 for 13) = 7/17/2010, SEA at PHO 1.000 (15 for 15) = 7/17/2010, SEA at MIN 1.000 (9 for 9) = 7/16/2011, SEA at MIN 1.000 (12 for 12) = 7/11/2012, SEA vs. ATL .963 (26 for 27) = 6/18/2010, SEA at NY .958 (23 for 24) = 6/18/2013, SEA vs. WAS (OT)

#### Lowest FT Percentage, Season

.676 in 2000 .685 in 2001 .751 in 2012 .758 in 2008

Lowest FT Percentage, Game .412 (14 for 34) = 7/21/2000, SEA vs. MIN .429 (6 for 14) = 8/9/2000, SEA at SAC .438 (7 for 16) = 8/4/2001, SEA at LA .438 (7 for 16) = 7/14/2011, SEA at SA .462 (6 for 13) = 7/13/2001, SEA vs. HOU .484 (15 for 31) = 6/15/2000, SEA vs. SAC .500 (7 for 14) = 7/30/2001, SEA at HOU .500 (11 for 22) = 7/20/2008, SEA at WAS .519 (14 for 27) = 8/11/2001, SEA at POR

#### Most Rebounds. Season

1234 in 2010 1164 in 2007 1162 in 2008 1148 in 2006 1104 in 2009

Most Rebounds, Game 57, 7/14/2010, SEA at PHO (3 OT) 57, 8/7/2010, SEA vs. TUL 52, 6/11/2008, SEA vs. PHO 49, 7/19/2002, SEA vs. PHO 48, 8/9/2002, SEA vs. POR 48, 7/1/2007, SEA vs. NY 48, 5/22/2010, SEA vs. NY 48, 8/11/2013, SEA vs. SA 47, 7/14/2006, SEA vs. NY 47, 7/14/2006, SEA vs. NY 47, 7/12/2008, SEA vs. LA 47, 6/6/2010, SEA vs. PHO

#### **Fewest Rebounds, Season**

793 in 2000 891 in 2001 995 in 2002 1030 in 2013

#### Fewest Rebounds, Game

15, 8/9/2000, SEA at SAC 16, 6/30/2001, SEA at SAC 16, 6/30/2001, SEA vs. SAC 17, 7/10/2000, SEA at MIA 19, 7/1/2000, SEA vs. UTA 19, 7/10/2001, SEA at CLE 19, 9/18/2004, SEA vs. LA

Most Offensive Rebounds, Season

394 in 2010 362 in 2002 350 in 2004 344 in 2007 342 in 2003

#### Most Offensive Rebounds, Game

23, 6/11/2008, SEA vs. PHO 23, 8/7/2010, SEA vs. TUL 23, 8/7/2010, SEA vs. TOL 20, 7/19/2002, SEA vs. PHO 20, 6/1/2004, SEA at LA 20, 6/30/2005, SEA at SA 20, 5/27/2010, SEA at CHI 19, 6/15/2002, SEA at UTA 19, 6/15/2004, SEA at NY

#### Fewest Offensive Rebounds, Season

228 in 2012 256 in 2000 269 in 2011 272 in 2013

#### Fewest Offensive Rebounds, Game

2, 7/25/2000, SEA at HOU 2, 7/27/2000, SEA at LA 2, 6/7/2008, SEA vs. DET 2, 8/7/2011, SEA at ATL 2, 6/24/2012, SEA vs. WAS 3, 7/10/2000, SEA at MIA 3, 6/5/2004, SEA at SAC 3, 8/8/2009, SEA vs. NY 3, 8/23/2011, SEA vs. N 3, 6/13/2012, SEA at CHI 3, 8/18/2012, SEA vs. LA 3, 8/21/2012, SEA vs. MIN

#### Most Defensive Rebounds, Season 855 in 2012

840 in 2010 822 in 2008 821 in 2006 820 in 2007

#### Most Defensive Rebounds, Game

39, 7/14/2010, SEA at PHO (3 OT) 38, 7/14/2006, SEA vs. NY 36, 8/23/2005, SEA at SA 35, 7/25/2003, SEA vs. PHO 34, 8/9/2002, SEA vs. POR 44, 8/9/2010, SEA vs. POR 34, 8/7/2010, SEA vs. TUL 34, 9/18/2012, SEA vs. CHI

#### **Fewest Defensive Rebounds, Season**

537 in 2000 585 in 2001 633 in 2002 709 in 2004

#### Fewest Defensive Rebounds, Game

10, 8/9/2000, SEA at SAC 11, 7/1/2000, SEA vs. UTA 11, 7/5/2002, SEA at CLE 11, 6/30/2003, SEA at CHA 11, 6/6/2009, SEA at SAC

#### Most Assists, Season

636 in 2010 577 in 2012 552 in 2004 548 in 2003 545 in 2011

Most Assists, Game 29, 9/6/2012, SEA vs. TUL 26, 7/5/2008, SEA vs. MIN 26, 6/6/2010, SEA vs. PHO 26, 7/14/2010, SEA at PHO (3 OT) 25, 6/12/2007, SEA at CHI 25, 9/8/2012, SEA at TUL

#### Fewest Assists, Season

390 in 2000 412 in 2001 469 in 2013 514 in 2006, 2002

#### Fewest Assists, Game

5, 7/10/2000, SEA at MIA 5, 7/27/2001, SEA vs. PHO 5, 6/28/2013, SEA vs. NY 6, 6/19/2001, SEA at POR

### **Most Steals, Season**

302 in 2004 282 in 2002 281 in 2010 276 in 2009

#### Most Steals, Game

17, 9/12/2009, SEA at SA 17, 5/22/2010, SEA at PHO (OT) 16, 6/25/2001, SEA at UTA 16, 9/10/2004, SEA at MIN 15, 7/21/2000, SEA vs. MIN 15, 8/9/2000, SEA at SAC 15, 7/20/2002, SEA vs. HOU 15, 5/20/2004, SEA vs. MIN

#### Fewest Steals, Season

201 in 2005 205 in 2013, 2012 232 in 2006, 2003

Fewest Steals, Game 1, 6/22/2005, SEA vs. CT 1, 6/28/2005, SEA at HOU 1, 7/25/2006, SEA at PHO 1, 9/18/2012, SEA vs. CHI 2, 7/7/2001, SEA at CHA 2, 8/20/2005, SEA at SAC 2, 8/20/2005, SEA at SAC 2, 6/4/2006, SEA vs. SA 2, 7/6/2010, SEA vs. NY 2, 7/8/2012, SEA vs. PHO 2, 5/26/2013, SEA at LA 2, 6/2/2013, SEA vs. PHO 2, 8/1/2013, SEA vs. PHO

#### **Most Blocked Shots, Season**

158 in 2005 151 in 2007, 2002 150 in 2009 140 in 2008 138 in 2003

Most Blocked Shots, Game 12, 8/11/2002, SEA vs. UTA 11, 9/13/2004, SEA at IND 11, 7/31/2007, SEA vs. SAC 10, 8/8/2003, SEA vs. MIN 10, 6/12/2007, SEA at CHI

#### Fewest Blocked Shots, Season

84 in 2013 93 in 2000 101 in 2012 117 in 2011

#### **Fewest Blocked Shots, Game** 0, Many Times

#### Most Turnovers, Season

578 in 2012 570 in 2006 555 in 2009 547 in 2011

#### Most Turnovers, Game

29, 8/7/2011, SEA at ATL 28, 7/9/2006, SEA vs. IND 28, 8/29/2009, SEA vs. ATL (2 OT) 28, 9/12/2012, SEA at IND 27, 5/18/2012, SEA vs. LA 26, 8/3/2010, SEA at TUL 26, 7/6/2013, SEA at WAS

#### **Fewest Turnovers, Season**

431 in 2001 465 in 2003 477 in 2002 499 in 2004

#### Fewest Turnovers, Game

Fewest Turnovers, Game 5, 6/30/2003, SEA at CHA 6, 6/6/2002, SEA vs. CHA 6, 8/23/2003, SEA vs. HOU 7, 6/10/2003, SEA vs. IND 7, 6/14/2003, SEA vs. MIN 7, 8/1/2004, SEA vs. CHA 7, 8/7/2007, SEA at MIN

#### Most Personal Fouls, Season

710 in 2009 704 in 2010 684 in 2008 682 in 2006

## Most Personal Fouls, Game

Nost Personal Fours, Gar 35, 7/10/2000, SEA at MIA 31, 9/3/2009, SEA at WAS 30, 6/23/2000, SEA at POR 30, 5/24/2003, SEA at A 30, 6/21/2011, SEA at TUL 29, 8/17/2003, SEA vs. DET 29, 8/28/2008, SEA vs. HOU 29, 6/9/2009, SEA at IND 29, 6/9/2009, SEA at IND

**Fewest Personal Fouls, Season** 

602 in 2013, 2012 605 in 2001 620 in 2007

#### Fewest Personal Fouls, Game

6, 7/30/2000, SEA vs. MIA 8, 7/1/2007, SEA vs. NY 9, 6/22/2001, SEA at PHO 9, 8/25/2003, SEA vs. SAC 10, 8/16/2012, SEA vs. PHO

#### Most Disqualifications, Season

10 in 2009, 2005 8 in 2004, 2003 6 in 2001 5 in 2011, 2006, 2002

Most Disqualifications, Game 2, 6/9/2001, SEA at UTA 2, 6/21/2003, SEA at SAC 2, 6/21/2005, SEA at SAC 2, 6/28/2005, SEA at HOU 2, 7/9/2006, SEA vs. IND 2, 7/15/2009, SEA vs. DET 2, 7/19/2011, SEA at CHI

#### **Fewest Disgualifications, Season** 1 in 2007

2 in 2012 4 in 2010, 2008, 2000

#### **Fewest Disgualifications, Game** 0, Many Times

## CONTINUED TEAM HISTORY **OPPONENT FRANCHISE RECORDS**

#### **Highest Average PPG, Season**

77.9, 2007 75.7, 2006 73.9, 2010 73.3, 2013 72.8, 2009

#### Lowest Average PPG, Season

64.0, 2001 65.7, 2002 66.6, 2004 66.9, 2003 67.8, 2000

#### Most points scored in a game

Most points scored in a game 107, 7/14/2010, PHO vs. SEA (3 OT) 102, 5/26/2013, LA vs. SEA 101, 8/4/2007, PHO at SEA 101, 8/4/2009, PHO at SEA (OT) 97, 7/24/2007, WAS vs. SEA (OT) 97, 8/9/2007, DET vs. SEA 97, 8/31/2013, MIN vs. SEA 95, 8/17/2003, DET at SEA 95, 8/7/2007, MIN vs. SEA 94, 7/25/2008, PHO vs. SEA 94, 7/25/2008, PHO vs. SEA

#### Most points scored, first half

56, 07/27/2010 SEA 91 vs PHO 85 53, 05/26/2013 SEA 69 at LA 102 53, 08/31/2013 SEA 74 at MIN 97 52, 08/12/2006 SEA 72 at HOU 89 52, 05/22/2008 SEA 87 at PHO 83 52, 08/13/2010 SEA 68 at CT 88 52, 08/21/2012 SEA 73 vs MIN 86 50, 06/07/2005 SEA 69 at CT 81 50, 06/13/2007 SEA 62 at IND 90 50, 06/09/2011 SEA 74 vs MIN 81 50, 08/13/2011 SEA 63 vs ATL 92

Most points scored, second half 58, 08/17/2003 SEA 86 vs DET 95 58, 08/04/2007 SEA 111 vs PHO 101 54, 05/23/2007 SEA 100 vs PHO 87 54, 08/07/2007 SEA 74 at MIN 95 54, 08/18/2009 SEA 79 at DET 75 54, 08/18/2009 SEA 79 at DET 75 53, 06/30/2005 SEA 69 at SA 81 53, 08/16/2011 SEA 79 at PHO 81 52, 07/19/2005 SEA 87 vs NY 78 52, 06/04/2006 SEA 87 vs SA 89 52, 08/09/2007 SEA 70 at DET 97 52, 09/14/2012 SEA 66 at SA 90

Most Points Scored, Quarter 37, 08/07/2007 SEA 74 at MIN 95 (3rd) 35, 08/04/2007 SEA 111 vs PHO 101 (4th) 32, 06/04/2006 SEA 87 vs SA 89 (3rd) 32, 07/01/2006 SEA 92 vs MIN 75 (3rd) 32, 05/23/2007 SEA 100 vs PHO 87 (3rd) 32, 05/23/2007 SEA 66 vc CHI 70 (4th) 32, 08/15/2013 SEA 66 vs CHI 79 (4th)

#### Fewest Points Scored, Game

45, 6/3/2004, PHO at SEA 47, 6/25/2001, UTA vs. SEA 47, 6/2/2002, POR vs. SEA 47, 7/10/2007, LA vs. SEA 48, 7/7/2001, CHA vs. SEA 48, 7/19/2002, PHO at SEA 49, 6/29/2008, WAS at SEA 49, 8/28/2008, HOU at SEA 51, 6/21/2002, IND at SEA 51, 6/10/2003, IND at SEA 51, 5/29/2005, SA at SEA 51, 8/23/2005, SA vs. SEA

#### Fewest Points Scored, First Half

17, 06/25/2001 SEA 65 at UTA 47 18, 06/18/2000 SEA 53 vs UTA 56 18, 07/10/2000 SEA 42 at MIA 59

18, 06/10/2003 SEA 78 vs IND 51 18, 07/17/2003 SEA 67 at CT 65 19, 08/23/2005 SEA 78 at SA 51 19, 06/17/2011 SEA 68 vs IND 54 20, 08/01/2000 SEA 66 vs IND 60 20, 08/01/2000 SEA 66 vS IND 60 20, 06/02/2002 SEA 57 at POR 47 20, 07/01/2004 SEA 76 vS SA 52 20, 07/10/2007 SEA 82 at LA 47 20, 06/24/2012 SEA 72 vS WAS 55

#### Fewest Points Scored, Second Half

15, 07/03/2001 SEA 69 vs WAS 72 (4OT) 19, 07/07/2009 SEA 66 vs SA 53 20, 08/06/2000 SEA 66 vs POR 58 (OT) 20, 08/20/2013 SEA 77 vs LA 57 21, 07/22/2004 SEA 59 vs IND 54 21, 06/23/2006 SEA 87 vs SA 57 22, 06/22/2001 SEA 58 at PHO 55 22, 08/13/2002 SEA 51 at SAC 59 22, 06/03/2004 SEA 72 vs PHO 45 22, 07/06/2007 SEA 71 at HOU 55

#### Fewest Points Scored, Quarter

4, 08/20/2013 SEA 77 vs LA 57 (4th) 6, 07/13/2012 SEA 83 at PHO 64 (3rd) 7, 05/19/2007 SEA 82 vs HOU 69 (4th) 7, 05/30/2008 SEA 78 vs SA 57 (1st) 7, 07/07/2009 SEA 66 vs SA 53 (3rd)

#### Most FG Made, Season

987, 2007 940, 2006 916, 2013 892, 2005 888, 2010 885, 2011 882, 2009

### Most FG Made, Game

41, 7/14/2010, PHO vs. SEA (3 OT) 41, 8/31/2013, MIN vs. SEA 40, 8/13/2011, ATL at SEA 37, 7/24/2007, WAS vs. SEA (OT) 37, 8/13/2010, CT vs. SEA 37, 8/4/2013, MIN vs. SEA

#### Fewest FG Made, Season

753, 2001 778, 2000 783, 2002

## Fewest FG Made, Game

10, 7/10/2000, MIA vs. SEA 16, 7/4/2001, POR vs. SEA 16, 7/1/2002, LA at SEA 16, 7/11/2002, LA at SEA 16, 5/30/2008, SA at SEA 16, 8/28/2008, HOU at SEA 16, 7/17/2009, SAC vs. SEA 16, 6/17/2011, IND at SEA

#### Most FG Attempted, Season

2321, 2007 2244, 2012 2218, 2006 2164, 2008 2163, 2005 2152, 2010 2150, 2009

Most FG Attempted, Game 98, 7/14/2010, PHO vs. SEA (3 OT) 88, 7/1/2012, CT vs. SEA (OT) 87, 8/29/2009, ATL at SEA (2 OT) 82, 8/4/2009, PHO at SEA (OT) 79, 8/5/2006, CHA at SEA 78, 8/10/2010, ATL vs. SEA

#### Fewest FG Attempted, Season

1721, 2000 1750, 2001 1818, 2002 1989, 2004

#### Fewest FG Attempted, Game

41, 7/10/2000, MIA vs. SEA 42, 7/20/2003, MIN vs. SEA 43, 6/30/2001, SAC at SEA 44, 8/3/2000, PHO vs. SEA 44, 6/5/2003, SA vs. SEA 45, 5/24/2003, SA vs. SEA 46, 7/8/2000, ORL vs. SEA 46, 6/28/2001, MIN vs. SEA 46, 8/3/2001, UTA at SEA

#### **Highest FG Percentage, Season**

Algnest FC .452, 2000 .435, 2013 .431, 2002 .430, 2001 .428, 2004 .425, 2007

#### Highest FG Percentage, Game

Highest FG Percentage, Game .636 (28 for 44) = 8/3/2000, PHO vs. SEA .621 (36 for 58) = 5/26/2013, LA vs. SEA .608 (31 for 51) = 7/12/2009, CHI at SEA .588 (30 for 51) = 7/13/2005, WAS at SEA .588 (40 for 68) = 8/13/2011, ATL at SEA .577 (41 for 71) = 8/31/2013, MIN vs. SEA .576 (34 for 59) = 5/23/2006, HOU at SEA

#### Lowest FG Percentage, Season

.391, 2012 .398, 2008 .410, 2009 .412, 2005 .413, 2010 .414, 2003

Lowest FG Percentage, Game .244 (10 for 41) = 7/10/2000, MIA vs. SEA .270 (20 for 74) = 7/25/2003, PHO at SEA .276 (16 for 58) = 5/30/2008, SA at SEA .277 (18 for 65) = 7/21/2011, SA at SEA .279 (17 for 61) = 8/23/2005, SA vs. SEA .281 (16 for 57) = 8/28/2008, HOU at SEA .281 (18 for 64) = 6/3/2003, SAC at SEA

Most 3-point FG Made, Season 212, 2012 202, 2009 195, 2007 186, 2010 172, 2008 172, 2008 168, 2011

## Most 3-point FG Made, Game 13, 8/4/2009, PHO at SEA (OT)

13, 8/4/2009, PHO at SEA ( 13, 9/6/2012, TUL at SEA 12, 7/1/2009, PHO vs. SEA 12, 7/12/2009, CHI at SEA 12, 7/28/2009, SA vs. SEA 11, 6/10/2003, IND at SEA 11, 6/21/2006, PHO at SEA 11, 8/21/2007, PHO at SEA 11, 8/21/2012, MIN at SEA

#### Fewest 3-point FG Made, Season

102, 2002 117, 2000 125, 2001 133, 2005 139, 2004 140, 2013

#### Fewest 3- FG Made, Game

0, 6/28/2000, DET at SEA 0, 7/1/2000, UTA at SEA 0, 7/28/2000, PHO at SEA 0, 6/25/2001, UTA vs. SEA 0, 6/2/2002, POR vs. SEA 0, 6/26/2002, PHO vs. SEA 0, 5/27/2005, HOU at SEA 0, 8/14/2005, HOU vs. SEA 0, 8/28/2008, HOU vs. SEA 0, 8/28/2008, HOU at SEA 0, 8/29/2009, ATL at SEA (2 OT)

## Most 3-point FG Attempted, Season

620, 2012 585, 2009 556, 2010 539, 2008 528, 2007 484, 2006

Most 3- FG Attempted, Game 33, 9/6/2012, TUL at SEA 31, 6/11/2008, PHO at SEA 30, 5/23/2007, PHO at SEA 29, 7/28/2009, SA vs. SEA 29, 8/4/2009, PHO at SEA (OT) 29, 9/18/2012, CHI at SEA 28, 8/1/2009, SA at SEA (OT) 28, 7/14/2010, PHO vs. SEA (3 OT) 28, 7/14/2010, PHO vs. SEA (3 OT)

#### Fewest 3-point FG Attempted, Season

325, 2001 334, 2000 342, 2002 391, 2004 419, 2005

## Fewest 3-FG Attempted, Game 1, 6/19/2004, SA vs. SEA

1, 6/19/2004, SA vs. SEA 3, 6/28/2000, DET at SEA 3, 7/28/2000, PHO at SEA 3, 7/1/2004, SA at SEA 3, 5/27/2005, HOU at SEA 4, 7/1/2000, UTA at SEA 4, 6/2/2002, UTA at SEA 4, 6/9/2002, UTA at SEA 4, 7/24/2004, HOU at SEA 4, 8/14/2005, HOU vs. SEA 4, 6/2/2013, PHO at SEA

#### Highest 3-point FG Percentage, Season

.385, 2001 .369, 2007 .359, 2011 .355, 2004 .350 2000 .345, 2009 .342, 2012

### Highest 3-FG Percentage, Game

**FIGURES 3-FO PERCENTAGE, Game** .889 (8 for 9) = 7/21/2001, LA vs. SEA .750 (6 for 8) = 7/18/2001, MIN vs. SEA .750 (6 for 8) = 5/26/2013, LA vs. SEA .714 (5 for 7) = 8/3/2000, PHO vs. SEA .714 (5 for 7) = 5/23/2006, HOU at SEA .700 (7 for 10) = 7/17/2004, WAS at SEA (OT) .667 (8 for 12) = 5/28/2004, PHO vs. SEA .667 (8 for 12) = 8/20/2011 NV at SEA .667 (8 for 12) = 8/20/2011, NY at SEA .632 (12 for 19) = 7/12/2009, CHI at SEA

#### Lowest 3-point FG Percentage, Season .298.2002

.300,	2013
.317,	2005
.319,	2008
.332,	2003
	2010

.339, 2006

#### Lowest 3- FG Percentage, Game

.182	(4 for 22)	) = 7/2/2013, CHI vs. SEA
.185	(5 for 27	= 8/7/2010, TUL at SEA
.207	(6 for 29	= 9/18/2012, CHI at SEA
.208	(5 for 24	) = 8/27/2005, PHO at SEA
.208	(5 for 24	) = 8/27/2013, SA vs. SEA
.211	(4 for 19	) = 6/19/2009, MIN at SEA
.211	(4 for 19	= 8/22/2009, IND at SEA
		) = 7/18/2008, IND vs. SEA
.227	(5 for 22	) = 9/23/2012, PHO vs. SEA
.227	(5 for 22)	= 8/17/2013, IND at SEA

#### Most FT Made, Season

- 550, 2010 531, 2006 519, 2013 512, 2008 510, 2009 498, 2000

#### Most FT Made, Game

38, 7/10/2000, MIA vs. SEA 31, 6/15/2005, MIN at SEA (OT) 30, 8/12/2003, SA at SEA 28, 6/28/2000, DET at SEA 28, 8/11/2007, WAS at SEA 28, 6/21/2011, TUL vs. SEA 27, 6/23/2000, POR vs. SEA 27, 8/4/2007, PHO at SEA 27, 7/25/2008, PHO vs. SEA 27, 6/22/2012, SA at SEA

#### Fewest FT Made, Season

417, 2001 423, 2004 435, 2002 437, 2011 441, 2003

#### Fewest FT Made, Game

1, 7/30/2000, MIA at SEA 1, 8/25/2003, SAC at SEA 1, 7/6/2007, HOU vs. SEA 1, 7/6/2007, HOU vs. SEA 2, 7/22/2004, IND at SEA 2, 6/13/2012, CHI vs. SEA 3, 8/1/2002, LA vs. SEA 3, 7/3/2003, WAS at SEA 4, 6/18/2001, CHA at SEA 4, 6/10/2003, IND at SEA 4, 7/10/2007, LA vs. SEA 4, 7/10/2007, UL at SEA 4, 8/16/2012, PHO at SEA 4, 8/16/2012, PHO at SEA

#### Most FT Attempted, Season

707, 2006 702, 2010 680, 2008 671, 2009 654, 2000 646, 2005 648, 2013

#### Most FT Attepted, Game

55, 7/10/2000, MIA vs. SEA 38, 6/28/2000, DET at SEA 38, 9/3/2009, WAS vs. SEA 35, 5/24/2003, SA vs. SEA 35, 8/12/2003, SA at SEA 35, 6/1/2004, LA vs. SEA 35, 6/15/2005, MIN at SEA (OT)

#### Fewest FT Attempted, Season

559, 2001 572, 2011 586, 2007 587, 2002 591, 2003 592, 2004 615, 2012

#### Fewest FT Attempted, Game

1, 7/30/2000, MIA at SEA 3, 7/6/2007, HOU vs. SEA 4, 8/25/2003, SAC at SEA 4, 7/25/2010, TUL at SEA 5, 6/18/2001, CHA at SEA 5, 7/3/2003, WAS at SEA 5, 7/10/2007, LA vs. SEA 5, 6/13/2012, CHI vs. SEA 5, 8/16/2012, PHO at SEA

#### **Highest FT Percentage, Season**

.816, 2007 .801, 2013 .783, 2010 .764, 2011, 2012 .761, 2000 .760, 2009 .759, 2005

**Highest FT Percentage, Game** 1.000 (7 for 7) = 7/23/2003, NY at SEA 1.000 (10 for 10) = 6/20/2008, IND at SEA 1.000 (15 for 15) = 8/21/2010, LA at SEA 1.000 (8 for 8) = 8/25/2011, TUL at SEA 1.000 (18 for 18) = 6/30/2013, IND vs. SEA 1.000 (19 for 19) = 9/14/2013, TUL at SEA

#### Lowest FT Percentage, Season

.715, 2004 .741, 2002 .746, 2001, 2003 .751, 2006 .753 2008

#### Lowest FT Percentage, Game

.429 (6 for 14) = 9/8/2004, DET at SEA .462 (6 for 13) = 6/6/2002, CHA at SEA .462 (6 for 13) = 7/31/2003, CHA at SEA .462 (6 for 13) = 8/9/2011, NY vs. SEA .462 (6 for 13) = 8/9/2011, NY vs. SEA .529 (9 for 17) = 6/13/2000, LA at SEA (OT) .533 (8 for 15) = 9/3/2011, SA vs. SEA .538 (7 for 13) = 7/19/2002, PHO at SEA .538 (7 for 13) = 8/2/2011, SA at SEA

#### Most Rebounds, Season

1145, 2012 1094, 2007 1092, 2008 1078, 2009 1073, 2013

### Most Rebounds, Game

50, 7/3/2001, WAS at SEA (4 OT) 48, 8/4/2001, LA vs. SEA 47, 8/10/2010, ATL vs. SEA 46, 6/14/2008, HOU vs. SEA 46, 6/28/2013, NY at SEA 45, 5/21/2005, LA at SEA 45, 8/9/2007, DET vs. SEA

#### Fewest Rebounds, Season

982, 2004 969, 2002 1009, 2000 1013, 2011, 2010 1020, 2005

#### Fewest Rebounds, Game

17, 6/3/2004, PHO at SEA 17, 7/7/2009, SA at SEA 18, 7/8/2000, ORL vs. SEA 18, 7/17/2009, SAC vs. SEA 19, 7/2/2002, NY vs. SEA 19, 8/1/2004, CHA at SEA 19, 5/27/2005, HOU at SEA 19, 9/4/2008, CHI vs. SEA

### **Most Offensive Rebounds, Season**

360, 2012 352, 2003 334 2005 333, 2007 332, 2008, 2009

### Most Offensive Rebounds, Game

22, 8/10/2010, ATL vs. SEA 19, 6/24/2005, LA vs. SEA 19, 8/27/2005, PHO at SEA 18, 9/8/2004, DET at SEA 18, 6/4/2006, SA at SEA 18, 8/3/2007, SAC vs. SEA 18, 6/13/2012, CHI vs. SEA

### **Fewest Offensive Rebounds, Season**

228, 2000 291, 2011 296, 2001, 2013 303, 2004

### Fewest Offensive Rebounds, Game

1, 7/2/2002, NY vs. SEA 1, 6/30/2005, SA vs. SEA 2, 7/12/2009, CHI at SEA 3, 6/12/2001, ORL at SEA 3, 7/18/2008, IND vs. SEA 3, 9/3/2011, SA vs. SEA

### Most Defensive Rebounds, Season

785, 2012 777, 2013 761, 2007 760, 2008 756, 2001 746, 2009

### Most Defensive Rebounds, Game

36, 7/3/2001, WAS at SEA (4 OT) 34, 6/14/2008, HOU vs. SEA 34, 7/22/2009, LA at SEA (3 OT) 33, 8/4/2001, LA vs. SEA 33, 7/14/2010, PHO vs. SEA (3 OT)

### **Fewest Defensive Rebounds, Season**

662, 2002 679, 2004 686, 2005 689, 2003 705, 2010

### Fewest Defensive Rebounds, Game

Pewest Defensive Rebou 10, 6/12/2005, CHA vs. SEA 10, 9/4/2008, CHI vs. SEA 11, 6/3/2004, PHO at SEA 11, 7/7/2009, SA at SEA 12, 7/8/2000, ORL vs. SEA 12, 7/5/2002, CLE vs. SEA 12, 7/5/2002, CLE vs. SEA 12, 6/10/2003, IND at SEA

### Most Assists, Season

591, 2007 568, 2005 533, 2013 520, 2006 517, 2009

Most Assists, Game 29, 8/7/2007, MIN vs. SEA 29, 8/31/2013, MIN vs. SEA 28, 8/9/2007, DET vs. SEA 27, 9/3/2004, LA vs. SEA 27, 8/13/2010, CT vs. SEA 27, 8/21/2012, MIN at SEA

### Fewest Assists, Season

456, 2003 484, 2010 488, 2002 492, 2001 498, 2008

Fewest Assists, Game 3, 8/8/2003, MIN at SEA 5, 7/25/2003, PHO at SEA 5, 8/19/2003, HOU vs. SEA 5, 6/23/2006, SA at SEA 5, 6/29/2010, SA at SEA 5, 6/29/2010, SA at SEA 6, 7/10/2000, MIA vs. SEA 6, 7/31/2003, CHA at SEA 6, 6/1/2008, HOU at SEA 6, 8/7/2010, TUL at SEA 6, 7/21/2011, SA at SEA

### **Most Steals, Season**

307, 2012 297, 2006 284, 2000 283, 2013 275, 2009 272, 2007

Most Steals, Game 21, 8/29/2009, ATL at SEA (2 OT) 19, 7/20/2008, WAS vs. SEA 18, 7/26/2003, SAC vs. SEA 17, 9/12/2012, IND vs. SEA 16, 6/9/2000, CHA vs. SEA 16, 6/17/2006, SAC vs. SEA 16, 5/18/2012, LA at SEA 16, 9/11/2012, ATL vs. SEA

### Fewest Steals, Season

228, 2001 241, 2010 245, 2003 252, 2004 254, 2002

### **Fewest Steals, Game**

1, 6/22/2005, CT at SEA 2, 5/16/2010, LA at SEA 2, 6/29/2010, SA at SEA 2, 7/3/2010, LA vs. SEA

### Most Blocked Shots, Season

154, 2005 139, 2013 137, 2004 131, 2009 127, 2001, 2011 125, 2002

### Most Blocked Shots, Game

12, 7/6/2005, PHO vs. SEA 12, 6/17/2011, IND at SEA 11, 7/22/2009, LA at SEA (3 OT) 9, 6/15/2002, UTA vs. SEA 9, 7/11/2002, LA at SEA 9, 9/10/2004, MIN vs. SEA 9, 7/29/2005, CHA at SEA 9, 5/27/2010, CHI vs. SEA 9, 8/28/2011, LA at SEA 9, 8/11/2013, SA at SEA

### Fewest Blocked Shots, Season 104, 2003

112, 2007 112, 2007 115, 2008 116, 2006 121, 2010 123, 2000, 2012

### **Fewest Blocked Shots, Game**

0, Many Times

### Most Turnovers, Season

555, 2009 531, 2002 529, 2000 527, 2004 519, 2001 515, 2010, 2008

Most Turnovers, Game 27, 7/22/2009, LA at SEA (3 OT) 26, 6/18/2000, UTA at SEA 26, 9/10/2004, MIN vs. SEA 24, 6/25/2001, UTA vs. SEA 24, 7/6/2007, HOU vs. SEA 24, 7/27/2007, IND at SEA 24, 5/20/2008, SAC at SEA 24, 5/22/2010, PHO vs. SEA (OT)

### Fewest Turnovers, Season

## 438, 2005 449, 2013 459, 2003 462, 2012

### Fewest Turnovers, Game

Fewest Turnovers, Gam 6, 6/22/2005, CT at SEA 6, 8/20/2005, SAC vs. SEA 6, 8/7/2007, MIN vs. SEA 6, 9/18/2012, CHI at SEA 7, 6/20/2002, SAC vs. SEA 7, 8/6/2005, NY vs. SEA 7, 8/17/2013, IND at SEA 7, 8/17/2013, IND at SEA

### **Most Personal Fouls, Season**

691, 2005 684, 2006 678, 2004 674, 2008 672, 2009 642, 2007

### **Most Personal Fouls, Game**

31, 7/3/2007, LA at SEA 30, 8/6/2000, POR at SEA (OT) 30, 5/21/2006, LA at SEA 29, 7/23/2005, DET at SEA 29, 7/31/2005, LA at SEA 29, 6/19/2009, MIN at SEA 29, 8/1/2009, SA at SEA (OT)

### **Fewest Personal Fouls, Season**

545, 2011 563, 2002 570, 2003 588, 2001 592, 2012 593, 2013

### **Fewest Personal Fouls, Game**

Fewest Personal Fouls, C 7, 5/22/2003, HOU vs. SEA 7, 9/14/2012, SA vs. SEA 8, 8/6/2005, NY vs. SEA 9, 7/6/2000, HOU vs. SEA 9, 7/9/2002, HOU vs. SEA 9, 7/17/2009, SAC vs. SEA 9, 7/5/2011, IND vs. SEA 9, 9/3/2011, SA vs. SEA 9, 8/9/2013, SA at SEA

# Most Disqualifications, Season 9, 2003, 2000 8, 2006

7, 2009, 2008 6, 2010, 2007 5, 2005, 2002

**Most Disqualifications, Game** 3, 6/13/2000, LA at SEA (OT) 2, 7/21/2000, MIN at SEA 2, 7/25/2003, PHO at SEA 2, 8/12/2003, SA at SEA 2, 7/3/2007, LA at SEA 2, 8/1/2009, SA at SEA (OT)

### **Fewest Disgualifications, Season**

1, 2013, 2011 2, 2012 3, 2001 4, 2004

**Fewest Disgualifications, Game** 0, Many Times

## CONTINUED TEAM HISTORY INDEPENDANT FRANCHISE RECORDS

### Seasons

- Lauren Jackson 12 Sue Bird 11
- 9 Tanisha Wright

## Most Games, Career 353 Sue Bird

- 353 317 Lauren Jackson
- 301 Tanisha Wright

### Most consecutive games, career

- Simone Edwards, July 3, 2000-May 28, 2004 Tanisha Wright, July 9, 2006-September 10, 2009 119
- 117 Sue Bird, May 30, 2002-June 7, 2005 106

### Most Games, Season

by Many 34

### Most Minutes, Career

11,635	Sue Bird
10,128	Lauren Jackson
7,406	Tanisha Wright

- Highest Average, Minutes per Game, Career (Minimum 100 games) 33.0 Sue Bird (11635/353) 32.0 Swin Cash (4195/131)
- Lauren Jackson (10128/317) 31.9

### Most minutes, season

1,176	Lauren Jáckson, 2005
1,136	Sue Bird, 2003
	Sue Bird, 2004
1,128	Swin Cash, 2011

- Highest average, Minutes per Game, Season

   35.5
   Sue Bird, 2009 (1101/31)

   35.0
   Sue Bird, 2002 (1121/32)

   34.6
   Human data (2002 (1121/32))
- Lauren Jackson, 2005 (1176/34) 34.6

### Minutes, Game

Minutes, Game 55:00 = Lauren Jackson, 7/3/2001, SEA vs. WAS (4 OT) 51:01 = Camille Little, 7/22/2009, SEA vs. LA (3 OT) 50:12 = Sue Bird, 7/14/2010, SEA at PHO (3 OT) 49:29 = Sue Bird, 7/22/2009, SEA vs. LA (3 OT) 47:28 = Lauren Jackson, 7/14/2010, SEA at PHO (3 OT) 46:06 = Tanisha Wright, 7/14/2010, SEA at PHO (3 OT) 45:53 = Camille Little, 8/29/2009, SEA vs. ATL (2 OT) 45:26 = Swin Cash, 7/14/2010, SEA at PHO (3 OT) 44:27 = Swin Cash, 7/22/2009, SEA vs. LA (3 OT)

### Most points, Lifetime

- 6,007 Lauren Jackson 4,458 Sue Bird
- 2,360 Tanisha Wright

## Highest average, points per game, Career Minimum 100 games) 18.9 Lauren Jackson (6,007/317)

12.69- Swin Cash (1,663/131) 12.68- Betty Lennox (1,623/128)

### Most points. Season

739	Lauren Jackson, 2007
698	Lauren Jackson, 2003
656	Lauren Jackson, 2010

# Highest average, points per game, Season 23.8 Lauren Jackson, 2007 (739/31) 21.2 Lauren Jackson, 2003 (698/33) 20.5 Lauren Jackson, 2010 (656/32)

- Most Points Scored, Game 47, Lauren Jackson, 7/24/2007, SEA at WAS (OT) 36, Lauren Jackson, 8/18/2009, SEA at DET 35, Lauren Jackson, 5/25/2006, SEA at PHO 35, Lauren Jackson, 6/24/2007, SEA at LA 34, Lauren Jackson, 8/6/2003, SEA vs. LA 34, Betty Lennox, 8/11/2007, SEA vs. WAS 34, Lauren Jackson, 7/5/2008, SEA vs. MIN 33, Sue Bird, 8/9/2002, SEA vs. POR 33, Lauren Jackson, 7/17/2004, SEA vs. WAS (OT) 33, Lauren Jackson, 7/17/2007, SEA at PHO 33, Lauren Jackson, 7/3/2008, SEA vs. NY 33, Lauren Jackson, 7/27/2010, SEA vs. PHO

- 33, Lauren Jackson, 7/27/2010, SEA vs. PHO

### Most games, 30 or more points, career

- 27, Lauren Jackson 2, Sue Bird
- 1, Betty Lennox, Tina Thompson

### Most games, 20 or more points, career

139, Lauren Jackson 53, Sue Bird 14, Betty Lennox, Tanisha Wright

Most consecutive games, 20 or more points 8, Lauren Jackson, June 6-26, 2009 7, Lauren Jackson, July 17-31, 2003, Lauren Jackson, June 25-July 20, 2010 5, Lauren Jackson, July 22-31, 2007

Most consecutive games, 10 or more points 84, Lauren Jackson, June 26, 2002-September 18, 2004 45, Lauren Jackson, July 9, 2009-August 17, 2010 31, Lauren Jackson, July 30, 2006-July 31, 2007

Highest field goal percentage, career (Minimum 400 field goals) .489, Janell Burse (458/937) .475, Camille Little (707/1489) .460, Lauren Jackson (2090/4545)

Highest field goal percentage, season (qualifiers) .535, Lauren Jackson, 2006 (192/359) .523, Janell Burse, 2005 (127/243) .544, Leuren de Marco 2005 (1267) .519, Lauren Jackson, 2007 (258/497)

## Highest field goal percentage, game (Minimum 8 field goals made)

909, Kamila Vodichkova, vs. Detroit, June 28, 2000 (10/11), Sue Bird, vs. Phoenix, July 8, 2012 (10/11) .900, Lauren Jackson, vs. Minnesota, July 1, 2006 (9/10) .889, Sue Bird, vs. Detroit, September 8, 2004 (8/9)

### Most field goals, none missed, game

5, Iziane Castro Marques, vs. Los Ángeles, May 21, 2006, Yolanda Griffith, vs. Minnesota, September 6, 2008 4, By many

- Most field goal attempts, none made, game 11, Kamila Vodichkova, vs. Portland, August 9, 2002 9, Stacey Lovelace, at Sacramento, August 9, 2000 8, Lauren Jackson, at New York, July 11, 2001, Janell Burse, at Houston, July 6, 2007, Camille Little, at Sacramento, June 6, 2009 Camille Little, at Sacramento, June 6, 2009

Most field goals, career

2,090, Lauren Jackson 1,619, Sue Bird 858, Tanisha Wright

Most field goals, season 258, Lauren Jackson, 2007 254, Lauren Jackson, 2003 220, Lauren Jackson, 2004, Lauren Jackson, 2010

### Most field goals, game

18, Lauren Jackson, at Washington, July 24, 2007 (ot) 17, Lauren Jackson, vs. Los Angeles, August 6, 2003 15, Lauren Jackson, vs. Minnesota, July 5, 2008

### Most field goal attempts, career

4,545, Lauren Jackson 3,748, Sue Bird 1,993, Tanisha Wright

Most field goal attempts, season 526, Lauren Jackson, 2003 497, Lauren Jackson, 2007 476, Lauren Jackson, 2010

Most field goal attempts, game 29, Lauren Jackson, vs. Washington, July 3, 2001 (4 ot) 28, Lauren Jackson, at Washington, July 24, 2007 (ot) 24, Lauren Jackson, vs. Connecticut, July 11, 2007, Lauren Jackson, at Detroit, August 18, 2009, Lauren Jackson, at Phoenix, May 22, 2010 (ot), Lauren Jackson, at Phoenix, July 14, 2010 (ot)

Highest three-point field goal percentage, career (Minimum 100 three-point field goals) .391, Tina Thompson (101/258) .386, Sue Bird (600/1556) .372, Iziane Castro Margues (109/293)

Highest three-point field goal percentage, season (qualifiers) .452, Lauren Jackson, 2004 (52/115) .4383- Sue Bird, 2004 (64/146) .4375- Sandy Brondello, 2003 (21/48)

Most three-point field goals, none missed, game 4, Amanda Lassiter, vs. New York, July 23, 2003, Iziane Castro Marques, vs. New York, July 19, 2005, Lauren Jackson, vs. Indiana, June 25, 2010, Sue Bird, at Washington, August 15, 2010, Tina Thompson, at Tulsa, June 15, 2012

3, By many

### Most three-point field goal attempts, none made, game

- 8, Betty Lennox, at Los Angeles, June 1, 2004 7, Lauren Jackson, vs. Houston, August 8, 2001, Sue Bird, vs. Phoenix, June 11, 2008 6, Edna Campbell, vs. Portland, June 3, 2000, Sue Bird, at Portland, June 2, 2002, Lauren Jackson, vs. Minnesota, July 31, 2002, Betty Lennox, vs. New York, June 26, 2004, Sue Bird, at Washington, July 24, 2007 (ot), Lauren Jackson, vs. Los Angeles, June 11, 2010, Shekinna Stricklen, vs. Tulsa, July 17, 2013

Most three-point field goals, career 600, Sue Bird 436, Lauren Jackson 109, Iziane Castro Marques, Betty Lennox

## Most three-point field goals, season 71, Sue Bird, 2011 64, Sue Bird, 2004

- 60, Iziane Castro Marques, 2007, Tina Thompson, 2013

Most three-point field goals, game 7, Sue Bird, vs. Los Angeles, July 22, 2009 (3 ot) 6, Sonja Henning, at Los Angeles, July 27, 2000, Sue Bird, at Detroit, August 8, 2006, Shekinna Stricklen, at Tulsa, September 12, 2013 5, By many

Most consecutive games, three-point field goals made 16, Lauren Jackson, June 11-July 24, 2004, Lauren Jackson, June 29, 2008-July 1, 2009 14, Sue Bird, August 25, 2011-June 9, 2012 13, Lauren Jackson, June 27-July 28, 2002, Sue Bird, June 23-July 25, 2006, Lauren Jackson, June 17-July 30, 2010

### Most three-point field goal attempts, career

1,556, Sue Bird 1,243, Lauren Jackson 350, Betty Lennox

### Most three-point field goal attempts, season

- 166, Sue Bird, 2011 162, Tina Thompson, 2013
- 157, Shekinna Stricklen, 2013

Most three-point field goal attempts, game 14, Sue Bird, vs. Los Angeles, July 22, 2009 (3 ot) 13, Lauren Jackson, vs. Los Angeles, May 21, 2005 11, Shekinna Stricklen, at Washington, July 6, 2013

## Highest free-throw percentage, career (Minimum 200 free throws)

- .867, Sue Bird (620/715) .859, Betty Lennox (298/347)
- .850, Tanisha Wright (560/659)

# **Highest free-throw percentage, season (qualifiers)** .934, Lauren Jackson, 2008 (99/106) .911, Sue Bird, 2002 (102/112) .910, Lauren Jackson, 2010 (162/178)

- Most free throws made, none missed, game 13, Lauren Jackson, vs. Washington, August 3, 2006 12, Lauren Jackson, vs. Phoenix, May 23, 2007, Lauren Jackson, vs. Phoenix, July 10, 2008, Swirp Cerch et Compartieut July 12, 2011
- Swin Cash, at Connecticut, July 1, 2011 11, Lauren Jackson, vs. Phoenix, July 27, 2001, Lauren Jackson, vs. Indiana, June 4, 2005

### Most free throw attempts, none made, game

- Quacy Barnes, vs. Sacramento, June 15, 2000, Charmin Smith, vs. Minnesota, July 21, 2000, Semeka Randall, vs. Phoenix, July 19, 2002, Yolanda Griffith, at Los Angeles, June 24, 2008
   Sonja Henning, vs. Portland, June 3, 2000, Simone Edwards, vs. Phoenix, May 31, 2001, Short Swapper, vs. Sacramento, July 27, 2008
- Sheryl Swoopes, vs. Sacramento, July 27, 2008, Sue Bird, vs. Minnesota, June 17, 2012, Tanisha Wright, at San Antonio, August 27, 2013

### Most free throws made, career

1,391, Lauren Jackson 620, Sue Bird

560, Tanisha Wright

### Most free throws made, season

- 174, Lauren Jackson, 2007 170, Lauren Jackson, 2006 162, Lauren Jackson, 2010

### Most free throws made, game

- 15, Lauren Jackson, vs. Los Angeles, August 17, 2007 14, Lauren Jackson, vs. San Antonio, August 12, 2003 13, Lauren Jackson, vs. Sacramento, July 3, 2004, Lauren Jackson, vs. Washington, August 3, 2006

### Most free throw attempts, career

1,653, Lauren Jackson 715. Sue Bird 663, Camille Little

### Most free throw attempts, season

197, Lauren Jackson, 2007 189, Lauren Jackson, 2006 183, Lauren Jackson, 2003

### Most free throw attempts, game

16, Lauren Jackson, vs. San Antonio, August 12, 2003, Lauren Jackson, vs. San Antonio, August 12, 2003, Lauren Jackson, vs. Los Angeles, August 17, 2007
 Lauren Jackson, vs. Charlotte, July 31, 2003, Lauren Jackson, vs. Sacramento, July 3, 2004, Lauren Jackson, vs. Charlotte, August 5, 2006
 Lauren Jackson, vs. Los Angeles, July 31, 2005, Janell Burse, at San Antonio, May 25, 2007, Swin Cash, vs. Houston, June 1, 2008, Lauren Jackson, vs. San Antonio, August 1, 2009 ( Lauren Jackson, vs. San Antonio, August 1, 2009 (ot)

### Most rebounds, career

2,447, Lauren Jackson 988, Camille Little 965, Sue Bird

Highest average, rebounds per game, career (Minimum 100 games) 7.7, Lauren Jackson (2447/317) 6.2, Swin Cash (818/131)

5.3, Camille Little (988/188)

### Most rebounds, season

313, Lauren Jackson, 2005 307, Lauren Jackson, 2003 300, Lauren Jackson, 2007

**Highest average, rebounds per game, season (qualifiers)** 9.7, Lauren Jackson, 2007 (300/31) 9.3, Lauren Jackson, 2003 (307/33) 9.2, Lauren Jackson, 2005 (313/34)

### Most rebounds, game

20, Lauren Jackson, vs. Charlotte, July 31, 2003 19, Janell Burse, vs. Phoenix, May 23, 2007 18, Lauren Jackson, vs. San Antonio, August 12, 2003, Lauren Jackson, at Phoenix, July 14, 2010 (3 ot)

### Most games, 10+ rebounds, career

81, Lauren Jackson 13, Janell Burse, Swin Cash 11, Camille Little

### Most consecutive games, 10+ rebounds

7, Lauren Jackson, July 25-August 12, 2003 5, Lauren Jackson, July 17-27, 2007 3, By many

### Most offensive rebounds, career

709, Lauren Jackson 339, Camille Little 293, Janell Burse

# Highest average, offensive rebounds per game, career (Minimum 100 games) 2.2, Lauren Jackson (709/317) 1.9, Janell Burse (293/153)

1.8, Camille Little (339/188)

### Most offensive rebounds, season

96, Lauren Jackson, 2005 89, Lauren Jackson, 2010 82, Lauren Jackson, 2003

### Most offensive rebounds, game

9, Janell Burse, at Connecticut, June 9, 2006 8, Semeka Randall, at Cleveland, July 5, 2002,

Janell Burse, vs. New York, July 19, 2005, Lauren Jackson, vs. Phoenix, June 11, 2008, Lauren Jackson, vs. Phoenix, July 27, 2010 7, By many

Most defensive rebounds, career 1,738, Lauren Jackson 798, Sue Bird 649, Camille Little

# Highest average, defensive rebounds per game, career (Minimum 100 games) 5.5, Lauren Jackson (1738/317) 4.5, Swin Cash (593/131) 2.6, Betty Lenney (JEO(129)

3.5, Betty Lennox (450/128)

### Most defensive rebounds, season

225, Lauren Jackson, 2003 220, Lauren Jackson, 2007 217, Lauren Jackson, 2005

Most defensive rebounds, game 15, Lauren Jackson, vs. Charlotte, July 31, 2003 13, Lauren Jackson, at Houston, August 19, 2003, Janell Burse, vs. Phoenix, May 23, 2007, Lauren Jackson, at Connecticut, July 20, 2007, Lauren Jackson, at New York, July 22, 2007, Lauren Jackson, at Phoenix, July 14, 2010 (3 ot), Swin Cash, at Phoenix, August 16, 2011 12, By many

### Most assists, career

1,935, Sue Bird 905, Tanisha Wright 435, Lauren Jackson

# Highest average, assists per game, career (Minimum 100 games) 5.5, Sue Bird (1935/353)

3.0, Tanisha Wright (905/301) 2.4, Betty Lennox (301/128)

### Most assists, season

221, Sue Bird, 2003 191, Sue Bird, 2002 190, Sue Bird, 2010

Highest average, assists per game, season (qualifiers) 6.5, Sue Bird, 2003 (221/34) 6.0, Sue Bird, 2002 (191/32) 5.9, Sue Bird, 2005 (176/30)

### Most assists, game

14, Sue Bird, vs. Minnesota, July 1, 2006 12, Sue Bird, at Cleveland, July 5, 2002, Sue Bird, at Los Angeles, June 19, 2003, Sue Bird, at Cleveland, June 27, 2003, Sue Bird, at Atlanta, August 15, 2009, Tanisha Wright, vs. San Antonio, June 29, 2010 11, By many

### Most games, 10+ assists, career

29, Sue Bird 5, Tanisha Wright 1, Temeka Johnson

### Most personal fouls, career

982, Lauren Jackson 767, Tanisha Wright 568, Camille Little

### Most personal fouls, season

139, Janell Burse, 2005 119, Tanisha Wright, 2009 118, Camille Little, 2009

### Most personal fouls, game

6, By many

### Most disgualifications, career

12, Lauren Jackson 10, Janell Burse, Kamila Vodichkova 8, Tanisha Wright

Highest percentage, games disqualified, career (Minimum 100 games) 6.8, Kamila Vodichkova (10/146) 6.5, Janell Burse (10/153) 3.8, Lauren Jackson (12/317)

Lowest percentage, games disqualified, career (Minimum 100 games) 0.0, Iziane Casto Marques (0/101), Simone Edwards (0/178) 0.3, Sue Bird (1/353) 1.0, Ashley Robinson (2/194)

Most consecutive games without disqualification, career 215, Sue Bird, June 11, 2006-September 23, 2012 178, Simone Edwards, May 31, 2000-August 27, 2005 151, Ashley Robinson, July 1, 2006-July 14, 2011

### Most disgualifications, season

6, Janell Burse, 2005 5, Kamila Vodichkova, 2004, Tanisha Wright, 2009 4, Kamila Vodichkova, 2003

### Fewest minutes, disqualified, game

9, Camille Little, at Minnesota, July 17, 2010 12, Tianna Hawkins, at Minnesota, August 4, 2013 14, Janell Burse, at Washington, September 3, 2009

### Most steals, career

497, Sue Bird 360, Lauren Jackson 298, Tanisha Wright

Highest average, steals per game, career (Minimum 100 games) 1.41, Sue Bird (497/353) 1.19, Camille Little (223/188) 1.14, Lauren Jackson (360/317)

### Most steals, season

61, Sonja Henning, 2000, Sue Bird, 2006 55, Sue Bird, 2002, Camille Little, 2010 54, Lauren Jackson, 2001

**Highest average, steals per game, season (qualifiers)** 1.91, Sonja Henning, 2000 (61/32) 1.86, Lauren Jackson, 2001 (54/29) 1.79, Sue Bird, 2006 (61/34)

### Most steals, game

7, Sue Bird, vs. Los Angeles, May 21, 2006 6, Sonja Henning, vs. Portland, July 20, 2001 Adia Barnes, vs. Houston, July 20, 2002, Betty Lennox, vs. Sacramento, June 27, 2006, Sue Bird, vs. Connecticut, July 16, 2006, Lauren Jackson, vs. Minnesota, June 19, 2009, La'Tangela Atkinson, at San Antonio, September 12, 2009

5, By many

### Most blocked shots, career

586, Lauren Jackson 160, Janell Burse 128, Ashley Robinson

# Highest average, blocked shots per game, career (Minimum: 100 games) 1.85, Lauren Jackson (586/317) 1.05, Lapell Pures (166/317)

1.05, Janell Burse (160/153) 0.66, Ashley Robinson (128/194)

### Most blocked shots, season

81, Lauren Jackson, 2002 67, Lauren Jackson, 2005 64, Lauren Jackson, 2001, Lauren Jackson, 2003

Highest average, blocked shots per game, season (qualifiers)

2.89, Lauren Jackson, 2002 (81/28) 2.21, Lauren Jackson, 2001 (64/29) 2.03, Lauren Jackson, 2007 (63/31)

Most blocked shots, game 8, Lauren Jackson, vs. Utah, August 11, 2002 7, Lauren Jackson, vs. Sacramento, July 31, 2007 6, Lauren Jackson, vs. Houston, June 22, 2004, Lauren Jackson, at Chicago, June 15, 2006

### Most turnovers, career

922, Sue Bird 655, Tanisha Wright 549, Lauren Jackson

### Most turnovers, season

110, Sue Bird, 2003 109, Sue Bird, 2002 98, Betty Lennox, 2006, Swin Cash, 2010, Tanisha Wright, 2013

### Most turnovers, game

8, Sue Bird, at Phoenix, June 26, 2002, Sue Bird, vs.Sacramento, June 3, 2003, Sue Bird, at Phoenix, August 15, 2003, Tanisha Wright, at Sacramento, September 9, 2008, Swin Cash, at Atlanta, August 15, 2009, Swin Cash, vs. Atlanta, August 29, 2009 (ot) 7, By many

Storm / YEAR		Attendance ES ATTENDANCE	AVERAGE		TOTAL GAMES	ΤΟΤΑΙ	ATTENDANCE	TOTAL AVERAGE
2000	16	142,594		8,912		16		142,594
8,912								
2001	16	95,257	5,954		32		237,851	7,433
2002	16	111,774	6,986		48		349,625	7,284
2003	17	120,857		7,109		65		470,482
7,238								
2004	17	135,320	7,960		82		605,802	7,388
2005	17	150,760		8,868		99		756,562
7,642								
2006	17	145,142	8,538		116		901,704	7,773
2007	17	135,396	7,964		133		1,037,100	7,798
2008	17	140,503	8,265		150		1,177,603	7,851
2009	17	133,858	7,874		167		1,311,461	7,853
2010	17	141,472	8,322		184		1,452,933	7,896
2011	17	147,196	8,649		201		1,600,129	7,961
2012	17	127,266	7,489		218		1,727,395	7,923
2013	17	118,671	6,981		235	1,846,	060	7,855

### **Storm Franchise Firsts**

First Game: at Sacramento, 5/31/00 (L, 60-76)

First Field Goal: Katrina Hibbert (at 16:04 off own rebound), at Sacramento, 5/31/00

First Three-Pointer: Edna Campbell (at 11:22 in 1st half to give Seattle a 15-8 lead), at Sacramento, 5/31/00

First Made Free Throw :Edna Campbell (at 1:15 in first half to put Sacramento's lead to four), at Sacramento, 5/31/00 First Blocked Shot: Quacy Barnes (blocked Lady Hardmon's attempt), at Sacramento, 5/31/00

First Rebound: Quacy Barnes (off Tangela Smith miss), at Sacramento, 5/31/00

First Assist Katrina Hibbert (to Kamila Vodichkova), at Sacramento, 5/31/00

First Lead: 6-4 on Edna Campbell's layup at 14:40 in the first half, at Sacramento, 5/31/00

First Win: 67-62, at Charlotte, 6/9/00

First Home Win: 69-59, vs. Los Angeles, 6/13/00

First Road Win: 67-62, at Charlotte, 6/9/00

First Overtime Game: 69-59 (W), vs. Los Angeles, 6/13/00

First 20-Point Performance: Edna Campbell (22 points), at Sacramento, 5/31/00

First 30-Point Performance: Sue Bird (33 points), vs. Portland, 8/9/02

First 40-Point Performance: Lauren Jackson (47 points), at Washington, 7/24/07

First 10-Rebound Performance: Simone Edwards (14 rebounds), vs. Orlando, 6/12/01

<b>Storm D</b> 2000 WN ROUND 1 2 3 4 5 6		-	<b>R</b> mpbell enning tycock dov ter	FROM Phoenix Mercury Houston Comets Minnesota Lynx Los Angeles Spat Phoenix Mercury Minnesota Lynx
2000 WN ROUND 1 2 3 4	IBA DRAF PICK 9 25 41 57	<b>PLAYER</b> Kamila V	odichkova Sampson dan	FROM Czech Republic Kansas Rice Louisiana State
2001 WN ROUND 1 2 4		T PLAYER Lauren Ja Semeka Juana Br	ackson Randall	FROM Australia Tennessee North Carolina
2002 WN ROUND 1 2 2 3		PLAYEF Sue Bird	e Berthieu agland	FROM Connecticut Old Dominion Oregon State Louisiana Tech
2003 WN ROUND 1	IBA DISPI PICK 9	ERSAL DF PLAYER Alisa Bui	!	FROM Portland Fire
2003 WN ROUND 1 2 3	IBA DRAF PICK 8 22 37	T PLAYEF Jung Su Suzy Ba Chrissy	n-Min tkovic	FROM Korea Australi Clemso
2004 WN ROUND 1	IBA DISPI	ERSAL DF PICK 6	RAFT PLAYER Betty Lennox	FROM Cleveland Rocke
2004 WN ROUND 2				<b>FROM</b> Louisiana Tech
2005 WN ROUND 1 2 3	IBA DRAF PICK 12 25 38	PLAYER Tanisha Ashley B	Wright	FROM Penn State Connecticut Baylor
2006 WN ROUND 1 2 3	IBA DRAF PICK 11 25 39	T PLAYEF Barbara Dalila Es Erin Gra	Turner she	FROM Connecticut Florida Texas Tech
2007 WN ROUND 1	IBA DISPI PICK 7	ERSAL DF PLAYER Tye'sha F		FROM Charlotte Sting
2007 WN	IBA DRAF PICK	T PLAYER		FROM

/	ROUND 2 3	PICK 22 36	PLAYER Allie Quigley Kimberly Beck George	FROM DePaul Washington
s arks /	2009 WI ROUND 1 3	NBA DRAF PICK 12 38	<b>T</b> PLAYER Ashley Walker Mara Freshour	FROM California Florida State
	2009 WN ROUND 2		ERSAL DRAFT PLAYER Chelsea Newton	FROM Sacramento I
S	2010 WN ROUND 1 2 3	IBA DRAF PICK 10 22 34	<b>T</b> PLAYER Alison Lacey Tanisha Smith Tijana Krivacevic	FROM Iowa State Texas A&M Hungary
	2011 WN ROUND 1 2 3	IBA DRAF PICK 12 24 36	T PLAYER Jasmine Thomas Ify Ibekwe Krystal Thomas	FROM Duke Arizona Duke
	2012 WI ROUND 1 2	IBA DRAF PICK 2 22	T PLAYER Shekinna Stricklen Keisha Hampton	FROM Tennessee DePaul
	2013 WI ROUND 1 2 3	IBA DRAF PICK 6 18 30	T PLAYER Tianna Hawkins Chelsea Poppens Jasmine James	FROM Maryland Iowa State Georgia
alia Son	2014 WN ROUND 1 2 3	NBA DRAF PICK 7 19 31	T PLAYER Bria Hartley Michelle Plouffe Mikaela Ruef	FROM Co Uta Sta
kers				

2008 WNBA DRAFT

### AYER elsea Newton AYER on Lacey Iowa State isha Smith na Krivacevic AYER Duke mine Thomas bekwe Arizona stal Thomas Duke AYER kinna Stricklen Tennessee sha Hampton DePaul

ROUND	PICK	PLAYER
1	7	Bria Hartley
2	19	Michelle Plouffe
3	31	Mikaela Ruef

California Florida State FROM

FROM

FROM

Sacramento Monarchs

FROM

### FROM

FROM

### FROM

FROM Connecticut Utah Stanford

### All Time Transactions (2000-2013)

2000	
May 15, 2000	Waived Laura Baker, Toni Foster and Tomika Patterson.
May 24, 2000	Acquired Roshonda Reed off waivers from Washington; acquired Darla Simpson off waivers from Detroit.
May 26, 2000	Placed Nina Bjedov on the suspended list.
May 27, 2000	Traded 2001 third round draft pick to Houston for Andrea Garner.
May 28, 2000	Waived Kirra Jordan, Roshonda Reed, Darla Simpson and Dana Wynne; placed Tajama Abraham and Angela Aycock on the injured reserve list.
June 5, 2000	Placed Robin Threatt on the injured reserve list; activated Angela Aycock.
June 8, 2000	Waived Tajama Abraham and Angela Aycock; acquired free agent Stacey Lovelace.
June 10, 2000	Placed Jamie Redd on the injured reserve list.
June 11, 2000	Traded the rights of Nina Bjedov (suspended list) to the Cleveland Rockers for Michelle Edwards.
June 28, 2000	Activated Jamie Redd and Robin Threatt; placed Simone Edwards and Charisse Sampson on the injured list.
July 3, 2000	Activated Charisse Sampson and Simone Edwards; placed Edna Campbell and Kamila Vodichkova on the injured list.
July 8, 2000	Activated Kamila Vodichkova; placed Michelle Edwards on the injured list.
July 19, 2000	Activated Edna Campbell and Michelle Edwards; placed Stacey Lovelace and Robin Threatt on the injured list.
Aug. 2, 2000	Activated Katrina Hibbert and placed Edna Campbell on the injured list.
2001	
April 20, 2001	Selected Australian center Lauren Jackson with the first overall pick in the 2001 WNBA Draft, Tennessee guard Semeka Randall
with the	second round pick (17th overall) and North Carolina guard Juana Brown with the fourth round pick (49th overall).
April 24, 2001	Acquired Katy Steding and a second round draft pick from the Sacramento Monarchs in exchange for Edna Campbell and a
7.011 24, 2001	fourth-round pick in the 2002 WNBA Draft.
April 30, 2001	The WNBA allotted the Storm free agents Janice Felder, Amber Hall, Linda Miles and Alessandra Santos de Oliveira for training
camp.	
April 26, 2001	Waived Charisse Sampson.
May 4, 2001	Waived Janice Felder.
May 11, 2001	Waived Amber Hall and Linda Miles and Robin Threatt-Elliott
May 25, 2001	Waived Juana Brown and Andrea Garner.
May 27, 2001	Placed Katrina Hibbert on the injured list and Alessandra Santos de Oliveira on the suspended list.
June 6, 2001	Waived Katrina Hibbert
June 8, 2001	Acquired Michelle Marciniak off waivers and added her to the active roster. Placed Michelle Edwards and Alessandra Santos de Oliveira on the injured
list.	Activisted Alassandra Santas da Oliveira Blassd Ovasu Ramos an the injured list
June 19, 2001 June 28, 2001	Activated Alessandra Santos de Oliveira. Placed Quacy Barnes on the injured list. Activated Quacy Barnes. Placed Alessandra Santos de Oliveira on the injured list.
July 7, 2001	Activated Michelle Edwards. Placed Katy Steding on the injured list.
July 13, 2001	Activated Katy Steding and Alessandra Santos de Oliveira. Placed Michelle Edwards and Stacey Lovelace on the injured list.
Aug. 3, 2001 Aug. 10, 2001	Activated Stacey Lovelace and placed Quacy Barnes on the injured list. Activated Quacy Barnes and placed Kamila Vodichkova on the injured list.
Aug. 3, 2001	Activated Stacey Lovelace and placed Quacy Barnes on the injured list.
Aug. 3, 2001	Activated Stacey Lovelace and placed Quacy Barnes on the injured list.
Aug. 3, 2001 Aug. 10, 2001 <b>2002</b> April 2, 2002	Activated Stacey Lovelace and placed Quacy Barnes on the injured list.
Aug. 3, 2001 Aug. 10, 2001 <b>2002</b> April 2, 2002 April 16, 2002	Activated Stacey Lovelace and placed Quacy Barnes on the injured list. Activated Quacy Barnes and placed Kamila Vodichkova on the injured list. Announced the retirement of Katy Steding. Announced the hiring of assistant coach Carrie Graf.
Aug. 3, 2001 Aug. 10, 2001 <b>2002</b> April 2, 2002 April 16, 2002 April 17, 2002	Activated Stacey Lovelace and placed Quacy Barnes on the injured list. Activated Quacy Barnes and placed Kamila Vodichkova on the injured list. Announced the retirement of Katy Steding. Announced the hiring of assistant coach Carrie Graf. Announced the retirement of Michelle Edwards.
Aug. 3, 2001 Aug. 10, 2001 <b>2002</b> April 2, 2002 April 16, 2002 April 17, 2002 April 17, 2002	Activated Stacey Lovelace and placed Quacy Barnes on the injured list. Activated Quacy Barnes and placed Kamila Vodichkova on the injured list. Announced the retirement of Katy Steding. Announced the hiring of assistant coach Carrie Graf. Announced the retirement of Michelle Edwards. Waived Stacey Lovelace.
Aug. 3, 2001 Aug. 10, 2001 <b>2002</b> April 2, 2002 April 16, 2002 April 17, 2002	Activated Stacey Lovelace and placed Quacy Barnes on the injured list. Activated Quacy Barnes and placed Kamila Vodichkova on the injured list. Announced the retirement of Katy Steding. Announced the hiring of assistant coach Carrie Graf. Announced the retirement of Michelle Edwards. Waived Stacey Lovelace. Selected guard Sue Bird with the first overall pick in the 2002 WNBA Draft. Selected forward/center Lucienne Berthieu
Aug. 3, 2001 Aug. 10, 2001 <b>2002</b> April 2, 2002 April 16, 2002 April 17, 2002 April 17, 2002	Activated Stacey Lovelace and placed Quacy Barnes on the injured list. Activated Quacy Barnes and placed Kamila Vodichkova on the injured list. Announced the retirement of Katy Steding. Announced the hiring of assistant coach Carrie Graf. Announced the retirement of Michelle Edwards. Waived Stacey Lovelace. Selected guard Sue Bird with the first overall pick in the 2002 WNBA Draft. Selected forward/center Lucienne Berthieu (19th pick overall) in the second round, guard Felicia Ragland (28th pick overall) in the second round and Takeisha Lewis
Aug. 3, 2001 Aug. 10, 2001 <b>2002</b> April 2, 2002 April 16, 2002 April 17, 2002 April 17, 2002 April 19, 2002	Activated Stacey Lovelace and placed Quacy Barnes on the injured list. Activated Quacy Barnes and placed Kamila Vodichkova on the injured list. Announced the retirement of Katy Steding. Announced the hiring of assistant coach Carrie Graf. Announced the retirement of Michelle Edwards. Waived Stacey Lovelace. Selected guard Sue Bird with the first overall pick in the 2002 WNBA Draft. Selected forward/center Lucienne Berthieu (19th pick overall) in the second round, guard Felicia Ragland (28th pick overall) in the second round and Takeisha Lewis (35th pick overall ) in the third round of the 2002 WNBA Draft.
Aug. 3, 2001 Aug. 10, 2001 <b>2002</b> April 2, 2002 April 16, 2002 April 17, 2002 April 17, 2002	Activated Stacey Lovelace and placed Quacy Barnes on the injured list. Activated Quacy Barnes and placed Kamila Vodichkova on the injured list. Announced the retirement of Katy Steding. Announced the hiring of assistant coach Carrie Graf. Announced the retirement of Michelle Edwards. Waived Stacey Lovelace. Selected guard Sue Bird with the first overall pick in the 2002 WNBA Draft. Selected forward/center Lucienne Berthieu (19th pick overall) in the second round, guard Felicia Ragland (28th pick overall) in the second round and Takeisha Lewis (35th pick overall ) in the third round of the 2002 WNBA Draft. The WNBA allocated free agents Adia Barnes, Katie Cronin, Crystal Givens, Danielle McCulley, Carla Morrow, Beth Record and
Aug. 3, 2001 Aug. 10, 2001 <b>2002</b> April 2, 2002 April 16, 2002 April 17, 2002 April 17, 2002 April 19, 2002 April 25, 2002	Activated Stacey Lovelace and placed Quacy Barnes on the injured list. Activated Quacy Barnes and placed Kamila Vodichkova on the injured list. Announced the retirement of Katy Steding. Announced the hiring of assistant coach Carrie Graf. Announced the retirement of Michelle Edwards. Waived Stacey Lovelace. Selected guard Sue Bird with the first overall pick in the 2002 WNBA Draft. Selected forward/center Lucienne Berthieu (19th pick overall) in the second round, guard Felicia Ragland (28th pick overall) in the second round and Takeisha Lewis (35th pick overall ) in the third round of the 2002 WNBA Draft. The WNBA allocated free agents Adia Barnes, Katie Cronin, Crystal Givens, Danielle McCulley, Carla Morrow, Beth Record and Angelina Wolvert to the Storm's training camp roster.
Aug. 3, 2001 Aug. 10, 2001 <b>2002</b> April 2, 2002 April 16, 2002 April 17, 2002 April 17, 2002 April 19, 2002 April 25, 2002 May 5, 2002	Activated Stacey Lovelace and placed Quacy Barnes on the injured list. Activated Quacy Barnes and placed Kamila Vodichkova on the injured list. Announced the retirement of Katy Steding. Announced the hiring of assistant coach Carrie Graf. Announced the retirement of Michelle Edwards. Waived Stacey Lovelace. Selected guard Sue Bird with the first overall pick in the 2002 WNBA Draft. Selected forward/center Lucienne Berthieu (19th pick overall) in the second round, guard Felicia Ragland (28th pick overall) in the second round and Takeisha Lewis (35th pick overall ) in the third round of the 2002 WNBA Draft. The WNBA allocated free agents Adia Barnes, Katie Cronin, Crystal Givens, Danielle McCulley, Carla Morrow, Beth Record and Angelina Wolvert to the Storm's training camp roster. Waived Katie Cronin and Carla Morrow.
Aug. 3, 2001 Aug. 10, 2001 <b>2002</b> April 2, 2002 April 16, 2002 April 17, 2002 April 17, 2002 April 19, 2002 April 25, 2002 May 5, 2002 May 9, 2002	Activated Stacey Lovelace and placed Quacy Barnes on the injured list. Activated Quacy Barnes and placed Kamila Vodichkova on the injured list. Announced the retirement of Katy Steding. Announced the hiring of assistant coach Carrie Graf. Announced the retirement of Michelle Edwards. Waived Stacey Lovelace. Selected guard Sue Bird with the first overall pick in the 2002 WNBA Draft. Selected forward/center Lucienne Berthieu (19th pick overall) in the second round, guard Felicia Ragland (28th pick overall) in the second round and Takeisha Lewis (35th pick overall) in the third round of the 2002 WNBA Draft. The WNBA allocated free agents Adia Barnes, Katie Cronin, Crystal Givens, Danielle McCulley, Carla Morrow, Beth Record and Angelina Wolvert to the Storm's training camp roster. Waived Katie Cronin and Carla Morrow. Waived Angelina Wolvert. Signed free agent Elizabeth Pickney.
Aug. 3, 2001 Aug. 10, 2001 <b>2002</b> April 2, 2002 April 16, 2002 April 17, 2002 April 17, 2002 April 19, 2002 April 25, 2002 May 5, 2002 May 9, 2002 May 13, 2002	Activated Stacey Lovelace and placed Quacy Barnes on the injured list. Activated Quacy Barnes and placed Kamila Vodichkova on the injured list. Announced the retirement of Katy Steding. Announced the hiring of assistant coach Carrie Graf. Announced the retirement of Michelle Edwards. Waived Stacey Lovelace. Selected guard Sue Bird with the first overall pick in the 2002 WNBA Draft. Selected forward/center Lucienne Berthieu (19th pick overall) in the second round, guard Felicia Ragland (28th pick overall) in the second round and Takeisha Lewis (35th pick overall) in the third round of the 2002 WNBA Draft. The WNBA allocated free agents Adia Barnes, Katie Cronin, Crystal Givens, Danielle McCulley, Carla Morrow, Beth Record and Angelina Wolvert to the Storm's training camp roster. Waived Katie Cronin and Carla Morrow. Waived Angelina Wolvert. Signed free agent Elizabeth Pickney. Waived Beth Record and Elizabeth Pickney.
Aug. 3, 2001 Aug. 10, 2001 <b>2002</b> April 2, 2002 April 16, 2002 April 17, 2002 April 17, 2002 April 19, 2002 April 25, 2002 May 5, 2002 May 9, 2002	Activated Stacey Lovelace and placed Quacy Barnes on the injured list. Activated Quacy Barnes and placed Kamila Vodichkova on the injured list. Announced the retirement of Katy Steding. Announced the hiring of assistant coach Carrie Graf. Announced the retirement of Michelle Edwards. Waived Stacey Lovelace. Selected guard Sue Bird with the first overall pick in the 2002 WNBA Draft. Selected forward/center Lucienne Berthieu (19th pick overall) in the second round, guard Felicia Ragland (28th pick overall) in the second round and Takeisha Lewis (35th pick overall) in the third round of the 2002 WNBA Draft. The WNBA allocated free agents Adia Barnes, Katie Cronin, Crystal Givens, Danielle McCulley, Carla Morrow, Beth Record and Angelina Wolvert to the Storm's training camp roster. Waived Katie Cronin and Carla Morrow. Waived Angelina Wolvert. Signed free agent Elizabeth Pickney.
Aug. 3, 2001 Aug. 10, 2001 <b>2002</b> April 2, 2002 April 16, 2002 April 17, 2002 April 17, 2002 April 19, 2002 April 25, 2002 May 5, 2002 May 5, 2002 May 13, 2002 May 14, 2002	Activated Stacey Lovelace and placed Quacy Barnes on the injured list. Activated Quacy Barnes and placed Kamila Vodichkova on the injured list. Announced the retirement of Katy Steding. Announced the retirement of Michelle Edwards. Waived Stacey Lovelace. Selected guard Sue Bird with the first overall pick in the 2002 WNBA Draft. Selected forward/center Lucienne Berthieu (19th pick overall) in the second round, guard Felicia Ragland (28th pick overall) in the second round and Takeisha Lewis (35th pick overall ) in the third round of the 2002 WNBA Draft. The WNBA allocated free agents Adia Barnes, Katie Cronin, Crystal Givens, Danielle McCulley, Carla Morrow, Beth Record and Angelina Wolvert to the Storm's training camp roster. Waived Katie Cronin and Carla Morrow. Waived Angelina Wolvert. Signed free agent Elizabeth Pickney. Waived Beth Record and Elizabeth Pickney. Claimed Kate Paye off waivers; waived Charmin Smith.
Aug. 3, 2001 Aug. 10, 2001 <b>2002</b> April 2, 2002 April 16, 2002 April 17, 2002 April 17, 2002 April 19, 2002 April 25, 2002 May 5, 2002 May 5, 2002 May 9, 2002 May 13, 2002 May 14, 2002 May 21, 2002	Activated Stacey Lovelace and placed Quacy Barnes on the injured list. Activated Quacy Barnes and placed Kamila Vodichkova on the injured list. Announced the retirement of Katy Steding. Announced the retirement of Michelle Edwards. Waived Stacey Lovelace. Selected guard Sue Bird with the first overall pick in the 2002 WNBA Draft. Selected forward/center Lucienne Berthieu (19th pick overall) in the second round, guard Felicia Ragland (28th pick overall) in the second round and Takeisha Lewis (35th pick overall ) in the third round of the 2002 WNBA Draft. The WNBA allocated free agents Adia Barnes, Katie Cronin, Crystal Givens, Danielle McCulley, Carla Morrow, Beth Record and Angelina Wolvert to the Storm's training camp roster. Waived Katie Cronin and Carla Morrow. Waived Beth Record and Elizabeth Pickney. Claimed Kate Paye off waivers; waived Charmin Smith. Waived Quacy Barnes.
Aug. 3, 2001 Aug. 10, 2001 <b>2002</b> April 2, 2002 April 16, 2002 April 17, 2002 April 17, 2002 April 19, 2002 April 25, 2002 May 5, 2002 May 5, 2002 May 9, 2002 May 13, 2002 May 14, 2002 May 21, 2002 May 24, 2002	Activated Stacey Lovelace and placed Quacy Barnes on the injured list. Activated Quacy Barnes and placed Kamila Vodichkova on the injured list. Announced the retirement of Katy Steding. Announced the retirement of Michelle Edwards. Waived Stacey Lovelace. Selected guard Sue Bird with the first overall pick in the 2002 WNBA Draft. Selected forward/center Lucienne Berthieu (19th pick overall) in the second round, guard Felicia Ragland (28th pick overall) in the second round and Takeisha Lewis (35th pick overall) in the third round of the 2002 WNBA Draft. The WNBA allocated free agents Adia Barnes, Katie Cronin, Crystal Givens, Danielle McCulley, Carla Morrow, Beth Record and Angelina Wolvert to the Storm's training camp roster. Waived Katie Cronin and Carla Morrow. Waived Angelina Wolvert. Signed free agent Elizabeth Pickney. Waived Beth Record and Elizabeth Pickney. Claimed Kate Paye off waivers; waived Charmin Smith. Waived Ducay Barnes. Placed Jamie Redd on the injured list; placed Kamila Vodichkova on the suspended list. Waived Lucienne Berthieu; placed Michelle Marciniak on the injured list. Activated Kamila Vodichkova from the suspended list.
Aug. 3, 2001 Aug. 10, 2001 <b>2002</b> April 2, 2002 April 16, 2002 April 17, 2002 April 17, 2002 April 19, 2002 April 25, 2002 May 5, 2002 May 5, 2002 May 9, 2002 May 13, 2002 May 14, 2002 May 21, 2002 May 24, 2002 May 28, 2002	Activated Stacey Lovelace and placed Quacy Barnes on the injured list. Activated Quacy Barnes and placed Kamila Vodichkova on the injured list. Announced the retirement of Katy Steding. Announced the hiring of assistant coach Carrie Graf. Announced the retirement of Michelle Edwards. Waived Stacey Lovelace. Selected guard Sue Bird with the first overall pick in the 2002 WNBA Draft. Selected forward/center Lucienne Berthieu (19th pick overall) in the second round, guard Felicia Ragland (28th pick overall) in the second round and Takeisha Lewis (36th pick overall) in the third round of the 2002 WNBA Draft. The WNBA allocated free agents Adia Barnes, Katie Cronin, Crystal Givens, Danielle McCulley, Carla Morrow, Beth Record and Angelina Wolvert to the Storm's training camp roster. Waived Katie Cronin and Carla Morrow. Waived Beth Record and Elizabeth Pickney. Waived Beth Record and Elizabeth Pickney. Claimed Kate Paye off waivers; waived Charmin Smith. Waived Quacy Barnes. Placed Jarnie Redd on the injured list; placed Kamila Vodichkova on the suspended list. Waived Lucienne Berthieu; placed Michelle Marciniak on the injured list. Activated Kamila Vodichkova from the suspended list. Placed Takeisha Lewis on the injured list; activated Jamie Redd.
Aug. 3, 2001 Aug. 10, 2001 <b>2002</b> April 2, 2002 April 16, 2002 April 17, 2002 April 17, 2002 April 19, 2002 April 25, 2002 May 5, 2002 May 5, 2002 May 13, 2002 May 14, 2002 May 21, 2002 May 24, 2002 May 28, 2002 May 28, 2002 June 6, 2002 June 12, 2002	Activated Stacey Lovelace and placed Quacy Barnes on the injured list. Activated Quacy Barnes and placed Kamila Vodichkova on the injured list. Announced the retirement of Katy Steding. Announced the hiring of assistant coach Carrie Graf. Announced the retirement of Michelle Edwards. Waived Stacey Lovelace. Selected guard Sue Bird with the first overall pick in the 2002 WNBA Draft. Selected forward/center Lucienne Berthieu (19th pick overall) in the second round, guard Felicia Ragland (28th pick overall) in the second round and Takeisha Lewis (35th pick overall) in the second round of the 2002 WNBA Draft. The WNBA allocated free agents Adia Barnes, Katie Cronin, Crystal Givens, Danielle McCulley, Carla Morrow, Beth Record and Angelina Wolvert to the Storm's training camp roster. Waived Katie Cronin and Carla Morrow. Waived Angelina Wolvert. Signed free agent Elizabeth Pickney. Waived Beth Record and Elizabeth Pickney. Claimed Kate Paye off waivers; waived Charnin Smith. Waived Quacy Barnes. Placed Jamie Redd on the injured list; placed Kamila Vodichkova on the suspended list. Waived Lucienne Berthieu; placed Michelle Marciniak on the injured list. Activated Kamila Vodichkova from the suspended list. Placed Takeisha Lewis on the injured list; activated Jamie Redd. The WNBA suspended Michelle Marciniak for one game for an altercation with Latasha Byears of Los Angeles Sparks on July 11.
Aug. 3, 2001 Aug. 10, 2001 <b>2002</b> April 2, 2002 April 16, 2002 April 17, 2002 April 17, 2002 April 19, 2002 April 25, 2002 May 5, 2002 May 5, 2002 May 13, 2002 May 14, 2002 May 24, 2002 May 28, 2002 May 28, 2002 June 6, 2002 June 12, 2002	Activated Stacey Lovelace and placed Quacy Barnes on the injured list. Activated Quacy Barnes and placed Kamila Vodichkova on the injured list. Announced the retirement of Katy Steding. Announced the riting of assistant coach Carrie Graf. Announced the retirement of Michelle Edwards. Waived Stacey Lovelace. Selected guard Sue Bird with the first overall pick in the 2002 WNBA Draft. Selected forward/center Lucienne Berthieu (19th pick overall) in the second round, guard Felicia Ragland (28th pick overall) in the second round and Takeisha Lewis (35th pick overall ) in the third round of the 2002 WNBA Draft. The WNBA allocated free agents Adia Barnes, Katie Cronin, Crystal Givens, Danielle McCulley, Carla Morrow, Beth Record and Angelina Wolvert to the Storm's training camp roster. Waived Katie Cronin and Carla Morrow. Waived Angelina Wolvert. Signed free agent Elizabeth Pickney. Waived Beth Record and Elizabeth Pickney. Claimed Kate Paye off waivers; waived Charmin Smith. Waived Caucy Barnes. Placed Janie Redd on the injured list; placed Kamila Vodichkova on the suspended list. Vaived Lucienne Berthieu; placed Michelle Marciniak on the injured list. Activated Kamila Vodichkova from the suspended list. Placed Takeisha Lewis on the injured list; ectivated Janie Redd. The WNBA suspended Michelle Marciniak for one game for an altercation with Latasha Byears of Los Angeles Sparks on July 11. Placed Danielle McCulley on the injured list; activated Takeisha Lewis.
Aug. 3, 2001 Aug. 10, 2001 <b>2002</b> April 2, 2002 April 16, 2002 April 17, 2002 April 17, 2002 April 19, 2002 April 25, 2002 May 5, 2002 May 5, 2002 May 13, 2002 May 14, 2002 May 21, 2002 May 24, 2002 May 28, 2002 May 28, 2002 June 6, 2002 June 12, 2002	Activated Stacey Lovelace and placed Quacy Barnes on the injured list. Activated Quacy Barnes and placed Kamila Vodichkova on the injured list. Announced the retirement of Katy Steding. Announced the retirement of Michelle Edwards. Waived Stacey Lovelace. Selected guard Sue Bird with the first overall pick in the 2002 WNBA Draft. Selected forward/center Lucienne Berthieu (19th pick overall) in the second round, guard Felicia Ragland (28th pick overall) in the second round and Takeisha Lewis (35th pick overall) in the thrid round of the 2002 WNBA Draft. The WNBA allocated free agents Adia Barnes, Katie Cronin, Crystal Givens, Danielle McCulley, Carla Morrow, Beth Record and Angelina Wolvert to the Storm's training camp roster. Waived Katie Cronin and Carla Morrow. Waived Katie Cronin and Carla Morrow. Waived Beth Record and Elizabeth Pickney. Claimed Kate Paye off waivers; waived Charmin Smith. Waived Duacy Barnes. Placed Jamies Redd on the injured list; placed Kamila Vodichkova on the suspended list. Waived Lucienne Berthieu; placed Michelle Marciniak on the injured list. Activated Kamila Vodichkova from the suspendel list. Placed Takeisha Lewis on the injured list; activated Jamie Redd. The WNBA suspended Michelle Marciniak for one game for an altercation with Latasha Byears of Los Angeles Sparks on July 11. Placed Danielle McCulley on the injured list; activated Takeisha Lewis. Acquired Amanda Lassister from the Houston Comets in exchange for Sonja Henning; placed Adia Barnes on the injured list
Aug. 3, 2001 Aug. 10, 2001 <b>2002</b> April 2, 2002 April 16, 2002 April 17, 2002 April 17, 2002 April 19, 2002 April 25, 2002 May 5, 2002 May 9, 2002 May 13, 2002 May 14, 2002 May 24, 2002 May 24, 2002 May 28, 2002 May 28, 2002 June 6, 2002 June 12, 2002 June 13, 2002 June 17, 2002	Activated Stacey Lovelace and placed Quacy Barnes on the injured list. Activated Quacy Barnes and placed Kamila Vodichkova on the injured list. Announced the retirement of Katy Steding. Announced the retirement of Michelle Edwards. Waived Stacey Lovelace. Selected guard Sue Bird with the first overall pick in the 2002 WNBA Draft. Selected forward/center Lucienne Berthieu (19th pick overall) in the second round, guard Felicia Ragland (28th pick overall) in the second round and Takeisha Lewis (35th pick overall) in the second round, guard Felicia Ragland (28th pick overall) in the second round and Takeisha Lewis (35th pick overall) in the second round, guard Felicia Ragland (28th pick overall) in the second round and Takeisha Lewis (35th pick overall) in the second round of the 2002 WNBA Draft. The WNBA allocated free agents Adia Barnes, Katie Cronin, Crystal Givens, Danielle McCulley, Carla Morrow, Beth Record and Angelina Wolvert to the Storm's training camp roster. Waived Katie Cronin and Carla Morrow. Waived Angelina Wolvert. Signed free agent Elizabeth Pickney. Waived Barnes Second Elizabeth Pickney. Claimed Kate Paye off waivers; waived Charmin Smith. Waived Quacy Barnes. Placed Jamie Redd on the injured list; placed Kamila Vodichkova on the suspended list. Waived Lucienne Berthieu; placed Michelle Marciniak on the injured list. Activated Kamila Vodichkova from the suspended list. Placed Takeisha Lewis on the injured list; activated Jamie Redd. The WNBA suspended Michelle Marciniak for one game for an altercation with Latasha Byears of Los Angeles Sparks on July 11. Placed Danielle McCulley on the injured list; activated Takeisha Lewis. Acquired Amanda Lassister from the Houston Comets in exchange for Sonja Henning; placed Adia Barnes on the injured list and activated Michelle Marciniak.
Aug. 3, 2001 Aug. 10, 2001 <b>2002</b> April 2, 2002 April 16, 2002 April 17, 2002 April 17, 2002 April 19, 2002 April 25, 2002 May 5, 2002 May 5, 2002 May 13, 2002 May 14, 2002 May 24, 2002 May 24, 2002 May 28, 2002 June 6, 2002 June 12, 2002 June 13, 2002 June 17, 2002	Activated Stacey Lovelace and placed Quacy Barnes on the injured list. Activated Quacy Barnes and placed Kamila Vodichkova on the injured list. Announced the retirement of Katy Steding. Announced the retirement of Michelle Edwards. Waived Stacey Lovelace. Selected guard Sue Bird with the first overall pick in the 2002 WNBA Draft. Selected forward/center Lucienne Berthieu (19th pick overall) in the second round, guard Felicia Ragland (28th pick overall) in the second round and Takeisha Lewis (35th pick overall) in the third round of the 2002 WNBA Draft. The WNBA allocated free agents Adia Barnes, Katie Cronin, Crystal Givens, Danielle McCulley, Carla Morrow, Beth Record and Angelina Wolvert to the Storm's training camp roster. Waived Kate Cronin and Carla Morrow. Waived Angelina Wolvert. Signed free agent Elizabeth Pickney. Waived Beth Record and Elizabeth Pickney. Claimed Kate Paye off waivers; waived Charmin Smith. Waived Angelina Wolvert. Signed free agent Elizabeth Pickney. Claimed Kate Paye off waivers; waived Charmin Smith. Waived Augey Barnes. Placed Jamie Redd on the injured list; placed Kamila Vodichkova on the suspended list. Vaived Kateisha Lewis on the injured list; cativated Jamie Redd. The WNBA suspended Michelle Marciniak for one game for an altercation with Latasha Byears of Los Angeles Sparks on July 11. Placed Danielle McCulley on the injured list; activated Takeisha Lewis. Acquired Amanda Lassister from the Houston Comets in exchange for Sonja Henning; placed Adia Barnes on the injured list and activated Michelle Marciniak. Placed Takeisha Lewis on the injured list; activated Adia Barnes.
Aug. 3, 2001 Aug. 10, 2001 <b>2002</b> April 2, 2002 April 16, 2002 April 17, 2002 April 17, 2002 April 19, 2002 April 25, 2002 May 5, 2002 May 5, 2002 May 13, 2002 May 14, 2002 May 24, 2002 May 24, 2002 May 28, 2002 May 28, 2002 June 6, 2002 June 12, 2002 June 12, 2002 June 17, 2002 June 27, 2002 July 11, 2002	Activated Stacey Lovelace and placed Quacy Barnes on the injured list. Activated Quacy Barnes and placed Kamila Vodichkova on the injured list. Announced the retirement of Katy Steding. Announced the retirement of Michelle Edwards. Waived Stacey Lovelace. Selected guard Sue Bird with the first overall pick in the 2002 WNBA Draft. Selected forward/center Lucienne Berthieu (19th pick overall) in the second round, guard Felicia Ragland (28th pick overall) in the second round and Takeisha Lewis (35th pick overall) in the second round, guard Felicia Ragland (28th pick overall) in the second round and Takeisha Lewis (35th pick overall) in the storm's training camp roster. Waived Katie Cronin and Carla Morrow. Waived Katie Cronin and Carla Morrow. Waived Beth Record and Eizabeth Pickney. Claimed Kate Paye off waivers; waived Charmin Smith. Waived Lucienne Berthieu; placed Kamila Vodichkova on the suspended list. Waived Lucienne Berthieu; placed Kamila Vodichkova on the suspended list. Waived Lucienne Berthieu; placed Michelle Marciniak on the injured list. Placed Jamie Redd on the injured list; activated Jamie Redd. The WNBA suspended Michelle Marciniak for one game for an altercation with Latasha Byears of Los Angeles Sparks on July 11. Placed Danielle McCulley on the injured list; activated Takeisha Lewis. Acquired Amanda Lassister from the Houston Comets in exchange for Sonja Henning; placed Adia Barnes on the injured list and activated Michelle Marciniak for ane game for an altercation with Latasha Byears of Los Angeles Sparks on July 11. Placed Danielle McCulley on the injured list; activated Takeisha Lewis. Acquired Amanda Lassister from the Houston Comets in exchange for Sonja Henning; placed Adia Barnes on the injured list; and activated Michelle Marciniak. Placed Takeisha Lewis on the injured list; activated Takeisha Lewis.
Aug. 3, 2001 Aug. 10, 2001 2002 April 2, 2002 April 16, 2002 April 17, 2002 April 17, 2002 April 19, 2002 April 25, 2002 May 5, 2002 May 5, 2002 May 13, 2002 May 14, 2002 May 24, 2002 May 24, 2002 May 28, 2002 May 28, 2002 June 6, 2002 June 12, 2002 June 17, 2002 June 27, 2002 June 27, 2002 July 11, 2002 July 22, 2002	Activated Stacey Lovelace and placed Quacy Barnes on the injured list. Activated Quacy Barnes and placed Kamila Vodichkova on the injured list. Announced the retirement of Katy Steding. Announced the retirement of Michelle Edwards. Waived Stacey Lovelace. Selected guard Sue Bird with the first overall pick in the 2002 WNBA Draft. Selected forward/center Lucienne Berthieu (19th pick overall) in the second round, guard Felicia Ragland (28th pick overall) in the second round and Takeisha Lewis (35th pick overall) in the third round of the 2002 WNBA Draft. The WNBA allocated free agents Adia Barnes, Katie Cronin, Crystal Givens, Danielle McCulley, Carla Morrow, Beth Record and Angelina Wolvert to the Storm's training camp roster. Waived Katie Cronin and Carla Morrow. Waived Attie Cronin and Carla Morrow. Waived Beth Record and Elizabeth Pickney. Waived Beth Record and Elizabeth Pickney. Claimed Kate Paye off waivers; waived Charmin Smith. Waived Quacy Barnes. Placed Jamie Redd on the injured list; placed Kamila Vodichkova on the suspended list. Waived Kamila Volkhova from the suspended list. Placed Takeisha Lewis on the injured list; activated Jamie Redd. The WNBA suspended Michelle Marciniak on the injured list. Activated Marcile yon the injured list; activated Takeisha Lewis. Acquired Amanda Lassister from the Houston Comets in exchange for Sonja Henning; placed Adia Barnes on the injured list; and activated Michelle Marciniak on Eversing for Sonja Henning; placed Adia Barnes on the injured list and activated Michelle Marciniak. Placed Jamie Redd In the injured list; activated Takeisha Lewis. Acquired Kate Starbird from the Utah Starzu in exchange for Semeka Randall.
Aug. 3, 2001 Aug. 10, 2001 <b>2002</b> April 2, 2002 April 16, 2002 April 17, 2002 April 17, 2002 April 19, 2002 April 25, 2002 May 5, 2002 May 5, 2002 May 13, 2002 May 14, 2002 May 24, 2002 May 24, 2002 May 28, 2002 May 28, 2002 June 6, 2002 June 12, 2002 June 12, 2002 June 17, 2002 June 27, 2002 July 11, 2002	Activated Stacey Lovelace and placed Quacy Barnes on the injured list. Activated Quacy Barnes and placed Kamila Vodichkova on the injured list. Announced the retirement of Katy Steding. Announced the rining of assistant coach Carrie Graf. Announced the ritimement of Michelle Edwards. Waived Stacey Lovelace. Selected guard Sue Bird with the first overall pick in the 2002 WNBA Draft. Selected forward/center Lucienne Berthieu (19th pick overall) in the second round, guard Felicia Ragland (28th pick overall) in the second round and Takeisha Lewis (35th pick overall) in the second round, guard Felicia Ragland (28th pick overall) in the second round and Takeisha Lewis (35th pick overall) in the third round of the 2002 WNBA Draft. The WNBA allocated free agents Adia Barnes, Katie Cronin, Crystal Givens, Danielle McCulley, Carla Morrow, Beth Record and Angelian Wolvert to the Storm's training camp roster. Waived Katie Cronin and Carla Morrow. Waived Angelina Wolvert. Signed free agent Elizabeth Pickney. Waived Beth Record and Elizabeth Pickney. Claimed Kate Paye off waivers; waived Charmin Smith. Waived Lucienne Berthieu; placed Michelle Marciniak on the injured list. Activated Kamila Vodichkova from the suspended list. Placed Jamie Redd on the injured list; placed Kamila Vodichkova on the suspended list. Waived Cuclenne Berthieu; placed Michelle Marciniak on the injured list. Activated Kamila Vodichkova from the suspended list. Placed Takeisha Lewis on the injured list; activated Jamie Redd. The WNBA suspended Michelle Marciniak on one game for an altercation with Latasha Byears of Los Angeles Sparks on July 11. Placed Danielle McCulley on the injured list; activated Takeisha Lewis. Acquired Amanda Lassister from the Houston Comets in exchange for Sonja Henning; placed Adia Barnes on the injured list and activated Michelle Marciniak. Placed Takeisha Lewis on the injured list; activated Takeisha Lewis. Acquired Amanda Lassister from the Utah Starzz in exchange for Sonja Henning; placed Adia B
Aug. 3, 2001 Aug. 10, 2001 2002 April 2, 2002 April 16, 2002 April 17, 2002 April 17, 2002 April 19, 2002 April 25, 2002 May 5, 2002 May 5, 2002 May 13, 2002 May 14, 2002 May 24, 2002 May 24, 2002 May 28, 2002 May 28, 2002 June 6, 2002 June 12, 2002 June 17, 2002 June 27, 2002 June 27, 2002 July 11, 2002 July 22, 2002	Activated Stacey Lovelace and placed Quacy Barnes on the injured list. Activated Quacy Barnes and placed Kamila Vodichkova on the injured list. Announced the retirement of Katy Steding. Announced the retirement of Michelle Edwards. Waived Stacey Lovelace. Selected guard Sue Bird with the first overall pick in the 2002 WNBA Draft. Selected forward/center Lucienne Berthieu (19th pick overall) in the second round, guard Felicia Ragland (28th pick overall) in the second round and Takeisha Lewis (35th pick overall) in the third round of the 2002 WNBA Draft. The WNBA allocated free agents Adia Barnes, Katie Cronin, Crystal Givens, Danielle McCulley, Carla Morrow, Beth Record and Angelina Wolvert to the Storm's training camp roster. Waived Katie Cronin and Carla Morrow. Waived Attie Cronin and Carla Morrow. Waived Beth Record and Elizabeth Pickney. Waived Beth Record and Elizabeth Pickney. Claimed Kate Paye off waivers; waived Charmin Smith. Waived Quacy Barnes. Placed Jamie Redd on the injured list; placed Kamila Vodichkova on the suspended list. Waived Kamila Volkhova from the suspended list. Placed Takeisha Lewis on the injured list; activated Jamie Redd. The WNBA suspended Michelle Marciniak on the injured list. Placed Takeisha Lewis on the injured list; activated Takeisha Lewis. Acquired Amanda Lassister from the Houston Comets in exchange for Sonja Henning; placed Adia Barnes on the injured list and activated Michelle Marciniak. Placed Takeisha Lewis on the injured list; activated Takeisha Lewis. Placed Jamie Redd on the injured list; activated Takeisha Lewis. Placed Jamie Reds I the injured list; activated Takeisha Lewis. Placed Jamie Reds On the injured list; activated Takeisha Lewis. Placed Jamie Reds On the injured list; activated Takeisha Lewis. Placed Jamie Reds I the injured list; activated Takeisha Lewis. Placed Jamie Reds I the injured list; activated Adia Barnes. Placed Jamie Reds I the injured list; activated Takeisha Lewis. Acquired Kate Starbird from the Utha Starzz in exchange for Semeka Randall.

### continued All Time Transactions (2000-2014)

2003	
Feb. 21, 2003	Announced the hiring of Jenny Boucek and Jessie Kenlaw as assistant coaches.
April 14, 2003	Announced the retirement of Michelle Marciniak.
April 24, 2003	Selected forward Alisa Burras from Portland with the ninth pick in the WNBA Dispersal Draft.
April 25, 2003	Selected forward Jung Sun-Min with the eighth overall pick in the first round of the 2003 WNBA Draft.
	Selected center Suzy Batkovic in the second round (22nd pick overall) and guard Chrissy Floyd in the third round (37th pick over-
all).	
May 8, 2003	Waived Fakeisha Lewis.
May 9, 2003 May 19, 2003	Waived Felicia Ragland and Jamie Redd. Waived Kate Paye.
May 20, 2003	Waived Kate Faye. Waived Chrissy Floyd, Kate Starbird and Stacey Thomas.
May 21, 2003	Acquired Rita Williams from the Houston Comets in exchange for a third-round pick in the 2004 WNBA Draft;
	placed Danielle McCulley on the injured list and Suzy Batkovic on the draft reserve list.
July 4, 2003	Activated Danielle McCulley and placed Alisa Burras on the injured list.
July 8, 2003	Placed Adia Barnes on the injured list.
July 14, 2003	Signed Mactabene Amachree to a sevenday contract.
July 20, 2003	Signed Mactabene Amachree to a second seven-day contract.
July 22, 2003	Activated Alisa Burras and placed Danielle McCulley on the injured list.
July 28, 2003 Aug. 4, 2003	Signed Tonya Massaline to a seven-day contract. Signed Tonya Massaline for the remainder of the season.
	Activated Danielle McCulley and placed Kamila Vodichkova on the injured list
Aug. 14, 2003	Activated Damene Micouney and placed Ramma vodichkova on the injured list
2004	
Jan. 6, 2004	Acquire Betty Lennox in 2004 WNBA Dispersal Draft of the Cleveland Rockers.
Feb. 10, 2004	Signed free agent Alicia "Chelle" Thompson.
Feb. 18, 2004	Signed Tully Bevilaqua.
Feb. 25, 2004	Signed Danielle McCulley as a free agent.
March 4, 2004	Signed Sue Bird to a three-year contract.
March 31, 2004	Signed Maren Walseth as a free agent.
April 15, 2004	The Storm traded its first round selection (6th overall) in the 2004 WNBA Draft and forward Amanda Lassiter
April 17, 2004	to the Minnesota Lynx in exchange for forward Sheri Sam and center Janell Burse. Selected Trina Frierson in the second round (19th overall pick) of the 2004 WNBA Draft.
April 27, 2004	Signed Andrea Lalum and Stacy Clinesmith as free agents.
April 28, 2004	Signed Lindsey Wilson and Michelle Greco as free agents.
April 29, 2004	Trina Frierson underwent arthroscopic surgery (left knee).
May 1, 2004	Waived Andrea Lalum and Lindsey Wilson from training camp.
May 3, 2004	Waived Danielle McCulley and Stacey Clinesmith from training camp.
May 5, 2004	Signed Andrea Gardner-Combs as a free agent.
May 10, 2004	Waived Rita Williams and Tonya Massaline from training camp.
May 11, 2004	Signed Shaquala Williams as a free agent. Waived Shaquala Williams, Andrea Gardner-Combs and Maren Walseth from training camp.
May 17, 2004 June 30, 2004	Betty Lennox underwent nose realignment surgery.
July 22, 2004	Placed Janell Burse on the injured list (right hip bursitis) and activated TrinaFrierson.
Sept. 1, 2004	Activated Janell Burse and placed Lauren Jackson on the injured list (right mid-foot sprain).
Sept. 8, 2004	Activated Lauren Jackson and placed Trina Frierson on the injured list (chronic left knee effusion).
2005	
Feb. 23, 2005	Re-signed Lauren Jackson and Alicia Thompson.
March 2, 2005	Re-signed Betty Lennox.
March 3, 2005 March 15, 2005	Signed Jessica Bibby and Adrienne Johnson as free agents and re-signed Janell Burse. Signed Suzy Batkovic.
April 6, 2005	Signed Suzy Barkovic. Signed Eva Montesdeoca Lopez, Iziane Castro Marques, Natalia Vodopyanova and Shaquala Wiliams as free agents.
April 16, 2005	Drafted Tanisha Wright in the first round (12th overall pick), Ashley Battle in the second round (25th overall pick)
·	and Steffanie Blackmon in the third round (38th overall pick) of the 2005 WNBA Draft.
April 19, 2005	Re-signed Michelle Greco.
April 20, 2005	Signed Amy Taylor, Mandissa Stevenson and Dionne Brown as free agents.
April 25, 2005	Re-signed Simone Edwards.
April 28, 2005	Waived Steffanie Blackmon.
April 29, 2005	Re-signed Adia Barnes. Waived Amy Taylor.
May 3, 2005 May 9, 2005	Waived Any Taylor. Waived Eva Montesdeoca Lopez and Michelle Greco.
May 12, 2005	Waived Liva Montesdeood Espeziand Michelle Greco. Waived Trina Frierson and Dionne Brown.
May 17, 2005	Signed Francesca Zara as a free agent.
May 18, 2005	Waived Adia Barnes.
May 20, 2005	Placed Natalia Vodopyanova on the linjured List and Suzy Batkovic on the Suspended List; waived Shaquala Williams.
June 1, 2005	Activated Natalia Vodopyanova and placed Ashley Battle on the injured list.
June 6, 2005	Activated Suzy Batkovic and placed Mandisa Stevenson on the injured list.
June 17, 2005	Waived Ashley Battle.
June 28, 2005	League suspended Iziane Castro Marques for one game.

July 6, 2005 Waived Mandisa Stevenson.

continued All Time Transactions (2000-2014)

### 2006

2006	
Feb. 6, 2006	Named Heidi VanDerveer assistant coach.
Feb. 17, 2006	Re-signed Betty Lennox.
Feb. 22, 2006	Signed free agent Wendy Palmer.
Feb. 23, 2006	Signed free agents Tiffani Johnson and Toccara Williams.
Feb. 27, 2006	Re-signed assistant coach Jessie Kenlaw.
March 15, 2006	Signed free agent Shaunzinski Gortman.
March 28, 2006	Signed free agents Leah Metcalf and Lindsey Yamasaki.
April 5, 2006	Selected Barbara Turner in the first round (11th pick overall), Dalila Eshe in the second round (25th pick overall)
	and Erin Grant in the third round (39th pick overall) of the 2006 WNBA Draft.
April 11, 2006	Signed free agent Jordan Adams.
April 13, 2006	Signed free agent Lindsay Taylor.
April 17, 2006	Re-signed Lauren Jackson.
April 26, 2006	Waived Jordan Adams and Leah Metcalf.
May 2, 2006	Waived Erin Grant.
May 3, 2006	Waived Lindsey Yamasaki.
May 4, 2006	Waived Dalila Eshe and Toccara Williams.
May 17, 2006	Waived Lindsay Taylor.
May 19, 2006	Announced the retirement of center Simone Edwards.
May 20, 2006	Signed free agent Kaayla Chones.
May 23, 2006	Signed free agent Edwige Lawson-Wade.
May 26, 2006	Waived Kaayla Chones.
May 27, 2006	Signed free agent Cisti Greenwalt.
June 29, 2006	Acquired Ashley Robinson from the Chicago Sky in exchange for Cisti Greenwalt and a 2007 second-round draft pick.
July 25, 2006	Signed free agent Cisti Greenwalt to a seven-day contract.
July 31, 2006	Signed free agent Willnett Crockett to a seven-day contract.
Aug. 1, 2006	Waived Willnett Crockett.
2007	
Nov. 16, 2007	Re-signed Assistant Coach Heidi VanDerveer.
Jan. 8, 2007	Selected Tye'sha Fluker with the seventh pick in the 2007 WNBA Dispersal Draft.
Feb. 21, 2007	Named Shelley Patterson assistant coach.
Feb. 23, 2007	Re-signed Shaunzinski Gortman.
March 8, 2007	Re-signed Janell Burse.
March 13, 2007	Signed free agents Andrea Bills, Yolanda Paige, Brooke Queenan, Aya Traore and Shereka Wright.
March 15, 2007	Signed free agent Chameka Scott. Re-signed Iziane Castro Marques.
March 29, 2007 April 4, 2007	Selected Katie Gearlds in the first round (seventh overall pick) and Brandie Hoskins in the third round (33rd overall pick) of the 2007 WNBA Draft.
April 11, 2007	Signed free agent Debbie Merrill.
April 17, 2007	Signed free agents Alexis Kendrick, Victoria Lucas-Perry and Sarah McKay.
April 19, 2007	Signed free agents Kerri Gardin and Cameo Hicks.
April 20, 2007	Signed free agent Francesca Zara.
April 23, 2007	Waived Shaunzinski Gortman and Debbie Merrill.
April 24, 2007	Waived Andrea Bills, Cameo Hicks, Alexis Kendrick, Victoria Lucas-Perry, Chameka Scott and Shereka Wright.
April 25, 2007	Signed free agent Shyra Ely; Waived Kerri Gardin.
April 26, 2007	Waived Sarah McKay and Aya Traore.
April 28, 2007	Waived Yolanda Paige.
May 1, 2007	Waived Brooke Queenan.
May 12, 2007	Re-signed Sue Bird.
May 13, 2007	Placed Francesca Zara on the Suspended List.
May 16, 2007	Waived Barbara Turner.
July 1, 2007	Waived Tye'sha Fluker.
July 5, 2007	Signed free agent Shona Thorburn to a seven-day contract.
July 16, 2007	Signed free agent Doneeka Lewis to a seven-day contract.
July 23, 2007	Re-signed Doneeka Lewis to a second seven-day contract.
July 30, 2007	Re-signed Doneeka Lewis for the remainder of the season.
Aug. 7, 2007	Signed free agent Astou Ndiaye-Diatta to a seven-day contract.
Aug. 14, 2007	Signed free agent Astou Ndiaye-Diatta for the remainder of the season.
2008	
Feb. 19, 2008	Traded #4 pick in 2008 WNBA Draft to the Detroit Shock for Swin Cash
March 3, 2008	Signed forward Sheryl Swoopes
March 6, 2008	Re-signed forward Shyra Ely to training camp contract

- March 6, 2008 Re-signed forward Shyra Ely to training camp contract
- March 14, 2008 Re-signed guard Sue Bird

April 9, 2008 Selected guard Allie Quigley (#22) and guard Kimberly Beck (#36) in the 2008 WNBA Draft

April 2, 2008Re-signed guard Doneeka Lewis and signed Dee Davis, Leah Rush and Kristen O'Neill to training camp contractsApril 8, 2008Signed forward/center Yolanda Griffith

April 10, 2008 Signed guard Brandie Hoskins and signed Kelly Santos to a training camp contract

### continued All Time Transactions (2000-2014)

July 23, 2008Signed guard Kristen O'Neill to a fourth seven-day contractAugust 28, 2008Signed guard Kristen O'Neill to a fifth seven0day contractSept. 5, 2008Signed guard Kristen O'Neill to a sixth seven-day contractSept. 11, 2008Signed guard Kimberly Beck for the remainder of the regular season	August 28, 2008 Sept. 5, 2008 Sept. 11, 2008	Signed guard Kristen O'Neill to a fifth seven0day contract Signed guard Kristen O'Neill to a sixth seven-day contract Signed guard Kimberly Beck for the remainder of the regular season	
Sept. 5, 2008 Signed guard Kristen O'Neill to a sixth seven-day contract	Sept. 5, 2008 Sept. 11, 2008	Signed guard Kristen O'Neill to a sixth seven-day contract Signed guard Kimberly Beck for the remainder of the regular season	

### 2009

January 7, 2009 Feb. 9,2009 Feb. 10,2009 Feb. 20,2009 Feb. 23, 2009 March 19, 2009 April 9,2009 April 23, 2009	Re-signed guard Tanisha Wright and added Kimberly Beck and Kristen O'Neill to training camp roster Re-signed center Janell Burse Re-signed center Ashley Robinson Re-signed center Suzy Batkovic Signed guard Shannon Johnson Added Kasha Terry and Melanie Thomas to training camp roster Selected forward Ashley Walker and guard Mara Freshour in WNBA Draft Kristen O'Neill announced forgoing 2009 training camp due to knee injury
,	
,	
,	0 0
,	
	, 0
April 23, 2009	Kristen O'Neill announced forgoing 2009 training camp due to knee injury
May 3, 2009	Re-signed All-Star forward Lauren Jackson
May 6, 2009	Melanie Thomas announced forgoing 2009 training camp opportunity due to knee injury
May 7, 2009	Added guard/forward La'Tangela Atkinson, guard A'Quonesia Franklin and guard/ forward Aja Parham to 2009 training camp roster
May 22, 2009	Waived guard Kimberly Beck and guard Mara Freshour
May 31, 2009	Waived guard/forward La'Tangela Atkinson and center/forward Kasha Terry
June 4, 2009	Waived guard A'Quonesia Franklin and guard/forward Aja Parham
Sept. 9, 2009	Signed guard/forward La'Tangela Atkinson
Sept. 10, 2009	Re-signed guard Sue Bird to multi-year extension
Sept. 10, 2009	Signed guard A'Quonesia Franklin
Sept. 14, 2009	Signed Head Coach Brian Agler to New Contract
Dec. 14, 2009	Selected guard Chelsea Newton in Dispersal Draft
Dec. 17, 2009	Re-signed Assistant Coach Nancy Darsch
)	· · · · · · · · · · · · · · · · · · ·

### 2010

Hired Jenny Boucek as director of player development and scouting Signed forward Le'coe Willingham, formerly of the Phoenix Mercury Signed forward Jana Veselá to a training camp contract
Re-signed forward Lauren Jackson to a multi-year contract
Signed forward Devanei Hampton to a training camp contract
Signed forwards Abby Bishop, Laura Kurz and Aja Parham to training camp contracts
Selected guard Alison Lacey (first round, No. 10 overall), guard Tanisha Smith (second round, No. 22 overall)
and center Tijana Krivacevic (third round, No. 34 overall) in the 2010 WNBA Draft
Announced forward Katie Gearlds will forego the 2010 WNBA season
Signed guard Lindsey Wilson to a training camp contract
Signed guard Loree Moore to a training camp contract
Signed forward Svetlana Abrosimova and released center Janell Burse
Chelsea Newton announces her retirement from the WNBA
Waived Tanisha Smith
Waived Heather Bowman
Waived Lindsay Wilson and Devanei Hampton
Waived Laura Kurz
Waived Loree Moore, Ashley Walker and Aja Parham

### 2011

Jan.	13, 2011	Jenny	Boucek	re-signed	as assistant	coach
	0 0011	<u> </u>			1.1	

Feb. 2, 2011 Camille Little re-signed to a multi-year contract

Feb. 9, 2011 continued All T	Belinda Snell and Erin Phillips signed ime Transactions (2000-2014)
March 1, 2011	Forward Swin Cash re-signed to a multi-year deal
March 15, 2011	Ashley Robinson signed to multi-year deal
April 8, 2011	Forward Bridgette Mitchell added to training camp roster
April 11, 2011	Selected Jasmine Thomas (first round, No. 12 overall), Ify Ibekwe (second round, No. 24 overall)
	and Krystal Thomas (third round, No. 36 overall) in the 2011 WNBA Draft
April 21, 2011	Forward Breanna Salley, guard Courtney Ward and guard Lauren Prochaska added to training camp roster
April 29, 2011	Katie Smith joins team in trade that includes Jacinta Monroe (from Washington) and Indiana's second round pick in 2012
May 22, 2011	Waived Bridgette Mitchell and Lauren Prochaska
May 23, 2011	Added guard Sharnee Zoll to training camp rosterwaived Courtney Ward
May 29, 2011	Waived forward Jacinta Monroe
June 2, 2011	Waived guard Sharnee Zoll and set Opening Night roster at 11 players Waived forward lfy Ibekwe
June 27, 2011 June 30, 2011	Ewelina Kobryn signed as a free agent
July 21, 2011	Waived center Krystal ThomasJuly 23-re-signed to a 7-day contract
July 31, 2011	Allie Quigley signed to a 7-day contract
Aug. 7, 2011	Re-signed Allie Quigley to a 7-day contract
Aug. 14, 2011	Re-signed Allie Quigley to a 7-day contract
Aug. 21, 2011	Re-signed Allie Quigley to a 7-day contract
Aug. 28, 2011	Re-signed Allie Quigley to a 7-day contract
Sept. 4, 2011	Re-signed Allie Ouigley to a 7-day contract
Sept. 11, 2011	Allie Quigley signed a contract for the rest of the season
2012	
Jan. 2, 2012	Acquired the No. 2 overall pick in the 2012 Draft from the Chicago Sky in exchange for forwards Swin Cash and
lan 01 0010	Le'coe Willingham and the No. 23 pick of the second round.
Jan. 31, 2012	Re-signed guard Allie Quigley
Feb. 6, 2012 Feb. 9, 2012	Signed center Ann Wauters as an unrestricted free agent. Re-signed guards Sue Bird and Katie Smith
Feb. 14, 2012	Acquired forward Victoria Dunlap from the Washington Mystics in exchange for center Ashley Robinson
Feb. 14, 2012	Re-signed guard/forward Katie Smith
Feb. 27, 2012	Signed forward Tina Thompson as an unrestricted free agent
Feb. 27, 2012	Re-signed center Ewelina Kobryn
March 9, 2012	Signed forwards Rachel Allison and Alysha Clark to training camp contracts
April 6, 2012	Signed guard Silvia Dominguez to a training camp contract
April 16, 2012	Selected forward/guard Shekinna Stricklen in the first round (second overall)
April 05, 0010	and forward Keisha Hampton in the second round (20th overall) of the 2012 WNBA Draft Signed guards Ashley Corral, Dellena Criner and Jacqua Williams and centers Ashley Gayle and Lindsay Taylor to training camp con-
April 25, 2012 tracts	Signed guards Ashiey Corrai, Denena Criner and Jacqua Williams and centers Ashiey Gayle and Lindsay Taylor to training camp con-
May 1, 2012	Waived guards Dellena Criner and Jacqua Williams and forward Rachel Allison
May 13, 2012	Waived centers Ashley Gayle and Lindsay Taylor
May 16, 2012	Waived guards Ashley Corral and Allie Quigley; placed guard Silvia Dominguez on the suspended list
June 26, 2012	Waived forward Victoria Dunlap
June 29, 2012	Signed forward Svetlana Abrosimova as an unrestricted free agent
2013	
Feb. 7, 2013	Signed Temeka Johnson and Noelle Quinn
Feb. 15, 2013	Signed Nakia Sanford Re-signed Alysha Clark
March 5, 2013 March 11, 2013	Re-signed Alysha Clark Signed Cierra Bravard and Katelan Redmon to training camp contracts
April 10, 2013	Signed Keisha Hampton to a training camp contract
April 18, 2013	Drafted Tianna Hawkins (#6), Chelsea Poppins (#18 overall, second round) and Jasmine James, (#30 overall, third round) in 2013 WNBA Draft
April 24, 2013	Signed Tianna Hawkins, Chelsea Poppens, and Jasmine James to training camp contracts
April 24, 2013	Signed Samantha MacKay to a training camp contract
May 5, 2013	Signed Alexis Gray-Lawson to a training camp contract; waived Chay Shegog
May 11, 2013	Waived Alexis Gray-Lawson
May 13, 2013	Waived Jasmine James and Katelan Redmon
May 18 , 2013	Waived Samantha Mackay and Keisha Hampton
May 23, 2013 July 12, 2013	Waived Chelsea Poppens Waived Cierra Bravard; signed Ashley Robinson
July 18, 2013	Waived Olerra Diavaid, signed Ashley Robinson Waived Nakia Sanford
July 21, 2013	Signed Nakia Sanford to a 7-day contract
July 28, 2013	Signed Nakia Sanford to a 7-day contract
Aug. 3, 2013	Nakia Sanford released; Signed Jasmine Hassell to a 7-day contract
Aug. 10, 2013	Signed Jasmine Hassell to a 7-day contract
Aug. 17,2013	Signed Jasmine Hassell to a 7-day contract
Aug. 24, 2013	Did not resign Jasmine Hassell; Signed Joslyn Tinkle to a 7-day contract
Aug. 31, 2013 Sept. 7, 2013	Signed Joslyn Tinkle to a 7-day contract Signed Joslyn TInkle to a rest-of-season contract
Jept. 7, 2013	Orgener 2001yn Thirkie iu a reol-ur-oeaoun cultiach

### continued All Time Transactions (2000-2014)

### 2014

Jan. 3, 2014	Storm President & CEO Karen Bryant announces resignation effective at season's end
Jan. 8, 2014	Jenny Boucek promoted from assistant coach to associate head coach
March 18, 2014	Shaquala Williams named assistant coach
March 27, 2014	Traded the rights to Ewelina Kobryn to Phoenix in exchange for Charde Houston
April 1, 2014	Signed Angel Robinson; traded a 2015 WNBA Draft second round pick to Los Angeles for Jenna O'Hea
April 14, 2014	Drafted Bria Hartley with the seventh overall pick, traded Hartley and Tiana Hawkins to Washington for Crystal Langhorne
April 14, 2014	Selected Michelle Plouffe (2nd Round 19th overall) by the Seattle Storm
April 14, 2014	Selected Mikaela Ruef (3rd round 31st overall) by the Seattle Storm
April 16, 2014	Signed Jasmine Lister to a training camp contract
April 18, 2014	Signed Valencia McFarland, Chelsea Douglas and Taylor Hall to training camp contracts
May 3, 2014	Waived Chelsea Douglas, Taylor Hall and Joslyn Tinkle
May C 0014	Wained Milesele Duef and Valencia MaCarland

May 6, 2014 Waived Mikaela Ruef and Valencia McFarland



### 2000 Seattle Storm

				-					-					
R	ec	่าน	lar	S	e	as	on	S	ta	tis	stics	(6	-26	)

Regular O	543011	Otati		, 20)																			
PLAYER	G	GS	MIN	FG	FGA	PCT	FG3	FG3A	3PCT	FT	FTA	PCT	OR	DR	REB	AST	PF	DQ.	STL	TO	BLK	PTS	
AVG																							
Campbell	16	16	510	84	215	.391	13	49	.265	41	58	.707	8	26	34	37	35	0	19	40	4	222	
13.9																							
Vodichkova	23	19	489	68	171	.398	4	20	.200	60	78	.769	28	69	97	22	63	0	13	57	12	200	8.7
Threatt	20	7	377	60	157	.382	12	37	.324	23	35	.657	10	22	32	18	36	1	13	30	3	155	7.8
S. Edwards	29	7	645	83	182	.456	0	0		50	80	.625	38	69	107	22	57	0	16	45	10	216	7.4
Barnes	31	23	705	89	213	.418	1	9	.111	30	56	.536	27	57	84	33	103	2	19	62	33	209	6.7
M. Edwards (TO	(TC	23	13	472	55	153	.359	6	35	.171	23	35	.657	7	29	36	41	32	0	14	42	5	139
6.0																							
M. Edwards (S	EA)	20	13	455	51	143	.357	6	32	.188	23	35	.657	7	27	34	40	29	0	14	38	5	131
6.6		-													. –			-					
Redd	26	8	387	49	125	.392	18	52	.346	24	34	.706	18	27	45	16	53	0	19	35	1	140	5.4
Henning	32	32	980	53	151	.351	25	66	.379	37	61	.607	22	64	86	79	73	1	61	54	3	168	5.3
Lovelace (TOT	/	1	324	36	103	.350	2	9	.222	25	31	.806	19	38	57	16	42	0	13	35	2	99	4.3
Lovelace (SEA	A) 23	1	324	36	103	.350	2	9	.222	25	31	.806	19	38	57	16	42	0	13	35	2	99	4.3
Sampson	21	6	280	21	46	.457	9	23	.391	25	28	.893	13	27	40	11	37	0	18	14	6	76	3.6
Garner (TOT	) 32	19	560	38	116	.328	1	2	.500	24	38	.632	43	55	98	25	44	0	27	43	10	101	3.2
Garner (SEA	4) 32	19	560	38	116	.328	1	2	.500	24	38	.632	43	55	98	25	44	0	27	43	10	101	3.2
Hibbert	20	6	240	19	59	.322	8	31	.258	7	9	.778	8	22	30	18	22	0	7	17	1	53	2.7
Smith	32	3	516	16	56	.286	10	32	.313	10	18	.556	14	33	47	53	52	0	16	32	3	52	1.6
Aycock	1	0	7	0	3	.000	0	2	.000	0	0		1	1	2	0	2	0	0	0	0	0	0.0
STORM	32	-	6475	667	1740	.383	109	364	.299	379	561	.676	256	537	793	390	648	4	255	525	93	1822	
56.9																							
OPPNTS	32	-	6475	778	1721	.452	117	334	.350	498	654	.761	288	721	1009	506	618	9	284	529	123	2171	
67.8																							

## 2000 TEAM PHOTO



Back row (L-R): Equipment Manager Andy Castabek, Assistant Equipment Manager Ryan Bragdon, Head Coach Lin Dunn, Assistant Coach Missy Bequette, Assistant Coach Gary Kloppenburg, Stacey Lovelace, Quacy Barnes, Simone Edwards, Kamila Vodichkova, Andrea Garner, Assistant Coach Kathy Anderson, Strength & Conditioning Coach Daniel Shapiro, Sr. Director of Storm Operations Karen Bryant, President John Dresel Front row (L-R): Michelle Edwards, Charisse Sampson, Katrina Hibbert, Charmin Smith, Jamie Redd, Robin Threatt, Sonja Henning, Athletic Trainer Tamera Poole

Date	Opponent	Team/Opp	Home	Road	Total	High Scoring	High Rebounds	High Assists	Opponent Scoring	Atten.
May										
May 31	1 @Sacramento	L 60- 76	0-0	0-1	0-1	Campbell-22	Vodichkova-9	Hibbert-3	Byears-17	9,013
<u>June</u>										
Jun 1	HOUSTON	L47-77	0-1	0-1	0-2	Barnes-16	Vodichkova-7	Henning-3	Swoopes-20	10,840
Jun 3	PORTLAND	L 58- 65	0-2	0-1	0-3	Campbell-18	Vodichkova-8	Smith-4	Crawley-18	10,182
Jun 7	@Phoenix	L 49- 82	0-2	0-2	0-4	Vodichkova-12	S. Edwards-8	Henning-2	Reed-24	9,509
Jun 9	@Charlotte	W 67- 62	0-2	1-2	1-4	Campbell-19	Lovelace-9	Campbell-5	Mapp-19	3,946
Jun 10	@Cleveland	L 49- 61	0-2	1-3	1-5	S. Edwards-17	Campbell-4 S. Edwards-4 Vodichkova-4	Campbell-3	Wauters-12	5,830
Jun 13	LOS ANGELES	W 69- 59(OT	) 1-2	1-3	2-5	Campbell-22	S. Edwards-8	M. Edwards-4	Milton-Jones-1	3 7,700
Jun 15	SACRAMENTO	L 50- 54	1-3	1-3	2-6	Campbell-17	Vodichkova-9	Barnes-2 Henning-2 Lovelace-2	Griffith-13 Holland-Corn	7,656 -13
Jun 18	UTAH	L 53- 56	1-4	1-3	2-7	Campbell-21	S. Edwards-9	S. Edwards-2 Henning-2	Dydek-16	8,492
Jun 20	@Utah	L 63- 66	1-4	1-4	2-8	Campbell-17	M. Edwards-5	Henning-5	Goodson-23	5,376
Jun 23	@Portland	L 61- 72	1-4	1-5	2-9	Hibbert-17	Vodichkova-5	M. Edwards-5	Crawley-20	9,390
Jun 28	DETROIT	L 78- 82	1-5	1-5	2-10	Vodichkova-22	Henning-4 Vodichkova-4	Henning-5 M. Edwards-5	Palmer-32	7,929
	MINNESOTA	L 53- 65	1-6	1-5	2-11	Vodichkova-15	Garner-5	Henning-2 M. Edwards-2 Garner-2	Smith-19	9,131
July	UTAH	L 60- 81	1-7	1-5	2-12	Threatt-22	Garner-4	Swith 6	Williams-18	0.260
Jul 1	UTAH	L 60- 81	1-7	1-5	2-12	mreatt-22	Redd-4 Threatt-4	Smith-6	winnamis-18	8,260
Jul 3	WASHINGTON	L 55- 60	1-8	1-5	2-13	S. Edwards-14	Threatt-4 Garner-4 S. Edwards-4	M. Edwards-5	Holdsclaw-21	8,446
Jul 5	@Minnesota	W 67- 60	1-8	2-5	3-13	Threatt-24	Garner-8	Henning-4	Folkl-15 Dickerson-15	6,264
Jul 6	@Houston	L 50- 80	1-8	2-6	3-14	Sampson-12	S. Edwards-5 Garner-5	Hibbert-3	Thompson-23	10,695
Jul 8	@Orlando	L 53-64	1-8	2-7	3-15	S. Edwards-18	Sampson-7	Smith-5	A. Johnson-18	8,266
Jul 10	@Miami	L 42- 59	1-8	2-8	3-16	Lovelace-11	S. Edwards-5	Smith-2	Askamp-21	7,041
Jul 12	@Detroit	L 56-61	1-8	2-9	3-17	Redd-17	Garner-7	Threatt-3	Canty-15	9,853
Jul 14	@Indiana	L 45- 64	1-8	2-10	3-18	Threatt-13	Henning-5	Henning-2 Sampson-2	White-16	10,920
Jul 19	NEW YORK	L 55- 78	1-9	2-10	3-19	Barnes-12 Vodichkova-12	M. Edwards-4	Campbell-3 Smith-3	Johnson-18	9,395
Jul 21	MINNESOTA	W 67- 61	2-9	2-10	4-19	Campbell-17	Sampson-6	Henning-4	Smith-20	9,246
Jul 25 Jul 27	@Houston @Los Angeles	L 53- 79 L 63- 76	2-9 2-9	2-11 2-12	4-20 4-21	Henning-10 Henning-19	Vodichkova-6 Vodichkova-5	Campbell-3 Campbell-6	Cooper-28 Leslie-18	11,539 6,455
		_					Sampson-5			
Jul 28 Jul 30	PHOENIX MIAMI	L55-65 L 51-64		2-12 2-12	4-22 4-23	Campbell-14 Barnes-16	Garner-6 Henning-7	Smith-7 Henning-4	Reed-25 Sam-17	8,767 8,616
Augus	st									
	INDIANA	W 66- 60	3-11	2-12	5-23	Threatt-19	Garner-5 S. Edwards-5	Henning-6	Grubin-15 Wolters-15 R. Williams-15	8,670
Aug 3	@Phoenix	L 63-85	3-11	2-13	5-24	Barnes-17	M. Edwards-5	M. Edwards-4		9,439
Aug 6	PORTLAND	W 66- 58(OT)	4-11	2-13	6-24	Redd-14	Barnes-8	Barnes-3 Henning-3 Redd-3	Nygaard-14	9,328
Aug 8	LOS ANGELES	L 52- 60(OT)	4-12	2-13	6-25	M. Edwards-20	M. Edwards-6	Henning-4	Dixon-17	9,936
0	@Sacramento	L 46-79		2-14	6-26	Redd-14	S. Edwards-4	Smith-3	Bolton-17	7,156


### Storm Season Notes

- City of Seattle was awarded a WNBA franchise on June 7, 1999.
- Ginger Ackerley headed the first Storm ownership group. First head coach and general manager was Lin Dunn.
- The first player chosen in expansion draft was Edna Campbell from the Phoenix Mercury
- The Storm played its inaugural regular-season game vs. the Sacramento Monarchs on May 31, 2000
- The Storm finished eighth in the Western Conference, 22 games behind Los Angeles

### 2001 Seattle Storm Regular Season Statistics (10-22)

Regular Se	ason	Statis	stics (I	0-2.	Z)																		
PLAYER	G	GS	MIN	FG	FGA	PCT	FG3	FG3A	3PCT	FT	FTA	PCT	OR	DR	REB	AST	PF	DQ.	STL	то	BLK	PTS	AVG
Jackson	29	29	1001	149	406	.367	40	129	.310	104	143	.727	57	136	193	44	97	3	54	53	64	442	15.2
Randall	32	30	884	117	315	.371	0	4	.000	66	100	.660	32	73	105	44	45	0	29	73	4	300	9.4
S. Edwards	32	27	810	91	190	.479	0	0		55	83	.663	67	90	157	26	54	0	24	37	20	237	7.4
Redd	32	6	659	82	216	.380	22	77	.286	45	66	.682	29	53	82	48	101	0	17	48	3	231	7.2
Vodichkova	29	4	405	51	122	.418	10	25	.400	38	44	.864	25	46	71	23	56	0	16	34	7	150	5.2
Marciniak	27	5	392	51	139	.367	10	33	.303	20	37	.541	17	21	38	47	49	0	30	30	2	132	4.9
Steding	26	17	393	35	94	.372	16	35	.457	16	20	.800	9	26	35	24	23	1	16	22	9	102	3.9
Lovelace	22	2	211	27	71	.380	10	26	.385	12	17	.706	14	18	32	9	23	0	8	18	5	76	3.5
Barnes	20	3	229	23	59	.390	1	1	1.000	21	27	.778	14	20	34	11	29	0	9	16	6	68	3.4
Henning	32	28	902	41	129	.318	8	44	.182	18	35	.514	14	57	71	93	62	2	52	43	6	108	3.4
Smith	32	8	589	17	63	.270	11	38	.289	13	21	.619	18	37	55	39	52	0	17	26	1	58	1.8
M. Edwards	3	0	13	1	3	.333	0	0		2	2	1.000	0	2	2	4	2	0	1	3	0	4	1.3
Santos de Oliv	rei	10	1	62	4	14	.286	0	0		5	11	.455	10	6	16	0	12	0	0	3	0	13
1.3																							
STORM	32	-	6550	689	1821	.378	128	412	.311	415	606	.685	306	585	891	412	605	6	273	431	127	1921	60.0
OPPTS	32	-	6550	753	1750	.430	125	325	.385	417	559	.746	296	756	1052	492	588	3	228	519	127	2048	64.0

## 2001 TEAM PHOTO



Back row (L-R): Athletic Trainer Sheri Hedlund, Head Coach Lin Dunn, Assistant Coach Kay James, Quacy Barnes, Alessandra Santos de Oliveria, Lauren Jackson, Kamila Vodichkova, Simone Edwards, Stacey Lovelace, Assistant Coach Gary Kloppenburg, Equipment Manager Ryan Bragdon, Player Development Coach Daniel Shapiro, Director of Basketball Operations Missy Bequette Front row (L-R): Katy Steding, Semeka Randall, Charmin Smith, Sonja Henning, Jamie Redd, Michelle Marciniak, Michelle Edwards

### 2001 GAME BY GAME RESULTS

Date	Opponent	Теан	n/Opp	Home-Road	d Total	HI Scoring	HI Rebounds	HI Assists	Opponent Scoring	g Atten.
<u>MAY</u> 31	PHOENIX	W	83-70	1-00-0	1-0	Jackson-21	S. Edwards-8	Henning-5	Edwards-14 Harrison-14	7,567
JUNE	@Washington		62 69	1-00-1	1-1	Randall-16	lackson 7	Honning 6		17.210
Jun 3	@Washington	L	63- 68	1-00-1	1-1	Kaliuali-10	Jackson-7 S. Edwards-7	Henning-6	Holdsclaw-18	17,310
Jun 4	@Indiana	W	74- 71(OT 57- 70		2-1 2-2	Jackson-18	Steding-8	Henning-6	Scott-18	7,021
Jun 7 Jun 9	MIAMI @Utah	L W	73-65	1-11-1 1-12-1	2-2 3-2	Jackson-16 Steding-16	Barnes-5 S. Edwards-8	Henning-4 Henning-4	Brondello-23 Ferdinand-Harris-:	6,430 16,323
Jun 12	ORLANDO	W	70- 63	2-12-1	4-2	Randall-28		Randall-4 4 S. Edwards-3	McWilliams-Frank	,
								Henning-3 Smith-3		,
Jun 14	CLEVELAND	L	36- 58	2-22-1	4-3	Jackson-12	Randall-5 Smith-5	Randall-3	Melvin-16	3,821
Jun 16	LOS ANGELES	L	60- 73	2-32-1	4-4	Jackson-19	Randall-7	Lovelace-3	Leslie-22	6,964
Jun 18	CHARLOTTE	W	60-52	3-32-1	5-4	Jackson-18	Jackson-9	Jackson-3	Stinson-13	4,016
Jun 19	@Portland	L	43-58	3-32-2	5-5	Jackson-11	Jackson-8	Redd-2 Bevilaqu		7 1 2 2
Jun 22	@Phoenix	W	58- 55	3-33-2	6-5	Jackson-17	S. Edwards-8 Jackson-8	Vodichkova-3	Fallon-12	7,123
Jun 25	@Utah	W	65- 47	3-34-2	7-5	Jackson-14	Jackson-9	Jackson-3 Smith-3	Williams-14	5,833
Jun 28	@Minnesota	L	59- 68	3-34-3	7-6	Vodichkova-1	14Vodichkova S. Edwards-5		Smith-26	7,505
Jun 30	SACRAMENTO	L	59- 65	3-44-3	7-7	Jackson-18	Jackson-5	Randall-6	Griffith-15	7,048
JULY										
Jul 3 W	ASHINGTON	L	69- 72(40	т) 3-5	4-3	7-8 Jacks	on-24 Jackso	n-12 Henning Marcinia Redd-4	-4 McCray-20 k-4	4,312
Jul 4@	Portland	W	61- 56	3-55-3	8-8	Jackson-18 Redd-18	Jackson-12	Randall-4	Stiles-18	7,928
Jul 7@	Charlotte	L	38- 48	3-55-4	8-9	S. Edwards-1	4 S. Edw Randa	ards-5 Henning II-5	-3 Staley-15	7,007
Jul 10	@Cleveland	L	53- 59	3-55-5	8-10	Jackson-17	Jackson-7	Henning-6	Brown-18	7,018
Jul 11	@New York	L	53- 67	3-55-6	8-11	S. Edwards-1	6 S. Edw	ards-7 Henning Smith-3	-3 Hammon-16	14,176
Jul 13	HOUSTON	L	55- 58	3-65-6	8-12	S. Edwards-1	9 Jackso S. Edw		-7 Thompson-22	5,026
Jul 18	@Minnesota	L	58- 68	3-65-7	8-13	Jackson-21	Jackson-10	S. Edwards-3 Jackson-3	Abrosimova-21	5,627
Jul 20	PORTLAND	L	49- 56	3-75-7	8-14	Randall-14	Randall-6	Smith-3 Henning-5	Witherspoon-21	9.232
Jul 21	@Los Angeles	Ē	79-85	3-75-8	8-15	Redd-24	Jackson-6	Marciniak-4	Leslie-19	11,519
Jul 24	DETROIT	W	74- 69(OT		9-15	Jackson-25	Jackson-9	Henning-4	Ndiaye-Diatta-23	4,323
Jul 27	PHOENIX	Ļ	54-56	4-85-8	9-16	Randall-19	Jackson-13	Jackson-2	Stepanova-11	5,278
Jul 30	@Houston	L	51- 55	4-85-9	9-17	Jackson-16	Tied with-4	Redd-2 Vodichkova-2	Arcain-16	12,573
AUGUS	т									
Aug 3	UTAH	L	61- 64	4-95-9	9-18	Jackson-16	Jackson-6	Tied with-2	Goodson-15 Ferdinand-Harris-	5,873 15
Aug 4	@Los Angeles	L	60- 79	4-95-10	9-19	Jackson-26	Jackson-7	Marciniak-8	Leslie-22	9,493
Aug 8	HOUSTOŇ	W	72- 55	5-95-10	10-19	S. Edwards-1	7 Marcir Jackso		k-5 Arcain-24	6,003
Aug 10	MINNESOTA	L	51-65	5-105-10		Jackson-13	Barnes-6	Henning-4	Smith-22	7,823
Aug 11	@Sacramento	L	61-81	5-105-11		Redd-24	Barnes-8	Marciniak-5	Griffith-25	13,873
Aug 14	SACRAMENTO	L	62- 72	5-115-11	10-22	Lovelace-14 Redd-14	5. Euwarus-7	iviarciniaK-4	Griffith-19	7,668

### Storm Season Notes

• The Storm finished eighth in the Western Conference, 18 games behind Los Angeles.

The team's 10-22 record was a four-game improvement over the inaugural season.

 Rookie forward Lauren Jackson, the first overall pick in the 2001 WNBA Draft, became the first Storm player to be named a WNBA All-Star and played in the 2001

• WNBA All-Star Game.

- Jackson led all WNBA rookies in scoring, rebounding, steals and blocked shots and was the WNBA Rookie of the Year runner-up.

• Rookie guard Semeka Randall scored a then-franchise-record 28 points vs. Orlando on June 12, 2001.


### 2002 Seattle Storm

### Regular Season Statistics (17-15)

rtegulai Oc	,40011	otatio	51105 (1	1 10	·)																		
PLAYER	G	GS	MIN	FG	FGA	PCT	FG3	FG3A	3PCT	FT	FTA	PCT	OR	DR	REB	AST	PF	DQ	STL	то	BLK	PTS	AVG
Jackson	28	28	882	186	462	.403	42	120	.350	68	90	.756	66	124	190	41	95	1	30	47	81	482	17.2
Bird	32	32	1121	151	375	.403	57	142	.401	102	112	.911	17	66	83	191	48	0	55	109	3	461	14.4
Vodichkova	32	30	817	114	245	.465	13	38	.342	54	67	.806	61	115	176	47	96	1	36	55	18	295	9.2
Edwards	32	5	694	84	158	.532	1	1	1.000	54	73	.740	46	95	141	19	66	0	21	44	12	223	7.0
Randall	21	16	458	47	133	.353	4	19	.211	36	51	.706	38	30	68	29	33	0	20	36	1	134	6.4
Redd	10	0	112	17	34	.500	9	18	.500	9	12	.750	8	5	13	7	17	0	2	7	0	52	5.2
Ragland	31	3	432	48	125	.384	22	55	.400	23	28	.821	27	21	48	23	44	0	27	29	1	141	4.5
Lassiter (TOT 4.2	T)	30	22	600	47	140	.336	20	71	.282	13	19	.684	24	45	69	57	62	1	29	51	21	127
Lassiter (SEA 5.3	A)	24	22	554	47	130	.362	20	66	.303	12	17	.706	23	40	63	55	58	1	27	49	19	126
Barnes	26	17	493	37	111	.333	1	4	.250	15	29	.517	45	57	102	28	64	1	32	25	9	90	3.5
Starbird(TOT	)24	0	274	30	69	.435	7	19	.368	12	16	.750	3	23	26	19	35	0	15	13	8	79	3.3
Starbird (SEA 5.9	A)	9	0	186	20	44	.455	5	11	.455	8	9	.889	3	16	19	12	19	0	6	11	4	53
Marciniak	23	1	280	24	68	.353	2	8	.250	22	29	.759	8	20	28	38	33	0	11	25	2	72	3.1
Henning	8	5	207	8	22	.364	0	4	.000	2	4	.500	8	18	26	15	15	0	9	7	1	18	2.3
Lewis	14	0	57	4	10	.400	0	1	.000	10	18	.556	7	17	24	3	12	0	2	7	0	18	1.3
Paye	19	0	114	7	19	.368	6	16	.375	1	2	.500	2	5	7	5	18	1	3	8	0	21	1.1
McCulley	4	1	43	0	12	.000	0	3	.000	2	2	1.000	3	4	7	1	5	0	1	2	0	2	0.5
STORM	32	-	6450	794	1948	.408	182	506	.360	418	543	.770	362	633	995	514	623	5	282	477	151	2188	68.4
OPPTS	32	-	6450	783	1818	.431	102	342	.298	435	587	.741	307	662	969	488	563	5	254	531	125	2103	65.7

Storm Season Notes

## **2002 TEAM PHOTO**



Back row (L-R): Athletic Trainer Sheri Hedlund, Strength & Conditioning Coach Daniel Shapiro, Director of Basketball Operations Missy Bequette, Adia Barnes, Kate Starbird, Danielle McCulley, Simone Edwards, Kamila Vodichkova, Takeisha Lewis, Assistant Coach Gary Kloppenburg, Head Coach Lin Dunn, Coord. of Player Development Chris Brown, Assistant Coach Carrie Graf Front row (L-R): Amanda Lassiter, Lauren Jackson, Jamie Redd, Sue Bird, Michelle Marcinak, Felica Ragland, Kate Paye

Date	Opponent	Team/Opp	Home	Road	Total	High Scoring	High Rebound	High Assists	Opponent Scoring	Atten.
May										
	NEW YORK	L 61-78	0-1	0-0	0-1	Bird-18	Ragland-8	Bird-6	Robinson-17	7,842
June										
Jun 2	@Portland	W57-47	0-1	1-0	1-1	Bird-14	Vodichkova-10	Bird-5	Crawley-16	8,627
Jun 4	MINNESOTA	W 78- 68(OT)	1-1	1-0	2-1	Bird-27	Vodichkova-12	Bird-7	Abrosimova-16	4,318
Jun 6	CHARLOTTE	W65- 59	2-1	1-0	3-1	Bird-17	Henning-8	Bird-7	Sutton-Brown-11	3,927
Jun 9	UTAH	L 68-71	2-2	1-0	3-2	Randall-21	Vodichkova-5	Bird-3	Dydek-22	5,139
							Bird-5	Randall-3	·	
							Henning-5			
Jun 11	PORTLAND	L 63-70	2-3	1-0	3-3	Bird-19	Vodichkova-9	Bird-3	Figgs-16	3,715
T 14	o DI	11100 00	2.2	2.0	4.2	T 1 00	<b>W</b> 1:11 0	Henning-3	0:11 25	0.007
Jun 14	@Phoenix	W 90- 82	2-3	2-0	4-3	Jackson-23	Vodichkova-9	Bird-8	Gillom-25	8,237
Jun 15	@Utah	L 54-61	2-3	2-1	4-4	Bird-19	Jackson-13	Bird-4	Ferdinand-Harris-15	5,852
Jun 18	LOS ANGELES	L 68-80	2-4	2-1	4-5	Jackson-23	Jackson-10	Bird-5	Mabika-23	6,410
Jun 20	@Sacramento	L 64-72	2-4	2-2	4-6	Jackson-15	Jackson-11 Vodichkova-11	Vodichkova-4	Smith-20	7,259
Jun 21	INDIANA	W 63- 51	3-4	2-2	5-6	Vodichkova-20		Jackson-5	Scott-12	5,232
Juli 21	INDIANA	W 05-51	5-4	2-2	5-0	vouiciikova-20	Jackson-6	Jackson-5	50011-12	5,252
Jun 23	SACRAMENTO	W 86-60	4-4	2-2	6-6	Vodichkova-15	,	Bird-7	Smith-14	6,138
Jun 26	@Phoenix	L 53-62	4-4	2-3	6-7	Jackson-13	Edwards-6	Bird-7	Harrison-22	7,836
Jun 27	ORLANDO	W 73-71	5-4	2-3	7-7	Marciniak-18	Vodichkova-5	Bird-7	Sales-15	4,718
July									-1.11.	
Jul 2	@New York	L 63-74	5-4	2-4	7-8	Jackson-17	Vodichkova-9	Bird-6	Phillips-19	14,401
Jul 5	@Cleveland	W 73- 65	5-4	3-4	8-8	Jackson-19	Randall-10	Bird-12	Taylor-16	11,114
Jul 7	@Miami	L 61- 65(OT)	5-4	3-5	8-9	Jackson-13	Jackson-11	Bird-11	Lennox-19	7,973
Jul 9	@Houston	L 59- 67	5-4	3-6	8-10	Jackson-16	Vodichkova-8	Bird-5	Swoopes-24	10,051
Jul 11	LOS ANGELES	W 79- 60	6-4	3-6	9-10	Jackson-21	Barnes-8 Lassiter-5	Bird-5	Leslie-21	6,357
Jul 12	CLEVELAND	L 58- 62	6-5	3-6	9-11	Jackson-22	Jackson-7	Bird-7	Wauters-16	8,072
Jul 12	PHOENIX	W 89-48	7-5	3-6	10-11	Jackson-22	Barnes-9	Marciniak-5	Grubin-10	6,759
jui ij	1110211111	11 05 10	, 0	00	10 11	<i>Juonoon</i> 22	Edwards-9	in a contract of	crucini re	0,, 0,,
							Jackson-9			
Jul 20	HOUSTON	L 54-56	7-6	3-6	10-12	Bird-21	Vodichkova-8	Barnes-3	Thompson-18	9,686
								Lassiter-3		
								Jackson-3		
Jul 23	@Houston	L 54- 66	7-6	3-7	10-13	Bird-20	Barnes-6	Bird-7	Swoopes-19	10,205
Jul 25	@Orlando	W 79-76	7-6	4-7	11-13	Jackson-27	Edwards-9	Bird-11	S. Johnson-17	6,449
Jul 27	@Washington	W 80- 71	7-6	5-7	12-13	Jackson-25	Jackson-10	Bird-5	Holdsclaw-32	18,311
Jul 28	@Detroit	W 72-59	7-6	6-7	13-13	Bird-18	Starbird-7	Bird-5	Cash-15	6,308
Jul 31	MINNESOTA	W 75-63	8-6	6-7	14-13	Bird-22	Jackson-7	Bird-4	Smith-13	9,686
August	r									
Aug 1	@Los Angeles	W 81-76	8-6	7-7	15-13	Jackson-19	Vodichkova-10	Bird-10	Leslie-30	11,915
Aug 4	@Minnesota	L 60-73	8-6	7-8	15-14	Jackson-19	Vodichkova-6	Bird-5	Schweitzer-17	6,777
0						,			Smith-17	-
	PORTLAND	W 83- 74	9-6	7-8	16-14	Bird-33	Jackson-13	Lassiter-7	Stiles-18	12,327
Aug 11	UTAH	W 74- 57	10-6	7-8	17-14	Jackson-27	Jackson-7	Bird-8	Azzi-10	11,448
									Ferdinand-Har	ris-10
Aug 13	@Sacramento	L 51-59	10-6	7-9	17-15	Edwards-18	Jackson-9	Tied with-2	Griffith-19	10,691
0										

The Storm finished fourth in the Western Conference with a 17-15 record.

- Seattle set franchise records with 17 wins, a five-game winning streak and four straight sellouts.
- The Storm qualified for the WNBA Playoffs for the first time in franchise history, earning the fourth seed.
- Seattle fell to Los Angeles 2-0 in the first round of the 2002 WNBA Playoffs.
- No. 1 draft pick Sue Bird was named All-WNBA First Team, voted as a starter at the 2002 WNBA All-Star Game and selected as the runner-up for Rookie of the Year.
- Lauren Jackson was named to the WNBA All-Star Game for the second straight season.
- Bird scored a franchise-record 33 points vs. Portland on Aug. 9, 2002.
- Bird was second in the WNBA in assists per game (6.0 apg) and first in free throw percentage (91.1 percent).
- Jackson registered a franchise-record eight blocks vs. Utah on Aug. 11, 2002.
- Jackson finished fourth in the WNBA in scoring (17.2 ppg) and third in blocks (2.89 bpg).
- The team's original general manager and head coach Lin Dunn resigned on Sept. 3, 2002.

### 2003 Seattle Storm

### Regular Season Statistics (18-16)

DIAYER G GS MIN EG EGA POT EG3 EG3A 3PCT ET ETA POT OP DE PER AST PE DO STI TO I																							
PLAYER	G	GS	MIN	FG	FGA	PCT	FG3	FG3A	3PCT	FT	FTA	PCT	OR	DR	REB	AST	PF	DQ.	STL	то	BLK	PTS	AVG
Jackson	33	33	1109	254	526	.483	39	123	.317	151	183	.825	82	225	307	62	106	1	38	69	64	698	21.2
Bird	34	34	1136	155	368	.421	49	140	.350	61	69	.884	22	91	113	221	47	0	48	110	1	420	12.4
Vodichkova	28	27	709	101	213	.474	0	5	.000	82	101	.812	55	88	143	31	101	4	20	53	21	284	10.1
Brondello	34	34	975	117	282	.415	21	48	.438	25	31	.806	19	37	56	69	58	0	31	37	2	280	8.2
Barnes	16	16	396	32	84	.381	12	31	.387	12	21	.571	26	39	65	23	36	1	11	18	7	88	5.5
Lassiter	32	18	733	60	156	.385	24	73	.329	19	30	.633	33	79	112	42	92	2	27	42	26	163	5.1
Edwards	34	6	577	61	134	.455	0	0		35	56	.625	54	79	133	16	55	0	10	31	9	157	4.6
Burras	27	2	270	35	75	.467	0	0		19	27	.704	27	34	61	5	58	0	5	25	5	89	3.3
Williams	32	0	381	28	75	.373	11	43	.256	11	15	.733	3	19	22	41	34	0	14	27	0	78	2.4
Massaline (TC	T)	24	0	222	20	63	.317	6	20	.300	7	7	1.000	12	9	21	8	12	0	5	10	0	53
2.2																							
Massaline (SE	A)	11	0	121	13	33	.394	2	8	.250	5	5	1.000	7	4	11	5	8	0	4	5	0	33
3.0																							
Bevilaqua	31	0	252	17	51	.333	8	21	.381	16	21	.762	9	17	26	32	30	0	14	20	1	58	1.9
Jung	17	0	118	13	32	.406	0	7	.000	4	4	1.000	1	9	10	1	13	0	5	5	0	30	1.8
Amachree	7	0	47	3	10	.300	0	0		2	4	.500	4	10	14	0	3	0	5	9	2	8	1.1
McCulley	7	0	26	1	6	.167	0	1	.000	0	0		0	1	1	0	3	0	0	4	0	2	0.3
STORM	34	-	6850	890	2045	.435	166	500	.332	442	567	.780	342	732	1074	548	644	8	232	465	138	2388	70.2
OPPTS	34	-	6850	844	2039	.414	145	437	.332	441	591	.746	352	689	1041	456	570	9	245	459	104	2274	66.9

## **2003 TEAM PHOTO**



Back row (L-R): Assistant Coach Jenny Boucek, Assistant Coach Jessie Kenlaw, Adia Barnes, Danielle McCulley, Simone Edwards, Kamila Vodichkova, Alisa Burras, Lauren Jackson, Head Coach Anne Donovan

Front row (L-R): Rita Williams, Tully Bevilaqua, Jung Sun-Min, Amanda Lassiter, Sue Bird, Sandy Brondello, Athletic Trainer Sheri Hedlund

Date <u>May</u>	Opponent	Team/Opp	Home	Road	Total	High Scoring	High Rebounds	High Assists	Opponent Scoring	Atten.
-	2 @Houston	L 64- 75	0-0	0-1	0-1	Bird-19	Barnes-5 Jackson-5	Bird-10	Swoopes-27	9,658
May 24	4 @San Antonio	L 56- 65	0-0	0-2	0-2	Jackson-15	Jackson-7	Bird-5	Ferdinand-Harris-21	5,593
•	) LOS ANGELES	L 74- 77(OT)	0-1	0-2		Bird-22	Jackson-8	Bird-7	Leslie-20	9,686
		_,_,(,,,)					Vodichkova-8			- ,
June										
Jun 3	SACRAMENTO	W 70- 56	1-1	0-2	1-3	Jackson-22	Jackson-13	Bird-5	Smith-14	4,528
Jun 7	PHOENIX	W 66- 57	2-1	0-2	2-3	Jackson-27	Jackson-14	Bird-10	DeForge-16	6,549
Jun 10	INDIANA	W 78- 51	3-1	0-2	3-3	Jackson-20	Edwards-7	Bird-8	Catchings-13 White-13	5,638
Jun 14	MINNESOTA	L72-77	3-2	0-2	3-4	Jackson-18	Vodichkova-7	Bird-4	Smith-32	6,486
·	@Phoenix	W 61- 60	3-2	1-2		Jackson-23	Jackson-10	Bird-5	DeForge-22	8,950
·	@Los Angeles	W 69- 67	3-2	2-2		Brondello-21	Jackson-9	Bird-12	Leslie-21	8,861
	@Sacramento	L 64- 69	3-2	2-2		Jackson-19	Jackson-9	Bird-6	Griffith-22	9,269
-	SAN ANTONIO	W 93- 53	3-2 4-2	2-3		Jackson-24	Jackson-9	Bird-6	Goodson-15	6,395
/	@Cleveland	W 71- 59	4-2	3-3		Jackson-16	Bird-7	Bird-12	Melvin-15	6,065
,	@Indiana	L 70-79	4-2	3-4		Brondello-19	Edwards-11	Bird-12 Bird-11	Catchings-20	
-									e	
Jun 50	@Charlotte	W 83- 71	4-2	4-4	8-0	Jackson-22	Burras-6	Bird-5	Feaster-18	5,003
July										
Jul 3	WASHINGTON	W 76- 72	5-2	4-4	9-6	Jackson-25	Vodichkova-9	Bird-10	Holdsclaw-21	7,042
Jul 5	@Los Angeles	L 75-84	5-2	4-5	9-7	Bird-27	Barnes-9	Brondello-7	Leslie-23	9,820
Jul 15	HOUSTON	W 69- 55	6-2	4-5	10-7	Jackson-18 Vodichkova-18	Bird-8	Bird-10	Swoopes-17	6,718
Jul 17	@Connecticut	W 67- 65	6-2	5-5	11-7	Jackson-20	Edwards-9	Bird-7	McWilliams-Frank-1	9,341
Jul 18	@Detroit	L 61-74	6-2	5-6		Jackson-23	Jackson-7	Jackson-4	Powell-16	6,923
Jul 20	@Minnesota	L 58-69	6-2	5-7		Jackson-30	Vodichkova-6	Williams-5	Smith-19	6,992
Jul 23	NEW YORK	W75-65	7-2			Jackson-27	Vodichkova-10	Bird-8	Johnson-17	8,003
Jul 25	PHOENIX	W 82- 53	8-2			Jackson-26	Jackson-10	Bird-6	Jackson-13	6,753
Jul 26	@Sacramento	L 63-76	8-2			Jackson-23	Jackson-10	Bird-5	Walker-21	7,411
Jul 31	CHARLOTTE	W 69- 54	9-2	5-8	14-10	Jackson-23	Jackson-20	Brondello-5 Bird-8	Staley-16	6,289
Jui J1	CHARLOTTL	W 07- 54	)-2	5-0	14-10	Jackson-25	Jackson-20	Diru-0	Statey-10	0,209
August										
	@Minnesota	L 71-73	9-2			Bird-17	Jackson-12	Bird-4	Burse-20	6,555
Aug 6	LOS ANGELES	W 92- 56	10-2	5-9	15-11	Jackson-34	Jackson-13	Bird-10	Mabika-15 Teasley-15	8,305
Aug 8	MINNESOTA	W 68- 65	11-2	5-9	16-11	Jackson-16	Jackson-11	Bird-5	Smith-20	8,494
Aug 12	2 SAN ANTONIO	L 77- 87	11-3	5-9	16-12	Jackson-32	Jackson-18	Bird-8	Azzi-18	7,300
U							,	Fe	erdinand-Harris-18	
Aug 15	@Phoenix	L 50- 64	11-3	5-10	0 16-13	Bird-14 Jackson-14	Jackson-8 Lassiter-8	Brondello-4		9,423
A110 17	DETROIT	L 86- 95	11-4	5-10	) 16-14	4 Jackson-23	Jackson-13	Bird-5	Nolan-18	7,590
•	@Houston	L 47- 52	11-4			5 Jackson-16	Jackson-15	Bird-5	Swoopes-17	8,306
		L 47- 32 L70- 78(OT)	11-4			5 Jackson-22	Jackson-14	Bird-5	Goodson-26	9,045
	HOUSTON	W 71- 64	11-4			5 Jackson-22	Jackson-8	Bird-5	Thompson-18	
									-	
Aug 25	5 SACRAMENTO	W 70- 57	13-4	5-12	2 18-10	5 Jackson-18	Jackson-9	Bird-8	Smith-13	7,295

### Storm Season Notes

The Storm finished fifth in the Western Conference with a 18-16 record.

• Seattle set a franchise record with 18 wins.

• Sue Bird was named All-WNBA First Team and was voted a starter at the 2003 WNBA All-Star Game.

 Lauren Jackson was named 2003 WNBA MVP, All-WNBA First Team and was voted to the 2003 Western Conference All-Star Team for the third straight season.

• On June 7, Jackson became the youngest player in WNBA history to reach 1,000 career points at 22 years, 27 days old.

a Jackson recorded the fifth 20-20 game in WNBA history vs. Charlotte on July 31, 2003 finishing with 23 points and a team-record and career-high 20 rebounds.

• Jackson set a career-high and Storm record with 34 points on a WNBA-record 17 field goals on Aug. 6, 2003 vs. Los Angeles.

- Jackson finished first in the WNBA in scoring (21.2 ppg), third in blocks (1.94 bpg) and fourth in rebounds per game (9.3 rpg).

• Through the 2003 season, Jackson was the Storm's all-time leading scorer (1,622 points) and rebounder (690 rebounds).

### 2004 Seattle Storm

### Regular Season Statistics (20-14)

riogului Oc	000011	oran	01100 (2		·/																		
PLAYER	G	GS	MIN	FG	FGA	PCT	FG3	FG3A	3PCT	FT	FTA	PCT	OR	DR	REB	AST	PF	DQ.	STL	TO	BLK	PTS	AVG
Jackson	31	31	1070	220	460	.478	52	115	.452	142	175	.811	64	143	207	51	93	0	31	67	62	634	20.5
Bird	34	34	1136	151	326	.463	64	146	.438	73	85	.859	22	84	106	184	48	0	51	87	5	439	12.9
Lennox	32	32	920	139	330	.421	22	83	.265	58	68	.853	28	131	159	79	89	0	34	77	3	358	11.2
Sam	34	32	1018	117	284	.412	11	42	.262	65	76	.855	42	97	139	82	108	1	53	63	6	310	9.1
Vodichkova	34	34	873	94	241	.390	1	2	.500	84	108	.778	65	103	168	55	110	5	32	73	12	273	8.0
Burse	29	0	514	51	119	.429	0	0		39	67	.582	51	45	96	19	84	2	23	41	36	141	4.9
Bevilaqua	34	0	358	24	60	.400	11	26	.423	20	29	.690	6	20	26	29	48	0	38	26	2	79	2.3
Thompson	23	2	182	24	54	.444	3	16	.188	1	2	.500	8	16	24	9	9	0	6	7	0	52	2.3
Greco	13	0	73	10	18	.556	0	2	.000	9	13	.692	3	7	10	8	6	0	3	8	0	29	2.2
Edwards	23	3	257	20	55	.364	0	0		8	19	.421	25	31	56	5	25	0	8	13	3	48	2.1
Barnes	34	2	402	21	69	.304	3	6	.500	22	31	.710	33	30	63	31	38	0	23	24	2	67	2.0
Frierson	5	0	22	2	9	.222	0	1	.000	3	3	1.000	3	2	5	0	7	0	0	1	0	7	1.4
STORM	34	-	6825	873	2025	.431	167	439	.380	524	676	.775	350	709	1059	552	665	8	302	499	131	2437	71.7
OPPTS	34	-	6825	851	1989	.428	139	391	.355	423	592	.715	303	679	982	507	678	4	252	527	137	2264	66.6

## **2004 TEAM PHOTO**



Back row (L-R): Front row (L-R):

Date Opponent	Team/Opp	Home	Road	Total	High Scoring	High Rebounds	High Assists	Opponent Scoring	Atten
<b>May</b> May 20 MINNESOTA	W 88-85	1-0	0-0	1-0	Jackson-31	Lennox-10	Bird-4 Lennox-4 Vodichkova-4	Edwards-17 Smith-17 4	6,624
May 22 LOS ANGELES	W 93- 67	2-0	0-0	2-0	Lennox-20	Jackson-7	Bird-5	Leslie-20	9,686
May 28 @Phoenix	L 76-84	2-0	0-1	2-1	Bird-22	Jackson-11	Bird-2 Lennox-2	DeForge-24	5,368
June									
Jun 1 @Los Angeles	L 70- 73	2-0	0-2	2-2	Jackson-17	Burse-9 Sam-9	Bird-5	Mabika-19	8,652
Jun 3 PHOENIX	W 72- 45	3-0	0-2	3-2	Lennox-17	Lennox-7	Bird-4 Vodichkova-4	DeForge-12 4	7,668
Jun 5 @Sacramento	W 65- 63	3-0	1-2	4-2	Sam-17	Jackson-8	Sam-8	Griffith-20	7,094
Jun 11 CONNECTICUT	W 68-63	4-0	1-2	5-2	Jackson-22	Sam-12	Bird-6	Douglas-13 Jones-13	7,012
Jun 15 @New York	W86-62	4-0	2-2	6-2	Jackson-16	Jackson-12	Bird-5 Lennox-5	Wauters-15	9,769
Jun 18 @Houston	W 69- 63	4-0	3-2	7-2	Jackson-18	Jackson-6	Bird-6	Swoopes-33	7,409
Jun 19 @San Antonio	W 74- 61	4-0	4-2	8-2	Jackson-27	Lennox-9	Bird-9	Thomas-16	8,558
Jun 22 HOUSTON	L 57- 63	4-1	4-2	8-3	Jackson-16	Vodichkova-12		Swoopes-18	8,265
Jun 26 NEW YORK	L 62- 67	4-2	4-2	8-4	Vodichkova-15	Jackson-8	Bevilaqua-5	Hammon-15	4,527
July									
Jul 1 SAN ANTONIO	W76-52	5-2	4-2	9-4	Bird-20 Jackson-20	Sam-10	Bird-7	Goodson-10	6,371
Jul 3 SACRAMENTO	W 75- 61	6-2	4-2	10-4	Jackson-32	Jackson-12	Bird-6	Maiga-Ba-17	7,467
Jul 7 @Washington	L 69- 72	6-2	4-3	10-5	Jackson-22	Burse-7 Jackson-7	Bird-6	Holdsclaw-23	11,502
Jul 8 @Charlotte	L 67-70	6-2	4-4	10-6	Jackson-24	Jackson-8	Bird-9 Lewis-19	Feaster-19	5,493
Jul 10 @Detroit	L 65-70	6-2	4-5	10-7	Bird-21	Vodichkova-9	Bird-6	Nolan-21	10,741
Jul 12 SAN ANTONIO	W 75- 59	7-2	4-5	11-7	Jackson-25	Bird-8	Bird-9	Dydek-15	6,800
Jul 15 @Sacramento	W 66- 63	7-2	5-5	12-7	Jackson-18	Vodichkova-7	Lennox-6	Bolton-14	11,275
Jul 17 WASHINGTON	W85-83(OT	) 8-2	5-5	13-7	Jackson-33	Lennox-7	Bird-5 Lennox-5	Beard-18	7,867
Jul 22 INDIANA	W 59- 54	9-2	5-5	14-7	Jackson-25	Vodichkova-10	) Bird-4	Catchings-1 Miller-15	5 8,579
Jul 24 HOUSTON	W 67- 63	10-2	5-5	15-7	Jackson-26	Jackson-9	Bird-4	Swoopes-23	
Jul 27 @Houston	L 55- 80	10-2	5-6	15-8	Jackson-14	Vodichkova-6	Vodichkova-3 Jackson-3 Sam-3	3 Thompson-22	6,663
Jul 30 @Minnesota	W 70- 55	10-2	6-6	16-8	Lennox-23	Edwards-9	Bird-5	Hayden-12	8,788
August									
Aug 1 CHARLOTTE	W 87-55	11-2	6-6	17-8	Jackson-25	Edwards-8 Jackson-8	Bird-5	Powell-14	8,338
September									
Sep 1 SACRAMENTO	L 65-73		6-6	17-9	Lennox-19	Vodichkova-7	Barnes-4	Griffith-18	8,408
Sep 3 @Los Angeles	L 81-82	11-3	6-7	17-10	Bird-25	Vodichkova-8	Bird-5 Thompson-5	Leslie-26	9,721
Sep 4 @Phoenix	L 55- 63	11-3	6-8	17-11	Bird-12 Vodichkova-12	Vodichkova-8	Bird-3	P. Taylor-18 Taurasi-18	8,887
Sep 8 DETROIT	W86-67	12-3	6-8	18-11	Bird-23	Jackson-7	Bird-8	Ford-16	6,862
Sep 10 @Minnesota	L 61-64	12-3	6-9	18-12	Bird-15	Bird-7	Bird-5 Lennox-5	Edwards-18	11,402
Sep 12 @Connecticut	L 64-71	12-3	6-10	18-13	Jackson-24	Bird-5 Jackson-5	Bird-7	Douglas-21	9,341
Sep 13 @Indiana	W 76- 70	12-3	7-10	19-13	Jackson-20	Jackson-9	Bird-7	Catchings-1	6 9,656
Sep 15 PHOENIX	W 73- 58	13-3	7-10	20-13	Jackson-25	Lennox-8	Bird-8	Taurasi-20	7,855
Sep 18 LOS ANGELES	L 80- 83	13-4	7-10	20-14	Jackson-22	Jackson-8	Bird-6 Lennox-6	Teasley-21	14,884

### Storm Season Notes

• The Storm finished second in the Western Conference with a 20-14 record, setting the then franchise mark for regular-season wins.

Seattle won its first WNBA Championship, the city's first professional sports title in 25 years.

Betty Lennox, who was selected by the Storm in the 2004 WNBA Dispersal Draft, was named the WNBA Finals MVP after leading all players in the championship series by scoring an average of 22.3 points per game.

Lauren Jackson averaged 20.5 points per game to lead the WNBA in scoring for the second consecutive year.

• Sue Bird and Jackson were named to the All-WNBA First Team. It was Bird's third year in a row and Jackson's second straight year receiving the honor.

Head Coach Anne Donovan became the first female coach to win the WNBA Championship. During the season,

she also served as an assistant coach on the

· 2004 gold-medal winning U.S. Women's Senior National Team at the Olympic Summer Games in Athens, Greece. Bird was also a member of the Olympic-champion U.S. squad.

- Jackson won the silver medal, leading the Australian National Team to the Olympic final against the U.S.

### 2005 Seattle Storm

### Regular Season Statistics (20-14)

Regular O	cason	Otati	31103 (2	10 1-	<b>T</b> /																		
PLAYER	G	GS	MIN	FG	FGA	PCT	FG3	FG3A	3PCT	FT	FTA	PCT	OR	DR	REB	AST	PF	DQ.	STL	то	BLK	PTS	AVG
Jackson	34	34	1176	206	450	.458	34	118	.288	151	181	.834	96	217	313	57	100	2	36	59	67	597	17.6
Lennox	28	26	800	123	314	.392	24	78	.308	76	87	.874	21	103	124	57	82	0	35	75	5	346	12.4
Bird	30	30	1020	130	294	.442	45	103	.437	59	69	.855	21	51	72	176	46	0	29	87	6	364	12.1
Burse	34	34	859	127	243	.523	0	0		86	123	.699	81	118	199	23	139	6	19	78	40	340	10.0
Castro Marqu	es	33	32	879	93	242	.384	24	72	.333	59	73	.808.	23	74	97	49	73	0	18	59	4	269
8.2																							
Batkovic-Brov	wn	29	0	461	76	174	.437	2	7	.286	45	58	.776	26	68	94	26	85	1	17	32	24	199
6.9																							
Wright	34	8	528	49	106	.462	0	1	.000	24	36	.667	20	37	57	53	60	1	18	40	3	122	3.6
Thompson	30	1	329	32	81	.395	7	22	.318	12	16	.750	10	35	45	14	17	0	4	18	4	83	2.8
Zara	34	4	413	34	85	.400	5	22	.227	17	21	.810	11	28	39	51	29	0	16	41	1	90	2.6
Edwards	28	0	201	24	41	.585	0	0		7	12	.583	9	22	31	3	13	0	4	4	2	55	2.0

## **2005 TEAM PHOTO**



Back row (L-R): Equipment Manager Skyler Young, Head Coach Anne Donovan, Suzy Batkovic, Janell Burse, Lauren Jackson, Assistant Coach Jessie Kenlaw, Strength & Conditioning Coach Chattin Hill, Video Coordinator Ayana Clinton Middle Row (L-R): Assistant Coach Jenny Boucek, Alicia Thompson, Natalia Vodopyanova, Simone Edwards, Iziane Castro-Marques, Director of Basketball Operations Missy Bequette

Front row (L-R): Assistant Athletic Trainer Kate Fitzmaurice, Tanisha Wright, Sue Bird, Betty Lennox, Francesca Zara, Athletic Trainer Annmarie Henkel

Date <u>May</u>	Opponent	Team/Opp	Home	Road	Total	High Scoring	High Rebounds	ligh Assists O	oponent Scoring	g Atten.
	LOS ANGELES	L 50- 68	0-1	0-0	0-1	Lennox-14	Burse-11	Bird-3	Leslie-23	11,726
May 27	HOUSTON	W 79- 69	1-1	0-0	1-1	Lennox-24	Jackson-12	Bird-7	Snow-17	7,219
May 29	SAN ANTONIO	W 79- 51	2-1	0-0	2-1	Jackson-21	Jackson-7	Bird-5	Palmer-9	6,910
June										
Jun 2	@Phoenix	W 78- 67	2-1	1-0	3-1	Burse-21	Jackson-14	Bird-6	Taurasi-27	7,132
Jun 4	INDIANA	W 83- 77	3-1	1-0	4-1	Jackson-24	Jackson-15	Bird-7	White-26	8,651
Jun 7	@Connecticut	L 69-81	3-1	1-1	4-2	Jackson-20	Jackson-6	Bird-4	Douglas-20	7,080
Jun 8	@Detroit	W 76- 61	3-1	2-1	5-2		Batkovic-Brown-7 Burse-7 Jackson-7	Lennox-4	Nolan-23	5,841
Jun 10	@Washington	L 52- 64	3-1	2-2	5-3	Lennox-18 Jackson-18	Jackson-9	Zara-4	Beard-16	10,024
Jun 12	@Charlotte	W 62- 60	3-1	3-2	6-3	Jackson-17	Jackson-14	Jackson-4	Sam-14	4,551
Jun 15	MINNESOTA	L 81- 86(OT)	3-2	3-2	6-4	Jackson-26	Castro Marques	-9 Wright-6	Smith-21	7,789
Jun 22	CONNECTICUT	W 95-86	4-2	3-2	7-4	Lennox-29	Jackson-17	-	Williams-Frank-2	8,120
Jun 24	@Los Angeles	L 65-76	4-2	3-3	7-5	Jackson-21	Lennox-6	Bird-10	Holdsclaw-27	7,833
Jun 26	@Minnesota	L 70-73	4-2	3-4	7-6	Batkovic-Brown	n-12 Jackson-13	Castro Marques	s-5 Smith-22	5,352
Jun 28	@Houston	L 67- 71	4-2	3-5	7-7	Batkovic-Brown	n-16 Jackson-7	Bird-7	Swoopes-21	5,610
Jun 30	@San Antonio	L 69-81	4-2	3-6	7-8	Jackson-17	Jackson-15	Jackson-3	Johnson-18	7,451
July										
Jul 3	SACRAMENTO	W 74- 67	5-2	3-6	8-8	Jackson-31	Jackson-13	Bird-8	Walker-14	8,371
Jul 6	@Phoenix	L 61-73	5-2	3-7	8-9	Lennox-17	Lennox-11	Bird-5	Taylor-17	6,919
Jul 13	WASHINGTON	L 71-78	5-3	3-7	8-10	Castro Marques	s-19 Jackson-8	Bird-7	Beard-15 Milton-Jones	11,080 s-15
Jul 15	SAN ANTONIO	W92-70	6-3	3-7	9-10	Jackson-27	Jackson-9	Bird-7	Mattera-17 Ferdinand-Ha	7,447
Jul 16	@Los Angeles	W 78- 70	6-3	4-7	10-10	Jackson-20	Jackson-8	Bird-8	Leslie-19	10,151
Jul 19	NEW YORK	W 87- 78	7-3	4-7	11-10	Castro Marques		Bird-5	Hammon-18	3 7,361
Jul 23	DETROIT	W74-71	8-3	4-7	12-10	Jackson-21	Jackson-7 Jackson-4	Bird-4	Nolan-22	8,819
Jul 29	CHARLOTTE	W 79- 68	9-3	4-7	13-10	Burse-27	Burse-6	Bird-7	Perkins-21	8,213
Jul 31	LOS ANGELES	W 77- 72	10-3	4-7	14-10	Lennox-17 Jackson-17	Jackson-10	Bird-7	Leslie-18	10,097
August Aug 4	@Indiana	L 68- 78	10-3	4-8	14-11	Jackson-14	Jackson-9	Bird-6	Catchings-24	1 9 290
Aug 6	@New York	L 67- 79	10-3	4-9	14-12	Jackson-25	Jackson-7	Bird-10	Wauters-18	
Aug 9	HOUSTON	W 71- 68	11-3	4-9	15-12	Jackson-27	Jackson-9	Bird-3 Jackson- Wright-3	Swoopes-34 3	
Aug 12	@Minnesota	W 72- 66	11-3	5-9	16-12	Bird-20	Jackson-10	Bird-6	Jones-16	6,352
Aug 14	@Houston	L 72- 75	11-3	5-10	16-13	Jackson-18	Burse-11	Bird-4	Swoopes-23	7,992
Aug 18	MINNESOTA	W 76- 60	12-3	5-10	17-13	Jackson-18	Jackson-11	Bird-9	Ohlde-17	9,245
Aug 20	@Sacramento	L 65- 75	12-3	5-11	17-14	Jackson-16	Jackson-15	Wright-7	7 Griffith-26	13,027
Aug 23	@San Antonio	W 78- 51	12-3	6-11	18-14	Lennox-12 Wright-12	Jackson-11	Bird-7	Mattera-14	5,508
Aug 25	SACRAMENTO	W76- 63	13-3	6-11	19-14	Burse-17	Castro Marques	-8 Bird-5 Zara-5 Wright-5	Powell-17	9,686
Aug 27	PHOENIX	W 85- 74	14-3	6-11	20-14	Bird-20	Batkovic-Brown	-	Taurasi-31	11,206

Stevenson	4	1	53	3	12	.250	0	1	.000	0	0		2	4	6	1	3	0	2	4	0	6	1.5
Vodopyanova	a 17	0	98	8	22	.364	1	5	.200	8	12	.667	3	17	20	10	9	0	3	8	2	25	1.5
Battle	2	0	8	1	2	.500	0	0		0	0		0	2	2	0	1	0	0	1	0	2	1.0
STORM	34	-	6825	906	2066	.439	142	429	.331	544	688	.791	323	776	1099	520	657	10	201	516	158	2498	73.5
OPPTS	34	-	6825	892	2163	.412	133	419	.317	490	646	.759	334	686	1020	568	691	5	267	438	154	2407	70.8

### Storm Season Notes

• The Storm finished second in the Western Conference with a 20-14 record, matching the then franchise mark for regular-season wins.

Seattle made its third postseason appearance, falling 2-1 to Houston in the First Round.

• The Storm set a club record by posting a 14-3 mark at KeyArena. The Storm finished the season with a nine-game home winning streak, the longest in team history.

• Sue Bird and Lauren Jackson were both named to the All-WNBA First Team. Bird received the honor for the fourth consecutive year and Jackson for her third straight year.

Both Bird and Jackson were named as starters for the Western Conference in the 2005 WNBA All-Star Game.

Anne Donovan became the first female coach in WNBA history to win 100 games when the Storm beat the Minnesota Lynx at KeyArena on Aug. 18.
 Donovan became the fourth coach overall to reach the 100-win plateau.

• Sue Bird won the WNBA's assist title after finishing second the previous three seasons.

• The Storm broke the 150,000 barrier in attendance as 150,760 fans attended games at KeyArena. Seattle's 11 percent increase over 2004 attendance was the largest in the league.

• On Aug. 27, Donovan signed a contract extension to remain head coach of the Storm.

### 2006 Seattle Storm

Regular	Season	Statistics	(18-16)	
---------	--------	------------	---------	--

PLAYER	G	GS	MIN	FG	FGA	PCT	FG3	FG3A	3PCT	FT	FTA	PCT	OR	DR	REB	AST	PF	DQ.	STL	TO	BLK	PTS	AVG
Jackson	34	34	1176	206	450	.458	34	118	.288	151	181	.834	96	217	313	57	100	2	36	59	67	597	17.6
Jackson	30	30	853	193	361	.535	29	77	.377	170	189	.899	70	160	230	48	90	1	24	40	51	585	19.5
Lennox	34	34	887	191	423	.452	29	90	.322	54	71	.761	34	103	137	73	92	2	36	98	5	465	13.7
Bird	34	34	1066	137	333	.411	56	153	.366	59	68	.868	24	78	102	162	60	1	61	88	5	389	11.4
Burse	27	27	741	113	221	.511	1	1	1.000	73	109	.670	63	115	178	22	91	1	17	55	25	300	11.1
Palmer	5	2	120	16	33	.485	1	3	.333	14	19	.737	13	25	38	3	17	0	5	10	3	47	9.4
Castro Marque	es	34	26	657	91	194	.469	25	65	.385	39	59	.661	16	56	72	47	58	0	23	49	2	246
7.2																							
Turner	34	9	622	71	159	.447	10	40	.250	64	77	.831	26	60	86	48	56	0	13	47	6	216	6.4
Johnson	32	8	638	61	147	.415	0	0		28	37	.757	31	93	124	17	66	0	10	31	17	150	4.7
Wright	33	0	507	42	119	.353	2	14	.143	38	45	.844	19	41	60	41	53	0	11	53	2	124	3.8
Gortman	20	0	264	20	55	.364	2	12	.167	14	18	.778	9	39	48	17	32	0	11	25	2	56	2.8
Lawson-Wac	le	26	0	211	17	45	.378	5	19	.263	4	6	.667	2	19	21	29	20	0	15	19	1	43
17																							

## **2006 TEAM PHOTO**



Back row (L-R): Cisti Greenwalt, Barbara Tuner, Wendy Palmer, Janell Burse, Sue Bird, Lauren Jackson, Betty Lennox, Tiffani Johnson, Shaunzinski Gortman, Iziane Castro-Marques, Tanisha Wright, Edwige Lawson-Wade

2006 Game	e By Game Results									
ate	Opponent	Team/Opp	Home	Road	Total	High Scoring	High Rebounds	High Assists	Opponent Scori	ng Atten.
lay										
fay 21	LOS ANGELES	W 90- 67	1-0	0-0	1-0	Jackson-23	Palmer-13	Bird-9	Leslie-24	9,686
lay 23	HOUSTON	L 59- 84	1-1	0-0	1-1	Bird-12	Jackson-6	Bird-3	Canty-19	7,541
									Thompson-19	
ay 25	@Phoenix	W 94- 81	1-1	1-0	2-1	Jackson-35	Jackson-9	Bird-6	Taurasi-28	10,401
lay 31	@Sacramento	L 66- 87	1-1	1-1	2-2	Jackson-20	Jackson-8	Wright-2	Griffith-21	6,055
•								Ũ		
n 2	PHOENIX	W 97- 87	2-1	1-1	3-2	Jackson-27	Burse-10	Lonnov 6	Pondexter-30	7,753
in 4	SAN ANTONIO	L 87- 89	2-1 2-2	1-1	3-3	Jackson-21	Burse-6	Bird-5	Thomas-15	7,746
11 7	5/110/1101010	L 07- 07	2-2	1-1	5-5	Jackson-21	Jackson-6		Wecker-15	7,740
n 7	CHICAGO	W 86- 73	3-2	1-1	4-3	Jackson 10	Burse-8	Bird-5	Dupree-16	5 741
n 7	CHICAGO	VV 80-73	5-2	1-1	4-5	Jackson-19	Durse-8	bird-5	1	5,741
0		T 01 05	2.2	1.0		D 02	D 14	D: 1 10	Ngoyisa-16	0.120
n 9	@Connecticut	L 81- 85	3-2	1-2	4-4	Burse-23	Burse-14	Bird-10	Douglas-18	8,138
n 11	@Indiana	L62- 69	3-2	1-3	4-5	Lennox-20	Bird-8	Bird-5	Catchings-18	7,654
	- 11						Jackson-8	D: 1 0		
n 14	@Minnesota	W 74- 66	3-2	2-3	5-5	Lennox-15	Jackson-7	Bird-8	Augustus-32	5,273
							Lennox-7			
n 15	@Chicago	W 74- 61	3-2	3-3	6-5	Jackson-27	Jackson-10	Bird-5	Lovelace-15	2,956
n 17	@Sacramento	L 74- 76	3-2	3-4	6-6	Lennox-23	Jackson-9	Bird-4	Lawson-16	7,331
n 21	PHOENIX	L 80- 87	3-3	3-4	6-7	Jackson-28	Jackson-14	Bird-8	Pondexter-27	7,536
n 23	SAN ANTONIO	W 87- 57	4-3	3-4	7-7	Jackson-27	Burse-9	Bird-4	Mattera-12	8,555
								Wright-4		
								Turner-4		
n 25	@Houston	L 74- 84	4-3	3-5	7-8	Lennox-29	Burse-8	Castro Marqu	les-2 Thompson-21	7,557
								Bird-2	1	
n 27	SACRAMENTO	W 68- 53	5-3	3-5	8-8	Bird-18	Jackson-12	Turner-7	Perperoglou-12	7,961
n 28	@Los Angeles	W 75- 67	5-3	4-5	9-8	Lennox-27	Lennox-8	Bird-4	T. Moore-16	6,774
	e 200 migeroo		00	10	2.0	Lonnon L	Lumon o	Diru	11110010 10	0,771
ıly										
l 1	MINNESOTA	W 92-75	6-3	4-5	10-8	Jackson-25	Jackson-10	Bird-14	Augustus-24	7,240
19	INDIANA	L 62- 74	6-4	4-5	10-9	Jackson-19	Jackson-6	Bird-4	Catchings-20	8,222
ıl 14	NEW YORK	W 86- 66	7-4	4-5	11-9	Jackson-26	Burse-14	Bird-5	Christon-25	8,755
l 16	CONNECTICUT	L 83- 92	7-5	4-5	11-10	Jackson-20	Burse-13	Bird-6	Douglas-26	8,952
l 18	SACRAMENTO	L 61- 74	7-6	4-5	11-11	Lennox-16	Burse-6	Lawson-Wad	e-4 Brunson-15	11,221
							Bird-6			
							Johnson-6			
1 20	@Charlotte	L 72- 86	7-6	4-6	11-12	Bird-19	Lennox-10	Bird-4	Sam-23	10,898
1 22	@New York	W 91- 54	7-6	5-6	12-12	Castro Marques-26	5 Jackson-9	Lawson-Wad	e-4 Thorn-19	9,172
1 23	@Washington	W 73- 71	7-6	6-6	13-12	Jackson-18	Jackson-11	Lennox-5		7,911
1 25	@Phoenix	W 91- 85	7-6	7-6	14-12	Bird-25	Jackson-12		Taurasi-27	7,164
1 28	DETROIT	L 67- 77	7-7	7-6	14-13	Johnson-15	Robinson-13		1es-2 Nolan-23	9,686
	DEFICIT	207 77		, 0	11.10	jointoon io		Robinson		,,
ıl 30	LOS ANGELES	L 70- 71	7-8	7-6	14-14	Jackson-27	Jackson-8	Bird-7	Leslie-31	9,686
. 50	LOGINIQUELO	L/0-/1	7-0	, 0	1.1.1.1	Juck3011-27	Juckson-0	Difu-7	Leone 51	2,000
ugust										
1g 1	@Minnesota	W 77- 75	7-8	8-6	15-14	Bird-21	Burse-7	Bird-7	Mann-19	4,704
ug 3	WASHINGTON	W 86- 78	8-8	8-6	16-14	Jackson-27	Bird-8	Bird-8	Beard-23	9,340
1g 5	CHARLOTTE	W 87- 81	9-8	8-6	17-14	Burse-23	Burse-12	Bird-3	McCarville-17	9,521
-								Jackson-3		
		<b></b>				D. 1.4.	D. 1 -	Turner-3	0 11 1-	
ug 8	@Detroit	W 81- 79	9-8	9-6	18-14	Bird-24	Bird-5	Lennox-5	Smith-25	9,783
							Burse-5			
							Johnson-5			
ug 10	@San Antonio	L 65- 75	9-8	9-7	18-15	Lennox-17	Castro Marques-	8 Lennox-3	Thomas-16	9,082
-							Burse-8	Wright-3		
ug 12	@Houston	L 72- 89	9-8	9-8	18-16	Lennox-16	Robinson-6	Bird-5	Thompson-31	9,878
0	C		- 0						r-01 01	- ,57 0

Robinson (TOT):		5	324	18	54	.333	1	2	.500	5	16	.313	34	44	78	13	53	0	8	22	16	42	1.4
Robinson (SEA)		17	0	199	9	25	.360	0	1	.000	3	10	.300	18	26	44	7	34	0	6	12	8	21
1.2 Greenwalt	5	0	23	0	7	.000	0	0		2	4	.500	2	6	8	0	9	0	0	0	0	2	0.4
Chones	3	0	14	0	2	.000	0	0		0	0	.789	0	0	0	0	4	0	0	1	0	0	0.0
STORM	34	-	6800	961	2124	.452	160	475	.337	562	712		327	821	1148	514	682	5	232	570	127	2644	77.8
OPPTS 3	34	-	6800	940	2218	.424	164	484	.339	531	707	.751	321	710	1031	520	684	8	297	486	116	2575	75.7

### Storm Season Notes

• The Storm finished fourth in the Western Conference with a record of 18-16 and earned a playoff berth for the third consecutive season. Seattle's nine road victories were a franchise record.

- Seattle fell to Los Angeles 2-1 in the First Round of the WNBA Playoffs.

- Sue Bird and Lauren Jackson were both named to the WNBA's All-Decade Team.

Both Bird and Jackson were also named as starters for the Western Conference at the WNBA All-Star Game.

- Jackson tallied her 3,000th career point on June 7 at Chicago, becoming the youngest (25 years, 33 days) and fastest

(162 career games) player in WNBA historyto reach the milestone.

• The victory over Charlotte on Aug. 5 was the 120th of Anne Donovan's career, moving her past Michael Cooper and into third place on the league's all-time wins list. 2007 Seattle Storm

### Regular Season Statistics (17-17)

Reg	jular Se	ason	Stati	sucs (1	/-1/	)																		
PLA	YER	G	GS	MIN	FG	FGA	PCT	FG3	FG3A	3PCT	FT	FTA	PCT	OR	DR	REB	AST	PF	DQ.	STL	то	BLK	PTS	AVG
Jack	son	31	31	1020	258	497	.519	49	122	.402	174	197	.883	80	220	300	40	93	1	31	56	63	739	23.8
Lenr	тох	34	34	937	155	362	.428	34	99	.343	110	121	.909	47	113	160	92	75	0	36	91	5	454	13.4
Cast	ro Marque	es	34	34	963	139	331	.420	60	156	.385	81	101	.802	19	77	96	95	70	0	35	64	4	419
12.3																								
Bird		29	29	919	118	276	.428	45	133	.338	22	26	.846	8	49	57	143	46	0	43	67	8	303	10.4
Burs	se	29	29	709	93	209	.445	0	1	.000	70	101	.693	67	87	154	22	86	0	13	58	28	256	8.8
Palm	ner	34	3	474	55	132	.417	3	21	.143	43	55	.782	44	101	145	17	75	0	15	36	7	156	4.6
Wrig	ght	34	5	547	50	125	.400	6	22	.273	33	39	.846	17	26	43	69	56	0	31	55	2	139	4.1
Gea	rlds	33	0	437	44	114	.386	22	64	.344	22	25	.880	16	37	53	24	22	0	12	20	6	132	4.0
Ndia	ye-Diatta	a 4	0	58	5	14	.357	0	1	.000	0	0		4	3	7	0	6	0	1	5	1	10	2.5
Ely-0	Gash	29	0	282	20	62	.323	5	15	.333	20	31	.645	10	29	39	11	28	0	8	19	1	65	2.2
Robi	inson	33	5	409	22	63	.349	0	1	.000	4	15	.267	30	70	100	14	57	0	16	26	25	48	1.5

## **2007 TEAM PHOTO**



Back row (L-R): Head Coach Anne Donovan, Wendy Palmer, Ashley Robinson, Lauren Jackson, Janell Burse, Iziane Castro-Marques, Assistant Coach Shelley Patterson, Assistant Coach Heidi VanDerveer Front row (L-R): Shyra Ely, Katie Geralds, Sue Bird, Betty Lennox, Tanisha Wright

Date May	Opponent	Team/Opp	Home	Road	Total	High Scoring	High Rebounds	High Assists Op	ponent Scoring	Atten.
May 19	HOUSTON	W 82- 69	1-0	0-0	1-0	Castro Marques-25	Jackson-10	Lennox-4	Shields-19	9,686
May 23	PHOENIX	W 100- 87	2-0	0-0	2-0	Jackson-31	Burse-19	Bird-5 Lennox-5	Pondexter-31	6,833
May 25	@San Antonic	D L 71-82	2-0	0-1	2-1	Burse-19	Burse-11 Jackson-11	Bird-6	Hammon-21	5,806
June							,			
Jun 2	SAN ANTON	IO L68- 78	2-1	0-1	2-2	Jackson-20	Jackson-14	Bird-3 Gearlds-3	Zolman-14	7,035
Jun 7	@Sacramento	L 72-81	2-1	0-2	2-3	Bird-21	Palmer-13	Castro Marques-5	Lawson-16	6,600
Jun 9	MINNESOTA	W90-76	3-1	0-2	3-3	Jackson-30	Jackson-9	Bird-8	Abrosimova-15	8,105
Jun 12	@Chicago	W81-69	3-1	1-2	4-3	Jackson-19	Burse-9	Bird-11	Dupree-18	2,645
Jun 13	@Indiana	L 62- 90	3-1	1-3	4-4	Burse-18	Jackson-7	Bird-4	White-23	5,838
Jun 15	HOUSTON	W84-71	4-1	1-3	5-4	Jackson-30	Burse-7 Jackson-7	Castro Marques-4	Maiga-Ba-18	7,756
Jun 20	DETROIT	L 71-87	4-2	1-3	5-5	Burse-21	Jackson-7	Lennox-4	K. Smith-23	7,335
Jun 22	@Minnesota	L 76-78	4-2	1-4	5-6	Bird-25	Jackson-10	Bird-4	Augustus-23	6,482
Jun 24	@Los Angeles	W 83- 71	4-2	2-4	6-6	Jackson-35	Jackson-10	Lennox-6	Baker-15 Spencer-15	8,127
Jun 26	CHICAGO	W 94- 76	5-2	2-4	7-6	Jackson-33	Jackson-12	Bird-6	Perkins-19	6,752
Jun 28	@Houston	L 76-81	5-2	2-5	7-7	Jackson-25	Jackson-8	Castro Marques-4	Thompson-20	7,319
July	NEWYODY	1404 52	( )	2.5	0.7		T 1 11	I. C	N 10	6.020
Jul 1 Jul 3	NEW YORK LOS ANGELE	W 84- 53	6-2 7-2	2-5 2-5	8-7 9-7	Castro Marques-24 Jackson-23	Jackson-11 Palmer-11	Lennox-6 Bird-11	Moore-10 Brown-16	6,938 7,140
Jul 5 Jul 6	@Houston	W 71- 55	7-2 7-2	2-5 3-5	9-7 10-7	Jackson-28	Jackson-13			7,140
*								Wright-5 Castro Marques-5		
Jul 7	@San Antonic		7-2	3-6	10-8	Wright-23	Jackson-13	Lennox-5	Perperoglou-2	
Jul 10	@Los Angeles	W 82- 47	7-2	4-6	11-8	Castro Marques-19	Jackson-13 Wright-5	Lennox-5	McWilliams-Frank-1	13,092
Jul 11	CONNECTICUT	L63- 76	7-3	4-6	11-9	Jackson-24	Lennox-8	Wright-6	Douglas-17	10,891
Jul 17	@Phoenix	L79- 89	7-3	4-7	11-10	Jackson-33	Jackson-11	Wright-4 Castro Marques-4	Taylor-32	7,804
Jul 20	@Connecticut		7-3	4-8	11-11	Jackson-19	Jackson-14	Castro Marques-5		9,003
Jul 22	@New York	W 77- 75	7-3	5-8	12-11	Castro Marques-23 Jackson-23	Jackson-17	Bird-5	McCarville-16 Moore-16 Thorn-16	5 7,531
Jul 24	@Washington	L96- 97(OT)	7-3	5-9	12-12	Jackson-47	Jackson-14	Bird-7	Beard-27	7,036
Jul 27	INDIANA	W 89- 75	8-3	5-9	13-12	Jackson-27	Jackson-10	Lennox-5	DeForge-12	8,052
Jul 29	SAN ANTON		8-4	5-9	13-13	Jackson-29	Lennox-7	Bird-5	Hammon-30	7,861
Jul 31	SACRAMEN	ГО L74-78	8-5	5-9	13-14	Jackson-30	Jackson-8	Bird-6 Castro Marques-6	Powell-28	7,568
August										
Aug 3	@Sacramento		8-5	5-10	13-15	Lennox-18	Burse-11	Castro Marques-6		8,013
Aug 4	PHOENIX	W 111-101		5-10	14-15	Lennox-25	Jackson-12	Lennox-5	Taurasi-28	7,759
Aug 7	@Minnesota	L 74- 95	9-5	5-11	14-16	Lennox-16	Robinson-8	Bird-7	Augustus-21	5,018
Aug 9	@Detroit	L 70- 97	9-5	5-12	14-17	Castro Marques-24		Wright-4	Nolan-18	9,355
Aug 11	WASHINGTO			5-12	15-17	Lennox-34	Robinson-11	Castro Marques-3	Beard-13	8,443
Aug 14	MINNESOTA			5-12	16-17	Jackson-18	Jackson-9	Bird-7	Augustus-28	8,144
Aug 17	LOS ANGELE	ES W 97-77	12-5	5-12	17-17	Jackson-32	Jackson-15	Bird-8	Spencer-25	9,255

Lewis	7	0	33	4	13	.308	0	3	.000	2	2	1.000	0	2	2	6	2	0	1	6	0	10	1.4
Thorburn	2	0	8	1	2	.500	0	0		0	0		0	1	1	0	0	0	0	2	0	2	1.0
Fluker	9	0	31	0	10	.000	0	1	.000	1	2	.500	2	5	7	0	4	0	0	3	1	1	0.1
STORM	34	-	6825	964	2210	.436	224	639	.351	582	715	.814	344	820	1164	533	620	1	242	533	151	2734	80.4
OPPTS	34	-	6825	987	2321	.425	195	528	.369	478	586	.816	333	761	1094	591	642	6	272	495	112	2647	77.9

### Storm Season Notes

• The Storm finished fourth in the Western Conference with a record of 17-17 and earned a playoff berth for the fourth consecutive season. Seattle finished the regular season with a three-game winning streak.

- Seattle fell to Phoenix 2-0 in the First Round of the WNBA Playoffs.
- Sue Bird and Lauren Jackson were both named as starters for the Western Conference at the WNBA All-Star Game.

- Jackson was named the winner of the 2007 WNBA MVP Award for the second time in her career.

- Jackson was also named 2007 WNBA Defensive Player of the Year, while being named to the 2007 WNBA All-Defensive First Team.
- Jackson was also named a 2007 WNBA Peak Performer, while leading the league in scoring and rebounding,
- averaging 23.8 points per game and 9.7 rebounds per game.
- Jackson was named to the 2007 All-WNBA First Team for the fifth consecutive season.
- Jackson scored a league record tying 47 points at Washington on July 24.
- Anne Donovan, who led the Storm to the playoffs four times and won a WNBA title in 2004, resigned.

### 2008 Seattle Storm

Regular	Season	State	stics (2	22-12	2)	
PI AYFR	G	GS	MIN	FG	FGΔ	PC

PLAYER	G	GS	MIN	FG	FGA	PCT	FG3	FG3A	3PCT	FT	FTA	PCT	OR	DR	REB	AST	PF	DQ	STL	то	BLK	PTS	AVG
Jackson	21	21	694	149	330	.452	28	95	.295	99	106	.934	39	108	147	26	67	0	31	40	33	425	20.2
Bird	33	33	1111	172	390	.441	47	137	.343	74	85	.871	14	70	84	169	61	0	39	88	3	465	14.1
Cash	31	28	927	114	293	.389	1	8	.125	122	158	.772	46	121	167	58	72	0	21	69	32	351	11.3
Wright	34	14	808	108	250	.432	4	24	.167	48	61	.787	32	84	116	84	94	1	31	78	8	268	7.9
Little (TOT)	32	15	663	96	191	.503	9	25	.360	46	72	.639	47	76	123	36	86	2	28	60	13	247	7.7
Little (SEA)	19	13	442	75	141	.532	5	15	.333	30	45	.667	29	54	83	27	52	2	18	42	6	185	9.7
Griffith	30	30	658	67	145	.462	0	0		83	128	.648	77	112	189	45	110	1	43	51	17	217	7.2
Swoopes	29	25	706	75	192	.391	14	63	.222	41	59	.695	26	100	126	60	44	0	43	31	9	205	7.1
Gearlds	34	3	468	59	158	.373	36	92	.391	17	23	.739	5	39	44	21	28	0	11	15	3	171	5.0
Ely-Gash	34	1	389	47	115	.409	4	11	.364	15	24	.625	30	60	90	16	56	0	12	29	5	113	3.3
Santos	22	1	134	16	41	.390	0	0		15	23	.652	10	18	28	5	26	0	4	10	2	47	2.1

## **2008 TEAM PHOTO**



Back row (L-R): Head Coach Brian Agler, Assistant Coach Nancy Darsch, Kristen O'Neill, Kelly Santos, Ashley Robinson, Shyra Ely, Katie Geralds, Camille LIttle, Assistant Coach Shelley Patterson

Front row (L-R): Tanisha Wright, Yolanda Griffith, Sheryl Swoopes, Lauren Jackson, Sue Bird, Swin Cash

Date <u>May</u>	Opponent	Team/Opp	Home	Road	Total	High Scoring	High Rebounds	High Assists	Opponent Scoring	Atten
May 17	CHICAGO	W 67- 61	1-0	0-0	1-0	Jackson-14	Cash-8	Bird-7	Melvin-15	12,079
May 20	SACRAMENTO	W 74- 62	2-0	0-0	2-0	Cash-17 Bird-17	Swoopes-7	Bird-5	Brunson-15	6,871
	- 21				• •	Jackson-17		D. 1.		
May 22	@Phoenix	W 87-83	2-0	1-0	3-0	Jackson-30	Jackson-9	Bird-6	Taurasi-23	7,059
May 24	@San Antonio	L 72-87	2-0	1-1	3-1	Cash-15	Jackson-7	Bird-7	Young-Malcolm-23	
May 30	SAN ANTONIO	W 78- 57	3-0	1-1	4-1	Jackson-28	Griffith-10	Bird-10	Young-Malcolm-14 Wauters-14	6,810
June						0.1.40				
Jun 1	HOUSTON	W 64- 63	4-0	1-1	5-1	Cash-19	Jackson-13	Bird-4	Johnson-17	6,116
Jun 3	@New York	L 63- 77	4-0	1-2	5-2	Jackson-19	Swoopes-9	Bird-4	Christon-25	6,928
Jun 4	@Detroit	L67-77	4-0	1-3	5-3	Jackson-27	Griffith-9	Bird-8	K. Smith-33	8,108
Jun 7	DETROIT	W 75-67	5-0	1-3	6-3	Jackson-24	Griffith-8	Bird-8	K. Smith-18	7,105
Jun 11	PHOENIX	W 83-77	6-0	1-3	7-3	Jackson-20	Jackson-14	Bird-6	Taurasi-37	7,483
Jun 13	@San Antonio	L 69- 74	6-0	1-4	7-4	Bird-21	Griffith-10	Bird-7	Hammon-17	6,478
Jun 14	@Houston	L 60- 68	6-0	1-5	7-5	Jackson-18	Jackson-9	Bird-3 Swoopes-3	Thompson-21	7,023
Jun 16	CONNECTICUT	L 67-74	6-1	1-5	7-6	Jackson-26	Swoopes-10	Bird-5	Jones-15	6,872
Jun 20	INDIANA	W 78- 70	7-1	1-5	8-6	Jackson-18	Cash-8	Bird-5	Sutton-Brown-14	7,393
Jun 24	@Los Angeles	L 62- 76	7-1	1-6	8-7	Bird-11	Jackson-7 Swoopes-4	Bird-4	Parker-22	8,032
Jun 29	WASHINGTON	W 64- 49	8-1	1-6	9-7	Bird-14	Griffith-6	Bird-7	Beard-16	7,965
July										
Jul 3	NEW YORK	W 84- 71	9-1	1-6	10-7	Jackson-33	Cash-10	Bird-6 Swoopes-6	Christon-19	6,973
Jul 5	MINNESOTA	W 96- 71	10-1	1-6	11-7	Jackson-34	Jackson-7	Bird-11	Anosike-15	7,553
Jul 8	@Sacramento	W 79- 64	10-1	2-6	12-7	Jackson-17	Jackson-9	Bird-9	Kelly-12	5,724
Jul 10	PHOENIX	W 89- 78	11-1	2-6	13-7	Jackson-25	Griffith-8	Cash-6	Pondexter-20	10,454
Jul 12	LOS ANGELES	W70- 52	12-1	2-6	14-7	Bird-18	Griffith-12 Griffith-3	Bird-3	Parker-14	10,833
							Wright-3			
Jul 18	@Indiana	W 65- 59	12-1	3-6	15-7	Swoopes-15	Griffith-10	Bird-3	Sutton-Brown-12	2 7,450
Jul 20	@Washington	L 57- 89	12-1	3-7	15-8	Gearlds-13	Little-12	Little-3	McWilliams-Frank-	2 8,543
Jul 22	@Minnesota	W 76- 73	12-1	4-7	16-8	Bird-22	Cash-11	Cash-4	Houston-16	12,276
								Bird-4		
								Wright-4		
Jul 25	@Phoenix	L 80- 94		4-8	16-9	Griffith-17	Wright-8	Bird-4	Taurasi-31	8,323
Jul 27	SACRAMENTO	O W 77- 71	13-1	4-8	17-9	Bird-24	Griffith-6 Little-6	Wright-6	Dorrell-13	8,651
<u>August</u>										
Aug 28	HOUSTON	W 66- 49	14-1	4-8	18-9	Bird-22	Griffith-9	Wright-5	Hodges-10 Lyttle-10	8,320
Aug 31	@Connecticut	L76-80	14-1	4-9	18-10	Bird-24	Gearlds-5 Robinson-5	Griffith-3	Jones-20	9,518
Septem	ber						KODIIISOII-5	Wright-3		
Sep 2	@Atlanta	W 83- 69	14-1	5-9	19-10	Bird-21	Griffith-7 Little-7	Bird-9	Lennox-25	7,390
Sep 4	@Chicago	W 70- 62	14-1	6-9	20-10	Bird-19	Griffith-6	Bird-4	Perkins-22	3,829
Sep 6	MINNESOTA	W 96-88		6-9	21-10	Bird-23	Cash-6	Wright-6	Augustus-26	9,339
-							Wright-6	-	C C	
Sep 9	@Sacramento	L 74- 77	15-1	6-10	21-11	Gearlds-17 Wright-17	Wright-8	Griffith-5	Powell-20	11,644
Sep 12	ATLANTA	W 77- 72	16-1	6-10	22-11	Little-21	Ely-Gash-8	Little-4 Wright-4	Young-20	9,686
Sep 14	@Los Angeles	L 48- 65	16-1	6-11	22-12	Ely-Gash-16	Ely-Gash-8	Wright-4	Ferdinand-Harris-1	1 3,142

Beck	17	0	93	4	9	.444	4	6	.667	5	6	.833	2	10	12	6	7	0	4	4	2	17	1.0
Robinson	33	1	329	13	43	.302	0	0		3	10	.300	29	43	72	12	62	0	12	28	20	29	0.9
O'Neill	11	0	31	0	4	.000	0	2	.000	0	0		0	3	3	1	4	0	0	1	0	0	0.0
Pascalau	3	0	9	0	1	.000	0	0		0	0		1	0	1	0	1	0	0	1	0	0	0.0
STORM	34	-	6800	899	2112	.426	143	453	.316	552	728	.758	340	822	1162	530	684	4	269	526	140	2493	73.3
OPPTS	34	-	6800	861	2164	.398	172	539	.319	512	680	.753	332	760	1092	498	674	7	263	515	115	2406	70.8

### Storm Season Notes

• The Storm completed its 2008 regular-season home schedule 16-1, tying the most home wins for a WNBA team.

• The Storm tied the franchise record for longest home winning streak with a pair of 10-game streaks, including the final 10 games at Key Arena from June 20-Sept. 12.

The Storm's 22-win season set a new franchise record.

· Seattle's 3-0 start to the 2008 season was the first time in franchise history the team remained undefeated after its first three games.

- The Storm dropped to 1-5 all-time in First Round playoff series and was eliminated in the semifinals for the fourth consecutive season. Seattle fell to Los Angeles
- 1-2 in the First Round of the WNBA Playoffs.
- Sue Bird returned from the 2008 Beijing Summer Olympics with a Gold Medal, while Storm teammate Lauren Jackson finished with a Silver Medal.
- Lauren Jackson was named to the 2008 WNBA All-Defensive Second Team.
- Sue Bird and Lauren Jackson were both named to the 2008 All-WNBA Second Team.

• The Storm's seven-game winning streak, from June 29 through July 18, was the longest in team history. Six of the seven wins came by double-figures.

### 2009 Seattle Storm

2003 300	attic	0.011																						
Regular Se	eason	Stati	stics (2	20-14	I)																			
PLAYER	G	GS	MIN	FG	FGA	PCT	FG3	FG3A	3PCT	FT	FTA	PCT	OR	DR	REB	AST	PF	DQ.	STL	TO	BLK	PTS	AVG	
Jackson	26	26	843	168	363	.463	49	114	.430	114	143	.797	48	134	182	22	97	2	38	43	45	499	19.2	
Bird	31	31	1101	154	377	.408	54	150	.360	35	41	.854	12	66	78	179	50	0	47	81	3	397	12.8	
Wright	33	33	1072	150	324	.463	8	30	.267	96	106	.906	44	73	117	129	119	5	50	85	10	404	12.2	
Cash	32	29	1094	139	355	.392	10	31	.323	102	128	.797	62	152	214	82	98	1	28	91	16	390	12.2	
Little	34	34	1044	124	263	.471	7	27	.259	86	126	.683	75	147	222	35	118	1	39	67	13	341	10.0	
Burse	34	8	541	74	145	.510	0	0		59	80	.738	31	76	107	10	71	1	21	35	31	207	6.1	
Gearlds	20	0	243	29	74	.392	21	52	.404	3	4	.750	4	22	26	11	14	0	6	12	3	82	4.1	
Johnson	34	6	618	36	107	.336	18	61	.295	47	55	.855	14	48	62	52	56	0	27	52	7	137	4.0	
Atkinson	2	1	46	2	8	.250	0	1	.000	1	2	.500	6	12	18	5	5	0	10	4	1	5	2.5	

## **2009 TEAM PHOTO**



Back row (L-R): Assistant Coach Shelley Patterson, Assistant Coach Nancy Darsch, Ashley Walker, Suzy Batkovic-Brown, Ashley Robinson, Janell Burse, Katie Geralds, Head Coach Brian Agler

Front row (L-R): Shannon Johnson, Camille Little, Lauren Jackson, Sue Bird, Tanisha Wright, Swin Cash

Date June	Opponent	Team/Opp	Home	Road	Total	High Scoring	High Rebounds	High Assists	Opponent Scoring	Atten.
Jun 6	@Sacramento	W 71-61	0-0	1-0	1-0	Jackson-23	Little-6	Bird-8	Harper-11 Penicheiro-11	14,824
Jun 7	SACRAMENTO	W 80- 70	1-0	1-0	2-0	Jackson-25	Tied with-5	Bird-8	Lawson-17	9,686
Jun 9	@Indiana	L 66-73	1-0	1-1	2-1	Jackson-21	Jackson-6 Little-6	Bird-5	Douglas-20	7,253
Jun 12	@Minnesota	W 88-71	1-0	2-1	3-1	Jackson-22	Jackson-11	Bird-9	Houston-18	6,423
Jun 14	@Chicago	L 57-64	1-0	2-2	3-2	Jackson-22	Jackson-8 Little-8	Wright-4	Dupree-14	2,681
Jun 19	MINNESOTA	W 90-62	2-0	2-2	4-2	Jackson-26	Johnson-6 Jackson-6	Bird-10	Wiggins-12	7,607
Jun 21	@Phoenix	W 93- 84	2-0	3-2	5-2	Jackson-25	Jackson-8	Bird-9	Taurasi-25	6,181
Jun 26	LOS ANGELES	W 69- 67	3-0	3-2	6-2	Jackson-32	Jackson-8 Wright-8	Bird-5	Thompson-20	9,686
	@Los Angeles	L 55- 82	3-0	3-3	6-3	Jackson-9 Little-9	Cash-8	Johnson-3	Ferdinand-Harris-1	1 10,797
July										
Jul 1	@Phoenix	L 81-93	3-0	3-4	6-4	Cash-17 Jackson-17	Cash-9	Wright-6	Pondexter-22 Taurasi-22	6,341
Jul 7	SAN ANTONIO	W 66- 53	4-0	3-4	7-4	Cash-18	Cash-12 Jackson-12	Bird-3	Hammon-13	10,137
Jul 9	SACRAMENTO	W 66- 55	5-0	3-4	8-4	Cash-18	Tied with-5	Wright-7	Brunson-10 Dorrell-10	6,838
Jul 12	CHICAGO	L 81-86	5-1	3-4	8-5	Jackson-18 Wright-18	Jackson-7 Wright-7	Wright-7	Dupree-28	6,796
Jul 15	DETROIT	L 63- 66	5-2	3-4	8-6	Little-12	Little-6	Bird-6	Smith-19	6,821
Jul 17	@Sacramento	W 69-56	5-2	4-4	9-6	Bird-20	Little-9	Bird-6	Powell-13	6,386
Jul 19	MINNESOTA	W 72- 69	6-2	4-4	10-6	Little-18	Cash-9	Wright-4 Bird-4 Johnson-4	Wiggins-12 Anosike-12 Hodges-12	6,912
Jul 22	LOS ANGELES	W 98- 87(3OT)	7-2	4-4	11-6	Bird-23	Little-14	Bird-5 Cash-5	Thompson-22	7,154
Jul 28	@San Antonio	L 71- 74	7-2	4-5	11-7	Jackson-19	Cash-11	Bird-5	Hammon-24	5,382
<u>Augus</u>	t									
	SAN ANTONIO	W 85- 82(OT)	8-2	4-5	12-7	Jackson-23	Jackson-13	Bird-5	Hammon-20	8,167
Aug 4	PHOENIX	L 90-101(OT)	8-3	4-5	12-8	Wright-25	Cash-11 Jackson-11	Wright-7	Taurasi-19	6,728
Aug 6	@Los Angeles	L 75- 79(OT)	8-3	4-6	12-9	Jackson-21	Cash-8	Bird-6 Wright-6	Quinn-23	9,735
Aug 8		W 70- 69	9-3	4-6	13-9	Jackson-21	Jackson-9	Bird-6	McCarville-22	,
	@Connecticut	L 53-64	9-3	4-7	13-10	0	Jackson-10	Bird-3	Gruda-14	6,983
0	@Atlanta	L 79-88	9-3	4-8	13-11	Jackson-25	Jackson-9	Bird-12	Lyttle-20	8,751
U	@Detroit	W 79-75	9-3	5-8	14-11	Jackson-36	Cash-7 Jackson-7	Bird-8	Nolan-29	7,392
0	INDIANA	W 74- 60	10-3	5-8	15-11		Cash-9	Bird-5 Wright-5	Douglas-12	8,273
0	WASHINGTON	W 78-68	11-3	5-8	16-1		Little-7	Wright-6	Currie-13 Coleman-13	6,791
0	CONNECTICUT ATLANTA	W 86- 74 W 91- 84(2OT)	12-3 13-3	5-8 5-8	17-1 18-1		Little-10 Little-15	Bird-7 Bird-8	Whalen-18 McCoughtry-	6,588 16 9,089
Septer	mber									
Sep 1	@New York	W 65- 58	13-3	6-8	19-1	1 Little-17	Little-13	Wright-3	Kraayeveld-14	8,469
Sep 3	@Washington	L 67- 78	13-3	6-9	19-1	2 Bird-17	Cash-7	Bird-6	Currie-17	10,648
Sep 5	@Minnesota	L 68-76	13-3	6-10	19-1	3 Wright-20	Little-8	Johnson-4 Wright-4	Houston-22	8,170
Sep 10	PHOENIX	L 84- 92(OT)	13-4	6-10	19-1	4 Wright-24	Burse-9 Little-9	Wright-5	Taurasi-22	9,089
Sep 12	@San Antonio	W 64- 55	13-4	7-10	20-	14 Johnson-1	6 Little-11	Johnson-5	Zolman-12	10,153

(----)

### 2010 Seattle Storm

Regular Se	eason	Stati	stics (2	28-6)																			
PLAYER	G	GS	MIN	FG	FGA	PCT	FG3	FG3A	3PCT	FT	FTA	PCT	OR	DR	REB	AST	PF	DQ.	STL	TO	BLK	PTS	
AVG																							
Jackson	32	32	993	220	476	.462	54	156	.346	162	178	.910	89	175	264	38	91	0	30	46	38	656	
20.5																							
Cash	34	34	1046	161	370	.435	35	86	.407	113	140	.807	65	138	203	68	106	1	19	98	17	470	
13.8																							
Bird	33	33	1005	135	311	.434	59	148	.399	36	42	.857	7	81	88	190	45	0	50	60	5	365	
11.1																							
Little	34	34	838	128	256	.500	8	23	.348	81	114	.711	72	104	176	48	106	2	55	60	21	345	
10.1																							
Wright	34	34	988	107	261	.410	23	56	.411	76	90	.844	27	85	112	154	110	0	41	71	9	313	9.2
Abrosimova	34	1	686	97	234	.415	38	101	.376	25	44	.568	24	80	104	69	72	1	40	61	3	257	7.6
Willingham	33	2	515	70	130	.538	14	31	.452	28	42	.667	64	72	136	22	61	0	16	30	5	182	5.5
Vesela	29	0	330	35	64	.547	6	15	.400	16	20	.800	16	42	58	18	28	0	18	26	7	92	3.2
Bishop	16	0	109	16	45	.356	6	24	.250	6	11	.545	11	9	20	4	26	0	2	12	1	44	2.8
Robinson	30	0	245	19	46	.413	0	0		3	9	.333	16	41	57	15	40	0	4	17	21	41	1.4
Lacey	21	0	144	4	35	.114	3	27	.111	5	5	1.000	3	13	16	10	19	0	6	8	1	16	0.8
STORM	34	-	6900	992	2228	.445	246	667	.369	551	695	.793	394	840	1234	636	704	4	281	524	128	2781	
81.8																							
OPPTS	34	-	6900	888	2152	.413	186	556	.335	550	702	.783	308	705	1013	484	624	6	241	515	121	2512	
73.9																							

### Storm Season Notes

• The Storm became the First team since the WNBA Finals expanded to a best-of-five series to sweep its way through the postseason and the only team in league history to finish the regular season and playoffs unbeaten at home

- The Storm completed the 2010 WNBA regular season with a record of 28-6 (the WNBA's best in 2010 and a Storm franchise best). It was the team's fifth 20-win season, third 20-win season in a row and the third with Coach Brian Agler.
- The Storm has become only the fourth professional team to go through the playoffs undefeated while playing at least seven games.
- The Storm has become only the fourth professional team to go through the playons undereated while playons the playons undereated while playons and postseason on a 10-game winning streak.
- The Storm went undefeated at home, joining the 2001 Los Angeles Sparks as the only team in WNBA history to do so and becoming the first team in league history to win 17 home games during the regular season.
- The Storm won 28 games, tying the record for the most wins in WNBA history (with the 2000 and 2001 L.A. Sparks, both 28-4).
- The Storm won 13 games in a row from June 18-July 30, 2010, the longest streak in team history and the third longest the WNBA has ever seen (Los Angeles, 18, June 26-Aug. 11, 2001; Houston, 15, June 27-July 30, 1998).
- The Storm started the season (20-2), equaling the WNBA record for the best start after 22 games (the 1998 Houston Comets started 25-2 and fin-

## **2010 TEAM PHOTO**



Back row (L-R): Assistant Coach Jenny Boucek, Assistant Coach Nancy Darsch, Head Coach Brian Agler, Abby Bishop, Ashley Robinson, Jana Vesela, Alison Lacey, Athletic Trainer Tom Spencer, Director of Basketball Operations Missy Bequette Front row (L-R): Strength & Conditioning Coach Melissa Harden, Svetlana Abrosimova, Tanisha Wright, Camille Little, Lauren Jackson, Swin Cash, Sue Bird, Le'Coe Willingham, Equipment Manager Danielle Yellam

May	Opponent	Team/Opp	Home	Road	Total	High Scoring	High Rebounds	High Assists	Opponent Scoring	Atten.
	LOS ANGELES	W 81- 67	1-0	0-0	1-0	Jackson-23	Jackson-10	Bird-4	Thompson-19	9,686
May 19	MINNESOTA	W 79-76	2-0	0-0	2-0	Cash-24	Jackson-8	Bird-10	Wright-19	6,687
May 22	@Phoenix	W 95- 89(OT)	2-0	1-0	3-0	Jackson-25	Wright-9	Bird-8	Bonner-24	10,144
May 25	WASHINGTON	W 82-76	3-0	1-0	4-0	Bird-16	Jackson-7	Bird-7	Currie-24	6,612
						Wright-16				
May 27	@Chicago	L 75-84	3-0	1-1	4-1	Jackson-15	Jackson-11	Bird-4	Fowles-19	2,923
May 30	@San Antonio	W 84- 56	3-0	2-1	5-1	Jackson-27	Cash-8	Bird-6	Hodges-12	4,924
luna										
June		W/ 00 72	4.0	2-1	<i>C</i> 1	Tl	T. J 10	D: 1 C	M.C	6 7 5 9 6
Jun 1	ATLANTA	W 90- 72 W 79- 75	4-0 4-0	2-1 3-1	6-1 7-1	Jackson-32 Bird-22	Jackson-10 Jackson-9	Bird-6 Bird-6	McCoughtry-1 Parker-24	6,026
Jun 5	@Los Angeles		4-0 5-0	3-1 3-1			,			,
Jun 6	PHOENIX	W 97-74	5-0	3-1	8-1	Jackson-16 Cash-16	Abrosimova-7	Bird-11	Bonner-12	7,827
						Little-16			Lilley-12	
Jun 11	LOS ANGELES	W 82- 60	6-0	3-1	9-1	Jackson-17	Jackson-9	Bird-5	Parker-13	7,286
Jun 11 Jun 17	@Indiana	L 65-72	6-0 6-0	3-1	9-1 9-2	Jackson-17 Jackson-17	Jackson-9	Cash-4	Douglas-15	7,280
Jun 17 Jun 18	@New York	W 92- 84	6-0	3-2 4-2	10-2	Bird-22	Jackson-12	Bird-10	Pondexter-24	8,883
Jun 18 Jun 20	SAN ANTONIO	W 82- 61	0-0 7-0	4-2 4-2	10-2	Cash-22	Jackson-14	Wright-6	Hammon-12	8,085
Juli 20	SAN ANTONIO	VV 02-01	7-0	4-2	11-2	Ca311-22	Jackson-14	wright-0	Holdsclaw-12	8,080
Jun 25	INDIANA	W 85- 81	8-0	4-2	12-2	Jackson-28	Jackson-7	Wright-10	Douglas-29	9,083
Jun 23 Jun 27	@Tulsa	W 83-72	8-0	4-2 5-2	12-2	Jackson-24	Little-9	Wright-10	Douglas-29 Dorrell-16	4,865
Jun 29	SAN ANTONIO	W 86-72	9-0	5-2	13-2	Jackson-31	Jackson-15	Wright-12	Hammon-24	7,823
Juli 27	5/11/11/10/110	W 80-72	9-0	5-2	14-2	Jackson-51	Jackson-15	wright-12	11411111011-24	7,025
July										
Jul 3	@Los Angeles	W 75- 62	9-0	6-2	15-2	Jackson-20	Jackson-8 Cash-8	Bird-7	Toliver-18	9,319
Jul 6	NEW YORK	W 78- 70	10-0	6-2	16-2	Cash-20	Cash-11	Little-4 Wright-4	McWilliams-Frank-21	11,012
Jul 14	@Phoenix	W 111-107(3OT)	10-0	7-2	17-2	Jackson-31	Jackson-18	Bird-8	Taurasi-44	13,508
Jul 17	@Minnesota	W 73-71	10-0	8-2	18-2	Jackson-26	Cash-11	Wright-10	Brunson-19	7,216
Jul 20	@San Antonio	W 80- 74	10-0	9-2	19-2	Jackson-21	Jackson-7 Cash-7	Wright-7	Young-Malcolm-18	12,414
Jul 25	TULSA	W 75- 59	11-0	9-2	20-2	Jackson-16	Willingham-1	0 Wright-6 Bird-6	Zolman-19	9,686
Jul 27	PHOENIX	W 91- 85	12-0	9-2	21-2	Jackson-33	Jackson-11	Bird-7	Taurasi-27	8,044
Jul 30	CHICAGO	W 80- 60	13-0	9-2	22-2	Cash-16	Little-7	Bird-8	Fowles-13	7,749
August							Willingham-7	7		
Aug 1	@Minnesota	L 71- 72	13-0	9-3	22-3	Bird-16	Robinson-7	Bird-10	Augustus-24	7,312
Aug 3	@Tulsa	L 75-84	13-0	9-4	22-3	Bird-19	Bird-7	Wright-7	Dorrell-21	3,697
Aug 5	CONNECTICUT	W 83- 82	13-0	9-4 9-4	22-4	Jackson-31	Jackson-8	Bird-6	Charles-23	7,539
Aug 7	TULSA	W 111- 65	15-0	9-4	24-4	Abrosimova-20	,	Abrosimo		9,686
Aug 10	@Atlanta	W 80-70	15-0	10-4	24-4	Jackson-14	Jackson-8	Abrosimo		,
e						Wright-14			0 1	
Aug 13	@Connecticut	L 68-88	15-0	10-5	25-5	Abrosimova-19		Abrosimo	,	9,197
Aug 15	@Washington	L 71- 80	15-0	10-6	25-6	Cash-15	Abrosimova- Willingham-6	5	Currie-25	9,438
Aug 17	MINNESOTA	W68-64	16-0	10-6	26-6	Jackson-24	Little-14	Bird-8	Whalen-20	7,394
Aug 20	@Phoenix	W 78- 73	16-0	11-6	27-6	Cash-13	Bird-7	Bird-5	Braxton-15	12,459
Aug 21	LOS ANGELES	W 76- 75	17-0	11-6	28-6	Little-22	Cash-7	Bird-9	Thompson-20	9,686

### CONTINUED TEAM HISTORY

#### 2011 Seattle Storm

Regular Se	eason	Stati	stics (2	21-13	3)																		
PLAYER	G	GS	MIN	FG	FGA	PCT	FG3	FG3A	3PCT	FT	FTA	PCT	OR	DR	REB	AST	PF	DQ.	STL	TO	BLK	PTS	
AVG																							
Bird	34	34	1123	183	408	.449	71	166	.428	63	72	.875	14	85	99	165	43	0	48	80	6	500	
14.7																							
Cash	34	34	1128	151	381	.396	35	123	.285	115	136	.846	52	182	234	81	100	1	32	94	21	452	
13.3																							
Jackson	13	13	322	53	134	.396	14	45	.311	38	43	.884	11	53	64	4	33	1	13	17	11	158	
12.2																							
Wright	33	32	953	118	240	.492	18	49	.367	78	87	.897	25	81	106	97	97	0	40	90	1	332	
10.1																							
Little	33	33	887	129	278	.464	5	22	.227	55	83	.663	46	125	171	54	110	1	45	75	22	318	9.6
Smith	34	3	853	88	223	.395	49	124	.395	30	35	.857	17	62	79	68	66	0	24	45	5	255	7.5
Willingham	34	8	649	87	184	.473	11	40	.275	34	53	.642	53	90	143	37	61	0	18	45	7	219	6.4
Robinson	34	13	583	59	122	.484	0	1	.000	11	22	.500	41	91	132	24	91	2	22	44	33	129	3.8
Snell	21	0	134	11	28	.393	8	21	.381	11	13	.846	3	12	15	7	18	0	3	9	2	41	2.0
Kobryn	18	0	123	11	30	.367	2	7	.286	2	3	.667	5	17	22	6	16	0	5	8	6	26	1.4
Quigley	7	0	14	1	5	.200	0	1	.000	2	2	1.000	1	3	4	1	1	0	1	1	1	4	0.6
Thomas	7	0	22	1	1	1.000	0	0		0	0		1	3	4	1	7	0	2	7	2	2	0.3
lbekwe	3	0	8	0	2	.000	0	0		0	0		0	3	3	0	0	0	0	1	0	0	0.0
STORM	34	-	6800	892	2036	.438	213	599	.356	439	549	.800	269	807	1076	545	643	5	253	547	117	2436	
71.6																							
OPPTS	34	-	6800	885	2116	.418	168	468	.359	437	572	.764	291	722	1013	509	545	1	269	482	127	2375	
69.9																							

#### Storm Season Notes

• The Storm reached the 20-win mark for the fourth consecutive season and became just the second team in the WNBA history

- to be so consistently successful for so long. The 21 wins rank third in franchise history (28 in 2010, 22 in 2008).
- The Storm's eighth playoff appearance in a row ties the Sparks for the longest streak in WNBA history.
- The Storm finished the season 15-2 at KeyArena, tying Connecticut for the league's best home record. Under Agler, the Storm improved to 61-7 (.897) at home.
- Katie Smith reached 6,000 points in the season's final game, becoming just the third WNBA player to the mark. Counting the

### 2011 TEAM PHOTO



Back row (L-R): Head Coach Brian Agler, Director of Basketball Operations Missy Bequette, Belinda Snell, Ewelina Kobryn, Allie Quigley, Assistant Coach Jenny Boucek, Athletic Trainer Tom Spencer, Equipment Manager Kayce Kirihara Front row (L-R): Tanisha Wright, Katie Smith, Swin Cash, Lauren Jackson, Ashley Robinson, Camille Little, Le'Coe Willingham, Sue Bird

#### 2011 Game By Game Results

Date June	Opponent	Team/Opp	Home	Road	Total	High Scoring	High Rebounds	High Assists	Opponent Scoring	Atten.
	PHOENIX	W 78-71	1-0	0-0	1-0	Little-18	Little-9	Bird-10	Taurasi-31	11,548
Jun 9	MINNESOTA	L 74-81	1-1	0-0	1-1	Bird-24	Cash-7	Cash-5	Brunson-22	6,291
							Jackson-7			
Jun 17	INDIANA	W 68- 54	2-1	0-0	2-1	Cash-14	Cash-8	Cash-5	Douglas-11	8,178
Jun 19	@Los Angeles	L 50-74	2-1	0-1	2-2	Bird-15	Little-8	Cash-4	Hoffman-12	9,119
	-							Wright-4		
Jun 21	@Tulsa	W 82-77	2-1	1-1	3-2	Bird-21	Cash-9	Bird-6	Jackson-Jones-20	4,612
Jun 24	MINNESOTA	W 65-55	3-1	1-1	4-2	Little-16	Cash-9	Bird-8	Augustus-17	7,914
July										
Jul 1	@Connecticut	L 70- 75	3-1	1-2	4-3	Cash-25	Cash-9	Smith-4	Charles-20	7,748
Jul 3	@Washington	W 73- 63	3-1	2-2	5-3	Cash-19	Cash-7	Bird-5	Dunlap-19	11,604
Jul 5	@Indiana	L 61- 78	3-1	2-3	5-4	Bird-21	Willingham-8		Davenport-15	6,525
_								Wright-5	_	
Jul 9	LOS ANGELES	W 99- 80	4-1	2-3	6-4	Cash-26	Willingham-7		Lavender-21	9,686
Jul 12	WASHINGTON	W 79-71	5-1	2-3	7-4	Bird-22	Cash-6	Wright-7	Coleman-16	13,384
							Smith-6			
						T.T. 1	Wright-6	D. 1 -		
Jul 14	@San Antonio	L 66- 69	5-1	2-4	7-5	Wright-18	Robinson-7	Bird-7	Adams-23	9,167
T 1 1 4		T (2 (0				117 1 1 . 10	Willingham-7			= = = = =
Jul 16	@Minnesota	L 62- 69	5-1	2-5	7-6	Wright-18	Cash-9	Smith-4	Augustus-19	7,733
Jul 19	@Chicago	L 69-78	5-1	2-6	7-7	Bird-26	Robinson-10	Bird-4	Fowles-24	6,026
								Smith-4		
1 1 0 1			6.1	2.6	0.7	147 1 4 17		Wright-4		6.022
Jul 21	SAN ANTONIO	W 73- 55	6-1	2-6	8-7	Wright-17	Cash-9	Bird-7	Young-Malcolm-12	6,922
T-1 2C	ODI:	W 83- 77	6.1	2.6	0.7	D:	Robinson-9 Cash-8	D: 1 7	Taurasi-26	( 100
Jul 26	@Phoenix	VV 83-77	6-1	3-6	9-7	Bird-18		Bird-7	laurasi-26	6,108
11 20	Minnasata	I (7 02	6.1	3-7	0.0	Cash-18	Willingham-8	Cash-4	Augustus 16	7.956
Jul 29	@Minnesota	L 67-92	6-1	5-7	9-8	Casil-10	Kobryn-9	Wright-4	Augustus-16 Wiggins-16	7,856
Jul 30	@Tulsa	W 89-72	6-1	4-7	10-8	Bird-29	Cash-9	Bird-7	Jackson-Jones-16	5,067
Jui 50	@ Tulsa	W 05-72	0-1	7-1	10-0	Diru-27	Cash-y	Dird-7	Jackson-Jones-10	3,007
Augus	st									
	SAN ANTONIO	W 78- 64	7-1	4-7	11-8	Bird-17	Cash-9	Wright-7	Dorrell-12	6,179
	CONNECTICUT	W 81-79	8-1	4-7	12-8	Bird-20	Cash-7	Cash-5	Montgomery-19	7,289
ing c	001112011001		01	1,	12 0	Dira 20	Guoir ,	Wright-5	inonigomery 19	,,20,
Aug 7	@Atlanta	L 53-70	8-1	4-8	12-9	Cash-16	Smith-6	Bird-3	McCoughtry-17	7,337
0	@New York	L 56-58	8-1	4-9	12-10	Bird-17	Cash-7	Bird-4	Pondexter-19	6,732
0	5						Willingham-7			
Aug 11	TULSA	W 77-63	9-1	4-9	13-10	Little-19	Little-7	Bird-3	Cambage-24	6,503
0								Little-3		
								Wright-3		
Aug 13	ATLANTA	L 63- 92	9-2	4-9	13-11	Smith-15	Robinson-6	Bird-3	Castro Marques-17	9,686
U									McCoughtry-17	
Aug 16	@Phoenix	L 79- 81	9-2	4-10	13-12	Bird-23	Cash-15	Bird-8	Taurasi-24	8,870
	NEW YORK	W63-62	10-2	4-10	14-12	Jackson-20	Cash-7	Bird-4	Pierson-15	7,139
č							Jackson-7	Smith-4		
Aug 23	SAN ANTONIO	W 63- 55	11-2	4-10	15-12	Wright-16	Cash-9	Bird-5	Young-Malcolm-14	6,559
	TULSA	W 74- 57	12-2	4-10	16-12	Jackson-14	Robinson-9	Bird-4	Jackson-Jones-12	6,887
									Swoopes-12	
Aug 28	LOS ANGELES	W65- 63	13-2	4-10	17-12	Jackson-14	Cash-7	Bird-4	Parker-19	9,686
						Wright-14	Bird-7			
Aug 30	@Los Angeles	L 62- 68	13-2	4-11	17-13	Bird-15	Cash-8	Bird-4	Parker-27	9,023
							Wright-8	Wright-4		
<u>Septe</u>	mber									
Sep 2	@Tulsa	W 78-72	13-2	5-11	18-13	Bird-21	Willingham-7	Bird-5 Wright-5	Lacy-18	6,117
Sep 3	@San Antonio	W 70- 60	13-2	6-11	19-13	Bird-15	Cash-12	Bird-6	Young-Malcolm-22	9,575
-	PHOENIX	W 85-70		6-11	20-13	Smith-26	Cash-14	Bird-6	Taurasi-36	9,686
	CHICAGO	W 81-70		6-11	21-13	Little-17	Cash-5	Bird-5	Fowles-30	13,659
1										
						Smith-17	Little-5	Little-5		

### CONTINUED TEAM HISTORY

#### 2012 Seattle Storm

2012 368		51011																					
Regular Se	ason	Statis	stics (1	6-18	)																		
PLAYER	G	GS	MIN	FG	FGA	PCT	FG3	FG3A	3PCT	FT	FTA	PCT	OR	DR	REB	AST	PF	DQ.	STL	то	BLK	PTS	
AVG																							
Bird	29	29	898	133	290	0.459	53	138	0.384	36	46	0.783	6	77	83	155	32	0	26	65	3	355	
12.2																							
Little	34	34	947	130	274	0.474	11	33	0.333	113	153	0.739	52	123	175	63	93	0	24	93	17	384	
11.3																							
Jackson	9	9	167	34	80	0.425	6	29	0.207	18	25	0.72	7	43	50	2	20	0	4	12	7	92	
10.2																							
Wauters	25	17	574	95	183	0.519	9	20	0.45	42	57	0.737	33	113	146	36	48	0	14	57	18	241	9.6
Thompson	29	5	551	91	206	0.442	41	96	0.427	35	42	0.833	24	76	100	14	66	0	14	37	22	258	8.9
Stricklen	34	3	784	100	253	0.395	37	117	0.316	36	52	0.692	28	119	147	40	70	0	24	35	8	273	8
Wright	32	32	953	88	236	0.373	10	52	0.192	67	78	0.859	23	74	97	140	88	0	38	85	4	253	7.9
Smith	34	31	919	77	187	0.412	44	110	0.4	31	37	0.838	8	85	93	73	82	1	20	51	4	229	6.7
Kobryn	33	6	438	56	136	0.412	10	27	0.37	36	50	0.72	16	62	78	15	46	1	16	41	14	158	4.8
Abrosimova	19	4	329	34	98	0.347	8	36	0.222	11	24	0.458	11	45	56	31	26	0	20	40	3	87	4.6
Clark	23	0	238	29	53	0.547	9	20	0.45	12	17	0.706	13	34	47	7	27	0	5	19	1	79	3.4
Dunlap	5	0	28	3	10	0.3	0	1	0	7	10	0.7	7	4	11	1	4	0	0	3	0	13	2.6
STORM	34	-	6825	870	2006	0.434	238	679	0.351	444	591	0.751	228	855	1083	577	602	2	205	578	101	2422	
71.2																							
OPPONENT	S	34	-	6825	5877	2244	0.391	212	620	0.342	470	615	0.764	360	785	1145	511	592	2	307	462	123	
2436	71.6																						
Channe Care	NI	ataa																					

Storm Season Notes

### **2012 TEAM PHOTO**



Back row (L-R): Alysha Clark, Svetlana Abrosimova, Camille Little, Shekinna Stricklen, Tanisha Wright, Sue Bird, Ann Wauters, Katie Smith, Tina Thompson, Ewelina Kobryn, Lauren Jackson

#### 2012 Game By Game Results

Date May	Opponent	Team/Opp	Home	Road	Total	High Scoring	High Rebounds	High Assis	ts Opponent Scoring	Atten.
	B LOS ANGELES	L 66-72	0-1	0-0	0-1	Wauters-17	Thompson-8	Bird-6	Toliver-25	9,686
May 22	2 @Los Angeles	L 61-74	0-1	0-1	0-2	Wauters-15	Wauters-8	Bird-5	Parker-21	10,717
May 27	7 @Minnesota	L 71-84	0-1	0-2	0-3	Wauters-13	Wauters-9	Bird-9	Moore-19	7,832
June										
Jun 1	TULSA	W 76-58	1-1	0-2	1-3	Bird-27	Little-9	Wright-4	Lacy-12	7,489
Jun 3	@Los Angeles	L 65-67	1-1	0-3	1-4	Smith-19	Wauters-7	Bird-6	Toliver-23	12,639
Jun 6	@Minnesota	L 55-79	1-1	0-4	1-5	Wright-14	Dunlap-5 Wauters-5	Bird-3 Wright-3	McWilliams-Frank-18	8,263
Jun 9	@San Antonio	L 67-80	1-1	0-5	1-6	Stricklen-14	Little-8 Stricklen-8 Wauters-8	Wright-6	Adams-13	8,187
Jun 13	@Chicago	L 58-74	1-1	0-6	1-7	Thompson-13	Wauters-8	Bird-10	Prince-17	4,681
Jun 15	@Tulsa	W 86-73	1-1	1-6	2-7	Bird-21	Bird-7	Wright-7	Lacy-16	5,100
Jun 17	MINNESOTA	W 65-62	2-1	1-6	3-7	Bird-21	Smith-5 Thompson-5	Wright-8	Moore-14	8,349
Jun 22	SAN ANTONIO	W 82- 76	3-1	1-6	4-7	Wright-20	Thompson-9	Wright-7	Perkins-20	6,849
Jun 24	WASHINGTON	W 72-55	4-1	1-6	5-7	Bird-14 Wauters-14	Wauters-7	Bird-5 Wright-5	Langhorne-21	6,979
	@Washington	W 79- 71	4-1	2-6	6-7	Bird-25	Wauters-7	Bird-3 Little-3	Langhorne-20	6,645
Jun 30	@New York	L 59- 77	4-1	2-7	6-8	Wauters-10 Thompson-10	Little-7	Bird-4	Carson-22	6,724
July										
Jul 1	@Connecticut	W 89-83(OT)	4-1	3-7	7-8	Little-27	Little-9	Bird-8	Lawson-22	9,201
Jul 7	@Los Angeles	L 59-83	4-1	3-8	7-9	Little-12	Thompson-7	Wright-8	Toliver-23	12,229
Jul 8	PHOENIX	W 83-68	5-1	3-8	8-9	Bird-31	Little-9	Wright-5	Bonner-12	8,639
Jul 11	ATLANTA	L 59-70	5-2	3-8	8-10	Stricklen-16	Stricklen-9	Bird-8	Lyttle-21	9,686
Jul 13	@Phoenix	W 83-64	5-2	4-8	9-10	Smith-19	Stricklen-11	Bird-9	Bonner-18	7,647
<u>Augus</u>										
0	PHOENIX	W 72-58	6-2	4-8	10-10	Little-17	Little-6	Wright-8	Prahalis-15	6,987
0	LOS ANGELES	L 71-82	6-3	4-8	10-11	Wright-21	Clark-6	Wright-4	Toliver-22	9,127
e	MINNESOTA	L 73-86	6-4	4-8	10-12	Little-20	Little-5 Stricklen-5	Bird-4	Augustus-22	6,169
0	INDIANA	L 66-68	6-5	4-8	10-13	Little-15	Little-8	Wright-5	Catchings-18	5,819
0	NEW YORK	W 84- 66	7-5	4-8	11-13	Bird-18	Little-8	Bird-10	Pondexter-23	6,459
Aug 30	PHOENIX	L 68-75	7-6	4-8	11-14	Little-11	Wright-8	Bird-8	Bonner-24	6,379
<u>Septer</u>	mber									
Sep 6	TULSA	W 101-74	8-6	4-8	12-14	Jackson-23	Stricklen-8	Wright-8	Latta-18	5,948
	@Tulsa	W 89-66	8-6	5-8	13-14	Little-28	Little-9	Wright-7	Latta-14	7,415
	@Atlanta	L 61-77	8-6	5-9	13-15	Jackson-14	Jackson-9	Bird-6	McCoughtry-23	
-	@Indiana	L 48-72	8-6	5-10	13-16	Abrosimova-1	,	Smith-3	Douglas-16	6,337
-	@San Antonio	L 66-90	8-6	5-11	13-17	Wauters-12 Thompson-12		Tied with-4		7,109
1	CONNECTICUT	L 58- 60	8-7	5-11	13-18	Stricklen-12	Smith-8	Wright-8	Lawson-13	7,748
-	CHICAGO	W 75-60	9-7	5-11	14-18	Wauters-16	Stricklen-8 Wauters-8	Bird-8	Prince-21	6,459
1	SAN ANTONIO	W 84-75	10-7	5-11	15-18	Smith-16	Wauters-13	Smith-6	Adams-16	8,494
Sep 23	@Phoenix	W 71-57	10-7	6-11	16-18	Little-14	Little-8	Smith-5	Bonner-13	7,576

### CONTINUED TEAM HISTORY

Batkovic-Brow	'n	20	0	147	21	43	.488
11	.273	2	8	.250	9	20	29
29	0	5	24	6	47	2.4	
Walker	13	0	90	7	28	.250	1
.167	8	10	.800	6	17	23	4
20	0	2	7	2	23	1.8	
Robinson	26	2	167	5	25	.200	0
.000	2	4	.500	5	19	24	2
31	0	2	10	13	12	0.5	
Franklin	2	0	20	0	4	.000	0
.000	0	0		0	2	2	1
0	1	1	0	0	0.0		
STORM	34	-	7025	909	2116	.430	171
486	.352	555	707	.785	316	788	1104
536	710	10	276	555	150	2544	74.8
OPPTS	34	-	7025	882	2150	.410	202
585	.345	510	671	.760	332	746	1078
517	672	7	275	555	131	2476	72.8

#### Storm Season Notes

• For the second straight year, the Storm led the WNBA in scoring defense, allowing 72.8 points per game.

• The Seattle Storm completed the 2009 WNBA regular season with a record of 20-14. It was our fourth 20-win season,

our second 20-win season in a row and the second with Coach Brian Agler.

• Lauren Jackson, Sue Bird and Swin Cash all were voted by fans as starters for the 2009 WNBA All-Star game.

• Lauren Jackson reached her 5,000-career-point milestone Saturday, Aug. 15 in Atlanta, becoming the fastest in league history to reach the 5,000-points plateau.

• She also reached her 2,000-career-rebound milestone on Saturday, Aug. 1 at home vs. San Antonio.

• Swin Cash also reached her 3,000-career-point milestone Saturday, Aug. 15 in Atlanta. Cash was also named the All-Star game MVP.

• Sue Bird reached the 3,000-career point milestone at Sacramento on Friday, July 17, 2009. She passed Shannon Johnson on the

career assists list this season, moving into the 2nd spot on the WNBA career list with 1,425.

• Sue Bird won the 2009 WNBA Peak Performer Award for assists – she led the WNBA in assists, averaging 5.8 assists per game in 2009.

• Lauren Jackson and Tanisha Wright were named to the 2009 WNBA All-Defensive First Team.

STORM ALL-TIME JERSEY NUMBERS Jersey numbers listed are through the 2013 season

#### Storm All-Time Roster

0

Shyra Ely

#### 1

Crystal langhorne

#### 2

Swin Cash Temeka Johnson

#### 3

Michelle Marciniak Wendy Palmer Charise Sampson Ify Ibekwe

#### 4

Simone Edwards Katie Gearlds Abby Bishop Jenna O'Hea

#### 5

З

л

6

1

2

2

Tiffani Johnson Danielle McCulley Robin Threatt

#### 6

Sandy Brondello Doneeka Lewis Natalia Vodopyanova

#### 7

Edwige Lawson-Wade Kamila Vodichkova Francesca Zara Jana Vesela Tina Thompson

#### 8

Iziane Castro Marques Kimberly Beck Angel Robinson

**9** Suzy Batkovic-Brown Kelly Santos

**10** Sue Bird

#### 11

Jamie Redd Barbara Turner Ewelina Kobryn Jasmine Lister

#### 12

Edna Campbell Jasmine Hassell Tonya Massaline Belinda Snell Ann Wauters

#### 13

Mactabene Amachree Alessanda Santos De Oliveira Michelle Plouffe

#### 14

Astou Ndiaye-Diatta Kate Paye Shannon Johnson Katie Smith Cierra Bravard

#### 15

Lauren Jackson

#### 17

Jung Sun-Min

#### 20 Michelle

Michelle Greco Camille Little

#### 21

Semeka Randall Charmin Smith Tianna Hawkins

#### 22

Betty Lennox Jamie Redd Sheryl Swoopes Allie Quigley

#### 23

Angela Aycock Katy Steding Rita Williams

**24** Amanda Lassiter

**25** Svetlana Abrosimova

### 30

Andrea Garner Kate Starbird Tanisha Wright

#### **31** Cisti Greenwalt Joslyn Tinkle

**32** Adia Barnes

Shaunzinski Gortman Stacey Lovelace Kristen O'Neill Krystal Thomas Alysha Clark

#### **33** Janell Burse Felicia Ragland Yolanda Griffith

**34** Sonja Henning Le'coe Willingham

#### **40** Katrina Hibbert

Alison Lacey Shekinna Stricklen

41

# WNBA OPPONENTS

6



mobile



### WNBA OPPONENTS



#### ATLANTA DREAM 101 Marietta Street NW, Suite 200

Atlanta, GA 30303

PHONE: (877) 977-7729 FAX: 678-510-7489

#### www.AtlantaDream.net

2014 vs. DREAM (All times Pacific) Friday, May 30 Seattle at Atlanta 4:30 pm

> Thursday, August 7 Atlanta at Seattle 7:00 pm

Ownership CEO, General Manager Director, Broadcasting& New Me Alleyne	. Angela Taylor
Manager, Media Relations	Brad Gust
Head Coach Assistant Coach	
son Athletic Trainer/Manager of Basketball Operations	.Kim Moseley

\* Dream Too LLC: Mary Brock & Kelly Loeffler

#### GENERAL INFORMATION

Conference: Eastern Arena: Philips Arena (10,160) TV: FOX Sports South and SportSouth Team mascot: Star Primary Colors: Dream blue and red Website: www.AtlantaDream.net Facebook: www.facebook.com/atlantadream Twitter: www.twitter.com/AtlantaDream

#### BACKGROUND

 Founded
 2008

 2013 Record
 17-17

 2013 Postseason
 4-4

 (Lost to Minnesota in WNBA Finals)
 All-Time Record

 All-Time Postseason Record
 97-107

2013 SEASO	N SEF	RIES (1	1-1) SEAT	TLE ST	ORM VS. AT	<b>LANTA</b>	DREAM												
PLAYER	G-GS	MIN	FG-FGA	PCT	3FG-FGA	PCT	FT-FTA	PCT	OFF	DEF	TOT	AST	PF-DQ	STL	то	BLK	PTS	AVG	HI
Wright ,T	2-2	61	10-22	0.455	2-4	0.5	8-11	0.727	1	6	7	6	3-0	3	6	0	30	15.0	21
Little, C	2-2	66	12-18	0.667	3-4	0.75	1-2	0.5	2	11	13	3	4-0	1	4	0	28	14.0	19
Stricklen, S	2-1	50	6-19	0.316	0-5	0	7-10	0.7	1	4	5	0	4-0	4	2	1	19	9.5	10
Johnson, T	2-2	52	6-16	0.375	2-2	1	4-5	0.8	1	4	5	7	1-0	1	10	0	18	9.0	11
Thompson, T	2-2	61	6-18	0.333	1-6	0.167	4-4	1	0	12	12	3	4-0	0	2	4	17	8.5	11
Clark, A	2-0	41	5-7	0.714	2-2	1	0-0	0	3	4	7	0	4-0	3	2	0	12	6.0	8
Quinn, N	2-1	34	2-10	0.2	0-3	0	0-0	0	1	8	9	2	0-0	1	4	0	4	2.0	2
Robinson, A	1-0	5	1-1	1	0-0	0	0-0	0	0	0	0	0	1-0	0	0	0	2	2.0	2
Sanford, N	2-0	19	1-3	0.333	0-0	0	0-0	0	3	5	8	0	4-0	0	3	2	2	1.0	2
Hawkins, T	1-0	6	0-2	0	0-1	0	0-0	0	1	1	2	0	2-0	1	0	0	0	0.0	0
Bravard, C	1-0	1	0-0	0	0-0	0	0-0	0	0	0	0	0	1-0	0	0	0	0	0.0	0
Bird, S	0-0	0	0-0	0	0-0	0	0-0	0	0	0	0	0	0-0	0	0	0	0	0.0	0
STORM	2	400	49-116	0.422	10-27	0.370	24-32	0.750	13	55	86	21	28-0	14	34	7	132	66.0	73
DREAM	2	400	55-136	0.404	6-26	0.231	17-24	0.708	17	49	77	25	31-0	22	24	12	133	66.5	68
2013 SEASO	N SEF	RIES (1	1-1) ATLAI		EAM VS. S	EATTLE	STORM												
PLAYER	G-GS	MIN	FG-FGA	PCT	3FG-FGA	PCT	FT-FTA	PCT	OFF	DEF	тот	AST	PF-DQ	STL	то	BLK	PTS	AVG	HI
McCoughtry, A	1-1	32	11-20	0.55	0-0	0	1-2	0.5	2	7	9	7	2-0	5	6	1	23	23.0	23
Bentley, A	2-1	43	11-20	0.55	4-5	0.8	1-2	0.5	0	4	4	7	5-0	4	3	0	27	13.5	16
de Souza, E	2-2	62	10-20	0.5	0-0	0	3-4	0.75	7	15	22	2	6-0	2	3	4	23	11.5	16
Thomas, J	2-2	64	9-22	0.409	0-7	0	2-2	1	2	4	6	3	4-0	1	5	2	20	10.0	13
Herrington, A	1	2-2	62	6-16	0.375	0-0	0	4-6	0.667	0	6	6	4	3-0	6	3	1	16	8.0
9																			
Clements, C	2-0	27	4-13	0.308	2-6	0.333	3-4	0.75	0	1	1	0	4-0	0	0	0	13	6.5	12
Hayes, T	1-0	20	1-8	0.125	0-3	0	2-2	1	0	4	4	1	1-0	1	0	1	4	4.0	4
Willingham, I	-	2-2	64	2-11	0.182	0-5	0	1-2	0.5	4	7	11	1	4-0	2	3	2	5	2.5
5																			

INFO

GENER

HISTOR

TEAM

201

N

REVIEW

1.0

0.0

0.0

0.0

66.0

132

2

0

0

0

73

2

0 0

0 0

0 0

13

3 0

0 0

0 0

0 0

86

21

55

2-0

0-0

0-0

0-0

28-0

1

0 0 0 0

0 0 0 0

0 0 0 0

14 34 7

1 2

Henry, A

Riley, R

Lyttle, S

STORM

Armstrong, A 1-0

2-0

0-0 0

0-0 0

2

17

4

400

1-6

0-0

0-0

0-0

49-116

0.167 0-0

0-0

0-0

0-0

0.422 10-27

0

0

0

0

0

0

0

0-0

0-0

0-0

0-0

0.370 24-32

0

0

0

0

0.750

#### continued ATLANTA DREAM

#### 2013 VS. DREAM (1-1)

<b>DATE</b> 6/14/13	<b>SITE</b> Atlanta			STORM HIGH SCORER Thompson 11	STORM HIGH REBOUNDER Thompson 7	DREAM HIGH SCORER McCoughtry 23	DREAM HIGH REBOUNDER McCoughtry 9
7/14/13	Seattle	W	73-65	Johnson 11 Wright 21	Little 10	Bentley 16 de Souza 16	de Souza 14

#### Current Streaks vs. Dream

SITE	LAST WIN	SCORE	LAST LOSS	SCORE	STREAK
In Seattle	07/14/13	73-65	07/11/12	70-59	Win 1
In Atlanta	08/10/10	80-70	06/14/13	68-59	Lost 3
Overall	07/14/13	73-65	06/14/13	68-59	Win 1

#### Storm vs. Dream History

All-time		4-2	2-4	6-6
2013	1-0	0-1	1-1	
2012		0-1	0-1	0-2
2011	0-1	0-1	0-2	
2010	1-0	1-0	2-0	
2009	1-0	0-1	1-1	
2008	1-0	1-0	2-0	
YEAR	HOME	ROAD	TOTAL	

SEATTLE	:15	09/18/2012	AT SEATTLE 75-60
Atlanta:	29	8/13/11	AT Seattle 92-63



#### CHICAGO SKY 5500 West Howard St. Skokie, IL 60077

PHONE: 312-828-9550 FAX: 312-828-9979 Ticket Information: 866-SKY-WNBA www.chicagosky.net

> 2014 vs. SKY (All times Pacific) Tuesday, June 10 Seattle at Chicago 5:00 pm

> > Saturday, July 5 Chicago at Seattle 7:00 pm

Principal Owner	.Michael Alter
Chairman/Minority Owner	.Margaret Stender
President/CEO	.Adam Fox
Chief Financial Officer	.Rommel Famatid
Vice President of Operations	.Michelle Henstock
Director of Community Relations	
and President of Sky Cares	.Erika Swilley
Manager of Media Relations	.Lauren Niemiera
General Manager/Head Coach	.Pokey Chatman
Assistant Coach	. Wayne "Tree" Rollins
Assistant Coach	. Christie Sides
Director of Basketball Operations	s/
Head Strength and Conditioning	CoachAnn
Crosby	

#### GENERAL INFORMATION

Conference: Eastern Arena: Allstate Arena 7,000 (expanded to 18,500) TV: CN 100 Team mascot: Sky Guy Colors: Light blue, yellow and white

#### BACKGROUND

Founded	2006
2013 Record	24-10
2013 Postseason	0-2
All-Time Record	113-159
All-Time Postseason Record	0-2

#### 2013 SEASON SERIES (1-1) SEATTLE STORM VS. CHICAGO SKY

				/															
PLAYER	G-GS	MIN	FG-FGA	PCT	3FG-FGA	PCT	FT-FTA	PCT	OFF	DEF	TOT	AST	PF-DQ	STL	то	BLK	PTS	AVG	HI
Stricklen, S	2-1	50	12-22	0.545	6-12	0.5	0-0	0	4	3	7	0	1-0	2	3	2	31	5.0	16
Wright, T	2-2	62	11-26	0.423	1-2	0.5	4-5	0.8	3	7	10	9	4-0	3	9	1	27	13.5	20
Johnson, T	2-2	57	8-16	0.5	0-1	0	8-8	1	0	4	4	11	4-0	3	4	1	24	12.0	16
Little, C	2-2	60	8-16	0.5	1-3	0.333	6-7	0.857	4	5	9	3	7-0	2	3	0	23	11.5	16
Thompson, T	2-2	59	6-22	0.273	3-10	0.3	2-2	1	3	12	15	3	4-0	1	2	2	17	8.5	10
Clark, A	2-0	28	3-5	0.6	2-3	0.667	0-0	0	0	3	3	0	1-0	1	2	1	8	4.0	6
Robinson, A	1-0	13	1-2	0.5	0-0	0	0-0	0	0	0	0	1	4-0	0	3	1	2	2.0	2
Quinn, N	2-1	41	1-9	0.111	0-3	0	0-0	0	2	5	7	2	3-0	3	1	1	2	1.0	2
Hawkins, T	2-0	18	1-1	1	0-0	0	0-0	0	0	2	2	0	2-0	0	0	1	2	1.0	2
Sanford, N	1-0	8	0-2	0	0-0	0	0-0	0	1	0	1	0	1-0	0	0	0	0	0.0	0
Bravard, C	0-0	0	0-0	0	0-0	0	0-0	0	0	0	0	0	0-0	0	0	0	0	0.0	0
Bird, S	0-0	0	0-0	0	0-0	0	0-0	0	0	0	0	0	0-0	0	0	0	0	0.0	0
STORM	2	400	51-121	0.421	13-34	0.382	20-22	0.909	17	41	70	29	31-0	15	31	10	135	67.5	69
SKY	2	400	52-131	0.397	7-31	0.226	28-35	0.8	22	46	88	25	27-0	20	24	9	139	69.5	70

2013 SE/	2013 SEASON SERIES (1-1) CHICAGO SKY VS. SEATTLE STORM																		
PLAYER	G-GS	MIN	FG-FGA	PCT	3FG-FGA	PCT	FT-FTA	PCT	OFF	DEF	TOT	AST	PF-DQ	STL	то	BLK	PTS	AVG	HI
Fowles, S	1-1	37	7-11	0.636	0-0	0	2-4	0.5	3	7	10	1	2-0	2	3	1	16	16.0	16
Prince, E	2-2	62	9-22	0.409	3-8	0.375	7-8	0.875	2	4	6	3	1-0	3	4	2	28	14.0	16
Cash, S	2-2	62	10-20	0.5	0-3	0	5-7	0.714	7	12	19	2	5-0	3	7	1	25	12.5	18
Delle Donne,	E 1-1	33	3-13	0.231	0-3	0	6-6	1	3	9	12	1	2-0	1	3	1	12	12.0	12
Quigley, A	2-0	33	8-17	0.471	4-7	0.571	0-0	0	1	1	2	2	1-0	4	0	1	20	10.0	14
Vandersloot,	C 2-2	59	8-18	0.444	0-5	0	2-2	1	0	6	6	11	4-0	4	2	0	18	9.0	10
Swords, C	1-1	22	2-5	0.4	0-0	0	3-4	0.75	1	3	4	2	2-0	0	1	3	7	7.0	7
Campbell, N	1 2-0	20	2-3	0.667	0-0	0	1-2	0.5	0	1	1	0	2-0	0	0	0	5	2.5	3
Murphy, S	2-0	30	1-12	0.083	0-5	0	2-2	1	3	2	5	1	3-0	2	1	0	4	2.0	4
Young, T	2-1	28	2-9	0.222	0-0	0	0-0	0	2	1	3	1	2-0	0	0	0	4	2.0	2
Zoll-Norman,	S	1-0	5	0-1	0	0-0	0	0-0	0	0	0	0	1	2-0	1	1	0	0	0.0
0																			
Warley, A	1-0	2	0-0	0	0-0	0	0-0	0	0	0	0	0	1-0	0	0	0	0	0.0	0
SKY	2	400	52-131	0.397	7-31	0.226	28-35	0.8	22	46	88	25	27-0	20	24	9	139	69.5	70
STORM	2	400	51-121	0.421	13-34	0.382	20-22	0.909	17	41	70	29	31-0	15	31	10	135	67.5	69

#### continued CHICAGO SKY

#### 2013 VS. SKY (1-1)

DATE SITE 7/2/13 Chicago	W/L	<b>SCORE</b> 69-60	Little 16	STORM HIGH REBOUNDER Thompson 11	SKY HIGH SCORER Prince 12	SKY HIGH REBOUND Cash 14	)ER				
8/15/13 Seattle	L	79-66	Johnson 16	Wright 20	Delle Donne 12 Wright 5	Cash 18 Fowle	s 10				
CURRENT STREAKS VS. SKY											

SITE	LAST WIN SCORE	LAST LOSS	SCORE	STREAK
In Seattle	09/18/12	75-60	08/15/13	79-66 Lost 1
In Chicago	7/2/13 69-60	06/13/12	74-58	Won 1
Total	7/2/13 69-60	08/15/13	79-66	Lost 1

#### STORM VS. SKY ALL-TIME

2006         1-0         1-0         2-0           2007         1-0         1-0         2-0           2008         1-0         1-0         2-0           2009         0-1         0-1         0-2           2010         1-0         0-1         1-1           2011         1-0         0-1         1-1           2012         1-0         0-1         1-1           2013         0-1         1-0         1-1           All-time <b>6-2 4-4 10-6</b>	YEAR	HOME	ROAD	TOTAL
20081-01-02-020090-10-10-220101-00-11-120111-00-11-120121-00-11-120130-11-01-1	2006	1-0	1-0	2-0
2009         0-1         0-1         0-2           2010         1-0         0-1         1-1           2011         1-0         0-1         1-1           2012         1-0         0-1         1-1           2013         0-1         1-0         1-1	2007	1-0	1-0	2-0
2010         1-0         0-1         1-1           2011         1-0         0-1         1-1           2012         1-0         0-1         1-1           2013         0-1         1-0         1-1	2008	1-0	1-0	2-0
2011         1-0         0-1         1-1           2012         1-0         0-1         1-1           2013         0-1         1-0         1-1	2009	0-1	0-1	0-2
2012         1-0         0-1         1-1           2013         0-1         1-0         1-1	2010	1-0	0-1	1-1
2013 0-1 1-0 1-1	2011	1-0	0-1	1-1
	2012	1-0	0-1	1-1
All-time 6-2 4-4 10-6	2013	0-1	1-0	1-1
	All-time	6-2	4-4	10-6

Seattle:	points: 20	7/30/10	at Seattle 80-60
Chicago:	points: 16	6/13/12	at Chicago 58-74





CONNECTICUT SUN

1 Mohegan Sun Blvd. Uncasville, CT 06382

PHONE: 860-862-4000 FAX: 860-862-4010

www.connecticutsun.com

#### TRAINING FACILITY Charles B. Luce Fieldhouse 270 Mohegan Ave. New London, CT 06320 Tel: 860-447-1911

2014 vs. SUN (All times Pacific) Friday, May 23 Connecticut at Seattle 4:00 pm

> Tuesday, July 15 Seattle at Connecticut 12:00 pm

Owner	The Mohegan Tribe
Chief Executive Officer/Governor	Mitchell Etess
Chief Operating Officer/Alternate Gove	rnorJeffrey Hartmann
VP, CRM	Dave Martinelli
Vice President and General Manager	Christopher Sienko
Media Relations Manager	Bill Tavares
Publicist	Jen Hildebrand
Head Coach	Anne Donovan
Assistant Coach	Jennifer Gillom
Assistant Coach	Catherine Proto
Head Athletic Trainer	Jeremy Norman
Strength and Conditioning Coach	Lisa White

#### GENERAL INFORMATION

Mohegan Sun Arena (9,518) Radio: Webcast TV: TBD www.connecticutsun.com

#### BACKGROUND

Founded	. 1999; Relocated from Orlando in 2003
2013 Record	. 10-24
2013 Postseason	. N/A
All-Time Record	. 276-226
All-Time Postseason Record	. 21-20

#### 2013 SEASON SERIES (2-0) SEATTLE STORM VS. CONNECTICUT SUN

2013 SLASON SERIES (2-0) SLATTLE STORM VS. CONNECTION SON																			
PLAYER	G-GS	MIN	FG-FGA	PCT	3FG-FGA	PCT	FT-FTA	PCT	OFF	DEF	TOT	AST	PF-DQ	STL	то	BLK	PTS	AVG	HI
Thompson, T	2-2	58	12-24	0.5	5-10	0.5	6-7	0.857	3	10	13	1	4-0	0	5	1	35	17.5	18
Little, C	2-2	58	10-15	0.667	0-2	0	13-16	0.813	4	6	10	6	8-0	3	9	0	33	16.5	18
Stricklen, S	2-1	46	10-17	0.588	5-9	0.556	2-4	0.5	0	4	4/	0	4-0	1	2	1	27	13.5	16
Wright, T	2-2	53	10-16	0.625	1-2	0.5	1-3	0.333	2	8	10	6	5-0	1	2	2	22	11.0	13
Johnson, T	2-2	62	7-22	0.318	0-1	0	6-6	1	1	5	6	15	0-0	2	4	0	20	10.0	12
Clark, A	2-0	32	4-6	0.667	1-2	0.5	0-0	0	2	1	3	0	1-0	1	1	0	9	4.5	7
Hawkins, T	2-0	16	1-2	0.5	0-0	0	3-4	0.75	2	2	4	0	2-0	2	0	0	5	2.5	5
Sanford, N	1-0	13	0-3	0	0-0	0	2-4	0.5	1	0	1	0	2-0	0	1	0	2	2.0	2
Quinn, N	2-1	45	1-4	0.25	0-0	0	1-2	0.5	0	13	13	1	1-0	2	5	0	3	1.5	3
Robinson, A	1-0	11	0-2	0	0-0	0	0-0	0	1	1	2	0	1-0	0	2	0	0	0.0	0
Tinkle, J	1-0	0:51	0-0	0	0-0	0	0-0	0	0	0	0	0	1-0	0	0	0	0	0.0	0
STORM	2-10	400	55-111	0.495	12-26	0.462	34-46	0.739	16	50	81	29	30-0	12	32	4	156	78.0	
SUN	2-10	400	48-122	0.393	3-20	0.15	32-38	0.842	14	38	67	20	38-0	18	24	5	131	65.5	

#### 2013 SEASON SERIES (2-0) CONNECTICUT SUN VS. SEATTLE STORM

PLAYER	G-GS	MIN	FG-FGA	PCT	3FG-FGA	PCT	FT-FTA	PCT	OFF	DEF	TOT	AST	PF-DQ	STL	TO	BLK	PTS	AVG	HI
Hightower, A	1-1	34	8-11	0.727	0-1	0	1-1	1	0	5	5	2	5-0	1	1	0	17	17.0	17
Charles, T	2-2	65	13-34	0.382	0-0	0	7-7	1	4	6	10	2	4-0	3	3	2	33	16.5	18
Montgomery, R	1-1	26	5-9	0.556	1-5	0.2	4-4	1	0	2	2	2	2-0	2	2	0	15	15.0	15
White, T	1-1	27	6-17	0.353	0-1	0	0-0	0	1	2	3	2	4-0	2	1	0	12	12.0	12
Lawson, K	1-1	32	3-8	0.375	2-5	0.4	3-4	0.75	0	2	2	2	1-0	1	1	0	11	11.0	11
Griffin, K	2-2	38	5-10	0.5	0-3	0	4-6	0.667	3	5	8	1	8-0	3	2	0	14	7.0	9
Carter, S	1-0	20	2-4	0.5	0-0	0	1-2	0.5	0	2	2	1	5-0	0	1	0	5	5.0	5
Bass, M	2-0	41	3-7	0.429	0-0	0	3-4	0.75	4	5	9	4	4-0	1	5	2	9	4.5	6
Greene, K	2-2	62	2-8	0.25	0-1	0	3-4	0.75	0	6	6	1	3-0	2	2	0	7	3.5	6
Castro Marques	, I	2-0	24	1-10	0.1	0-3	0	4-4	1	0	1	1	2	0-0	2	1	0	6	3.0 4
Pedersen, K	1-0	6	0-2	0	0-0	0	2-2	1	1	0	1	0	2-0	0	2	1	2	2.0	2
Faris, K	1-0	12	0-1	0	0-1	0	0-0	0	0	1	1	0	0-0	0	1	0	0	0.0	0
Walker, A	1-0	7	0-1	0	0-0	0	0-0	0	1	1	2	1	0-0	1	0	0	0	0.0	0
SUN	2-10	400	48-122	0.393	3-20	0.15	32-38	0.842	14	38	67	20	38-0	18	24	5	131	65.5	
STORM	2-10	400	55-111	0.495	12-26	0.462	34-46	0.739	16	50	81	29	30-0	12	32	4	156	78.0	

#### continued CONNECTICUT SUN

#### 2013 VS. SUN (2-0):

DATE	SITE	W/L	SCORE	STORM HIGH SCORER	STORM HIGH REBOUNDER	SUN HIGH SCORER	SUN HIGH REBOUNDER
6/16/13	Connecticut	W	78-66	Thompson 17	Little 9	Hightower 17	Charles 6
							Griffin 6
8/29/13	Seattle	W	78-65	Thompson 18 Little 18	Thompson 9	Charles 18	Bass 6

#### CURRENT STREAKS

SITE	LAST WIN	SCORE	LAST	LOSS	SCORE	STREAK
IN SEATTLE		8/29/13	78-65	09/16/12	60-58	WIN 1
IN CONNECTICUT	6/16/13	78-66	07/01/11		75-70	WIN 1
OVERALL	8/29/13	78-65	09/16/12	60-58	WIN 2	

#### HISTORY

#### (AFTER RELOCATION FROM ORLANDO)

YEAR	HOME	ROAD	TOTAL
2003	0-0	1-0	1-0
2004	1-0	0-1	1-1
2005	1-0	0-1	1-1
2006	0-1	0-1	0-2
2007	0-1	0-1	0-2
2008	0-1	0-1	0-2
2009	1-0	0-1	1-1
2010	1-0	0-1	1-1
2011	1-0	0-1	1-1
2012	0-1	1-0	1-1
2013	1-0	1-0	2-0
All-time	6-4	3-8	9-12

Seattle:	13	8/29/13	at Seattle	78-65
Connecticut:	18	7/20/07	at Connecticut	58-76



INDIANA FEVER 125 S. Pennsylvania Street Indianapolis, Ind. 46204

PHONE: (317) 917-2500 FAX: (317) 917-2599 Ticket Information: (317) 917-2500 www.FeverBasketball.com

> 2014 vs. FEVER (All times Pacific) Wendsday, June 11 Seattle at Indiana 4:00 pm

Thursday, July 31 Seattle vs Indiana 7:00 pm

Owner, Chairman and Chief Executive Officer, PS&E......Herbert Simon President, PS&E.....Jim Morris President, Pacers Basketball.... Larry Bird Chief Operating Officer, PS&E Rick Fuson General Manager/ Basketball Operations ...... David Morway Chief Operating Officer & General Manager, Fever Basketball ...... Kelly Krauskopf Senior VP/ Chief Financial Officer.....Kevin Bower Senior VP/Marketing ..... Larry Mago Head Coach ..... Lin Dunn Assistant Coaches ...... Mickie DeMoss, Stephanie White Athletic Trainer......Todd Champlin Strength Coach ..... Emily Novitsky Equipment Manager .....Scott Agness Video Coordinator..... Hansen Wong NBA/WNBA Operations Coordinator ..... Ashley Floyd Team Physician ...... David Harsha, M.D. Team Orthopedists ...... Stephen Kollias, M.D., Scott A. Lintner, M.D. Director of Media Relations ..... Kevin Messenger Public Information Assistant ..... Tim Edwards

#### GENERAL INFORMATION

Arena: Bankers Life FieldhouseArena (18,165) Radio: 1070 The Fan TV: FOX Sports Indiana Colors: Red (PMS 186), Blue (PMS 282), Gold (PMS 123)

#### BACKGROUND

Founded	2000
2013 Record	16-18
2013 Postseason	2-2
(Lost to Atlanta in Conference F	inals)
All-Time Record	232-204
All-Time Postseason Record	24-23

#### 2013 SEASON SERIES (1-1) SEATTLE STORM VS. INDIANA

FEVER	2	400	44-113	0.389	12-35	0.343	41-49	0.837	22	39	80	27	41-0	13	29	7	141	70.5	
Hassell, J STORM	0-0 2	0:00 400	0-0 46-102	0 0.451	0-0 8-20	0 0.4	0-0 40-43	0 0.93	0 11	0 35	0 56	0 23	0-0 41-0	0 13	0 31	0 4	0 140	0.0 70.0	0
Bird, S	0-0	0:00	0-0	0	0-0	0	0-0	0	0	0	0	0	0-0	0	0	0	0	0.0	0
Bravard, C	; 1-0	0	0-0	0	0-0	0	0-0	0	0	0	0	0	0-0	0	0	0	0	0.0	0
Sanford, N	1-0	2	0-0	0	0-0	0	0-0	0	1	0	1	2	0-0	0	0	1	0	0.0	0
Clark, A	2-0	27	1-1	1	1-1	1	0-0	0	2	0	2	0	2-0	0	1	1	3	1.5	3
Robinson,	A 1-0	6	1-1	1	0-0	0	0-0	0	1	0	1	1	1-0	0	0	0	2	2.0	2
Hawkins, 1	2-0	26	3-4	0.75	0-0	0	3-3	1	1	5	6	0	4-0	1	2	1	9	4.5	9
Quinn, N	2-1	42	5-12	0.417	0-0	0	0-0	0	1	3	4	1	3-0	0	2	0	10	5.0	6
Johnson, T	2-2	54	4-16	0.25	0-0	0	6-6	1	0	4	4	5	7-0	1	8	0	14	7.0	8
Little, C	2-2	61	6-11	0.545	0-1	0	7-8	0.875	2	7	9	1	8-0	1	4	0	19	9.5	10
Wright, T	2-2	65	9-22	0.409	0-1	0	7-8	0.875	0	4	4	11	5-0	4	6	0	25	12.5	16
Stricklen,	S 2-1	49	10-18	0.556	4-8	0.5	2-2	1	2	3	5	0	4-0	3	1	0	26	13.0	15
Thompson	,T 2-2	62	7-17	0.412	3-9	0.333	15-16	0.938	1	9	10	2	7-0	3	4	1	32	16.0	23
PLAYER	G-GS	MIN	FG-FGA	PCT	3FG-FGA	PCT	FT-FTA	PCT	OFF	DEF	TOT	AST	PF-DQ	STL	TO	BLK	PTS	AVG	HI

#### 2013 SEASON SERIES (1-1) INDIANA FEVER VS. SEATTLE

PLAYER	G-GS	MIN	FG-FGA	PCT	3FG-FGA	PCT	FT-FTA	PCT	OFF	DEF	TOT	AST	PF-DQ	STL	ТО	BLK	PTS	AVG	HI
Catchings, T	2-2	71	8-25	0.32	3-9	0.333	20-24	0.833	1	11	12	7	6-0	3	4	1	39	19.5	21
Zellous, S	1-1	35	5-13	0.385	2-3	0.667	2-2	1	0	5	5	0	4-0	1	4	1	14	14.0	14
Jcontinue	ed⊵I∕ND	DLANA	A & E₽AEb	0.333	3-7	0.429	8-9	0.889	1	2	3	5	8-0	3	2	1	21	10.5	17
Larkins, E	2-2	57	8-8	1	0-0	0	4-6	0.667	4	9	13	3	4-0	1	5	1	20	10.0	14
Christmas, K	2-2	64	6-21	0.286	3-12	0.25	4-4	1	3	0	3	4	7-0	4	1	0	19	9.5	12
Breland, J	2-0	34	7-12	0.583	0-0	0	3-4	0.75	8	4	12	2	4-0	1	5	1	17	8.5	10
Hassell, J	1-0	8	2-2	1	0-0	0	0-0	0	0	2	2	0	1-0	0	1	0	4	4.0	4
Clarendon, L	2-0	34	3-10	0.3	1-3	0.333	0-0	0	3	4	7	4	6-0	0	3	1	7	3.5	4
Phillips, E	1-1	19	0-2	0	0-1	0	0-0	0	0	0	0	1	1-0	0	0	0	0	0.0	0
Pohlen, J	1-0	15	0-0	0	0-0	0	0-0	0	0	2	2	0	0-0	0	0	1	0	0.0	0
Thorn, E	1-0	7	0-2	0	0-0	0	0-0	0	0	0	0	1	0-0	0	0	0	0	0.0	0
Goodlett, S	1-0	5	0-3	0	0-0	0	0-0	0	2	0	2	0	0-0	0	0	0	0	0.0	0
Douglas, K	0-0	0:00	0-0	0	0-0	0	0-0	0	0	0	0	0	0-0	0	0	0	0	0.0	0
Davenport, J	0-0	0:00	0-0	0	0-0	0	0-0	0	0	0	0	0	0-0	0	0	0	0	0.0	0
FEVER	2	400	44-113	0.389	12-35	0.343	41-49	0.837	22	39	80/4	0.0	27	41	13	29	7	141	70.5
STORM	2	400	46-102	0.451	8-20	0.4	40-43	0.93	11	35	56/2	8.0	23	41	13	31	4	140	70.0

#### 2013 VS. FEVER (1-1):

DATE	SITE W/L	SCORE	STORM HIGH SCORER	STORM HIGH REBOUNDER	FEVER HIGH SCORER	FEVER HIGH REBOUNDER
6/30/13	@Indiana	L 63- 71	Stricklen-11	Little-8	Catchings-18	Breland-10
08/17/13	Indiana	W 77-70		Thompson-23	Thompson- 7	Catchings-21
Larkins -9						

#### CURRENT STREAKS VS. FEVER

SITE	LAST WIN	SCORE	LAST LOSS	SCORE	STREAK
In Seattle	08/17/13	77-70	08/23/12	68-66	Win 1
In Indiana	07/18/08	65-59	06/30/13	63-71	Loss 2
Total	08/17/13	77-70	08/23/12	68-66	Win 1

#### STORM VS. FEVER ALL-TIME

YEAR	HOME	ROAD	TOTAL
2000	1-0	0-1	1-1
2001		1-0	1-0
2002	1-0		1-0
2003	1-0	0-1	1-1
2004	1-0	1-0	2-0
2005	1-0	0-1	1-1
2006	0-1	0-1	0-2
2007	1-0	0-1	1-1
2008	1-0	1-0	2-0
2009	1-0	0-1	1-1
2010	1-0	0-1	1-1
2011	1-0	0-1	1-1
2012	0-1	0-1	0-2
2013	1-0	0-1	1-1
All-time	10-2	3-9	13-11

Seattle – points: 27	6/10/03	at Seattle 75-51
Indiana – points: 28	6/13/07	at Indiana 62-90



#### LOS ANGELES SPARKS

865 S. Figueroa Street, Suite 104 Los Angeles, CA 90017

PHONE: (213) 929-1300 FAX: (213) 929-1325 Sparks Ticket Information: 877-44-SPARKS www.LASparks.com

> 2014 vs. SPARKS (All times Pacific) Friday, May 16 Seattle vs. Los Angeles 7:00 pm

Tuesday, June 24 Seattle @ Los Angeles 12:30 pm

Thursday, July 3 Seattle vs. Los Angeles 12:30 pm

Saturday,July 26 Los Angeles at Seattle 1:00 pm

#### Friday, August 15 Seattle @ Los Angeles 7:30 pm

Owner	Earvin "Magic" Johnson
Owner	Mark R. Walter
President	Vincent Malcolm
General Manager	Penny Toler
Head Coach	Carol Ross
Assistant Coach	Gail Goestenkors
Assistant Coach	Gary Kloppenburg
Equipment Manager	Thomas Archie
Athletic Trainer	Courtney Watson
Video Coordinator	Michael McIntyre
Office Manager	Angela Bryant
Director, Communications	Stacey Mitch

#### GENERAL INFORMATION

Home Court: STAPLES Center Team mascot: Sparky Colors: Purple, Gold and Teal TV: KDOC and Time Warner Cable SoCal 101 Website: LASparks.com

#### BACKGROUND

Founded	1997
2013 Record	24-10
2013 Postseason	1-2
All-Time Record	342-218
All-Time Postseason Record	33-28
(2001, 2002 WNBA Champion	s)

2013 SEASON SERIES (2-2) SEATTLE STORM VS. LOS ANGELES																			
PLAYER	G-GS	MIN	FG-FGA	PCT	3FG-FGA	PCT	FT-FTA	PCT	OFF	DEF	TOT	AST	PF-DQ	STL	ТО	BLK	PTS	AVG	Н
Thompson, T	4-4	109	22-45	0.489	7-17	0.412	7-10	0.7	5	23	28	5	13-0	1	8	3	58	14.5	23
Little, C	4-4	122	18-35	0.514	1-4	0.25	16-21	0.762	6	9	15	3	11-0	6	5	0	53	13.3	22
Johnson, T	4-4	111	18-35	0.514	4-12	0.333	12-15	0.8	2	11	13	17	8-0	5	15	0	52	13.0	18
Wright, T	4-4	120	15-39	0.385	2-4	0.5	10-13	0.769	3	10	13	18	9-0	5	13	1	42	10.5	1
Stricklen, S	4-3	81	15-38	0.395	2-15	0.133	1-3	0.333	3	10	13	3	4-0	2	6	0	33	8.3	13
Quinn, N	4-1	106	6-17	0.353	1-3	0.333	5-6	0.833	3	18	21	8	5-0	4	5	2	18	4.5	7
Bravard, C	1-0	9	1-1	1	1-1	1	0-0	0	0	1	1	0	5-0	0	2	1	3	3.0	3
Clark, A	4-0	58	4-15	0.267	0-3	0	3-4	0.75	3	8	11	2	8-0	0	3	0	11	2.8	5
Hawkins, T	4-0	45	4-11	0.364	0-4	0	3-4	0.75	1	4	5	0	8-0	0	3	0	11	2.8	6
Sanford, N	1-0	13	1-4	0.25	0-0	0	0-0	0	2	0	2	1	3-0	0	0	0	2	2.0	2
Robinson, A	3-0	19	0-0	0	0-0	0	0-0	0	0	1	1	1	2-0	0	2	0	0	0.0	0
Hassell, J	1-0	0	0-0	0	0-0	0	0-0	0	0	0	0	0	0-0	0	0	0	0	0.0	0
Bird, S	0-0	0	0-0	0	0-0	0	0-0	0	0	0	0	0	0-0	0	0	0	0	0.0	0
STORM	4	800	104-240	0.433	18-63	0.286	57-76	0.75	28	95	162	58	76-0	23	66	7	283	70.8	
SPARKS	4	800	105-239	0.439	11-30	0.367	69-88	0.784	28	84	146	67	74-0	38	52	21	290`	72.5	

#### 2013 SEASON SERIES (2-2) LOS ANGELES SPARKS VS. SEATTLE

PLAYER	G-GS	MIN	FG-FGA	PCT	3FG-FGA	PCT	FT-FTA	PCT	OFF	DEF	TOT	AST	PF-DQ	STL	TO	BLK	PTS	AVG	HI
Ogwumike, N	4-4	106	21-36	0.583	0-2	0	15-15	1	4	15	19	3	12-0	8	10	7	57	14.3	24
Parker, C	4-4	103	16-43	0.372	0-4	0	18-24	0.75	8	21	29	9	3-0	1	11	3	50	12.5	24
Toliver, K	4-4	100	15-32	0.469	4-7	0.571	11-13	0.846	2	2	4	8	12-0	7	5	0	45	11.3	17
Harding, L	4-4	105	15-38	0.395	0-1	0	10-12	0.833	1	7	8	20	5-0	3	6	0	40	10.0	12
Beard, A	4-4	106	16-33	0.485	0-1	0	5-5	1	1	7	8	4	13-0	9	4	1	37	9.3	13
Abdi, F	2-0	19	3-6	0.5	0-0	0	2-4	0.5	1	2	3	4	3-0	0	0	0	8	4.0	8
Coleman, M	4-0	39	5-10	0.5	3-4	0.75	2-4	0.5	1	6	7	2	4-0	0	3	0	15	3.8	12
O'Hea, J	4-0	71	4-7	0.571	4-6	0.667	2-4	0.5	1	10	11	2	8-0	0	3	3	14	3.5	7
Hoffman, E	4-0	66	6-12	0.5	0-1	0	1-1	1	3	4	7	11	8-0	5	3	4	13	3.3	6
Lavender, J	4-0	44	4-13	0.308	0-0	0	1-2	0.5	4	9	13	2	3-0	3	1	3	9	2.3	6
Mathies, A	4-0	36	0-9	0	0-4	0	2-4	0.5	2	1	3	2	3-0	2	4	0	2	0.5	2
SPARKS	4	800	105-239	0.439	11-30	0.367	69-88	0.784	28	84	146	67	74-0	38	52	21	290	72.5	
STORM	4	800	104-240	0.433	18-63	0.286	57-76	0.75	28	95	162	58	76-0	23	66	7	283	70.8	

#### continued LOS ANGELES SPARKS

#### 2013 vs Sparks (2-2)

DATE	SITE	Ŵ/L	SCORE	STORM HIGH SCORER	STORM HIGH REBOUNDER	SPARKS HIGH SCORER	SPARKS HIGH REBOUNDER
05/26/13	B Los Angeles	L	69-102	Little 13	6 tied with 3	Toliver 17	Milton-Jones 7
07/20/13	3 Seattle	L	64-65	Little 22	Thompson 7	Ogwumike 24	Ogwumike 9
07/25/13	3 Los Angeles	W	73-66	Thompson 23	Thompson,Quinn 8	Parker 24	Parker 10
08/20/13	3 Seattle	W	77-57	Johnson 18	Thompson 10	Ogwumike 12	Parker 10

#### CURRENT STREAKS VS. SPARKS

SITE	LAST WIN	SCORE	LAST LOSS	SCORE	STREAK	
In Seattle	08/20/13	77-57	7/20/13	64-65	Win 1	
In Los Angeles	07/25/13	73-66	5/26/13		69-102	Win 1
Total	08/20/13	77-57	7/20/13		64-65	Win 2

#### STORM VS. SPARKS ALL-TIME

YEAR	HOME	ROAD	TOTAL	
2000	1-1	0-1	1-2	
2001	0-1	0-2	0-3	
2002	1-1	1-0	2-1	
2003	1-1	1-1	2-2	
2004	1-1	0-2	1-3	
2005	1-1	1-1	2-2	
2006	1-1	1-0	2-1	
2007	2-0	2-0	4-0	
2008	1-0	0-2	1-2	
2009	2-0	0-1	2-1	
2010	3-0	2-0	5-0	
2011	2-0	0-2	2-2	
2012	0-2	0-3	0-5	
2013	1-1		1-1	2-2
All-time	16-9	8-16	24-25	

Seattle	points:36	8/6/03	at Seattle 92-56
Los Angeles	points:33	5/26/13	at Los Angeles 69-102



#### MINNESOTA LYNX

Target Center 600 First Avenue North Minneapolis, MN 55403

PHONE: (612) 673-1600 FAX: (612) 673-8407 TICKET INFORMATION: (612) 673-8400 www.lynxbasketball.com

2014 vs. LYNX (All times Pacific) Friday, June 6 Seattle vs. Minnesota 7:00 pm

Sunday, June 29 Seattle at Minnesota 4:00 pm

Friday, June 27 Seattle vs. Minnesota 7:00 pm

Sunday, July 13 Seattle at Minnesota 12:00 pm

Owner.....Glen Taylor Chief Executive Officer ..... Rob Moor President ..... Chris Wright Chief Operating Officer ..... Conrad Smith Executive Vice President ...... Roger Griffith Head Coach ..... Cheryl Reeve Assistant Coaches .....Jim Petersen, ......Shelley Patterson Manager of Basketball Operations and Video......Katie Alsdurf Head Athletic Trainer..... Chuck Barta Associate Athletic Trainer and Head Strength and Conditioning Coach.....Keith Uzpen Vice President/ Team Medical Services ..... Dr. Sheldon Burns Orthopaedic Surgeon ...... Dr. David Fischer Public Relations Manager.....Alex King

#### GENERAL INFORMATION

Arena: Target Center (Capacity - 9,181) Conference: Western Radio: KLCI 106.1 FM (BOB 106) TV: Fox Sports North Team mascot: Prowl Colors: Blue (PMS 647), Green (PMS 348), Silver (PMS 877), Light Blue (PMS 659)

30

22

18

19

14

14

6

6

6

3

3

#### BACKGROUND

Founded	1999
2013 Record	26-8
2013 Postseason:	7-0
All-Time Record	245-257
All-Time Postseason Record	8-5

#### 2013 SEASON SERIES (0-4) SEATTLE STORM VS. MINNESOTA

PLAYER	G-GS	MIN	FG-FGA	PCT	3FG-FGA	PCT	FT-FTA	PCT	OFF	DEF	TOT	AST	PF-DQ	STL	ТО	BLK	PTS	AVG	HI
Wright, T	4-4	129	19-47	0.404	0-4	0	17-18	0.944	5	13	18	24	8-0	4	9	0	55	13.8	22
Thompson, T	4-4	101	16-39	0.41	6-17	0.353	5-6	0.833	2	10	12	4	5-0	3	4	3	43	10.8	18
Stricklen, S	4-4	112	18-45	0.4	5-20	0.25	1-1	1	3	6	9	8	8-0	2	7	2	42	10.5	24
Johnson, T	3-3	71	8-21	0.381	3-9	0.333	6-7	0.857	0	7	7	8	4-0	2	7	0	25	8.3	16
Little, C	4-4	102	7-21	0.333	1-5	0.2	13-18	0.722	4	7	11	4	10-0	6	10	2	28	7.0	10
Quinn, N	4-1	100	8-23	0.348	3-10	0.3	4-5	0.8	3	15	18	9	4-0	1	6	0	23	5.8	8
Clark, A	4-0	66	7-14	0.5	4-9	0.444	3-4	0.75	7	7	14	1	3-0	2	6	1	21	5.3	9
Hawkins, T	4-0	63	9-19	0.474	0-6	0	0-0	0	3	4	7	1	14-1	1	4	0	18	4.5	8
Robinson, A	4-0	43	4-9	0.444	0-0	0	3-4	0.75	1	6	7	1	6-0	0	6	2	11	2.8	6
Tinkle, J	3-0	8	0-3	0	0-2	0	0-0	0	1	2	3	0	0-0	0	0	0	0	0.0	0
Hassell, J	1-0	1	0-0	0	0-0	0	0-0	0	0	0	0	1	0-0	0	0	0	0	0.0	0
Bird, S	0-0	0	0-0	0	0-0	0	0-0	0	0	0	0	0	0-0	0	0	0	0	0.0	0
STORM	4	800	96-241	0.398	22-82	0.268	52-63	0.825	29	77	136	61	62-1	21	63	10	266	66.5	
LYNX	4	800	135-270	0.5	14-34	0.412	51-61	0.836	42	99	165	88	62-0	37	44	16	335	83.8	

#### 2013 SEASON SERIES (4-0) MINNESOTA LYNX VS. SEATTLE PTS PLAYER G-GS MIN FG-FGA PCT 3FG-FGA PCT FT-FTA PCT OFF DEF TOT AST PF-DQ STL TO BLK AVG HI Moore, M 4-4 120 31-51 0.608 8-14 0.571 7-8 0.875 11 7 18 11 8-0 10 3 5 77 19.3 Whalen, L 4-4 104 29-49 0.592 0-1 0 5-6 0.833 2 18 20 20 6-0 0 63 15.8 6 Augustus, S 4-4 21-43 0.488 2-6 0.333 12-13 2 14.0 108 0.923 9 11 7 1-0 1 3 2 56 Brunson, R 15-33 0.455 0-0 9-13 17 28 7 3 2 9.8 4-4 106 0 0.692 11 8-0 7 39 Wright, M 4-0 85 13-30 0.433 1-6 0.167 10-12 0.833 3 11 14 8 9-0 7 6 37 9.3 1 Jarry, R 3-0 40 6-8 0.75 1-2 0.5 3-3 0 3 5-0 2 16 5.3 1 1 1 Peters, D 4-0 81 8-16 0.5 0-0 1-2 0.5 7 18 25 6 12-0 5 6 3 17 4.3 0 McCarville, J 0.286 0-0 7 4-4 87 6-21 0 4-4 15 18 17 10-0 3 2 16 4.0 3 1 0 2 4-0 25 4-9 0.444 0-0 0-0 0 2 0-0 0 2.0 Harris. A 0 3 1 4 8 1-6 0.167 1-3 0.333 0-0 2-0 3 Moore, L 4-0 26 0 0 1 1 6 1 4 0 0.8 Rodgers, S 4-0 15 1-4 0.25 1-2 0.5 0-0 0 0 1 1-0 1 0 0 3 0.8 1 135-270 0.5 14-34 0 4 1 2 0.836 165 88 62-0 37 44 16 335 83.8 IYNX 4 800 51-61 49 99 STORM 4 800 96-241 0.398 22-82 0.268 52-63 0.825 29 77 136 61 62-1 21 63 10 266 66.5

#### 2013 VS LYNX (0-4) DATE SITE W/L SCORE STORM HIGH SCORER 8/4/13 Minnesota L 72-90 Stricklen 24 74-97 8/31/13 Minnesota L Thompson 18 9/7/13 Seattle L 60-75 Wright 22 Wright 14 9/10/13 Seattle 60-73 L

#### **STORM HIGH REBOUNDER** Wright, Quinn 6

Clark 5

Wright 8

Quinn 8

Whalen 22 Moore 30 Brunson 19 Moore 20

#### LYNX HIGH SCORER

LYNX HIGH REBOUNDER Brunson 11 Wright 6 Peters, McCarville 10

Brunson 8

#### CURRENT STREAKS VS. LYNX

SITE	LAST WIN	SCORE	LAST LOSS	SCORE	STREAK
In Seattle	6/17/12	65-62	9/10/13	60-73	Loss 4
In Minnesota	7/17/10	71-73	8/31/13	74-97	Loss 8
Total	6/17/12	65-62	9/10/13	60-73	Loss 4

#### STORM VS. LYNX ALL-TIME

YEAR	HOME	ROAD	TOTAL	
2000	1-1	1-0	2-1	
2001	0-1	0-2	0-3	
2002	2-0	0-1	2-1	
2003	1-1	0-2	1-3	
2004	1-0	1-1	2-1	
2005	1-1	1-1	2-2	
2006	1-0	2-0	3-0	
2007	2-0	0-2	2-2	
2008	2-0	1-0	3-0	
2009	2-0	0-1	2-1	
2010	2-0	1-1	3-1	
2011	1-1	0-2	1-3	
2012	1-1	0-2	1-3	
2013		0-2	0-2	0-4
All-time	17-8	7-18	25-26	

Seattle -	points: 28	6/19/09	at Seattle 90-62
Minnesota	points: 25	7/29/11	at Minnesota 67-92





#### **NEW YORK LIBERTY**

Madison Square Garden Two Pennsylvania Plaza, 14th Floor New York, NY 10121

PHONE: (212) 564-9622 FAX: (212) 465-6250 Ticket Information: (212) 465-6766 www.nyliberty.com

> 2014 vs. LIBERTY (All times Pacific) Tuesday, May 27 Seattle at New York 7:00 pm

Thursday, July 24 New York at Seattle 7:00 pm

Executive Chairman, Madison Square Garden.....James L. Dolan President & CEO, Madison Square Garden.....Hank Ratner President, MSG Sports.....Scott O'Neil Executive Vice President, Business Development & Operations, MSG Sports......Casey Coffman Executive Vice President, Revenue Performance, MSG Sports ..... Greg Economou Executive Vice President, MSG Sports.....Joel Fisher Executive Vice President, Marketing & Sales, MSG Sports .....Howard Jacobs Basketball Operations Head Coach & General Manager.....Bill Laimbeer Assistant General Manage...... Jill Culbertson Assistant Coaches ...... Taj McWilliams Head Athletic Trainer.....Laura Ramus Strength and Conditioning Coach.....Kevin Duffy Equipment Manager.....Rob Mangan Director, Player Care.....Dr. Lisa Callahan Team Physician ..... Dr. Jo Hannafin Vice President, Public Relations, MSG Sport......Stacey Escudero Manager, Corporate Communications.....Alyson Furch

#### GENERAL INFORMATION

Conference: Eastern Arena: Madison Square Garden (18,200) Address: 4 Pennsylvania Plaza, New York, NY 10001 TV: MSG Network Team mascot: Maddie Colors: Blue, Orange, White, Seafoam Green

#### BACKGROUND

#### 2013 SEASON SERIES (0-2) SEATTLE STORM VS. NEW YORK

PLAYER	G-GS	MIN	FG-FGA	PCT	3FG-FGA	PCT	FT-FTA	PCT	OFF	DEF	TOT	AST	PF-DQ	STL	TO	BLK	PTS	AVG	HI
Johnson, T	2-2	62	12-26	0.462	0-5	0	2-2	1	0	6	6	6	6-0	4	3	0	26	13.0	22
Wright, T	2-2	60	10-24	0.417	0-3	0	2-2	1	4	5	9	4	7-0	2	7	1	22	11.0	12
Little, C	2-2	68	4-15	0.267	0-3	0	8-8	1	3	7	10	4	3-0	2	8	0	16	8.0	12
Thompson, T	2-2	60	5-18	0.278	4-12	0.333	2-4	0.5	2	8	10	0	8-0	2	3	0	16	8.0	13
Quinn, N	2-2	46	4-15	0.267	2-4	0.5	2-2	1	2	6	8	1	1-0	5	1	0	12	6.0	10
Clark, A	2-0	38	5-12	0.417	0-3	0	2-2	1	1	4	5	0	6-0	1	1	0	12	6.0	6
Stricklen, S	2-0	32	3-14	0.214	2-7	0.286	3-5	0.6	4	2	6	1	2-0	1	0	0	11	5.5	8
Sanford, N	2-0	22	0-3	0	0-0	0	2-4	0.5	0	2	2	0	4-0	0	2	0	2	1.0	2
Hawkins, T	2-0	8	1-3	0.333	0-1	0	0-0	0	1	0	1	1	0-0	0	0	0	2	1.0	2
Bravard, C	0-0	0	0-0	0	0-0	0	0-0	0	0	0	0	0	0-0	0	0	0	0	0.0	0
Bird, S	0-0	0	0-0	0	0-0	0	0-0	0	0	0	0	0	0-0	0	0	0	0	0.0	0
STORM	2	400	44-130	0.338	8-38	0.211	23-29	0.793	17	40	74	17	37-0	17	29	1	119	59.5	
LIBERTY	2	400	51-122	0.418	7-23	0.304	24-32	0.75	25	59	97	26	34-0	12	40	9	133	66.5	

#### continued NEW YORK LIBERTY

#### 2013 SEASON SERIES (0-2) NEW YORK LIBERTY VS. SEATTLE

2010 364	0011	OLIV.		.,															
PLAYER	G-GS	MIN	FG-FGA	PCT	3FG-FGA	PCT	FT-FTA	PCT	OFF	DEF	TOT	AST	PF-DQ	STL	TO	BLK	PTS	AVG	HI
Pierson, P	1-0	27	8-15	0.533	0-0	0	6-8	0.75	1	2	3	1	2-0	0	2	1	22	22.0	
Pondexter, C	2-2	75	14-43	0.326	3-9	0.333	5-8	0.625	3	11	14	7	1-0	5	8	1	36	18.0	
Smith, K	2-2	63	7-13	0.538	2-7	0.286	0-0	0	2	2	4	5	4-0	2	3	0	16	8.0	
Mitchell, L	2-1	45	3-8	0.375	2-5	0.4	6-8	0.75	2	3	5	2	6-0	1	5	2	14	7.0	
Braxton, K	2-2	52	6-12	0.5	0-0	0	0-0	0	9	16	25	6	7-0	0	8	2	12	6.0	
Montgomery,	A2-0	45	4-9	0.444	0-2	0	4-4	1	3	8	11	1	4-0	0	4	0	12	6.0	
Young, T	2-1	21	5-8	0.625	0-0	0	0-0	0	2	3	5	1	3-0	0	2	2	10	5.0	
Bone, K	2-1	42	3-9	0.333	0-0	0	2-2	1	2	8	10	1	3-0	0	4	1	8	4.0	
Warley, A	1-1	16	1-4	0.25	0-0	0	1-2	0.5	1	5	6	0	3-0	2	1	0	3	3.0	
Williams, K	2-0	8	0-1	0	0-0	0	0-0	0	0	1	1	2	1-0	2	1	0	0	0.0	
LIBERTY	2	400	51-122	0.418	7-23	0.304	24-32	0.75	25	59	97	26	34-0	12	40	9	133	66.5	
STORM	2	400	44-130	0.338	8-38	0.211	23-29	0.793	17	40	74	17	37-0	17	29	1	119	59.5	

#### 2013 vs Liberty (0-2)

DATE	SITE	W/L	SCORE	STORM HIGH SCORER	STORM HIGH REBOUNDER	LIBERTY HIGH SCORER	LIBERTY HIGH REBOU	JNDER
6/28/13	Seattle	L	62-67	Johnson 22	Little, Quinn 7	Pondexter 23	Braxton 14	
7/9/13	New Yor	k	L	57-66	Thompson 13	Thompson 7	Pierson 22	Braxton
11								

#### **CURRENT STREAKS VS. LIBERTY**

SITE	LAST WIN	SCORE	LAST LOSS	SCORE	STREAK	
In Seattle	8/26/12	84-66	5/28/13		62-67	Loss 1
In New York	6/18/10	92-84	7/9/13	57-66	Loss 1	
Total	8/26/12	84-66	7/9/13	57-66	Loss 2	

#### STORM VS. LIBERTY ALL-TIME

YEAR	HOME	ROAD	TOTAL	
2000	0-1		0-1	
2001		0-1	0-1	
2002	0-1	0-1	0-2	
2003	1-0		1-0	
2004	0-1	1-0	1-1	
2005	1-0	0-1	1-1	
2006	1-0	1-0	2-0	
2007	1-0	1-0	2-0	
2008	1-0	0-1	1-1	
2009	1-0	1-0	2-0	
2010	1-0	1-0	2-0	
2011	1-0	0-1	1-1	
2012	1-0	0-1	1-1	
2013		0-1	0-1	0-2
All-time		9-4	5-7	14-11

Seattle - points: 37	7/22/05	at New York 91-54
New York – points: 23	7/19/00	at Seattle 55-78



### PHOENIX MERCURY

201 E. Jefferson Street Phoenix, AZ 85004

PHONE: (602) 514-8333 FAX: (602) 379-7540 www.PhoenixMercury.com

> 2014 vs. MERCURY (All times Pacific) Tuesday, June 3 Seattle at Phoenix 7:00 pm

Thursday, August 1 Seattle at Phoenix 7:00 pm

Wednesday, July 9 Seattle at Phoenix 12:30 pm

Tuesday, July 22 Phoenix at Seattle 7:00 pm

Sunday, August 17 Phoenix at Seattle 6:00 pm

Managing Partner.....Robert Sarver Vice Chairman.....Sam Garvin, Jahm Najafi President and CEO .....Rick Welts Executive VPFinance/Administration..... Jim Pitman Vice President Phoenix Suns and Mercury......Ann MeyersDrysdale Sr. Vice President Marketing Partnerships...Lynn AgnelloVice President Marketing Partnerships ...... Matt Wright Vice PresidentPartnership Activation......Scott Coleman Head Coach ...... Sandy Brondello Assistant Coach.....Julie Hairgrove, Head Athletic Trainer...... Tamara Poole Public/Community Relations Director.....Lesley Factor Basketball Communications Manager.....Bret Burchard Vice President, Game Entertainment......Kip Helt Vice President, Digital .....Jeramie McPeek

#### GENERAL INFORMATION

Team Colors: Purple, White, Orange, Silver Arena: US Airways Center (18,422) Television: Fox Sports Arizona Mascot: Scorch

#### BACKGROUND

Founded	1997
2013 Record	19-15
2013 Postseason	2-3
All-Time Record	275-285
All-Time Postseason Record	21-17

continued PHOENIX MERCURY

#### 2013 SEASON SERIES (4-0) SEATTLE STORM VS. PHOENIX

PLAYER	G-GS	MIN	FG-FGA	PCT	3FG-FGA	PCT	FT-FTA	PCT	OFF	DEF	TOT	AST	PF-DQ	STL	то	BLK	PTS	AVG	HI
Wright, T	4-4	122	19-41	0.463	3-9	0.333	20-21	0.952	4	8	12	12	16-1	1	9	1	61	15.3	20
Thompson, T	4-4	118	16-44	0.364	7-16	0.438	21-23	0.913	5	23	28	6	8-0	0	5	0	60	15.0	19
Johnson, T	4-4	113	21-39	0.538	6-11	0.545	12-14	0.857	4	10	14	18	10-0	1	7	2	60	15.0	23
Little, C	4-4	132	15-41	0.366	2-6	0.333	11-15	0.733	10	8	18	5	7-0	2	11	2	43	10.8	17
Stricklen, S	4-3	97	14-42	0.333	9-20	0.45	3-6	0.5	4	10	14	3	3-0	3	4	2	40	10.0	13
Quinn, N	4-1	110	12-30	0.4	3-9	0.333	7-7	1	2	14	16	6	7-0	3	5	1	34	8.5	9
Sanford, N	1-0	14	3-4	0.75	0-0	0	0-2	0	1	4	5	1	3-0	0	2	0	6	6.0	6
Hawkins, T	4-0	32	7-10	0.7	1-2	0.5	0-0	0	2	9	11	1	9-0	2	1	0	15	3.8	13
Clark, A	4-0	36	1-5	0.2	0-2	0	1-2	0.5	2	6	8	0	6-0	1	3	0	3	0.8	2
Robinson, A	3-0	20	1-2	0.5	0-0	0	0-0	0	1	3	4	2	5-0	0	2	1	2	0.7	2
Hassell, J	1-0	1	0-0	0	0-0	0	0-0	0	0	0	0	0	1-0	0	0	0	0	0.0	0
Bravard, C	0-0	0	0-0	0	0-0	0	0-0	0	0	0	0	0	0-0	0	0	0	0	0.0	0
Bird, S	0-0	0	0-0	0	0-0	0	0-0	0	0	0	0	0	0-0	0	0	0	0	0.0	0
STORM	4	800	109-258	0.422	31-75	0.413	75-90	0.833	35	95	170	54	75-1	13	54	9	324	81.0	
MERCURY	4	800	108-240	0.45	12-46	0.261	61-79	0.772	23	96	144	70	87-1	22	55	18	289	72.3	

#### 2013 SEASON SERIES (0-4) PHOENIX MERCURY VS. SEATTLE

PLAYER	G-GS	MIN	FG-FGA	PCT	3FG-FGA	PCT	FT-FTA	PCT	OFF	DEF	TOT	AST	PF-DQ	STL	то	BLK	PTS	AVG	HI
Dupree, C	4-4	145	27-51	0.529	0-1	0	15-17	0.882	2	23	25	5	9-0	1	5	0	69	17.3	18
Bonner, D	4-4	130	21-45	0.467	7-16	0.438	12-13	0.923	6	17	23	13	4-0	3	9	0	61	15.3	20
Griner, B	4-4	107	23-38	0.605	0-0	0	3-7	0.429	3	16	19	6	11-0	3	8	12	49	12.3	17
Taurasi, D	4-4	127	14-45	0.311	3-14	0.214	14-15	0.933	2	6	8	18	18-1	0	13	0	45	11.3	16
Prahalis, S	1-1	23	3-9	0.333	0-0	0	0-0	0	1	3	4	2	4-0	0	1	0	6	6.0	6
Houston, C	4-0	63	7-16	0.438	0-3	0	9-12	0.75	4	5	9	10	15-0	4	7	1	23	5.8	10
James, J	3-0	33	3-14	0.214	0-3	0	3-4	0.75	2	3	5	5	3-0	4	2	0	9	3.0	6
Hornbuckle,	A	4-0	44	3-9	0.333	1-4	0.25	2-2	1	0	4	4	4	8-0	1	5	0	9	2.3
Gilbreath, B	4-3	69	3-8	0.375	1-5	0.2	1-2	0.5	1	10	11	7	6-0	3	2	2	8	2.0	3
Kizer, L	2-0	5	2-2	1	0-0	0	0-1	0	0	0	0	0	1-0	1	0	1	4	2.0	4
Thomas, K	4-0	49	2-3	0.667	0-0	0	2-6	0.333	2	9	11	0	8-0	2	1	2	6	1.5	3
Taylor, P	0-0	0	0-0	0	0-0	0	0-0	0	0	0	0	0	0-0	0	0	0	0	0.0	0
MERCURY	4	800	108-240	0.45	12-46	0.261	61-79	0.772	23	96	144	70	87-1	22	55	18	289	72.3	
STORM	4	800	109-258	0.422	31-75	0.413	75-90	0.833	35	95	170	54	75-1	13	54	9	324	81.0	

#### 2013 VS. MERCURY (4-0)

DATE	SITE	W/L	SCORE	STORM HIGH SCORER	STORM HIGH REBOUNDER	MERCURY HIGH SCORER	MERCURY HIGH REBO	OUNDER
6/2/13	Seattle	W	75-72	Wright 20	Thompson 6	Dupree 18	Griner 7	
8/1/13	Seattle	W	88-79	Thompson,Johnson 16	Thompson 7	Bonner 19	Dupree 10	
8/6/13	Phoenix	W	80-65	Thompson, Wright 19		Thompson 8	Dupree 18	Dupree 8
8/23/13	B Phoenix	W	81-73	Johnson 23	Stricklen, Thompson 7	Bonner 20	Bonner, Griner 5	

#### **CURRENT STREAKS VS. MERCURY**

SITE	LAST WIN	SCORE	LAST LOSS	SCORE	STREAK
In Seattle	8/1/13	75-72	8/30/12	68-75	Win 2
In Phoenix	8/23/13	81-73	8/16/11	79-81	Win 1
Total	8/23/13	81-73	8/30/12	68-75	Won 5

#### STORM VS. MERCURY ALL-TIME

YEAR	HOME	ROAD	TOTAL	
2000	0-1	0-2	0-3	
2001	1-1	1-0	2-1	
2002	1-0	1-1	2-1	
2003	2-0	1-1	3-1	
2004	2-0	0-2	2-2	
2005	1-0	1-1	2-1	
2006	1-1	2-0	3-1	
2007	2-0	0-1	2-1	
2008	2-0	1-1	3-1	
2009	0-2	1-1	1-3	
2010	2-0	3-0	5-0	
2011	2-0	1-1	3-1	
2012	2-1	2-0	4-1	
2013		2-0	2-0	4-0
All-time	20-6	16-11	36-17	

#### LARGEST WINNING MARGIN

Seattle –	points: 41	- 7
Phoenix-	points: 33	6

7/19/02 at Seattle 89-48 6/7/00 at Phoenix 49-82 TREAK

3



### SAN ANTONIO STARS

AT&T Center One AT&T Center San Antonio, TX 78219

PHONE: 210-444-5738 Fax: 210-444-5699 Ticket Information: 210-444-5090 wnba.com/silverstars

2014 vs. STARS (All times Pacific) Friday, June 13 Seattle at San Antonio 5:00 pm

Friday, July 11 Seattle at San Antonio 5:00 pm

Thursday, June 19 San Antonio at Seattle 7:00 pm

Sunday, August 3 San Antonio at Seattle 6:00 pm

Executive Vice President of Corporate Partnership & Broadcasting......Lawrence Payne Senior Vice President of Sales & Marketing.....Frank Miceli Director of Business Operations, WNBA.....Russell J. Warren .....Dan Silvar Stars General Manager/Head Coach.. Hughes Assistant Coach.....James Wade Assistant Coach.....Vickie Johnson Head Athletic Trainer.....Tonya Holley Team Physicians ...... Richard Steff en, M.D., Paul Saenz, ......D.O., Timothy S. Palomera, M.D. Equipment Manager ...... Will Grove Basketball Operations Manager......Melissa Martinez

Public Relations Manager.....Preston Petri

#### GENERAL INFORMATION

Home Court	AT&T Center (9,888)
Radio	WOAI (1200 AM)/THE TICKET (760
AM)	
TV	KABB (FOX, Channel 29)
Colors	Silver, Black and White
MascotThe Fox	

#### BACKGROUND

Founded......1997; Relocated from Utah to San Antonio in 2003 2013 Record......12-22

2011 Postseason	0-2
All-Time Record	252-308
All-Time Postseason Record	10-21

Ownership.....Spurs Sports & Entertainment Chairman & CEO .....Peter Holt President of Business Operations ......Rick Pych President of Sports Franchises/ Spurs GM.....R.C. Buford

#### 2013 SEASON SERIES (3-2) SEATTLE STORM VS. SAN ANTONIO

			•																
PLAYER	G-GS	MIN	FG-FGA	PCT	3FG-FGA	PCT	FT-FTA	PCT	OFF	DEF	TOT	AST	PF-DQ	STL	TO	BLK	PTS	AVG	HI
Thompson, T	5-5	148	27-59	0.458	10-22	0.455	24-28	0.857	12	20	32	5	11-0	4	10	6	88	17.6	27
Little, C	5-5	156	20-50	0.4	1-5	0.2	20-23	0.87	13	17	30	13	14-0	7	10	1	61	12.2	23
Wright, T	5-5	153	20-45	0.444	1-6	0.167	15-18	0.833	3	18	21	20	9-0	9	15	0	56	11.2	16
Quinn, N	5-1	142	16-30	0.533	4-9	0.444	3-4	0.75	1	29	30	11	6-0	3	5	3	39	7.8	14
Stricklen, S	5-4	106	15-36	0.417	8-21	0.381	1-2	0.5	1	11	12	5	11-0	4	6	4	39	7.8	16
Johnson, T	5-5	141	14-39	0.359	4-8	0.5	5-6	0.833	2	10	12	19	14-1	3	13	0	37	7.4	12
Clark, A	5-0	64	4-10	0.4	2-4	0.5	3-4	0.75	6	7	13	4	4-0	3	4	0	13	2.6	8
Hawkins, T	5-0	27	5-11	0.455	1-2	0.5	0-0	0	0	2	2	2	5-0	0	4	1	11	2.2	7
Hassell, J	1-0	5	1-2	0.5	0-0	0	0-0	0	0	0	0	0	0-0	0	0	0	2	2.0	2
Robinson, A	4-0	43	2-8	0.25	0-0	0	2-4	0.5	6	5	11	1	8-0	0	5	2	6	1.5	4
Sanford, N	1-0	6	0-1	0	0-0	0	0-0	0	0	1	1	1	3-0	0	1	0	0	0.0	0
Bravard, C	1-0	1	0-0	0	0-0	0	0-0	0	1	0	1	0	1-0	0	0	0	0	0.0	0
Tinkle, J	0-0	0	0-0	0	0-0	0	0-0	0	0	0	0	0	0-0	0	0	0	0	0.0	0
Bird, S	0-0	0	0-0	0	0-0	0	0-0	0	0	0	0	0	0-0	0	0	0	0	0.0	0
STORM	5	1000	124-291	0.426	31-77	0.403	73-89	0.82	45	120	202	81	86-1	33	81	17	352	70.4	
STARS	5	1000	135-316	0.427	27-103	0.262	70-91	0.769	45	107	183	82	76-0	45	55	27	367	73.4	

#### continued SAN ANTONIO STARS

#### 2013 SEASON SERIES (2-3) SAN ANTONIO STARS VS. SEATTLE

PLAYER	G-GS	MIN	FG-FGA	PCT	3FG-FGA	PCT	FT-FTA	PCT	OFF	DEF	TOT	AST	PF-DQ	STL	TO	BLK	PTS	AVG	HI
Perkins, J	5-5	152	31-60	0.517	8-21	0.381	14-14	1	3	8	11	10	9-0	17	7	2	84	16.8	21
Robinson, D	3-3	96	17-33	0.515	0-2	0	4-5	0.8	1	11	12	20	4-0	3	6	0	38	12.7	20
Johnson, S	5-5	150	22-47	0.468	3-15	0.2	11-14	0.786	6	18	24	10	11-0	7	4	2	58	11.6	17
Adams, D	5-5	142	20-58	0.345	3-19	0.158	11-20	0.55	7	15	22	7	13-0	4	12	7	54	10.8	14
Milton-Jones	, D 1-1	29	4-11	0.364	0-1	0	1-2	0.5	3	1	4	4	3-0	1	1	0	9	9.0	9
Christon, S	5-0	108	12-39	0.308	6-23	0.261	7-7	1	2	7	9	1	12-0	2	3	1	37	7.4	19
Appel, J	4-4	117	10-19	0.526	0-1	0	8-12	0.667	15	23	38	12	8-0	5	4	13	28	7.0	11
Whyte, D	5-2	100	11-26	0.423	5-16	0.313	7-8	0.875	2	10	12	12	12-0	3	9	1	34	6.8	14
Alexander, K	5-0	60	6-17	0.353	0-0	0	7-9	0.778	5	10	15	3	3-0	0	3	1	19	3.8	10
Kraayeveld, O	2 4-0	36	2-6	0.333	2-5	0.4	0-0	0	0	4	4	3	1-0	3	2	0	6	1.5	6
Poppens, C	1-0	3	0-0	0	0-0	0	0-0	0	1	0	1	0	0-0	0	2	0	0	0.0	0
Wojta, J	0-0	0	0-0	0	0-0	0	0-0	0	0	0	0	0	0-0	0	0	0	0	0.0	0
Black, C	0-0	0	0-0	0	0-0	0	0-0	0	0	0	0	0	0-0	0	0	0	0	0.0	0
Young-Malco	om, S	0-0	0:00	0-0	0	0-0	0	0-0	0	0	0	0/0.0	0	0-0	0	0	0	0.0	0
Hammon, B	0-0	0:00	0-0	0	0-0	0	0-0	0	0	0	0	0	0-0	0	0	0	0	0.0	0
STARS	5	1000	135-316	0.427	27-103	0.262	70-91	0.769	45	107	183	82	76-0	45	55	27	367	73.4	
STORM	5	1000	124-291	0.426	31-77	0.403	73-89	0.82	45	120	202	81	86-1	33	81	17	352	70.4	

#### 2013 VS. STARS (3-2)

DATE SITE W/L SCORE STORM HIGH SCORER STORM HIGH REBOUNDER STARS HIGH SCORER

6/21	San Antonio	io W 91-86		Little 23	Little 10	Perkins 21	Johnson 7
8/9	Seattle L	56-77	Stricklen 16	Clark, Quinn 5	Johnson 15	Appel 7	
8/11	Seattle W	69-63	Thompson 17	Thompson, Quinn 11	Perkins 19	Appel 16	
8/25	San Antonio	L	64-70	Quinn 14	Little 6	Johnson	Johnson 10
8/27	San Antonio W	72-71	Thompson 27	Thompson 13	Perkins 17	Johnson, Appel 6	

SILVER STARS HIGH REBOUNDER

#### **CURRENT STREAKS VS. STARS**

SITE	LAST WIN	SCORE	LAST LOSS	SCORE	STREAK
In Seattle	8/11/13	69-63	8/9/13	56-77	Won 1
In San Antonio	8/27/13	72-71	8/25/13	64-70	Won 1
Total	8/27/13	72-71	8/25/13	64-70	Won 1

#### STORM VS. SILVER STARS ALL-TIME

YEAR	HOME	ROAD	TOTAL	
2000	0-2	0-1	0-3	
2001	1-0	1-1	2-1	
2002	1-1	0-1	1-2	
2003	1-1	0-2	1-3	
2004	2-0	1-0	3-0	
2005	2-0	1-1	3-1	
2006	1-1	0-1	1-2	
2007	0-4	0-3	0-7	
2008	1-0	0-2	1-2	
2009	2-0	1-1	3-1	
2010	2-0	2-0	4-0	
2011	3-0	1-1	4-1	
2012	2-0	0-2	2-2	
2013		1-1	2-1	3-2
All-time	19-9	9-17	28-26	

Seattle –	points: 40	6/22/03	at Seattle	93-53
San Antonio – points: 2	4	9/14/12	at Phoenix	66-90



TULSA SHOCK One West Third Street Suite 1100, Tulsa, OK, 74103

Arena: BOK Center 200 South Denver Tulsa, OK, 74103

PHONE: (612) 673-1600 FAX: (612) 673-8407 Ticket Information: 918-599-9622 (WNBA) www.tulsashock.net

> 2014 vs. SHOCK (All times Pacific) Sunday, June 1 Tulsa at Seattle 6:00 pm

Sunday, June 15 Seattle at Tulsa 1:30 pm Tuesday, July 29 Seattle at Tulsa 5:00 pm

Sunday, August 10 Tulsa at Seattle 6:00 pm

#### BASKETBALL OPERATIONS

President, Chief Revenue Office Steve Swetoha
Head CoachGary Kloppenburg
Assistant CoachStacey
Lovelace
Associate Head Coach Jason
Glover
Athletic Trainer Alex
Grell
Strength and Conditioning CoachJohn
Jackson
Manager of Public and Community RelationsAimee
Cooper

•

GENERAL INFORMATION Home Court: BOK Center (7,479) Radio: TBD Television: The Cox Channel (COX) Colors: Yellow, Black and Red

#### BACKGROUND

Founded	.2010
2013 Record	.11-23
2013 Postseason	.DNQ
All-Time Record	.239-293
All-Time Postseason Record	.30-19

#### 2013 SEASON SERIES (2-3) SEATTLE STORM VS. TULSA

ZOTO DENDOTI DENIED (Z D) DEATTEE OTOTAIN VO. TOEDA																			
PLAYER	G-GS	MIN	FG-FGA	PCT	3FG-FGA	PCT	FT-FTA	PCT	OFF	DEF	TOT	AST	PF-DQ	STL	TO	BLK	PTS	AVG	HI
Thompson, T	5-5	124	24-60	0.4	7-27	0.259	17-18	0.944	6	22	28	6	9-0	1	6	0	72	14.4	22
Stricklen, S	5-3	117	20-47	0.426	9-26	0.346	3-4	0.75	3	13	16	7	9-0	3	5	1	52	10.4	26
Wright, T	5-5	159	16-37	0.432	3-8	0.375	9-10	0.9	3	16	19	22	16-0	4	15	1	44	8.8	15
Little, C	5-5	142	14-39	0.359	1-7	0.143	15-18	0.833	13	14	27	4	9-0	9	11	4	44	8.8	14
Johnson, T	4-4	83	9-25	0.36	1-5	0.2	11-14	0.786	1	5	6	9	7-0	4	9	0	30	7.5	13
Clark, A	4-0	82	11-25	0.44	2-10	0.2	5-7	0.714	6	8	14	5	10-0	2	7	2	29	7.3	11
Hawkins, T	5-0	62	15-23	0.652	3-4	0.75	2-2	1	4	3	7	0	11-1	1	5	1	35	7.0	17
Quinn, N	5-3	150	12-36	0.333	0-11	0	8-10	0.8	5	23	28	11	6-0	5	5	1	32	6.4	9
Robinson, A	3-0	36	3-4	0.75	0-0	0	1-2	0.5	1	2	3	0	4-0	1	3	2	7	2.3	4
Sanford, N	3-0	26	1-2	0.5	0-0	0	1-2	0.5	1	3	4	2	5-0	1	2	0	3	1.0	3
Bravard, C	1-0	12	0-2	0	0-1	0	0-0	0	2	1	3	0	4-0	1	1	0	0	0.0	0
Tinkle, J	2-0	1	0-0	0	0-0	0	0-0	0	0	0	0	0	0-0	0	0	0	0	0.0	0
Bird, S	0-0	0	0-0	0	0-0	0	0-0	0	0	0	0	0	0-0	0	0	0	0	0.0	0
STORM	5	1000	125-300	0.417	26-99	0.263	72-87	0.828	45	110	182	66	90-1	32	74	12	348	69.6	
SHOCK	5	1000	134-299	0.448	36-99	0.364	81-96	0.844	39	120	188	73	81-0	36	70	11	385	77.0	

#### continued TULSA SHOCK

#### 2013 SEASON SERIES (3-2) TULSA SHOCK VS. SEATTLE

PLAYER	G-GS	MIN	FG-FGA	PCT	3FG-FGA	PCT	FT-FTA	PCT	OFF	DEF	TOT	AST	PF-DQ	STL	TO	BLK	PTS	AVG	HI
Johnson, G	3-3	91	13-29	0.448	0-0	0	20-25	0.8	7	17	24	7	3-0	1	4	1	46	15.3	17
Williams, R	4-2	92	20-52	0.385	5-15	0.333	14-16	0.875	2	16	18	9	4-0	3	6	1	59	14.8	26
Cambage, L	1-1	23	5-7	0.714	0-0	0	3-5	0.6	2	6	8	2	3-0	0	4	1	13	13.0	13
Lacy, J	5-1	105	19-35	0.543	3-14	0.214	13-14	0.929	2	8	10	3	15-0	2	4	2	54	10.8	21
Diggins, S	3-3	85	9-26	0.346	0-8	0	14-14	1	2	6	8	11	6-0	5	9	1	32	10.7	12
Pedersen, K	1-1	28	5-8	0.625	0-0	0	0-0	0	2	3	5	2	2-0	1	0	2	10	10.0	10
Hodges, R	5-1	110	17-27	0.63	12-17	0.706	3-3	1	0	8	8	7	6-0	4	5	0	49	9.8	19
Wiggins, C	5-4	134	15-42	0.357	11-28	0.393	7-9	0.778	2	10	12	10	19-0	5	11	0	48	9.6	13
Goodrich, A	5-3	113	15-25	0.6	4-8	0.5	3-3	1	3	9	12	12	6-0	8	12	0	37	7.4	14
Paris, C	5-2	75	9-21	0.429	0-0	0	1-3	0.333	9	11	20	1	8-0	2	4	2	19	3.8	13
Powell, N	5-2	85	7-20	0.35	1-9	0.111	2-2	1	3	18	21	7	4-0	2	2	0	17	3.4	11
Jackson-Jone	es, T 2-2	2 51	0-7	0	0-0	0	1-2	0.5	5	8	13	2	5-0	3	4	1	1	0.5	1
SHOCK	5	1000	134-299	0.448	36-99	0.364	81-96	0.844	39	120	188	73	81-0	36	70	11	385	77.0	
STORM	5	1000	125-300	0.417	26-99	0.263	72-87	0.828	45	110	182	66	90-1	32	74	12	348	69.6	

#### 2013 VS SHOCK (2-3)

DATE SITE W/L SCORE S	STORM HIGH SCORER	STORM HIGH REBOUNDER	SHOCK HIGH SCORER	SHOCK HIGH REBOUNDER
6/07/13 Seattle L 58-67	Thompson 17	Thompson, Little 5	Johnson 17	Johnson 9
6/22/13 Tulsa L 70-92 I	Hawkins 17	Little, Clark 5	Hodges 19	Johnson 12
7/17/13 Seattle L 59-86 I	Little 11	Little, Clark 6	Williams 26	Powell 8
9/12/13 Tulsa W 76-67 3	Stricklen 26	Thompson 10	Williams 17	Jackson-Jones 10
9/14/13 Seattle W 85-73	Thompson 22	Quinn 10	Lacy 21	Williams 5

SITE	LAST WIN	SCORE	LAST LOSS	SCORE	STREAK	
In Seattle	9/14/13	85-73	7/17/13		59-86	Won 1
In Tulsa	9/12/13	76-67	5/22/13	70-92	Won 1	
Total	9/14/13	85-73	7/17/13	59-86	Won 2	

#### STORM VS. SHOCK ALL-TIME

YEAR	HOME	ROAD	TOTAL	
2010	2-0	1-1	3-1	
2011	2-0	3-0	5-0	
2012	2-0	2-0	4-0	
2013		1-2	1-1	2-3
All-time	7-2	7-2	14-4	

Seattle -	points: 46	8/7/10	at Seattle 111-65
Detroit/Tulsa	–points: 27	8/9/07	at Detroit 70-97



#### WASHINGTON MYSTICS

601 F Street NW Washington, DC 20004

PHONE: 202-628-3200 FAX: 202-661-5111 Ticket Information: 1-877-DC-HOOP1 www.WashingtonMystics.com

> 2014 vs. MYSTICS (All times Pacific) Saturday, May 24 Seattle at Washinton 4:00 pm

Sunday, June 22 Seattle at Washington 6:00 pm Owner......Ted Leonsis Chairman.....Ted Leonsis President & Managing Partner.....Sheila C. Johnson Chief Operating Officer....Greg Bibb Head Coach and General Manager......Mike Thibault Assistant Coaches.....Marianne Stanley, Eric Thibault Athletic Trainer.....Navin Hettiarachchi Director of Corporate and Mystics Communications...Ketsia Colimon

#### GENERAL INFORMATION

Home Court: Verizon Center (20,308) Radio: TBD TV: Comcast Sportsnet Colors: Red, White, Navy, Silver

#### BACKGROUND

Founded 1998
2013 Record17-17
2013 Postseason1-2
All-Time Record 208-324
All-Time Postseason Record 5-14

#### 2013 SEASON SERIES (1-1) SEATTLE STORM VS. WASHINGTON

PLAYER	G-GS	MIN	FG-FGA	PCT	3FG-FGA	PCT	FT-FTA	PCT	OFF	DEF	TOT	AST	PF-DQ	STL	TO	BLK	PTS	AVG	HI
Thompson, T	2-2	70	13-30	0.433	7-16	0.438	8-9	0.889	1	9	10	4	6-0	3	1	2	41	20.5	30
Stricklen, S	2-0	53	8-21	0.381	4-14	0.286	2-2	1	3	2	5	1	4-0	0	4	0	22	11.0	20
Wright, T	2-2	61	7-13	0.538	0-3	0	7-8	0.875	1	3	4	6	8-0	2	7	0	21	10.5	17
Little, C	2-2	58	7-16	0.438	3-6	0.5	4-6	0.667	4	5	9	1	8-0	3	6	0	21	10.5	15
Johnson, T	2-2	64	7-11	0.636	1-3	0.333	5-5	1	2	3	5	12	7-0	2	5	0	20	10.0	16
Clark, A	2-0	29	3-6	0.5	2-2	1	2-2	1	0	2	2	0	5-0	0	5	0	10	5.0	8
Quinn, N	2-2	49	3-12	0.25	0-4	0	2-2	1	1	10	11	4	3-0	1	3	0	8	4.0	6
Sanford, N	2-0	24	2-5	0.4	0-0	0	4-4	1	2	3	5	1	3-0	0	1	1	8	4.0	6
Hawkins, T	2-0	12	2-5	0.4	0-1	0	0-0	0	2	3	5	1	2-0	1	3	0	4	2.0	2
Bravard, C	0-0	0	0-0	0	0-0	0	0-0	0	0	0	0	0	0-0	0	0	0	0	0.0	0
Bird, S	0-0	0	0-0	0	0-0	0	0-0	0	0	0	0	0	0-0	0	0	0	0	0.0	0
STORM	2	395	52-119	0.437	17-49	0.347	34-38	0.895	16	40	75	30	46-0	12	39	3	155	77.5	
MYSTICS	2	375	49-118	0.415	5-20	0.25	45-55	0.818	19	40	75	30	42-0	20	32	4	148	74.0	

#### 2013 SEASON SERIES (1-1) WASHINGTON MYSTICS VS. SEATTLE

PLAYER	G-GS	MIN	FG-FGA	PCT	3FG-FGA	PCT	FT-FTA	PCT	OFF	DEF	TOT	AST	PF-DQ	STL	TO	BLK	PTS	AVG	HI
Langhorne, (	С	2-2	70	14-20	0.7	0-0	0	7-10	0.7	5	7	12	1	1-0	2	7	1	35	17.5
Ajavon, M	2-1	55	9-21	0.429	1-5	0.2	7-7	1	0	0	0	6	6-0	1	8	0	26	13.0	17
Latta, I	2-2	61	4-20	0.2	1-6	0.167	11-13	0.846	1	4	5	9	7-0	4	5	0	20	10.0	11
Snow, M	2-1	55	8-13	0.615	0-0	0	4-5	0.8	6	14	20	3	6-0	3	0	1	20	10.0	12
Currie, M	2-2	55	3-14	0.214	2-4	0.5	9-10	0.9	0	8	8	3	7-0	3	7	1	17	8.5	12
Vaughn, K	2-1	29	5-12	0.417	0-0	0	1-2	0.5	0	3	3	1	4-0	1	1	0	11	5.5	6
Hill, T	2-1	40	4-7	0.571	0-3	0	2-2	1	0	3	3	4	2-0	1	3	0	10	5.0	6
McKenith, N	2-0	13	1-3	0.333	1-2	0.5	1-2	0.5	0	0	0	1	2-0	2	1	0	4	2.0	4
Ruffin-Pratt,	Т 2-0	23	0-5	0	0-0	0	3-4	0.75	4	1	5	1	4-0	3	0	0	3	1.5	2
Meesseman,	E	2-0	19	1-3	0.333	0-0	0	0-0	0	3	0	3	1	3-0	0	0	1	2	1.0 2
Hollingswort	h, Q 0-0	0	0-0	0	0-0	0	0-0	0	0	0	0	0	0-0	0	0	0	0	0.0	0
Moore, J	0-0	0	0-0	0	0-0	0	0-0	0	0	0	0	0	0-0	0	0	0	0	0.0	0
MYSTICS	2	375	49-118	0.415	5-20	0.25	45-55	0.818	19	40	75	30	42-0	20	32	4	148	74.0	
STORM	2	395	52-119	0.437	17-49	0.347	34-38	0.895	16	40	75	30	46-0	12	39	3	155	77.5	

23

#### continued WASHINGTON MYSTICS

#### 2013 VS MYSTICS (1-1)

DATE	SITE	W/L	SCORE	STORM HIGH SCORER	STORM HIGH REBOUNDER	MYSTICS HIGH SCORER	MYSTICS HIGH REBOUNDER
6/18	Seattle	W	96-86	Thompson 30	Thompson 8	Langhorne 23	Langhorne, Snow 7
6/06	Washington	L	59-62	Stricklen 20	Little 6	Langhorne 12	Snow 13

#### CURRENT STREAKS VS. MYSTICS

SITE	LAST WIN	SCORE	LAST LOSS	SCORE	STREAK	
In Seattle	6/18/13	96-86	7/13/05		71-78	Won 8
In Washington	6/26/12	79-71	6/06/13	59-62	Loss 1	
Total	6/18/13	96-86	6/06/13	59-62	Loss 1	

#### STORM VS. MYSTICS ALL-TIME

YEAR	HOME	ROAD	TOTAL
2001	0-1	0-1	0-2
2002		1-0	1-0
2003	1-0		1-0
2004	1-0	0-1	1-1
2005	0-1	0-1	0-2
2006	1-0	1-0	2-0
2007	1-0	0-1	1-1
2008	1-0	0-1	1-1
2009	1-0	0-1	1-1
2010	1-0	0-1	1-1
2011	1-0	1-0	2-0
2012	1-0	1-0	2-0
2013		1-0	0-1
All-time	10-2		4-8

#### LARGEST WINNING MARGIN

Seattle -	points: 23	8/11/07	at Wash
Washington -	- points: 12	6/10/05	at Wash

hington 91-68 hington 52-64

1-1 14-10



# MEDIA INFO

#00 DOPPLER

5

DIAS

### **MEDIA INFO**

### Storm Play-by-Play DICK FAIN Twitter: @DickFain

Dick Fain is entering his seventh year as the "Voice of the Storm". Dick worked alongside David Locke and Elise Woodward and was the sideline reporter as well as fill-in play-by-play and color analyst from 2002-2006 and was part of the broadcast team during the WNBA championship run in 2004 and 2010. Dick has spent 15 years at Sports Radio 950 KJR, where he has served as show host and Sports Director.

He also serves as a play-by-play voice for the Seattle University men's basketball team. Dick graduated from the University of Washington in 1996 with a degree in broadcast journalism after attending Mount Rainier High School in Des Moines where he continues to serve as a Varsity Boys' Basketball coach. In addition, Dick went back to school to pursue his Master's in Sports Administration and Leadership at Seattle University, he graduated in 2011. Dick is a lifelong resident of the Seattle area; he and his wife Janna live in the Seattle suburb of Normandy Park.





## COLOR ANALYST ADIA BARNES

Twitter: @AdiaBarnes

Adia Barnes enters her eighth season as the color analyst for the Seattle Storm. As a former member of the 2004 WNBA Champion Storm, Barnes's boasts an impressive basketball resume. She also is entering her fourth year on the University of Washington women's basketball staff.

The leading scorer in the history of University of Arizona women's basketball, Barnes was a three time all-conference selection and Pac-10 player of the year in 1997-98. She currently ranks sixth among all-time conference scoring leaders. Barnes also had a 12 year professional career that included a WNBA championship with the Seattle Storm in 2004 and extensive overseas experience with stops in the Ukraine, Israel, Turkey, Russia and Italy.

On the Huskies staff, Barnes was recently promoted to recruiting coordinator. She will handle all aspects of recruiting, including budget, compliance and planning. This work will be in addition to her roles in player development. During her first season in the collegiate coaching ranks, the "Dawgs" reversed a five year losing record and posted their first twenty win campaign in a decade.

Barnes has been a fixture in the Seattle area since 2002 through her Adia Barnes Foundation, which mentors under-served youth and conducts charitable events and community service projects such as school supply drives. In cooperation with the Huskies marketing department, the foundation also promotes ticket sales through efforts such as Barnes' Dawgs.

She formerly served as Director of Player and Coach Development at Seattle Academy and is widely known throughout the Puget Sound region as a broadcaster for NBA TV and Fox Sports Northwest. She recently

INFO

**GENER** 

### CONTINUED MEDIA INFO

### **SEATTLE PRINT**

## Daily:

#### SEATTLE TIMES:

1120 John St. Seattle, WA 98109 (206)464-2111 Editor: Don Shelton (don.shelton@seattletimes.com) Asst. Editor: Bill Reader Beat Writer: Jayda Evans Columnist: Jerry Brewer Columnist: Larry Stone Photo Editor: TBD

#### SEATTLE DAILY JOURNAL OF COMMERCE:

83 Columbia St #200, Seattle, WA 98104 (206) 622-8272 Managing Editor: Maude Scott (maude.scott@djc.com)

#### THE EVERETT HERALD:

1213 California Street Everett, WA 98201 (425) 339-3000 Sports Editor: Kevin Brown (kbrown@heraldnet.com) Assistant Sports Editor: Tim Hintze (hintze@heraldnet.com) Staff Writer: Aaron Lommers Photographer: Jennifer Buchanan

#### THE NEWS TRIBUNE:

1950 South State St. Tacoma, WA 98411 (253)597-8742 Team Leader: Paul Miller Team Leader: Darrin Beene (darrin.beene@thenewstribune.com) Columnist: Dave Boling Columnist: John McGarth Photo Editor: Jeremy Harrison

#### **Associated Press:**

3131 Elliott Ave. Ste. 750 Seattle, WA 98121 (206)682-1812 Sports Writer: Tim Booth (TBooth@ap.org) Photographer: Elaine Thompson

### Weekly:

#### SEATTLE WEEKLY

307 Third Ave S, 2nd Floor, Seattle, WA 98104 (206)623-0500 Managing Editor: Dan Person (dperson@seattleweekly.com)

#### THE STRANGER

1535 11th Ave # 3 Seattle, WA 98122 (206) 323-7101 Editor: Christopher Frizelle (editor@thestranger.com)

#### SEATTLE GAY NEWS

1605 12th Ave # 31 Seattle, WA 98122 (206) 324-4297 Editor: George Bakan (sgn2@sgn.org)

### CONTINUED MEDIA INFO

### **ONLINE ONLY**

#### SEATTLE POST-INTELLIGENCER:

101 Elliott Ave. W. Seattle, WA 98119 (206)448-8000

Sports Producer: Nick Eaton (nickeaton@seattlepi.com) Photo Editor: Josh Trujillo

#### THE SEATTLE LESBIAN

(206)714-2277 Editor in Chief: Sarah Toce (sarah.toce@theseattlelesbian.com)

#### SPORTS PRESS NORTHWEST

PO Box 61381, Seattle, WA 98141 Co-Founder: Art Thiel (news@sportspressnw.com)

#### THE EXAMINER

Seattle Staff Writer: Virginia Lopez (wmnzsprtsnut@yahoo.com)

### **SPORTS RADIO**

#### ESPN AM 710

1802 Eastlake Ave. E. Seattle, WA 98102 (206)726-7000

Program Director: Brian Long (mhelgerson@bonneville.com) Asst. Program Director: Owen Murphy Producer: Jessamyn McIntyre Producer: Colin Paisley Talent: Kevin Calabro Talent: Chris Cashman Talent: Channon Drayer Talent: Brock Huard Talent: Matt Pitman Talent: Mike Salk

#### **KJR AM 950**

351 Elliott Ave. W. Ste. 300 Seattle, WA 98119 (206)494-2000

Program Director: Rich Moore (programming@KJRam.com) Sports Director: Jason Puckett Producer: Joshua Sabrowsky Producer: Matt Gaschk Talent: Ian Furness Talent: Dave Grosby Talent: Mitch Levy Talent: Dave Mahler Talent: Elise Woodward

#### KFNQ AM 1090 (CBS, THE FAN)

1000 Dexter Ave N Suite 100 Seattle, WA 98109 (206)805-1225 Program Director: Carey Curelop Business Development Manager: Holly Grambihler (holly.grambihler@cbsradio.com) Storm Talent: Dick Fain Storm Talent: Adia Barnes

#### KIRO FM 97.3 (NEWS, SPORTS, CBS)

1802 Eastlake Ave. E. Seattle, WA 98102 (206)726-7000

Program Director: Pete Gammell (pgammell@bonneville.com) Talent: Bill Swartz

#### **KOMO FM 1000**

140 4th Ave. W., 4th Floor Seattle, WA 98109 (206)404-5666

Sports Director: Tom Glasgow Contact email, news director: (pduckworth@fisherradio.com) Talent: Tom Hutlyer Talent: Mark Aucutt Editor: Jeremy Grater Editor: Frank Lenzi

### CONTINUED MEDIA INFO

### TV

#### NWCN 2 (LOCAL NEWS)

333 Dexter Ave. North Seattle, WA 98109 (206)448-3616

Director/Talent: Paul Silvi Contact email: (newstips@nwcn.com) Producer/ Talent: Chris Egan

#### KOMO (CH. 4 ABC)

140 4th Ave. N. Seattle, WA 98109 (206)404-4164 Producer/Talent: Mike Ferreri Contact email: (programming@komotv4.com

#### KING (CH. 5 NBC)

333 Dexter Ave. N. Seattle, WA 98109 (206)448-3850 Contact email: (jjoly@king5.com) Director/Talent: Paul Silvi Producer: Joel Knip Producer: Joel Knip Producer: Chris Swanson Producer: Tony White Talent: Crhis Egan Talent: Andrea Nakano

#### KIRO (CH. 7 CBS)

2807 3rd Ave. Seattle, WA 98121 (206)728-8307 Producer/Talent: Gaard Swanson Talent: Chris Frnacis

#### **KCPQ (CH.13 FOX, Q13)**

1813 Westlake Ave. N. Seattle, WA 98109 (206)674-1305 Producer/Talent: Aaron Levine Contact email: tips@q13fox.com

#### **FSN NORTHWEST 30 SPORTS**

3626 156th Ave. SE Bellevue, WA 98006 (425)641-0104 Coordinating Producer: Tim McQuillan Coordinating Producer: Todd Mossburg Producer: Jon Bradford Talent: Brad Adam Talent: Angie Mentink Talent: Jen Mueller Assign. Editor: Pike Parker Assign. Editor: Bryon Washington



StormBasketball.com —